

CITY OF NEW YORK DEPARTMENT OF DESIGN AND CONSTRUCTION DIVISION OF INFRASTRUCTURE VOLUME 1 – BID BOOKLET

TABLE OF CONTENTS

Intro	duction	2
Bid Su	ubmission Requirements	3
Notic	es to Bidders	4
Pre	Bid Questions (PBQs)	4
NY	C Contract Financing Loan Fund	4
M/W	BE Notice to Prospective Contractors	5
Affirn	nation	13
Bid So	chedule	15
Pre-A	ward Process	17
Proje	ct References	19
A.	Contracts completed by the bidder	19
В.	Contracts currently under construction by the bidder	20
C.	Pending contracts not yet started by the bidder	21

Introduction

This Bid Booklet is intended to provide general information necessary for bidding on a DDC public works project and is part of the Contract Documents, as per Article 1.1 of the Standard Construction Contract.

As this contract is solicited via the PASSPort system, the bidder will be required to complete all of the PASSPort forms and questionnaires. These forms and questionnaires, along with the bidder's responses, will become part of the Bid Booklet.

Additional information on the PASSPort system can be found at the following website: https://www1.nyc.gov/site/mocs/systems/passport-user-materials.page

Bid Submission Requirements

THE FOLLOWING MUST BE COMPLETED AND SUBMITTED FOR THE BID TO BE CONSIDERED RESPONSIVE:

- 1. Completed electronic bid submission in PASSPort;
 - a. All required fields in PASSPort must be completed.
- 2. One-page signed Bid Submission Form delivered in person to DDC before the bid due date; and
- 3. Bid security, if required.
 - a. If Bid security is in a form of a bid bond, bidders must include it with their electronic PASSPort submission.
 - b. If Bid security is in a form of a certified check, bidders must deliver the certified check with the signed Bid Submission Form.

BIDDERS ARE ADVISED THAT PAPER BID SUBMISSIONS WILL BE DEEMED NON-RESPONSIVE. BIDDERS MUST SUBMIT THEIR BIDS ELECTRONICALLY IN PASSPORT, PROVIDE THE BID SECURITY, AND DELIVER TO DDC THE ONE-PAGE SIGNED BID SUBMISSION FOR THE BID TO BE CONSIDERED RESPONSIVE.

THE FOLLOWING MAY RESULT IN THE BID BEING FOUND NON-RESPONSIVE:

- 1. Any discrepancy between the total bid price listed on the Bid Submission Form and the bid information submitted in PASSPort.
- 2. Failure to upload required files or documents as part of a mandatory PASSPort Questionnaire response.
- 3. Uploading an incorrect file as part of a mandatory PASSPort Questionnaire response.

Notices to Bidders

Pre Bid Questions (PBQs)

Please be advised that PBQs should be submitted to the Agency Contact Person (<u>CSB_projectinquiries@ddc.nyc.gov</u>) at least five (5) business days (by 5:00 PM EST) prior to the bid opening date as indicated in the PASSPort procurement.

All PBQs must reference the Project ID. If a bidder has multiple PBQs for the same Project ID, the PBQs must be numbered sequentially, even if they are submitted separately.

While the PASSPort system has a facility for submitting inquiries, bidders are directed to send PBQs as directed above instead of using the PASSPort inquiry system.

Inquiries sent using the PASSPort inquiry system will not be considered PBQs.

NYC Contract Financing Loan Fund

If your business is working as a prime or subcontractor on a project with a City agency or City-funded entity, you may be eligible for a Contract Financing Loan from a participating lender coordinated with the NYC Department of Small Business Services (SBS). Loan repayment terms align with the contract payment schedule.

For more information: Call 311 or visit https://www1.nyc.gov/nycbusiness/article/contract-financing-loan-fund

M/WBE Notice to Prospective Contractors

PARTICIPATION BY MINORITY-OWNED AND WOMEN-OWNED BUSINESS ENTERPRISES IN CITY PROCUREMENT (9/2020 version)

ARTICLE I. M/WBE PROGRAM

Section 6-129 of the Administrative Code of the City of New York ("Section 6-129") establishes the program for participation in City procurement ("M/WBE Program") by minority-owned business enterprises ("MBEs") and women-owned business enterprises ("WBEs"), certified in accordance with Section 1304 of the New York City Charter. As stated in Section 6-129, the intent of the program is to address the impact of discrimination on the City's procurement process, and to promote the public interest in avoiding fraud and favoritism in the procurement process, increasing competition for City business, and lowering contract costs. The contract provisions contained herein are pursuant to Section 6-129, and the rules of the Department of Small Business Services ("DSBS") promulgated thereunder.

If this Contract is subject to the M/WBE Program established by Section 6-129, the specific requirements of MBE and/or WBE participation for this Contract are set forth in Schedule B of the Contract (entitled the "M/WBE Utilization Plan") and are detailed below. Contracts solicited through the Procurement and Sourcing Solutions Portal (PASSPort) will contain a Schedule B in the format outlined in the Schedule B – M/WBE Utilization Plan & PASSPort rider. The provisions of this notice will apply to contracts subject to the M/WBE Program established by Section 6-129 regardless of solicitation source.

The Contractor must comply with all applicable MBE and WBE requirements for this Contract.

All provisions of Section 6-129 are hereby incorporated in the Contract by reference and all terms used herein that are not defined herein shall have the meanings given such terms in Section 6-129.

References to MBEs or WBEs shall also include such businesses certified pursuant to the executive law where credit is required by section 311 of the New York City Charter or other provision of law.

Article I, Part A, below, sets forth provisions related to the participation goals for construction, standard and professional services contracts.

Article I, Part B, below, sets forth miscellaneous provisions related to the M/WBE Program.

PART A

PARTICIPATION GOALS FOR CONSTRUCTION, STANDARD

AND PROFESSIONAL SERVICES CONTRACTS OR TASK ORDERS

1. The MBE and/or WBE Participation Goals established for this Contract or Task Orders issued pursuant to this Contract, ("Participation Goals"), as applicable, are set forth on Schedule B, Part 1 to this Contract (see Page 1, Line 1 Total Participation Goals) or will be set forth on Schedule B, Part 1 to Task Orders issued pursuant to this Contract, as applicable.

The **Participation Goals** represent a percentage of the total dollar value of the Contract or Task Order, as applicable, that may be achieved by awarding subcontracts to firms certified with DSBS as MBEs and/or WBEs, and/or by crediting the participation of prime contractors and/or qualified joint ventures as provided in Section 3 below, unless the goals have been waived or modified by Agency in accordance with Section 6-129 and Part A, Sections 10 and 11 below, respectively.

- 2. If **Participation Goals** have been established for this Contract or Task Orders issued pursuant to this Contract, Contractor agrees or shall agree as a material term of the Contract that Contractor shall be subject to the **Participation Goals**, unless the goals are waived or modified by Agency in accordance with Section 6-129 and Part A, Sections 10 and 11 below, respectively.
- 3. If **Participation Goals** have been established for this Contract or Task Order issued pursuant to this Contract, a Contractor that is an MBE and/or WBE shall be permitted to count its own participation toward fulfillment of the relevant **Participation Goal**, provided that in accordance with Section 6-129 the value of Contractor's participation shall be determined by subtracting from the total value of the Contract or Task Order, as applicable, any amounts that the Contractor pays to direct subcontractors (as defined in Section 6-129(c)(13)), and provided further that a Contractor that is certified as both an MBE and a WBE may count its own participation either toward the goal for MBEs or the goal for WBEs, but not both.

A Contractor that is a qualified joint venture (as defined in Section 6-129(c)(30)) shall be permitted to count a percentage of its own participation toward fulfillment of the relevant **Participation Goal**. In accordance with Section 6-129, the value of Contractor's participation shall be determined by subtracting from the total value of the Contract or Task Order, as applicable, any amounts that Contractor pays to direct subcontractors, and then multiplying the remainder by the percentage to be applied to total profit to determine the amount to which an MBE or WBE is entitled pursuant to the joint venture agreement, provided that where a participant in a joint venture is certified as both an MBE and a WBE, such amount shall be counted either toward the goal for MBEs or the goal for WBEs, but not both.

- 4. A. If **Participation Goals** have been established for this Contract, a prospective contractor shall be required to submit with its bid or proposal, as applicable, a completed Schedule B, M/WBE Utilization Plan, Part 2 (see Pages1-2) indicating: (a) whether the contractor is an MBE or WBE, or qualified joint venture; (b) the percentage of work it intends to award to direct subcontractors; (c) in cases where the contractor intends to award direct subcontracts, a description of the type and dollar value of work designated for participation by MBEs and/or WBEs, and the time frames in which such work is scheduled to begin and end; as well as the name, addresses, and telephone numbers of the M/WBE subcontractors if required by the solicitation; and (d) the prospective contractor's required certification and affirmations. In the event that this M/WBE Utilization Plan indicates that the bidder or proposer, as applicable, does not intend to meet the **Participation Goals**, the bid or proposal, as applicable, shall be deemed non-responsive, unless Agency has granted the bidder or proposer, as applicable, a pre-award waiver of the **Participation Goals** in accordance with Section 6-129 and Part A, Section 10 below.
- B. (i) If this Contract is for a master services agreement or other requirements type contract that will result in the issuance of Task Orders that will be individually registered ("Master Services Agreement") and is subject to M/WBE Participation Goals, a prospective contractor shall be required to submit with its bid or proposal, as applicable, a completed Schedule B, M/WBE Participation Requirements for Master Services Agreements That Will Require Individually Registered Task Orders, Part 2 (page 2) indicating the prospective contractor's certification and required affirmations to make all reasonable good faith efforts to meet participation goals established on each individual Task Order issued pursuant to this Contract, or if a partial waiver is obtained or such goals are modified by the Agency, to meet the modified Participation Goals by soliciting and obtaining the participation of certified MBE and/or WBE firms. In the event that the Schedule B indicates that the bidder or proposer, as applicable, does not intend to meet the Participation Goals that may be established on Task Orders issued pursuant to this Contract, the bid or proposal, as applicable, shall be deemed non-responsive.

- (ii) **Participation Goals** on a Master Services Agreement will be established for individual Task Orders issued after the Master Services Agreement is awarded. If **Participation Goals** have been established on a Task Order, a contractor shall be required to submit a Schedule B M/WBE Utilization Plan For Independently Registered Task Orders That Are Issued Pursuant to Master Services Agreements, Part 2 (see Pages 1-2) indicating: (a) whether the contractor is an MBE or WBE, or qualified joint venture; (b) the percentage of work it intends to award to direct subcontractors; (c) in cases where the contractor intends to award direct subcontracts, a description of the type and dollar value of work designated for participation by MBEs and/or WBEs, and the time frames in which such work is scheduled to begin and end; as well as the name, addresses, and telephone numbers of the M/WBE subcontractors if required by the solicitation; and (d) the prospective contractor's required certification and affirmations. The contractor must engage in good faith efforts to meet the **Participation Goals** as established for the Task Order unless Agency has granted the contractor a pre-award waiver of the **Participation Goals** in accordance with Section 6-129 and Part A, Section 10 below.
- C. THE BIDDER/PROPOSER MUST COMPLETE THE SCHEDULE B INCLUDED HEREIN (SCHEDULE B, PART 2). A SCHEDULE B SUBMITTED BY THE BIDDER/PROPOSER WHICH DOES NOT INCLUDE THE VENDOR CERTIFICATION AND REQUIRED AFFIRMATIONS WILL BE DEEMED TO BE NON-RESPONSIVE, UNLESS A FULL WAIVER OF THE PARTICIPATION GOALS IS GRANTED (SCHEDULE B, PART 3). IN THE EVENT THAT THE CITY DETERMINES THAT THE BIDDER/PROPOSER HAS SUBMITTED A SCHEDULE B WHERE THE VENDOR CERTIFICATION AND REQUIRED AFFIRMATIONS ARE COMPLETED BUT OTHER ASPECTS OF THE SCHEDULE B ARE NOT COMPLETE, OR CONTAIN A COPY OR COMPUTATION ERROR THAT IS AT ODDS WITH THE VENDOR CERTIFICATION AND AFFIRMATIONS, THE BIDDER/PROPOSER WILL BE NOTIFIED BY THE AGENCY AND WILL BE GIVEN FOUR (4) CALENDAR DAYS FROM RECEIPT OF NOTIFICATION TO CURE THE SPECIFIED DEFICIENCIES AND RETURN A COMPLETED SCHEDULE B TO THE AGENCY. FAILURE TO DO SO WILL RESULT IN A DETERMINATION THAT THE BID/PROPOSAL IS NON-RESPONSIVE. RECEIPT OF NOTIFICATION IS DEFINED AS THE DATE NOTICE IS E-MAILED OR FAXED (IF THE BIDDER/PROPOSER HAS PROVIDED AN E-MAIL ADDRESS OR FAX NUMBER), OR NO LATER THAN FIVE (5) CALENDAR DAYS FROM THE DATE OF MAILING OR UPON DELIVERY, IF DELIVERED.
- 5. Where an M/WBE Utilization Plan has been submitted, the Contractor shall, within 30 days of issuance by Agency of a notice to proceed, submit a list of proposed persons or entities to which it intends to award subcontracts within the subsequent 12 months. In the case of multi-year contracts, such list shall also be submitted every year thereafter. The Agency may also require the Contractor to report periodically about the contracts awarded by its direct subcontractors to indirect subcontractors (as defined in Section 6-129(c)(22)). PLEASE NOTE: If this Contract is a public works project subject to GML §101(5) (i.e., a contract valued at or below \$3M for projects in New York City) or if the Contract is subject to a project labor agreement in accordance with Labor Law §222, and the bidder is required to identify at the time of bid submission its intended subcontractors for the Wicks trades (plumbing and gas fitting; steam heating, hot water heating, ventilating and air conditioning (HVAC); and electric wiring), the Contractor must identify all those to which it intends to award construction subcontracts for any portion of the Wicks trade work at the time of bid submission, regardless of what point in the life of the contract such subcontracts will occur. In identifying intended subcontractors in the bid submission, bidders may satisfy any Participation Goals established for this Contract by proposing one or more subcontractors that are MBEs and/or WBEs for any portion of the Wicks trade work. In the event that the Contractor's selection of a subcontractor is disapproved, the Contractor shall have a reasonable time to propose alternate subcontractors.
- 6. MBE and WBE firms must be certified by DSBS in order for the Contractor to credit such firms' participation toward the attainment of the **Participation Goals**. Such certification must occur prior to the firms' commencement of work. A list of city-certified MBE and WBE firms may be obtained from the DSBS

website at www.nyc.gov/buycertified, by emailing DSBS at buyer@sbs.nyc.gov, by calling (212) 513-6451, or by visiting or writing DSBS at One Liberty Plaza, New York, New York, 10006, 11th floor. Eligible firms that have not yet been certified may contact DSBS in order to seek certification by visiting www.nyc.gov/getcertified, emailing MWBE@sbs.nyc.gov, or calling the DSBS certification helpline at (212) 513-6311. A firm that is certified as both an MBE and a WBE may be counted either toward the goal for MBEs or the goal for WBEs, but not both. No credit shall be given for participation by a graduate MBE or graduate WBE, as defined in Section 6-129(c)(20).

- 7. Where an **M/WBE** Utilization Plan has been submitted, the Contractor shall, with each voucher for payment, and/or periodically as Agency may require, submit statements, certified under penalty of perjury, which shall include, but not be limited to,: the total amount the Contractor paid to its direct subcontractors, and, where applicable pursuant to Section 6-129(j), the total amount direct subcontractors paid to indirect subcontractors; the names, addresses and contact numbers of each MBE or WBE hired as a subcontractor by the Contractor, and, where applicable, hired by any of the Contractor's direct subcontractors; and the dates and amounts paid to each MBE or WBE. The Contractor shall also submit, along with its voucher for final payment: the total amount it paid to subcontractors, and, where applicable pursuant to Section 6-129(j), the total amount its direct subcontractors paid directly to their indirect subcontractors; and a final list, certified under penalty of perjury, which shall include the name, address and contact information of each subcontractor that is an MBE or WBE, the work performed by, and the dates and amounts paid to each.
- 8. If payments made to, or work performed by, MBEs or WBEs are less than the amount specified in the Contractor's **M/WBE** Utilization Plan, Agency shall take appropriate action, in accordance with Section 6-129 and Article II below, unless the Contractor has obtained a modification of its **M/WBE** Utilization Plan in accordance with Section 6-129 and Part A, Section 11 below.
- 9. Where an **M/WBE** Utilization Plan has been submitted, and the Contractor requests a change order the value of which exceeds the greater of 10 percent of the Contract or Task Order, as applicable, or \$500,000, Agency shall review the scope of work for the Contract or Task Order, as applicable, and the scale and types of work involved in the change order, and determine whether the **Participation Goals** should be modified.
- 10. Pre-award waiver of the Participation Goals.
- (a) A bidder or proposer, or contractor with respect to a Task Order, may seek a pre-award full or partial waiver of the Participation Goals in accordance with Section 6-129, which requests that Agency change one or more **Participation Goals** on the grounds that the **Participation Goals** are unreasonable in light of the availability of certified firms to perform the services required, or by demonstrating that it has legitimate business reasons for proposing a lower level of subcontracting in its M/WBE Utilization Plan.
- (b) To apply for a full or partial waiver of the Participation Goals, a bidder, proposer, or contractor, as applicable, must complete Part 3 of Schedule B and submit such request no later than seven (7) calendar days prior to the date and time the bids, proposals, or Task Orders are due, in writing to the Agency by email at MWBEModification@ddc.nyc.gov. Full or partial waiver requests that are received later than seven (7) calendar days prior to the date and time the bids, proposals, or Task Orders are due may be rejected as untimely. Bidders, proposers, or contractors, as applicable, who have submitted timely requests will receive an Agency response by no later than two (2) calendar days prior to the due date for bids, proposals, or Task Orders; provided, however, that if that date would fall on a weekend or holiday, an Agency response will be provided by close-of-business on the business day before such weekend or holiday date.

- (c) If the Agency determines that the **Participation Goals** are unreasonable in light of the availability of certified firms to perform the services required, it shall revise the solicitation and extend the deadline for bids and proposals, or revise the Task Order, as applicable.
- (d) Agency may grant a full or partial waiver of the **Participation Goals** to a bidder, proposer or contractor, as applicable, who demonstrates—before submission of the bid, proposal or Task Order, as applicable—that it has legitimate business reasons for proposing the level of

subcontracting in its **M/WBE** Utilization Plan. In making its determination, Agency shall consider factors that shall include, but not be limited to, whether the bidder, proposer or contractor, as applicable, has the capacity and the bona fide intention to perform the Contract without any subcontracting, or to perform the Contract without awarding the amount of subcontracts represented by the **Participation Goals**. In making such determination, Agency may consider whether the **M/WBE** Utilization Plan is consistent with past subcontracting practices of the bidder, proposer or contractor, as applicable, whether the bidder, proposer or contractor, as applicable, has made efforts to form a joint venture with a certified firm, and whether the bidder, proposer, or contractor, as applicable, has made good faith efforts to identify other portions of the Contract that it intends to subcontract.

- 11. Modification of M/WBE Utilization Plan. (a) A Contractor may request a modification of its M/WBE Utilization Plan after award of this Contract. PLEASE NOTE: If this Contract is a public works project subject to GML §101(5) (i.e., a contract valued at or below \$3M for projects in New York City) or if the Contract is subject to a project labor agreement in accordance with Labor Law §222, and the bidder is required to identify at the time of bid submission its intended subcontractors for the Wicks trades (plumbing and gas fitting; steam heating, hot water heating, ventilating and air conditioning (HVAC); and electric wiring), the Contractor may request a Modification of its M/WBE Utilization Plan as part of its bid submission. The Agency may grant a request for Modification of a Contractor's M/WBE Utilization Plan if it determines that the Contractor has established, with appropriate documentary and other evidence, that it made reasonable, good faith efforts to meet the Participation Goals. In making such determination, Agency shall consider evidence of the following efforts, as applicable, along with any other relevant factors:
- (i) The Contractor advertised opportunities to participate in the Contract, where appropriate, in general circulation media, trade and professional association publications and small business media, and publications of minority and women's business organizations;
- (ii) The Contractor provided notice of specific opportunities to participate in the Contract, in a timely manner, to minority and women's business organizations;
- (iii) The Contractor sent written notices, by certified mail or facsimile, in a timely manner, to advise MBEs or WBEs that their interest in the Contract was solicited;
- (iv) The Contractor made efforts to identify portions of the work that could be substituted for portions originally designated for participation by MBEs and/or WBEs in the **M/WBE** Utilization Plan, and for which the Contractor claims an inability to retain MBEs or WBEs;
- (v) The Contractor held meetings with MBEs and/or WBEs prior to the date their bids or proposals were due, for the purpose of explaining in detail the scope and requirements of the work for which their bids or proposals were solicited;
- (vi) The Contractor made efforts to negotiate with MBEs and/or WBEs as relevant to perform specific subcontracts, or act as suppliers or service providers;

- (vii) Timely written requests for assistance made by the Contractor to Agency's M/WBE liaison officer and to DSBS;
- (viii) Description of how recommendations made by DSBS and Agency were acted upon and an explanation of why action upon such recommendations did not lead to the desired level of participation of MBEs and/or WBEs.

Agency's M/WBE officer shall provide written notice to the Contractor of the determination.

- (b) The Agency may modify the **Participation Goals** when the scope of the work has been changed by the Agency in a manner that affects the scale and types of work that the Contractor indicated in its **M/WBE Utilization Plan** would be awarded to subcontractors.
- 12. If the Contractor was required to identify in its bid or proposal the MBEs and/or WBEs they intended to use in connection with the performance of the Contract or Task Order, substitutions to the identified firms may only be made with the approval of the Agency, which shall only be given when the Contractor has proposed to use a firm that would satisfy the **Participation Goals** to the same extent as the firm previously identified, unless the Agency determines that the Contractor has established, with appropriate documentary and other evidence, that it made reasonable, good faith efforts. In making such determination, the Agency shall require evidence of the efforts listed in Section 11(a) above, as applicable, along with any other relevant factors.
- 13. If this Contract is for an indefinite quantity of construction, standard or professional services or is a requirements type contract and the Contractor has submitted an **M/WBE** Utilization Plan and has committed to subcontract work to MBEs and/or WBEs in order to meet the **Participation Goals**, the Contractor will not be deemed in violation of the M/WBE Program requirements for this Contract with regard to any work which was intended to be subcontracted to an MBE and/or WBE to the extent that the Agency has determined that such work is not needed.
- 14. If **Participation Goals** have been established for this Contract or a Task Order issued pursuant to this Contract, at least once annually during the term of the Contract or Task Order, as applicable, Agency shall review the Contractor's progress toward attainment of its **M/WBE** Utilization Plan, including but not limited to, by reviewing the percentage of work the Contractor has actually awarded to MBE and/or WBE subcontractors and the payments the Contractor made to such subcontractors.
- 15. If **Participation Goals** have been established for this Contract or a Task Order issued pursuant to this Contract, Agency shall evaluate and assess the Contractor's performance in meeting those goals, and such evaluation and assessment shall become part of the Contractor's overall contract performance evaluation.

PART B

MISCELLANEOUS

- 1. The Contractor shall take notice that, if this solicitation requires the establishment of a **M/WBE** Utilization Plan, the resulting contract may be audited by DSBS to determine compliance with Section 6-129. See §6-129(e)(10). Furthermore, such resulting contract may also be examined by the City's Comptroller to assess compliance with the **M/WBE** Utilization Plan.
- 2. Pursuant to DSBS rules, construction contracts that include a requirement for a **M/WBE** Utilization Plan shall not be subject to the law governing Locally Based Enterprises set forth in Section 6-108.1 of the Administrative Code of the City of New York.

- 3. DSBS is available to assist contractors and potential contractors in determining the availability of MBEs and/or WBEs to participate as subcontractors, and in identifying opportunities that are appropriate for participation by MBEs and/or WBEs in contracts.
- 4. Prospective contractors are encouraged to enter into qualified joint venture agreements with MBEs and/or WBEs as defined by Section 6-129(c)(30).
- 5. By submitting a bid or proposal the Contractor hereby acknowledges its understanding of the M/WBE Program requirements set forth herein and the pertinent provisions of Section 6-129, and any rules promulgated thereunder, and if awarded this Contract, the Contractor hereby agrees to comply with the M/WBE Program requirements of this Contract and pertinent provisions of Section 6-129, and any rules promulgated thereunder, all of which shall be deemed to be material terms of this Contract. The Contractor hereby agrees to make all reasonable, good faith efforts to solicit and obtain the participation of MBEs and/or WBEs to meet the required **Participation Goals**.

ARTICLE II. ENFORCEMENT

- 1. If Agency determines that a bidder or proposer, as applicable, has, in relation to this procurement, violated Section 6-129 or the DSBS rules promulgated pursuant to Section 6-129, Agency may disqualify such bidder or proposer, as applicable, from competing for this Contract and the Agency may revoke such bidder's or proposer's prequalification status, if applicable.
- 2. Whenever Agency believes that the Contractor or a subcontractor is not in compliance with Section 6-129 or the DSBS rules promulgated pursuant to Section 6-129, or any provision of this Contract that implements Section 6-129, including, but not limited to any **M/WBE** Utilization Plan, Agency shall send a written notice to the Contractor describing the alleged noncompliance and offering the Contractor an opportunity to be heard. Agency shall then conduct an investigation to determine whether such Contractor or subcontractor is in compliance.
- 3. In the event that the Contractor has been found to have violated Section 6-129, the DSBS rules promulgated pursuant to Section 6-129, or any provision of this Contract that implements Section 6-129, including, but not limited to, any **M/WBE** Utilization Plan, Agency may determine that one of the following actions should be taken:
 - (a) entering into an agreement with the Contractor allowing the Contractor to cure the violation;
 - (b) revoking the Contractor's pre-qualification to bid or make proposals for future contracts;
 - (c) making a finding that the Contractor is in default of the Contract;
 - (d) terminating the Contract;
 - (e) declaring the Contractor to be in breach of Contract;
 - (f) withholding payment or reimbursement;
 - (g) determining not to renew the Contract;
 - (h) assessing actual and consequential damages;
 - (i) assessing liquidated damages or reducing fees, provided that liquidated damages may be based on amounts representing costs of delays in carrying out the purposes of the M/WBE Program, or in meeting the purposes of the Contract, the costs of meeting utilization goals through additional

procurements, the administrative costs of investigation and enforcement, or other factors set forth in the Contract;

- (j) exercising rights under the Contract to procure goods, services or construction from another contractor and charge the cost of such contract to the Contractor that has been found to be in noncompliance; or
- (k) taking any other appropriate remedy.
- 4. If an **M/WBE** Utilization Plan has been submitted, and pursuant to this Article II, Section 3, the Contractor has been found to have failed to fulfill its **Participation Goals** contained in its **M/WBE** Utilization Plan or the **Participation Goals** as modified by Agency pursuant to Article I, Part A, Section 11, Agency may assess liquidated damages in the amount of ten percent (10%) of the difference between the dollar amount of work required to be awarded to MBE and/or WBE firms to meet the **Participation Goals** and the dollar amount the Contractor actually awarded and paid, and/or credited, to MBE and/or WBE firms. In view of the difficulty of accurately ascertaining the loss which the City will suffer by reason of Contractor's failure to meet the **Participation Goals**, the foregoing amount is hereby fixed and agreed as the liquidated damages that the City will suffer by reason of such failure, and not as a penalty. Agency may deduct and retain out of any monies which may become due under this Contract the amount of any such liquidated damages; and in case the amount which may become due under this Contract shall be less than the amount of liquidated damages suffered by the City, the Contractor shall be liable to pay the difference.
- 5. Whenever Agency has reason to believe that an MBE and/or WBE is not qualified for certification, or is participating in a contract in a manner that does not serve a commercially useful function (as defined in Section 6-129(c)(8)), or has violated any provision of Section 6-129, Agency shall notify the Commissioner of DSBS who shall determine whether the certification of such business enterprise should be revoked.
- 6. Statements made in any instrument submitted to Agency pursuant to Section 6-129 shall be submitted under penalty of perjury and any false or misleading statement or omission shall be grounds for the application of any applicable criminal and/or civil penalties for perjury. The making of a false or fraudulent statement by an MBE and/or WBE in any instrument submitted pursuant to Section 6-129 shall, in addition, be grounds for revocation of its certification.
- 7. The Contractor's record in implementing its **M/WBE** Utilization Plan shall be a factor in the evaluation of its performance. Whenever Agency determines that a Contractor's compliance with an **M/WBE** Utilization Plan has been unsatisfactory, Agency shall, after consultation with the City Chief Procurement Officer, file an advice of caution form for inclusion in PASSPort as caution data.

Affirmation

The Bidder affirms and declares:

- 1. The said bidder is of lawful age and the only one interested in this bid; and no person, firm or corporation other than hereinbefore named has any interest in this bid, or in the Contract proposed to be taken.
- 2. By submission of this bid, each bidder and each person signing on behalf of any bidder certifies, and in the case of a joint bid each party thereto certifies as to its own organization, under penalty of perjury, that to the best of its knowledge and belief: (1) the prices in this bid have been arrived at independently without collusion, consultation, communication or agreement, for the purpose of restricting competition, as to any matter relating to such prices with any other bidder or with any competitor; (2) unless otherwise required by law, the prices quoted in this bid have not been knowingly disclosed by the bidder and will not knowingly be disclosed by the bidder prior to opening, directly or indirectly, to any other bidder or to any competitor; and (3) no attempt has been made or will be made by the bidder to induce any other person, partnership or corporation to submit or not to submit a bid for the purpose of restricting competition.
- 3. No councilman or other officer or employee or person whose salary is payable in whole or in part from the City Treasury is directly or indirectly interested in this bid, or in the supplies, materials, equipment, work or labor to which it relates, or in any of the profits thereof.
- 4. The bidder is not in arrears to the City of New York upon debt or contract or taxes, and is not a defaulter, as surety or otherwise, upon any obligation of the City of New York, and has not been declared not responsible, or disqualified, by any agency of the City of New York or State of New York, nor is there any proceeding pending relating to the responsibility or qualification of the bidder to receive public contracts except as set forth on the Affirmation included as disclosed in PASSPort.
- 5. The bidder hereby affirms that is has paid all applicable City income, excise and other taxes for all it has conducted business activities in New York City.
- 6. The bidder, as an individual, or as a member, partner, director or officer of the bidder, if the same be a firm, partnership or corporation, executes this document expressly warranting and representing that should this bid be accepted by the City and the Contract awarded to him, he and his subcontractors engaged in the performance:
 - (1) will comply with the provisions of Section 6-108 of the Administrative Code of the City of New York and the non-discrimination provisions of Section 220a of the New York State Labor Law, as more expressly and in detail set forth in the Agreement; (2) will comply with Section 6-109 of the Administrative Code of the City of New York in relation to minimum wages and other stipulations as more expressly and in detail set forth in the Agreement; (3) have complied with the provisions of the aforesaid laws since their respective effective dates, and (4) will post notices to be furnished by the City, setting forth the requirements of the aforesaid laws in prominent and conspicuous places in each and every plant, factory, building and structure where employees engaged in the performance of the Contract can readily view it, and will continue to keep such notices posted until the supplies, materials and equipment, or work labor and services required to be furnished or rendered by the Contractor have been finally accepted by the City. In the event of any breach or violation of the foregoing, the Contractor may be subject to damages, liquidated or otherwise, cancellation of the Contract and suspension as a

bidder for a period of three years. (The words, "the bidder", "he", "his", and "him" where used shall mean the individual bidder, firm, partnership or corporation executing this bid).

7. Compliance Report

The bidder, as an individual, or as a member, partner, director, or officer of the bidder, if the same be a firm, partnership, or corporation, (1) represents that his attention has been specifically drawn to Executive Order No. 50, dated April 25, 1980, on Equal Employment Compliance of the contract, and (2) warrants that he will comply with the provisions of Executive Order No. 50. The Employment Report must be submitted as part of the bid.

- 8. The bidder, as an individual, or as a member, partner, director, or officer of the bidder, if the same be a firm, partnership, or corporation, executes this document expressly warranting that he will comply with: (1) the provision of the contract on providing records, Chapter 8.
- 9. By submission of this bid, the bidder certifies that it now has and will continue to have the financial capability to fully perform the work required for this contract. Any award of this contract will be made in reliance upon such certification. Upon request therefor, the bidder will submit written verification of such financial capability in a form that is acceptable to the department.
- 10. In accordance with Section 165 of the State Finance Law, the bidder agrees that tropical hardwoods, as defined in Section 165 of the State Finance Law, shall not be utilized in the performance of this Contract, except as the same are permitted by the foregoing provision of law.
- 11. The bidder has visited and examined the site of the work and has carefully examined the Contract in the form approved by the Corporation Counsel, and will execute the Contract and perform all its items, covenants and conditions, and will provide, furnish and deliver all the work, materials, supplies, tools and appliances for all labor and materials necessary or required for the hereinafter named work, all in strict conformity with the Contract, for the prices set forth in the Bid Schedule.
- 12. M/WBE UTILIZATION PLAN: By signing its bid, the bidder agrees to the M/WBE Vendor Certification and Required Affirmations set forth below, unless a full waiver of the Participation Goals is granted.

I hereby:

- 1) acknowledge my understanding of the M/WBE participation requirements as set forth in this Contract and the pertinent provisions of Section 6-129 of the Administrative Code of the City of New York and the rules promulgated thereunder;
- 2) affirm that the information supplied in support of the M/WBE Utilization Plan is true and correct;
- 3) agree, if awarded this Contract, to comply with the M/WBE participation requirements of this Contract, the pertinent provisions of Section 6-129, and the rules promulgated thereunder, all of which shall be deemed to be material terms of this Contract;
- 4) agree and affirm that it is a material term of this Contract that the Vendor will award the total dollar value of the M/WBE Participation Goals to certified MBEs and/or WBEs, unless a full waiver is obtained or such goals are modified by the Agency; and

agree and affirm, if awarded this Contract, to make all reasonable, good faith efforts to meet the M/WBE Participation Goals, or If a partial waiver is obtained or such goals are modified by the Agency, to meet the modified Participation Goals by soliciting and obtaining the participation of certified MBE and/or WBE firms.

Bid Schedule

The Questionnaire in the PASSPort system contains the Bid Schedule. Items listed in the Bid Schedule shall comply with the requirements of the corresponding sections of the specifications detailed in the table below. All references to the Standard Specifications, Details, Standards and Drawings shall be to the version in effect at the time of bid.

NOTES:

- "XXX" in the table below signifies any possible combination of characters and spaces.
- The table below may contain item formats which are not included in the Bid Schedule.

Please refer to the Bid Schedule to determine which specifications apply.

Item Number Format	Applicable Specifications
4.XXX	NYC Department of Transportation ("DOT") Standard Highway Specifications,
6.XXX	as amended in the R-Pages, located in Volume 3 of 3 herein;
7.XXX	AND
8.XXX	NYC DOT Standard Details of Construction;
(Except 8.01 XXX; see below)	OR,
9.XXX	if the item is not contained within the Standard Specifications, then see the
HW-XXX	applicable New Sections in the I-Pages, located in Volume 3 of 3 herein.
	NYC Department of Environmental Protection ("DEP") Standard Sewer and Water Main Specifications, as amended in the R-Pages and SW-Pages, located in Volume 3 of 3 herein;
1.XXX	AND
50.XXX through 55.XXX	NYC DEP Specifications for Trunk Main Work;
60.XXX through 66.XXX	AND
70.XXX through 79.XXX	NYC DEP Sewer Design Standards;
(Except 79.11XXX; see below)	AND
DSS XXX	NYC DEP Water Main Standard Drawings;
DSW XXX	OR,
	<i>if the item is not contained within the Standard Specifications,</i> then see the Amendments to the Standard Sewer and Water Main Specifications in the SW-Pages, located in Volume 3 of 3 herein.
GI-XXX	New Sections in the I-Pages, located in Volume 3 of 3 herein
PM-XXX	AND
ROW XXX	NYC DEP Standards for Green Infrastructure.

Item Number Format	Applicable Specifications					
UTL-XXX	Gas Cost Sharing Standard Specifications in the EP7-Pages, located in Volume 3 of 3 herein.					
83X.XXX						
MX.XXX						
MP XXX						
NYC-XXX						
NYCT-XXX	New Sections in the I-Pages, located in Volume 3 of 3 herein.					
NYPD-XXX						
P XXX						
PK-XXX						
BMP-XXX	Specifications for Construction of Best Management Practice (BMP) and Mitigation Area in the BMP-Pages, located in Volume 3 of 3 herein.					
E XXX	Specifications for the Specialty Electrical Works in the EL-Pages, located in					
ME XXX	Volume 3 of 3 herein.					
	NYC DOT Division of Street Lighting Specifications					
SL-XXX	AND					
	NYC Division of Street Lighting Standard Drawings.					
	NYC DOT Specifications for Traffic Signals and Intelligent Transportation Systems					
T-XXX	AND					
	NYC DOT Traffic Signal Standard Drawings.					
JB XXX	Joint Bid Specifications in the JB-Pages, located in Volume 3 of 3 herein.					
8.01 XXX	Specifications for Handling, Transportation and Disposal of Nonhazardous and Potentially Hazardous Contaminated Materials in the HAZ-Pages, located in Volume 3 of 3 herein.					
67.XXX	Specifications for Abatement of Coal Tar Wrap Asbestos Containing Materials in the ASB-Pages, located in Volume 3 of 3 herein.					
79.11XXX	Specifications for Abatement of Transit Authority Duct Insulation Asbestos Containing Materials in the ASB-Pages, located in Volume 3 of 3 herein.					

Pre-Award Process

The bidder is advised that as part of the pre-award review of its bid, it may be required to submit the information described in Sections (A) through (D) below. If required, the bidder must submit such information within five (5) business days following receipt of notification from DDC that it is among the low bidders. Such notification from DDC will be by email and will specify the types of information which must be submitted directly to DDC.

In the event the bidder fails to submit the required information within the specified time frame, its bid may be rejected as nonresponsive.

- (A) **Project Reference Form**: If required, the bidder must complete and submit the Project Reference Form set forth in this Bid Booklet. The Project Reference Form consists of 3 parts: (1) Contracts Completed by the Bidder, (2) Contracts Currently Under Construction by the Bidder, and (3) Pending Contracts Not Yet Started by the Bidder.
- (B) **Copy of License**: If required, the bidder must submit a copy of the license under which the bidder will be performing the work. Such license must clearly show the following: (1) Name of the Licensee, (2) License Number, and (3) Expiration date of the License. A copy of the license will be required from bidders for the following contracts: Plumbing Work, Electrical Work and Asbestos Abatement.
- (C) **Financial Information**: If required, the bidder must submit the financial information described below:
 - (1) Audited Financial Statements: Financial statements (Balance Sheet and Income Statement) of the entity submitting the bid, as audited by an independent auditor licensed to practice as a certified public accountant (CPA). Audited financial statements for the three most recent fiscal years must be submitted. Each such financial statement must include the auditor's standard report.
 - If the bidder does not have audited financial statements, it must submit an affidavit attesting to the fact that the bidder does not have such statements. In addition, the bidder must submit the following documentation covering the three most recent fiscal years: signed federal tax returns, unaudited financial statements, and a "certified review letter" from a certified public accountant (CPA) verifying the unaudited financial statements.
 - Unless the most recent audited or unaudited financial statement was issued within ninety (90) days, the bidder must submit interim financial information that includes data on financial position and results of operation (income data) for the current fiscal year. Such information may be summarized on a monthly or quarterly basis or at other intervals.
 - (2) Schedule of Aged Accounts Receivable, including portion due within ninety (90) days.

- (D) **Project Specific Information**: If required, the bidder must submit the project specific information described below:
 - (1) Statement indicating the number of years of experience the bidder has had and in what type of construction.
 - (2) Resumes of all key personnel to be involved in the project, including the proposed project superintendent.
 - (3) List of significant pieces of equipment expected to be used for the contract, and whether such equipment is owned or leased.
 - (4) Description of work expected to be subcontracted, and to what firms, if known.
 - (5) List of key material suppliers.
 - (6) Preliminary bar chart time schedule
 - (7) Contractor's expected means of financing the project. This should be based on the assumption that the contractor is required to finance 2X average monthly billings throughout the contract period.
 - (8) Any other issues the contractor sees as impacting his ability to complete the project according to the contract.

In addition to the information described in Sections (A) through (D) above, the bidder shall submit such additional information as the Commissioner may require, including without limitation, an explanation or justification for specific unit price items.

The bidder is further advised that it may be required to attend a pre-award meeting with DDC representatives. If such a meeting is convened, the bidder will be advised as to any additional material to be provided.

Project References

A. Contracts completed by the bidder

List all contracts substantially completed within the last 4 years, up to a maximum of 10 projects, in descending order of date of substantial completion.

Project & Location	Contract Type	Contract Amount (\$000)	Date Completed	Owner Reference & Tel. No.	Architect/Engineer Reference & Tel. No. (if different from owner)

B. Contracts currently under construction by the bidder

List all contracts currently under construction even if they are not similar to the contract being awarded.

Project & Location	Contract Type	Contract Amount (\$000)	Subcontracted to Others (\$000)	Uncompleted Portion (\$000)	Date Scheduled to Complete	Owner Reference & Tel. No.	Architect/ Engineer Reference & Tel. No. (if different from owner)

C. Pending contracts not yet started by the bidder

List all contracts awarded to or won by the bidder but not yet started.

Project & Location	Contract Type	Contract Amount (\$000)	Date Scheduled to Start	Owner Reference & Tel. No.	Architect/Engineer Reference & Tel. No. (if different from owner)

QUALIFICATION FORM

Name of Contractor: Pertetto Enterprises Company Inc
Name of Project: SER 002323
Location of Project: Staten Island, N.Y.
Owner or Owner's representative (Architect or Engineer) who is familiar with the work performed:
Name: Myc DDC - Hiterara Pate
Title: Deputy Director Phone Number: (646) 739-7126
Brief description of the Project completed or the Project in progress: Installation of
watermains, replaisment of sanitary and storm sowers
Was the Project performed as a prime, a subcontractor or a sub-subcontractor:
Amount of Contract, Subcontract or Sub-subcontract:
Start Date and Completion Date: 12/17/18 - 6/13/20
Name of Contractor: Perfetto Entererises Company
Name of Project: SEK201BS7
Location of Project: Brooklyn NY
Owner or Owner's representative (Architect or Engineer) who is familiar with the work performed:
Name: Fathi Husein
Title: Engineer In Charge Phone Number: (347) 924 - 2265
Brief description of the Project completed or the Project in progress: Progress: Progress:
of collapsed or detective sanitary and storm severs
Was the Project performed as a prime, a subcontractor or a sub-subcontractor:
Amount of Contract, Subcontract or Sub-subcontract: 8,236,607
Start Date and Completion Date: 8 30 19 - 2 24 21



Project ID: SEQNS003 ePIN: 85023B0062

Col. 1	Col. 2	Col. 3	Col. 4	Col. 5	Col. 6	Col. 7	Col.8
			Engineer's				
Seq. No	Item Number	Item Description	Estimate of	Unit	Unit Price	Extended Amount	Price Criteria
			Quantity				
		ASPHALTIC CONCRETE WEARING COURSE, 1-1/2" THICK	1,700.00		\$25.00		
		ASPHALTIC CONCRETE WEARING COURSE, 2" THICK	2,576.00		\$25.00	. ,	
		ASPHALTIC CONCRETE WEARING COURSE, 3" THICK	25,500.00		\$22.00	· · · · ·	
4 4		ASPHALTIC CONCRETE MIXTURE	3,902.00	TONS	\$120.00	\$468,240.00	
5 4	I.04 H	CONCRETE BASE FOR PAVEMENT, VARIABLE THICKNESS FOR TRENCH RESTORATION, (HIGH-EARLY STRENGTH)	813.00	C.Y.	\$350.00	\$284,550.00	
6 4	I.04 HA	CONCRETE BASE FOR PAVEMENT, 6" THICK (HIGH-EARLY STRENGTH)	1,500.00	C.Y.	\$325.00	\$487,500.00	
7 4	I.04 HD	CONCRETE BASE FOR PAVEMENT, 9" THICK (HIGH-EARLY STRENGTH)	4,100.00	C.Y.	\$325.00	\$1,332,500.00	
8 4	I.05 AX	HIGH-EARLY STRENGTH REINFORCED CONCRETE PAVEMENT (BUS STOPS)	125.00	C.Y.	\$800.00	\$100,000.00	
9 4	AA 80.I	CONCRETE CURB (18" DEEP)	5,706.00	L.F.	\$60.00	\$342,360.00	
10 4	I.09 AD	STRAIGHT STEEL FACED CONCRETE CURB (18" DEEP)	200.00	L.F.	\$150.00	\$30,000.00	
11 4	I.09 AE	STRAIGHT STEEL FACED CONCRETE CURB (21" DEEP)	5,000.00	L.F.	\$115.00	\$575,000.00	
12 4	I.09 AF	STRAIGHT STEEL FACED CONCRETE CURB (27" DEEP)	300.00	L.F.	\$150.00	\$45,000.00	
13 4	1.09 BE	DEPRESSED STEEL FACED CONCRETE CURB (21" DEEP)	600.00	L.F.	\$150.00	\$90,000.00	
14 4	1.09 CD	CORNER STEEL FACED CONCRETE CURB (18" DEEP)	1,320.00	L.F.	\$165.00	\$217,800.00	
15 4	1.09 CE	CORNER STEEL FACED CONCRETE CURB (21" DEEP)	577.00	L.F.	\$170.00	\$98,090.00	
16 4	I.13 AAS	4" CONCRETE SIDEWALK (UNPIGMENTED)	50,524.00	S.F.	\$14.00	\$707,336.00	
17 4	I.13 BAS	7" CONCRETE SIDEWALK (UNPIGMENTED)	27,085.00	S.F.	\$16.00	\$433,360.00	
18 4	I.13 DE	EMBEDDED PREFORMED DETECTABLE WARNING UNITS	960.00	S.F.	\$30.00	\$28,800.00	
19 4	1.15	TOPSOIL	400.00	C.Y.	\$100.00	\$40,000.00	
20 4	I.16 AA	TREES REMOVED (4" TO UNDER 12" CALIPER)	2.00	EACH	\$1,000.00	\$2,000.00	
21 4	I.16 AB	TREES REMOVED (12" TO UNDER 18" CALIPER)	2.00	EACH	\$1,000.00	\$2,000.00	
22 4	1.16 AC	TREES REMOVED (18" TO UNDER 24" CALIPER)	2.00	EACH	\$1,000.00	\$2,000.00	
23 4	I.16 BA	TREES PLANTED, 2-1/2" TO 3" CALIPER, ALL TYPES	12.00	EACH	\$1,300.00	\$15,600.00	
24 4	I.16 BA505	TREES PLANTED, 2-1/2" TO 3" CALIPER, ALL TYPES, IN 5' X 5' TREE PITS	20.00		\$1,300.00	\$26,000.00	
25 4		STUMP REMOVAL	7.00	EACH	\$500.00	\$3,500.00	
26 4	I.18 A	MAINTENANCE TREE PRUNING (UNDER 12" CAL.)	61.00	EACH	\$250.00	\$15,250.00	
27 4	I.18 B	MAINTENANCE TREE PRUNING (12" TO UNDER 18" CAL.)	29.00	EACH	\$250.00	\$7,250.00	
28 4	I.18 C	MAINTENANCE TREE PRUNING (18" TO UNDER 24" CAL.)	6.00	EACH	\$250.00	\$1,500.00	
29 4	I.18 D	MAINTENANCE TREE PRUNING (24" CAL. AND OVER)	15.00	EACH	\$250.00	\$3,750.00	
30 4		SODDING	3,919.00	S.Y.	\$25.00	\$97,975.00	
31 4	1.20	SEEDING	619.00	S.Y.	\$6.00	\$3,714.00	
32 4	1.21	TREE CONSULTANT	1,208.00	P/HR	\$75.00	\$90,600.00	
33 5	60.21M3C024D	24" R.C.P. CLASS III STORM SEWER, ON CONCRETE CRADLE	1,191.00	L.F.	\$475.00	\$565,725.00	
34 5	0.21M3C030D	30" R.C.P. CLASS III STORM SEWER, ON CONCRETE CRADLE	860.00	L.F.	\$500.00	\$430,000.00	
35 5		30" R.C.P. CLASS III STORM SEWER, ENCASED IN CONCRETE	407.00	L.F.	\$525.00	\$213,675.00	
36 5	50.31MC12	12" E.S.V.P. STORM SEWER, ON CONCRETE CRADLE	626.00	L.F.	\$475.00	\$297,350.00	
37 5	50.31MC15	15" E.S.V.P. STORM SEWER, ON CONCRETE CRADLE	350.00	L.F.	\$525.00	\$183,750.00	
38 5	50.31MC18	18" E.S.V.P. STORM SEWER, ON CONCRETE CRADLE	465.00	L.F.	\$550.00	\$255,750.00	
39 5	0.31ME12	12" E.S.V.P. STORM SEWER, ENCASED IN CONCRETE	191.00	L.F.	\$500.00	\$95,500.00	
40 5	50.31SC10	10" E.S.V.P. SANITARY SEWER, ON CONCRETE CRADLE	3,888.00	L.F.	\$500.00	\$1,944,000.00	
41 5		12" E.S.V.P. SANITARY SEWER, ON CONCRETE CRADLE	460.00	L.F.	\$515.00	\$236,900.00	
		CHAMBER NO. 1		EACH	\$125,000.00		
		CHAMBER NO. 2		EACH	\$125,000.00		
		CHAMBER NO. 3		EACH	\$125,000.00		
		STANDARD 4'-0" DIAMETER PRECAST MANHOLE	10.00		\$7,000.00		
46 5		STANDARD 5'-0" DIAMETER PRECAST MANHOLE	9.00	EACH	\$9,000.00	\$81,000.00	
		STANDARD 6'-0" DIAMETER PRECAST MANHOLE		EACH	\$12,000.00		
		STANDARD 7'-0" DIAMETER PRECAST MANHOLE		EACH	\$16,000.00		
		STANDARD 8'-0" DIAMETER PRECAST MANHOLE		EACH	\$20,000.00	\$20,000.00	
		STANDARD MANHOLE TYPE A-1		EACH	\$6,000.00		
		REPLACEMENT OF EXISTING MANHOLE FRAME AND COVER		EACH	\$1,500.00	· · · · ·	



Project ID: SEQNS003 ePIN: 85023B0062

Col. 1	Col. 2	Col. 3	Col. 4	Col. 5	Col. 6	Col. 7	Col.8
Seq. No	Item Number	Item Description	Engineer's Estimate of Quantity	Unit	Unit Price	Extended Amount	Price Criteria
52	51.41S001	STANDARD CATCH BASIN, TYPE 1	52.00	EACH	\$7,000.00	\$364,000.00	
53	52.11D12	12" DUCTILE IRON PIPE BASIN CONNECTION	1,530.00	L.F.	\$300.00	\$459,000.00	
54	52.31V06S10	6" E.S.V.P. SPUR FOR HOUSE CONNECTION ON 10" E.S.V.P. SANITARY SEWER	138.00	EACH	\$300.00	\$41,400.00	
55	52.31V06S12	6" E.S.V.P. SPUR FOR HOUSE CONNECTION ON 12" E.S.V.P. SANITARY SEWER	4.00	EACH	\$400.00	\$1,600.00	
56	52.31V08S10	8" E.S.V.P. SPUR FOR HOUSE CONNECTION ON 10" E.S.V.P. SANITARY SEWER	10.00	EACH	\$300.00	\$3,000.00	
57	52.41V06N	NEW 6" E.S.V.P. HOUSE CONNECTION DRAIN ON CONCRETE CRADLE	220.00	L.F.	\$150.00	\$33,000.00	
58	52.41V06R	6" E.S.V.P. HOUSE CONNECTION DRAIN ON CONCRETE CRADLE (RECONNECTION)	950.00	L.F.	\$75.00	\$71,250.00	
59	52.41V08R	8" E.S.V.P. HOUSE CONNECTION DRAIN ON CONCRETE CRADLE (RECONNECTION)	30.00	L.F.	\$150.00	\$4,500.00	
60	53.11DR	TELEVISION INSPECTION AND DIGITAL AUDIO-VISUAL RECORDING OF SEWERS	8,243.00	L.F.	\$6.00	\$49,458.00	
61	54.12CS	CLEANING OF DRAINAGE STRUCTURES	120.00	C.Y.	\$150.00	\$18,000.00	
62	55.11AB	ABANDONING BASINS AND INLETS	52.00	EACH	\$250.00	\$13,000.00	
63	6.01 AC	CLEARING AND GRUBBING	762.00	S.Y.	\$5.00	\$3,810.00	
64	6.02 AAN	UNCLASSIFIED EXCAVATION	10,150.00	C.Y.	\$95.00	\$964,250.00	
65	6.02 PA	PNEUMATIC EXCAVATION AROUND TREES	78.00	C.Y.	\$250.00	\$19,500.00	
66	6.02 PB	BACKFILLING AROUND TREES	3.00	C.Y.	\$250.00	\$750.00	
67	6.09 AH	CONCRETE HEADER (6" TOP X 30" DEEP)	200.00	L.F.	\$150.00	\$30,000.00	
68	6.25 RS	TEMPORARY SIGNS	8,695.00	S.F.	\$5.00	\$43,475.00	
69	6.26	TIMBER CURB	12,500.00	L.F.	\$3.00	\$37,500.00	
70	6.28 AA	LIGHTED TIMBER BARRICADES	2,169.00	L.F.	\$3.00	\$6,507.00	
71	6.34 AB	CHAIN LINK FENCE, 4'-0" HIGH	100.00	L.F.	\$25.00	\$2,500.00	
72	6.40 DU	ENGINEER'S FIELD OFFICE (JOINT USE) (TYPE DU)	36.00	MONTH	\$6,000.00	\$216,000.00	
73	6.43 D	DIGITAL PHOTOGRAPHS	2,093.00	SETS	\$25.00	\$52,325.00	
74	6.44	THERMOPLASTIC REFLECTORIZED PAVEMENT MARKINGS (4" WIDE)	20,720.00	L.F.	\$1.00	\$20,720.00	
75	6.49	TEMPORARY PAVEMENT MARKINGS (4" WIDE)	6,400.00	L.F.	\$1.00	\$6,400.00	
76	6.52 CG	CROSSING GUARD	7,425.00	P/HR	\$35.00	\$259,875.00	
77	6.53	REMOVE EXISTING LANE MARKINGS (4" WIDE)	13,200.00	L.F.	\$1.00	\$13,200.00	
	6.55	SAWCUTTING EXISTING PAVEMENT	880.00	L.F.	\$6.00	\$5,280.00	
79	6.75	GRINDING EXISTING ASPHALTIC CONCRETE WEARING COURSE	1,000.00	C.Y.	\$75.00	\$75,000.00	
	6.82 A	REMOVING EXISTING TRAFFIC AND STREET NAME SIGNS	122.00	S.F.	\$25.00	\$3,050.00	
81	6.82 B	REMOVING EXISTING TRAFFIC AND STREET NAME SIGN POSTS	167.00	L.F.	\$25.00	\$4,175.00	
82	6.83 AA	FURNISHING NEW NON-REFLECTORIZED TRAFFIC SIGNS	23.00	S.F.	\$25.00	\$575.00	
83	6.83 AB	FURNISHING NEW TRAFFIC SIGN POSTS	164.00	L.F.	\$25.00	\$4,100.00	
84	6.83 AR	FURNISHING NEW REFLECTORIZED TRAFFIC SIGNS	120.00	S.F.	\$25.00	\$3,000.00	
	6.83 BA	INSTALLING TRAFFIC SIGNS	123.00	S.F.	\$25.00	\$3,075.00	
86	6.83 BB	INSTALLING TRAFFIC SIGN POSTS	167.00	L.F.	\$25.00	\$4,175.00	
87	6.84 B	LOLLIPOP TYPE BUS STOP SIGNS	1.00	F.S.	\$10,000.00	\$10,000.00	PRICE BID SHALL BE FOR THE FIXED SUM OF \$ 10,000.00
	6.86 AA	FURNISHING NEW STREET NAME SIGNS	120.00	S.F.	\$25.00	\$3,000.00	1 1, 1, 1, 1, 1, 1, 1, 1, 1, 1, 1, 1, 1,
	6.86 AB	FURNISHING NEW STREET NAME SIGN POSTS	155.00	_	\$25.00	\$3,875.00	
90	6.86 BA	INSTALLING STREET NAME SIGNS	155.00	S.F.	\$25.00	\$3,875.00	
	6.86 BB	INSTALLING STREET NAME SIGN POSTS		L.F.	\$25.00	\$3,000.00	
	6.87	PLASTIC BARRELS	8,672.00		\$3.00	\$26,016.00	
	6.91	REFLECTIVE CRACKING MEMBRANE (18" WIDE)	5,570.00		\$3.00	\$16,710.00	
	6.97 D	EXTRA-HIGH-EARLY STRENGTH CONCRETE BASE PAVEMENT, VARIABLE THICKNESS (48 HOURS TRAFFIC-READY)	1,050.00		\$400.00	\$420,000.00	
95	6.99	AUDIO AND VIDEO DOCUMENTATION SURVEY	1.00	L.S.	\$30,000.00	\$30,000.00	
	60.11R520	FURNISHING AND DELIVERING 20-INCH DUCTILE IRON RESTRAINED JOINT PIPE (CLASS 55)	350.00		\$275.00	\$96,250.00	
97	60.11R606	FURNISHING AND DELIVERING 6-INCH DUCTILE IRON RESTRAINED JOINT PIPE (CLASS 56)	250.00	L.F.	\$60.00	\$15,000.00	



Project ID: SEQNS003 ePIN: 85023B0062

Col. 1	Col. 2	Col. 3	Col. 4	Col. 5	Col. 6	Col. 7	Col.8
Seq. No	Item Number	Item Description	Engineer's Estimate of Quantity	Unit	Unit Price	Extended Amount	Price Criteria
98	60.11R608	FURNISHING AND DELIVERING 8-INCH DUCTILE IRON RESTRAINED JOINT PIPE (CLASS 56)	4,700.00	L.F.	\$88.00	\$413,600.00	
99	60.11R612	FURNISHING AND DELIVERING 12-INCH DUCTILE IRON RESTRAINED JOINT PIPE (CLASS 56)	1,450.00	L.F.	\$140.00	\$203,000.00	
	60.12D06	LAYING 6-INCH DUCTILE IRON PIPE AND FITTINGS	350.00		\$50.00	\$17,500.00	
101	60.12D08	LAYING 8-INCH DUCTILE IRON PIPE AND FITTINGS	4,850.00		\$150.00	\$727,500.00	
	60.12D12	LAYING 12-INCH DUCTILE IRON PIPE AND FITTINGS	1,500.00		\$170.00		
103	60.12D20	LAYING 20-INCH DUCTILE IRON PIPE AND FITTINGS	380.00	L.F.	\$350.00	\$133,000.00	
104	60.13M0A24	FURNISHING AND DELIVERING DUCTILE IRON MECHANICAL JOINT 24-INCH DIAMETER AND SMALLER FITTINGS, INCLUDING WEDGE TYPE RETAINER GLANDS	15.00	TONS	\$5,000.00	\$75,000.00	
105	61.11DMM06	FURNISHING AND DELIVERING 6-INCH MECHANICAL JOINT DUCTILE IRON GATE VALVE COMPLETE WITH WEDGE TYPE RETAINER GLANDS	20.00	EACH	\$1,800.00	\$36,000.00	
106	61.11DMM08	FURNISHING AND DELIVERING 8-INCH MECHANICAL JOINT DUCTILE IRON GATE VALVE COMPLETE WITH WEDGE TYPE RETAINER GLANDS	14.00	EACH	\$3,500.00	\$49,000.00	
107	61.11DMM12	FURNISHING AND DELIVERING 12-INCH MECHANICAL JOINT DUCTILE IRON GATE VALVE COMPLETE WITH WEDGE TYPE RETAINER GLANDS	6.00	EACH	\$5,000.00	\$30,000.00	
108	61.11DMM20	FURNISHING AND DELIVERING 20-INCH MECHANICAL JOINT DUCTILE IRON GATE VALVE COMPLETE WITH WEDGE TYPE RETAINER GLANDS	2.00	EACH	\$28,000.00	\$56,000.00	
109	61.11TWC03	FURNISHING AND DELIVERING 3-INCH WET CONNECTION TAPPING VALVE COMPLETE WITH WEDGE TYPE RETAINER GLANDS	1.00	EACH	\$500.00	\$500.00	
110	61.11TWC04	FURNISHING AND DELIVERING 4-INCH WET CONNECTION TAPPING VALVE COMPLETE WITH WEDGE TYPE RETAINER GLANDS	1.00	EACH	\$500.00	\$500.00	
111	61.12DMM06	SETTING 6-INCH MECHANICAL JOINT DUCTILE IRON GATE VALVE COMPLETE WITH WEDGE TYPE RETAINER GLANDS	20.00	EACH	\$1,500.00	\$30,000.00	
112	61.12DMM08	SETTING 8-INCH MECHANICAL JOINT DUCTILE IRON GATE VALVE COMPLETE WITH WEDGE TYPE RETAINER GLANDS	14.00	EACH	\$2,500.00	\$35,000.00	
113	61.12DMM12	SETTING 12-INCH MECHANICAL JOINT DUCTILE IRON GATE VALVE COMPLETE WITH WEDGE TYPE RETAINER GLANDS	6.00	EACH	\$2,500.00	\$15,000.00	
114	61.12DMM20	SETTING 20-INCH MECHANICAL JOINT DUCTILE IRON GATE VALVE COMPLETE WITH WEDGE TYPE RETAINER GLANDS	2.00	EACH	\$7,500.00	\$15,000.00	
115	61.12TWC03	SETTING 3-INCH WET CONNECTION TAPPING VALVE COMPLETE WITH WEDGE TYPE RETAINER GLANDS	1.00	EACH	\$500.00	\$500.00	
116	61.12TWC04	SETTING 4-INCH WET CONNECTION TAPPING VALVE COMPLETE WITH WEDGE TYPE RETAINER GLANDS	1.00	EACH	\$500.00	\$500.00	
	62.11SD	FURNISHING AND DELIVERING HYDRANTS	20.00		\$5,000.00	\$100,000.00	
	62.12SG	SETTING HYDRANTS COMPLETE WITH WEDGE TYPE RETAINER GLANDS	20.00		\$2,500.00	\$50,000.00	
	62.13RH	REMOVING HYDRANTS	16.00		\$500.00	. ,	
	62.14FS	FURNISHING, DELIVERING AND INSTALLING HYDRANT FENDERS		EACH	\$450.00	\$18,000.00	
121	63.11VC	FURNISHING AND DELIVERING VARIOUS CASTINGS	30.00	TONS	\$2,500.00	\$75,000.00	
122	64.11EL	WITHDRAWING AND REPLACING HOUSE SERVICES USING 1-1/2-INCH OR LARGER SCREW TAPS	110.00	EACH	\$500.00	\$55,000.00	
123	64.11ST	WITHDRAWING AND REPLACING HOUSE SERVICES USING SMALLER THAN 1-1/2-INCH SCREW TAPS	150.00	EACH	\$400.00	\$60,000.00	
124	64.12COEG	CUTTING AND OFFSETTING HOUSE SERVICE WATER CONNECTIONS (EQUAL TO OR GREATER THAN 3-INCH DIAMETER)	550.00	L.F.	\$50.00	\$27,500.00	
125	64.12COLT	CUTTING AND OFFSETTING HOUSE SERVICE WATER CONNECTIONS (LESS THAN 3-INCH DIAMETER)	800.00	L.F.	\$50.00	\$40,000.00	
126	64.12ESEG	EXTENDING HOUSE SERVICE WATER CONNECTIONS (EQUAL TO OR GREATER THAN 3-INCH DIAMETER)	500.00	L.F.	\$50.00	\$25,000.00	
127	64.12ESLT	EXTENDING HOUSE SERVICE WATER CONNECTIONS (LESS THAN 3-INCH DIAMETER)	950.00	L.F.	\$50.00	\$47,500.00	



Project ID: SEQNS003 ePIN: 85023B0062

Col. 1	Col. 2	Col. 3	Col. 4	Col. 5	Col. 6	Col. 7	Col.8
Seq. No	Item Number	Item Description	Engineer's Estimate of Quantity	Unit	Unit Price	Extended Amount	Price Criteria
128	64.13WC08	FURNISHING, DELIVERING AND INSTALLING WET CONNECTION SLEEVE ON 8-INCH WATER MAIN PIPE WITH VARIOUS OUTLETS	1.00	EACH	\$1,000.00	\$1,000.00	
129	64.13WC12	FURNISHING, DELIVERING AND INSTALLING WET CONNECTION SLEEVE ON 12-INCH WATER MAIN PIPE WITH VARIOUS OUTLETS	1.00	EACH	\$1,000.00	\$1,000.00	
130	64.13WC20	FURNISHING, DELIVERING AND INSTALLING WET CONNECTION SLEEVE ON 20-INCH WATER MAIN PIPE WITH VARIOUS OUTLETS	1.00	EACH	\$1,000.00	\$1,000.00	
131	65.11BR	FURNISHING, DELIVERING AND INSTALLING BANDS, RODS, WASHERS, ETC., COMPLETE, FOR RESTRAINING JOINTS	350.00	LBS.	\$3.00	\$1,050.00	
132	65.21PS	FURNISHING AND PLACING POLYETHYLENE SLEEVE	3,500.00	L.F.	\$2.00	\$7,000.00	Unit price bid shall not be less than: \$ 2.00
133	65.31FF	FURNISHING, DELIVERING AND PLACING FILTER FABRIC	53,600.00	S.F.	\$0.10	\$5,360.00	Unit price bid shall not be less than: \$ 0.10
134	65.71SG	FURNISHING, DELIVERING AND PLACING SCREENED GRAVEL OR SCREENED BROKEN STONE BEDDING	210.00	C.Y.	\$75.00	\$15,750.00	
135	7.12 A	PROCTOR ANALYSIS	20.00	EACH	\$600.00	\$12,000.00	
136	7.12 B	IN-PLACE SOIL DENSITY TEST	60.00	EACH	\$600.00	\$36,000.00	
137	7.13 B	MAINTENANCE OF SITE	30.00	MONTH	\$10,000.00	\$300,000.00	
138	7.19	LOAD TRANSFER JOINT	1,060.00	L.F.	\$5.00	\$5,300.00	
139	7.35	PEDESTRIAN CHANNELIZER	24,200.00	L.F.	\$3.00	\$72,600.00	
140	7.88 AA	RODENT INFESTATION SURVEY AND MONITORING	1.00	L.S.	\$13,800.00	\$13,800.00	Unit price bid shall not be less than: \$ 13,800.00
141	7.88 AB	RODENT BAIT STATIONS	342.00	EACH	\$63.00	\$21,546.00	Unit price bid shall not be less than: \$ 63.00
142	7.88 AC	BAITING OF RODENT BAIT STATIONS	342.00	EACH	\$11.00	\$3,762.00	Unit price bid shall not be less than: \$ 11.00
143	7.88 AD	WATERBUG BAIT APPLICATIONS	31.00	BLOCK	\$70.00		Unit price bid shall not be less than: \$ 70.00
144	70.21DK	DECKING	4,700.00	S.Y.	\$5.00	\$23,500.00	
145	70.31FN	FENCING	29,610.00	L.F.	\$2.00	\$59,220.00	Unit price bid shall not be less than: \$ 2.00
146	70.51EO	EXCAVATION OF BOULDERS IN OPEN CUT	60.00	C.Y.	\$75.00	\$4,500.00	Unit price bid shall not be less than: \$ 75.00
147	70.61RE	ROCK EXCAVATION	80.00	C.Y.	\$150.00	\$12,000.00	
148	70.71SB	STONE BALLAST	2,400.00	C.Y.	\$15.00	\$36,000.00	Unit price bid shall not be less than: \$15.00
149	70.81CB	CLEAN BACKFILL	4,754.00	C.Y.	\$15.00		Unit price bid shall not be less than: \$15.00
150	70.91SW12	FURNISHING AND PLACING SHEETING AND BRACING IN TRENCH FOR WATER MAIN PIPE 12-INCH IN DIAMETER AND LESS	7,000.00	S.F.	\$0.01	\$70.00	
151	70.91SW20	FURNISHING AND PLACING SHEETING AND BRACING IN TRENCH FOR WATER MAIN PIPE 20-INCH IN DIAMETER	4,600.00	S.F.	\$0.01	\$46.00	
152	72.11HF	HYDRAULIC FILL FOR ABANDONED SEWERS AND WATER MAINS	130.00	C.Y.	\$175.00	\$22,750.00	
153	73.11AB	ADDITIONAL BRICK MASONRY	90.00	C.Y.	\$125.00	\$11,250.00	Unit price bid shall not be less than: \$ 62.50
154	73.21AC	ADDITIONAL CONCRETE	200.00	C.Y.	\$150.00	\$30,000.00	Unit price bid shall not be less than: \$ 62.50
155	73.31AE0	ADDITIONAL EARTH EXCAVATION INCLUDING TEST PITS (ALL DEPTHS)	2,650.00	C.Y.	\$25.00	\$66,250.00	Unit price bid shall not be less than: \$ 20.00
156	73.41AG	ADDITIONAL SELECT GRANULAR BACKFILL	200.00	C.Y.	\$65.00	\$13,000.00	Unit price bid shall not be less than: \$ 15.00
157	73.51AS	ADDITIONAL STEEL REINFORCING BARS	120.00	LBS.	\$1.00	\$120.00	Unit price bid shall not be less than: \$ 1.00
158	73.61AT	ADDITIONAL STONE BALLAST	250.00	C.Y.	\$15.00	\$3,750.00	Unit price bid shall not be less than: \$ 15.00
159	8.01 C1	HANDLING, TRANSPORTING AND DISPOSAL OF NON-HAZARDOUS CONTAMINATED SOIL	6,200.00	TONS	\$85.00	\$527,000.00	Unit price bid shall not be less than: \$85.00
160	8.01 C2	SAMPLING AND TESTING OF CONTAMINATED/POTENTIALLY HAZARDOUS SOIL FOR DISPOSAL PURPOSES	48.00	SETS	\$2,000.00	\$96,000.00	Unit price bid shall not be less than: \$ 2,000.00
161	8.01 H	HANDLING, TRANSPORTING AND DISPOSAL OF HAZARDOUS SOIL	1,000.00	TONS	\$400.00	\$400,000.00	Unit price bid shall not be less than: \$ 400.00
162	8.01 S	HEALTH AND SAFETY	1.00	L.S.	\$15,000.00	\$15,000.00	Unit price bid shall not be less than: \$ 15,000.00
163	8.01 W1	REMOVAL, TREATMENT, AND DISCHARGE/DISPOSAL OF CONTAMINATED WATER	1.00	DAY	\$1,700.00	\$1,700.00	Unit price bid shall not be less than: \$ 1,700.00
164	8.01 W2	SAMPLING AND TESTING OF CONTAMINATED WATER	1.00	SETS	\$1,400.00	\$1,400.00	Unit price bid shall not be less than: \$ 1,400.00
165	8.02 A	SPECIAL CARE EXCAVATION AND RESTORATION FOR SIDEWALK WORK	2,475.00		\$1.00	\$2,475.00	
166	8.02 B	SPECIAL CARE EXCAVATION AND RESTORATION FOR CURB WORK	100.00	L.F.	\$1.00	\$100.00	
167	9.04 HW	ALLOWANCE FOR ANTI-FREEZE ADDITIVE IN CONCRETE	1.00	F.S.	\$25,000.00	\$25,000.00	PRICE BID SHALL BE FOR THE FIXED SUM OF \$ 25,000.00
168	9.23	PRICE ADJUSTMENTS	1.00	F.S.	\$1,500,000.00		PRICE BID SHALL BE FOR THE FIXED SUM OF \$ 1,500,000.00
169	9.28	EXPANDED WORK ALLOWANCE	1.00	F.S.	\$1,650,000.00	\$1,650,000.00	PRICE BID SHALL BE FOR THE FIXED SUM OF \$ 1,650,000.00



Project ID: SEQNS003 ePIN: 85023B0062

The Committee The Committe	Col. 1	Col. 2	Col. 3	Col. 4	Col. 5	Col. 6	Col. 7	Col.8
See No.	con I	COI. E	co. 5		COI. 3	coi. o	COI. 7	COLO
170 20 STORM WATER POLUTION PECUTION 1.00 1.5 550,000.00 550,000.00 550,000.00 1.10 1.5 1.10 1.5 550,000.00 550,000.00 550,000.00 1.10 1.10 1.5 1.10 1.5 1.10 1.5 1.10 1.5 1.10 1.5 1.10 1.5 1.10 1.5 1.10 1.5 1.10 1.5 1.10 1.1	Son No	Itam Number	None Description		Hait	Limit Drice	Francisco de al Assessora	Puise Criteria
179 200 170	Seq. NO	Item Number	item Description		Unit	Onit Price	Extended Amount	Price Criteria
171 0.2 06						4	4	
177 0.7.07M 1.0.07M 1.0.000 1.0.00000 1.0.00000 1.0.								
273 0.2070 1.500			L-SHAPED EDGING					
127 G-2.08 IMPERIORATE LINER 188.00 15.7 5.7 0.5 188.00 1.7			¾" CLEAN OPEN GRADED STONE (TYPE B1)		C.Y.	\$200.00	\$1,000.00	
175 0-1286 Mersaneael Link R	173	GI-2.07D1	2"-5" CLEAN OPEN GRADED STONE (TYPE D1)	146.00	C.Y.	\$175.00	\$25,550.00	
175 G-27000-NW NON-WOVEN GETEVENT FARRE FOR DIAMAGE 586.00 St. \$10.00 \$5,860.00	174	GI-2.08	HDPE BARRIER	188.00	S.F.	\$2.00	\$376.00	
177 G9.710 PC A11	175	GI-2.08L	IMPERMEABLE LINER	54.00	S.F.	\$2.00	\$108.00	
179 G-1-11	176	GI-2.09DR-NW	NON-WOVEN GEOTEXTILE FABRIC FOR DRAINAGE	586.00	S.Y.	\$10.00	\$5,860.00	
179 G-1-11	177	GI-2.10 PC-B1	STEEL TREE PIT GUARD - POWDER COATED - TYPE 'R1' - ROLTED	509.00	L.F.	\$85.00	\$43,265,00	
175 G-2-1.1						·		
180 GH-216 ACF9								
181 G-2.16:S30								
182 G-2.186A SOUD HOPE PIPE (8" OAL) SOUD F. \$25.00 \$750.00 183 G-2.17 A GABION (WITH CLEAN OPEN GRADED STONE) G-6.00 C.Y. \$400.00 \$27,00.00 184 G-1.27 A GABION (WITH CLEAN OPEN GRADED STONE) G-6.00 C.Y. \$400.00 \$31,00.00 185 G-1.00 A REPROCED CONCRETE APRON A07.00 S.F. \$55.00 S.F. \$55.00 185 G-1.00 C CONCRETE CHARMER STRENMY AT NUET S.00 EACH \$30,000 S.F. \$55.00 187 G-1.00 C CONCRETE CHARMER STRENMY AT NUET S.00 EACH \$30,000 S.F. \$55.00 188 G-1.00 C CONCRETE CHARMER STRENMY AT NUET S.00 EACH \$30,000 S.F. \$55.00 188 G-1.00 C CONCRETE CHARMER STRENMY AT NUET S.00 EACH \$30,000 S.F. \$55.00 S.F. \$55.00 188 G-1.00 C CONCRETE WASHAWA AND POOTER FOR HYDRAULICALLY CONNECTED GREEN 33.00 F. \$500.00 S.F. \$55.00 S.F. \$, ,				. ,	
182 G-1.27 A A ABION (WITH CLEAN OPEN GRADED STONE)	101	GI-2.1033U		24.00	L.F.	\$100.00	\$2,400.00	
183 G-2.17 A GABION (WITH CLEAN OPEN GRADED STONE)	182	GI-2.16SA	SULID HUYE YIPE (8" DIA.)	30.00	L.F.	\$25.00	\$750.00	
184 GH-2.19					0.11	· ·		
185 GI-4.06 C.A RINNORCID CONCRET APRON 407.00 S.F. 595.00 538,665.00 186 GI-4.06 C.G RINNORCID CONCRETE GUITER 5.00 C.ACH 5.30.00.00 5.15,500.00 187 GI-4.06 C.G RINNORCID CONCRETE GUITER 117.00 L.F. 595.00 5.11,115.00 188 GI-4.06 C.G RINNORCID CONCRETE GUITER 117.00 L.F. 595.00 5.11,115.00 188 GI-4.06 C.G RINNORCID CONCRETE GUITER 117.00 L.F. 595.00 5.11,115.00 189 GI-4.06 C.S CONCRETE STRIPE 344.00 L.F. 550.00 5.15,500.00 199 GI-4.06 C.S RENEPORCID CONCRETE CULVER AND COVER 6.00 L.F. 595.00 5.70.00 191 GI-4.06 C.S SINCH THICK CONCRETE COVER 6.00 L.F. 595.00 5.70.00 192 GI-4.15 TOPOSIL (FOR TYPE O BIOSMALE) 10.00 C.Y. 5.70.00 193 GI-4.17 C.G SINGH STRIPE CONCRETE CULVER AND COVER 17.10 C.G. 17.00 C.Y. 17.00 C.Y								
138 GI-LA DE CCA								
187 GI-4.06 CG	185	GI-4.06 A	REINFORCED CONCRETE APRON	407.00	S.F.	\$95.00	\$38,665.00	
188 GH-4.06 CO	186	GI-4.06 CC-A	CONCRETE CHAMBER (TRENCH) AT INLET	5.00	EACH	\$3,000.00	\$15,000.00	
188 GI-4.06 CS	187	GI-4.06 CG	REINFORCED CONCRETE GUTTER	117.00	L.F.	\$95.00	\$11,115.00	
188 GI-4.06 CC RENTERCE CULVERT AND COVER 5.00 5.36,015.00 5	400	0	CONCRETE WALKWAY AND FOOTER FOR HYDRAULICALLY CONNECTED GREEN			4=00.00	446 500 00	
190 GI-4.06 CU REINFORCED CONCRETE CUIVERT AND COVER 500 LF. \$95.00 \$570.00 191 GI-4.06 CT 5 INCH THICK CONCRETE TOP 40.00 S.F. 550.00 \$2,000.00 192 GI-4.15 TOPSOIL (FOR TYPE D BIOSWALE) 10.00 C.Y. \$170.00 \$1,700.00 193 GI-4.17 D2G SHRUBS PLANTED, DECIDIOUS, 2 GALLON, ALL TYPES 171.00 EACH \$588.00 \$9,918.00 194 GI-4.17 EG2 SHRUBS PLANTED, DECIDIOUS, 2 GALLON, ALL TYPES 160.00 EACH \$558.00 \$9,918.00 195 GI-4.17 D2G SHRUBS PLANTED, DECIDIOUS, 2 GALLON, ALL TYPES 160.00 EACH \$558.00 \$9,900.00 195 GI-4.17 D2G SHRUBS PLANTED, DECIDIOUS, 2 GALLON, ALL TYPES 160.00 EACH \$558.00 \$9,900.00 195 GI-4.17 D2G ONNAMENTAL GRASS PLANTED, 1 GALLON 113.00 EACH \$530.00 \$3,390.00 197 GI-4.17 D2G ONNAMENTAL GRASS PLANTED, 1 GALLON 113.00 EACH \$30.00 \$5,500.00 198 GI-4.20 GRASS EEDING 30.00 S.Y. \$6.00 \$180.00 199 GI-4.20 INTERIN COVER SP. PLANTED, 1 GALLON 113.00 EACH \$30.00 \$5,500.00 200 GI-5.10 STONE COLUMN 185.00 V.F. \$300.00 \$555,500.00 200 GI-5.10 STONE COLUMN 185.00 V.F. \$300.00 \$555,500.00 201 GI-5.10 STONE COLUMN 185.00 V.F. \$300.00 \$555,500.00 202 GI-5.35 SLEEVE FOR UTILITY CROSSINGS 21.00 L.F. \$15.00 \$70,350.00 203 GI-6.09T1 BASE) CONCRETE ENDER, TRAPEZOID-SHAPE (6" WIDE AT TOP X 15" DEEP X 9" WIDE AT GOLUMN 150.00 S.Y. \$6.00 \$3,000.00 204 GI-6.51 PAVEMENT REY ALONG CURB 30.00 C.Y. \$500.00 \$3,000.00 205 GI-7.01 C. CLEANOUT COVER 150.00 S.F. \$15.00 \$3,000.00 206 GI-6.09T1 BASE) ARCHODITOR 150.00 S.F. \$15.00 \$3,000.00 207 GI-8.20A EROSON CONTROL MATTING 10.00 S.F. \$15.00 \$3,000.00 208 GI-7.01 C. CLEANOUT COVER 150.00 S.F. \$15.00 \$3,000.00 208 GI-7.01 C. CLEANOUT COVER 150.00 S.F. \$15.00 \$3,000.00 209 GI-F-CC CROWN CASTLE BE FIXE DUM S.F. \$15.00 \$1,500.00 209	188	GI-4.06 CO	INFRASTRUCTURE PRACTICES	33.00	L.F.	\$500.00	\$16,500.00	
190 GI-4.06 CU	189	GI-4.06 CS		343.00	L.F.	\$105.00	\$36,015,00	
191 GI-4.06CT								
191 GH-4.06CT						·		
133 G-4.17 D2G	191	GI-4.06CT	3 WEST THICK CONCRETE TO	40.00	S.F.	\$50.00	\$2,000.00	
133 G-4.17 D2G	192	GL4 15	TODSOIL (EOR TYPE D DIOSWALE)	10.00	CV	\$170.00	\$1,700,00	
194 GI-4.17 FEZ-CSC			,					
195 GI-4.17 FB								
196 GI-4.17 GGIG ORNAMENTAL GRASS PLANTED, 1 GALLON 113.00 EACH \$30.00 \$3,390.00 \$197 GI-4.17 PGIG PERENNIALS OR GROUNDCOVERS, PLANTED. 1 GALLON, ALL TYPES 205.00 EACH \$30.00 \$5,150.00 \$180.00 \$198 GI-4.20.1 GRASS SEEDING 30.00 \$Y. \$6.00 \$180.00 \$199 GI-4.20.2 INTERIM COVER GROP 105.00 \$Y. \$6.00 \$83.00 \$9.00 \$10.00 \$Y. \$6.00 \$83.00 \$10.00 \$10.00 \$Y. \$6.00 \$10.00 \$Y. \$6.00 \$10.00						•	. ,	
197 GI-4.17 PGIG PERENNIALS OR GROUNDCOVERS. PLANTED. 1 GALLON. ALL TYPES 205.00 EACH \$30.00 \$56,150.00 198 GI-4.20.1 GRASS SEEDING 30.00 \$57. \$6.00 \$630.00 199 GI-4.20.2 INTERIM COVER CROP 105.00 \$57. \$6.00 \$630.00 200 GI-5.10 STONE COLUMN 185.00 V.F. \$300.00 \$55,500.00 201 GI-5.10 OW OBSERVATION WELL 5.00 EACH \$15.00 \$750.00 202 GI-5.35 SLEEVE FOR UTILITY CROSSINGS 21.00 L.F. \$15.00 \$315.00 203 GI-6.0971 BASE) CONCRETE HEADER, TRAPEZOID-SHAPE (6" WIDE AT TOP X 15" DEEP X 9" WIDE AT 670.00 L.F. \$105.00 \$70,350.00 204 GI-6.51 PAVEMENT KEY ALONG CURB 3.00 C.Y. \$500.00 \$1,500.00 205 GI-7.01 CC CLEANOUT COVER 15.00 EACH \$200.00 \$3,000.00 206 GI-7.01SG STEEL GRATE 28.00 \$5F. \$125.00 \$3,500.00 207 GI-8.20A EROSION CONTROL MATTING 105.00 \$Y. \$6.00 \$6.92.00 \$6.92.00 208 GI-P1 PHOTO DOCUMENTATION 39.00 \$SET S \$40.00 \$1,560.00 209 BR-FS-CC CROWN CASTLE BE FIXED SUM 1.00 F.S. \$21,628.00 \$21,628.00 \$210.00 \$1,600.00 210 BR-FS-CE CON EDISON JB FIXED SUM 1.00 F.S. \$32,628.00 \$21,628							. ,	
198 GI-4.20.1 GRASS SEEDING 30.00 S.Y. \$6.00 \$180.00 199 GI-4.20.2 INTERIN COVER RCOP 105.00 S.Y. \$6.00 \$630.00 200 GI-5.10 STONE COLUMN 185.00 V.F. \$300.00 \$555,500.00 201 GI-5.10 OW OBSERVATION WELL 5.00 EACH \$150.00 \$750.00 202 GI-5.35 SLEEVE FOR UILITY CROSSINGS 21.00 L.F. \$15.00 \$315.00 203 GI-6.0971 BASE) BASE) 670.00 L.F. \$105.00 \$70,350.00 204 GI-6.51 PAVEMENT KEY ALONG CURB 3.00 C.Y. \$500.00 \$1,500.00 205 GI-7.015G STEEL GRATE 28.00 S.F. \$125.00 \$3,000.00 206 GI-7.015G STEEL GRATE 28.00 S.F. \$125.00 \$3,000.00 207 GI-8.20A EROSION CONTROL MATTING 105.00 S.Y. \$6.00 \$630.00 208 GI-P1 PHOTO DOCUMENTATION 39.00 SETS \$40.00 \$1,560.00 209 JBF-FS-CE CROWN CASTLE JB FIXED SUM 1.00 F.S. \$367,272.00 \$159,3354.00 210 JB-FS-VZ ECS-VERIZON JB FIXED SUM 1.00 F.S. \$335,000 \$14,070.00 211 JB-FS-VZ ECS-VERIZON JB FIXED SUM 1.00 F.S. \$335.00 \$14,070.00 213 SL-22.03.16 FUNNISH TYPE LED COBRA HEAD TYPE STREET LIGHT LUMINAIRE, SPECIFICATION #466 MAX.110 WATTS) MAXIMUM REMOVED POLE 42.00 FACH \$335.00 \$14,070.00 210 SIGN-10 S FUNNISH AND INSTALL FABRICATED STEEL S FL. BRACKET WITH HARDWARE ON WOOD 42.00 FACH \$335.00 \$14,070.00 214 SL-24.01.04 REMOVE BRACKET, LUMINAIRE AND CONTROL, IF ANY, FROM WOOD POLE 42.00 FACH \$335.00 \$14,070.00						•	. ,	
199 GI-4.20.2 INTERIM COVER CROP 105.00 S.Y. \$6.00 \$630.00 \$630.00 \$201 GI-5.10 STONE COLUMN 185.00 V.F. \$300.00 \$55,500.00 \$750.00						•	. ,	
200 Gi-5.10 STONE COLUMN 185.00 V.F. \$300.00 \$55,500.00								
201 GI-5.10 OW OBSERVATION WELL 202 GI-5.35 SLEEVE FOR UTILITY CROSSINGS 203 GI-6.09T1 BASE) 204 GI-6.51 PAVEMENT KEY ALONG CURB 205 GI-7.01 CC CLEANOUT COVER 206 GI-7.01 SG 207 GI-8.20A EROSING CONTROL MATTING 208 GI-P1 PHOTO DOCUMENTATION 209 JB-FS-CC CROWN CASTLE JB FIXED SUM 209 JB-FS-CC CROWN CASTLE JB FIXED SUM 210 JB-FS-CC CON EDISON JB FIXED SUM 211 JB-FS-VZ ECS-VERZON JB FIXED SUM 212 SL-22.03.16 FURNISH TYPE LED COBRA HEAD TYPE STREET LIGHT LUMINAIRE, SPECIFICATION #466 (MAX. 110 WATTS) 314 SL-24.01.05 FURNISH AND INSTALL FABRICATED STEEL B FL. BRACKET WITH HARDWARE ON WOOD 315 GBCH S1 STECH CACH S10.00 S13.00.00 310.00 SC ST S13.00.00 310.00 SC ST S10.00 S1.556.00 310.00 S21.628.00 PRICE BID SHALL BE FOR THE FIXED SUM OF \$ 21,628.00 319 JB-FS-CC S193.354.00 PRICE BID SHALL BE FOR THE FIXED SUM OF \$ 367,272.00 311 JB-FS-VZ ECS-VERZON JB FIXED SUM S1.00 FS. 313.00 SC S193.354.00 S13.640.00 313 SL-24.01.05 FURNISH TYPE LED COBRA HEAD TYPE STREET LIGHT LUMINAIRE, SPECIFICATION #466 (MAX. 110 WATTS) 314 SL-24.01.05 FURNISH AND INSTALL FABRICATED STEEL B FL. BRACKET WITH HARDWARE ON WOOD 314 SL-24.01.05 FURNISH AND INSTALL FABRICATED STEEL B FL. BRACKET WITH HARDWARE ON WOOD 315 JB CACH S130.00 S56.00.00 3216 JB-CACH S130.00 S56.00.00 3216 JB-CACH S130.00 S56.00.00 3216 JB-CACH S130.00 S56.00.00 3216 JB-CACH S130.00 S56.00.00 3217 JB-CACH S130.00 S56.00.00 3218 JB-CACH S130.00 S56.00.00 3219 JB-CACH S130.00 S56.00.00 3210 JB-CACH S130.00 S56.00 3210 JB-CACH						•		
202 GI-5.35 SLEEVE FOR UTILITY CROSSINGS CONCRETE HEADER, TRAPEZOID-SHAPE (6" WIDE AT TOP X 15" DEEP X 9" WIDE AT 203 GI-6.09T1 BASE) CONCRETE HEADER, TRAPEZOID-SHAPE (6" WIDE AT TOP X 15" DEEP X 9" WIDE AT 204 GI-6.51 PAVEMENT KEY ALONG CURB 3.00 C.Y. \$500.00 \$1,500.00 205 GI-7.01 CC CLEANOUT COVER 15.00 EACH \$200.00 \$3,000.00 206 GI-7.01SG STEEL GRATE 28.00 \$.F. \$125.00 \$3,500.00 207 GI-8.20A EROSION CONTROL MATTING 105.00 \$.Y. \$6.00 \$630.00 208 GI-P1 PHOTO DOCUMENTATION 39.00 \$ETS \$40.00 \$1,560.00 209 JB-F5-CC CROWN CASTLE JB FIXED SUM 1.00 F.S. \$21,628.00 \$21,628.00 PRICE BID SHALL BE FOR THE FIXED SUM OF \$ 21,628.00 210 JB-F5-CC CON EDISON JB FIXED SUM 1.00 F.S. \$367,272.00 PRICE BID SHALL BE FOR THE FIXED SUM OF \$ 367,272.00 211 JB-F5-VZ ECS-VERIZON JB FIXED SUM 1.00 F.S. \$193,354.00 \$193,354.00 PRICE BID SHALL BE FOR THE FIXED SUM OF \$ 193,354.00 212 SL-22.03.16 FURNISH TYPE LED COBRA HEAD TYPE STREET LIGHT LUMINAIRE, SPECIFICATION #466 (MAX. 110 WATTS) 44.00 EACH \$330.00 \$14,070.00 54.00 EACH \$335.00 \$14,070.00 54.00 EACH \$335.00 \$14,070.00 54.00 EACH \$335.00 \$14,070.00	200	GI-5.10	STONE COLUMN	185.00	V.F.	\$300.00	\$55,500.00	
CONCRETE HEADER, TRAPEZOID-SHAPE (6" WIDE AT TOP X 15" DEEP X 9" WIDE AT BASE) CONCRETE HEADER, TRAPEZOID-SHAPE (6" WIDE AT TOP X 15" DEEP X 9" WIDE AT BASE) CONCRETE HEADER, TRAPEZOID-SHAPE (6" WIDE AT TOP X 15" DEEP X 9" WIDE AT BASE) CONCRETE HEADER, TRAPEZOID-SHAPE (6" WIDE AT TOP X 15" DEEP X 9" WIDE AT BASE) CONCRETE HEADER, TRAPEZOID-SHAPE (6" WIDE AT TOP X 15" DEEP X 9" WIDE AT BASE) CONCRETE HEADER, TRAPEZOID-SHAPE (6" WIDE AT TOP X 15" DEEP X 9" WIDE AT BASE) CONCRETE HEADER, TRAPEZOID-SHAPE (6" WIDE AT TOP X 15" DEEP X 9" WIDE AT BASE) CONCRETE HEADER, TRAPEZOID-SHAPE (6" WIDE AT TOP X 15" DEEP X 9" WIDE AT BASE) CONCRETE HEADER, TRAPEZOID-SHAPE (6" WIDE AT TOP X 15" DEEP X 9" WIDE AT BASE) CONCRETE HEADER, TRAPEZOID-SHAPE (6" WIDE AT TOP X 15" DEEP X 9" WIDE AT BASE) CONCRETE HEADER, TRAPEZOID-SHAPE (6" WIDE AT TOP X 15" DEEP X 9" WIDE AT BASE) CONCRETE HEADER, TRAPEZOID-SHAPE (6" WIDE AT TOP X 15" DEEP X 9" WIDE AT BASE) CONCRETE HEADER, TRAPEZOID-SHAPE (6" WIDE AT TOP X 15" DEEP X 9" WIDE AT BASE) CONCRETE HEADER, TRAPEZOID-SHAPE (6" WIDE AT TOP X 15" DEEP X 9" WIDE AT BASE) CONCRETE HEADER CONCRETE HEADER BASE) CONCRETE HEADER CONCRETE HEADER BASE CONCRETE HEADER BASE) CONCRETE HEADER BASE) CONCRETE HEADER BASE BASON STAGONO	201	GI-5.10 OW	OBSERVATION WELL	5.00	EACH	\$150.00	\$750.00	
203 GI-6.09T1 BASE 670.00 LF. \$105.00 \$70,350.00	202	GI-5.35	SLEEVE FOR UTILITY CROSSINGS	21.00	L.F.	\$15.00	\$315.00	
204 GI-6.51 PAVEMENT KEY ALONG CURB 3.00 C.Y. \$500.00 \$1,500.00 205 GI-7.01 CC CLEANOUT COVER 15.00 EACH \$200.00 \$3,000.00 206 GI-7.01 SG STEEL GRATE 28.00 S.F. \$125.00 \$3,500.00 207 GI-8.20A EROSION CONTROL MATTING 105.00 S.Y. \$6.00 \$3,500.00 208 GI-P1 PHOTO DOCUMENTATION 39.00 SETS \$40.00 \$1,560.00 209 JB-FS-CC CROWN CASTLE JB FIXED SUM 1.00 F.S. \$21,628.00 PRICE BID SHALL BE FOR THE FIXED SUM OF \$ 21,628.00 210 JB-FS-CE CON EDISON JB FIXED SUM 1.00 F.S. \$367,272.00 \$367,272.00 PRICE BID SHALL BE FOR THE FIXED SUM OF \$ 367,272.00 211 JB-FS-VZ ECS-VERIZON JB FIXED SUM 1.00 F.S. \$193,354.00 PRICE BID SHALL BE FOR THE FIXED SUM OF \$ 193,354.00 212 SL-22.03.16 FURNISH TYPE LED COBRA HEAD TYPE STREET LIGHT LUMINAIRE, SPECIFICATION #466 (MAX. 110 WATTS) (MAX. 110 WATTS) FURNISH TYPE LED COBRA HEAD TYPE STREET LIGHT LUMINAIRE, SPECIFICATION #466 (MAX. 110 WATTS) FURNISH AND INSTALL FABRICATED STEEL 8 Ft. BRACKET WITH HARDWARE ON WOOD 42.00 EACH \$335.00 \$14,070.00 214 SL-24.01.05 FURNISH AND INSTALL FABRICATED STEEL 8 Ft. BRACKET WITH HARDWARE ON WOOD 42.00 EACH \$130.00 \$54,600.00			CONCRETE HEADER, TRAPEZOID-SHAPE (6" WIDE AT TOP X 15" DEEP X 9" WIDE AT					
204 GI-6.51 PAVEMENT KEY ALONG CURB 3.00 C.Y. \$500.00 \$1,500.00 205 GI-7.01 CC CLEANOUT COVER 15.00 EACH \$200.00 \$3,000.00 206 GI-7.01 SG STEEL GRATE 28.00 S.F. \$125.00 \$3,500.00 207 GI-8.20A EROSION CONTROL MATTING 105.00 S.Y. \$6.00 \$3,500.00 208 GI-P1 PHOTO DOCUMENTATION 39.00 SETS \$40.00 \$1,560.00 209 JB-FS-CC CROWN CASTLE JB FIXED SUM 1.00 F.S. \$21,628.00 PRICE BID SHALL BE FOR THE FIXED SUM OF \$ 21,628.00 210 JB-FS-CE CON EDISON JB FIXED SUM 1.00 F.S. \$367,272.00 \$367,272.00 PRICE BID SHALL BE FOR THE FIXED SUM OF \$ 367,272.00 211 JB-FS-VZ ECS-VERIZON JB FIXED SUM 1.00 F.S. \$193,354.00 PRICE BID SHALL BE FOR THE FIXED SUM OF \$ 193,354.00 212 SL-22.03.16 FURNISH TYPE LED COBRA HEAD TYPE STREET LIGHT LUMINAIRE, SPECIFICATION #466 (MAX. 110 WATTS) (MAX. 110 WATTS) FURNISH TYPE LED COBRA HEAD TYPE STREET LIGHT LUMINAIRE, SPECIFICATION #466 (MAX. 110 WATTS) FURNISH AND INSTALL FABRICATED STEEL 8 Ft. BRACKET WITH HARDWARE ON WOOD 42.00 EACH \$335.00 \$14,070.00 214 SL-24.01.05 FURNISH AND INSTALL FABRICATED STEEL 8 Ft. BRACKET WITH HARDWARE ON WOOD 42.00 EACH \$130.00 \$54,600.00	203	GI-6.09T1	BASE)	670.00	L.F.	\$105.00	\$70,350.00	
205 GI-7.01 CC CLEANOUT COVER 15.00 EACH \$200.00 \$3,000.00			- ,				,	
205 GI-7.01 CC CLEANOUT COVER 15.00 EACH \$200.00 \$3,000.00	204	GI-6.51	PAVEMENT KEY ALONG CURB	3.00	C.Y.	\$500.00	\$1,500 00	
200 GF-7.01SG STEEL GRATE 28.00 S.F. \$125.00 \$3,500.00							. ,	
207 GI-8.20A EROSION CONTROL MATTING 105.00 S.Y. \$6.00 \$630.00 \$208 GI-P1 PHOTO DOCUMENTATION 39.00 SETS \$40.00 \$1,560.00 \$21,560.00 \$209 JB-FS-CC CROWN CASTLE JB FIXED SUM 1.00 F.S. \$21,628.00 \$21,628.00 PRICE BID SHALL BE FOR THE FIXED SUM OF \$ 21,628.00 \$210 JB-FS-CE CON EDISON JB FIXED SUM 1.00 F.S. \$367,272.00 PRICE BID SHALL BE FOR THE FIXED SUM OF \$ 367,272.00 PRICE BID SHALL BE FOR THE FIXED SUM OF \$ 367,272.00 PRICE BID SHALL BE FOR THE FIXED SUM OF \$ 367,272.00 PRICE BID SHALL BE FOR THE FIXED SUM OF \$ 367,272.00 PRICE BID SHALL BE FOR THE FIXED SUM OF \$ 367,272.00 PRICE BID SHALL BE FOR THE FIXED SUM OF \$ 367,272.00 PRICE BID SHALL BE FOR THE FIXED SUM OF \$ 367,272.00 PRICE BID SHALL BE FOR THE FIXED SUM OF \$ 193,354.00 PRICE BID SHALL BE FOR THE FIXED							. ,	
208 GI-P1 PHOTO DOCUMENTATION 39.00 SETS \$40.00 \$1,560.00 209 JB-FS-CC CROWN CASTLE JB FIXED SUM 1.00 F.S. \$21,628.00 \$21,628.00 PRICE BID SHALL BE FOR THE FIXED SUM OF \$ 21,628.00 210 JB-FS-CE CON EDISON JB FIXED SUM 1.00 F.S. \$367,272.00 \$367,272.00 PRICE BID SHALL BE FOR THE FIXED SUM OF \$ 367,272.00 211 JB-FS-VZ ECS-VERIZON JB FIXED SUM 1.00 F.S. \$193,354.00 PRICE BID SHALL BE FOR THE FIXED SUM OF \$ 193,354.00 212 SL-22.03.16 FUNNISH TYPE LED COBRA HEAD TYPE STREET LIGHT LUMINAIRE, SPECIFICATION #466 (MAX. 110 WATTS)								
209 JB-FS-CC CROWN CASTLE JB FIXED SUM 1.00 F.S. \$21,628.00 \$21,628.00 \$21,628.00 \$21,628.00 \$21,628.00 \$21,628.00 \$21,628.00 \$21,628.00 \$21,628.00 \$21,028.0								
210 JB-FS-CE CON EDISON JB FIXED SUM 1.00 F.S. \$367,272.00 \$367,272.00 \$367,272.00 PRICE BID SHALL BE FOR THE FIXED SUM OF \$ 367,272.00 PRICE BID SHALL BE FOR THE FIXED SUM OF \$ 367,272.00 PRICE BID SHALL BE FOR THE FIXED SUM OF \$ 193,354.00 PR						•	. ,	
211 JB-FS-VZ ECS-VERIZON JB FIXED SUM 1.00 F.S. \$193,354.00								
212 SL-22.03.16 FURNISH TYPE LED COBRA HEAD TYPE STREET LIGHT LUMINAIRE, SPECIFICATION #466 44.00 EACH \$310.00 \$13,640.00					_			
212 SL-22.03.16 (MAX. 110 WATTS) 44.00 EACH \$310.00 \$13,640.00 213 SL-24.01.04 REMOVE BRACKET, LUMINAIRE AND CONTROL, IF ANY, FROM WOOD POLE 42.00 EACH \$335.00 \$14,070.00 214 SL-24.01.05 FURNISH AND INSTALL FABRICATED STEEL 8 Ft. BRACKET WITH HARDWARE ON WOOD 42.00 EACH \$1.300.00 \$54.600.00	211	JB-FS-VZ		1.00	F.S.	\$193,354.00	\$193,354.00	PRICE BID SHALL BE FOR THE FIXED SUM OF \$ 193,354.00
(MAX. 110 WATTS) 213 SL-24.01.04 REMOVE BRACKET, LUMINAIRE AND CONTROL, IF ANY, FROM WOOD POLE 42.00 EACH \$335.00 \$14,070.00 214 SL-24.01.05 FURNISH AND INSTALL FABRICATED STEEL 8 Ft. BRACKET WITH HARDWARE ON WOOD 42.00 EACH \$1.300.00 \$54.600.00	212	SL-22.03.16	·	44 00	EACH	\$310.00	\$13 640 00	
214 SL-24 01 05 FURNISH AND INSTALL FABRICATED STEEL 8 Ft. BRACKET WITH HARDWARE ON WOOD 42 00 FACH \$1,300,00 \$54,600,00			,					
1 214 ISI -24 01 05 1 S 1 300 001 S 54 600 001	213	SL-24.01.04	, , ,	42.00	EACH	\$335.00	\$14,070.00	
217 31-27-01-00 POLE ACRED DO ANNO 1-2505 42.00 LMCII 31,300.00 304,000.00	214	SI - 24 01 05	FURNISH AND INSTALL FABRICATED STEEL 8 Ft. BRACKET WITH HARDWARE ON WOOD	42.00	EVCH	\$1 300 00	\$54,600,00	
PULE, AS PEK DKAWING J-3585.	214	JL 24.01.0J	POLE, AS PER DRAWING J-3585.	42.00	LACII	\$1,500.00	,54,000.00	



Project ID: SEQNS003 ePIN: 85023B0062

Col. 1	Col. 2	Col. 3	Col. 4	Col. 5	Col. 6	Col. 7	Col.8
			Engineer's				
Seq. No	Item Number	Item Description	Estimate of	Unit	Unit Price	Extended Amount	Price Criteria
		FURNISH AND INSTALL FABRICATED STEEL 8 Ft. ARM ON LAMPPOST OR "M-2" TRAFFIC	Quantity				
215	SL-24.02.02	POLE SHAFT EXTENSION.	2.00	EACH	\$1,000.00	\$2,000.00	
216	SL-24.02.16	FURNISH AND INSTALL FABRICATED STEEL 6 FT. SHAFT EXTENSION (SINGLE ARM) FOR	2.00	EACH	\$1,300.00	\$2,600.00	
	55 24.02.10	"M-2" TRAFFIC POST AS PER DWGs H-5159 OR H-5255.	2.00	LACIT	71,300.00	\$2,000.00	
217	SL-26.01.04	FURNISH AND INSTALL LONG LIFE PHOTO ELECTRIC CONTROL WITH SURGE WITH SURGE PROTECTION FOR LED LIGHT AS PER SPEC# 504	44.00	EACH	\$95.00	\$4,180.00	
218	SL-27.01.03	FURNISH AND INSTALL A REFLECTIVE SHEETING TAG MOUNTED ON AN ALUMINUM PLATE ON ANY SURFACE	41.00	EACH	\$300.00	\$12,300.00	
219	SL-29.01.01	FURNISH, INSTALL, MAINTAIN AND REMOVE EQUIPMENT FOR TEMPORARY LIGHTING	6.00	EACH	\$1,250.00	\$7,500.00	
	T-1.1	(PYLON), AS PER DRAWINGS F-5005 AND F-5005A			\$1,850.00	\$20,350.00	
	T-1.18	INSTALL TYPE "S" OR "T" FOUNDATION		EACH	\$1,850.00		
	T-1.18	REMOVE TYPE "A", "B", "S" OR "T" SERIES FOUNDATION		EACH EACH	\$1,000.00	\$4,000.00 \$1,850.00	
	T-1.20	INSTALL TYPE "F-1" FOUNDATION REMOVE TYPE "M" SERIES FOUNDATION		EACH	\$1,000.00	\$2,000.00	
	T-1.3	INSTALL TYPE "M2-5S" FOUNDATION	4.00	EACH	\$2,300.00	\$9,200.00	
	T-2.1	INSTALL TYPE MZ-55 FOUNDATION INSTALL TYPE "S-1" OR "T-1" SERIES POST	11.00		\$660.00	\$7,260.00	
223	1-2.1	FURNISH, INSTALL, MAINTAIN AND REMOVE TEMPORARY POST OR PYLON WITH	11.00	LACIT	\$000.00	\$7,200.00	
226	T-2.16	SIGNALS	4.00	EACH	\$1,550.00	\$6,200.00	
	T-2.2	INSTALL TYPE "S-14" POST		EACH	\$660.00	\$660.00	
	T-2.22	REMOVE TYPE "S-1" OR "T-1" SERIES POST		EACH	\$600.00	\$2,400.00	
-	T-2.24	REMOVE TYPE "M" SERIES POST		EACH	\$1,650.00	\$3,300.00	
	T-2.28	REMOVE MAST ARM FROM ANY POST		EACH	\$340.00	\$680.00	
	T-2.4	INSTALL TYPE "M-2" POST		EACH	\$1,950.00	\$7,800.00	
232	T-20000	FURNISH TEN FOOT ALUMINUM SIGNAL POST TYPE "S-1"	11.00	EACH	\$854.00	\$9,394.00	
233	T-20020	a) FURNISH 3/4" ANCHOR BOLT ASSEMBLIES FOR S-1 (EACH) (3 REQUIRED PER POST)	33.00	EACH	\$22.00	\$726.00	
234	T-20021	b) FURNISH 1" ANCHOR BOLT ASSEMBLIES FOR F-1 (EACH) (4 REQUIRED PER POST)	4.00	EACH	\$41.00	\$164.00	
235	T-20160	FURNISH 20 FOOT SIGNAL MAST ARM POLE ASSEMBLY TYPE "M-2"	4.00	EACH	\$6,450.00	\$25,800.00	
236	T-20184	a) FURNISH 5' EXTENSION ARM ASSEMBLY WITH FITTINGS	3.00	EACH	\$450.00	\$1,350.00	
237	T-20220	c) FURNISH 1-1/4" ANCHOR BOLT ASSEMBLIES FOR M-2 (EACH) (4 REQUIRED PER POST)	16.00	EACH	\$92.00	\$1,472.00	
238	T-20640	FURNISH ALUMINUM TRAFFIC SIGNAL POST TYPE "S-14"	1.00	EACH	\$1,550.00	\$1,550.00	
239	T-3.1	INSTALL "ONE-WAY" SIGNAL UNIT ON MAST ARM OR TOP OF TRAFFIC POST	17.00	EACH	\$350.00	\$5,950.00	
240	T-3.18	REMOVE SIGNAL HEAD FROM ANY TYPE POST	5.00	EACH	\$440.00	\$2,200.00	
241	T-3.21	REMOVE PEDESTRIAN SIGNAL OR SIGN UNIT OR OTHER ILLUMINATED SIGNS FROM ANY POST	16.00	EACH	\$400.00	\$6,400.00	
242	T-3.40	INSTALL AUDIBLE PEDESTRIAN SIGNALS UNIT	16.00	EACH	\$840.00	\$13,440.00	
	T-3.6	INSTALL PEDESTRIAN SIGNAL ON ANY TYPE POST	16.00		\$450.00	\$7,200.00	
	T-30013L	FURNISH ADJUSTABLE 3 SECTION 1-WAY, DIE CAST ALUMINUM TRAFFIC SIGNALS 8" - W/LED LENS		EACH	\$560.00	\$9,520.00	
245	T-31150	FURNISH "15A" ALUMINUM DIE CASTINGS AND ASSEMBLY FOR POST SIGNAL MOUNTING	1.00	EACH	\$77.00	\$77.00	
246	T-31210	h) "HUB" ASSEMBLY *ASSEMBLY IS EQUAL TO ONE PAIR	16.00	EACH	\$40.00	\$640.00	
	T-31235	d) "4MS"		EACH	\$400.00	\$1,600.00	
	T-31340	f) "VB-P" ASSEMBLY *ASSEMBLY IS EQUAL TO ONE PAIR		EACH	\$104.00	\$1,664.00	
	T-33000L	FURNISH POLYCARBONATE INCANDESCENT PED SIGNAL W/LED LENS		EACH	\$375.00	\$1,500.00	
	T-33001-L	FURNISH POLYCARBONATE PEDESTRIAN SIGNAL (16 X 16) W/LED COUNT LENS	12.00	EACH	\$425.00	\$5,100.00	
251	T-33002	(SPECIFICATION A-L) FURNISH AUDIBLE PEDESTRIAN SIGNAL UNIT	16.00	EACH	\$865.00	\$13,840.00	
		INSTALL ANY TYPE OF ADVANCED SOLID STATE TRAFFIC SIGNAL CONTROLLER AND	16.00	LACI	\$005.00	\$15,640.00	
252	T-4.22	CABINET ON METAL POLE	2.00	EACH	\$2,750.00	\$5,500.00	



Project ID: SEQNS003 ePIN: 85023B0062

Col. 1	Col. 2	Col. 3	Col. 4	Col. 5	Col. 6	Col. 7	Col.8
			Engineer's				
Seq. No	Item Number	Item Description	Estimate of	Unit	Unit Price	Extended Amount	Price Criteria
253	T 4 9	REMOVE ONE CONTROL BOX AND CONTROLLER FROM ANY POST OR SUPPORT	Quantity	EACH	\$985.00	\$1,970.00	
	T-5.17	FURNISH AND INSTALL 2" RIGID CONDUIT ON A POST		L.F.	\$97.00	\$3,880.00	
	T-5.32	RESTORING PERMANENT ROADWAY (INCLUDING SAWCUT)	250.00		\$25.00	\$6,250.00	
	T-5.36	REMOVE CONDUIT FROM POST		L.F.	\$40.00	\$800.00	
		REMOVE CONDOTT ROWT 031			,	,	
257	T-5.50	FURNISH AND INSTALL 2" HDPE UNDERGROUND CONDUIT IN PAVED ROADWAY	290.00	L.F.	\$50.00	\$14,500.00	
	T-5.52	FURNISH AND INSTALL 2" HDPE UNDERGROUND CONDUIT IN UNPAVED AREA	930.00	L.F.	\$50.00	\$46,500.00	
259	T-5.54	PERMANENT RESTORATION OF PAVED ROADWAY	40.00	L.F.	\$25.00	\$1,000.00	
260	T-6.1	INSTALL CABLE (INCLUDES OVERHEAD)	1,300.00	L.F.	\$8.00	\$10,400.00	
	T-6.10	REMOVE CABLE (INCLUDES OVERHEAD)	1,700.00	L.F.	\$8.00	\$13,600.00	
262	T-6.2	INSTALL MULTIPLE CABLE (INCLUDES OVERHEAD)	1,700.00	L.F.	\$16.00	\$27,200.00	
	T-60000B	FURNISH 2 c # 10B (BREAKDOWN = 2#10 WITH 3RD WIRE FOR GROUNDING).	1,400.00	L.F.	\$3.00	\$4,200.00	
264	T-60040	c) 7 CONDUCTOR, 14 A.W.G.	900.00	L.F.	\$2.00	\$1,800.00	
265	T-60190	e) 13 CONDUCTOR, 14 A.W.G.	2,000.00	L.F.	\$4.00	\$8,000.00	
266	T-60200	FURNISH AND INSTALL AUDIBLE PEDESTRIAN SIGNALS CABLE	400.00	L.F.	\$10.00	\$4,000.00	
267	T-7.18	FURNISH ONE JUNCTION BOX (10" X 8" X 4")	2.00	EACH	\$325.00	\$650.00	
268	T-7.20	INSTALL ONE JUNCTION BOX ON ANY POLE	2.00	EACH	\$950.00	\$1,900.00	
269	T-7.47	REMOVE JUNCTION BOX	2.00	EACH	\$375.00	\$750.00	
270	T-8.8	INSTALL CONCRETE PYLON	5.00	EACH	\$1,680.00	\$8,400.00	
271	T-8.9	REMOVE CONCRETE PYLON	5.00	EACH	\$985.00	\$4,925.00	
272	T-81000	FURNISH CONCRETE PYLON	5.00	EACH	\$825.00	\$4,125.00	
273	UTL-6.01.1 (NG)	GAS MAIN CROSSING SEWER UP TO 24" IN DIAMETER (S6.01)	35.00	EACH	\$1,040.00	\$36,400.00	Unit price bid shall not be less than: \$ 1,040.00
274	UTL-6.01.2 (NG)	GAS MAIN CROSSING SEWER 30" IN DIAMETER (S6.01)	4.00	EACH	\$1,770.00	\$7,080.00	Unit price bid shall not be less than: \$ 1,770.00
275	UTL-6.01.8 (NG)	GAS SERVICES CROSSING TRENCHES AND/OR EXCAVATIONS (S6.01)	155.00	EACH	\$465.00	\$72,075.00	Unit price bid shall not be less than: \$ 465.00
276	UTL-6.01.9 (NG)	GAS MAIN CROSSING WATER MAIN UP TO 20" IN DIAMETER (S6.01)	28.00	EACH	\$485.00	\$13,580.00	Unit price bid shall not be less than: \$ 485.00
277	UTL-6.02 (NG)	EXTRA EXCAVATION FOR THE INSTALLATION OF CATCH BASIN SEWER DRAIN PIPES WITH GAS INTERFERENCES (S6.02)	7.00	EACH	\$715.00	\$5,005.00	Unit price bid shall not be less than: \$715.00
278	UTL-6.03 (NG)	REMOVAL OF ABANDONED GAS FACILITIES. ALL SIZES. (S6.03)	2,750.00	L.F.	\$15.00	\$41,250.00	Unit price bid shall not be less than: \$ 15.00
	UTL-6.03.1 (NG)	REMOVAL OF ABANDONED GAS FACILITIES WITH POSSIBLE COAL TAR WRAP. ALL SIZES.	1,550.00		\$25.00		Unit price bid shall not be less than: \$ 25.00
273	01L-0.03.1 (NG)	(FOR NATIONAL GRID WORK ONLY) (S6.03)	1,550.00	L.I .	\$25.00	\$38,730.00	office bid shall flot be less than: \$ 25.00
280	UTL-6.04 (NG)	ADJUST HARDWARE TO GRADE USING SPACER RINGS/ADAPTORS. (STREET REPAVING.) (S6.04)	45.00	EACH	\$35.00	\$1,575.00	Unit price bid shall not be less than: \$ 35.00
281	UTL-6.05 (NG)	ADJUST HARDWARE TO GRADE BY RESETTING. (ROAD RECONSTRUCTION.) (S6.05)	30.00	EACH	\$65.00	\$1,950.00	Unit price bid shall not be less than: \$ 65.00
282	UTL-6.06 (NG)	SPECIAL CARE EXCAVATION AND BACKFILLING (S6.06)	2,500.00	C.Y.	\$180.00	\$450,000.00	Unit price bid shall not be less than: \$ 180.00
283	UTL-6.07 (NG)	TEST PITS FOR GAS FACILITIES (S6.07)	100.00	C.Y.	\$100.00		Unit price bid shall not be less than: \$ 100.00
284	UTL-6.09 (NG)	TRENCH EXCAVATION AND BACKFILL FOR GAS MAINS AND SERVICES. GAS INSTALLED BY OTHERS (FOR NATIONAL GRID WORK ONLY). (S6.09)	100.00	C.Y.	\$190.00	\$19,000.00	Unit price bid shall not be less than: \$ 190.00
285	UTL-GCS-2WS (NG)	GAS INTERFERENCES AND ACCOMMODATIONS	1.00	F.S.	\$75,000.00	\$75,000.00	PRICE BID SHALL BE FOR THE FIXED SUM OF \$ 75,000.00
	, -,	SUBTOTAL			. ,	\$24,726,959.50	. ,
286	6.39 B	MOBILIZATION	1.00	L.S.	\$900,000.00	5900 000 00	BID PRICE OF MOBILIZATION SHALL NOT EXCEED 8% OF THE ABOVE SUB-TOTAL PRICE.

BID SUBMISSION FORM

Bidder Name:

RFx Name:

Perfetto Enterprises Company Inc.

Procurement Title:

85023B0062-SEQNS003/HWQ1195 RECONSTRUCTION OF ROADWAY &

CONSTRUCTION OF SEWERS AND WATERMAINS REPLACEMENT IN SE QUEENS

85023B0062-SEQNS003/HWQ1195

RECONSTRUCTION OF ROADWAY & CONSTRUCTION OF SEWERS AND

WATERMAINS REPLACEMENT IN SE QUEENS

The above-named bidder affirms and declares:

1. The bidder has completed and submitted all required information for the above procurement in the PASSPort system;

2. Any discrepancy between the bid price listed on this Bid Submission Form and the bid information submitted in PASSPort may result in the agency finding the bid non-responsive; and

3. This bid is being submitted in accordance with New York State General Municipal Law § 103.

Total Bid Price: (a/k/a Total Amount)

\$ 25,626,959,50

Bidder Signature

EIN (if applicable):

20-0602614

(EIN must match the EIN of the entity that submitted bid information in

PASSPort

Bidder Name:

Perfetto Enterprises Company Inc.

By:

Claudio Perfetto

(Name of Partner of Corporate Officer)

Signature:

(Signature of Partner of Corporate Officer)

Project References

A. Contracts completed by the bidder

List all contracts substantially completed within the last 4 years, up to a maximum of 10, in descending order of date of substantial completion.

Project & Location	Contract Type	Contract Amount (\$000)	Date Completed	Owner Reference & Tel. No.	Architect/Engineer Reference & Tel. No. (if different from owner)
B223-118MA-BROOKLYN	SITEWORK/ DRAINAGE	5,346,265	9/22	NYC PARKS	NOEL BROWN 646-477-4450
SER0201ZB-STATEN ISLAND, NY	SEWER/WATERMAIN	11,100,000	8/22	NYCDEP	KORAB STRIKCANI 646-946-8772
21-025983/PS108-BRONX,NY	COMBINED SEWER, DETENTION SYSTEM, SITE WORK	2,657,000	3/22	NYCSCA	GAMAL SELIM-917-559-7255
D264375-QUEENS,NY	PEDESTRIAN RAMPS	910,000	10/21	NYSDOT	AUBREY THOMPSON 347-739-1563
SEK201BS7-BROOKLYN,NY	SEWERS, VARIOUS LOCATIONS	8,236,607	2/21	NYCDEP	FATHI HUSEIN 347-924-2265
SER002323-STATEN ISLAND,NY	WATERMAIN & SEWER	7,900,000	6/20	NYCDDC	HITENDRA PATEL- 646-739-7126
SER0201ZA-STATEN ISLAND,NY	SEWER/WATERMAIN	11,100,000	4/20	NYCDEP	KORAB STRIKCANI 646-946-8772
SEK201BN7-BROOKLYN,NY	SEWERS, VARIOUS LOCATIONS	7,200,000	11/19	NYCDEP	FATHI-HUSEIN- 347-924-2256
RED376-STATEN ISLAND,NY	RED376- Replacement of Distribution water mair	7,300,000	6/19	NYC DDC	MONZER SHAHIN 917-337-6031

B. Contracts currently under construction by the bidder

List all contracts currently under construction even if they are not similar to the contract being awarded.

Project & Location	Contract Type	Contract Amount (\$000)	Subcontracted to Others (\$000)	Uncompleted Portion (\$000)	Date Scheduled to Complete	Owner Reference & Tel. No.	Architect/ Engineer Reference & Tel. No. (if different from owner)
HWK779W-BROOKLYN,NY	WATERMAIN, SEWER,PED. RAMPS. SIDEWALKS	19,518,231.90	2,500,000	5,018,000	6/23	NYCDDC	LEONID GOLDENBERG 646-235-1119
TI-5-QUEENS,NY	SITEWORK/ DRAINAGE	11,003,260	1,300,000	0	3/23	NYCDEP	JOHN CLIFFORD 917-856-0709
B113A-119M-BROOKLYN,NY	SITEWORK	3,704,000	800,000	3,000,000	1/24	NYCDPR	MALAK TENISA 646-773-0141
SEQ-MED-HW-QUEENS,NY	GREEN INFRASTRUCTURE STORM CHAMBERS	3,863,000	900,000	3,800,000	1/24	NYCDEP	DR. THEWODROS GEBEREMARIAM 646-341-3599

C. Pending contracts not yet started by the bidder

List all contracts awarded to or won by the bidder but not yet started.

Project & Location	Contract Type	Contract Amount (\$000)	Date Scheduled to Start	Owner Reference & Tel. No.	Architect/Engineer Reference & Tel. No. (if different from owner)
22-026113-PS8-STATEN ISLAND,NY	PLAYGROUND UPGRADE	3,329,000	NA	NYCSCA	NA
RED394	Replacement of Distribution water main and appurtences various locations	17,085,532	9/23	NYCDDC	



2074 RICHMOND TERRACE • STATEN ISLAND, NY 10302 • TEL: (718) 442-4212 • FAX: (718) 442-4233

- (D) **Project Specific Information**: If required, the bidder must submit the project specific information described below:
- (1) Statement indicating the number of years of experience the bidder has had and in what type of construction. Perfetto Enterprises Company Inc. is a general contractor that has been in business since 2004. Perfetto Enterprises performs work for various city and state agencies throughout New York and parts of New Jersey. Primarily Perfetto performs installation of water mains, sanitary sewers, storm sewers and as well as combined sewers. Perfetto performs complete road reconstruction projects, site work, playground rehab as well as asphalt paving.
- (2) Resumes of all key personnel to be involved in the project, including the proposed project superintendent. See attached.
- (3) List of significant pieces of equipment expected to be used for the contract, and whether such equipment is owned or leased. See attached.
- (4) Description of work expected to be subcontracted, and to what firms, if known. Perfetto will subcontract transportation of excavated (non-hazardous and hazardous) and backfill materials, sampling of existing soil, tree consultant, tree pruning, removal and planting, surveying, television inspection of sewers, soil and asphalt compaction. preparation of SWPPP, thermoplastic pavement markings and electrical work.
- (5) List of key material suppliers. Our key suppliers will include TMINA Supply for all watermain materials as well as ESVP pipe, Coastal Pipeline will supply manholes, catch basins and RCP pipe, SRM to provide ready mix concrete and General Foundries will provide all castings as well as metal tree guards and misc. items for bioswales. Evergreen Recycling will provide backfill material and Willets Point will supply asphalt.
- (6) Preliminary bar chart time schedule. See attached.
- (7) Contractor's expected means of financing the project. This should be based on the assumption that the contractor is required to finance 2X average monthly billings throughout the contract period. Perfetto has a line of credit that can be used to fund the project
- (8) Any other issues the contractor sees as impacting his ability to complete the project according to the contract. Perfetto does not foresee any issues completing the project.



SCHEDULE B - M/WBE Utilization Plan

M/WBE Participation Goals

for Services

Part 1: M/WBE Participation Goals

Contract Overview (To be completed by contracting agency)

APT E-Pin#_85023B0045	FMS Project ID#SEQNS003/HWQ1195	Enter the percentage amount for each category or for an unspecified Goal.
Project Title RECONSTRUCTION OF ROADWAY & CONSTRUCTION OF SANITARY, STORM SEWER	Agency PIN#_8502018SE0029C	
Contracting Agency DEPARTMENT OF DESIGN AND CONSTRUCTION	Bid/Proposal Response Date	Prime Contract Infrastructure Industry:
Agency Address 30-30 Thomson Ave	City Long Island City State NY ZIP 11101	Category and Breakdown:
Contact Person Janelle Husain-Singh	Title M/WBE Outreach an Compliance Analyst	Unspecified 5.00 %
Telephone 718-391-1322	Email husainja@ddc.nyc.gov	Black American 7.00 %
Project Description (attach additional pages if necessary)		Hispanic American 11.00 %
RECONSTRUCTION OF ROADWAY A STORM SEWERS AND WATERMAIN QUEENS		Asian American % Women % Total Participation Goals 23.00 %
Bidder or proposer is required OR is not required to firms they intend to use as a subcontractor on this contract telephone number in the space provided below in Part 2 S	ct, including the M/WBE vendor name, address and	Total Participation Goals Line 1
Part 2: M/WBE Participation Plan	l unless granted a full waiver, which must	Section 2: M/WBE Utilization Goal Calculation
be submitted with the bid/proposal in lieu Section 1: Prime Contractor Contact Informat	of this form)	Prime Contractor Adopting Agency Participation Goals For Prime Contractors (including Qualified Joint Ventures and M/WBE
be submitted with the bid/proposal in lieu Section 1: Prime Contractor Contact Informat Tax ID# 20-0602614	ion FMS Vendor ID#	Prime Contractor Adopting Agency Participation Goals For Prime Contractors (including Qualified Joint Ventures and M/WBE firms) adopting Agency M/WBE Participation Goals.
be submitted with the bid/proposal in lieu Section 1: Prime Contractor Contact Informat Tax ID# 20-0602614 Business Name Perfetto Enterprises Company Inc.	ion FMS Vendor ID# Contact Person Anthony Perfetto	Prime Contractor Adopting Agency Participation Goals For Prime Contractors (including Qualified Joint Ventures and M/WBE firms) adopting Agency M/WBE Participation Goals. Total Bid/Proposal Value \$ 25,626,959.50
be submitted with the bid/proposal in lieu Section 1: Prime Contractor Contact Informat Tax ID# 20-0602614 Business Name Perfetto Enterprises Company Inc Business Address 2074 Richmond Terrace	ion FMS Vendor ID# Contact Person Anthony Perfetto City Staten Island State NY ZIP 10302	Prime Contractor Adopting Agency Participation Goals For Prime Contractors (including Qualified Joint Ventures and M/WBE firms) adopting Agency M/WBE Participation Goals. Total Bid/Proposal Value \$ multiplied by x
be submitted with the bid/proposal in lieu Section 1: Prime Contractor Contact Informat Tax ID# 20-0602614 Business Name Perfetto Enterprises Company Inc.	ion FMS Vendor ID# Contact Person Anthony Perfetto	Prime Contractor Adopting Agency Participation Goals For Prime Contractors (including Qualified Joint Ventures and M/WBE firms) adopting Agency M/WBE Participation Goals. Total Bid/Proposal Value \$ 25,626,959.50
Section 1: Prime Contractor Contact Informat Tax ID# 20-0602614 Business Name Perfetto Enterprises Company Inc Business Address 2074 Richmond Terrace Telephone 7184424212 Section 3: Contractor M/WBE Utilization Plan	ion FMS Vendor ID# Contact Person Anthony Perfetto City Staten Island State NY ZIP 10302 Email aperfetto@perfettoent.com	Prime Contractor Adopting Agency Participation Goals For Prime Contractors (including Qualified Joint Ventures and M/WBE firms) adopting Agency M/WBE Participation Goals. Total Bid/Proposal Value \$ 25,626,959.50 multiplied by x Total Participation Goals 23.00 %
Section 1: Prime Contractor Contact Informat Tax ID# 20-0602614 Business Name Perfetto Enterprises Company Inc Business Address 2074 Richmond Terrace Telephone 7184424212 Section 3: Contractor M/WBE Utilization Plan Please review the Notice to Prospective Contractors for	ion FMS Vendor ID# Contact Person Anthony Perfetto City Staten Island State NY ZIP 10302 Email aperfetto@perfettoent.com or more information on how to obtain credit for M/WBE didder will fulfill the M/WBE Participation Goals: orm and/or subcontract to other M/WBE firms east the amount located on Lines 2 or 3 in the my work subcontracted to non-M/WBE firms will	Prime Contractor Adopting Agency Participation Goals For Prime Contractors (including Qualified Joint Ventures and M/WBE firms) adopting Agency M/WBE Participation Goals. Total Bid/Proposal Value \$\frac{25,626,959.50}{\text{wattrial}}\$ multiplied by x Total Participation Goals \frac{23.00}{\text{(Line 1 above)}}\$ Calculated M/WBE Participation Amount \$\frac{5,894,200.68}{\text{Line 2}}\$
Section 1: Prime Contractor Contact Informat Tax ID# 20-0602614 Business Name Perfetto Enterprises Company Inc Business Address 2074 Richmond Terrace Telephone 7184424212 Section 3: Contractor M/WBE Utilization Plan Please review the Notice to Prospective Contractors for participation. Check applicable box. The Proposer or Enterprise a portion of the contract the value of which is at I panels in Section 2, as applicable. The value of a not be credited towards fulfillment of M/WBE Par Prime Contractor: MBE WBE	ion FMS Vendor ID#	Prime Contractor Adopting Agency Participation Goals For Prime Contractors (including Qualified Joint Ventures and M/WBE firms) adopting Agency M/WBE Participation Goals. Total Bid/Proposal Value \$\frac{25,626,959.50}{\text{MURITY}}\$ multiplied by x Total Participation Goals \frac{23.00}{\text{(Line 1 above)}}\$ Calculated M/WBE Participation Amount \$\frac{5,894,200.68}{\text{Line 2}}\$ Prime Contractor With Partial Waiver Approval Adopting Revised Participation Goals For Prime Contractors (including Qualified Joint Ventures and M/WBE firms) adopting Revised M/WBE
Section 1: Prime Contractor Contact Informat Tax ID# 20-0602614 Business Name Perfetto Enterprises Company Inc Business Address 2074 Richmond Terrace Telephone 7184424212 Section 3: Contractor M/WBE Utilization Plan Please review the Notice to Prospective Contractors for participation. Check applicable box. The Proposer or Enterprise a portion of the contract the value of which is at I panels in Section 2, as applicable. The value of a not be credited towards fulfillment of M/WBE Par Prime Contractor: As a Qualified Joint Venture with an M/WBE partner.	ion FMS Vendor ID#	Prime Contractor Adopting Agency Participation Goals For Prime Contractors (including Qualified Joint Ventures and M/WBE firms) adopting Agency M/WBE Participation Goals. Total Bid/Proposal Value \$ 25,626,959.50 multiplied by x Total Participation Goals 23.00 % (Line 1 above) Calculated M/WBE Participation Amount \$ 5,894,200.68 Line 2 OR Prime Contractor With Partial Waiver Approval Adopting Revised Participation Goals For Prime Contractors (including Qualified Joint Ventures and M/WBE firms) adopting Revised M/WBE Participation Goals.
Section 1: Prime Contractor Contact Informat Tax ID# 20-0602614 Business Name Perfetto Enterprises Company Inc Business Address 2074 Richmond Terrace Telephone 7184424212 Section 3: Contractor M/WBE Utilization Plan Please review the Notice to Prospective Contractors for participation. Check applicable box. The Proposer or Enterprises a portion of the contract the value of which is at I panels in Section 2, as applicable. The value of a not be credited towards fulfillment of M/WBE Par Prime Contractor: As a Qualified Joint Venture with an M/WBE partner participation and/or the value of any work subcontractions.	ion FMS Vendor ID#	Prime Contractor Adopting Agency Participation Goals For Prime Contractors (including Qualified Joint Ventures and M/WBE firms) adopting Agency M/WBE Participation Goals. Total Bid/Proposal Value \$ 25,626,959.50 multiplied by x Total Participation Goals 23.00 % (Line 1 above) Calculated M/WBE Participation Amount \$ 5,894.200.68 Line 2 OR Prime Contractor With Partial Waiver Approval Adopting Revised Participation Goals For Prime Contractors (including Qualified Joint Ventures and M/WBE firms) adopting Revised M/WBE Participation Goals. Total Bid/Proposal Value \$

as a non-M/WBE Prime Contractor that will enter into subcontracts with M/WBE firms the value of

which is at least the amount located on Lines 2 or 3 in the panels in Section 2, as applicable.

Participation Amount \$_

Line 3

Tay ID#	20-	060	261	4
Tay ID#		000	~~ 0 1	

Section 4: General Contract Information

What is the expected percentage of the total contract dollar value that you expect to award in subcontracts for services, regardless of M/WBE status?

23.00

Enter a brief description of the type(s) and dollar value of subcontracts for all services you plan to subcontract if awarded this contract, along with the anticipated start and end dates for such subcontracts. For each item, indicate whether the work is designated for participation by an M/WBE. Where the contracting agency's solicitation has indicated a requirement that the bidder or proposer specifically identify the contact information of all M/WBEs they intend to use on this contract, vendors must also include the M/WBE vendor name, address and telephone number in the space provided below. Use additional sheets if necessary.

Description of Work	Start Date (MM/YY)	End Date (MM/YY)	Planned \$ Amount	Desig for M Y		M/WBE Address		M/WBE Telephon
electrical	NA /		\$ 438,000.00		Windsor Electrical Contracting		() -
Landscaping	NA /		\$ 439,000.00		Eastern Landscaping		() -
NonHazardous/Hazardous Soil Transportation a	NA /	/	\$ 900,000.00		JC Transport		() -
TV of sewers	NA /	1	\$40,000		11 Enviro Group		() =
Photographs	NA /	1	\$30,000		B Holder Photo Inc.		() =
Rodent Baiting	NA /	1	\$35,000		Joes Pest Control		() =
Sampling of Soil	NA /	1	\$72,000		AMC Engineering		() -
Preparation of SWPPP	NA /	1	\$40,000	•	AMC Engineering		() -
Concrete work	NA /	/	\$ 1,772,000		Landtek Construction LLC		() -
Transportation of materials to and from sile	NA /	7	\$ 2,200,000		C. Francis Construction Corp.		() -

Section 5: Vendor Certification and Required Affirmations

I hereby:

- 1. acknowledge my understanding of the M/WBE participation requirements as set forth herein and the pertinent provisions of Section 6-129 of the Administrative Code of the City of New York ("Section 6-129"), and the rules promulgated thereunder;
- affirm that the information supplied in support of this M/WBE Utilization Plan is true and correct;
- 3. agree, if awarded this Contract, to comply with the M/WBE participation requirements of this Contract, the pertinent provisions of Section 6-129, and the rules promulgated thereunder, all of which shall be deemed to be material terms of this Contract;
- 4. agree and affirm that it is a material term of this Contract that the Vendor will award the total dollar value of the M/WBE Participation Goals to certified MBEs and/or WBEs, unless a full waiver is obtained or such Goals are modified by the Agency; and
- 5. agree and affirm, if awarded this Contract, to make all reasonable, good faith efforts to meet the M/WBE Participation Goals, or If a partial waiver is obtained or such Goals are modified by the Agency, to meet the modified Participation Goals by soliciting and obtaining the participation of certified MBE and/or WBE firms.

Signature	Date_5/8/2023
Print Name Claudio Perfetto	_{Title} President

The City of New York Department of Small Business Services Division of Labor Services Contract Compliance Unit 1 Liberty Plaza, New York, New York 10006

Phone: (212) 513 - 6323 Fax: (212) 618-8879

CONSTRUCTION EMPLOYMENT REPORT

GENERAL INFORMATION

1.	Your contractual relationship in this contract is:	Prime contractor Subcontractor
1a.	Are M/WBE goals attached to this project? Yes X	No
2.	Please check one of the following if your firm would City of New York as a:	like information on how to certify with the
	Minority Owned Business EnterpriseWomen Owned Business EnterpriseDisadvantaged Business Enterprise	Locally Based Business Enterprise Emerging Business Enterprise
2a.	If you are certified as an MBE, WBE, LBE, EBE or certified with?	
3.	Please indicate if you would like assistance from SB contracting opportunities: Yes Nox	S in identifying certified M/WBEs for
4.	Is this project subject to a project labor agreement?	Yes No _X
5.	Are you a Union contractor? Yes X No I I With Perfetto Enterprises Company Inc.is a member of the General C	f yes, please list which local(s) you affiliated ontractors Association of New York
6.	Are you a Veteran owned company? Yes No	<u>x</u>
PART	I: CONTRACTOR/SUBCONTRACTOR INFORMAT	ION
7.	20-0602614	cperfetto@perfettoent.com
	Employer Identification Number or Federal Tax I.D.	Email Address
8.	Perfetto Enterprises Company Inc.	
	Company Name	
9.	2074 Richmond Terrace Staten Island NY 10302	
- 0	Company Address and Zip Code	
10.	Claudio Perfetto	7184424212
	Chief Operating Officer	Telephone Number
11.	Same	
	Designated Equal Opportunity Compliance Officer (If same as Item #10, write "same")	Telephone Number
12.	Same	
	Name of Prime Contractor and Contact Person (If same as Item #8, write "same")	

13.	Number of employees in your company: 50+			
14.	Contract information:			
	(a) NYC DDC Contracting Agency (City Agency)	(b) 25,626,959.50 Contract Amount		
	(c) 8502018SE0029C Procurement Identification Number (PIN)	(d) Contract Registration Number (CT#)		
	(e) 9/23 Projected Commencement Date	(f) 5/26 Projected Completion Date		
	(g) Description and location of proposed contract: SEQNS003(HWQ1195)- Reconstruction of Roadway and construction of sanitary, storm and			
	water main replacement			
15.	Has your firm been reviewed by the Division of Lat and issued a Certificate of Approval? Yes X No. If yes, attach a copy of certificate.	por Services (DLS) within the past 36 months		
16.	Has DLS within the past month reviewed an Emploand issued a Conditional Certificate of Approval? If yes, attach a copy of certificate.			
NOTE: DLS WILL NOT ISSUE A CONTINUED CERTIFICATE OF APPROVAL IN CONNECTION WITH THIS CONTRACT UNLESS THE REQUIRED CORRECTIVE ACTIONS IN PRIOR CONDITIONAL CERTIFICATES OF APPROVAL HAVE BEEN TAKEN.				
17,	Has an Employment Report already been submitte Employment Report) for which you have not yet re-Yes_X_ No If yes,			
	Date submitted: 4/13/23 Agency to which submitted: NYC DDC Name of Agency Person: Christine Espinal Contract No: RED394 Telephone: 718-391-1727			
18.	Has your company in the past 36 months been aud Labor, Office of Federal Contract Compliance Prog			
	If yes,			

	(a)	Name	and address of OFCCP office.
	(b)	Was a Yes <u>X</u>	Certificate of Equal Employment Compliance issued within the past 36 months? _ No
		If yes,	attach a copy of such certificate.
	(c)	Were a	any corrective actions required or agreed to? Yes No_X_
		If yes,	attach a copy of such requirements or agreements.
	(d)	Were a	any deficiencies found? Yes No_X
		If yes,	attach a copy of such findings.
19.	is r	espons	mpany or its affiliates a member or members of an employers' trade association which ible for negotiating collective bargaining agreements (CBA) which affect construction? Yes_X_ No
	lf y	es, atta	ch a list of such associations and all applicable CBA's.
DADI	- 11 ·		MENTS REQUIRED
20.	bro	chures,	owing policies or practices, attach the relevant documents (e.g., printed booklets, manuals, memoranda, etc.). If the policy(ies) are unwritten, attach a full explanation tices. See instructions.
		(a)	Health benefit coverage/description(s) for all management, nonunion and union employees (whether company or union administered)
		(b)	Disability, life, other insurance coverage/description
		(c)	Employee Policy/Handbook
			Personnel Policy/Manual
		(e)	Supervisor's Policy/Manual
	-	(f)	Pension plan or 401k coverage/description for all management, nonunion and union employees, whether company or union administered
		(g)	Collective bargaining agreement(s).
		(h)	Employment Application(s)
	2	(i)	Employee evaluation policy/form(s).
		(i)	Does your firm have medical and/or non-medical (i.e. education, military, personal, pregnancy, child care) leave policy?
	-	_ (k)	Sexual Harassment Policy

SIGNATURE PAGE

I, (print name of authorized official signing) Claudio Perfetto the information submitted herewith is true and complete to the best of submitted with the understanding that compliance with New York City requirements, as contained in Chapter 56 of the City Charter, Executi amended, and the implementing Rules and Regulations, is a contract behalf of the company to submit a certified copy of payroll records to a monthly basis.	's equal employment ve Order No. 50 (1980), as ual obligation. I also agree on		
Perfetto Enterprises Company Inc. Contractor's Name			
Anthony Perfetto	PM		
Name of person who prepared this Employment Report	Title		
Claudio Perfetto	President		
Name of official authorized to sign on behalf of the contractor	Title		
7184424212			
Telephone Number			
Claudio Perfetto	5/8/23		
Signature of authorized official	Date		
If contractors are found to be underutilizing minorities and females in a 56 Section 3H, the Division of Labor Services reserves the right to red data and to implement an employment program.	any given trade based on Chapter quest the contractor's workforce		
Contractors who fail to comply with the above mentioned requirements noncompliance may be subject to the withholding of final payment.	s or are found to be in		
Willful or fraudulent falsifications of any data or information submitted herewith may result in the termination of the contract between the City and the bidder or contractor and in disapproval of future contracts for a period of up to five years. Further, such falsification may result in civil and/and or criminal prosecution.			
To the extent permitted by law and consistent with the proper discharge of DLS' responsibilities under Charter Chapter 56 of the City Charter and Executive Order No. 50 (1980) and the implementing Rules and Regulations, all information provided by a contractor to DLS shall be confidential.			
Only original signatures accepted	,		
Sworn to before me this day of 20 13	5/8/23		
Authorized Signature	Jale		

CLAUDIO MICHAEL PERFETTO MOTARY PUBLIC, STATE OF NEW YORK Registration No. 01PE6439323 Qualified in Richmond County Commission Expires 08/22/2026



Department of Design and Construction

THE CITY OF NEW YORK DEPARTMENT OF DESIGN AND CONSTRUCTION DIVISION OF INFRASTRUCTURE

30-30 THOMSON AVENUE LONG ISLAND CITY, NY, 11101

TEL: 718.391.1000 WEB: <u>www.nyc.gov/ddc</u>

TO BE FILLED IN BY THE BIDDER:
BIDDER'S NAME:
- <u>-</u> -
BID SECURITY (CIRCLE ONE):
BID BOND / CERTIFIED CHECK
NUMBER OF ADDENDUMS RECEIVED AND ATTACHED TO BID:
ADDENDUMS

DDC CLIENT AGENCY:

THE DEPARTMENT OF ENVIRONMENTAL PROTECTION PREPARED BY: IN-HOUSE DESIGN DATE PREPARED: 02/01/2023



VOLUME 2 OF 3

FOR FURNISHING ALL LABOR AND MATERIALS NECESSARY AND REQUIRED FOR:

PROJECT ID:SEQNS003(HWQ1195)

INFORMATION FOR BIDDERS CONTRACT PERFORMANCE AND PAYMENT BONDS PREVAILING WAGE SCHEDULE

RECONSTRUCTION OF ROADWAY AND CONSTRUCTION OF SANITARY, STORM SEWERS AND WATERMAINS REPLACEMENT AND APPURTENANCES IN SOUTHEAST QUEENS COLFAX MURDOCK AREA-WIDE

PROJECT-SEQNS003

CONSTRUCTION OF POST-CONSTRUCTION STORM WATER MANAGEMENT PRACTICES IN:

MURDOCK AVENUE BETWEEN 209TH STREET AND SPRINGFIELD BLVD COLFAX STREET BETWEEN 113TH AVENUE AND SPRINGFIELD BLVD 212TH STREET BETWEEN MURDOCK AVENUE AND NASHVILLE BLVD SPRINGFIELD BLVD BETWEEN MURDOCK AVENUE AND 115TH AVE NASHVILLE BLVD BETWEEN MURDOCK AVE AND 115TH AVENUE 115TH AVENUE BETWEEN 211TH STREET AND SPRINGFIELD BLVD 211TH STREET BETWEEN MURDOCK AVENUE AND 115TH AVENUE 210TH STREET BETWEEN MURDOCK AVENUE AND 113TH AVENUE


PROJECT- HWQ1195 THE RECONSTRUCTION OF ROADWAY:


MURDOCK AVENUE BETWEEN 209TH STREET AND SPRINGFIELD BLVD
COLFAX STREET BETWEEN 113TH AVENUE AND SPRINGFIELD BLVD
212TH STREET BETWEEN MURDOCK AVENUE AND NASHVILLE BLVD
211TH STREET BETWEEN COLFAX STREET AND 115TH AVENUE
NASHVILLE BOULEVARD BETWEEN 115TH AVENUE AND MURDOCK AVE

INCLUDING STREET LIGHTING, TRAFFIC SIGNAL WORK, RIGHT-OF-WAY GREEN INFRASTRUCTURE AND PCSMP

TOGETHER WITH ALL WORK INCIDENTAL THERETO

BOROUGH OF QUEENS
CITY OF NEW YORK





CITY OF NEW YORK DEPARTMENT OF DESIGN AND CONSTRUCTION

INFORMATION FOR BIDDERS

TABLE OF CONTENTS

1.	Description and Location of Work	1
2.	Time and Place for Receipt of Bids	1
3.	Definitions	1
4.	Invitation For Bids and Contract Documents	1
5.	Pre-Bid Conference	1
6.	Agency Contact	1
7.	Bidder's Oath	1
8.	Examination and Viewing of Site, Consideration of Other Sources of Information and Changed Conditions	s 2
9.	Examination of Proposed Contract	2
10.	Form of Bid	2
11.	Irrevocability of Bid	3
12.	Acknowledgment of Amendments	3
13.	Bid Samples and Descriptive Literature	3
14.	Proprietary Information/Trade Secrets	3
15.	Pre-Opening Modification or Withdrawal of Bids	3
16.	Bid Evaluation and Award	3
17.	Late Bids, Late Withdrawals and Late Modifications	3
18.	Withdrawal of Bids.	3
19.	Mistake in Bids	4
20.	Low Tie Bids	4
21.	Rejection of Bids	5
22.	Right to Appeal Determinations of Non-Responsiveness or Non-Responsibility and Right to Protest Solicitations and Award	5
23.	Affirmative Action and Equal Employment Opportunity	5
25.	Complaints About the Bid Process	6
26.	Bid, Performance and Payment Security	6
27.	Failure to Execute Contract	7
28.	Bidder Responsibilities and Qualifications	7
29.	Employment Report	7
30.	Labor Law Requirements	8
31.	Insurance	8
32.	Lump Sum Contracts	8
33.	Unit Price Contracts	8

i

34.	Excise Tax	9
35.	Licenses and Permits	9
36.	Multiple Prime Contractors	9
37.	Locally Based Enterprise Requirements (LBE)	9
38.	Bid Submission Requirements	11
39.	Comptroller's Certificate	11
40.	Procurement Policy Board Rules	11
41.	DDC Safety Requirements	11

Description and Location of Work

The description and location of the work for which bids are requested are specified in the PASSPort RFx field "Description".

<u>2.</u> <u>Time and Place for Receipt of Bids</u>

Sealed bids shall be received on or before the date and hour specified in the PASSPort RFx, at which time they will be publicly opened and read aloud in the presence of the Commissioner or the Commissioner's or her representative, and any bidders who may desire to be present.

3. Definitions

The definitions set forth in the Procurement Policy Board Rules shall apply to this Invitation For Bids.

4. <u>Invitation For Bids and Contract Documents</u>

- (A) Except for titles, sub-titles, headings, running headlines, tables of contents and indices (all of which are printed herein merely for convenience) the following, except for such portions thereof as may be specifically excluded, shall be deemed to be part of the Contract and the Invitation for Bids.
 - (1) All provisions required by law to be inserted in this Contract, whether actually inserted or not
 - (2) The Contract Drawings and Specifications
 - (3) The General Conditions, the General Requirements and the Special Conditions, if any
 - (4) The Contract
 - (5) The Information for Bidders; Request for Proposals; Notice of Solicitation and Proposal For Bids; Bid or Proposal, and the Bid Booklet
 - (6) The Budget Director's Certificate; all Addenda issued prior to the receipt of the bids; the Notice of Award; Performance and Payment Bonds, if required; and the Notice to Proceed with the Work.
- (B) For particulars as to this procurement, including quantity and quality of the purchase, extent of the work or labor to be performed, delivery and performance schedule, and any other special instructions, prospective bidders are referred to the Invitation For Bids Documents. A copy of such documents can be obtained in the PASSPort RFx.

5. Pre-Bid Conference

A pre-bid conference shall be held as set forth in the PASSPort RFx. Nothing stated at the pre-bid conference shall change the terms or conditions of the Invitation For Bids Documents, unless a change is made by written amendment as provided in Section 9 below. Failure to attend a mandatory pre-bid conference shall constitute grounds for the rejection of the bid.

6. Agency Contact

Any questions or correspondence relating to this bid solicitation shall be addressed to the Agency Contact person specified in the PASSPort RFx.

7. <u>Bidder's Oath</u>

- (A) The bid shall be properly signed by an authorized representative of the bidder and the bid shall be verified by the written oath of the authorized representative who signed the bid, that the several matters stated and information furnished therein are in all aspects true.
- (B) A materially false statement willfully or fraudulently made in connection with the bid or any of the forms completed and submitted with the bid may result in the termination of any Contract between the City and the Bidder. As a result, the Bidder may be barred from participating in future City contracts as well as be subject to possible criminal prosecution.

8. Examination and Viewing of Site, Consideration of Other Sources of Information and Changed Conditions

- (A) Pre-Bidding (Investigation) Viewing of Site Bidders must carefully view and examine the site of the proposed work, as well as its adjacent area, and seek other usual sources of information, for they will be conclusively presumed to have full knowledge of any and all conditions on, about or above the site relating to or affecting in any way the performance of the work to be done under the Contract which were or should have been indicated to a reasonably prudent bidder. To arrange a date for visiting the work site, bidders are to contact the Agency Contact person specified in The PASSPort RFx.
- (B) Should the contractor encounter during the progress of the work subsurface conditions at the site materially differing from any shown on the Contract Drawings or indicated in the Specifications or such subsurface conditions as could not reasonably have been anticipated by the contractor and were not anticipated by the City, which conditions will materially affect the cost of the work to be done under the Contract, the attention of the Commissioner must be called immediately to such conditions before they are disturbed. The Commissioner shall thereupon promptly investigate the conditions. If the Commissioner finds that they do so materially differ, or that they could not reasonably have been anticipated by the contractor and were not anticipated by the City, the Contract may be modified with the Commissioner's written approval.

9. Examination of Proposed Contract

- (A) Request for Interpretation or Correction: Prospective bidders must examine the Contract Documents carefully and before bidding must request the Commissioner in writing for an interpretation or correction of every patent ambiguity, inconsistency or error therein which should have been discovered by a reasonably prudent bidder. Such interpretation or correction, as well as any additional contract provisions the Commissioner may decide to include, will be issued in writing by the Commissioner as an addendum to the Contract, which will be transmitted to each person recorded as having received a copy of the Contract Documents from the Department. Transmission of such addendum will be by mail, e-mail, facsimile or hand delivery. Such addendum will also be posted at the place where the Contract Documents are available for the inspection of prospective bidders. Upon transmission as provided for herein, such addendum shall become a part of the Contract Documents, and binding on all bidders, whether or not actual notice of such addendum is shown.
- (B) Only Commissioner's Interpretation or Correction Binding: Only the written interpretation or correction so given by the Commissioner shall be binding, and prospective bidders are warned that no other officer, agent or employee of the City is authorized to give information concerning, or to explain or interpret, the Contract.
- (C) Documents given to a subcontractor for the purpose of soliciting the subcontractor's bid shall include either a copy of the bid cover sheet or a separate information sheet setting forth the project name, the Contract number (if available), the contracting agency and the Project's location.

10. Form of Bid

Each bid must be submitted upon the prescribed form and must contain: a) the name, residence and place of business of the person or persons making the same; b) the names of all persons interested therein, and if no other person is so interested, such fact must be distinctly stated; c) a statement to the effect that it is made without any connection with any other person making a bid for the same purpose and that it is in all respects fair and without collusion or fraud; d) a statement that no Council member or other officer or employee or person whose salary is payable in whole or part from the City Treasury is directly or indirectly interested therein or in the supplies, materials or equipment and work or labor to which it relates, or in any portion of the profits thereof; e) a statement that the bidder is not in arrears to the City or to any agency upon a debt or contract or taxes, and is not a defaulter as surety or otherwise upon any obligation to the City to any agency thereof, except as set forth in the bid.

THE BID SHALL BE TYPEWRITTEN OR WRITTEN LEGIBLY IN INK. THE BID SHALL BE SIGNED IN INK. ERASURES OR ALTERATIONS SHALL BE INITIALED BY THE SIGNER IN INK. FAILURE TO CONFORM TO THE REQUIREMENTS OF THIS SECTION 10 SHALL RESULT IN THE REJECTION OF THE BID.

11. <u>Irrevocability of Bid</u>

The prices set forth in the bid cannot be revoked and shall be effective until the award of the Contract, unless the bid is withdrawn as provided for in Sections 15 and 18 below.

<u>12.</u> <u>Acknowledgment of Amendments</u>

The receipt of any amendment to the Contract Documents shall be acknowledged by the bidder in its bid submission.

13. <u>Bid Samples and Descriptive Literature</u>

Bid samples and descriptive literature shall not be submitted by the bidder, unless expressly requested elsewhere in the Contract or Contract Documents. Any unsolicited bid samples or descriptive literature which are submitted shall not be examined or tested and shall not be deemed to vary any of the provisions of this Contract.

<u>14.</u> <u>Proprietary Information/Trade Secrets</u>

- (A) The bidder shall identify those portions of the bid which it deems to be confidential, proprietary information or trade secrets, and provide justification why such materials shall not be disclosed by the City. All such materials shall be clearly indicated by stamping the pages on which such information appears, at the top and bottom thereof with the word "Confidential". Such materials stamped "Confidential" must be easily separable from the non-confidential sections of the bid.
- (B) All such materials so indicated shall be reviewed by the Agency and any decision not to honor a request for confidentiality shall be communicated in writing to the bidder. For those bids which are unsuccessful, all such confidential materials shall be returned to the bidder. Prices, makes and model or catalog numbers of the items offered, deliveries, and terms of payment shall be publicly available after bid opening, regardless of any designation of confidentiality made by the bidder.

15. Pre-Opening Modification or Withdrawal of Bids

Bids may be modified or withdrawn by written notice received in the office designated in the PASSPort RFx, before the time and date set for the bid opening. If a bid is withdrawn in accordance with this Section, the bid security, if any, shall be returned to the bidder.

16. Bid Evaluation and Award

In accordance with the New York City Charter, the Procurement Policy Board Rules and the terms and conditions of this Invitation For Bids, this Contract shall be awarded, if at all, to the responsible bidder whose bid meets the requirements and evaluation criteria set forth in the Invitation For Bids, and whose bid price is either the most favorable bid price or, if the Invitation For Bids so states, the most favorable evaluated bid price. A bid may not be evaluated for any requirement or criterion that is not disclosed in the Invitation For Bids.

<u>Restriction</u>: No negotiations with any bidder shall be allowed to take place except under the circumstances and in the manner set forth in Section 21. Nothing in this Section shall be deemed to permit a contract award to a bidder submitting a higher quality item than that designated in the Invitation For Bids, if that bid is not also the most favorable bid.

<u>17.</u> <u>Late Bids, Late Withdrawals and Late Modifications</u>

Any bid received at the place designated in the solicitation after the time and date set for receipt of bids is late and shall not be considered. Any request for withdrawal or modification received at the place designated in the solicitation after the time and date set for receipt of bids is late and shall not be considered. The exception to this provision is that a late modification of a successful bid that makes the bid terms more favorable to the City shall be considered at any time it is received.

18. Withdrawal of Bids.

Except as provided for in Section 15, above, a bidder may not withdraw its bid before the expiration of forty-five (45) days after the date of the opening of bids; thereafter, a bidder may withdraw its bid only in writing and in advance of an actual award. If within sixty (60) days after the execution of the Contract, the Commissioner fails to fix the date

for commencement of work by written notice to the bidder, the bidder at the bidder's option, may ask to be relieved of the bidder's obligation to perform the work called for by written notice to the Commissioner. If such notice is given to the Commissioner, and the request to withdraw is granted, the bidder waives all claims in connection with this Contract.

19. Mistake in Bids

(A) <u>Mistake Discovered Before Bid Opening</u>: A bidder may correct mistakes discovered before the time and date set for bid opening by withdrawing or correcting the bid as provided in Section 15 above.

(B) Mistakes Discovered Before Award

- (1) In accordance with General Municipal Law (Section 103, subdivision 11), where a unilateral error or mistake is discovered in a bid, such bid may be withdrawn upon written approval of the Agency Chief Contracting Officer if the following conditions are met:
 - (a) The mistake is known or made known to the agency prior to the awarding of the Contract or within 3 days after the opening of the bid, whichever period is shorter; and
 - (b) The price bid was based upon an error of such magnitude that enforcement would be unconscionable; and
 - (c) The bid was submitted in good faith and the bidder submits credible evidence that the mistake was a clerical error as opposed to a judgment error; and
 - (d) The error in the bid is actually due to an unintentional and substantial arithmetic error or an unintentional omission of a substantial quantity of work, labor, material or services made directly in the compilation of the bid, which unintentional arithmetic error or unintentional omission can be clearly shown by objective evidence drawn from inspection of the original work paper, documents, or materials used in the preparation of the bid sought to be withdrawn; and
 - (e) It is possible to place the agency in the same position as existed prior to the bid.
- (2) Unless otherwise required by law, the sole remedy for a bid mistake in accordance with this Article shall be withdrawal of the bid, and the return of the bid bond or other security, if any, to the bidder. Thereafter, the agency may, in its discretion, award the Contract to the next lowest bidder or rebid the Contract. Any amendment to or reformation of a bid or a Contract to rectify such an error or mistake therein is strictly prohibited.
- (3) If the mistake and the intended correct bid are clearly evident on the face of the bid document, the bid shall be corrected to the intended correct bid and may not be withdrawn. Examples of mistakes that may be corrected are typographical errors, errors in extending unit prices, transposition errors and arithmetical errors.

20. Low Tie Bids

- (A) When two or more low responsive bids from responsible bidders are identical in price, meeting all the requirements and criteria set forth in the Invitation For Bids, the Agency Chief Contracting Officer will break the tie in the following manner and order of priority:
 - (1) Award to a certified New York City small, minority or woman-owned business entity bidder;
 - (2) Award to a New York City bidder;
 - (3) Award to a certified New York State small, minority or woman-owned business bidder;
 - (4) Award to a New York State bidder.
- (B) If two or more bidders still remain equally eligible after application of paragraph (A) above, award shall be made by a drawing by lot limited to those bidders. The bidders involved shall be invited to attend the drawing. A witness shall be present to verify the drawing and shall certify the results on the bid tabulation sheet.

21. Rejection of Bids

- (A) Rejection of Individual Bids: The Agency may reject a bid if:
 - (1) The bidder fails to furnish any of the information required pursuant to Section 24 or 28 hereof; or if
 - (2) The bidder is determined to be not responsible pursuant to the Procurement Policy Board Rules; or if
 - (3) The bid is determined to be non-responsive pursuant to the Procurement Policy Board Rules; or if
 - (4) The bid, in the opinion of the Agency Chief Contracting Officer, contains unbalanced bid prices and is thus non-responsive, unless the bidder can show that the prices are not unbalanced for the probable required quantity of items, or if the imbalance is corrected pursuant to Section 15.
- (B) <u>Rejection of All Bids</u>: The Agency, upon written approval by the Agency Chief Contracting Officer, may reject all bids and may elect to resolicit bids if in its sole opinion it shall deem it in the best interest of the City so to do.
- (C) <u>Rejection of All Bids and Negotiation With All Responsible Bidders</u>: The Agency Head may determine that it is appropriate to cancel the Invitation For Bids after bid opening and before award and to complete the acquisition by negotiation. This determination shall be based on one of the following reasons:
 - (1) All otherwise acceptable bids received are at unreasonable prices, or only one bid is received and the Agency Chief Contracting Officer cannot determine the reasonableness of the bid price, or no responsive bid has been received from a responsible bidder; or
 - (2) In the judgment of the Agency Chief Contracting Officer, the bids were not independently arrived at in open competition, were collusive, or were submitted in bad faith.
- (B) When the Agency has determined that the Invitation for Bids is to be canceled and that use of negotiation is appropriate to complete the acquisition, the contracting officer may negotiate and award the Contract without issuing a new solicitation, subject to the following conditions:
 - (1) prior notice of the intention to negotiate and a reasonable opportunity to negotiate have been given by the contracting officer to each responsible bidder that submitted a bid in response to the Invitation for Bids;
 - (2) the negotiated price is the lowest negotiated price offered by a responsible bidder; and
 - (3) the negotiated price is lower than the lowest rejected bid price of a responsible bidder that submitted a bid in response to the Invitation for Bids.

22. Right to Appeal Determinations of Non-Responsiveness or Non-Responsibility and Right to Protest Solicitations and Award

The bidder has the right to appeal a determination of non-responsiveness or non-responsibility and has the right to protest a solicitation and award. For further information concerning these rights, the bidder is directed to the Procurement Policy Board Rules.

23. Affirmative Action and Equal Employment Opportunity

This Invitation For Bids is subject to applicable provisions of Federal, State and Local Laws and executive orders requiring affirmative action and equal employment opportunity.

24. PASSPort COMPLIANCE

All vendors that intend to do business with the City of New York must complete a disclosure process in order to be considered for a contract. This disclosure process was formerly completed using Vendor Information Exchange System (VENDEX) paper-based forms. The City of New York has moved collection of vendor disclosure information online. In early August 2017, the New York City Mayor's Office of Contract Services (MOCS) launched the Procurement and Sourcing Solutions Portal (PASSPort), a new online procurement system that replaced the paper-VENDEX process. In anticipation of awards, all bidders must create online accounts in the new PASSPort system, and

file all disclosure information using PASSPort. Paper submissions, including certifications of no changes to existing VENDEX packages, will not be accepted in lieu of complete online filings using PASSPort.

All vendors that intend to do business with the City, but specifically those that fall into any of the following categories, are required to enroll:

- Have a pending award with a City Agency; or
- Hold a current contract with a City Agency and have either an expiring VENDEX or expiring Certificate of No Change.

The Department of Design and Construction (DDC) and MOCS hereby notifies all proposers that the PASSPort system is available, and that disclosure filing completion is required prior to any award through this competitive bid.

To enroll in PASSPort and to access the PASSPort website (including online training), please visit www.nyc.gov/passport. Contact MOCS at passport@mocs.nyc.gov for additional information and technical support.

25. Complaints About the Bid Process

The New York City Comptroller is charged with the audit of contracts in New York City. Any vendor who believes that there has been unfairness, favoritism or impropriety in the bid process should inform the Comptroller, Office of Contract Administration, One Centre Street, Room 835, New York, New York; telephone number (212)669-2323.

<u>26.</u> <u>Bid, Performance and Payment Security</u>

- (A) <u>Bid Security</u>: Each bid must be accompanied by bid security in an amount and type specified in the PASSPort RFx questionnaire. The bid security shall assure the City of New York of the adherence of the bidder to its proposal, the execution of the Contract, and the furnishing of Performance and Payment Bonds by the bidder, if required in the PASSPort RFx. Bid security shall be returned to the bidder as follows:
 - (1) Within ten (10) days after the bid opening, the Comptroller will be notified to return the deposits of all but the three (3) lowest bidders. Within five (5) days after the award, the Comptroller will be notified to return the deposits of the remaining two unsuccessful bidders.
 - (2) Within five (5) days after the execution of the Contract and acceptance of the Contractor's bonds, the Comptroller will be notified to return the bid security of the successful bidder or, if performance and payment bonds are not required, only after the sum retained under Article 21 of the Contract equals the amount of the bid security.
 - (3) Where all bids are rejected, the Comptroller will be notified to return the deposit of the three (3) lowest bidders at the time of rejection.
- (B) <u>Performance and Payment Security</u>: Performance and Payment Security must be provided in an amount and type specified in the PASSPort RFx. The performance and payment security shall be delivered by the contractor prior to or at the time of execution of the Contract. If a contractor fails to deliver the required performance and payment security, its bid security shall be enforced, and an award of Contract may be made to the next lowest responsible and responsive bidder, or the contract may be rebid.
- (C) <u>Acceptable Types of Security</u>: Acceptable types of security for bids, performance, and payment shall be limited to the following:
 - (1) a one-time bond in a form satisfactory to the City;
 - (2) a bank certified check or money order;
 - (3) obligations of the City of New York; or
 - (4) other financial instruments as determined by the Office of Construction in consultation with the Comptroller.

Whenever the successful bidder deposits obligations of the City of New York as performance and payment security, the Comptroller may sell and use the proceeds thereof for any purpose for which the principal or

- surety on such bond would be liable under the terms of the Contract. If the money is deposited with the Comptroller, the successful bidder shall not be entitled to receive interest on such money from the City.
- (D) Form of Bonds: Security provided in the form of bonds must be prepared on the form of bonds authorized by the City of New York. Forms for bid, performance, and payment bonds are included in the Invitation for Bids Documents. Such bonds must have as surety thereunder such surety company or companies as are: (1) approved by the City of New York; (2) authorized to do business in the State of New York, and (3) approved by the Department of the Treasury of the United States. Premiums for any required bonds must be included in the base bid.
 - The bidder is advised that submission of a bid bond where the surety on such bond fails to meet the criteria set forth herein, shall result in the rejection of the bid as non-responsive.
 - The Department of the Treasury of the United States advises that information concerning approved surety companies may be obtained as follows: (1) from the Government Printing Office at 215-364-6465; (2) through the Internet at https://www.fiscal.treasury.gov/surety-bonds/.
- (E) <u>Power of Attorney</u>: Attorneys in fact who sign bid, performance, or payment bonds must file with each bond a certified copy of their power of attorney to sign said bonds.

<u>27.</u> Failure to Execute Contract

In the event of failure of the successful bidder to execute the Contract and furnish the required security within ten (10) days after notice of the award of the Contract, the deposit of the successful bidder or so much thereof as shall be applicable to the amount of the award made shall be retained by the City, and the successful bidder shall be liable for and hereby agrees to pay on demand the difference between the price bid and the price for which such Contract shall be subsequently awarded, including the cost of any required reletting and less the amount of such deposit. No plea of mistake in such accepted bid shall be available to the bidder for the recovery of the deposit or as a defense to any action based upon such accepted bid. Further, should the bidder's failure to comply with this Section cause any funding agency, body or group (Federal, State, City, Public, Private, etc.) to terminate, cancel or reduce the funding on this project, the bidder in such event shall be liable also to the City for the amount of actual funding withdrawn by such agency on this project, less the amount of the forfeited deposit.

28. Bidder Responsibilities and Qualifications

- (A) Bidders must include with their bids all information necessary for a determination of bidder responsibility, as set forth in the Specifications.
- (B) The Agency may require any bidder or prospective bidder to furnish all books of account, records, vouchers, statements or other information concerning the bidder's financial status for examination as may be required by the Agency to ascertain the bidder's responsibility and capability to perform the Contract. If required, a bidder must also submit a sworn statement setting forth such information as the Agency may require concerning present and proposed plant and equipment, the personnel and qualifications of the bidder's working organizations, prior experience and performance record.
- (C) Oral Examination on Qualifications: In addition thereto, and when directed by the Agency, the bidder, or a responsible officer, agent or employee of the bidder, must submit to an oral examination to be conducted by the Agency in relation to the bidder's proposed tentative plan and schedule of operations, and such other matters as the Agency may deem necessary in order to determine the bidder's ability and responsibility to perform the work in accordance with the Contract. Each person so examined must sign and verify a stenographic transcript of such examination noting thereon such corrections as such person may desire to make.
- (D) If the bidder fails or refuses to supply any of the documents or information set forth in paragraph (B) hereof or fails to comply with any of the requirements thereof, the Agency may reject the bid.

29. Employment Report

In accordance with Executive Order No. 50 (1980) as modified by Executive Order 108 (1986), the filing of a

completed Employment Report (ER) is a requirement of doing business with the City of New York for construction contractors with contracts of \$1,000,000 or more and subcontractors with construction subcontracts of \$750,000 or more. The required forms and information are included in the PASSPort Vendor Profile.

30. <u>Labor Law Requirements</u>

- (A) <u>General</u>: The successful bidder will be required to comply strictly with all Federal, State and local labor laws and regulations.
- (B) New York State Labor Law: This Contract is subject to New York State Labor Law Section 220, which requires that construction workers on the site be paid prevailing wages and supplements. The Contractor is reminded that all wage provisions of this Contract will be enforced strictly and failure to comply will be considered when evaluating performance. Noncompliance may result in the contractor being debarred by the City from future contracts. Complaints filed with the Comptroller may result in decisions which may debar a contractor from bidding contracts with any state governmental entity and other political subdivisions.
- (C) <u>Records:</u> The Contractor is expected to submit accurate payroll reports and other required documents and verify attendance and job classifications being utilized in compliance with the law, Contract provisions and agency procedures.

31. Insurance

- (A) Bidders are advised that the insurance requirements contained herein are regarded as material terms of the Contract. As required by Article 22 of the Contract, the contractor must effect and maintain with companies licensed and authorized to do business in the State of New York, the types of insurance set forth therein, when required by and in the amounts set forth in Schedule A of the General Conditions. Such required insurance must be provided from the date the contractor is ordered to commence work and up to the date of final acceptance of all required work.
- (B) The contractor must, within ten days of receipt of the notice of award, submit the following insurance documentation: (a) original certificate of insurance for general liability in the amount required by Schedule A of the General Conditions, and (b) original certificates of insurance or other proof of coverage for workers' compensation and disability benefits, as required by Section 57 of the New York State Workers' Compensation Law and Section 220 of the Disability Benefits Law.

32. Lump Sum Contracts

- (A) <u>Comparison of Bids</u>: Bids on Lump Sum Contracts will be compared on the basis of the lump sum price bid, adjusted for alternate prices bid, if any.
- (B) Lump Sum Bids for "General Construction Work" which include excavation shall include all necessary excavation work defined in the Specifications as being included in the lump sum bid. The bidder shall also bid a unit price for the additional cost of excavating material which is defined in the Specifications as excavation for which additional payment will be made. The total estimated additional cost of removing such material will be taken as the quantity set forth in the Engineer's Estimate multiplied by the unit price bid. This total estimated cost of additional excavation shall be added to the lump sum bid for the General Construction Work for the purpose of comparing bids to determine the low bidder.
- (C) <u>Variations from Engineer's Estimate</u>: The Engineer's Estimate of the quantity of excavation for which additional payment will be made is approximate only and is given solely to be used as a uniform basis for the comparison of bids and such estimate is not to be considered as part of this contract. The quantities actually required to complete the contract work may be more or less than the quantities in the Engineer's Estimate and, if so, no action for damages or for loss of profits shall accrue to the contractor by reason thereof.

33. Unit Price Contracts

(A) Comparison of Bids: Bids on Unit Price Contracts will be compared on the basis of a total estimated price,

arrived at by taking the sum of the estimated quantities of such items, in accordance with the Engineer's Estimate of Quantities set forth in the Bid Schedule, multiplied by the corresponding unit prices, and including any lump sum bids on individual items.

- (B) <u>Variations from Engineer's Estimate</u>: Bidders are warned that the Engineer's Estimate of Quantities on the various items of work and materials is approximate only, given solely to be used as a uniform basis for the comparison of bids, and is not be considered part of this contract. The quantities actually required to complete the contract work may be less or more than so estimated, and if so, no action for damages or for loss of profits shall accrue to the contractor by reason thereof.
- (C) Overruns: The terms and conditions applicable to overruns of unit price items are set forth in Article 26 of the Contract.

34. Excise Tax

Bidders are referred to the Specifications for information on Federal Excise Tax exemptions.

35. Licenses and Permits

The successful bidder will be required to obtain all necessary licenses and permits necessary to perform the work.

36. Multiple Prime Contractors

If more than one prime contractor will be involved on this project, all contractors are required to examine the Invitation for Bid packages for all other parts of the project.

37. Locally Based Enterprise Requirements (LBE)

This Contract is subject to the requirements of Administrative Code, Section 6-108.1, and the regulations promulgated thereunder. No construction contract will be awarded unless and until these requirements have been complied with in their entirety. The bidder is advised of the provisions set forth below, as well as the provisions with respect to the Locally Based Enterprise Program contained in Article 67 of the Contract. The contractor is advised that:

- (A) If any portion of the Contract is subcontracted, not less than ten percent of the total dollar amount of the contract shall be awarded to locally based enterprises ("LBEs"); except, where less than ten percent of the total dollar amount of the Contract is subcontracted, such lesser percentage shall be so awarded.
- (B) No contractor shall require performance and payment bonds from LBE subcontractors.
- (C) No Contract shall be awarded unless the contractor first identifies in its bid:
 - (1) the percentage, dollar amount and type of work to be subcontracted; and
 - (2) the percentage, dollar amount and type of work to be subcontracted to LBEs.
- (D) Within ten calendar days after notification of low bid, the apparent low bidder shall submit an "LBE Participation Schedule" to the contracting agency. If such schedule does not identify sufficient LBE subcontractors to meet the requirements of Administrative Code Section 6-108.1, the apparent low bidder shall submit documentation of its good faith efforts to meet such requirements.
 - (1) The "LBE Participation Schedule" shall include:
 - (a) the name and address of each LBE that will be given a subcontract,
 - (b) the percentage, dollar amount and type of work to be subcontracted to the LBE, and
 - (c) the dates when the LBE subcontract work will commence and end.
 - (2) The following documents shall be attached to the "LBE Participation Schedule":
 - (a) verification letters from each subcontractor listed in the "LBE Participation Schedule" stating that the LBE will enter into a formal agreement for work,

- (b) certification documents of any proposed LBE subcontractor which is not on the LBE certified list, and
- (c) copies of the certification letter of any proposed subcontractor which is an LBE.
- (3) Documentation of good faith efforts to achieve the required LBE percentage shall include as appropriate but not limited to the following:
 - (a) attendance at prebid meetings, when scheduled by the agency, to advise bidders of contract requirements;
 - (b) advertisement where appropriate in general circulation media, trade association publications and small business media of the specific subcontracts that would be at least equal to the percentage goal for LBE utilization specified by the contractor;
 - (c) written notification to association of small, minority and women contractors soliciting specific subcontractors;
 - (d) written notification by certified mail to LBE firms that their interest in the contract is solicited for specific work items and their estimated values;
 - (e) demonstration of efforts made to select portions of the work for performance by LBE firms in order to increase the likelihood of achieving the stated goal;
 - (f) documented efforts to negotiate with LBE firms for specific subcontracts, including at a minimum:
 - (i) The names, address and telephone numbers of LBE firms that are contacted;
 - (ii) A description of the information provided to LBE firms regarding the plans and specifications for portions of the work to be performed;
 - (iii) Documentation showing that no reasonable price can be obtained from LBE firms;
 - (iv) A statement of why agreements with LBE firms were not reached;
 - (g) a statement of the reason for rejecting any LBE firm which the contractor deemed to be unqualified; and
 - (h) documentation of efforts made to assist the LBE firms contacted that needed assistance in obtaining required insurance.
- (E) Unless otherwise waived by the Commissioner with the approval of the Office of Economic and Financial Opportunity, failure of a proposed contractor to provide the information required by paragraphs (C) and (D) above may render the bid non-responsive and the Contract may not be awarded to the bidder. If the contractor states that it will subcontract a specific portion of the work, but can demonstrate despite good faith efforts it cannot achieve its required LBE percentage for subcontracted work until after award of Contract, the Contract may be awarded, subject to a letter of compliance from the contractor stating that it will comply with Administrative Code Section 6-108.1 and subject to approval by the Commissioner. If the contractor has not met its required LBE percentage prior to award, the contractor shall demonstrate that a good faith effort has been made subsequent to award to obtain LBEs on each subcontract until its meets the required percentage.
- (F) When a bidder indicates prior to award that no work will be subcontracted, no work may be subcontracted without the prior written approval of the Commissioner, which shall be granted only if the contractor in good faith seeks LBE subcontractors at least six weeks prior to the start of work.
- (G) The contractor may not substitute or change any LBE which was identified prior to award of the contract without the written permission of the Commissioner. The contractor shall make a written application to the Commissioner for permission to make such substitution or change, explaining why the contractor needs to change its LBE subcontractor and how the contractor will meet its LBE subcontracting requirement. Copies of such application must be served on the originally identified LBE by certified mail return receipt requested,

as well as the proposed substitute LBE. The Commissioner shall determine whether or not to grant the contractor's request for substitution.

38. <u>Bid Submission Requirements</u>

The Bid Submission Requirements are set forth in the PASSPort RFx.

39. Comptroller's Certificate


This Contract shall not be binding or of any force unless it is registered by the Comptroller in accordance with Section 328 of the City Charter and the Procurement Policy Board Rules. This Contract shall continue in force only after annual appropriation of funds by the City of New York and certification as hereinabove set forth.

40. Procurement Policy Board Rules

This Invitation For Bids is subject to the Rules of the Procurement Policy Board of the City of New York. In the event of a conflict between said Rules and a provision of this Invitation For Bids, the Rules shall take precedence.

41. DDC Safety Requirements

The DDC Safety Requirements apply to the work to be performed pursuant to the Contract. The DDC Safety Requirements are set forth on the following pages.



CITY OF NEW YORK DEPARTMENT OF DESIGN AND CONSTRUCTION SAFETY REQUIREMENTS FOR CONSTRUCTION CONTRACTS

January 2020

THE DDC SAFETY REQUIREMENTS FOR CONSTRUCTION CONTRACTS INCLUDE THE FOLLOWING SECTIONS:

- I. POLICY ON SITE SAFETY
- II. PURPOSE
- III. DEFINITIONS
- IV. RESPONSIBILITIES
- V. SAFETY QUESTIONNAIRE
- VI. SITE SAFETY PLAN
- VII. KICK-OFF/PRE-CONSTRUCTION MEETINGS AND SAFETY REVIEW
- VIII. EVALUATION DURING WORK IN PROGRESS
- IX. SAFETY PERFORMANCE EVALUATION

I. POLICY ON SITE SAFETY

The City of New York Department of Design and Construction (DDC) is committed to a policy of injury and illness prevention and risk management for construction work that will ensure the safety and health of the workers engaged in the projects and the protection of the general public. Therefore, it is DDC's policy that work carried out by Contractors on DDC contracts must, at a minimum, comply with the most current versions of all applicable federal, state and city laws, rules, and regulations, including without limitation:

- □ Code of Federal Regulations, Title 29, Part 1926 (29 CFR 1926) and applicable Sub-parts of Part 1910 U.S. Occupational Safety and Health Administration (OSHA);
- ☐ Federal Highway Administration Manual on Uniform Traffic Control Devices (MUTCD);
- □ New York Codes, Rules and Regulations (NYCRR), Title 12, Part 23 Protection in Construction, Demolition and Excavation Operations:
- □ New York Codes, Rules and Regulations (NYCRR), Title 16, Part 753 Protection of Underground Facilities;
- □ New York City Administrative Code, Title 28 New York City Construction Codes;
- □ Rules of the City of New York, Title 15, Chapter 13 Rules Pertaining To the Prevention of the Emission of Dust from Construction Related Activities;
- Rules of the City of New York, Title 15, Chapter 28 Citywide Construction Noise Mitigation;
- □ Rules of the City of New York, Title 34 Chapter 2 NYCDOT Highway Rules.

The Contractor will be required to comply with all new and/or revised federal, state and city laws, rules, and regulations, issued during the course of the project, at the expense of the Contractor without any additional costs to the DDC.

II. PURPOSE

The purpose of this policy is to ensure that Contractors perform their work and supervise their employees in accordance with all applicable federal, state and city rules and regulations. Further, Contractors will be expected to minimize or eliminate jobsite and public hazards, through a planning, inspection, auditing and corrective action process. The goal is to control risks so that injuries, illnesses, and accidents to contractors' employees, DDC employees and the general public, as well as damage to city-owned and private property, are reduced to the lowest level feasible.

III. **DEFINITIONS**

Agency Chief Contracting Officer (ACCO): The ACCO will mean the person delegated authority by the Commissioner to organize and supervise the procurement activity of subordinate Agency staff in conjunction with the City Chief Procurement Officer (CCPO).

Competent Person: As defined by OSHA, an individual who is capable of identifying existing and predictable hazards in the surroundings or working conditions that are unsanitary, hazardous, or dangerous to employees or the general public, and who has authorization to take prompt corrective measures to eliminate them. This individual will have completed, at a minimum an authorized 30-hour OSHA Construction Safety Course. The Contractor may be required to provide more than one competent person due to construction operations and based on the number of active work sites.

Construction Safety Auditor: A representative of the Office of Construction Safety who provides inspection and assessment services to enhance health and safety on all DDC construction projects. The activities of the Construction Safety Auditor include performing site audits, reviewing safety plans, reviewing construction permits, drawings, verifying Contractor's compliance with applicable federal, state and city laws, rules, regulations, and DDC Contract Safety Requirements, etc. and rendering technical advice and assistance to DDC Resident Engineers and Project Managers.

Office of Construction Safety: A unit of DDC Safety and Site Support that assesses contractor's safety on DDC jobsites and advises responsible parties of needed corrective actions.

Registered Construction Superintendent: For certain projects, as defined in New York City Construction Codes – Title 28, the contractor will provide a Construction Superintendent registered with the NYC Department of Buildings and responsible for all duties as defined in Chapter 33 of Title 1 of the Rules of the City of New York.

Contractor: For purposes of these Safety Requirements, the term "Contractor" will mean any person or entity that enters into a contract for the performance of construction work on a DDC project. The term "Contractor" will include any person or entity which enters into any of the following types of contracts: (1) a prime construction contract for a specific project, (2) a prime construction contract using the Job Order Contracting System ("JOCS Contract"), and (3) a subcontract with a CM/Builder ("First Tier Subcontract").

Daily Safety Job Briefing: Daily jobsite safety briefings, given to all jobsite personnel at project site by the Contractor before work begins and/or if hazards or potential hazards are discovered while working, with the purpose of discussing the scheduled activities for the day, the hazards related to these activities, activity specific safety procedures, and Job Hazard Analysis associated with the scheduled construction work. Daily jobsite briefings will be documented, available at the jobsite, and will include at a minimum, topics, name and signature of the person conducting the briefing session, names and signatures of attendants, name of the designated competent person, contactor's name, DDC Project ID, date, time, and location.

Director - Office of Construction Safety: Responsible for the operations of the Office of Construction Safety and the DDC Site Safety management programs.

Job Hazard Analysis (JHA): A process of identifying the major job tasks and any potential site-specific hazards that may be present during construction and establishing the means and methods to eliminate or control those hazards. A JHA will be documented, available at the jobsite and will include at a minimum work tasks, being performed, identified hazards, control methods for the identified hazards, contractor's name, DDC Project ID, location, date, name and signature of certifying person. A JHA is a living document that will be re-evaluated and revised to address new hazards and tasks that may develop and will be present at the worksite and produced upon request.

Qualified Person: As defined by OSHA, an individual who, by possession of a recognized degree, certificate, license, or professional standing, or who by extensive knowledge, training, and experience, has successfully demonstrated his or her ability to solve problems relating to the subject matter, the work, or the project. Qualified Persons are required under regulation to address issues pertaining, but without limit, to fall protection, scaffold design, maintenance and protection of traffic, and excavation protective system, among others.

Project Site: Those areas indicated in the Contract Documents where the Work is to be performed.

Project Safety Representative: The designated Project Safety Representative will have at a minimum an OSHA 30-hour Construction Safety Course and other safety training applicable to Contractor's/subcontractor's project work. This individual will be responsible to oversee safety performance of the required construction work, conduct documented daily safety inspections, and implement corrective actions to maintain a safe work site. The Project Safety Representative must have sufficient experience and skills necessary to thoroughly understand the health and safety hazards and controls and must have authority to undertake corrective actions. A dedicated full-time Project Safety Representative may be required on large projects and projects deemed by DDC to be particularly high risk. DDC reserves the right to request a dedicated full-time Project Safety Representative for any reason at any time during the course of the project at the expense of the Contractor without any additional costs to the DDC. The fulltime Project Safety Representative will be present at the site during all work activities.

Resident Engineer ("RE"): Representative of the Commissioner duly designated by the Commissioner to be his/her representative at the site of the work. The RE may be a consultant retained by DDC, including a Construction Management (CM) or Resident Engineer Inspection (REI) firm. If DDC has retained a CM, REI or other consultant firm to perform management and oversite for the Project (e.g., CM-Builder, CM-Design-Builder, Project Manager, Program Manager), that CM, REI or other consultant is the Resident Engineer for purposes of these Safety Requirements.

Safety Questionnaire: Used by DDC to evaluate Contractor's current and past safety performance. It is required to be completed by all Contractors initially when submitting bids for Construction work, or when being pre-qualified and updated annually or as requested by the DDC.

Site Safety Manager: For certain projects, as defined in New York City Construction Codes – Title 28, the Contractor will provide a Site Safety Manager with a Site Safety Manager License issued by the New York City Department of Building.

Site Safety Plan: A site-specific safety plan developed by the Contractor for a DDC project. The Site Safety Plan will identify the project work scope, identify hazards associated with the project work and include project specific safety procedures and training appropriate and necessary to complete the work. The Site Safety Plan will be submitted within 30 days from the Award Date or as otherwise directed and is subject to review and acceptance by the Office of Construction Safety prior to the commencement of work at the site.

Unsafe or Unhealthy Condition: A condition that could be potentially hazardous to the health and safety of personnel or the public, and/or damaging to equipment, machinery, property, or the environment.

Weekly Safety Meetings: Weekly jobsite safety meetings, given to all jobsite personnel by Contractor, with the purpose of discussing general safety topics and job specific requirements encountered at the DDC work site. Weekly safety meetings will be documented and will include at a minimum, topics, name and signature of the person conducting the meeting, names and signatures of attendees, contractor's name, DDC Project ID, date, and location.

Work: The construction required by the Contractor's Contract Documents whether completed or partially completed, performed by the Contractor/ subcontractors. Work refers to the furnishing of labor, furnishing and incorporating materials and equipment into the construction and providing any service required by the Contract Documents to fulfill the Contractor's obligation to complete the Project. For the purposes of these Safety Requirements, the term "Work" includes all Utility Interference work (commonly referred to as "Section U", "EP-7", and "Joint Bid" work) performed in association with this Contract.

IV. RESPONSIBILITIES

All persons who manage, perform, and provide support for construction projects will conduct operations in compliance with the requirements identified in this Policy and all applicable governing regulatory agency requirements and guidelines pertaining to safety in construction.

A. Resident Engineer

- 1. Review and facilitate Contractor(s) Site Safety Plan submittals to DDC for acceptability.
- 2. Notify the Office of Construction Safety of the commencement of construction work.
- 3. Develop and implement a training verification process to ensure that all CM/REI, consultant, Contractor, and subcontractor employees are properly trained. Maintain all applicable initial and refresher training records and assures documentation availability on site.
- 4. Maintain documentation of and attend weekly safety meetings and daily safety job briefings.
- 5. Assure that Contractor(s) JHA's are current to reflect the work tasks being performed, hazards, and control methods to mitigate the identified hazards. Verify that all employees at the job site are trained on the JHAs and maintain supporting documentation on site.
- 6. Assure adequate planning for all critical construction activities (crane operation, excavation, confined space entry, etc.) including coordination between Contractor(s) /DDC/ other Agencies as required.
- 7. Maintain custody of all construction related permits, plans, approvals, drawings, etc., related to the project and assure their availability on site.
- 8. Recognize, minimize, or eliminate jobsite and public hazards, through required planning, inspection, verification, and corrective action process.
- 9. Monitor the conditions at the site for conformance with the Contractor's Site Safety Plan, DDC policies, permits, and all applicable regulations and documentation that pertain to construction safety.
- 10. Notify the Contractor and DDC immediately upon determination of any condition or activity existing which is not in compliance with the Contractor's Site Safety Plan, applicable federal, state or local codes or any

- condition that presents a potential risk of injury to the public or workers or possible damage to property. Direct the Contractor to provide such labor, materials, equipment, and supervision to remedy such conditions.
- 11. Notify the Office of Construction Safety and the ACCO's Insurance and Risk Management Unit of project-related accidents, incidents, and near misses as per DDC's Construction Safety Emergency and Accident Notification and Response Procedure within two (2) hours.
- 12. In case of an accident, incident, or near miss, RE is responsible to protect the integrity of the accident site including but not limited to: the safeguarding of all evidence, documentation of all personnel on site at the time of the accident, gather facts related to all accidents, incidents, or near miss, and prepare required DDC Construction Accident Report as per DDC's Construction Safety Emergency and Accident Notification and Response Procedure. Maintain all records pertaining to accidents, incidents, and near miss and have them available upon request.
- 13. Notify the Office of Construction Safety within two (2) hours of the start of an inspection by any outside/ regulatory agency personnel, including NYS, OSHA, NYC DOB or any other City/State/Federal oversight entity and forward a copy of the inspection report within one business day of its receipt.
- 14. Escort and assist Construction Safety Auditors during all field and record audits.
- 15. Report any emergency conditions to the Office of Construction Safety immediately.

Note: In addition to the responsibilities listed above, if the Resident Engineer is a CM/REI or other non-City party hired by the City to manage the Project, the Resident Engineer is also required to do the following:

- 16. Provide personnel who are certified and or trained appropriately for the requirements of the project.
- 17. Perform an investigation for any project-related accidents, incidents, and near misses. Within 24-hours of the time of the accident, incident, or near miss, the CM/REI will submit an investigation report to the Office of Construction Safety. Such report will include proposed remedial measures and implementation of corrective actions to prevent recurrence.

DDC reserves the right to request that the CM/REI replace any CM/REI personnel for any reason at any time during the project.

B. Construction Contractors

Note: For CM-Build and CM-Design-Build Projects, the CM will meet all requirements listed in this section, as well as the Resident Engineer section above.

- 1. Submit a completed Safety Questionnaire and other safety performance related documentation with its bid or as part of a pre-qualification package.
- 2. Submit a Site Safety Plan within 30 days from the Award Date or as otherwise directed. The Site Safety Plan is subject to review and acceptance by the Office of Construction Safety prior to the commencement of work at the site. The Site Safety Plan will be revised and updated as necessary during the course of the project. If requested by the Office of Construction Safety, the Site Safety Plan must be developed and submitted for approval using a web-based system, the Site Safety Plan Application (SSP App).
- 3. Designate and identify a Project Safety Representative in the Site Safety Plan. The Contractor will immediately notify the Office of Construction Safety, in a form and manner acceptable to the Office of Construction Safety, of any permanent change to the designated Project Safety Representative. In the event the primary designated Project Safety Representative is temporary unable to perform his or her duties, an alternate Project Safety Representative will be provided. Resumes, outlining the qualification and experience for the Project Safety Representative (s) will be included in the Site Safety Plan and available upon request. DDC reserves the right to request the Contractor to replace a Project Safety Representative for any reason at any time during the course of the project.
- 4. Designate and identify a Competent Person(s) in the Site Safety Plan. Contractor/subcontractor may be required to provide more than one competent person due to construction operations and based on a number of work tasks/areas. DDC reserves the right to request the Contractor to replace a Competent Person or provide additional Competent Person(s) for any reason at any time during the course of the project. The Competent Person will be present at the site during all work activities.
- 5. For certain projects, as defined in New York City Construction Codes Title 28, designate and identify the Licensed Site Safety Manager or Registered Construction Superintendent. Resumes, outlining the qualification and experience for the Licensed Site Safety Manager or Registered Construction Superintendent will be included in the Site Safety Plan and available upon request. The Contractor will immediately notify the Office

- of Construction Safety, in a form and manner acceptable to the Office of Construction Safety, of any permanent change to the designated Site Safety Manager and/or Construction Superintendent. In the event the primary designated Site Safety Manager or Construction Superintendent is temporarily unable to perform his or her duties, an alternate Licensed Site Safety Manager and/or Registered Construction Superintendent will be provided. The Office of Construction Safety must be informed of such change. DDC reserves the right to request the Contractor to replace Site Safety Manager or Construction Superintendent for any reason at any time during the course of the project.
- 6. Develop a written Job Hazard Analysis (JHA) that identifies safety hazards and control methods for project specific work tasks. A preliminary JHA will be included in the Site Safety Plan submitted by the Contractor. A JHA is a living document that will be re-evaluated and revised to address new hazards and tasks that may develop during the course of the project and will be present at the worksite and produced upon request.
- 7. Develop project specific safety procedures to protect employees, general public, and property during all construction activities for the duration of the project.
- 8. Ensure that all employees are aware of the hazards associated with the project through documented formal and informal training and/or other communications. Conduct and document new employee and site-specific safety orientation for all Contractor and subcontractor personnel to review the hazards associated with the project as identified in the Site Safety Plan and the specific safety procedures and controls that will be used to protect workers, the general public and property. The Project Safety Representative will conduct this training prior to mobilization and if necessary during the course of the project. Documentation will be provided to the RE.
- 9. Prior to performing any work on DDC projects all Contractor's and subcontractor's employees will, at a minimum, have successfully completed, within the previous five calendar years, an OSHA 10-hour construction safety course.
 - All training records (OSHA 10-hour, flagger, scaffold, fall protection, confined space, etc.) will be provided to the RE prior to mobilization, included in the Site Safety Plan, kept current during the course of the project, and available for review.
- 10. Conduct and document weekly safety meetings and daily job briefing sessions for the duration of the project. Attendance at weekly safety meetings and daily job briefing sessions is mandatory. A written record of weekly safety meetings will be available upon request and job briefing sessions will be available at the worksite.
- 11. As part of the Site Safety Plan, prepare site specific procedures, such as maintenance and protection of traffic plan, steel erection plan, confined space program, fall protection plan, demolition plan, site specific emergency evacuation plan, etc. (if not otherwise provided in the contract documents) and comply with all of its provisions.
- 12. Have immediately available for review at the project site where actual construction activities are being performed all applicable documentation, including but not limited to: JHAs for work tasks being performed, all required training records, MPT plan (where applicable), Noise and Dust Mitigation Plans, excavation protective system drawings (where applicable), Emergency Evacuation plan, fall protection program (where applicable), confined space program (where applicable), all required permits, daily job briefing records, all required documentation for crane operation (where applicable), daily inspection checklist, scaffold and sidewalk drawings (when applicable), safety data sheets for chemicals in use.
- 13. Comply with all federal, state and local safety and health rules, laws, and regulations.
- 14. Comply with all provisions of the Site Safety Plan.
- 15. Provide, replace, and adequately maintain at or around the project site, suitable and sufficient signage, lights, barricades and enclosures (fences, sidewalk sheds, netting, bracing, etc.). The project specific MPT plan will be developed, implemented, and reviewed during the course of the project.
- 16. The Project Safety Representative will conduct daily safety inspections, document the inspection results, implement corrective actions for the identified hazards. Maintain the inspection records and have them available upon request.
- 17. Report unsafe or unhealthy conditions to the RE as soon as practical, but no more than 24 hours after discovery, and take prompt actions to remove or abate such conditions. Should an imminent dangerous condition be discovered, Contractor will stop all work in the area of danger until corrections are made.
- 18. Report all accidents, incidents and near misses involving injuries to workers or the general public, as well as property damage, to the RE within one (1) hour.
- 19. Following an accident or incident, unless otherwise directed, the Contractor will not remove or alter any equipment, structure, material, or evidence related to the accident or incident. Exception: Immediate emergency procedures taken to secure structures, temporary construction, operations, or equipment that pose a continued imminent danger or facilitate assistance for persons who are trapped or who have sustained bodily injury. Take

- additional measures as necessary to secure the accident or incident site and to protect against any further injury or property damage.
- 20. The Contractor will perform an investigation into the root cause of the accident, incident, or near miss. Within 24 hours of an accident, incident, or near miss, the Contractor will prepare and submit to the RE a written investigation report detailing findings, corrective actions, and hazard mitigation implementation to prevent recurrence.
- 21. Notify the RE within two (2) hours of the start of an inspection by any outside regulatory agency personnel, including OSHA, NYC DOB, or others.
- 22. Maintain all records pertaining to all required safety compliance documents, accidents and incidents reports. DDC reserves the right to request copy of any records pertaining to the safety of the project and required by DDC and other federal, state, and city agencies, including but not limited to permits, training records, safety inspection records, drawings, equipment records, etc.
- 23. Cooperate with DDC Office of Construction Safety/ RE and address DDC recommendations on safety, which will in no way relieve the Contractor of its responsibilities for safety on the project. The Contractor has sole responsibility for safety.

V. SAFETY QUESTIONNAIRE

DDC requires that all Contractors provide information regarding their current and past safety performance and programs. This will be accomplished by the use of the DDC Safety Questionnaire. As a part of the bid submittal package, the contractor will submit a completed DDC Safety Questionnaire listing company workers' compensation experience modification rating and OSHA Incident Rates for the three (3) years prior to the date of the bid opening. DDC may request a Contractor to update its Questionnaire at any time or to provide more detailed information. The Contractor will provide the requested information within 15 days.

The following criteria will be used by DDC in reviewing the Contractor's responsibility, which will be based on the information provided on the questionnaire:

- Criteria 1: OSHA Injury and Illness Rates (I&IR) are no greater than the average for the industry (based on the most current Bureau of Labor Statistics data for the Contractors SIC code); and
- Criteria 2: Insurance workers compensation Experience Modification Rate (EMR) equal to or less than 1.0; and
- Criteria 3: Any willful violations issued by OSHA or NYC DOB within the last three (3) years; and
- Criteria 4: A fatality (worker or member of public) and injuries, requiring OSHA notification, experienced on or near Contractor's worksite within the last three (3) years; and
- Criteria 5: Past safety performance on DDC projects (accidents; status of site safety plan submittals; etc.)
- Criteria 6: OSHA violation history for the last three (3) years;
- Criteria 7: Contractor will provide OSHA Injury and Illness Records (currently OSHA 300 and 300A Logs) for the last three (3) years.

If the Contractor fails to meet the basic criteria listed above, the Office of Construction Safety may request, through the ACCO, more details concerning the Contractor's safety experience. DDC may request the Contractor to provide copies of, among other things, accident investigation reports, OSHA records, OSHA and NYC DOB citations, EPA citations and written corrective action plan.

VI. SITE SAFETY PLAN

Within thirty (30) days from the Award Date or as otherwise directed, the Contractor will submit the Site Safety Plan. The Site Safety Plan will identify project work scope, safety hazards associated with the project tasks, and include specific safety procedures and training appropriate and necessary to complete the work. The Site Safety Plan is subject to review and acceptance by the Office of Construction Safety prior to the commencement of work at the site. Due to the project work scope and project duration, the Office of Construction Safety may grant a conditional acceptance for a Site Safety Plan without all sections being complete. In a case of a "Conditional Acceptance" of a Site Safety Plan, CITY OF NEW YORK

SAFETY REQUIREMENTS FOR CONSTRUCTION CONTRACTS

the Contractor will provide the remaining sections previously incomplete and/or not submitted for review and acceptance by the Office of Construction Safety prior to the commencement of the construction activities. The Office of Construction Safety reserves the right to withdraw the initial "Conditional Acceptance" if the Contractor fails to provide the remaining sections of a Site Safety Plan. Failure by the Contractor to submit an acceptable Site Safety Plan will be grounds for default.

Site Safety Plan requirements: The Site Safety Plan will be a written document and will apply to all project specific Contractor and subcontractor operations, and will have at a minimum, the following elements with each described in a separate section (It may be necessary to modify the basic format for certain unique or high-risk projects, such as tunnels or high-rise construction). All Site Safety Plan sections will be numbered in the order listed below. For sections, which are not applicable for the type of the work being performed by the Contractor on DDC project, the Contractor will in writing indicate "Not applicable based on the project work scope." The Site Safety Plan will include Contractor's name, DDC project ID, project location (s), and development and revision dates. The Site Safety Plan will include the sections, attachments, and appendixes provided in the Site Safety Plan. All pages of the Site Safety Plan will be numbered. If requested by the Office of Construction Safety, the Site Safety Plan must be developed and submitted for approval using a web-based system, the Site Safety Plan Application (SSP App).

- 1. Project Work Scope Detailed information regarding work tasks that will be performed by Contractor and subcontractors under the project.
- 2. Responsibility and Organization Contractor's organization chart with responsible personnel for the project, including titles, names, contact information, roles, and responsibilities. All Contractor's personnel required by the DDC Safety Requirements will be identified.
- 3. Safety Training and Education OSHA 10 Hours training, requirements for daily safety briefings and weekly safety meetings, any work task specific training, responsible staff for implementation of training program for the project.
- 4. Job Hazard Analysis (JHA) Project specific Job Hazard Analysis including work tasks, identified hazards, hazard control methods (administrative, engineering, PPE) to protect workers, property and general public, Contractor's name, project id, location, name and signature of a certifying person, hazard assessment date.
- 5. Protection of Public Project specific procedures covering safety of the general public during all project construction activities.
- 6. Hazard Corrective Actions Procedures for hazard identification, including responsible person(s), frequency of safety inspections, implementation of corrective actions, safety inspection checklist.
- 7. Accident/Exposure Investigation Project specific procedures for accident/incident/near miss investigation and implementation of corrective actions. Accident/incident/near miss notification procedure of DDC project staff (timer frame and responsible personnel).
- 8. Recording and Reporting Injuries Procedures to meet 29 CFR 1904 requirements.
- 9. First Aid and Medical Attention Responsible staff, location and inspection of First Aid kit, directions to local hospitals; emergency telephone numbers.
- 10. Project Specific Fire Protection and Prevention Program Project specific procedures, including responsible staff, fire alarm system/methods, hot work procedures, etc.
- 11. Housekeeping Procedure.
- 12. Project Specific Illumination Procedure.
- 13. Project Specific Sanitation Procedure.
- 14. Personal Protective Equipment (PPE), including Respiratory Protection Program and Hearing Conservation Program, if required.
- 15. Hazard Communication Program Contractor's Hazard Communication Program, responsible staff; training; SDS records, project specific list of chemicals; location of the program and SDS records.
- 16. Means of Egress Information regarding free and unobstructed egress from all parts of the building or structure; exit marking; maintenance of means of egress, etc.
- 17. Employee Emergency Action Plan Project specific: responsible staff, emergency alarm system/devices, evacuation procedure, procedure to account for employees after evacuation, etc.
- 18. Evacuation Plan Project specific evacuation plan (drawing/scheme) with exists and evacuation routes.
- 19. Ionizing/Nonionizing Radiation Competent person, license and qualification requirements, type of radiation, employee's exposure and protection, safety procedures, etc.

- 20. Material Handling, Storage, Use and Disposal Project specific information regarding material storage, disposal, and handling: procedures, plan/drawings, etc.
- 21. Signs, Signals, and Barricades Use of danger/warning signs, safety instruction signs, sidewalk closure and pedestrian fencing and barricades (if not included in the MPT plan), etc.
- 22. Tools Hand and Power Safety procedures for the type of tools to be used.
- 23. Scaffold Project specific scaffold types, procedures, training requirements, scaffold drawings, designed, sealed, and signed by NYS Licensed Professional Engineer, or as otherwise directed; competent person, criteria for project specific scaffold, falling object protection, procedures for aerial lifts/scissor lifts.
- 24. Welding and Cutting Project specific procedure for welding and cutting, including all necessary safety requirements such as fire prevention, personal protective equipment, hot work permits (if not covered by Contractor's Fire Prevention and Protection program, FDNY certificate requirements).
- 25. Electrical Safety Project specific procedures, including lock out-tag out.
- 26. Fall Protection Project specific information regarding selected fall protection systems, fall protection plan, responsible staff.
- 27. Cranes, Derrick, Hoists, Elevators, Conveyors project specific equipment information including type, rated load capacity, manufacture specification requirements, competent person, exposure to falling load, inspection, recordkeeping, clearance requirements, communication procedure, ground lines, permits.
- 28. Excavation Safety Competent person; excavation procedures; project specific protective system, including drawings, designed, sealed, and signed by NYS Licensed Professional Engineer, or as otherwise directed.
- 29. Protection of Underground Facilities and Utilities Procedure, including responsible staff and responsibilities.
- 30. Concrete and Masonry Construction Procedures
- 31. Maintenance and Protection of Traffic Plan Project specific MPT plan, designed, sealed, and signed by NYS Licensed Professional Engineer, or as otherwise directed; flagmen training, public safety, etc.
- 32. Steel Erection Site specific erection plan, requirements for applicable written notifications, competent person, fall protection plan, training requirements, etc.
- 33. Demolition Engineering survey, including written evidence, disconnection of all effected utilities, identification of all hazardous chemicals, materials, gases, etc., floor openings, chutes, inspection and maintenance of all stairs/passageways, removal of materials/debris/structural elements, lock out/tag out, competent person.
- 34. Blasting and the Use of Explosives Project specific safety procedures, warning signs, training/qualification, transportation, storage and use of explosives, inspection.
- 35. Stairways and Ladders Types of stairs and ladders, safety procedures, training requirements.
- 36. Alcohol and Drug Abuse Policy
- 37. Rodents and Vermin Controls
- 38. Toxic and Hazardous Substances Safety procedures for substances that Contractor's and subcontractor's employees can be exposed on project.
- 39. Noise Mitigation Plan Completed project specific Noise Mitigation Plan, and noise mitigation procedures.
- 40. Confined Space Program Project specific Confined Space Program, responsible staff, training records, equipment information, rescue procedure, list of project specific confined spaces, forms.
- 41. Construction Vehicles/Heavy Equipment Type of construction vehicles/heavy equipment to be used on site, procedures
- 42. Dust Mitigation Plan Completed project specific Dust Mitigation Plan, and dust mitigation procedures.
- 43. Working Over and Near Water. Diving Operations safety procedures including personal protective equipment, fall protection, rescue services, etc.

The most critical component of the Site Safety Plan is the Job Hazard Analysis (JHA) section. The JHA form is a written document prepared by the Contractor. The Contractor will conduct a site and task assessment to identify the tasks and any potential safety or environmental hazards related to performance of the work, eliminate or implement controls for the potential hazards, and identify proper personal protective equipment for the task. The JHA will be communicated to all Contractor/subcontractor personnel on site. The JHA will include safety hazard identification and controls to protect employees, general public, and property.

The initial JHA will be included in the Contractor's Site Safety Plan and the current JHA form will be available at the construction site for reference. A JHA is a living document that will be re-evaluated and revised to address new hazards and tasks that may develop and will be present at the worksite and produced upon request.

VII. KICK-OFF MEETINGS/PRE-CONSTRUCTION AND SAFETY REVIEW

Prior to the start of construction activities on all DDC projects, RE will invite the Office of Construction Safety to the construction kick-off meeting. The Office of Construction Safety representative(s) will participate in this meeting with the Contractor and RE for the purpose of:

- A. Reviewing DDC Contract Safety Requirements
- B. Reviewing site-specific safety issues based on a project work scope, location, and any other factors which may impact safety of workers and general public.
- C. Reviewing the Site Safety Plan and JHA requirements.
- D. Reviewing Accident/Incident reporting and investigation procedures.
- E. Reviewing designated safety contacts, roles, and responsibilities.
- F. Discussing planned inspections and audits of the site by the Office of Construction Safety personnel.

VIII. **EVALUATION DURING WORK IN PROGRESS**

The Contractor's adherence to these Safety Requirements will be monitored throughout the project. This will be accomplished by the following:

- Use of a safety checklist by a representative of the Office of Construction Safety (or other designated DDC A. representative) and the RE during regular inspections and comprehensive audits of the job site. Field Exit Conferences will be held with the RE and Contractor Project Safety Representatives.
- The RE will continually monitor the safety and environmental performance of the Contractor's employees B. and work methods. Deficiencies will be brought to the attention of the Contractor's Project Safety Representative on site for immediate correction. The RE will maintain a written record of these deficiencies and have these records available upon request. Any critical deficiencies will be immediately reported to the Office of Construction Safety via telephone (718)391-1911.
- C. If the Contractor's safety performance during the project is not up to DDC standards (safety performance measure, accident/incident rate, etc.) the Director - Office of Construction Safety, or his/her designee will meet with the Contractor's Project Safety Representative and other representatives, the RE, and the DDC Environmental Specialist (if environmental issues are involved). The purpose of this meeting is to 1) determine the level of non-compliance; 2) explain and clarify the safety/environmental provisions; 3) agree on a future course of action to correct the deficiencies.
- D. If the deficiencies continue, the Commissioner may, without limitation, declare the Contractor in default.
- The Contractor will within 1 hour inform the RE of all accidents/incidents/near misses including all fatalities, E. any injuries to employees or members of the general public, and property damage (e.g., structural damage, equipment rollovers, utility damage, loads dropped from crane). The RE will notify the Office of Construction Safety as per DDC's Construction Safety Emergency and Accident Notification and Response Procedure and will maintain a record of all Contractor accidents/incidents for the project.
- F. The Contractor and the RE will notify the Office of Construction Safety within two (2) hours of the start of any NYS-DOL/ NYC-COSH/ OSHA/ EPA inspections.

IX. SAFETY PERFORMANCE EVALUATION

The Contractor's safety record, including accident/incident history and DDC safety inspection results, will be considered as part of the Contractor's performance evaluation at the conclusion of the project. Poor safety performance during the course of the project will be a reason to rate a Contractor unsatisfactory which may be reflected in the City's PASSPort system and will be considered for future procurement actions as set forth in the City's Procurement Policy Board Rules.

NOTICE TO BIDDERS

Please be advised that the following Riders to the March 2017 New York City Standard Construction Contract have been attached and incorporated in this Invitation for Bid:

- Rider regarding Non-Compensable Delays and Grounds for Extension;
- Rider regarding NYC Earned Safe and Sick Time Act.

Other than provisions specifically delineated in the Riders, all other terms of the March 2017 New York City Standard Construction Contract continue to apply in full force and effect.

RIDER TO NEW YORK CITY STANDARD CONSTRUCTION CONTRACT (MARCH 2017) REGARDING NON-COMPENSABLE DELAYS AND GROUNDS FOR EXTENSION

The following provisions supersede the corresponding provisions in the March 2017 version of the New York City Standard Construction Contract:

1. Section 11.5.1 provides as follows:

11.5.1 The acts or omissions of public or government bodies (other than **City** agencies) or of any third parties who are disclosed in the **Contract Documents**, or those third parties who are ordinarily encountered or who are generally recognized as related to the **Work**, including but not limited to, **Other Contractors**, utilities or private enterprises;

2. Section 11.5.6 provides as follows:

11.5.6 Climatic conditions, storms, floods, droughts, tidal waves, fires, hurricanes, earthquakes, landslides or other catastrophes or acts of God; acts of war or of the public enemy or terrorist acts; disruption, outage or power failure caused by a utility's inability or failure to provide service, pandemics, epidemics, outbreaks of infectious disease or any other public health emergency; other states of emergency declared by the City, State or Federal government, quarantine restrictions, and freight embargoes; including the City's reasonable responses to any of the above; and

3. Section 13.3 provides as follows:

- **13.3** Grounds for Extension: If such application is made, the **Contractor** shall be entitled to an extension of time for delay in completion of the **Work** caused solely:
 - 13.3.1 By any of the acts or omissions of the City, its officials, agents or employees set forth in Articles 11.4.1.1 through 11.4.1.9; or
 - 13.3.2 By or attributable to any of the items set forth in Articles 11.5.1 through 11.5.7.
 - **13.3.3** The **Contractor** shall, however, be entitled to an extension of time for such causes only for the number of **Days** of delay which the **ACCO** or the Board may determine to be due solely to such causes, and then only if the **Contractor** shall have strictly complied with all of the requirements of Articles 9 and 10.

NYC EARNED SAFE AND SICK TIME ACT CONTRACT RIDER

(To supersede Section 4.06 of the January 2018 Appendix A and Section 35.5 of the March 2017 Standard Construction Contract and to be attached to other City contracts and solicitations)

A. Introduction and General Provisions.

- 1. The Earned Safe and Sick Time Act ("ESSTA"), codified at Title 20, Chapter 8 of the New York City Administrative Code, also known as the "Paid Safe and Sick Leave Law," requires covered employees (as defined in Admin. Code § 20-912) in New York City ("City") to be provided with paid safe and sick time. Contractors of the City or of other governmental entities may be required to provide safe and sick time pursuant to the ESSTA. The ESSTA is enforced by the City's Department of Consumer and Worker Protection ("DCWP"), which has promulgated 6 RCNY §§ 7-101 and 201 *et seq.* ("DCWP Rules").
- 2. The Contractor agrees to comply in all respects with the ESSTA and the DCWP Rules, and as amended, if applicable, in the performance of this agreement. The Contractor further acknowledges that such compliance is a material term of this agreement and that failure to comply with the ESSTA in performance of this agreement may result in its termination.
- 3. The Contractor (with **DCWP** must notify copy to at ComplianceMonitoring@dcwp.nyc.gov) the Agency Chief Contracting Officer of the City Agency or other entity with whom it is contracting in writing within 10 days of receipt of a complaint (whether oral or written) or notice of investigation regarding the ESSTA involving the performance of this agreement. Additionally, the Contractor must cooperate with DCWP's guidance and must comply with DCWP's subpoenas, requests for information, and other document demands as set forth in the ESSTA and the DCWP Rules. More information is available at https://www1.nyc.gov/site/dca/about/paid-sick-leave-what-employers-need-to-know.page.
- 4. Upon conclusion of a DCWP investigation, Contractor will receive a findings letter detailing any employee relief and civil penalties owed. Pursuant to the findings, Contractor will have the opportunity to settle any violations and cure the breach of this agreement caused by failure to comply with the ESSTA either i) without a trial by entering into a consent order or ii) appearing before an impartial judge at the City's administrative tribunal. In addition to and notwithstanding any other rights and remedies available to the City, non-payment of relief and penalties owed pursuant to a consent order or final adjudication within 30 days of such consent order or final adjudication may result in the termination of this agreement without further opportunity to settle or cure the violations.
- 5. The ESSTA is briefly summarized below for the convenience of the Contractor. The Contractor is advised to review the ESSTA and the DCWP Rules in their entirety. The Contractor may go to www.nyc.gov/PaidSickLeave for resources for employers, such as Frequently Asked Questions, timekeeping tools and model forms, and an event calendar of upcoming presentations and webinars at which the Contractor can get more information about how to comply with the ESSTA and the DCWP Rules. The Contractor acknowledges that it is responsible for compliance with the ESSTA and the DCWP Rules notwithstanding any inconsistent language contained herein.

- B. Pursuant to the ESSTA and DCWP Rules: Applicability, Accrual, and Use.
- 1. An employee who works within the City must be provided paid safe and sick time. Employers with one hundred or more employees are required to provide 56 hours of safe and sick time for an employee each calendar year. Employers with fewer than one hundred employees are required to provide 40 hours of sick leave each calendar year. Employers must provide a minimum of one hour of safe and sick time for every 30 hours worked by an employee and compensation for such safe and sick time must be provided at the greater of the employee's regular hourly rate or the minimum wage at the time the paid safe or sick time is taken. Employers are not discouraged or prohibited from providing more generous safe and sick time policies than what the ESSTA requires.
- 2. Employees have the right to determine how much safe and sick time they will use, provided that an employer may set a reasonable minimum increment for the use of safe and sick time not to exceed four hours per day. For the use of safe time or sick time beyond the set minimum increment, an employer may set fixed periods of up to thirty minutes beyond the minimum increment. In addition, an employee may carry over up to 40 or 56 hours of unused safe and sick time to the following calendar year, provided that no employer is required to carry over unused paid safe and sick time if the employee is paid for such unused safe and sick time and the employer provides the employee with at least the legally required amount of paid safe and sick time for such employee for the immediately subsequent calendar year on the first day of such calendar year.
- 3. An employee entitled to safe and sick time pursuant to the ESSTA may use safe and sick time for any of the following:
 - a. such employee's mental illness, physical illness, injury, or health condition or the care of such illness, injury, or condition or such employee's need for medical diagnosis or preventive medical care;
 - b. such employee's care of a family member (an employee's child, spouse, domestic partner, parent, sibling, grandchild, or grandparent, the child or parent of an employee's spouse or domestic partner, any other individual related by blood to the employee, and any other individual whose close association with the employee is the equivalent of a family relationship) who has a mental illness, physical illness, injury or health condition or who has a need for medical diagnosis or preventive medical care;

¹ Pursuant to the ESSTA, if fewer than five employees work for the same employer, and the employer had a net income of less than one million dollars during the previous tax year, such employer has the option of providing such employees uncompensated safe and sick time.

- c. closure of such employee's place of business by order of a public official due to a public health emergency;
- d. such employee's need to care for a child whose school or childcare provider has been closed due to a public health emergency; or
- e. when the employee or a family member has been the victim of a family offense matter, sexual offense, stalking, or human trafficking:
 - 1. to obtain services from a domestic violence shelter, rape crisis center, or other shelter or services program for relief from a family offense matter, sexual offense, stalking, or human trafficking;
 - 2. to participate in safety planning, temporarily or permanently relocate, or take other actions to increase the safety of the employee or employee's family members from future family offense matters, sexual offenses, stalking, or human trafficking;
 - 3. to meet with a civil attorney or other social service provider to obtain information and advice on, and prepare for or participate in any criminal or civil proceeding, including but not limited to, matters related to a family offense matter, sexual offense, stalking, human trafficking, custody, visitation, matrimonial issues, orders of protection, immigration, housing, discrimination in employment, housing or consumer credit;
 - 4. to file a complaint or domestic incident report with law enforcement;
 - 5. to meet with a district attorney's office;
 - 6. to enroll children in a new school; or
 - 7. to take other actions necessary to maintain, improve, or restore the physical, psychological, or economic, health or safety of the employee or the employee's family member or to protect those who associate or work with the employee.
- 4. An employer must not require an employee, as a condition of taking safe and sick time, to search for a replacement. However, where the employee's need for safe and sick time is foreseeable, an employer may require an employee to provide reasonable notice of the need to use safe and sick time. For an absence of more than three consecutive work days, an employer may require reasonable documentation that the use of safe and sick time was needed for a reason listed in Admin. Code § 20-914; and/or written confirmation that an employee used safe and sick time pursuant to the ESSTA. However, an employer may not require documentation specifying the nature of a medical condition, require disclosure of the details of a family offense matter, sexual offense, stalking, or human trafficking, as a condition of providing safe and sick time. Health information and information concerning family offenses, sexual offenses, stalking or human trafficking obtained solely due to an

employee's use of safe and sick time pursuant to the ESSTA must be treated by the employer as confidential. An employer must reimburse an employee for all reasonable costs or expenses incurred in obtaining such documentation for the employer.

- 5. An employer must provide to all employees a written policy explaining its method of calculating sick time, policies regarding the use of safe and sick time (including any permissible discretionary conditions on use), and policies regarding carry-over of unused time at the end of the year, among other topics. It must provide the policy to employees using a delivery method that reasonably ensures that employees receive the policy. If such employer has not provided its written policy, it may not deny safe and sick time to an employee because of non-compliance with such a policy.
- 6. An employer must provide a pay statement or other form of written documentation that informs the employee of the amount of safe/sick time accrued and used during the relevant pay period and the total balance of the employee's accrued safe/sick time available for use.
- 7. Safe and sick time to which an employee is entitled must be paid no later than the payday for the next regular payroll period beginning after the safe and sick time was used.
- C. *Exemptions and Exceptions*. Notwithstanding the above, the ESSTA does not apply to any of the following:
- 1. an independent contractor who does not meet the definition of employee under N.Y. Labor Law § 190(2);
- 2. an employee covered by a valid collective bargaining agreement, if the provisions of the ESSTA are expressly waived in such agreement and such agreement provides a benefit comparable to that provided by the ESSTA for such employee;
- 3. an audiologist, occupational therapist, physical therapist, or speech language pathologist who is licensed by the New York State Department of Education and who calls in for work assignments at will, determines their own schedule, has the ability to reject or accept any assignment referred to them, and is paid an average hourly wage that is at least four times the federal minimum wage;
- 4. an employee in a work study program under Section 2753 of Chapter 42 of the United States Code;
- 5. an employee whose work is compensated by a qualified scholarship program as that term is defined in the Internal Revenue Code, Section 117 of Chapter 20 of the United States Code; or
- 6. a participant in a Work Experience Program (WEP) under N.Y. Social Services Law § 336-c.

D. Retaliation Prohibited. An employer shall not take any adverse action against an employee that penalizes the employee for, or is reasonably likely to deter the employee from or interfere with the employee exercising or attempting in good faith to exercise any right provided by the ESSTA. In addition, an employer shall not interfere with any investigation, proceeding, or hearing pursuant to the ESSTA.

E. Notice of Rights.

- 1. An employer must provide its employees with written notice of their rights pursuant to the ESSTA. Such notice must be in English and the primary language spoken by an employee, provided that DCWP has made available a translation into such language. Downloadable notices are available on DCWP's website at https://www1.nyc.gov/site/dca/about/Paid-Safe-Sick-Leave-Notice-of-Employee-Rights.page. The notice must be provided to the employees by a method that reasonably ensures personal receipt by the employee.
- 2. Any person or entity that willfully violates these notice requirements is subject to a civil penalty in an amount not to exceed \$50.00 for each employee who was not given appropriate notice.
- F. *Records*. An employer must retain records documenting its compliance with the ESSTA for a period of at least three years, and must allow DCWP to access such records in furtherance of an investigation related to an alleged violation of the ESSTA.

G. Enforcement and Penalties.

- 1. Upon receiving a complaint alleging a violation of the ESSTA, DCWP must investigate such complaint. DCWP may also open an investigation to determine compliance with the ESSTA on its own initiative. Upon notification of a complaint or an investigation by DCWP, the employer must provide DCWP with a written response and any such other information as DCWP may request. If DCWP believes that a violation of the ESSTA has occurred, it has the right to issue a notice of violation to the employer.
- 2. DCWP has the power to grant an employee or former employee all appropriate relief as set forth in Admin. Code § 20-924(d). Such relief may include, but is not limited to, treble damages for the wages that should have been paid; statutory damages for unlawful retaliation; and damages, including statutory damages, full compensation for wages and benefits lost, and reinstatement, for unlawful discharge. In addition, DCWP may impose on an employer found to have violated the ESSTA civil penalties not to exceed \$500.00 for a first violation, \$750.00 for a second violation within two years of the first violation, and \$1,000.00 for each succeeding violation within two years of the previous violation. When an employer has a policy or practice of not providing or refusing to allow the use of safe and sick time to its employees, DCWP may seek penalties and relief on a per employee basis.

- 3. Pursuant to Admin. Code § 20-924.2, (a) where reasonable cause exists to believe that an employer is engaged in a pattern or practice of violations of the ESSTA, the Corporation Counsel may commence a civil action on behalf of the City in a court of competent jurisdiction by filing a complaint setting forth facts relating to such pattern or practice and requesting relief, which may include injunctive relief, civil penalties and any other appropriate relief. Nothing in § 20-924.2 prohibits DCWP from exercising its authority under section 20-924 or the Charter, provided that a civil action pursuant to § 20-924.2 shall not have previously been commenced.
- H. More Generous Polices and Other Legal Requirements. Nothing in the ESSTA is intended to discourage, prohibit, diminish, or impair the adoption or retention of a more generous safe and sick time policy, or the obligation of an employer to comply with any contract, collective bargaining agreement, employment benefit plan or other agreement providing more generous safe and sick time. The ESSTA provides minimum requirements pertaining to safe and sick time and does not preempt, limit, or otherwise affect the applicability of any other law, regulation, rule, requirement, policy or standard that provides for greater accrual or use by employees of safe and sick leave or time, whether paid or unpaid, or that extends other protections to employees. The ESSTA may not be construed as creating or imposing any requirement in conflict with any federal or state law, rule or regulation.

r.	
	CHEW OF NEW YORK
	CITY OF NEW YORK
	STANDARD CONSTRUCTION CONTRACT
l	
	March 2017
	March 2017
l	
l	

L



CITY OF NEW YORK STANDARD CONSTRUCTION CONTRACT

TABLE OF CONTENTS

(NO TEXT ON THIS PAGE)	6
CHAPTER I: THE CONTRACT AND DEFINITIONS	7
ARTICLE 1. THE CONTRACT	
ARTICLE 2. DEFINITIONS	
CHAPTER II: THE WORK AND ITS PERFORMANCE	10
ARTICLE 3. CHARACTER OF THE WORK	
ARTICLE 4. MEANS AND METHODS OF CONSTRUCTION	
ARTICLE 5. COMPLIANCE WITH LAWS	
ARTICLE 6. INSPECTION	
ARTICLE 7. PROTECTION OF WORK AND OF PERSONS AND PROPERTY; NOTICESAN	D
INDEMNIFICATION	17
CHAPTER III: TIME PROVISIONS	18
ARTICLE 8. COMMENCEMENT AND PROSECUTION OF THE WORK	18
ARTICLE 9. PROGRESS SCHEDULES	18
ARTICLE 10. REQUESTS FOR INFORMATION OR APPROVAL	19
ARTICLE 11. NOTICE OF CONDITIONS CAUSING DELAY AND DOCUMENTATION OF	
DAMAGES CAUSED BY DELAY	
ARTICLE 12. COORDINATION WITH OTHER CONTRACTORS	
ARTICLE 13. EXTENSION OF TIME FOR PERFORMANCE	
ARTICLE 14. COMPLETION AND FINAL ACCEPTANCE OF THE WORK	27
ARTICLE 15. LIQUIDATED DAMAGES	28
ARTICLE 16. OCCUPATION OR USE PRIOR TO COMPLETION	
CHAPTER IV: SUBCONTRACTS AND ASSIGNMENTS	
ARTICLE 17. SUBCONTRACTS	
ARTICLE 18. ASSIGNMENTS	
CHAPTER V: CONTRACTOR'S SECURITY AND GUARANTEE	
ARTICLE 19. SECURITY DEPOSIT	
ARTICLE 20. PAYMENT GUARANTEE	
ARTICLE 21. RETAINED PERCENTAGE	
ARTICLE 22. INSURANCE	
ARTICLE 23. MONEY RETAINED AGAINST CLAIMS	
ARTICLE 24. MAINTENANCE AND GUARANTY	
CHAPTER VI: CHANGES, EXTRA WORK, AND DOCUMENTATION OF CLAIM	
ARTICLE 25. CHANGES	
ARTICLE 26. METHODS OF PAYMENT FOR OVERRUNS AND EXTRA WORK	
ARTICLE 27. RESOLUTION OF DISPUTES	46
ARTICLE 28. RECORD KEEPING FOR EXTRA OR DISPUTED WORK OR WORK ON ATI	
MATERIALS BASIS	
ARTICLE 29. OMITTED WORK	
ARTICLE 30. NOTICE AND DOCUMENTATION OF COSTS AND DAMAGES; PRODUCTIO	
FINANCIAL RECORDSCHAPTER VII: POWERS OF THE RESIDENT ENGINEER. THE ENGINEER OR ARCHITEC	
CHAPTER VIT POWERS OF THE RESIDENT ENGINEER THE ENGINEER ORAR (HITE)	. 1

AND THE COMMISSIONER	52
ARTICLE 31. THE RESIDENT ENGINEER	52
ARTICLE 32. THE ENGINEER OR ARCHITECT OR PROJECT MANAGER	53
ARTICLE 33. THE COMMISSIONER	53
ARTICLE 34. NO ESTOPPEL	54
CHAPTER VIII: LABOR PROVISIONS	54
ARTICLE 35. EMPLOYEES	54
ARTICLE 36. NO DISCRIMINATION	
ARTICLE 37. LABOR LAW REQUIREMENTS	
ARTICLE 38. PAYROLL REPORTS	
ARTICLE 39. DUST HAZARDS	
CHAPTER IX: PARTIAL AND FINAL PAYMENTS	
ARTICLE 40. CONTRACT PRICE	
ARTICLE 41. BID BREAKDOWN ON LUMP SUM	
ARTICLE 42. PARTIAL PAYMENTS	
ARTICLE 43. PROMPT PAYMENT	
ARTICLE 44. SUBSTANTIAL COMPLETION PAYMENT	
ARTICLE 45. FINAL PAYMENT	
ARTICLE 46. ACCEPTANCE OF FINAL PAYMENT	
ARTICLE 47. APPROVAL BY PUBLIC DESIGN COMMISSION	
CHAPTER X: CONTRACTOR'S DEFAULT	
ARTICLE 48. COMMISSIONER'S RIGHT TO DECLARE CONTRACTOR IN DEFAULT	
ARTICLE 49. EXERCISE OF THE RIGHT TO DECLARE DEFAULT	
ARTICLE 49. EXERCISE OF THE RIGHT TO DECLARE DEFAULT	
ARTICLE 51. COMPLETION OF THE WORK	
ARTICLE 51. COMPLETION OF THE WORK ARTICLE 52. PARTIAL DEFAULT	
ARTICLE 52. PARTIAL DEFAULT ARTICLE 53. PERFORMANCE OF UNCOMPLETED WORK	
ARTICLE 53. FERFORMANCE OF UNCOMPLETED WORK	
CHAPTER XI: MISCELLANEOUS PROVISIONS	
ARTICLE 55. CONTRACTOR'S WARRANTIES	
ARTICLE 56. CLAIMS AND ACTIONS THEREON	
ARTICLE 57. INFRINGEMENT	78
ARTICLE 58. NO CLAIM AGAINST OFFICIALS, AGENTS OR EMPLOYEES	
ARTICLE 59. SERVICE OF NOTICES	
ARTICLE 60. UNLAWFUL PROVISIONS DEEMED STRICKEN FROM CONTRACT	
ARTICLE 61. ALL LEGAL PROVISIONS DEEMED INCLUDED	
ARTICLE 62. TAX EXEMPTION	
ARTICLE 63. INVESTIGATION(S) CLAUSE	
ARTICLE 64. TERMINATION BY THE CITY	
ARTICLE 65. CHOICE OF LAW, CONSENT TO JURISDICTION AND VENUE	
ARTICLE 66. PARTICIPATION IN AN INTERNATIONAL BOYCOTT	
ARTICLE 67. LOCALLY BASED ENTERPRISE PROGRAM	
ARTICLE 68. ANTITRUST	
ARTICLE 69. MacBRIDE PRINCIPLES PROVISIONS	
ARTICLE 70. ELECTRONIC FILING/NYC DEVELOPMENT HUB	
ARTICLE 71. PROHIBITION OF TROPICAL HARDWOODS	
ARTICLE 72. CONFLICTS OF INTEREST	XY

ARTICLE 73. MERGER CLAUSE	89
ARTICLE 74. STATEMENT OF WORK	89
ARTICLE 75. COMPENSATION TO BE PAID TO CONTRACTOR	90
ARTICLE 76. ELECTRONIC FUNDS TRANSFER	90
ARTICLE 77. RECORDS RETENTION	90
ARTICLE 78. EXAMINATION AND VIEWING OF SITE, CONSIDERATION OF OTHER	
SOURCES OF INFORMATION AND CHANGED SITE CONDITIONS	90
ARTICLE 79. PARTICIPATION BY MINORITY-OWNED AND WOMEN-OWNED BUSINESS	
ENTERPRISES IN CITY PROCUREMENT	91
PERFORMANCE BOND #1	99
PERFORMANCE BOND #2	103
PAYMENT BOND	107

(NO TEXT ON THIS PAGE)

WITNESSETH:

The parties, in consideration of the mutual agreements contained herein, agree as follows:

CHAPTER I: THE CONTRACT AND DEFINITIONS ARTICLE 1. THE CONTRACT

- 1.1 Except for titles, subtitles, headings, running headlines, tables of contents and indices (all of which are printed herein merely for convenience), the following, except for such portions thereof as maybe specifically excluded, shall be deemed to be part of this **Contract**:
 - 1.1.1 All provisions required by law to be inserted in this **Contract**, whether actually inserted or not;
 - 1.1.2 The Contract Drawings and Specifications;
 - 1.1.3 The General Conditions and Special Conditions, if any;
 - 1.1.4 The **Contract**;
 - 1.1.5 The Information for Bidders; Request for Proposals; Notice of Solicitation and Proposal For Bids; Bid or Proposal, and, if used, the Bid Booklet;
 - 1.1.6 All Addenda issued prior to the receipt of the bids; the Notice of Award; Performance and Payment Bonds, if required; and the Notice to Proceed or the Order to Work.
- 1.2 Should any conflict occur in or between the Drawings and Specifications, the **Contractor** shall be deemed to have estimated the most expensive way of doing the **Work**, unless the **Contractor** shall have asked for and obtained a decision in writing from the **Commissioner** of the **Agency** that is entering into this **Contract**, before the submission of its bid, as to what shall govern.

ARTICLE 2. DEFINITIONS

- 2.1 The following words and expressions, or pronouns used in their stead, shall, wherever they appear in this Contract, be construed as follows, unless a different meaning is clear from the context:
 - 2.1.1 "Addendum" or "Addenda" shall mean the additional Contract provisions and/or technical clarifications issued in writing by the Commissioner prior to the receipt of bids.
 - 2.1.2 "Agency" shall mean a city, county, borough or other office, position, department, division, bureau, board or commission, or a corporation, institution or agency of government, the expenses of which are paid in whole or in part from the City treasury.
 - 2.1.3 "Agency Chief Contracting Officer" (ACCO) shall mean a person delegated authority by the Commissioner to organize and supervise the procurement activity of subordinate Agency staff in conjunction with the CCPO, or his/her duly authorized representative.

- 2.1.4 "Allowance" shall mean a sum of money which the Agency may include in the total amount of the Contract for such specific contingencies as the Agency believes may be necessary to complete the Work, *e.g.*, lead or asbestos remediation, and for which the Contractor will be paid on the basis of stipulated unit prices or a formula set forth in the Contract or negotiated between the parties provided, however, that if the Contractor is not directed to use the Allowance, the Contractor shall have no right to such money and it shall be deducted from the total amount of the Contract.
- 2.1.5 "City" shall mean the City of New York.
- 2.1.6 "City Chief Procurement Officer" (CCPO) shall mean a person delegated authority by the Mayor to coordinate and oversee the procurement activity of Mayoral agency staff, including the ACCO and any offices which have oversight responsibility for the procurement of construction, or his/her duly authorized representative.
- 2.1.7 **"Commissioner"** shall mean the head of the Agency that has entered into this Contract, or his/her duly authorized representative.
- 2.1.8 "Comptroller" shall mean the Comptroller of the City of New York.
- 2.1.9 **"Contract"** or **"Contract Documents"** shall mean each of the various parts of the contract referred to in Article 1 hereof, both as a whole and severally.
- 2.1.10 "Contract Drawings" shall mean only those drawings specifically entitled as such and listed in the Specifications or in any Addendum, or any drawings furnished by the Commissioner, pertaining or supplemental thereto.
- 2.1.11 "Contract Work" shall mean everything required to be furnished and done by the Contractor by any one or more of the parts of the Contract referred to in Article 1, except Extra Work as hereinafter defined.
- 2.1.12 **"Contractor"** shall mean the entity which executed this Contract, whether a corporation, firm, partnership, joint venture, individual, or any combination thereof, and its, their, his/her successors, personal representatives, executors, administrators, and assigns, and any person, firm, partnership, joint venture, individual, or corporation which shall at any time be substituted in the place of the Contractor under this Contract.
- 2.1.13 "Days" shall mean calendar days, except where otherwise specified.
- 2.1.14 "Engineer" or "Architect" or "Project Manager" shall mean the person so designated in writing by the Commissioner in the Notice to Proceed or the Order to Work to act as such in relation to this Contract, including a private Architect or Engineer or Project Manager, as the case may be. Subject to written approval by the Commissioner, the Engineer, Architect or Project Manager may designate an authorized representative.
- 2.1.15 **"Engineering Audit Officer" (EAO)** shall mean the person so designated by the Commissioner to perform responsible auditing functions hereunder.
- 2.1.16 "Extra Work" shall mean Work other than that required by the Contract at the time of award which is authorized by the Commissioner pursuant to Chapter VI of this Contract.

- 2.1.17 **"Federal-Aid Contract"** shall mean a contract in which the United States (federal) Government provides financial funding as so designated in the Information for Bidders.
- 2.1.18 **"Final Acceptance"** shall mean final written acceptance of all the Work by the Commissioner, a copy of which shall be sent to the Contractor.
- 2.1.19 **"Final Approved Punch List"** shall mean a list, approved pursuant to Article 14.2.2, specifying those items of Work to be completed by the Contractor after Substantial Completion and dates for the completion of each item of Work.
- 2.1.20 "Law" or "Laws" shall mean the Constitution of the State of New York, the New York City Charter, the New York City Administrative Code, a statute of the United States or of the State of New York, a local law of the City of New York, any ordinance, rule or regulation having the force of law, or common law.
- 2.1.21 "Materialman" shall mean any corporation, firm, partnership, joint venture, or individual, other than employees of the Contractor, who or which contracts with the Contractor or any Subcontractor, to fabricate or deliver, or who actually fabricates or delivers, plant, materials or equipment to be incorporated in the Work.
- 2.1.22 "Means and Methods of Construction" shall mean the labor, materials, temporary structures, tools, plant, and construction equipment, and the manner and time of their use, necessary to accomplish the result intended by this Contract.
- 2.1.23"Notice to Proceed" or "Order to Work" shall mean the written notice issued by the Commissioner specifying the time for commencement of the Work and the Engineer, Architect or Project Manager.
- 2.1.24 "Other Contractor(s)" shall mean any contractor (other than the entity which executed this Contract or its Subcontractors) who or which has a contract with the City for work on or adjacent to the building or Site of the Work.
- 2.1.25 **"Payroll Taxes"** shall mean State Unemployment Insurance (SUI), Federal Unemployment Insurance (FUI), and payments pursuant to the Federal Insurance Contributions Act (FICA).
- 2.1.26 "Project" shall mean the public improvement to which this Contract relates.
- 2.1.27 **"Procurement Policy Board" (PPB)** shall mean the Agency of the City of New York whose function is to establish comprehensive and consistent procurement policies and rules which shall have broad application throughout the City.
- 2.1.28 "Required Quantity" in a unit price Contract shall mean the actual quantity of any item of Work or materials which is required to be performed or furnished in order to comply with the Contract.
- 2.1.29 **"Resident Engineer"** shall mean the representative of the Commissioner duly designated by the Commissioner to be his/her representative at the site of the Work.
- 2.1.30 "Site" shall mean the area upon or in which the Contractor's operations are carried on, and such other areas adjacent thereto as may be designated as such by the Engineer.
- 2.1.31 "Small Tools" shall mean items that are ordinarily required for a worker's job

function, including but not limited to, equipment that ordinarily has no licensing, insurance or substantive storage costs associated with it; such as circular and chain saws, impactdrills, threaders, benders, wrenches, socket tools, etc.

- 2.1.32 "Specifications" shall mean all of the directions, requirements, and standards of performance applying to the Work as hereinafter detailed and designated under the Specifications.
- 2.1.33 "Subcontractor" shall mean any person, firm or corporation, other than employees of the Contractor, who or which contracts with the Contractor or with its subcontractors to furnish, or actually furnishes labor, or labor and materials, or labor and equipment, or superintendence, supervision and/or management at the Site. Wherever the word Subcontractor appears, it shall also mean sub-Subcontractor.
- 2.1.34 "Substantial Completion" shall mean the written determination by the Engineer that the Work required under this Contract is substantially, but not entirely, complete and the approval of the Final Approved Punch List.
- 2.1.35 "Work" shall mean all services required to complete the Project in accordance with the Contract Documents, including without limitation, labor, material, superintendence, management, administration, equipment, and incidentals, and obtaining any and all permits, certifications and licenses as may be necessary and required to complete the Work, and shall include both Contract Work and Extra Work.

CHAPTER II: THE WORK AND ITS PERFORMANCE

ARTICLE 3. CHARACTER OF THE WORK

3.1 Unless otherwise expressly provided in the **Contract Drawings**, **Specifications**, and **Addenda**, the **Work** shall be performed in accordance with the best modern practice, utilizing, unless otherwise specified in writing, new and unused materials of standard first grade quality and workmanship anddesign of the highest quality, to the satisfaction of the **Commissioner**.

ARTICLE 4. MEANS AND METHODS OF CONSTRUCTION

- 4.1 Unless otherwise expressly provided in the **Contract Drawings**, **Specifications**, and **Addenda**, the **Means and Methods of Construction** shall be such as the **Contractor** may choose; subject, however, to the **Engineer's** right to reject the **Means and Methods of Construction** proposed by the **Contractor** which in the opinion of the **Engineer**:
 - 4.1.1 Will constitute or create a hazard to the Work, or to persons or property; or
 - 4.1.2 Will not produce finished **Work** in accordance with the terms of the **Contract**; or
 - 4.1.3 Will be detrimental to the overall progress of the **Project**.
- 4.2 The Engineer's approval of the Contractor's Means and Methods of Construction, or his/her failure to exercise his/her right to reject such means or methods, shall not relieve the Contractor of its obligation to complete the Work as provided in this Contract; nor shall the exercise of such rightto reject

ARTICLE 5. COMPLIANCE WITH LAWS

- 5.1 The **Contractor** shall comply with all **Laws** applicable to this **Contract** and to the **Work** to be done hereunder.
- 5.2 Procurement Policy Board Rules: This **Contract** is subject to the Rules of the **PPB** ("**PPB** Rules") in effect at the time of the bid opening for this **Contract**. In the event of a conflict between the **PPB** Rules and a provision of this **Contract**, the **PPB** Rules shall take precedence.
 - 5.3 Noise Control Code provisions.
 - 5.3.1 In accordance with the provisions of Section 24-216(b) of the Administrative Code of the **City** ("Administrative Code"), Noise Abatement Contract Compliance, devices and activities which will be operated, conducted, constructed or manufactured pursuant to this **Contract** and which are subject to the provisions of the **City** Noise Control Code shall be operated, conducted, constructed, or manufactured without causing a violation of the Administrative Code. Such devices and activities shall incorporate advances in the art of noise control development for the kind and level of noise emitted or produced by such devices and activities, in accordance with regulations issued by the **Commissioner** of the **City** Department of Environmental Protection.
 - 5.3.2 The **Contractor** agrees to comply with Section 24-219 of the Administrative Code and implementing rules codified at 15 Rules of the City of New York ("RCNY") Section 28-100 *et seq.* In accordance with such provisions, the **Contractor**, if the **Contractor** is the responsible party under such regulations, shall prepare and post a Construction Noise Mitigation Plan at each **Site**, in which the **Contractor** shall certify that all construction tools and equipment have been maintained so that they operate at normal manufacturers operating specifications. If the **Contractor** cannot make this certification, it must have in place an Alternative Noise Mitigation Plan approved by the **City** Department of Environmental Protection. In addition, the **Contractor**'s certified Construction Noise Mitigation Plan is subject inspection by the **City** Department of Environmental Protection in accordance with Section 28-101 of Title 15 of RCNY. No **Contract Work** may take place at a **Site** unless there is a Construction Noise Mitigation Plan or approved Alternative Noise Mitigation Plan in place. In addition, the **Contractor** shall create and implement a noise mitigation training program. Failure to comply with these requirements may result in fines and other penalties pursuant to the applicable provisions of the Administrative Code and RCNY.
- 5.4 Ultra Low Sulfur Diesel Fuel: In accordance with the provisions of Section 24-163.3 of the Administrative Code, the **Contractor** specifically agrees as follows:
 - 5.4.1 Definitions. For purposes of this Article 5.4, the following definitions apply:
 - 5.4.1(a) "Contractor" means any person or entity that enters into a Public Works Contract with a **City Agency**, or any person or entity that enters into an agreement with such person or entity, to perform work or provide labor or services related to such Public Works Contract.
 - 5.4.1(b) "Motor Vehicle" means any self-propelled vehicle designed for transporting

persons or property on a street or highway.

- 5.4.1(c) "Nonroad Engine" means an internal combustion engine (including the fuel system) that is not used in a Motor Vehicle or a vehicle used solely for competition, or that is not subject to standards promulgated under Section 7411 or Section 7521 of Title 42 of the United States Code, except that this term shall apply to internal combustion engines used to power generators, compressors or similar equipment used in any construction program or project.
- 5.4.1(d) "Nonroad Vehicle" means a vehicle that is powered by a Nonroad Engine, fifty (50) horsepower and greater, and that is not a Motor Vehicle or a vehicle used solely for competition, which shall include, but not be limited to, excavators, backhoes, cranes, compressors, generators, bulldozers, and similar equipment, except that this term shall not apply to horticultural maintenance vehicles used for landscaping purposes that are powered by a Nonroad Engine of sixty-five (65) horsepower or less and that are not used in any construction program or project.
- 5.4.1(e) "Public Works Contract" means a contract with a **City Agency** for a construction program or project involving the construction, demolition, restoration, rehabilitation, repair, renovation, or abatement of any building, structure, tunnel, excavation, roadway, park or bridge; a contract with a **City Agency** for the preparation for any construction program or project involving the construction, demolition, restoration, rehabilitation, repair, renovation, or abatement of any building, structure, tunnel, excavation, roadway, park or bridge; or a contract with a **City Agency** for any final work involved in the completion of any construction program or project involving the construction, demolition, restoration, rehabilitation, repair, renovation, or abatement of any building, structure, tunnel, excavation, roadway, park or bridge.
- 5.4.1(f) "Ultra Low Sulfur Diesel Fuel" means diesel fuel that has a sulfur content of no more than fifteen parts per million (15 ppm).

5.4.2 Ultra Low Sulfur Diesel Fuel

- 5.4.2(a) All **Contractors** shall use Ultra Low Sulfur Diesel Fuel in diesel-powered Nonroad Vehicles in the performance of this **Contract**.
- 5.4.2(b) Notwithstanding the requirements of Article 5.4.2(a), **Contractors** may use diesel fuel that has a sulfur content of no more than thirty parts per million (30 ppm)to fulfill the requirements of this Article 5.4.2, where the Commissioner of the **City** Department of Environmental Protection ("DEP Commissioner") has issued a determination that a sufficient quantity of Ultra Low Sulfur Diesel Fuel is not available to meet the needs of **Agencies** and **Contractors**. Any such determination shall expire after six (6) months unless renewed.
- 5.4.2(c) **Contractors** shall not be required to comply with this Article 5.4.2 where the **City Agency** letting this **Contract** makes a written finding, which is approved, in writing, by the DEP Commissioner, that a sufficient quantity of Ultra Low Sulfur Diesel Fuel, or diesel fuel that has a sulfur content of no more than thirty parts per million (30 ppm) is not available to meet the requirements of Section 24-163.3 of the Administrative Code, provided that such **Contractor** in its fulfillment of the requirements of this **Contract**, to the extent practicable, shall use whatever quantity of Ultra Low Sulfur Diesel Fuel or diesel fuel that has a sulfur content of no more than thirty parts per

million (30 ppm) is available. Any finding made pursuant to this Article 5.4.2(c) shall expire after sixty (60) **Days**, at which time the requirements of this Article 5.4.2 shall be in full force and effect unless the **City Agency** renews the finding in writing and such renewal is approved by the DEP Commissioner.

5.4.2(d) **Contractors** may check on determinations and approvals issued by the DEP Commissioner pursuant to Section 24-163.3 of the Administrative Code, if any, at www.dep.nyc.gov or by contacting the **City Agency** letting this **Contract**.

5.4.2(e) The requirements of this Article 5.4.2 do not apply where they are precluded by federal or State funding requirements or where the **Contract** is an emergency procurement.

5.4.3 Best Available Technology

5.4.3(a) All **Contractors** shall utilize the best available technology for reducing the emission of pollutants for diesel-powered Nonroad Vehicles in the performance of this **Contract**. For determinations of best available technology for each type of diesel-powered Nonroad Vehicle, **Contractors** shall comply with the regulations of the **City** Department of Environmental Protection, as and when adopted, Chapter 14 of Title 15 of the Rules of the City of New York (RCNY). The **Contractor** shall fully document all steps in the best available technology selection process and shall furnish such documentation to the **City Agency** or the DEP Commissioner upon request. The **Contractor** shall retain all documentation generated in the best available technology selection process for as long as the selected best available technology is in use.

5.4.3(b) No **Contractor** shall be required to replace best available technology for reducing the emission of pollutants or other authorized technology utilized for a diesel-powered Nonroad Vehicle in accordance with the provisions of this Article 5.4.3 within three (3) years of having first utilized such technology for such vehicle.

- 5.4.3(c) This Article 5.4.3 shall not apply to any vehicle used to satisfy the requirements of a specific Public Works Contract for fewer than twenty (20) **Days**.
- 5.4.3(d) The **Contractor** shall not be required to comply with this Article 5.4.3 with respect to a diesel-powered Nonroad Vehicle under the following circumstances:
 - 5.4.3(d)(i) Where the **City Agency** makes a written finding, which is approved, in writing, by the DEP Commissioner, that the best available technology for reducing the emission of pollutants as required by this Article 5.4.3 is unavailable for such vehicle, the **Contractor** shall use whatever technology for reducing the emission of pollutants, if any, is available and appropriate for such vehicle.
 - 5.4.3(d)(ii) Where the DEP Commissioner has issued a written waiver based upon the Contractor having demonstrated to the DEP Commissioner that the use of the best available technology for reducing the emission of pollutants might endanger the operator of such vehicle or those working near such vehicle, due to engine malfunction, the **Contractor** shall use whatever technology for reducing the emission of pollutants, if any, is available and appropriate for such vehicle, which would not endanger the operator of such vehicle or those working near such vehicle.

- 5.4.3(d)(iii) In determining which technology to use for the purposes of Articles 5.4.3(d)(i) and 5.4.3(d)(ii) above, the **Contractor** shall primarily consider the reduction in emissions of particulate matter and secondarily consider the reduction in emissions of nitrogen oxides associated with the use of such technology, which shall in no event result in an increase in the emissions of either such pollutant.
- 5.4.3(d)(iv) The **Contractor** shall submit requests for a finding or a waiver pursuant to this Article 5.4.3(d) in writing to the DEP Commissioner, with a copy to the **ACCO** of the **City Agency** letting this **Contract**. Any finding or waiver made or issued pursuant to Articles 5.4.3(d)(i) and 5.4.3(d)(ii) above shall expire after one hundred eighty (180) **Days**, at which time the requirements of Article 5.4.3(a) shall be in full force and effect unless the **City Agency** renews the finding, in writing, and the DEP Commissioner approves such finding, in writing, or the DEP Commissioner renews the waiver, in writing.
- 5.4.3(e) The requirements of this Article 5.4.3 do not apply where they are precluded by federal or State funding requirements or where the **Contract** is an emergency procurement.
- 5.4.4 Section 24-163 of the Administrative Code. The **Contractor** shall comply with Section 24-163 of the Administrative Code related to the idling of the engines of motor vehicles while parking.

5.4.5 Compliance

- 5.4.5(a) The **Contractor's** compliance with Article 5.4 may be independently monitored. If it is determined that the **Contractor** has failed to comply with any provision of Article 5.4, any costs associated with any independent monitoring incurred by the **City** shall be reimbursed by the **Contractor**.
- 5.4.5(b) Any **Contractor** who violates any provision of Article 5.4, except as provided in Article 5.4.5(c) below, shall be liable for a civil penalty between the amounts of one thousand (\$1,000) and ten thousand (\$10,000) dollars, in addition to twice the amount of money saved by such **Contractor** for failure to comply with Article 5.4.
- 5.4.5(c) No **Contractor** shall make a false claim with respect to the provisions of Article 5.4 to a **City Agency**. Where a **Contractor** has been found to have done so, such **Contractor** shall be liable for a civil penalty of twenty thousand (\$20,000) dollars, in addition to twice the amount of money saved by such **Contractor** in association with having made such false claim.

5.4.6 Reporting

- 5.4.6(a) For all Public Works Contracts covered by this Article 5.4, the **Contractor** shall report to the **City Agency** the following information:
 - 5.4.6(a)(i) The total number of diesel-powered Nonroad Vehicles used to fulfill the requirements of this Public Works Contract;
 - 5.4.6(a)(ii) The number of such Nonroad Vehicles that were powered by Ultra Low Sulfur Diesel Fuel;

- 5.4.6(a)(iii) The number of such Nonroad Vehicles that utilized the best available technology for reducing the emission of pollutants, including a breakdown by vehicle model and the type of technology;
- 5.4.6(a)(iv) The number of such Nonroad Vehicles that utilized such other authorized technology in accordance with Article 5.4.3, including a breakdown by vehicle model and the type of technology used for each such vehicle;
 - 5.4.6(a)(v) The locations where such Nonroad Vehicles were used; and
- 5.4.6(a)(vi) Where a determination is in effect pursuant to Article 5.4.2(b) or 5.4.2(c), detailed information concerning the **Contractor's** efforts to obtain Ultra Low Sulfur Diesel Fuel or diesel fuel that has a sulfur content of no more than thirty parts per million (30 ppm).
- 5.4.6(b) The **Contractor** shall submit the information required by Article 5.4.6(a) at the completion of **Work** under the Public Works Contract and on a yearly basis no later than August 1 throughout the term of the Public Works Contract. The yearly report shall cover **Work** performed during the preceding fiscal year (July 1 June 30).
- 5.5 Ultra Low Sulfur Diesel Fuel. In accordance with the Coordinated Construction Act for Lower Manhattan, as amended:
 - 5.5.1 Definitions. For purposes of this Article 5.5, the following definitions apply:
 - 5.5.1(a) "Lower Manhattan" means the area to the south of and within the following lines: a line beginning at a point where the United States pierhead line in the Hudson River as it exists now or may be extended would intersect with the southerly line of West Houston Street in the Borough of Manhattan extended, thence easterly along the southerly side of West Houston Street to the southerly side of Houston Street, thence easterly along the southerly side of East Houston Street, thence northeasterly along the southerly side of East Houston Street to the point where it would intersect with the United States pierhead line in the East River as it exists now or may be extended, including tax lots within or immediately adjacent thereto.
 - 5.5.1(b) "Lower Manhattan Redevelopment Project" means any project in Lower Manhattan that is funded in whole or in part with federal or State funding, or any project intended to improve transportation between Lower Manhattan and the two air terminals in the **City** known as LaGuardia Airport and John F. Kennedy International Airport, or between Lower Manhattan and the air terminal in Newark known as Newark Liberty International Airport, and that is funded in whole or in part with federal funding.
 - 5.5.1(c) "Nonroad Engine" means an internal combustion engine (including the fuel system) that is not used in a Motor Vehicle or a vehicle used solely for competition, or that is not subject to standards promulgated under Section 7411 or Section 7521 of Title 42 of the United States Code, except that this term shall apply to internal combustion engines used to power generators, compressors or similar equipment used in any construction program or project.
 - 5.5.1(d) "Nonroad Vehicle" means a vehicle that is powered by a Nonroad Engine, fifty (50) horsepower (HP) and greater, and that is not a Motor Vehicle or a vehicle used

solely for competition, which shall include, but not be limited to, excavators, backhoes, cranes, compressors, generators, bulldozers, and similar equipment, except that this terms shall not apply to horticultural maintenance vehicles used for landscaping purposes that are powered by a Nonroad Engine of sixty-five (65) HP or less and that are not used in any construction program or project.

- 5.5.1(e) "Ultra Low Sulfur Diesel Fuel" means diesel fuel that has a sulfur content of no more than fifteen parts per million (15 ppm).
- 5.5.2 Requirements. **Contractors** and **Subcontractors** are required to use only Ultra Low Sulfur Diesel Fuel to power the diesel-powered Nonroad Vehicles with engine HP rating of fifty (50) HP and above used on a Lower Manhattan Redevelopment Project and, where practicable, to reduce the emission of pollutants by retrofitting such Nonroad Vehicles with oxidation catalysts, particulate filters, or technology that achieves lowest particulate matter emissions.
- 5.6 Pesticides. In accordance with Section 17-1209 of the Administrative Code, to the extent that the **Contractor** or any **Subcontractor** applies pesticides to any property owned or leased by the **City**, the **Contractor**, and any **Subcontractor** shall comply with Chapter 12 of the Administrative Code.
- 5.7 Waste Treatment, Storage, and Disposal Facilities and Transporters. In connection with the **Work**, the **Contractor** and any **Subcontractor** shall use only those waste treatment, storage, and disposal facilities and waste transporters that possess the requisite license, permit or other governmental approval necessary to treat, store, dispose, or transport the waste, materials or hazardous substances.
- 5.8 Environmentally Preferable Purchasing. The **Contractor** shall ensure that products purchased or leased by the **Contractor** or any **Subcontractor** for the **Work** that are not specified by the **City** or are submitted as equivalents to a product specified by the **City** comply with the requirements of the New York City Environmentally Preferable Purchasing Program contained in Chapter 11 of Title 43 of the RCNY, pursuant to Chapter 3 of Title 6 of the Administrative Code.

ARTICLE 6. INSPECTION

- 6.1 During the progress of the **Work** and up to the date of **Final Acceptance**, the **Contractor** shall at all times afford the representatives of the **City** every reasonable, safe, and proper facility for inspecting all **Work** done or being done at the **Site** and also for inspecting the manufacture or preparation of materials and equipment at the place of such manufacture or preparation.
- 6.2 The **Contractor's** obligation hereunder shall include the uncovering or taking down of finished **Work** and its restoration thereafter; provided, however, that the order to uncover, take down and restore shall be in writing, and further provided that if **Work** thus exposed proves satisfactory, and if the **Contractor** has complied with Article 6.1, such uncovering or taking down and restoration shall be considered an item of **Extra Work** to be paid for in accordance with the provisions of Article 26. If the **Work** thus exposed proves unsatisfactory, the **City** has no obligation to compensate the **Contractor** for the uncovering, taking down or restoration.
- 6.3 Inspection and approval by the **Commissioner**, the **Engineer**, **Project Manager**, or **Resident Engineer**, of finished **Work** or of **Work** being performed, or of materials and equipment at the place of manufacture or preparation, shall not relieve the **Contractor** of its obligation to perform the **Work** in strict accordance with the **Contract**. Finished or unfinished **Work** not found to be in strict accordance with the

Contract shall be replaced as directed by the **Engineer**, even though such **Work** may have been previously approved and paid for. Such corrective **Work** is **Contract Work** and shall not be deemed **Extra Work**.

6.4 Rejected **Work** and materials shall be promptly taken down and removed from the **Site**, which must at all times be kept in a reasonably clean and neat condition.

ARTICLE 7. PROTECTION OF WORK AND OF PERSONS AND PROPERTY; NOTICESAND INDEMNIFICATION

- 7.1 During the performance of the **Work** and up to the date of **Final Acceptance**, the **Contractor** shall be under an absolute obligation to protect the finished and unfinished **Work** against any damage, loss, injury, theft and/or vandalism and in the event of such damage, loss, injury, theft and/or vandalism,it shall promptly replace and/or repair such **Work** at the **Contractor's** sole cost and expense, as directed by the **Resident Engineer**. The obligation to deliver finished **Work** in strict accordance with the **Contract** prior to **Final Acceptance** shall be absolute and shall not be affected by the **Resident Engineer's** approval of, or failure to prohibit, the **Means and Methods of Construction** used by the **Contractor**.
- 7.2 During the performance of the **Work** and up to the date of **Final Acceptance**, the **Contractor** shall take all reasonable precautions to protect all persons and the property of the **City** and of others from damage, loss or injury resulting from the **Contractor's**, and/or its **Subcontractors'** operations under this **Contract**. The **Contractor's** obligation to protect shall include the duty to provide, place or replace, and adequately maintain at or about the **Site** suitable and sufficient protection such as lights, barricades, and enclosures.
- 7.3 The **Contractor** shall comply with the notification requirements set forth below in the event of any loss, damage or injury to **Work**, persons or property, or any accidents arising out of the operations of the **Contractor** and/or its **Subcontractors** under this **Contract**.
 - 7.3.1 The **Contractor** shall make a full and complete report in writing to the **Resident Engineer** within three (3) **Days** after the occurrence.
 - 7.3.2 The **Contractor** shall also send written notice of any such event to all insurance carriers that issued potentially responsive policies (including commercial general liability insurance carriers for events relating to the **Contractor**'s own employees) no later than twenty (20) days after such event and again no later than twenty (20) days after the initiation of any claim and/or action resulting therefrom. Such notice shall contain the following information: the number of the insurance policy, the name of the Named Insured, the date and location of the incident, and the identity of the persons injured or property damaged. For any policy on which the **City** and/or the **Engineer**, **Architect**, or **Project Manager** are Additional Insureds, such notice shall expressly specify that "this notice is being given on behalf of the City of New York as Additional Insured, such other AdditionalInsureds, as well as the Named Insured."
 - 7.3.2(a) Whenever such notice is sent under a policy on which the **City** is an Additional Insured, the **Contractor** shall provide copies of the notice to the **Comptroller**, the **Commissioner** and the **City** Corporation Counsel. The copy to the **Comptroller** shall be sent to the Insurance Unit, NYC Comptroller's Office, 1 Centre Street Room 1222, New York, New York, 10007. The copy to the **Commissioner** shall be sent to the address set forth in Schedule A of the General Conditions. The copy to the **City** Corporation Counsel shall be sent to Insurance Claims Specialist, Affirmative Litigation

Division, New York City Law Department, 100 Church Street, New York, New York 10007.

- 7.3.2(b) If the **Contractor** fails to provide any of the foregoing notices to anyappropriate insurance carrier(s) in a timely and complete manner, the **Contractor** shall indemnify the **City** for all losses, judgments, settlements, and expenses, including reasonable attorneys' fees, arising from an insurer's disclaimer of coverage citing late notice by or on behalf of the **City**.
- 7.4 To the fullest extent permitted by law, the **Contractor** shall defend, indemnify, and hold the **City**, its employees, and officials (the "Indemnitees") harmless against any and all claims (including but not limited to claims asserted by any employee of the Contractor and/or its Subcontractors) and costs and expenses of whatever kind (including but not limited to payment or reimbursement of attorneys' fees and disbursements) allegedly arising out of or in any way related to the operations of the Contractor and/or its Subcontractors in the performance of this Contract or from the Contractor's and/or its Subcontractors' failure to comply with any of the provisions of this Contract or of the Law. Such costs and expenses shall include all those incurred in defending the underlying claim and those incurred in connection with the enforcement of this Article 7.4 by way of cross-claim, third-party claim, declaratory action or otherwise. The parties expressly agree that the indemnification obligation hereunder contemplates (1) full indemnity in the event of liability imposed against the Indemnitees without negligence and solely by reason of statute, operation of Law or otherwise; and (2) partial indemnity in the event of any actual negligence on the part of the Indemnitees either causing or contributing to the underlying claim (in which case, indemnification will be limited to any liability imposed over and above that percentage attributable to actual fault whether by statute, by operation of Law, or otherwise). Where partial indemnity is provided hereunder, all costs and expenses shall be indemnified on a pro rata basis.
 - 7.4.1 Indemnification under Article 7.4 or any other provision of the **Contract** shall operate whether or not **Contractor** or its **Subcontractors** have placed and maintained the insurance specified under Article 22.
- 7.5 The provisions of this Article 7 shall not be deemed to create any new right of action in favor of third parties against the **Contractor** or the **City**.

CHAPTER III: TIME PROVISIONS

ARTICLE 8. COMMENCEMENT AND PROSECUTION OF THE WORK

8.1 The Contractor shall commence the Work on the date specified in the Notice to Proceed or the Order to Work. The time for performance of the Work under the Contract shall be computed from the date specified in the Notice to Proceed or the Order to Work. TIME BEING OF THE ESSENCE to the City, the Contractor shall thereafter prosecute the Work diligently, using such Means and Methods of Construction as are in accord with Article 4 herein and as will assure its completion not later than the date specified in this Contract, or on the date to which the time for completion may be extended.

ARTICLE 9. PROGRESS SCHEDULES

9.1 To enable the **Work** to be performed in an orderly and expeditious manner, the **Contractor**, within fifteen (15) **Days** after the **Notice to Proceed** or **Order to Work**, unless otherwise directed by the **Engineer**, shall submit to the **Engineer** a proposed progress schedule based on the Critical Path Methodin the form of

a bar graph or in such other form as specified by the **Engineer**, and monthly cash flow requirements, showing:

- 9.1.1 The anticipated time of commencement and completion of each of the various operations to be performed under this **Contract**; and
- 9.1.2 The sequence and interrelation of each of these operations with the others and with those of other related contracts; and
- 9.1.3 The estimated time required for fabrication or delivery, or both, of all materials and equipment required for the **Work**, including the anticipated time for obtaining required approvals pursuant to Article 10; and
- 9.1.4 The estimated amount in dollars the **Contractor** will claim on a monthly basis.
- 9.2 The proposed schedule shall be revised as directed by the **Engineer**, until finally approved by the **Engineer**, and after such approval, subject to the provisions of Article 11, shall be strictly adhered to by the **Contractor**.
- 9.3 If the **Contractor** shall fail to adhere to the approved progress schedule, or to the schedule as revised pursuant to Article 11, it shall promptly adopt such other or additional **Means and Methods of Construction**, at its sole cost and expense, as will make up for the time lost and will assure completion in accordance with the approved progress schedule. The approval by the **City** of a progress schedule which is shorter than the time allotted under the **Contract** shall not create any liability for the **City** if the approved progress schedule is not met.
 - 9.4 The **Contractor** will not receive any payments until the proposed progress schedule is submitted.

ARTICLE 10. REQUESTS FOR INFORMATION OR APPROVAL

- 10.1 From time to time as the **Work** progresses and in the sequence indicated by the approved progress schedule, the **Contractor** shall submit to the **Engineer** a specific request in writing for each item of information or approval required by the **Contractor**. These requests shall state the latest date upon which the information or approval is actually required by the **Contractor**, and shall be submitted in a reasonable time in advance thereof to provide the **Engineer** a sufficient time to act upon such submissions, or any necessary re-submissions thereof.
- 10.2 The **Contractor** shall not have any right to an extension of time on account of delays due to the **Contractor's** failure to submit requests for the required information or the required approval in accordance with the above requirements.

ARTICLE 11. NOTICE OF CONDITIONS CAUSING DELAY AND DOCUMENTATION OF DAMAGES CAUSED BY DELAY

- 11.1 After the commencement of any condition which is causing or may cause a delay in completion of the **Work**, including conditions for which the **Contractor** may be entitled to an extension of time, the following notifications and submittals are required:
 - 11.1.1 Within fifteen (15) Days after the Contractor becomes aware or reasonably should be

aware of each such condition, the **Contractor** must notify the **Resident Engineer** or **Engineer**, as directed by the **Commissioner**, in writing of the existence, nature and effect of such condition upon the approved progress schedule and the **Work**, and must state why and in what respects, if any, the condition is causing or may cause a delay. Such notice shall include a description of the construction activities that are or could be affected by the condition and may include any recommendations the **Contractor** may have to address the delay condition and any activities the **Contractor** may take to avoid or minimize the delay.

- 11.1.2 If the **Contractor** shall claim to be sustaining damages for delay as provided for in this Article 11, within forty-five (45) **Days** from the time such damages are first incurred for each such condition, the **Contractor** shall submit to the **Commissioner** a verified written statement of the details and estimates of the amounts of such damages, including categories of expected damages and projected monthly costs, together with documentary evidence of such damages as the **Contractor** may have at the time of submission ("statement of delay damages"), as further detailed in Article 11.6. The **Contractor** may submit the above statement within such additional time as may be granted by the **Commissioner** in writing upon written request therefor.
- 11.1.3 Articles 11.1.1 and 11.1.2 do not relieve the **Contractor** of its obligation to comply with the provisions of Article 44.
- 11.2 Failure of the **Contractor** to strictly comply with the requirements of Article 11.1.1 may, inthe discretion of the **Commissioner**, be deemed sufficient cause to deny any extension of time on account of delay arising out of such condition. Failure of the **Contractor** to strictly comply with the requirements of both Articles 11.1.1 and 11.1.2 shall be deemed a conclusive waiver by the **Contractor** of any and all claims for damages for delay arising from such condition and no right to recover on such claims shall exist.
- 11.3 When appropriate and directed by the **Engineer**, the progress schedule shall be revised by the **Contractor** until finally approved by the **Engineer**. The revised progress schedule must be strictly adhered to by the **Contractor**.
 - 11.4 Compensable Delays
 - 11.4.1 The **Contractor** agrees to make claim only for additional costs attributable to delayin the performance of this **Contract** necessarily extending the time for completion of the **Work** or resulting from acceleration directed by the **Commissioner** and required to maintain the progress schedule, occasioned solely by any act or omission to act of the **City** listed below. The **Contractor** also agrees that delay from any other cause shall be compensated, if at all, solely by an extension of time to complete the performance of the **Work**.
 - 11.4.1.1 The failure of the **City** to take reasonable measures to coordinate and progress the **Work** to the extent required by the **Contract**, except that the City shall not be responsible for the **Contractor's** obligation to coordinate and progress the **Work** of its **Subcontractors**.
 - 11.4.1.2 Unreasonable delays attributable to the review of shop drawings, the issuance of change orders, or the cumulative impact of change orders that were not brought about by any act or omission of the **Contractor**.
 - 11.4.1.3 The unavailability of the **Site** caused by acts or omissions of the **City**..
 - 11.4.1.4 The issuance by the **Engineer** of a stop work order that was not brought about through any act or omission of the **Contractor**.
 - 11.4.1.5 Differing site conditions or environmental hazards that were neitherknown nor reasonably ascertainable on a pre-bid inspection of the **Site**or review

- of the bid documents or other publicly available sources, and that are not ordinarily encountered in the **Project**'s geographical area or neighborhood or in the type of **Work** to be performed.
- 11.4.1.6 Delays caused by the **City's** bad faith or its willful, malicious, or grossly negligent conduct;
- 11.4.1.7 Delays not contemplated by the parties;
- 11.4.1.8 Delays so unreasonable that they constitute an intentional abandonment of the **Contract** by the **City**; and
- 11.4.1.9 Delays resulting from the **City's** breach of a fundamental obligation of the **Contract**.
- 11.4.2 No claim may be made for any alleged delay in **Substantial Completion** of the **Work** if the **Work** will be or is substantially completed by the date of **Substantial Completion** provided for in Schedule A unless acceleration has been directed by the **Commissioner** to meet the date of **Substantial Completion** set forth in Schedule A, or unless there is a provision in the **Contract** providing for additional compensation for early completion.
- 11.4.3 The provisions of this Article 11 apply only to claims for additional costs attributable to delay and do not preclude determinations by the **Commissioner** allowing reimbursements for additional costs for **Extra Work** pursuant to Articles 25 and 26 of this **Contract**. To the extent that any cost attributable to delay is reimbursed as part of a change order, no additional claim for compensation under this Article 11 shall be allowed.
- 11.5 Non-Compensable Delays. The **Contractor** agrees to make no claim for, and is deemed to have included in its bid prices for the various items of the **Contract**, the extra/additional costs attributable to any delays caused by or attributable to the items set forth below. For such items, the **Contractor** shall be compensated, if at all, solely by an extension of time to complete the performance of the **Work**, in accordance with the provisions of Article 13. Such extensions of time will be granted, if at all, pursuant to the grounds set forth in Article 13.3.
 - 11.5.1 The acts or omissions of any third parties, including but not limited to **Other Contractors**, public/ governmental bodies (other than **City Agencies**), utilities or private enterprises, who are disclosed in the **Contract Documents** or are ordinarily encountered or generally recognized as related to the **Work**;
 - 11.5.2 Any situation which was within the contemplation of the parties at the time of entering into the **Contract**, including any delay indicated or disclosed in the **Contract Documents** or that would be generally recognized by a reasonably prudent contractor as related to the nature of the **Work**, and/or the existence of any facility or appurtenance owned, operated or maintained by any third party, as indicated or disclosed in the **Contract Documents** or ordinarily encountered or generally recognized as related to the nature of the **Work**;
 - 11.5.3 Restraining orders, injunctions or judgments issued by a court which were caused by a Contractor's submission, action or inaction or by a Contractor's **Means and Methods of Construction**, or by third parties, unless such order, injunction or judgment was the result of an act or omission by the **City**;
 - 11.5.4 Any labor boycott, strike, picketing, lockout or similar situation;

- 11.5.5 Any shortages of supplies or materials, or unavailability of equipment, required by the **Contract Work**;
- 11.5.6 Climatic conditions, storms, floods, droughts, tidal waves, fires, hurricanes, earthquakes, landslides or other catastrophes or acts of God, or acts of war or of the public enemy or terrorist acts, including the **City's** reasonable responses thereto; and
- 11.5.7 **Extra Work** which does not significantly affect the overall completion of the **Contract**, reasonable delays in the review or issuance of change orders or field orders and/or in shop drawing reviews or approvals.
- 11.6 Required Content of Submission of Statement of Delay Damages
 - 11.6.1 In the verified written statement of delay damages required by Article 11.1.2, the following information shall be provided by the **Contractor**:
 - 11.6.1.1 For each delay, the start and end dates of the claimed periods of delay and, in addition, a description of the operations that were delayed, an explanation of how they were delayed, and the reasons for the delay, including identifying the applicable act or omission of the City listed in Article 11.4.
 - 11.6.1.2 A detailed factual statement of the claim providing all necessary dates, locations and items of **Work** affected by the claim.
 - 11.6.1.3 The estimated amount of additional compensation sought and a breakdown of that amount into categories as described in Article 11.7.
 - 11.6.1.4 Any additional information requested by the **Commissioner**.

11.7 Recoverable Costs

- 11.7.1 Delay damages may be recoverable for the following costs actually and necessarily incurred in the performance of the **Work**:
 - 11.7.1.1 Direct labor, including payroll taxes (subject to statutory wage caps) and supplemental benefits, based on time and materials records;
 - 11.7.1.2 Necessary materials (including transportation to the **Site**), based on time and material records;
 - 11.7.1.3 Reasonable rental value of necessary plant and equipment other than small tools, plus fuel/energy costs according to the applicable formula set forth in Articles 26.2.4 and/or 26.2.8, based on time and material records;
 - 11.7.1.4 Additional insurance and bond costs:
 - 11.7.1.5 Extended **Site** overhead, field office rental, salaries of field office staff, onsite project managers and superintendents, field office staff vehicles, **Project**-specific storage, field office utilities and telephone, and field office consumables;
 - 11.7.1.6 Labor escalation costs based on actual costs;
 - 11.7.1.7 Materials and equipment escalation costs based on applicable industry indices unless documentation of actual increased cost is provided;
 - 11.7.1.8 Additional material and equipment storage costs based on actual documented costs and additional costs necessitated by extended manufacturer warranty periods; and
 - 11.7.1.9 Extended home office overhead calculated based on the following formula:
 - (1) Subtract from the original **Contract** amount the amount earned by original contractual **Substantial Completion** date (not

- including change orders);
- (2) Remove 15% overhead and profit from the calculation in item (1) by dividing the results of item (1) by 1.15;
- (3) Multiply the result of item (2) by 7.25% for the total home office overhead;
- (4) Multiply the result of item (3) by 7.25% for the total profit; and
- (5) The total extended home office overhead will be the total of items (3) and (4).
- 11.7.2 Recoverable Subcontractor Costs. When the **Work** is performed by a **Subcontractor**, the **Contractor** may be paid the actual and necessary costs of such subcontracted **Work** as outlined above in Articles 11.7.1.1 through 11.7.1.8, and an additional overhead of 5% of the costs outlined in Articles 11.7.1.1 through 11.7.1.3.
- 11.7.3 Non-Recoverable Costs. The parties agree that the **City** will have no liability for the following items and the **Contractor** agrees it shall make no claim for the following items:
 - 11.7.3.1Profit, or loss of anticipated or unanticipated profit, except as provided in Article 11.7.1.9;
 - 11.7.3.2Consequential damages, including, but not limited to, construction or bridge loans or interest paid on such loans, loss of bonding capacity, bidding opportunities, or interest in investment, or any resulting insolvency;
 - 11.7.3.3 Indirect costs or expenses of any nature except those included in Article 11.7.1;
 - 11.7.3.4 Direct or indirect costs attributable to performance of **Work** where the **Contractor**, because of situations or conditions within its control, hasnot progressed the **Work** in a satisfactory manner; and
 - 11.7.3.5 Attorneys' fees and dispute and claims preparation expenses.
- 11.8 Any claims for delay under this Article 11 are not subject to the jurisdiction of the Contract Dispute Resolution Board pursuant to the dispute resolution process set forth in Article 27.
- 11.9 Any compensation provided to the **Contractor** in accordance with this Article 11 will be made pursuant to a claim filed with the **Comptroller**. Nothing in this Article 11 extends the time for the **Contractor** to file an action with respect to a claim within six months after **Substantial Completion** pursuant to Article 56.

ARTICLE 12. COORDINATION WITH OTHER CONTRACTORS

- 12.1 During the progress of the **Work**, **Other Contractors** may be engaged in performing other work or may be awarded other contracts for additional work on this **Project**. In that event, the **Contractor** shall coordinate the **Work** to be done hereunder with the work of such **Other Contractors** and the **Contractors** shall fully cooperate with such **Other Contractors** and carefully fit its own **Work** to that provided under other contracts as may be directed by the **Engineer**. The **Contractor** shall not commit or permit any act which will interfere with the performance of work by any **Other Contractors**.
- 12.2 If the **Engineer** determines that the **Contractor** is failing to coordinate its **Work** with the work of **Other Contractors** as the **Engineer** has directed, then the **Commissioner** shall have the right to withhold any payments otherwise due hereunder until the **Contractor** completely complies with the **Engineer's** directions.

- 12.3 The Contractor shall notify the Engineer in writing if any Other Contractor on this Project is failing to coordinate its work with the Work of this Contract. If the Engineer finds such charges to be true, the Engineer shall promptly issue such directions to the Other Contractor with respect thereto as the situation may require. The City shall not, however, be liable for any damages suffered by any Other Contractor's failure to coordinate its work with the Work of this Contract or by reason of the Other Contractor's failure to promptly comply with the directions so issued by the Engineer, or by reason of any Other Contractor's default in performance, it being understood that the City does not guarantee the responsibility or continued efficiency of any contractor. The Contractor agrees to make no claim against the City for any damages relating to or arising out of any directions issued by the Engineer pursuant to this Article 12 (including but not limited to the failure of any Other Contractor to comply or promptly comply with such directions), or the failure of any Other Contractor to coordinate its work, or the default in performance of any Other Contractor.
- 12.4 The **Contractor** shall indemnify and hold the **City** harmless from any and all claims or judgments for damages and from costs and expenses to which the **City** may be subjected or which it may suffer or incur by reason of the **Contractor's** failure to comply with the **Engineer's** directions promptly; and the **Comptroller** shall have the right to exercise the powers reserved in Article 23 with respect to any claims which may be made for damages due to the **Contractor's** failure to comply with the **Engineer's** directions promptly. Insofar as the facts and **Law** relating to any claim would preclude the **City** from being completely indemnified by the **Contractor**, the **City** shall be partially indemnified by the **Contractor** to the fullest extent provided by **Law**.
- 12.5 Should the **Contractor** sustain any damage through any act or omission of any **Other Contractor** having a contract with the **City** for the performance of work upon the **Site** or of work which may be necessary to be performed for the proper prosecution of the **Work** to be performed hereunder, or through any act or omission of a subcontractor of such **Other Contractor**, the **Contractor** shall have no claim against the **City** for such damage, but shall have a right to recover such damage from the **Other**
- 12.5 **Contractor** under the provision similar to the following provisions which apply to this Contract and have been or will be inserted in the contracts with such Other Contractors:
 - 12.5.1 Should any **Other Contractor** having or who shall hereafter have a contract with the **City** for the performance of work upon the **Site** sustain any damage through any act or omission of the **Contractor** hereunder or through any act or omission of any **Subcontractor** of the **Contractor**, the **Contractor** agrees to reimburse such **Other Contractor** for all such damages and to defend at its own expense any action based upon such claim and if any judgment or claim (even if the allegations of the action are without merit) against the **City** shall be allowed the **Contractor** shall pay or satisfy such judgmentor claim and pay all costs and expenses in connection therewith and agrees to indemnify and hold the **City** harmless from all such claims. Insofar as the facts and **Law** relating to any claim would preclude the **City** from being completely indemnified by the **Contractor**, the **City** shall be partially indemnified by the **Contractor** to the fullest extent provided by **Law**.
- 12.6 The **City's** right to indemnification hereunder shall in no way be diminished, waived or discharged by its recourse to assessment of liquidated damages as provided in Article 15, or by the exercise of any other remedy provided for by **Contract** or by **Law**.

ARTICLE 13. EXTENSION OF TIME FOR PERFORMANCE

13.1 If performance by the **Contractor** is delayed for a reason set forth in Article 13.3, the **Contractor** may be allowed a reasonable extension of time in conformance with this Article 13 and the **PPB**

Rules.

- 13.2 Any extension of time may be granted only by the **ACCO** or by the Board for the Extension of Time (hereafter "Board") (as set forth below) upon written application by the **Contractor**.
- 13.3 Grounds for Extension: If such application is made, the **Contractor** shall be entitled to an extension of time for delay in completion of the **Work** caused solely:
 - 13.3.1 By the acts or omissions of the City, its officials, agents or employees; or
 - 13.3.2 By the act or omissions of **Other Contractors** on this **Project**; or
 - 13.3.3 By supervening conditions entirely beyond the control of either party hereto (such as, but not limited to, acts of God or the public enemy, excessive inclement weather, war or other national emergency making performance temporarily impossible or illegal, or strikes or labor disputes not brought about by any act or omission of the **Contractor**).
 - 13.3.4 The **Contractor** shall, however, be entitled to an extension of time for such causes only for the number of **Days** of delay which the **ACCO** or the Board may determine to be due solely to such causes, and then only if the **Contractor** shall have strictly complied with all of the requirements of Articles 9 and 10.
- 13.4 The **Contractor** shall not be entitled to receive a separate extension of time for each of several causes of delay operating concurrently, but, if at all, only for the actual period of delay in completion of the **Work** as determined by the **ACCO** or the Board, irrespective of the number of causes contributing to produce such delay. If one of several causes of delay operating concurrently results from any act, fault or omission of the **Contractor** or of its **Subcontractors** or **Materialmen**, and would of itself (irrespective of the concurrent causes) have delayed the **Work**, no extension of time will be allowed for the period ofdelay resulting from such act, fault or omission.
- 13.5 The determination made by the **ACCO** or the Board on an application for an extension of time shall be binding and conclusive on the **Contractor**.
- 13.6 The **ACCO** or the Board acting entirely within their discretion may grant an application for an extension of time for causes of delay other than those herein referred.
- 13.7 Permitting the **Contractor** to continue with the **Work** after the time fixed for its completion has expired, or after the time to which such completion may have been extended has expired, or the making of any payment to the **Contractor** after such time, shall in no way operate as a waiver on the part of the **City** of any of its rights under this **Contract**.
 - 13.8 Application for Extension of Time:
 - 13.8.1 Before the **Contractor's** time extension request will be considered, the **Contractor** shall notify the **ACCO** of the condition which allegedly has caused or is causing the delay, and shall submit a written application to the **ACCO** identifying:
 - 13.8.1(a) The **Contractor**; the registration number; and **Project** description;
 - 13.8.1(b) Liquidated damage assessment rate, as specified in the **Contract**;
 - 13.8.1(c) Original total bid price;

- 13.8.1(d) The original **Contract** start date and completion date;
- 13.8.1(e) Any previous time extensions granted (number and duration); and
- 13.8.1(f) The extension of time requested.
- 13.8.2 In addition, the application for extension of time shall set forth in detail:
 - 13.8.2(a) The nature of each alleged cause of delay in completing the **Work**;
 - 13.8.2(b) The date upon which each such cause of delay began and ended and the number of **Days** attributable to each such cause;
 - 13.8.2(c) A statement that the **Contractor** waives all claims except for those delineated in the application, and the particulars of any claims which the **Contractor** does not agree to waive. For time extensions for **Substantial Completion** and final completion payments, the application shall include a detailed statement of the dollar amounts of each element of claim item reserved; and
 - 13.8.2(d) A statement indicating the **Contractor's** understanding that the time extension is granted only for purposes of permitting continuation of **Contract** performance and payment for **Work** performed and that the **City** retains its right to conduct an investigation and assess liquidated damages as appropriate in the future.
- 13.9 Analysis and Approval of Time Extensions:
 - 13.9.1 For time extensions for partial payments, a written determination shall be made by the **ACCO** who may, for good and sufficient cause, extend the time for the performance of the **Contract** as follows:
 - 13.9.1(a) If the **Work** is to be completed within six (6) months, the time for performance may be extended for sixty (60) **Days**;
 - 13.9.1(b) If the **Work** is to be completed within less than one (1) year but more than six (6) months, an extension of ninety (90) **Days** may be granted;
 - 13.9.1(c) If the **Contract** period exceeds one (1) year, besides the extension granted in Article 13.9.1(b), an additional thirty (30) **Days** may be granted for each multipleof six (6) months involved beyond the one (1) year period; or
 - 13.9.1(d) If exceptional circumstances exist, the **ACCO** may extend the time for performance beyond the extensions in Articles 13.9.1(a), 13.9.1(b), and 13.9.1(c). In that event, the **ACCO** shall file with the Mayor's Office of Contract Services a written explanation of the exceptional circumstances.
 - 13.9.2 For extensions of time for **Substantial Completion** and final completion payments, the **Engineer**, in consultation with the **ACCO**, shall prepare a written analysis of the delay (including a preliminary determination of the causes of delay, the beginning and end dates for each such cause of delay, and whether the delays are excusable under the terms of this **Contract**). The report shall be subject to review by and approval of the Board, which shall have authority to question its analysis and determinations and request additional facts or documentation. The report as reviewed and made final by the Board shall be made a part of the **Agency** contract file. Neither the report itself nor anything contained therein shall operate as a

waiver or release of any claim the **City** may have against the **Contractor** for either actual or liquidated damages.

- 13.9.3 Approval Mechanism for Time Extensions for **Substantial Completion** or Final Completion Payments: An extension shall be granted only with the approval of the Board which is comprised of the **ACCO** of the **Agency**, the **City** Corporation Counsel, and the **Comptroller**, or their authorized representatives.
- 13.9.4 Neither the granting of any application for an extension of time to the **Contractor** or any **Other Contractor** on this **Project** nor the papers, records or reports related to any application for or grant of an extension of time or determination related thereto shall be referred to or offered in evidence by the **Contractor** or its attorneys in any action or proceeding.
- 13.10 No Damage for Delay: The **Contractor** agrees to make no claim for damages for delay in the performance of this **Contract** occasioned by any act or omission to act of the **City** or any of its representatives, except as provided for in Article 11.

ARTICLE 14. COMPLETION AND FINAL ACCEPTANCE OF THE WORK

- 14.1 Date for **Substantial Completion**: The **Contractor** shall substantially complete the **Work** within the time fixed in Schedule A of the General Conditions, or within the time to which such **Substantial Completion** may be extended.
- 14.2 Determining the Date of **Substantial Completion**: The **Work** will be deemed to be substantially complete when the two conditions set forth below have been met.
 - 14.2.1 Inspection: The **Engineer** or **Resident Engineer**, as applicable, has inspected the **Work** and has made a written determination that it is substantially complete.
 - 14.2.2 Approval of **Final Approved Punch List** and Date for **Final Acceptance**: Following inspection of the **Work**, the **Engineer/Resident Engineer** shall furnish the **Contractor** with a final punch list, specifying all items of **Work** to be completed and proposing dates for the completion of each specified item of **Work**. The **Contractor** shall then submit in writing to the **Engineer/Resident Engineer** within ten (10) **Days** of the **Engineer/Resident Engineer** furnishing the final punch list either acceptance of the dates or proposed alternative dates for the completion of each specified item of **Work**. If the **Contractor** neither accepts the dates nor proposes alternative dates within ten (10) **Days**, the schedule proposed by the **Engineer/Resident Engineer** shall be deemed accepted. If the **Contractor** proposes alternative dates, then, within a reasonable time after receipt, the **Engineer/Resident Engineer**, in a written notification to the **Contractor**, shall approve the **Contractor's** completion dates or, if they are unable to agree, the **Engineer/Resident Engineer** shall establish dates for the completion of each item of **Work**. The latest completion date specified shall be the date for **Final Acceptance** of the **Work**.
- 14.3 Date of **Substantial Completion**. The date of approval of the **Final Approved Punch List**, shall be the date of **Substantial Completion**. The date of approval of the **Final Approved Punch List** shall be either (a) if the **Contractor** approves the final punch list and proposed dates for completion furnished by the **Engineer/Resident Engineer**, the date of the **Contractor**'s approval; or (b) if the **Contractor** neither accepts the dates nor proposes alternative dates, ten (10) **Days** after the **Engineer/Resident Engineer** furnishes the **Contractor** with a final punch list and proposed dates for completion; or (c) if the **Contractor** proposes alternative dates, the date that the **Engineer/Resident Engineer** sends written notification to the

Contractor either approving the **Contractor**'s proposed alternative dates or establishing dates for the completion for each item of **Work**.

- 14.4 Determining the Date of **Final Acceptance**: The **Work** will be accepted as final and complete as of the date of the **Engineer**'s/**Resident Engineer**'s inspection if, upon such inspection, the **Engineer/Resident Engineer** finds that all items on the **Final Approved Punch List** are complete and no further **Work** remains to be done. The **Commissioner** will then issue a written determination of **Final Acceptance**.
- 14.5 Request for Inspection: Inspection of the **Work** by the **Engineer/Resident Engineer** for the purpose of **Substantial Completion** or **Final Acceptance** shall be made within fourteen (14) **Days** after receipt of the **Contractor's** written request therefor.
- 14.6 Request for Re-inspection: If upon inspection for the purpose of **Substantial Completion** or **Final Acceptance**, the **Engineer/Resident Engineer** determines that there are items of **Work** still to be performed, the **Contractor** shall promptly perform them and then request a re-inspection. If upon reinspection, the **Engineer/Resident Engineer** determines that the **Work** is substantially complete or finally accepted, the date of such re-inspection shall be the date of **Substantial Completion** or **Final Acceptance**. Re-inspection by the **Engineer/Resident Engineer** shall be made within ten (10) **Days** after receipt of the **Contractor's** written request therefor.
- 14.7 Initiation of Inspection by the **Engineer/Resident Engineer**: If the **Contractor** does not request inspection or re-inspection of the **Work** for the purpose of **Substantial Completion** or **Final Acceptance**, the **Engineer/Resident Engineer** may initiate such inspection or re-inspection.

ARTICLE 15. LIQUIDATED DAMAGES

- 15.1 In the event the **Contractor** fails to substantially complete the **Work** within the time fixed for such **Substantial Completion** in Schedule A of the General Conditions, plus authorized time extensions, or if the **Contractor**, in the sole determination of the **Commissioner**, has abandoned the **Work**, the **Contractor** shall pay to the **City** the sum fixed in Schedule A of the General Conditions, for each and every **Day** that the time consumed in substantially completing the **Work** exceeds the time allowed therefor; which said sum, in view of the difficulty of accurately ascertaining the loss which the **City** will suffer by reason of delay in the **Substantial Completion** of the **Work** hereunder, is hereby fixed and agreed as the liquidated damages that the **City** will suffer by reason of such delay, and not as a penalty. This Article 15 shall also apply to the **Contractor** whether or not the **Contractor** is defaulted pursuant to Chapter X of this **Contract**. Neither the failure to assess liquidated damages nor the granting of any time extension shall operate as a waiver or release of any claim the **City** may have against the **Contractor** for either actual or liquidated damages.
- 15.2 Liquidated damages received hereunder are not intended to be nor shall they be treated as either a partial or full waiver or discharge of the **City's** right to indemnification, or the **Contractor's** obligation to indemnify the **City**, or to any other remedy provided for in this **Contract** or by **Law**.
- 15.3 The **Commissioner** may deduct and retain out of the monies which may become due hereunder, the amount of any such liquidated damages; and in case the amount which may become due hereunder shall be less than the amount of liquidated damages suffered by the **City**, the **Contractor** shall be liable to pay the difference.

ARTICLE 16. OCCUPATION OR USE PRIOR TO COMPLETION

- 16.1 Unless otherwise provided for in the **Specifications**, the **Commissioner** may take over, use, occupy or operate any part of the **Work** at any time prior to **Final Acceptance**, upon written notification to the **Contractor**. The **Engineer** or **Resident Engineer**, as applicable, shall inspect the part of the **Work** to be taken over, used, occupied, or operated, and will furnish the **Contractor** with a written statement of the **Work**, if any, which remains to be performed on such part. The **Contractor** shall not object to, nor interfere with, the **Commissioner's** decision to exercise the rights granted by Article 16. In the event the **Commissioner** takes over, uses, occupies, or operates any part of the **Work**:
 - 16.1.1 the **Engineer/Resident Engineer** shall issue a written determination of **Substantial Completion** with respect to such part of the **Work**;
 - 16.1.2 the **Contractor** shall be relieved of its absolute obligation to protect such part of the unfinished **Work** in accordance with Article 7;
 - 16.1.3 the **Contractor's** guarantee on such part of the **Work** shall begin on the date of such use by the **City**; and;
 - 16.1.4 the **Contractor** shall be entitled to a return of so much of the amount retained in accordance with Article 21 as it relates to such part of the **Work**, except so much thereof as may be retained under Articles 24 and 44.

CHAPTER IV: SUBCONTRACTS AND ASSIGNMENTS

ARTICLE 17. SUBCONTRACTS

- 17.1 The **Contractor** shall not make subcontracts totaling an amount more than the percentage of the total **Contract** price fixed in Schedule A of the General Conditions, without prior written permission from the **Commissioner**. All subcontracts made by the **Contractor** shall be in writing. No **Work** may be performed by a **Subcontractor** prior to the **Contractor** entering into a written subcontract with the **Subcontractor** and complying with the provisions of this Article 17.
- 17.2 Before making any subcontracts, the **Contractor** shall submit a written statement to the **Commissioner** giving the name and address of the proposed **Subcontractor**; the portion of the **Work** and materials which it is to perform and furnish; the cost of the subcontract; the VENDEX questionnaire if required; the proposed subcontract if requested by the **Commissioner**; and any other information tending to prove that the proposed **Subcontractor** has the necessary facilities, skill, integrity, past experience, and financial resources to perform the **Work** in accordance with the terms and conditions of this **Contract**.
- 17.3 In addition to the requirements in Article 17.2, **Contractor** is required to list the **Subcontractor** in the web based Subcontractor Reporting System through the City's Payee Information Portal (PIP), available at www.nyc.gov/pip. For each **Subcontractor** listed, **Contractor** is required to provide the following information: maximum contract value, description of **Subcontractor's** Work, start and end date of the subcontract and identification of the **Subcontractor**'s industry. Thereafter, **Contractor** will be required to report in the system the payments made to each **Subcontractor** within 30 days of making the

-

¹ In order to use the new system, a PIP account will be required. Detailed instructions on creating a PIP account and using the new system are also available at www.nyc.gov/pip. Additional assistance with PIP may be obtained by emailing the Financial Information Services Agency Help Desk at pip@fisa.nyc.gov.

payment. If any of the required information changes throughout the Term of the **Contract**, **Contractor** will be required to revise the information in the system.

Failure of the **Contractor** to list a **Subcontractor** and/or to report **Subcontractor** payments in a timely fashion may result in the **Commissioner** declaring the **Contractor** in default of the **Contract** and will subject **Contractor** to liquidated damages in the amount of \$100 per day for each day that the **Contractor** fails to identify a **Subcontractor** along with the required information about the **Subcontractor** and/or fails to report payments to a **Subcontractor**, beyond the time frames set forth herein or in the notice from the **City**. Article 15 shall govern the issue of liquidated damages.

- 17.4 If an approved **Subcontractor** elects to subcontract any portion of its subcontract, the proposed sub-subcontract shall be submitted in the same manner as directed above.
- 17.5 The **Commissioner** will notify the **Contractor** in writing whether the proposed **Subcontractor** is approved. If the proposed **Subcontractor** is not approved, the **Contractor** may submit another proposed **Subcontractor** unless the **Contractor** decides to do the **Work**. No **Subcontractor** shall be permitted to enter or perform any work on the **Site** unless approved.
- 17.6 Before entering into any subcontract hereunder, the **Contractor** shall provide the proposed **Subcontractor** with a complete copy of this document and inform the proposed **Subcontractor** fully and completely of all provisions and requirements of this **Contract** relating either directly or indirectly to the **Work** to be performed and the materials to be furnished under such subcontract, and every such **Subcontractor** shall expressly stipulate that all labor performed and materials furnished by the **Subcontractor** shall strictly comply with the requirements of this **Contract**.
- 17.7 Documents given to a prospective **Subcontractor** for the purpose of soliciting the **Subcontractor's** bid shall include either a copy of the bid cover or a separate information sheet setting forth the **Project** name, the **Contract** number (if available), the **Agency** (as noted in Article 2.1.6), and the **Project's** location.
- 17.8 The **Commissioner's** approval of a **Subcontractor** shall not relieve the **Contractor** of any of its responsibilities, duties, and liabilities hereunder. The **Contractor** shall be solely responsible to the **City** for the acts or defaults of its **Subcontractor** and of such **Subcontractor's** officers, agents, and employees, each of whom shall, for this purpose, be deemed to be the agent or employee of the **Contractor** to the extent of its subcontract.
- 17.9 If the **Subcontractor** fails to maintain the necessary facilities, skill, integrity, past experience, and financial resources (other than due to the **Contractor's** failure to make payments where required) to perform the **Work** in accordance with the terms and conditions of this **Contract**, the **Contractor** shall promptly notify the **Commissioner** and replace such **Subcontractor** with a newly approved **Subcontractor** in accordance with this Article 17.
- 17.10 The **Contractor** shall be responsible for ensuring that all **Subcontractors** performing **Work** at the **Site** maintain all insurance required by **Law**.
- 17.11 The **Contractor** shall promptly, upon request, file with the **Engineer** a conformed copy of the subcontract and its cost. The subcontract shall provide the following:
 - 17.11.1 Payment to **Subcontractors**: The agreement between the **Contractor** and its **Subcontractor** shall contain the same terms and conditions as to method of payment for **Work**, labor, and materials, and as to retained percentages, as are contained in this **Contract**.

- 17.11.2 Prevailing Rate of Wages: The agreement between the **Contractor** and its **Subcontractor** shall include the prevailing wage rates and supplemental benefits to be paid in accordance with Labor Law Section 220.
- 17.11.3 Section 6-123 of the Administrative Code: Pursuant to the requirements of Section 6-123 of the Administrative Code, every agreement between the **Contractor** and a **Subcontractor** in excess of fifty thousand (\$50,000) dollars shall include a provision that the **Subcontractor** shall not engage in any unlawful discriminatory practice as defined in Title VIII of the Administrative Code (Section 8-101 *et seq.*).
- 17.11.4 All requirements required pursuant to federal and/or state grant agreement(s), if applicable to the **Work**.
- 17.12 The **Commissioner** may deduct from the amounts certified under this **Contract** to be due to the **Contractor**, the sum or sums due and owing from the **Contractor** to the **Subcontractors** according to the terms of the said subcontracts, and in case of dispute between the **Contractor** and its **Subcontractor**, or **Subcontractors**, as to the amount due and owing, the **Commissioner** may deduct and withhold from the amounts certified under this **Contract** to be due to the **Contractor** such sum or sumsas may be claimed by such **Subcontractor**, or **Subcontractors**, in a sworn affidavit, to be due and owing until such time as such claim or claims shall have been finally resolved.
- 17.13 On contracts where performance bonds and payment bonds are executed, the **Contractor** shall include on each requisition for payment the following data: **Subcontractor's** name, value of the subcontract, total amount previously paid to **Subcontractor** for **Work** previously requisitioned, and the amount, including retainage, to be paid to the **Subcontractor** for **Work** included in the requisition.
- 17.14 On **Contracts** where performance bonds and payment bonds are not executed, the **Contractor** shall include with each requisition for payment submitted hereunder, a signed statement from each and every **Subcontractor** and/or **Materialman** for whom payment is requested in such requisition. Such signed statement shall be on the letterhead of the **Subcontractor** and/or **Materialman** for whom payment is requested and shall (i) verify that such **Subcontractor** and/or **Materialman** has been paid in full for all **Work** performed and/or material supplied to date, exclusive of any amount retained and any amount included on the current requisition, and (ii) state the total amount of retainage to date, exclusive of any amount retained on the current requisition.

ARTICLE 18. ASSIGNMENTS

- 18.1 The **Contractor** shall not assign, transfer, convey or otherwise dispose of this **Contract**, or the right to execute it, or the right, title or interest in or to it or any part thereof, or assign, by power of attorney or otherwise any of the monies due or to become due under this **Contract**, unless the previous written consent of the **Commissioner** shall first be obtained thereto, and the giving of any such consent to a particular assignment shall not dispense with the necessity of such consent to any further or other assignments.
- 18.2 Such assignment, transfer, conveyance or other disposition of this **Contract** shall not be valid until filed in the office of the **Commissioner** and the **Comptroller**, with the written consent of the **Commissioner** endorsed thereon or attached thereto.
 - 18.3 Failure to obtain the previous written consent of the Commissioner to such an assignment,

transfer, conveyance or other disposition, may result in the revocation and annulment of this **Contract**. The **City** shall thereupon be relieved and discharged from any further liability to the **Contractor**, its assignees, transferees or sublessees, who shall forfeit and lose all monies therefor earned under the **Contract**, except so much as may be required to pay the **Contractor's** employees.

- 18.4 The provisions of this clause shall not hinder, prevent, or affect an assignment by the **Contractor** for the benefit of its creditors made pursuant to the **Laws** of the State of New York.
- 18.5 This **Contract** may be assigned by the **City** to any corporation, agency or instrumentality having authority to accept such assignment.

CHAPTER V: CONTRACTOR'S SECURITY AND GUARANTEE

ARTICLE 19. SECURITY DEPOSIT

- 19.1 If performance and payment bonds are required, the **City** shall retain the bid security to ensure that the successful bidder executes the **Contract** and furnishes the required payment and performance security within ten (10) **Days** after notice of the award of the **Contract**. If the successful bidder fails to execute the **Contract** and furnish the required payment and performance security, the **City** shall retain such bid security as set forth in the Information for Bidders. If the successful bidder executes the **Contract** and furnishes the required payment and performance security, the **City** shall return the bid security within a reasonable time after the furnishing of such bonds and execution of the **Contract** by the **City**.
- 19.2 If performance and payment bonds are not required, the bid security shall be retained by the **City** as security for the **Contractor**'s faithful performance of the **Contract**. If partial payments are provided, the bid security will be returned to the **Contractor** after the sum retained under Article 21 equals the amount of the bid security, subject to other provisions of this **Contract**. If partial payments are not provided, the bid security will be released when final payment is certified by the **City** for payment.
- 19.3 If the **Contractor** is declared in default under Article 48 prior to the return of the deposit, or if any claim is made such as referred to in Article 23, the amount of such deposit, or so much thereof as the **Comptroller** may deem necessary, may be retained and then applied by the **Comptroller**:
 - 19.3.1 To compensate the **City** for any expense, loss or damage suffered or incurred by reason of or resulting from such default, including the cost of re-letting and liquidated damages; or
 - 19.3.2 To indemnify the **City** against any and all claims.

ARTICLE 20. PAYMENT GUARANTEE

- 20.1 On **Contracts** where one hundred (100%) percent performance bonds and payment bonds are executed, this Article 20 does not apply.
- 20.2 In the event the terms of this **Contract** do not require the **Contractor** to provide a payment bond or where the **Contract** does not require a payment bond for one hundred (100%) percent of the **Contract** price, the **City** shall, in accordance with the terms of this Article 20, guarantee payment of all lawful claims for:
 - 20.2.1 Wages and compensation for labor performed and/or services rendered; and

- 20.2.2 Materials, equipment, and supplies provided, whether incorporated into the **Work** or not, when demands have been filed with the **City** as provided hereinafter by any person, firm, or corporation which furnished labor, material, equipment, supplies, or any combination thereof, in connection with the **Work** performed hereunder (hereinafter referred to as the "beneficiary") at the direction of the **City** or the **Contractor**.
- 20.3 The provisions of Article 20.2 are subject to the following limitations and conditions:
 - 20.3.1 If the **Contractor** provides a payment bond for a value that is less than one hundred (100%) percent of the value of the **Contract Work**, the payment bond provided by the **Contractor** shall be primary (and non-contributing) to the payment guarantee provided under this Article 20.
 - 20.3.2 The guarantee is made for the benefit of all beneficiaries as defined in Article 20.2 provided that those beneficiaries strictly adhere to the terms and conditions of Article 20.3.4 and 20.3.5.
 - 20.3.3 Nothing in this Article 20 shall prevent a beneficiary providing labor, services or material for the **Work** from suing the **Contractor** for any amounts due and owing the beneficiary by the **Contractor**.
 - 20.3.4 Every person who has furnished labor or material, to the Contractor or to a Subcontractor of the Contractor, in the prosecution of the Work and who has not been paid in full therefor before the expiration of a period of ninety (90) Days after the date on which the last of the labor was performed or material was furnished by him/her for which the claim is made, shall have the right to sue on this payment guarantee in his/her own name for the amount, or the balance thereof, unpaid at the time of commencement of the action; provided, however, that a person having a direct contractual relationship with a Subcontractor of the Contractor but no contractual relationship express or implied with the Contractor shall not have a right of action upon the guarantee unless he/she shall have given written notice to the Contractor within one hundred twenty (120) Days from the date on which the last of the labor was performed or the last of the material was furnished, for which his/her claim is made, stating with substantial accuracy the amount claimed and the name of the party to whom the material was furnished or for whom the labor was performed. The notice shall be served by delivering the same personally to the Contractor or by mailing the same by registered mail, postage prepaid, in an envelope addressed to the Contractor at any place where it maintains an office or conducts its business; provided, however, that where such notice is actually received by the Contractor by other means, such notice shall be deemed sufficient.
 - 20.3.5 Except as provided in Labor Law Section 220-g, no action on this payment guarantee shall be commenced after the expiration of the one-year limitations period set forth in Section 137(4)(b) of the State Finance Law.
 - 20.3.6 The **Contractor** shall promptly forward to the **City** any notice or demand received pursuant to Article 20.3.4. The **Contractor** shall inform the **City** of any defenses to the notice or demand and shall forward to the **City** any documents the **City** requests concerning the notice or demand.
 - 20.3.7 All demands made against the **City** by a beneficiary of this payment guarantee shall be presented to the **Engineer** along with all written documentation concerning the demand which the **Engineer** deems reasonably appropriate or necessary, which may include, but shall not be

limited to: the subcontract; any invoices presented to the **Contractor** for payment; the notarized statement of the beneficiary that the demand is due and payable, that a request for payment has been made of the **Contractor** and that the demand has not been paid by the **Contractor** within the time allowed for such payment by the subcontract; and copies of any correspondence between the beneficiary and the **Contractor** concerning such demand. The **City** shall notify the **Contractor** that a demand has been made. The **Contractor** shall inform the **City** of any defenses to the demand and shall forward to the **City** any documents the **City** requests concerning the demand.

- 20.3.8 The **City** shall make payment only if, after considering all defenses presented by the **Contractor**, it determines that the payment is due and owing to the beneficiary making the demand.
- 20.3.9 No beneficiary shall be entitled to interest from the **City**, or to any other costs, including, but not limited to, attorneys' fees, except to the extent required by State Finance Law Section 137.

20.3.10

- 20.4 Upon the receipt by the **City** of a demand pursuant to this Article 20, the **City** may withhold from any payment otherwise due and owing to the **Contractor** under this **Contract** an amount sufficient to satisfy the demand.
 - 20.4.1 In the event the **City** determines that the demand is valid, the **City** shall notify the **Contractor** of such determination and the amount thereof and direct the **Contractor** to immediately pay such amount to the beneficiary. In the event the **Contractor**, within seven (7) **Days** of receipt of such notification from the **City**, fails to pay the beneficiary, such failure shall constitute an automatic and irrevocable assignment of payment by the **Contractor** to the beneficiary for the amount of the demand determined by the **City** to be valid. The **Contractor**, without further notification or other process, hereby gives its unconditional consent to such assignment of payment to the beneficiary and authorizes the **City**, on its behalf, to take all necessary actions to implement such assignment of payment, including without limitation the execution of any instrument or documentation necessary to effectuate such assignment.
 - 20.4.2 In the event that the amount otherwise due and owing to the **Contractor** by the **City** is insufficient to satisfy such demand, the **City** may, at its option, require payment from the **Contractor** of an amount sufficient to cover such demand and exercise any other right to require or recover payment which the **City** may have under **Law** or **Contract**.
 - 20.4.3 In the event the **City** determines that the demand is invalid, any amount withheld pending the **City**'s review of such demand shall be paid to the **Contractor**; provided, however, no lien has been filed. In the event a claim or an action has been filed, the terms and conditions set forth in Article 23 shall apply. In the event a lien has been filed, the parties will be governed by the provisions of the Lien Law of the State of New York.
- 20.5 The provisions of this Article 20 shall not prevent the **City** and the **Contractor** from resolving disputes in accordance with the **PPB** Rules, where applicable.
- 20.6 In the event the **City** determines that the beneficiary is entitled to payment pursuant to this Article 20, such determination and any defenses and counterclaims raised by the **Contractor** shall be taken into account in evaluating the **Contractor's** performance.
 - 20.7 Nothing in this Article 20 shall relieve the Contractor of the obligation to pay the claims of all

persons with valid and lawful claims against the **Contractor** relating to the **Work**.

- 20.8 The **Contractor** shall not require any performance, payment or other bonds of any **Subcontractor** if this **Contract** does not require such bonds of the **Contractor**.
- 20.9 The payment guarantee made pursuant to this Article 20 shall be construed in a manner consistent with Section 137 of the State Finance Law and shall afford to persons furnishing labor or materials to the **Contractor** or its **Subcontractors** in the prosecution of the **Work** under this **Contract** all of the rights and remedies afforded to such persons by such section, including but not limited to, the right to commence an action against the **City** on the payment guarantee provided by this Article 20 within the one-year limitations period set forth in Section 137(4)(b).

ARTICLE 21. RETAINED PERCENTAGE

- 21.1 If this **Contract** requires one hundred (100%) percent performance and payment security, then as further security for the faithful performance of this **Contract**, the **Commissioner** shall deduct, and retain until the substantial completion of the **Work**, five (5%) percent of the value of **Work** certified for payment in each partial payment voucher.
- 21.2 If this **Contract** does not require one hundred (100%) percent performance and payment security and if the price for which this **Contract** was awarded does not exceed one million (\$1,000,000) dollars, then as further security for the faithful performance of this **Contract**, the **Commissioner** shall deduct, and retain until the substantial completion of the **Work**, five (5%) percent of the value of **Work** certified for payment in each partial payment voucher.
- 21.3 If this **Contract** does not require one hundred (100%) percent performance and payment security and if the price for which this **Contract** was awarded exceeds one million (\$1,000,000) dollars, then as further security for the faithful performance of this **Contract**, the **Commissioner** shall deduct, and retain until the substantial completion of the **Work**, up to ten (10%) percent of the value of **Work** certified for payment in each partial payment voucher. The percentage to be retained is set forth in Schedule A of the General Conditions.

ARTICLE 22. INSURANCE

- 22.1 Types of Insurance: The **Contractor** shall procure and maintain the following types of insurance if, and as indicated, in Schedule A of the General Conditions (with the minimum limits and special conditions specified in Schedule A). Such insurance shall be maintained from the date the **Contractor** is required to provide Proof of Insurance pursuant to Article 22.3.1 through the date of completion of all required **Work** (including punch list work as certified in writing by the **Resident Engineer**), except for insurance required pursuant to Article 22.1.4, which may terminate upon **Substantial Completion** of the **Contract**. All insurance shall meet the requirements set forth in this Article 22. Wherever this Article requires that insurance coverage be "at least as broad" as a specified form (including all ISO forms), there is no obligation that the form itself be used, provided that the **Contractor** can demonstrate that the alternative form or endorsement contained in its policy provides coverage at least as broad as the specified form.
 - 22.1.1 Commercial General Liability Insurance: The **Contractor** shall provide Commercial General Liability Insurance covering claims for property damage and/or bodily injury, including death, which may arise from any of the operations under this **Contract**. Coverage under this insurance shall be at least as broad as that provided by the latest edition of Insurance

Services Office ("ISO") Form CG 0001. Such insurance shall be "occurrence" based rather than "claims-made" and include, without limitation, the following types of coverage: premises operations; products and completed operations; contractual liability (including the tort liability of another assumed in a contract); broad form property damage; independent contractors; explosion, collapse and underground (XCU); construction means and methods; and incidental malpractice. Such insurance shall contain a "per project" aggregate limit, as specified in Schedule A, that applies separately to operations under this **Contract**.

- 22.1.1(a) Such Commercial General Liability Insurance shall name the **City** as an Additional Insured. Coverage for the City shall specifically include the **City**'s officials and employees, be at least as broad as the latest edition of ISO Form CG 20 10 and provide completed operations coverage at least as broad as the latest edition of ISO Form CG 20 37.
- 22.1.1(b) Such Commercial General Liability Insurance shall name all other entities designated as additional insureds in Schedule A but only for claims arising from the **Contractor's** operations under this **Contract**, with coverage at least as broad as the latest edition of ISO Form CG 20 26.
- 22.1.1(c) If the **Work** requires a permit from the Department of Buildings pursuant to 1 RCNY Section 101-08, the **Contractor** shall provide Commercial General Liability Insurance with limits of at least those required by 1 RCNY section 101-08 or greater limits required by the Agency in accordance with Schedule A. If the **Work** does not require such a permit, the minimum limits shall be those provided for in Schedule A.
- 22.1.1(d) If any of the **Work** includes repair of a waterborne vessel owned by or to be delivered to the **City**, such Commercial General Liability shall include, or be endorsed to include, Ship Repairer's Legal Liability Coverage to protect against, without limitation, liability arising from navigation of such vessels prior to delivery to and acceptance by the **City**.
- 22.1.2 Workers' Compensation Insurance, Employers' Liability Insurance, and Disability Benefits Insurance: The **Contractor** shall provide, and shall cause its **Subcontractors** to provide, Workers Compensation Insurance, Employers' Liability Insurance, and Disability Benefits Insurance in accordance with the **Laws** of the State of New York on behalf of all employees providing services under this **Contract** (except for those employees, if any, for which the **Laws** require insurance only pursuant to Article 22.1.3).
- 22.1.3 United States Longshoremen's and Harbor Workers Act and/or Jones Act Insurance: If specified in Schedule A of the General Conditions or if required by **Law**, the **Contractor** shall provide insurance in accordance with the United States Longshoremen's and Harbor Workers Act and/or the Jones Act, on behalf of all qualifying employees providing services under this **Contract**.
- 22.1.4 Builders Risk Insurance: If specified in Schedule A of the General Conditions, the **Contractor** shall provide Builders Risk Insurance on a completed value form for the total value of the **Work** through **Substantial Completion** of the **Work** in its entirety. Such insurance shall be provided on an All Risk basis and include coverage, without limitation, for windstorm (including named windstorm), storm surge, flood and earth movement. Unless waived by the **Commissioner**, it shall include coverage for ordinance and law, demolition and increased costs of construction, debris removal, pollutant clean up and removal, and expediting costs. Such insurance shall cover, without limitation, (a) all buildings and/or structures involved in the

Work, as well as temporary structures at the **Site**, and (b) any property that is intended to become a permanent part of such building or structure, whether such property is on the **Site**, in transit or in temporary storage. Policies shall name the **Contractor** as Named Insured and list the **City** as both an Additional Insured and a Loss Payee as its interest may appear.

- 22.1.4(a) Policies of such insurance shall specify that, in the event a loss occurs at an occupied facility, occupancy of such facility is permitted without the consent of the issuing insurance company.
- 22.1.4(b) Such insurance may be provided through an Installation Floater, at the **Contractor's** option, if it otherwise conforms with the requirements of this Article 22.1.4.
- 22.1.5 Commercial Automobile Liability Insurance: The **Contractor** shall provide Commercial Automobile Liability Insurance for liability arising out of ownership, maintenance or use of any owned (if any), non-owned and hired vehicles to be used in connection with this **Contract**. Coverage shall be at least as broad as the latest edition of ISO Form CA0001. If vehicles are used for transporting hazardous materials, the Automobile Liability Insurance shall be endorsed to provide pollution liability broadened coverage for covered vehicles (endorsement CA 99 48) as well as proof of MCS 90.
- 22.1.6 Contractors Pollution Liability Insurance: If specified in Schedule A of the General Conditions, the **Contractor** shall maintain, or cause the **Subcontractor** doing such **Work**to maintain, Contractors Pollution Liability Insurance covering bodily injury and property damage. Such insurance shall provide coverage for actual, alleged or threatened emission, discharge, dispersal, seepage, release or escape of pollutants (including asbestos), including any loss, cost or expense incurred as a result of any cleanup of pollutants (including asbestos) or in the investigation, settlement or defense of any claim, action, or proceedings arising from the operations under this **Contract**. Such insurance shall be in the **Contractor's** name and list the **City** as an Additional Insured and any other entity specified in Schedule A. Coverage shall include, without limitation, (a) loss of use of damaged property or of property that has not been physically injured, (b) transportation, and (c) non- owned disposal sites.
 - 22.1.6(a) Coverage for the **City** as Additional Insured shall specifically include the **City's** officials and employees and be at least as broad as provided to the **Contractor** for this **Project**.
 - 22.1.6(b) If such insurance is written on a claims-made policy, such policy shall have a retroactive date on or before the effective date of this **Contract**, and continuous coverage shall be maintained, or an extended discovery period exercised, for a period of not less than three (3) years from the time the **Work** under this **Contract** is completed.

22.1.7 Marine Insurance:

22.1.7(a) Marine Protection and Indemnity Insurance: If specified in Schedule A of the General Conditions or if the **Contractor** engages in marine operations in the execution of any part of the **Work**, the **Contractor** shall maintain, or cause the **Subcontractor** doing such Work to maintain, Marine Protection and Indemnity Insurance with coverage at least as broad as Form SP-23. The insurance shall provide coverage for the **Contractor** or **Subcontractor** (whichever is doing this **Work**) and for the **City** (together with its officials and employees) and any other entity specified in Schedule A as an Additional Insured for bodily injury and property damage arising from marine operations under this

Contract. Coverage shall include, without limitation, injury or death of crew members (if not fully provided through other insurance), removal of wreck, damage to piers, wharves and other fixed or floating objects and loss of or damage to any other vessel or craft, or to property on such other vessel or craft.

- 22.1.7(b) Hull and Machinery Insurance: If specified in Schedule A of the General Conditions or if the **Contractor** engages in marine operations in the execution of any part of the **Work**, the **Contractor** shall maintain, or cause the **Subcontractor** doing such **Work** to maintain, Hull and Machinery Insurance with coverage for the **Contractor** or **Subcontractor** (whichever is doing this Work) and for the **City** (together with its officials and employees) as Additional Insured at least as broad as the latest edition of American Institute Tug Form for all tugs used under this **Contract** and Collision Liability at least as broad as the latest edition of American Institute Hull Clauses.
- 22.1.7(c) Marine Pollution Liability Insurance: If specified in Schedule A of the General Conditions or if the **Contractor** engages in marine operations in the execution of any part of the **Work**, the **Contractor** shall maintain, or cause the **Subcontractor** doing such Work to maintain, Marine Pollution Liability Insurance covering itself (or the Subcontractor doing such Work) as Named Insured and the **City** (together with its officials and employees) and any other entity specified in Schedule A as an Additional Insured. Coverage shall be at least as broad as that provided by the latest edition of Water Quality Insurance Syndicate Form and include, without limitation, liability arising from the discharge or substantial threat of a discharge of oil, or from the release or threatened release of a hazardous substance including injury to, or economic losses resulting from, the destruction of or damage toreal property, personal property or natural resources.
- 22.1.8 The **Contractor** shall provide such other types of insurance, at such minimum limits and with such conditions, as are specified in Schedule A of the General Conditions.
- 22.2 General Requirements for Insurance Coverage and Policies:
 - 22.2.1 All required insurance policies shall be maintained with companies that may lawfully issue the required policy and have an A.M. Best rating of at least A-/VII or a Standard and Poor's rating of at least A, unless prior written approval is obtained from the **City** Corporation Counsel.
 - 22.2.2 The **Contractor** shall be solely responsible for the payment of all premiums for all required policies and all deductibles and self-insured retentions to which such policies are subject, whether or not the **City** is an insured under the policy.
 - 22.2.3 In his/her sole discretion, the **Commissioner** may, subject to the approval of the **Comptroller** and the **City** Corporation Counsel, accept Letters of Credit and/or custodial accounts in lieu of required insurance.
 - 22.2.4 The **City's** limits of coverage for all types of insurance required pursuant to Schedule A of the General Conditions shall be the greater of (i) the minimum limits set forth in Schedule A or (ii) the limits provided to the **Contractor** as Named Insured under all primary, excess, and umbrella policies of that type of coverage.
 - 22.2.5 The **Contractor** may satisfy its insurance obligations under this Article 22 through primary policies or a combination of primary and excess/umbrella policies, so long as all policies provide the scope of coverage required herein.

22.2.6 Policies of insurance provided pursuant to this Article 22 shall be primary and non-contributing to any insurance or self-insurance maintained by the **City**.

22.3 Proof of Insurance:

- 22.3.1 For all types of insurance required by Article 22.1 and Schedule A, except for insurance required by Articles 22.1.4 and 22.1.7, the **Contractor** shall file proof of insurance in accordance with this Article 22.3 within ten (10) **Days** of award. For insurance provided pursuant to Articles 22.1.4 and 22.1.7, proof shall be filed by a date specified by the **Commissioner** or ten (10) **Days** prior to the commencement of the portion of the **Work** covered by such policy, whichever is earlier.
- 22.3.2 For Workers' Compensation Insurance provided pursuant to Article 22.1.2, the **Contractor** shall submit one of the following forms: C-105.2 Certificate of Workers' Compensation Insurance; U-26.3 State Insurance Fund Certificate of Workers' Compensation Insurance; Request for WC/DB Exemption (Form CE-200); equivalent or successor forms used by the New York State Workers' Compensation Board; or other proof of insurance in a form acceptable to the **Commissioner**. For Disability Benefits Insurance provided pursuant to Article 22.1.2, the Contractor shall submit DB-120.1 Certificate Of Insurance Coverage Under The NYS Disability Benefits Law, Request for WC/DB Exemption (Form CE-200); equivalent or successor forms used by the New York State Workers' Compensation Board; or other proof of insurance in a form acceptable to the **Commissioner**. ACORD forms are not acceptable.
- 22.3.3 For policies provided pursuant to all of Article 22.1 other than Article 22.1.2, the **Contractor** shall submit one or more Certificates of Insurance on forms acceptable to the **Commissioner**. All such Certificates of Insurance shall certify (a) the issuance and effectiveness of such policies of insurance, each with the specified minimum limits (b) for insurance secured pursuant to Article 22.1.1 that the **City** and any other entity specified in Schedule A is an Additional Insured thereunder; (c) in the event insurance is required pursuant to Article 22.1.6 and/or Article 22.1.7, that the City is an Additional Insured thereunder; (d) the company code issued to the insurance company by the National Association of Insurance Commissioners (the NAIC number); and (e) the number assigned to the **Contract** by the **City**. All such Certificates of Insurance shall be accompanied by either a duly executed "Certification by Insurance Broker or Agent" in the form contained in Part III of Schedule A or copies of all policies referenced in such Certificate of Insurance as certified by an authorized representative of the issuing insurance carrier. If any policy is not available at the time of submission, certified binders may be submitted until such time as the policy is available, at which time a certified copy of the policy shall be submitted.
- 22.3.4 Documentation confirming renewals of insurance shall be submitted to the **Commissioner** prior to the expiration date of coverage of policies required under this **Contract**. Such proofs of insurance shall comply with the requirements of Articles 22.3.2 and 22.3.3.
- 22.3.5 The **Contractor** shall be obligated to provide the **City** with a copy of any policy of insurance provided pursuant to this Article 22 upon the demand for such policy by the **Commissioner** or the **City** Corporation Counsel.

22.4 Operations of the **Contractor**:

22.4.1 The **Contractor** shall not commence the **Work** unless and until all required certificates have been submitted to and accepted by the **Commissioner**. Acceptance by the

Commissioner of a certificate does not excuse the **Contractor** from securing insurance consistent with all provisions of this Article 22 or of any liability arising from its failure todo so.

- 22.4.2 The **Contractor** shall be responsible for providing continuous insurance coverage in the manner, form, and limits required by this **Contract** and shall be authorized to perform **Work** only during the effective period of all required coverage.
- 22.4.3 In the event that any of the required insurance policies lapse, are revoked, suspended or otherwise terminated, for whatever cause, the **Contractor** shall immediately stop all **Work**, and shall not recommence **Work** until authorized in writing to do so by the **Commissioner**. Upon quitting the **Site**, except as otherwise directed by the **Commissioner**, the **Contractor** shall leave all plant, materials, equipment, tools, and supplies on the **Site**. **Contract** time shall continue to run during such periods and no extensions of time will be granted. The **Commissioner** may also declare the **Contractor** in default for failure to maintain required insurance.
- 22.4.4 In the event the **Contractor** receives notice, from an insurance company or other person, that any insurance policy required under this Article 22 shall be cancelled or terminated (or has been cancelled or terminated) for any reason, the **Contractor** shall immediately forward a copy of such notice to both the **Commissioner** and the New York City Comptroller, attn: Office of Contract Administration, Municipal Building, One Centre Street, room 1005, New York, New York 10007. Notwithstanding the foregoing, the **Contractor** shall ensure that there is no interruption in any of the insurance coverage required under this Article 22.
- 22.4.5 Where notice of loss, damage, occurrence, accident, claim or suit is required under an insurance policy maintained in accordance with this Article 22, the **Contractor** shall notify in writing all insurance carriers that issued potentially responsive policies of any such event relating to any operations under this **Contract** (including notice to Commercial General Liability insurance carriers for events relating to the **Contractor**'s own employees) no later than 20 days after such event. For any policy where the **City** is an Additional Insured, such notice shall expressly specify that "this notice is being given on behalf of the City of New York as Insured as well as the Named Insured." Such notice shall also contain the following information: the number of the insurance policy, the name of the named insured, the date and location of the damage, occurrence, or accident, and the identity of the persons or things injured, damaged or lost. The **Contractor** shall simultaneously send a copy of such notice to the City of New York c/o Insurance Claims Specialist, Affirmative Litigation Division, New York City Law Department, 100 Church Street, New York, New York 10007.
- 22.4.6 In the event of any loss, accident, claim, action, or other event that does or can give rise to a claim under any insurance policy required under this Article 22, the **Contractor** shall at all times fully cooperate with the **City** with regard to such potential or actual claim.
- 22.5 **Subcontractor** Insurance: In the event the **Contractor** requires any **Subcontractor** to procure insurance with regard to any operations under this **Contract** and requires such **Subcontractor** to name the **Contractor** as an **Additional Insured** thereunder, the **Contractor** shall ensure that the **Subcontractor** name the **City**, including its officials and employees, as an Additional Insured with coverage at least as broad as the most recent edition of ISO Form CG 20 26.
- 22.6 Wherever reference is made in Article 7 or this Article 22 to documents to be sent to the **Commissioner** (e.g., notices, filings, or submissions), such documents shall be sent to the address set forth in Schedule A of the General Conditions. In the event no address is set forth in Schedule A, such documents

are to be sent to the Commissioner's address as provided elsewhere in this Contract.

- 22.7 Apart from damages or losses covered by insurance provided pursuant to Articles 22.1.2, 22.1.3, or 22.1.5, the **Contractor** waives all rights against the **City**, including its officials and employees, for any damages or losses that are covered under any insurance required under this Article 22 (whether or not such insurance is actually procured or claims are paid thereunder) or any other insurance applicable to the operations of the **Contractor** and/or its employees, agents, or **Subcontractors**.
- 22.8 In the event the **Contractor** utilizes a self-insurance program to satisfy any of the requirements of this Article 22, the **Contractor** shall ensure that any such self-insurance program provides the **City** with all rights that would be provided by traditional insurance under this Article 22, including but not limited to the defense and indemnification obligations that insurers are required to undertake in liability policies.
- 22.9 Materiality/Non-Waiver: The **Contractor's** failure to secure policies in complete conformity with this Article 22, or to give an insurance company timely notice of any sort required in this **Contract** or to do anything else required by this Article 22 shall constitute a material breach of this **Contract**. Such breach shall not be waived or otherwise excused by any action or inaction by the **City** at any time.
- 22.10 Pursuant to General Municipal Law Section 108, this **Contract** shall be void and of no effect unless **Contractor** maintains Workers' Compensation Insurance for the term of this **Contract** to the extent required and in compliance with the New York State Workers' Compensation Law.
- 22.11 Other Remedies: Insurance coverage provided pursuant to this Article 22 or otherwise shall not relieve the **Contractor** of any liability under this **Contract**, nor shall it preclude the **City** from exercising any rights or taking such other actions available to it under any other provisions of this **Contract** or **Law**.

ARTICLE 23. MONEY RETAINED AGAINST CLAIMS

- 23.1 If any claim shall be made by any person or entity (including **Other Contractors** with the **City** on this **Project**) against the **City** or against the **Contractor** and the **City** for any of the following:
 - (a) An alleged loss, damage, injury, theft or vandalism of any of the kinds referred to in Articles 7 and 12, plus the reasonable costs of defending the **City**, which in the opinion of the **Comptroller** may not be paid by an insurance company (for any reason whatsoever); or
 - (b) An infringement of copyrights, patents or use of patented articles, tools, etc., as referred to in Article 57; or
 - (c) Damage claimed to have been caused directly or indirectly by the failure of the **Contractor** to perform the **Work** in strict accordance with this **Contract**,

the amount of such claim, or so much thereof as the **Comptroller** may deem necessary, may be withheld by the **Comptroller**, as security against such claim, from any money due hereunder. The **Comptroller**, in his/her discretion, may permit the **Contractor** to substitute other satisfactory security in lieu of the monies so withheld.

23.2 If an action on such claim is timely commenced and the liability of the **City**, or the **Contractor**,

or both, shall have been established therein by a final judgment of a court of competent jurisdiction, or if such claim shall have been admitted by the **Contractor** to be valid, the **Comptroller** shall pay such judgment or admitted claim out of the monies retained by the **Comptroller** under the provisions of this Article 23, and return the balance, if any, without interest, to the **Contractor**.

ARTICLE 24. MAINTENANCE AND GUARANTY

- 24.1 The **Contractor** shall promptly repair, replace, restore or rebuild, as the **Commissioner** may determine, any finished **Work** in which defects of materials or workmanship may appear or to which damage may occur because of such defects, during the one (1) year period subsequent to the date of **Substantial Completion** (or use and occupancy in accordance with Article 16), except where other periods of maintenance and guaranty are provided for in Schedule A.
- 24.2 As security for the faithful performance of its obligations hereunder, the **Contractor**, upon filing its requisition for payment on **Substantial Completion**, shall deposit with the **Commissioner** a sum equal to one (1%) percent of the price (or the amount fixed in Schedule A of the General Conditions) in cash or certified check upon a state or national bank and trust company or a check of such bank and trust company signed by a duly authorized officer thereof and drawn to the order of the **Comptroller**, or obligations of the **City**, which the **Comptroller** may approve as of equal value with the sum so required.
- 24.3 In lieu of the above, the **Contractor** may make such security payment to the **City** byauthorizing the **Commissioner** in writing to deduct the amount from the **Substantial Completion** payment which shall be deemed the deposit required above.
- 24.4 If the **Contractor** has faithfully performed all of its obligations hereunder the **Commissioner** shall so certify to the **Comptroller** within five (5) **Days** after the expiration of one (1) year from the date of **Substantial Completion** and acceptance of the **Work** or within thirty (30) **Days** after the expiration of the guarantee period fixed in the **Specifications**. The security payment shall be repaid to the **Contractor** without interest within thirty (30) **Days** after certification by the **Commissioner** to the **Comptroller** that the **Contractor** has faithfully performed all of its obligations hereunder.
- 24.5 Notice by the **Commissioner** to the **Contractor** to repair, replace, rebuild or restore such defective or damaged **Work** shall be timely, pursuant to this article, if given not later than ten (10) **Days** subsequent to the expiration of the one (1) year period or other periods provided for herein.
- 24.6 If the **Contractor** shall fail to repair, replace, rebuild or restore such defective or damaged **Work** promptly after receiving such notice, the **Commissioner** shall have the right to have the **Work** done by others in the same manner as provided for in the completion of a defaulted **Contract**, under Article 51.
- 24.7 If the security payment so deposited is insufficient to cover the cost of such **Work**, the **Contractor** shall be liable to pay such deficiency on demand by the **Commissioner**.
- 24.8 The **Engineer's** certificate setting forth the fair and reasonable cost of repairing, replacing, rebuilding or restoring any damaged or defective **Work** when performed by one other than the **Contractor**, shall be binding and conclusive upon the **Contractor** as to the amount thereof.
- 24.9 The **Contractor** shall obtain all manufacturers' warranties and guaranties of all equipment and materials required by this **Contract** in the name of the **City** and shall deliver same to the **Commissioner**. All of the **City's** rights and title and interest in and to said manufacturers' warranties and guaranties may be assigned by the **City** to any subsequent purchasers of such equipment and materials or lessees of the

CHAPTER VI: CHANGES, EXTRA WORK, AND DOCUMENTATION OF CLAIM ARTICLE 25. CHANGES

- 25.1 Changes may be made to this **Contract** only as duly authorized in writing by the **Commissioner** in accordance with the **Law** and this **Contract**. All such changes, modifications, and amendments will become a part of the **Contract**. **Work** so ordered shall be performed by the **Contractor**.
- 25.2 **Contract** changes will be made only for **Work** necessary to complete the **Work** included in the original scope of the **Contract** and/or for non-material changes to the scope of the **Contract**. Changes are not permitted for any material alteration in the scope of **Work** in the **Contract**.
- 25.3 The **Contractor** shall be entitled to a price adjustment for **Extra Work** performed pursuant toa written change order. Adjustments to price shall be computed in one or more of the following ways:
 - 25.3.1 By applicable unit prices specified in the **Contract**; and/or
 - 25.3.2 By agreement of a fixed price; and/or
 - 25.3.3 By time and material records; and/or
 - 25.3.4 In any other manner approved by the **CCPO**.
- 25.4 All payments for change orders are subject to pre-audit by the **Engineering Audit Officer** and may be post-audited by the **Comptroller** and/or the **Agency**.

ARTICLE 26. METHODS OF PAYMENT FOR OVERRUNS AND EXTRA WORK

- 26.1 Overrun of Unit Price Item: An overrun is any quantity of a unit price item which the **Contractor** is directed to provide which is in excess of one hundred twenty-five (125%) percent of the estimated quantity for that item set forth in the bid schedule.
 - 26.1.1 For any unit price item, the **Contractor** will be paid at the unit price bid for any quantity up to one hundred twenty-five (125%) percent of the estimated quantity for that item set forth in the bid schedule. If during the progress of the **Work**, the actual quantity of any unit price item required to complete the **Work** approaches the estimated quantity forthat item, and for any reason it appears that the actual quantity of any unit price item necessary to complete the **Work** will exceed the estimated quantity for that item by twenty- five (25%) percent, the **Contractor** shall immediately notify the **Engineer** of such anticipated overrun. The **Contractor** shall not be compensated for any quantity of a unit price item provided which is in excess of one hundred twenty-five (125%) percent of the estimated quantity for that item set forth in the bid schedule without written authorization from the **Engineer**.
 - 26.1.2 If the actual quantity of any unit price item necessary to complete the **Work** will exceed one hundred twenty five (125%) percent of the estimated quantity for that item set forth in the bid schedule, the **City** reserves the right and the **Contractor** agrees to negotiate a new unit price for such item. In no event shall such negotiated new unit price exceed the unit bid price. If the **City** and **Contractor** cannot agree on a new unit price, then the **City** shall order the **Contractor** and the **Contractor** agrees to provide additional quantities of the item on the

basis of time and material records for the actual and reasonable cost as determined under Article 26.2, but in no event at a unit price exceeding the unit price bid.

- 26.2 **Extra Work:** For **Extra Work** where payment is by agreement on a fixed price in accordance with Article 25.3.2, the price to be paid for such **Extra Work** shall be based on the fair and reasonable estimated cost of the items set forth below. For **Extra Work** where payment is based on time and material records in accordance with Article 25.3.3, the price to be paid for such **Extra Work** shall be the actual and reasonable cost of the items set forth below, calculated in accordance with the formula specified therein, if any.
 - 26.2.1 Necessary materials (including transportation to the **Site**); plus
 - 26.2.2 Necessary direct labor, including payroll taxes (subject to statutory wage caps) and supplemental benefits; plus
 - 26.2.3 Sales and personal property taxes, if any, required to be paid on materials not incorporated into such **Extra Work**; plus
 - 26.2.4 Reasonable rental value of Contractor-owned (or Subcontractor-owned, as applicable), necessary plant and equipment other than Small Tools, plus fuel/energy costs. Except for fuel costs for pick-up trucks which shall be reimbursed based on a consumption of five (5) gallons per shift, fuel costs shall be reimbursed based on actual costs or, in the absence of auditable documentation, the following fuel consumption formula per operating hour: (.035) x (HP rating) x (Fuel cost/gallon). Reasonable rental value is defined as the lower of either seventy-five percent of the monthly prorated rental rates established in "The AED Green Book, Rental Rates and Specifications for Construction Equipment" published by Equipment Watch (the "Green Book"), or seventy-five percent of the monthly prorated rental rates established in the "Rental Rate Blue Book for Construction Equipment" published by Equipment Watch (the "Blue Book") (the applicable Blue Book rate being for rental only without the addition of any operational costs listed in the Blue Book). The reasonable rental value is deemed to be inclusive of all operating costs except for fuel/energy consumption and equipment operator's wages/costs. For multiple shift utilization, reimbursement shall be calculated as follows: first shift shall be seventy-five (75%) percent of such rental rates; second shift shall be sixty (60%) percent of the first shift rate; and third shift shall be forty (40%) percent of the first shift rate. Equipment on standby shall be reimbursed at one-third (1/3) the prorated monthly rental rate. Contractor-owned (or Subcontractor-owned, as applicable) equipment includes equipment from rental companies affiliated with or controlled by the Contractor (or Subcontractor, as applicable), as determined by the Commissioner. In establishing cost reimbursement for nonoperating Contractor-owned (or Subcontractor-owned, as applicable) equipment (scaffolding, sheeting systems, road plates, etc.), the City may restrict reimbursement to a purchasesalvage/life cycle basis if less than the computed rental costs; plus
 - 26.2.5 Necessary installation and dismantling of such plant and equipment, including transportation to and from the **Site**, if any, provided that, in the case of non-**Contractor**-owned (or non-**Subcontractor**-owned, as applicable) equipment rented from a third party, the cost of installation and dismantling are not allowable if such costs are included in the rental rate; plus
 - 26.2.6 Necessary fees charged by governmental entities; plus
 - 26.2.7 Necessary construction-related service fees charged by non-governmental entities, such as landfill tipping fees; plus

- 26.2.8 Reasonable rental costs of non-**Contractor**-owned (or non-**Subcontractor**-owned, as applicable) necessary plant and equipment other than **Small Tools**, plus fuel/energy costs. Except for fuel costs for pick-up trucks which shall be reimbursed based on a consumption of five (5) gallons per shift, fuel costs shall be reimbursed based on actual costs or, in the absence of auditable documentation, the following fuel consumption formula per hour of operation: (.035) x (HP rating) x (Fuel cost/gallon). In lieu of renting, the **City** reserves the right to direct the purchase of non-operating equipment (scaffolding, sheeting systems, road plates, etc.), with payment on a purchase-salvage/life cycle basis, if less than the projected rental costs; plus
- Workers' Compensation Insurance, and any insurance coverage expressly required by the **City** for the performance of the **Extra Work** which is different than the types of insurance required by Article 22 and Schedule A of the General Conditions. The cost of Workers' Compensation Insurance is subject to applicable payroll limitation caps and shall be based upon the carrier's Manual Rate for such insurance derived from the applicable class Loss Cost ("LC") and carrier's Lost Cost Multiplier ("LCM") approved by the New York State Department of Financial Services, and with the exception of experience rating, rate modifiers as promulgated by the New York Compensation Insurance Rating Board ("NYCIRB"); plus
- 26.2.10 Additional costs incurred as a result of the **Extra Work** for performance and payment bonds; plus
- 26.2.11 Twelve percent (12%) percent of the total of items in Articles 26.2.1 through 26.2.5 as compensation for overhead, except that no percentage for overhead will be allowed on **Payroll Taxes** or on the premium portion of overtime pay or on sales and personal property taxes. Overhead shall include without limitation, all costs and expenses in connection with administration, management superintendence, small tools, and insurance required by Schedule A of the General Conditions other than Workers' Compensation Insurance; plus
- 26.2.12 Ten (10%) percent of the total of items in Articles 26.2.1 through 26.2.5, plus the items in Article 26.2.11, as compensation for profit, except that no percentage for profit will be allowed on **Payroll Taxes** or on the premium portion of overtime pay or on sales and personal property taxes; plus
- 26.2.13 Five (5%) percent of the total of items in Articles 26.2.6 through 26.2.10 as compensation for overhead and profit.
- 26.3 Where the **Extra Work** is performed in whole or in part by other than the **Contractor's** own forces pursuant to Article 26.2, the **Contractor** shall be paid, subject to pre-audit by the **Engineering Audit Officer**, the cost of such **Work** computed in accordance with Article 26.2 above, plus an additional allowance of five (5%) percent to cover the **Contractor's** overhead and profit.
- 26.4 Where a change is ordered, involving both **Extra Work** and omitted or reduced **Contract Work**, the **Contract** price shall be adjusted, subject to pre-audit by the **EAO**, in an amount based on the difference between the cost of such **Extra Work** and of the omitted or reduced **Work**.
- 26.5 Where the **Contractor** and the **Commissioner** can agree upon a fixed price for **Extra Work** in accordance with Article 25.3.2 or another method of payment for **Extra Work** in accordance with Article 25.3.4, or for **Extra Work** ordered in connection with omitted **Work**, such method, subject to pre-audit by the **EAO**, may, at the option of the **Commissioner**, be substituted for the cost plus a percentage method provided in Article 26.2; provided, however, that if the **Extra Work** is performed by a **Subcontractor**, the **Contractor** shall not be entitled to receive more than an additional allowance of five (5%) percent for overhead and profit over

ARTICLE 27. RESOLUTION OF DISPUTES

- 27.1 All disputes between the **City** and the **Contractor** of the kind delineated in this Article 27.1 that arise under, or by virtue of, this **Contract** shall be finally resolved in accordance with the provisions of this Article 27 and the **PPB** Rules. This procedure for resolving all disputes of the kind delineated herein shall be the exclusive means of resolving any such disputes.
 - 27.1.1 This Article 27 shall not apply to disputes concerning matters dealt with in other sections of the **PPB** Rules, or to disputes involving patents, copyrights, trademarks, or trade secrets (as interpreted by the courts of New York State) relating to proprietary rights in computer software.
 - 27.1.2 This Article 27 shall apply only to disputes about the scope of **Work** delineated by the **Contract**, the interpretation of **Contract** documents, the amount to be paid for **Extra Work** or disputed work performed in connection with the **Contract**, the conformity of the **Contractor's Work** to the **Contract**, and the acceptability and quality of the **Contractor's Work**; such disputes arise when the **Engineer**, **Resident Engineer**, **Engineering Audit Officer**, or other designee of the **Commissioner** makes a determination with which the **Contractor** disagrees.
- 27.2 All determinations required by this Article 27 shall be made in writing clearly stated, with a reasoned explanation for the determination based on the information and evidence presented to the party making the determination. Failure to make such determination within the time required by this Article 27 shall be deemed a non-determination without prejudice that will allow application to the next level.
- 27.3 During such time as any dispute is being presented, heard, and considered pursuant to this Article 27, the **Contract** terms shall remain in force and the **Contractor** shall continue to perform **Work** as directed by the **ACCO** or the **Engineer**. Failure of the **Contractor** to continue **Work** as directed shall constitute a waiver by the **Contractor** of its claim.
 - 27.4 Presentation of Disputes to Commissioner.

Notice of Dispute and Agency Response. The Contractor shall present its dispute in writing ("Notice of Dispute") to the Commissioner within thirty (30) Days of receiving written notice of the determination or action that is the subject of the dispute. This notice requirement shall not be read to replace any other notice requirements contained in the Contract. The Notice of Dispute shall include all the facts, evidence, documents, or other basis upon which the Contractor relies in support of its position, as well as a detailed computation demonstrating how any amount of money claimed by the Contractor in the dispute was arrived at. Within thirty (30) Days after receipt of the detailed written submission comprising the complete Notice of Dispute, the Engineer, Resident Engineer, Engineering Audit Officer, or other designee of the Commissioner shall submit to the Commissioner all materials he or she deems pertinent to the dispute. Following initial submissions to the Commissioner, either party may demand of the other the production of any document or other material the demanding party believes may be relevant to the dispute. The requested party shall produce all relevant materials that are not otherwise protected by a legal privilege recognized by the courts of New York State. Any question of relevancy shall be determined by the Commissioner whose decision shall be final. Willful failure of the Contractor to produce any requested material whose relevancy the Contractor has not disputed, or whose relevancy has been affirmatively determined, shall constitute a waiver by the **Contractor** of its claim.

- 27.4.1 **Commissioner** Inquiry. The **Commissioner** shall examine the material and may, in his or her discretion, convene an informal conference with the **Contractor**, the **ACCO**, and the **Engineer**, **Resident Engineer**, **Engineering Audit Officer**, or other designee of the **Commissioner** to resolve the issue by mutual consent prior to reaching a determination. The **Commissioner** may seek such technical or other expertise as he or she shall deem appropriate, including the use of neutral mediators, and require any such additional material from either or both parties as he or she deems fit. The **Commissioner's** ability to render, and the effect of, a decision hereunder shall not be impaired by any negotiations in connection with the dispute presented, whether or not the **Commissioner** participated therein. The **Commissioner** may or, at the request of any party to the dispute, shall compel the participation of any **Other Contractor** with a contract related to the **Work** of this **Contract**, and that **Contractor** shall be bound by the decision of the **Commissioner**. Any **Other Contractor** thus brought into the dispute resolution proceeding shall have the same rights and obligations under this Article 27 as the **Contractor** initiating the dispute.
- 27.4.2 **Commissioner** Determination. Within thirty (30) **Days** after the receipt of all materials and information, or such longer time as may be agreed to by the parties, the **Commissioner** shall make his or her determination and shall deliver or send a copy of such determination to the **Contractor**, the **ACCO**, and **Engineer**, **Resident Engineer**, **Engineering Audit Officer**, or other designee of the **Commissioner**, as applicable, together with a statement concerning how the decision may be appealed.
- 27.4.3 Finality of **Commissioner's** Decision. The **Commissioner's** decision shall be final and binding on all parties, unless presented to the Contract Dispute Resolution Board pursuant to this Article 27. The **City** may not take a petition to the Contract Dispute Resolution Board. However, should the **Contractor** take such a petition, the **City** may seek, and the Contract Dispute Resolution Board may render, a determination less favorable to the **Contractor** and more favorable to the **City** than the decision of the **Commissioner**.
- 27.5 Presentation of Dispute to the **Comptroller**. Before any dispute may be brought by the **Contractor** to the Contract Dispute Resolution Board, the **Contractor** must first present its claim to the **Comptroller** for his or her review, investigation, and possible adjustment.
 - 27.5.1 Time, Form, and Content of Notice. Within thirty (30) **Days** of its receipt of a decision by the **Commissioner**, the **Contractor** shall submit to the **Comptroller** and to the **Commissioner** a Notice of Claim regarding its dispute with the **Agency**. The Notice of Claim shall consist of (i) a brief written statement of the substance of the dispute, the amount of money, if any, claimed and the reason(s) the **Contractor** contends the disputewas wrongly decided by the **Commissioner**; (ii) a copy of the written decision of the **Commissioner**; and (iii) a copy of all materials submitted by the **Contractor** to the **Agency**, including the Notice of Dispute. The **Contractor** may not present to the **Comptroller** any material not presented to the **Commissioner**, except at the request of the **Comptroller**.

- 27.5.2 Response. Within thirty (30) **Days** of receipt of the Notice of Claim, the **Agency** shall make available to the **Comptroller** a copy of all material submitted by the **Agency** to the **Commissioner** in connection with the dispute. The **Agency** may not present to the **Comptroller** any material not presented to the **Commissioner** except at the request of the **Comptroller**.
- 27.5.3 **Comptroller** Investigation. The **Comptroller** may investigate the claim in dispute and, in the course of such investigation, may exercise all powers provided in Sections 7-201 and 7-203 of the Administrative Code. In addition, the **Comptroller** may demand of either party, and such party shall provide, whatever additional material the **Comptroller** deems pertinent to the claim, including original business records of the **Contractor**. Willful failure of the **Contractor** to produce within fifteen (15) **Days** any material requested by the **Comptroller** shall constitute a waiver by the **Contractor** of its claim. The **Comptroller** may also schedule an informal conference to be attended by the **Contractor**, **Agency** representatives, and any other personnel desired by the **Comptroller**.
- 27.5.4 Opportunity of **Comptroller** to Compromise or Adjust Claim. The **Comptroller** shall have forty-five (45) **Days** from his or her receipt of all materials referred to in Article 27.5.3 to investigate the disputed claim. The period for investigation and compromise may be further extended by agreement between the **Contractor** and the **Comptroller**, to a maximum of ninety (90) **Days** from the **Comptroller's** receipt of all materials. The **Contractor** may not present its petition to the Contract Dispute Resolution Board until the period for investigation and compromise delineated in this Article 27.5.4 has expired. In compromising or adjusting any claim hereunder, the **Comptroller** may not revise or disregard the terms of the **Contract** between the parties.
- 27.6 Contract Dispute Resolution Board. There shall be a Contract Dispute Resolution Board composed of:
 - 27.6.1 The chief administrative law judge of the Office of Administrative Trials and Hearings (OATH) or his/her designated OATH administrative law judge, who shall act as chairperson, and may adopt operational procedures and issue such orders consistent with this Article 27 as may be necessary in the execution of the Contract Dispute Resolution Board's functions, including, but not limited to, granting extensions of time to present or respond to submissions;
 - 27.6.2 The **CCPO** or his/her designee; any designee shall have the requisitebackground to consider and resolve the merits of the dispute and shall not have participated personally and substantially in the particular matter that is the subject of the dispute orreport to anyone who so participated; and
 - A person with appropriate expertise who is not an employee of the **City**. This person shall be selected by the presiding administrative law judge from a prequalified panel of individuals, established and administered by OATH with appropriate background to act as decision-makers in a dispute. Such individual may not have a contract or dispute with the **City** or be an officer or employee of any company or organization that does, or regularly represents persons, companies, or organizations having disputes with the **City**.
- 27.7 Petition to the Contract Dispute Resolution Board. In the event the claim has not been settled or adjusted by the **Comptroller** within the period provided in this Article 27, the **Contractor**, within thirty (30) **Days** thereafter, may petition the Contract Dispute Resolution Board to review the

Commissioner's determination.

- 27.7.1 Form and Content of Petition by Contractor. The Contractor shall present its dispute to the Contract Dispute Resolution Board in the form of a petition, which shall include (i) a brief written statement of the substance of the dispute, the amount of money, if any, claimed, and the reason(s) the Contractor contends the dispute was wrongly decided by the Commissioner; (ii) a copy of the written Decision of the Commissioner, (iii) copies of all materials submitted by the Contractor to the Agency; (iv) a copy of thewritten decision of the Comptroller, if any, and (v) copies of all correspondence with, or written material submitted by the Contractor, to the Comptroller. The Contractor shall concurrently submit four (4) complete sets of the Petition: one set to the City Corporation Counsel (Attn: Commercial and Real Estate Litigation Division) and three (3) sets to the Contract Dispute Resolution Board at OATH's offices with proof of service on the City Corporation Counsel. In addition, the Contractor shall submit a copy of the written statement of the substance of the dispute, cited in (i) above, to both the Commissioner and the Comptroller.
- 27.7.2 **Agency** Response. Within thirty (30) **Days** of its receipt of the Petition by the **City** Corporation Counsel, the **Agency** shall respond to the brief written statement of the **Contractor** and make available to the Contract Dispute Resolution Board all material it submitted to the **Commissioner** and **Comptroller**. Three (3) complete copies of the **Agency** response shall be provided to the Contract Dispute Resolution Board and one to the **Contractor**. Extensions of time for submittal of the **Agency** response shall be given as necessary upon a showing of good cause or, upon consent of the parties, for an initial period of up to thirty (30) Days.
- 27.7.3 Further Proceedings. The Contract Dispute Resolution Board shall permit the Contractor to present its case by submission of memoranda, briefs, and oral argument. The Contract Dispute Resolution Board shall also permit the Agency to present its case in response to the Contractor by submission of memoranda, briefs, and oral argument. If requested by the City Corporation Counsel, the Comptroller shall provide reasonable assistance in the preparation of the Agency's case. Neither the Contractor nor the Agency may support its case with any documentation or other material that was not considered by the Comptroller, unless requested by the Contract Dispute Resolution Board. The Contract Dispute Resolution Board, in its discretion, may seek such technical or other expert advice as it shall deem appropriate and may seek, on its own or upon application of a party, any such additional material from any party as it deems fit. The Contract Dispute Resolution Board, in its discretion, may combine more than one dispute between the parties for concurrent resolution.
- 27.7.4 Contract Dispute Resolution Board Determination. Within forty-five (45) **Days** of the conclusion of all written submissions and oral arguments, the Contract Dispute Resolution Board shall render a written decision resolving the dispute. In an unusually complex case, the Contract Dispute Resolution Board may render its decision in a longer period, not to exceed ninety (90) **Days**, and shall so advise the parties at the commencement of this period. The Contract Dispute Resolution Board's decision must be consistent with the terms of the **Contract**. Decisions of the Contract Dispute Resolution Board shall only resolve matters before the Contract Dispute Resolution Board and shall not have precedential effect with respect to matters not before the Contract Dispute Resolution Board.
- 27.7.5 Notification of Contract Dispute Resolution Board Decision. The Contract Dispute Resolution Board shall send a copy of its decision to the **Contractor**, the **ACCO**, the Engineer, the **Comptroller**, the **City** Corporation Counsel, the CCPO, and the **PPB**. A decision in favor of the **Contractor** shall be subject to the prompt payment provisions of the **PPB** Rules. The

Required Payment Date shall be thirty (30) Days after the date the parties are formally notified of the Contract Dispute Resolution Board's decision.

- 27.7.6 Finality of Contract Dispute Resolution Board Decision. The Contract Dispute Resolution Board's decision shall be final and binding on all parties. Any party may seek review of the Contract Dispute Resolution Board's decision solely in the form of a challenge, filed within four (4) months of the date of the Contract Dispute Resolution Board's decision, in a court of competent jurisdiction of the State of New York, County of New York pursuant to Article 78 of the Civil Practice Law and Rules. Such review by the court shall be limited to the question of whether or not the Contract Dispute Resolution Board's decision was made in violation of lawful procedure, was affected by an error of **Law**, or was arbitrary and capricious or an abuse of discretion. No evidence or information shall be introduced or relied upon in such proceeding that was not presented to the Contract Dispute Resolution Board in accordance with this Article 27.
- Any termination, cancellation, or alleged breach of the **Contract** prior to or during the pendency of any proceedings pursuant to this Article 27 shall not affect or impair the ability of the **Commissioner** or Contract Dispute Resolution Board to make a binding and final decision pursuant to this Article 27.

ARTICLE 28. RECORD KEEPING FOR EXTRA OR DISPUTED WORK OR WORK ON ATIME & MATERIALS BASIS

- 28.1 While the **Contractor** or any of its **Subcontractors** is performing **Work** on a time and material basis or **Extra Work** on a time and material basis ordered by the **Commissioner** under Article 25, or where the **Contractor** believes that it or any of its **Subcontractors** is performing **Extra Work** but a final determination by **Agency** has not been made, or the **Contractor** or any of its **Subcontractors** is performing disputed **Work** (whether on or off the **Site**), or complying with a determination or order under protest in accordance with Articles 11, 27, and 30, in each such case the **Contractor** shall furnish the **Resident Engineer** daily with three (3) copies of written statements signed by the **Contractor's** representative at the **Site** showing:
 - 28.1.1 The name, trade, and number of each worker employed on such **Work** or engaged in complying with such determination or order, the number of hours employed, and the character of the **Work** each is doing; and
 - 28.1.2 The nature and quantity of any materials, plant and equipment furnished or used in connection with the performance of such **Work** or compliance with such determination or order, and from whom purchased or rented.
- 28.2 A copy of such statement will be countersigned by the **Resident Engineer**, noting thereon any items not agreed to or questioned, and will be returned to the **Contractor** within two (2) **Days** after submission.
- 28.3 The **Contractor** and its **Subcontractors**, when required by the **Commissioner**, or the **Comptroller**, shall also produce for inspection, at the office of the **Contractor** or **Subcontractor**, any and all of its books, bid documents, financial statements, vouchers, records, daily job diaries and reports, and cancelled checks, and any other documents relating to showing the nature and quantity of the labor, materials, plant and equipment actually used in the performance of such **Work**, or in complying with such determination or order, and the amounts expended therefor, and shall permit the **Commissioner** and the

Comptroller to make such extracts therefrom, or copies thereof, as they or either of them may desire.

- 28.4 In connection with the examination provided for herein, the **Commissioner**, upon demand therefor, will produce for inspection by the **Contractor** such records as the **Agency** may have withrespect to such **Extra Work** or disputed **Work** performed under protest pursuant to order of the **Commissioner**, except those records and reports which may have been prepared for the purpose of determining the accuracy and validity of the **Contractor's** claim.
- 28.5 Failure to comply strictly with these requirements shall constitute a waiver of any claim for extra compensation or damages on account of the performance of such **Work** or compliance with such determination or order.

ARTICLE 29. OMITTED WORK

- 29.1 If any **Contract Work** in a lump sum **Contract**, or if any part of a lump sum item in a unit price, lump sum, or percentage-bid **Contract** is omitted by the **Commissioner** pursuant to Article 33, the **Contract** price, subject to audit by the EAO, shall be reduced by a pro rata portion of the lump sum bid amount based upon the percent of **Work** omitted subject to Article 29.4. For the purpose of determining the pro rata portion of the lump sum bid amount, the bid breakdown submitted in accordance with Article 41 shall be considered, but shall not be the determining factor.
- 29.2 If the whole of a lump sum item or units of any other item is so omitted by the **Commissioner** in a unit price, lump sum, or percentage-bid **Contract**, then no payment will be made therefor except as provided in Article 29.4.
- 29.3 For units that have been ordered but are only partially completed, the unit price shall be reduced by a pro rata portion of the unit price bid based upon the percentage of **Work** omitted subject to Article 29.4.
- 29.4 In the event the **Contractor**, with respect to any omitted **Work**, has purchased any non-cancelable material and/or equipment that is not capable of use except in the performance of this **Contract** and has been specifically fabricated for the sole purpose of this **Contract**, but not yet incorporated into the **Work**, the **Contractor** shall be paid for such material and/or equipment in accordance with Article 64.2.1(b); provided, however, such payment is contingent upon the **Contractor's** delivery of such material and/or equipment in acceptable condition to a location designated by the **City**.
- 29.5 The **Contractor** agrees to make no claim for damages or for loss of overhead and profit with regard to any omitted **Work**.

ARTICLE 30. NOTICE AND DOCUMENTATION OF COSTS AND DAMAGES; PRODUCTION OF FINANCIAL RECORDS

30.1 If the **Contractor** shall claim to be sustaining damages by reason of any act or omission of the **City** or its agents, it shall submit to the **Commissioner** within forty-five (45) **Days** from the time such damages are first incurred, and every thirty (30) **Days** thereafter to the extent additional damages are being incurred for the same condition, verified statements of the details and the amounts of such damages, together with documentary evidence of such damages. The **Contractor** may submit any of the above statements within such additional time as may be granted by the **Commissioner** in writing upon written request therefor. Failure of the **Commissioner** to respond in writing to a written request for additional time within thirty (30) **Days** shall be deemed a denial of the request. On failure of the **Contractor** to strictly comply with

the foregoing provisions, such claims shall be deemed waived and no right to recover on such claims shall exist. Damages that the **Contractor** may claim in any action or dispute resolution procedure arising under or by reason of this **Contract** shall not be different from or in excess of the statements and documentation made pursuant to this Article 30. This Article 30.1 does not apply to claims submitted to the **Commissioner** pursuant to Article 11 or to claims disputing a determination under Article 27.

- 30.2 In addition to the foregoing statements, the **Contractor** shall, upon notice from the **Commissioner**, produce for examination at the **Contractor's** office, by the **Engineer**, **Architect** or **Project Manager**, all of its books of account, bills, invoices, payrolls, subcontracts, time books, daily reports, bank deposit books, bank statements, check books, and cancelled checks, showing all of its acts and transactions in connection with or relating to or arising by reason of this **Contract**, and submit itself and persons in its employment, for examination under oath by any person designated by the **Commissioner** or **Comptroller** to investigate claims made or disputes against the **City** under this **Contract**. At such examination, a duly authorized representative of the **Contractor** may be present.
- 30.3 In addition to the statements required under Article 28 and this Article 30, the **Contractor** and/or its **Subcontractor** shall, within thirty (30) **Days** upon notice from the **Commissioner** or **Comptroller**, produce for examination at the **Contractor's** and/or **Subcontractor's** office, by a representative of either the **Commissioner** or **Comptroller**, all of its books of account, bid documents, financial statements, accountant workpapers, bills, invoices, payrolls, subcontracts, time books, daily reports, bank deposit books, bank statements, check books, and cancelled checks, showing all of its acts and transactions in connection with or relating to or arising by reason of this **Contract**. Further, the **Contractor** and/or its **Subcontractor** shall submit any person in its employment, for examination under oath by any person designated by the **Commissioner** or **Comptroller** to investigate claims made or disputes against the **City** under this **Contract**. At such examination, a duly authorized representative of the **Contractor** may be present.
- 30.4 Unless the information and examination required under Article 30.3 is provided by the Contractor and/or its Subcontractor upon thirty (30) Days' notice from the Commissioner or Comptroller, or upon the Commissioner's or Comptroller's written authorization to extend the time to comply, the City shall be released from all claims arising under, relating to or by reason of this Contract, except for sums certified by the Commissioner to be due under the provisions of this Contract. It is further stipulated and agreed that no person has the power to waive any of the foregoing provisions and that in any action or dispute resolution procedure against the City to recover any sum in excess of the sums certified by the Commissioner to be due under or by reason of this Contract, the Contractor must allege in its complaint and prove, at trial or during such dispute resolution procedure, compliance with the provisions of this Article 30.
- 30.5 In addition, after the commencement of any action or dispute resolution procedure by the **Contractor** arising under or by reason of this **Contract**, the **City** shall have the right to require the **Contractor** to produce for examination under oath, up until the trial of the action or hearing before the Contract Dispute Resolution Board, the books and documents described in Article 30.3 and submit itself and all persons in its employ for examination under oath. If this Article 30 is not complied with as required, then the **Contractor** hereby consents to the dismissal of the action or dispute resolution procedure.

CHAPTER VII: POWERS OF THE RESIDENT ENGINEER, THE ENGINEER ORARCHITECT AND THE COMMISSIONER

ARTICLE 31. THE RESIDENT ENGINEER

31.1 The **Resident Engineer** shall have the power to inspect, supervise, and control the performance

of the **Work**, subject to review by the **Commissioner**. The **Resident Engineer** shall not, however, have the power to issue an **Extra Work** order, except as specifically designated in writing bythe **Commissioner**.

ARTICLE 32. THE ENGINEER OR ARCHITECT OR PROJECT MANAGER

- 32.1 The **Engineer** or **Architect** or **Project Manager**, in addition to those matters elsewhere herein delegated to the **Engineer** and expressly made subject to his/her determination, direction or approval, shall have the power, subject to review by the **Commissioner**:
 - 32.1.1 To determine the amount, quality, and location of the **Work** to be paid for hereunder; and
 - 32.1.2 To determine all questions in relation to the **Work**, to interpret the **Contract Drawings**, **Specifications**, and **Addenda**, and to resolve all patent inconsistencies or ambiguities therein; and
 - 32.1.3 To determine how the **Work** of this **Contract** shall be coordinated with **Work** of **Other Contractors** engaged simultaneously on this **Project**, including the power to suspend any part of the **Work**, but not the whole thereof; and
 - 32.1.4 To make minor changes in the **Work** as he/she deems necessary, provided such changes do not result in a net change in the cost to the **City** or to the **Contractor** of the **Work** to be done under the **Contract**; and
 - 32.1.5 To amplify the **Contract Drawings**, add explanatory information and furnish additional **Specifications** and drawings, consistent with this **Contract**.
- 32.2 The foregoing enumeration shall not imply any limitation upon the power of the **Engineer** or **Architect** or **Project Manager**, for it is the intent of this **Contract** that all of the **Work** shall generally be subject to his/her determination, direction, and approval, except where the determination, direction or approval of someone other than the **Engineer** or **Architect** or **Project Manager** is expressly called for herein.
- 32.3 The **Engineer** or **Architect** or **Project Manager** shall not, however, have the power to issue an **Extra Work** order, except as specifically designated in writing by the **Commissioner**.

ARTICLE 33. THE COMMISSIONER

- 33.1 The **Commissioner**, in addition to those matters elsewhere herein expressly made subject to his/her determination, direction or approval, shall have the power:
 - 33.1.1 To review and make determinations on any and all questions in relation to this **Contract** and its performance; and
 - 33.1.2 To modify or change this **Contract** so as to require the performance of **Extra Work** (subject, however, to the limitations specified in Article 25) or the omission of **Contract Work**; and
 - 33.1.3 To suspend the whole or any part of the **Work** whenever in his/her judgment such suspension is required:

- 33.1.3(a) In the interest of the City generally; or
- 33.1.3(b) To coordinate the **Work** of the various contractors engaged on this **Project** pursuant to the provisions of Article 12; or
- 33.1.3(c) To expedite the completion of the entire **Project** even though the completion of this particular **Contract** may thereby be delayed.

ARTICLE 34. NO ESTOPPEL

- 34.1 Neither the **City** nor any **Agency**, official, agent or employee thereof, shall be bound, precluded or estopped by any determination, decision, approval, order, letter, payment or certificate made or given under or in connection with this **Contract** by the **City**, the **Commissioner**, the **Engineer**, the **Resident Engineer**, or any other official, agent or employee of the **City**, either before or after the final completion and acceptance of the **Work** and payment therefor:
 - 34.1.1 From showing the true and correct classification, amount, quality or character of the **Work** actually done; or that any such determination, decision, order, letter, payment or certificate was untrue, incorrect or improperly made in any particular, or that the **Work**, or any part thereof, does not in fact conform to the requirements of this **Contract**; and
 - 34.1.2 From demanding and recovering from the **Contractor** any overpayment made to it, or such damages as the **City** may sustain by reason of the **Contractor's** failure to perform each and every part of its **Contract**.

CHAPTER VIII: LABOR PROVISIONS

ARTICLE 35. EMPLOYEES

- 35.1 The **Contractor** and its **Subcontractors** shall not employ on the **Work**:
 - 35.1.1 Anyone who is not competent, faithful and skilled in the **Work** for which he/she shall be employed; and whenever the **Commissioner** shall inform the **Contractor**, in writing, that any employee is, in his/her opinion, incompetent, unfaithful or disobedient, that employee shall be discharged from the **Work** forthwith, and shall not again be employed upon it; or
 - 35.1.2 Any labor, materials or means whose employment, or utilization during the course of this **Contract**, may tend to or in any way cause or result in strikes, work stoppages, delays, suspension of **Work** or similar troubles by workers employed by the **Contractor** or its **Subcontractors**, or by any of the trades working in or about the buildings and premises where **Work** is being performed under this **Contract**, or by **Other Contractors** or their **Subcontractors** pursuant to other contracts, or on any other building or premises owned or operated by the **City**, its **Agencies**, departments, boards or authorities. Any violation by the **Contractor** of this requirement may, upon certification of the **Commissioner**, be considered as proper and sufficient cause for declaring the **Contractor** to be in default, and for the **City** to take action against it as set forth in Chapter X of this **Contract**, or such other article of this **Contract** as the Commissioner may deem proper; or

- 35.1.3 In accordance with Section 220.3-e of the Labor Law of the State of New York (hereinafter "Labor Law"), the **Contractor** and its **Subcontractors** shall not employ on the **Work** any apprentice, unless he/she is a registered individual, under a bona fide program registered with the New York State Department of Labor. The allowable ratio of apprentices to journey-level workers in any craft classification shall not be greater than the ratio permitted to the **Contractor** as to its work force on any job under the registered program. Any employee listed on a payroll at an apprentice wage rate, who is not registered as above, shall be paid the wage rate determined by the **Comptroller** of the **City** for the classification of **Work** actually performed. The **Contractor** or **Subcontractor** will be required to furnish written evidence of the registration of its program and apprentices as well as all the appropriate ratios and wage rates, for the area of the construction prior to using any apprentices on the **Contract Work**.
- 35.2 If the total cost of the **Work** under this **Contract** is at least two hundred fifty thousand (\$250,000) dollars, all laborers, workers, and mechanics employed in the performance of the **Contract** on the public work site, either by the **Contractor**, **Subcontractor** or other person doing or contracting to do the whole or a part of the **Work** contemplated by the **Contract**, shall be certified prior to performing any **Work** as having successfully completed a course in construction safety and health approved by the United States Department of Labor's Occupational Safety and Health Administration that is at least ten (10) hours in duration.
- 35.3 In accordance with Local Law Nos. 30-2012 and 33-2012, codified at sections 6-132 and 12-113 of the Administrative Code, respectively,
 - 35.3.1 The **Contractor** shall not take an adverse personnel action with respect to an officer or employee in retaliation for such officer or employee making a report of information concerning conduct which such officer or employee knows or reasonably believes to involve corruption, criminal activity, conflict of interest, gross mismanagement or abuse of authority by any officer or employee relating to this **Contract** to (a) the Commissioner of the Department of Investigation, (b) a member of the New York City Council, the Public Advocate, or the **Comptroller**, or (c) the **CCPO**, **ACCO**, **Agency** head, or **Commissioner**.
 - 35.3.2 If any of the **Contractor**'s officers or employees believes that he or she has been the subject of an adverse personnel action in violation of Article 35.3.1, he or she shall be entitled to bring a cause of action against the **Contractor** to recover all relief necessary to make him or her whole. Such relief may include but is not limited to: (a) an injunction to restrain continued retaliation, (b) reinstatement to the position such employee would have had but for the retaliation or to an equivalent position, (c) reinstatement of full fringe benefits and seniority rights, (d) payment of two times back pay, plus interest, and (e) compensation for any special damages sustained as a result of the retaliation, including litigation costs and reasonable attorney's fees.
 - 35.3.3 The **Contractor** shall post a notice provided by the **City** in a prominent and accessible place on any site where work pursuant to the **Contract** is performed that contains information about:
 - 35.3.3(a) how its employees can report to the New York City Department of Investigation allegations of fraud, false claims, criminality or corruption arising out of or in connection with the **Contract**; and
 - 35.3.3(b) the rights and remedies afforded to its employees under Administrative Code sections 7-805 (the New York City False Claims Act) and 12-113 (the Whistleblower Protection Expansion Act) for lawful acts taken in connection withthe

reporting of allegations of fraud, false claims, criminality or corruption in connection with the Contract.

- 35.3.4 For the purposes of this Article 35.3, "adverse personnel action" includes dismissal, demotion, suspension, disciplinary action, negative performance evaluation, any action resulting in loss of staff, office space, equipment or other benefit, failure to appoint, failure to promote, or any transfer or assignment or failure to transfer or assign against the wishes of the affected officer or employee.
- 35.3.5 This Article 35.3 is applicable to all of the Contractor's Subcontractors having subcontracts with a value in excess of \$100,000; accordingly, the Contractor shall include this rider in all subcontracts with a value a value in excess of \$100,000.
- 35.4 Article 35.3 is not applicable to this **Contract** if it is valued at \$100,000 or less. Articles 35.3.1, 35.3.2, 35.3.4, and 35.3.5 are not applicable to this Contract if it was solicited pursuant to a finding of an emergency.
 - 35.5 Paid Sick Leave Law.
 - 35.5.1 Introduction and General Provisions.
 - 35.5.1(a) The Earned Sick Time Act, also known as the Paid Sick Leave Law ("PSLL"), requires covered employees who annually perform more than 80 hours of work in New York City to be provided with paid sick time². Contractors of the Cityor of other governmental entities may be required to provide sick time pursuant to the PSLL.
 - 35.5.1(b) The PSLL became effective on April 1, 2014, and is codified at Title20, Chapter 8, of the New York City Administrative Code. It is administered by the City's Department of Consumer Affairs ("DCA"); DCA's rules promulgated under the PSLL are codified at Chapter 7 of Title 6 of the Rules of the City of New York ("Rules").
 - 35.5.1(c) The Contractor agrees to comply in all respects with the PSLL and the Rules, and as amended, if applicable, in the performance of this Contract. The Contractor further acknowledges that such compliance is a material term of this Contract and that failure to comply with the PSLL in performance of this Contract may result in its termination.
 - 35.5.1(d) The Contractor must notify the Agency Chief Contracting Officer of the **Agency** with whom it is contracting in writing within ten (10) days of receipt of a complaint (whether oral or written) regarding the PSLL involving the performance of this Contract. Additionally, the Contractor must cooperate with DCA's education efforts and must comply with DCA's subpoenas and other document demands as set forth in the PSLL and Rules.
 - 35.5.1(e) The PSLL is summarized below for the convenience of the **Contractor**. The Contractor is advised to review the PSLL and Rules in their entirety. On the

² Pursuant to the PSLL, if fewer than five employees work for the same employer, as determined pursuant to New York City Administrative Code § 20-912(g), such employer has the option of providing such employees uncompensated sick time.

website www.nyc.gov/PaidSickLeave there are links to the PSLL and the associated Rules as well as additional resources for employers, such as Frequently Asked Questions, timekeeping tools and model forms, and an event calendar of upcoming presentations and webinars at which the **Contractor** can get more information about how to comply with the PSLL. The **Contractor** acknowledges that it is responsible for compliance with the PSLL notwithstanding any inconsistent language contained herein.

35.5.2 Pursuant to the PSLL and the Rules: Applicability, Accrual, and Use.

35.5.2(a) An employee who works within the City of New York for more than eighty hours in any consecutive 12-month period designated by the employer as its "calendar year" pursuant to the PSLL ("Year") must be provided sick time. Employers must provide a minimum of one hour of sick time for every 30 hours worked by an employee and compensation for such sick time must be provided at the greater of the employee's regular hourly rate or the minimum wage. Employers are not required to provide more than 40 hours of sick time to an employee in any Year.

35.5.2(b) An employee has the right to determine how much sick time he or she will use, provided that employers may set a reasonable minimum increment for the use of sick time not to exceed four hours per **Day**. In addition, an employee may carry over up to 40 hours of unused sick time to the following Year, provided that no employer is required to allow the use of more than forty hours of sick time in a Year or carry over unused paid sick time if the employee is paid for such unused sick time and the employer provides the employee with at least the legally required amount of paid sick time for such employee for the immediately subsequent Year on the first **Day** of such Year.

35.5.2(c) An employee entitled to sick time pursuant to the PSLL may use sick time for any of the following:

- such employee's mental illness, physical illness, injury, or health condition or the care of such illness, injury, or condition or such employee's need for medical diagnosis or preventive medical care;
- ii. such employee's care of a family member (an employee's child, spouse, domestic partner, parent, sibling, grandchild or grandparent, or the child or parent of an employee's spouse or domestic partner) who has a mental illness, physical illness, injury or health condition or who has a need for medical diagnosis or preventive medical care;
- iii. closure of such employee's place of business by order of a public official due to a public health emergency; or
- iv. such employee's need to care for a child whose school or childcare providerhas been closed due to a public health emergency.

35.5.2(d) An employer must not require an employee, as a condition of taking sick time, to search for a replacement. However, an employer may require an employee to provide: reasonable notice of the need to use sick time; reasonable documentation that the use of sick time was needed for a reason above if for an absence of more than three consecutive work days; and/or written confirmation that an employee used sick time pursuant to the PSLL. However, an employer may not require documentation specifying the nature of a medical condition or otherwise require disclosure of the details of a medical condition as a condition of providing sick time and health information obtained solely due to an employee's use of sick time pursuant to the PSLL must be treated by the

employer as confidential.

- 35.5.2(e) If an employer chooses to impose any permissible discretionary requirement as a condition of using sick time, it must provide to all employees a written policy containing those requirements, using a delivery method that reasonably ensures that employees receive the policy. If such employer has not provided its written policy, it may not deny sick time to an employee because of non-compliance with such a policy.
- 35.5.2(f) Sick time to which an employee is entitled must be paid no later than the payday for the next regular payroll period beginning after the sick time was used.
- 35.5.3 Exemptions and Exceptions. Notwithstanding the above, the PSLL does not apply to any of the following:
 - 35.5.3(a) an independent contractor who does not meet the definition of employee under section 190(2) of the New York State Labor Law;
 - 35.5.3(b) an employee covered by a valid collective bargaining agreement in effect on April 1, 2014, until the termination of such agreement;
 - 35.5.3(c) an employee in the construction or grocery industry covered by a valid collective bargaining agreement if the provisions of the PSLL are expressly waivedin such collective bargaining agreement;
 - 35.5.3(d) an employee covered by another valid collective bargaining agreement if such provisions are expressly waived in such agreement and such agreement provides a benefit comparable to that provided by the PSLL for such employee;
 - 35.5.3(e) an audiologist, occupational therapist, physical therapist, or speech language pathologist who is licensed by the New York State Department of Education and who calls in for work assignments at will, determines his or her own schedule, has the ability to reject or accept any assignment referred to him or her, and is paid an average hourly wage that is at least four times the federal minimum wage;
 - 35.5.3(f) an employee in a work study program under Section 2753 of Chapter 42 of the United States Code;
 - 35.5.3(g) an employee whose work is compensated by a qualified scholarship program as that term is defined in the Internal Revenue Code, Section 117 of Chapter 20 of the United States Code; or
 - 35.5.3(h) a participant in a Work Experience Program (WEP) under section 336-c of the New York State Social Services Law.
- 35.5.4 Retaliation Prohibited. An employer may not threaten or engage in retaliation against an employee for exercising or attempting in good faith to exercise any right provided by the PSLL. In addition, an employer may not interfere with any investigation, proceeding, or hearing pursuant to the PSLL.
- 35.5.5 Notice of Rights.
 - 35.5.5(a) An employer must provide its employees with written notice of their rights pursuant to the PSLL. Such notice must be in English and the primary language spoken

by an employee, provided that DCA has made available a translation into such language. Downloadable notices are available on DCA's website at http://www.nyc.gov/html/dca/html/law/PaidSickLeave.shtml.

35.5.5(b) Any person or entity that willfully violates these notice requirements is subject to a civil penalty in an amount not to exceed fifty dollars for each employee who was not given appropriate notice.

35.5.6 Records. An employer must retain records documenting its compliance with the PSLL for a period of at least three years, and must allow DCA to access such records in furtherance of an investigation related to an alleged violation of the PSLL.

35.5.7 Enforcement and Penalties.

35.5.7(a) Upon receiving a complaint alleging a violation of the PSLL, DCA has the right to investigate such complaint and attempt to resolve it through mediation. Within 30 **Days** of written notification of a complaint by DCA, or sooner in certain circumstances, the employer must provide DCA with a written response and such other information as DCA may request. If DCA believes that a violation of the PSLL has occurred, it has the right to issue a notice of violation to the employer.

35.5.7(b) DCA has the power to grant an employee or former employee all appropriate relief as set forth in New York City Administrative Code § 20-924(d). Such relief may include, among other remedies, treble damages for the wages that should have been paid, damages for unlawful retaliation, and damages and reinstatement for unlawful discharge. In addition, DCA may impose on an employer found to have violated the PSLL civil penalties not to exceed \$500 for a first violation, \$750 for a second violation within two years of the first violation, and

\$1,000 for each succeeding violation within two years of the previous violation.

35.5.8 More Generous Polices and Other Legal Requirements. Nothing in the PSLL is intended to discourage, prohibit, diminish, or impair the adoption or retention of a more generous sick time policy, or the obligation of an employer to comply with any contract, collective bargaining agreement, employment benefit plan or other agreement providing more generous sick time. The PSLL provides minimum requirements pertaining to sick time and does not preempt, limit or otherwise affect the applicability of any other law, regulation, rule, requirement, policy or standard that provides for greater accrual or use by employees of sick leave or time, whether paid or unpaid, or that extends other protections to employees. The PSLL may not be construed as creating or imposing any requirement in conflict with any federal or state law, rule or regulation.

35.6 HireNYC: Hiring and Reporting Requirements. This Article 35.6 applies to construction contracts of \$1,000,000 or more. The **Contractor** shall comply with the requirements of Articles 35.6.1-35.6.5 for all non-trades jobs (e.g., for an administrative position arising out of **Work** ant located in New York City). The **Contractor** shall reasonably cooperate with SBS and the **City** on specific outreach events, including "Hire-on-the-Spot" events, for the hiring of trades workers in connection with the **Work**. If provided elsewhere in this **Contract**, this **Contract** is subject to a project labor agreement.

35.6.1 Enrollment. The **Contractor** shall enroll with the HireNYC system, found at www.nyc.gov/sbs, within thirty (30) days after the registration of this **Contract** pursuant to Section 328 of the New York City Charter. The **Contractor** shall provide information about the business, designate a primary contact and say whether it intends to hire for any entry

to mid-level job opportunities arising from this **Contract** and located in New York City, and, if so, the approximate start date of the first hire.

35.6.2 Job Posting Requirements.

35.6.2(a) Once enrolled in HireNYC, the **Contractor** agrees to update the HireNYC portal with all entry to mid-level job opportunities arising from this **Contract** and located in New York City, if any, which shall be defined as jobs requiring no more than an associate degree, as provided by the New York State Department of Labor (see Column F of https://labor.ny.gov/stats/2012-2022- NYS- Employment-Prospects.xls). The information to be updated includes the types of entry and mid-level positions made available from the work arising from the **Contract** and located in New York City, the number of positions, the anticipated schedule of initiating the hiring process for these positions, and the contact information for the **Contractor's** representative charged with overseeing hiring. The **Contractor** must update the HireNYC portal with any hiring needs arising from the contract and located in New York City, and the requirements of the jobs to be filled, no less than three weeks prior to the intended first day of employment for each new position, except with the permission of SBS, not to be unreasonably withheld, and must also update the HireNYC portal as set forth below.

35.6.2(b) After enrollment through HireNYC and submission of relevant information, SBS will work with the **Contractor** to develop a recruitment plan which will outline the candidate screening process, and will provide clear instructions as to when, where, and how interviews will take place. HireNYC will screen applicants based on employer requirements and refer applicants whom it believes are qualified to the **Contractor** for interviews. The **Contractor** must interview referred applicants whom it believes are qualified.

35.6.2(c) After completing an interview of a candidate referred by HireNYC, the **Contractor** must provide feedback via the portal within twenty (20) business days to indicate which candidates were interviewed and hired, if any. In addition, the **Contractor** shall provide the start date of new hires, and additional information reasonably related to such hires, within twenty (20) business days after the start date. In the event the **Contractor** does not have any job openings covered by this Rider in any given year, the **Contractor** shall be required to provide an annual update to HireNYC to that effect. For this purpose, the reporting year shall run from the date of the registration of the **Contract** pursuant to Charter section 328 and each anniversary date.

35.6.2(d) These requirements do not limit the **Contractor's** ability to assess the qualifications of prospective workers, and to make final hiring and retention decisions. No provision of this Article 35.6 shall be interpreted so as to require the **Contractor** to employ any particular worker.

35.6.2(e) In addition, the provisions of this Article 35.6 shall not apply to positions that the **Contractor** intends to fill with employees employed pursuant to the job retention provision of Section 22-505 of the Administrative Code of the City of New York. The **Contractor** shall not be required to report such openings with HireNYC. However, the **Contractor** shall enroll with the HireNYC system pursuant to Article 35.6.1, above, and, if such positions subsequently become open, then the remaining provisions of this Article 35.6 will apply.

35.6.3 Breach and Liquidated Damages. If the **Contractor** fails to comply with the termsof the **ContrSact** and this Article 35.6 (1) by not enrolling its business with HireNYC; (2) by not informing HireNYC, as required, of open positions; or (3) by failing to interview a qualified candidate, the **Agency** may assess liquidated damages in the amount of two-thousand five hundred dollars (\$2,500) per breach. For all other events of noncompliance with the terms of this Article 35.6, the **Agency** may assess liquidated damages in the amount of five hundred dollars (\$500) per breach. Furthermore, in the event the **Contractor** breaches the requirements of this Article 35.6 during the term of the **Contract**, the **City** may hold the **Contractor** in default of this **Contract**.

35.6.4 Audit Compliance. In addition to the auditing requirements set forth in other parts of the **Contract**, the **Contractor** shall permit SBS and the **City** to inspect any and all records concerning or relating to job openings or the hiring of individuals for work arising from the **Contract** and located in New York City. The **Contractor** shall permit an inspection within seven (7) business days of the request.

35.6.5 Other Reporting Requirements. The **Contractor** shall report to the **City**, on amonthly basis, all information reasonably requested by the **City** that is necessary for the **City** to comply with any reporting requirements imposed by **Law**, including any requirement that the **City** maintain a publicly accessible database. In addition, the **Contractor** agrees to comply with all reporting requirements imposed by **Law**, or as otherwise requested by the **City**.

35.6.6 Federal Hiring Requirements. If this **Contract** is federally funded (as indicated elsewhere in this Contract), the **Contractor** shall comply with all federal hiring requirements as may be set forth in this **Contract**, including, as applicable: (a) Section 3 of the HUD Act of 1968, which requires, to the greatest extent feasible, economic opportunities for 30 percent of new hires be given to low- and very low-income persons, particularly persons who are recipients of HUD assistance for housing and Executive Order 11246, which prohibits discrimination in employment due to race, color, religion,sex or national origin, and requires the implementation of goals for minority and female participation for work involving any construction trade.

ARTICLE 36. NO DISCRIMINATION

- 36.1 The **Contractor** specifically agrees, as required by Labor Law Section 220-e, as amended, that:
 - 36.1.1 In the hiring of employees for the performance of **Work** under this **Contract** or any subcontract hereunder, neither the **Contractor**, **Subcontractor**, nor any person acting on behalf of such **Contractor** or **Subcontractor**, shall by reason of race, creed, color or national origin discriminate against any citizen of the State of New York who is qualified and available to perform the **Work** to which the employment relates;
 - 36.1.2 Neither the **Contractor**, **Subcontractor**, nor any person on its behalf shall, in any manner, discriminate against or intimidate any employee hired for the performance of **Work** under this **Contract** on account of race, creed, color or national origin;
 - 36.1.3 There may be deducted from the amount payable to the **Contractor** by the **City** under this **Contract** a penalty of fifty (\$50.00) dollars for each person for each **Day** during which such person was discriminated against or intimidated in violation of the provisions of this

Contract; and

- 36.1.4 This **Contract** may be cancelled or terminated by the **City** and all moneys due or to become due hereunder may be forfeited, for a second or any subsequent violation of the terms or conditions of this Article 36.
- 36.1.5 This Article 36 covers all construction, alteration and repair of any public building or public work occurring in the State of New York and the manufacture, sale, and distribution of materials, equipment, and supplies to the extent that such operations are performed within the State of New York pursuant to this **Contract**.
- 36.2 The **Contractor** specifically agrees, as required by Section 6-108 of the Administrative Code, as amended, that:
 - 36.2.1 It shall be unlawful for any person engaged in the construction, alteration or repair of buildings or engaged in the construction or repair of streets or highways pursuant to a **Contract** with the **City** or engaged in the manufacture, sale or distribution of materials, equipment or supplies pursuant to a **Contract** with the **City** to refuse to employ or to refuse to continue in any employment any person on account of the race, color or creed of such person.
 - 36.2.2 It shall be unlawful for any person or any servant, agent or employee of any person, described in Article 36.1.2, to ask, indicate or transmit, orally or in writing, directly or indirectly, the race, color or creed or religious affiliation of any person employed or seeking employment from such person, firm or corporation.
 - 36.2.3 Breach of the foregoing provisions shall be deemed a violation of a material provision of this **Contract**.
 - 36.2.4 Any person, or the employee, manager or owner of or officer of such firm or corporation who shall violate any of the provisions of this Article 36.2 shall, upon conviction thereof, be punished by a fine of not more than one hundred (\$100.00) dollars or by imprisonment for not more than thirty (30) **Days**, or both.
- 36.3 This **Contract** is subject to the requirements of Executive Order No. 50 (1980) ("E.O. 50"), as revised, and the rules and regulations promulgated thereunder. No contract will be awarded unless and until these requirements have been complied with in their entirety. By signing this **Contract**, the **Contractor** agrees that it:
 - 36.3.1 Will not engage in any unlawful discrimination against any employee or applicantfor employment because of race, creed, color, national origin, sex, age, disability, marital status or sexual orientation with respect to all employment decisions including, but not limited to, recruitment, hiring, upgrading, demotion, downgrading, transfer, training, ratesof pay or other forms of compensation, layoff, termination, and all other terms and conditions of employment; and
 - 36.3.2 Will not engage in any unlawful discrimination in the selection of **Subcontractors** on the basis of the owner's race, color, creed, national origin, sex, age, disability, marital status or sexual orientation; and
 - 36.3.3 Will state in all solicitations or advertisements for employees placed by or on behalf of the **Contractor** that all qualified applicants will receive consideration for employment without unlawful discrimination based on race, creed, color, national origin, sex, age, citizens status,

disability, marital status, sexual orientation, or that it is an equal employment opportunity employer; and

- 36.3.4 Will send to each labor organization or representative of workers with which it has a collective bargaining agreement or other contract or memorandum of understanding, written notification of its equal employment opportunity commitments under E.O. 50 and the rules and regulations promulgated thereunder; and
- 36.3.5 Will furnish, before the award of the **Contract**, all information and reports, including an employment report, that are required by E.O. 50, the rules and regulations promulgated thereunder, and orders of the **City** Department of Business Services, Division of Labor Services (**DLS**) and will permit access to its books, records, and accounts by the **DLS** for the purposes of investigation to ascertain compliance with such rules, regulations, and orders.
- 36.4 The **Contractor** understands that in the event of its noncompliance with the nondiscrimination clauses of this **Contract** or with any of such rules, regulations, or orders, such noncompliance shall constitute a material breach of this **Contract** and noncompliance with E.O. 50 and the rules and regulations promulgated thereunder. After a hearing held pursuant to the rules of the **DLS**, the Director of the **DLS** may direct the **Commissioner** to impose any or all of the following sanctions:
 - 36.4.1 Disapproval of the **Contractor**; and/or
 - 36.4.2 Suspension or termination of the Contract; and/or
 - 36.4.3 Declaring the **Contractor** in default; and/or
 - 36.4.4 In lieu of any of the foregoing sanctions, the Director of the **DLS** may impose an employment program.

In addition to any actions taken under this **Contract**, failure to comply with E.O. 50 and the rules and regulations promulgated thereunder, in one or more instances, may result in a **City Agency** declaring the **Contractor** to be non-responsible in future procurements. The **Contractor** further agrees that it will refrain from entering into any **Contract** or **Contract** modification subject to E.O. 50 and the rules and regulations promulgated thereunder with a **Subcontractor** who is not in compliance with the requirements of E.O. 50 and the rules and regulations promulgated thereunder.

- 36.5 The **Contractor** specifically agrees, as required by Section 6-123 of the AdministrativeCode, that:
 - 36.5.1 The **Contractor** will not engage in any unlawful discriminatory practice in violation of Title 8 of the Administrative Code; and
 - 36.5.2 Any failure to comply with this Article 36.5 may subject the **Contractor** to the remedies set forth in Section 6-123 of the Administrative Code, including, where appropriate, sanctions such as withholding of payment, imposition of an employment program, finding the **Contractor** to be in default, cancellation of the **Contract**, or any other sanction or remedy provided by **Law** or **Contract**.

ARTICLE 37. LABOR LAW REQUIREMENTS

37.1 The Contractor shall strictly comply with all applicable provisions of the Labor Law, as

- amended. Such compliance is a material term of this **Contract**.
- 37.2 The **Contractor** specifically agrees, as required by Labor Law Sections 220 and 220-d, as amended, that:
 - 37.2.1 Hours of **Work**: No laborer, worker, or mechanic in the employ of the **Contractor**, **Subcontractor** or other person doing or contracting to do the whole or a part of the **Work** contemplated by this **Contract** shall be permitted or required to work more than eight (8) hours in any one (1) **Day**, or more than five (5) **Days** in any one (1) week, except as provided in the Labor Law and in cases of extraordinary emergency including fire, flood, or danger to life or property, or in the case of national emergency when so proclaimed by the President of the United States of America.
 - 37.2.2 In situations in which there are not sufficient laborers, workers, and mechanics who may be employed to carry on expeditiously the **Work** contemplated by this **Contract** as a result of such restrictions upon the number of hours and **Days** of labor, and the immediate commencement or prosecution or completion without undue delay of the **Work** is necessary for the preservation of the **Site** and/or for the protection of the life and limb of the persons using the same, such laborers, workers, and mechanics shall be permitted or required to work more than eight (8) hours in any one (1) **Day**; or five (5) **Days** in any one (1) week; provided, however, that upon application of any **Contractor**, the **Commissioner** shall have first certified to the Commissioner of Labor of the State of New York (hereinafter "Commissioner of Labor") that such public **Work** is of an important nature and that a delay in carrying it to completion would result in serious disadvantage to the public; and provided, further, that such Commissioner of Labor shall have determined that such an emergency does in fact exist as provided in Labor Law Section 220.2.
 - 37.2.3 Failure of the **Commissioner** to make such a certification to the Commissioner of Labor shall not entitle the **Contractor** to damages for delay or for any cause whatsoever.
 - 37.2.4 Prevailing Rate of Wages: The wages to be paid for a legal day's **Work** to laborers, workers, or mechanics employed upon the **Work** contemplated by this **Contract** or upon any materials to be used thereon shall not be less than the "prevailing rate of wage" as defined in Labor Law Section 220, and as fixed by the **Comptroller** in the attached Schedule of Wage Rates and in updated schedules thereof. The prevailing wage rates and supplemental benefits to be paid are those in effect at the time the **Work** is being performed.
 - 37.2.5 Requests for interpretation or correction in the Information for Bidders includes all requests for clarification of the classification of trades to be employed in the performance of the **Work** under this **Contract**. In the event that a trade not listed in the **Contract** is in fact employed during the performance of this **Contract**, the **Contractor** shall be required to obtain from the **Agency** the prevailing wage rates and supplementary benefits for the trades used and to complete the performance of this **Contract** at the price at which the **Contract** was awarded.
 - 37.2.6 Minimum Wages: Except for employees whose wage is required to be fixedpursuant to Labor Law Section 220, all persons employed by the **Contractor** and any **Subcontractor** in the manufacture or furnishing of the supplies, materials, or equipment, or the furnishing of work, labor, or services, used in the performance of this **Contract**, shall be paid, without subsequent deduction or rebate unless expressly authorized by **Law**, not less than the sum mandated by **Law**.
 - 37.3 Working Conditions: No part of the Work, labor or services shall be performed or rendered by

the **Contractor** in any plants, factories, buildings or surroundings or under working conditions which are unsanitary or hazardous or dangerous to the health and safety of employees engaged in the performance of this **Contract**. Compliance with the safety, sanitary, and factory inspection **Laws** of the state in which the **Work** is to be performed shall be prima facie evidence of compliance with this Article 37.3.

- 37.4 Prevailing Wage Enforcement: The **Contractor** agrees to pay for all costs incurred by the **City** in enforcing prevailing wage requirements, including the cost of any investigation conducted by or on behalf of the **Agency** or the **Comptroller**, where the **City** discovers a failure to comply with any of the requirements of this Article 37 by the **Contractor** or its **Subcontractor(s)**. The **Contractor** also agrees that, should it fail or refuse to pay for any such investigation, the **Agency** is hereby authorized to deduct from a **Contractor's** account an amount equal to the cost of such investigation.
 - 37.4.1 The Labor Law Section 220 and Section 220-d, as amended, provide that this **Contract** shall be forfeited and no sum paid for any **Work** done hereunder on a second conviction for willfully paying less than:
 - 37.4.1(a) The stipulated prevailing wage scale as provided in Labor Law section 220, as amended, or
 - 37.4.1(b) The stipulated minimum hourly wage scale as provided in Labor Law section 220-d, as amended.
 - 37.4.2 For any breach or violation of either working conditions (Article 37.3) or minimum wages (Article 37.2.6) provisions, the party responsible therefor shall be liable to the City for liquidated damages, which may be withheld from any amounts due on any contracts with the City of such party responsible, or may be recovered in actions brought by the City Corporation Counsel in the name of the City, in addition to damages for any other breachof this Contract, for a sum equal to the amount of any underpayment of wages due to any employee engaged in the performance of this Contract. In addition, the Commissioner shall have the right to cancel contracts and enter into other contracts for the completion of the original contract, with or without public letting, and the original Contractor shall be liable for any additional cost. All sums withheld or recovered as deductions, rebates, refunds, or underpayment of wages hereunder, shall be held in a special deposit account and shall be paid without interest, on order of the Comptroller, directly to the employees who have been paid less than minimum rates of pay as set forth herein and on whose account such sums were withheld or recovered, provided that no claims by employees for such payments shall be entertained unless made within two (2) years from the date of actual notice to the **Contractor** of the withholding or recovery of such sums by the **Citv**.
 - 37.4.3 A determination by the **Comptroller** that a **Contractor** and/or its **Subcontractor** willfully violated Labor Law Section 220 will be forwarded to the **City's** five District Attorneys for review.
 - 37.4.4 The Contractor's or Subcontractor's noncompliance with this Article 37.4 and Labor Law Section 220 may result in an unsatisfactory performance evaluation and the Comptroller may also find and determine that the Contractor or Subcontractor willfully violated the New York Labor Law.
 - 37.4.4(a) An unsatisfactory performance evaluation for noncompliance with this Article 37.4 may result in a determination that the **Contractor** is a non-responsible bidder on subsequent procurements with the **City** and thus a rejection of a future award

of a contract with the City, as well as any other sanctions provided for by Law.

- 37.4.4(b) Labor Law Section 220-b, as amended, provides that when two (2) final determinations have been rendered against a **Contractor** or **Subcontractor** within any consecutive six (6) year period determining that such **Contractor** or **Subcontractor** has willfully failed to pay the prevailing rate of wages or to provide supplements in accordance with the Labor Law and this Article 37.4, whether such failures were concurrent or consecutive and whether or not such final determinations concerning separate public works projects are rendered simultaneously, such **Contractor** or **Subcontractor** shall be ineligible to submit a bid on or be awarded any public works contract with the **City** for a period of five (5) years from the second final determination. If the final determination involves the falsification of payroll records or the kickback of wages or supplements, the **Contractor** or **Subcontractor** shall be ineligible to submit a bid on or be awarded any public works contract with the **City** for a period of five (5) years from the first final determination.
- 37.4.4(c) Labor Law Section 220, as amended, provides that the **Contractor** or **Subcontractor** found to have violated this Article 37.4 may be directed to make payment of wages or supplements including interest found to be due, and the **Contractor** or **Subcontractor** may be directed to make payment of a further sum as a civil penalty in an amount not exceeding twenty-five (25%) percent of the total amount found to be due.
- 37.5 The **Contractor** and its **Subcontractors** shall within ten (10) **Days** after mailing of a Noticeof Award or written order, post in prominent and conspicuous places in each and every plant, factory, building, and structure where employees of the **Contractor** and its **Subcontractors** engaged in the performance of this **Contract** are employed, notices furnished by the **City**, in relation to prevailing wages and supplements, minimum wages, and other stipulations contained in Sections 220 and 220-h of the Labor Law, and the **Contractor** and its **Subcontractors** shall continue to keep such notices posted in such prominent and conspicuous places until **Final Acceptance** of the supplies, materials, equipment, or **Work**, labor, or services required to be furnished or rendered under this **Contract**.
- 37.6 The **Contractor** shall strictly comply with all of the provisions of Articles 37.6.1 through 37.6.5, and provide for all workers, laborers or mechanics in its employ, the following:
 - 37.6.1 Notices Posted At **Site**: Post, in a location designated by the **City**, schedules of prevailing wages and supplements for this **Project**, a copy of all re-determinations of such schedules for the **Project**, the Workers' Compensation **Law** Section 51 notice, all other notices required by **Law** to be posted at the **Site**, the **City** notice that this **Project** is a public works project on which each worker is entitled to receive the prevailing wages and supplements for the occupation at which he or she is working, and all other notices whichthe **City** directs the **Contractor** to post. The **Contractor** shall provide a surface for such notices which is satisfactory to the **City**. The **Contractor** shall maintain and keep current such notices in a legible manner and shall replace any notice or schedule which is damaged, defaced, illegible or removed for any reason. The **Contractor** shall post such notices before commencing any **Work** on the **Site** and shall maintain such notices until all **Work**on the **Site** is complete; and
 - 37.6.2 Daily **Site** Sign-in Sheets: Maintain daily **Site** sign-in sheets, and require that **Subcontractors** maintain daily **Site** sign-in sheets for its employees, which include blank spaces for an employee's name to be both printed and signed, job title, date started and Social Security number, the time the employee began work and the time the employee left

work, until **Final Acceptance** of the supplies, materials, equipment, or **Work**, labor, or services to be furnished or rendered under this **Contract** unless exception is granted by the **Comptroller** upon application by the **Agency**. In the alternative, subject to the approval of the **CCPO**, the **Contractor** and **Subcontractor** may maintain an electronic or biometric sign-in system, which provides the information required by this Article 37.6.2; and

37.6.3 Individual Employee Information Notices: Distribute a notice to each worker, laborer or mechanic employed under this Contract, in a form provided by the Agency, that this **Project** is a public works project on which each worker, laborer or mechanic is entitled to receive the prevailing rate of wages and supplements for the occupation at which he orshe is If the total cost of the Work under this Contract is at least two hundred fifty working. thousand (\$250,000) dollars, such notice shall also include a statement that each worker, laborer or mechanic must be certified prior to performing any Work as having successfully completed a course in construction safety and health approved by the United States Department of Labor's Occupational Safety and Health Administration that is at least ten (10) hours in duration. Such notice shall be distributed to each worker before he or she starts performing any Work of this Contract and with the first paycheck after July first of each year. "Worker, laborer or mechanic" includes employees of the Contractor and all Subcontractors and all employees of suppliers entering the **Site**. At the time of distribution, the **Contractor** shall have each worker, laborer or mechanic sign a statement, in a form provided by the Agency, certifying that the worker has received the notice required by this Article 37.6.3, which signed statement shall be maintained with the payroll records required by this **Contract**; and

37.6.3(a) The **Contractor** and each **Subcontractor** shall notify each worker, laborer or mechanic employed under this **Contract** in writing of the prevailing rate of wages for their particular job classification. Such notification shall be given to every worker, laborer, and mechanic on their first pay stub and with every pay stub thereafter; and

37.6.4 **Site** Laminated Identification Badges: The **Contractor** shall provide laminated identification badges which include a photograph of the worker's, laborer's or mechanic's face and indicate the worker's, laborer's or mechanic's name, trade, employer's name, and employment starting date (month/day/year). Further, the **Contractor** shall require as acondition of employment on the **Site**, that each and every worker, laborer or mechanic wear the laminated identification badge at all times and that it may be seen by any representative of the **City**. The **Commissioner** may grant a written waiver from the requirement that the laminated identification badge include a photograph if the **Contractor** demonstrates that the identity of an individual wearing a laminated identification badge can be easily verified by another method; and

37.6.5 Language Other Than English Used On **Site**: Provide the **ACCO** notice when three (3) or more employees (worker and/or laborer and/or mechanic) on the **Site**, at any time, speak a language other than English. The **ACCO** will then provide the **Contractor** the notices described in Article 37.6.1 in that language or languages as may be required. The **Contractor** is responsible for all distributions under this Article 37; and

37.6.6 Provision of Records: The **Contractor** and **Subcontractor**(s) shall produce within five (5) **Days** on the **Site** of the **Work** and upon a written order of the **Engineer**, the **Commissioner**, the **ACCO**, the **Agency EAO**, or the **Comptroller**, such records as are required to be kept by this Article 37.6; and

- 37.6.7 The **Contractor** and **Subcontractor(s)** shall pay employees by check or direct deposit. If this **Contract** is for an amount greater than one million (\$1,000,000) dollars, checks issued by the **Contractor** to covered employees shall be generated by a payroll service or automated payroll system (an in-house system may be used if approved by the **Agency**). For any subcontract for an amount greater than seven hundred fifty thousand (\$750,000) dollars, checks issued by a **Subcontractor** to covered employees shall be generated by a payroll service or automated payroll system (an in-house system may be used f approved by the **Agency**); and
- 37.6.8 The failure of the **Contractor** or **Subcontractor**(s) to comply with the provisions of Articles 37.6.1 through 37.6.7 may result in the **Commissioner** declaring the **Contractor** in default and/or the withholding of payments otherwise due under the **Contract**.
- 37.7 The **Contractor** and its **Subcontractors** shall keep such employment and payroll records as are required by Section 220 of the Labor Law. The failure of the **Contractor** or **Subcontractor(s)** to comply with the provisions of this Article 37.7 may result in the **Commissioner** declaring the **Contractor** in default and/or the withholding of payments otherwise due under the **Contract.**
- 37.8 At the time the **Contractor** makes application for each partial payment and for final payment, the **Contractor** shall submit to the **Commissioner** a written payroll certification, in the form provided by this **Contract**, of compliance with the prevailing wage, minimum wage, and other provisions and stipulations required by Labor Law Section 220 and of compliance with the training requirements of Labor Law Section 220-h set forth in Article 35.2. This certification of compliance shall be a condition precedent to payment and no payment shall be made to the **Contractor** unless and until each such certification shall have been submitted to and received by the **Commissioner**.
- 37.9 This **Contract** is executed by the **Contractor** with the express warranty and representation that the **Contractor** is not disqualified under the provisions of Section 220 of the Labor Law from the award of the **Contract**.
- 37.10 Any breach or violation of any of the foregoing shall be deemed a breach or violation of a material provision of this **Contract**, and grounds for cancellation thereof by the **City**.

ARTICLE 38. PAYROLL REPORTS

- 38.1 The **Contractor** and its **Subcontractor(s)** shall maintain on the **Site** during the performance of the **Work** the original payrolls or transcripts thereof which the **Contractor** and its **Subcontractor(s)** are required to maintain and shall submit such original payrolls or transcripts, subscribed and affirmed by it as true, within thirty (30) **Days** after issuance of its first payroll, and every thirty (30) **Days** thereafter, pursuant to Labor Law Section 220(3-a)(a)(iii). The **Contractor** and **Subcontractor(s)** shall submit such original payrolls or transcripts along with each and every payment requisition. If payment requisitions are not submitted at least once a month, the **Contractor** and its **Subcontractor(s)** shall submit original payrolls and transcripts both along with its payment requisitions and independently of its payment requisitions.
- 38.2 The **Contractor** shall maintain payrolls or transcripts thereof for six (6) years from the date of completion of the **Work** on this **Contract**. If such payrolls and transcripts are maintained outside of New York City after the completion of the **Work** and their production is required pursuant to this Article 38, the **Contractor** shall produce such records in New York City upon request by the City.
- 38.3 The Contractor and Subcontractor(s) shall comply with any written order, direction, or request made by the Engineer, the Commissioner, the ACCO, the Agency EAO, the Agency Labor Law

Investigator(s), or the **Comptroller**, to provide to the requesting party any of the following information and/or records within five (5) **Days** of such written order, direction, or request:

- 38.3.1 Such original payrolls or transcripts thereof subscribed and affirmed by it as true and the statements signed by each worker pursuant to this Chapter VIII; and/or
- 38.3.2 Attendance sheets for each **Day** on which any employee of the **Contractor** and/or any of the **Subcontractor(s)** performed **Work** on the **Site**, which attendance sheet shall be in a form acceptable to the **Agency** and shall provide information acceptable to the **Agency** to identify each such employee; and/or
- 38.3.3 Any other information to satisfy the **Engineer**, the **Commissioner**, the **ACCO**, the **Agency EAO**, the **Agency Labor Law Investigator(s)** or the **Comptroller**, that this Chapter VIII and the Labor Law, as to the hours of employment and prevailing rates of wages and/or supplemental benefits, are being observed.
- 38.4 The failure of the **Contractor** or **Subcontractor**(s) to comply with the provisions of Articles 38.1 and/or 38.2 may result in the **Commissioner** declaring the **Contractor** in default and/or the withholding of payments otherwise due under the **Contract**.

ARTICLE 39. DUST HAZARDS

39.1 Should a harmful dust hazard be created in performing the **Work** of this **Contract**, for the elimination of which appliances or methods have been approved by the Board of Standards and Appeals of the City of New York, such appliances and methods shall be installed, maintained, and effectively operated during the continuance of such harmful dust hazard. Failure to comply with this provision after notice shall make this **Contract** voidable at the sole discretion of the **City**.

CHAPTER IX: PARTIAL AND FINAL PAYMENTS

ARTICLE 40. CONTRACT PRICE

40.1 The **City** shall pay, and the **Contractor** agrees to accept, in full consideration for the **Contractor's** performance of the **Work** subject to the terms and conditions hereof, the lump sum price or unit prices for which this **Contract** was awarded, plus the amount required to be paid for any **Extra Work** ordered by the **Commissioner** under Article 25, less credit for any **Work** omitted pursuant to Article 29.

ARTICLE 41. BID BREAKDOWN ON LUMP SUM

- 41.1 Within fifteen (15) **Days** after the commencement date specified in the **Notice to Proceed** or **Order to Work**, unless otherwise directed by the **Resident Engineer**, the **Contractor** shall submitto the **Resident Engineer** a breakdown of its bid price, or of lump sums bid for items of the **Contract**, showing the various operations to be performed under the **Contract**, as directed in the progress schedule required under Article 9, and the value of each of such operations, the total of such items to equal the lump sum price bid. Said breakdown must be approved in writing by the **Resident Engineer**.
- 41.2 No partial payment will be approved until the **Contractor** submits a bid breakdown that is acceptable to the **Resident Engineer**.

41.3 The **Contractor** shall also submit such other information relating to the bid breakdown as directed by the **Resident Engineer**. Thereafter, the breakdown may be used only for checking the **Contractor's** applications for partial payments hereunder, but shall not be binding upon the **City**, the **Commissioner**, or the **Engineer** for any purpose whatsoever.

ARTICLE 42. PARTIAL PAYMENTS

- 42.1 From time to time as the **Work** progresses satisfactorily, but not more often than once each calendar month (except where the **Commissioner** approves in writing the submission of invoices on a more frequent basis and for invoices relating to **Work** performed pursuant to a change order), the **Contractor** may submit to the **Engineer** a requisition for a partial payment in the prescribed form, which shall contain an estimate of the quantity and the fair value of the **Work** done during the payment period.
- 42.2 Partial payments may be made for materials, fixtures, and equipment in advance of their actual incorporation in the **Work**, as the **Commissioner** may approve, and upon the terms and conditions set forth in the General Conditions.
- 42.3 The **Contractor** shall also submit to the **Commissioner** in connection with every application for partial payment a verified statement in the form prescribed by the **Comptroller** setting forth the information required under Labor Law Section 220-a.
- 42.4 Within thirty (30) **Days** after receipt of a satisfactory payment application, and within sixty (60) **Days** after receipt of a satisfactory payment application in relation to **Work** performed pursuant to a change order, the **Engineer** will prepare and certify, and the **Commissioner** will approve, a voucher for a partial payment in the amount of such approved estimate, less any and all deductions authorized to be made by the **Commissioner** under the terms of this **Contract** or by **Law**.

ARTICLE 43. PROMPT PAYMENT

- 43.1 The Prompt Payment provisions of the **PPB** Rules in effect at the time of the bid will be applicable to payments made under this **Contract**. The provisions require the payment to the **Contractor** of interest on payments made after the required payment date, except as set forth in the **PPB** Rules.
- 43.2 The **Contractor** shall submit a proper invoice to receive payment, except where the **Contract** provides that the **Contractor** will be paid at predetermined intervals without having to submit an invoice for each scheduled payment.
 - 43.3 Determination of interest due will be made in accordance with the **PPB** Rules.
- 43.4 If the **Contractor** is paid interest, the proportionate share(s) of that interest shall be forwarded by the **Contractor** to its **Subcontractor**(s).
- 43.5 The **Contractor** shall pay each **Subcontractor** or **Materialman** not later than seven (7) **Days** after receipt of payment out of amounts paid to the **Contractor** by the **City** for **Work** performed by the **Subcontractor** or **Materialman** under this **Contract**.
 - 43.5.1 If **Contractor** fails to make any payment to any **Subcontractor** or **Materialman** within seven (7) **Days** after receipt of payment by the **City** pursuant to this Article 43.5,

then the **Contractor** shall pay interest on amounts due to such **Subcontractor** or **Materialman** at the rate of interest in effect on the date such payment is made by the **Contractor** computed in accordance with Section 756-b (1)(b) of the New York General Business Law. Accrual of interest shall commence on the **Day** immediately following the expiration of the seventh **Day** following receipt of payment by the **Contractor** from the **City** and shall end on the date on which payment is made.

43.6 The **Contractor** shall include in each of its subcontracts a provision requiring each **Subcontractor** to make payment to each of its **Subcontractors** or **Materialmen** for **Work** performed under this **Contract** in the same manner and within the same time period set forth above.

ARTICLE 44. SUBSTANTIAL COMPLETION PAYMENT

- 44.1 The **Contractor** shall submit with the **Substantial Completion** requisition:
 - 44.1.1 A final verified statement of any pending Article 27 disputes in accordance with the **PPB** Rules and this **Contract** and any and all alleged claims against the **City**, in any way connected with or arising out of this **Contract** (including those as to which details may have been furnished pursuant to Articles 11, 27, 28, and 30) setting forth with respect to each such claim the total amount thereof, the various items of labor and materials included therein, and the alleged value of each item; and if the alleged claim be one for delay, the alleged cause of each such delay, the period or periods of time, giving the dates when the **Contractor** claims the performance of the **Work** or a particular part thereof was delayed, and an itemized statement and breakdown of the amount claimed for each such delay.
 - 44.1.1(a) With respect to each such claim, the **Commissioner**, the **Comptroller** and, in the event of litigation, the **City** Corporation Counsel shall have the same right to inspect, and to make extracts or copies of, the **Contractor's** books, vouchers, records, etc., as is referred to in Articles 11, 27, 28, and 30. Nothing contained in this Article 44.1.1(a) is intended to or shall relieve the **Contractor** from the obligation of complying strictly with Articles 11, 27, 28, and 30. The **Contractor** is warned that unless such claims are completely set forth as herein required, the **Contractor** upon acceptance of the **Substantial Completion** payment pursuant to this Article 44, will have waived any such claims.
 - 44.1.2 A Final Approved Punch List.
 - 44.1.3 Where required, a request for an extension of time to achieve **Substantial Completion** or final extension of time.
- 44.2 The **Commissioner** shall issue a voucher calling for payment of any part or all of the balance due for **Work** performed under the **Contract**, including monies retained under Article 21, less any and all deductions authorized to be made by the **Commissioner**, under this **Contract** or by **Law**, and less twice the amount the **Commissioner** considers necessary to ensure the completion of the balance of the **Work** by the **Contractor**. Such a payment shall be considered a partial and not a final payment. No **Substantial Completion** payment shall be made under this Article 44 where the **Contractor** failed to complete the **Work** within the time fixed for such completion in the Schedule A of the General Conditions, or within the time to which completion may have been extended, until an extension or extensions of time for the completion of **Work** have been acted upon pursuant to Article 13.

- 44.3 No further partial payments shall be made to the **Contractor** after **Substantial Completion**, except the **Substantial Completion** payment and payment pursuant to any **Contractor's** requisition that were properly filed with the **Commissioner** prior to the date of **Substantial Completion**; however, the **Commissioner** may grant a waiver for further partial payments after the date of **Substantial Completion** to permit payments for change order **Work** and/or release of retainage and deposits pursuant to Articles 21 and 24. Such waiver shall be in writing.
- 44.4 The **Contractor** acknowledges that nothing contained in this Article 44 is intended to or shall in any way diminish the force and effect of Article 13.

ARTICLE 45. FINAL PAYMENT

- 45.1 After completion and **Final Acceptance** of the **Work**, the **Contractor** shall submit all required certificates and documents, together with a requisition for the balance claimed to be due under the **Contract**, less the amount authorized to be retained for maintenance under Article 24. Such submission shall be within 90 days of the date of the **Commissioner's** written determination of **Final Acceptance**, or within such additional time as may be granted by the **Commissioner** in writing. If the **Contractor** fails to submit all required certificates and documents within the time allowed, no payment of the balance claimed shall be made to the **Contractor** and the **Contractor** shall be deemed to have forfeited its right to payment of any balance claimed. A verified statement similar to that required in connection with applications for partial payments shall also be submitted to the **Commissioner**.
- 45.2 Amended Verified Statement of Claims: The Contractor shall also submit with the final requisition any amendments to the final verified statement of any pending dispute resolution procedures in accordance with the PPB Rules and this Contract and any and all alleged claims against the City, in any way connected with or arising out of this Contract (including those as to which details may have been furnished pursuant to Articles 11, 27, 28, and 30) that have occurred subsequent to Substantial Completion, setting forth with respect to each such claim the total amount thereof, the various items of labor and materials included therein, and the alleged value of each such item; and if the alleged claim be one for delay, the alleged cause of each such delay, the period or periods of time, giving the dates when the **Contractor** claims the performance of the Work or a particular part thereof was delayed, and an itemized statement and breakdown of the amount claimed for each such delay. With reference to each such claim, the Commissioner, the Comptroller and, in the event of litigation, the City Corporation Counsel shall have the same right to inspect, and to make extracts or copies of, the Contractor's books, vouchers, records, etc., as is referred to in Articles 11, 27, 28, and 30. Nothing contained in this Article 45.2, is intended to or shall relieve the Contractor from the obligation of complying strictly with Articles 11, 27, 28, and 30. The Contractor is warned that unless such claims are completely set forth as herein required, the Contractor, upon acceptance of the Final Payment pursuant to Article 46, will have waived any such claims.
- 45.3 Preparation of Final Voucher: Upon determining the balance due hereunder other than on account of claims, the **Engineer** will prepare and certify, for the Commissioner's approval, a voucher for final payment in that amount less any and all deductions authorized to be made by the **Commissioner** under this **Contract** or by **Law**. In the case of a lump sum **Contract**, the **Commissioner** shall certify the voucher for final payment within thirty (30) **Days** from the date of completion and acceptance of the **Work**, provided all requests for extensions of time have been acted upon.
 - 45.3.1 All prior certificates and vouchers upon which partial payments were made, being merely estimates made to enable the **Contractor** to prosecute the **Work** more advantageously, shall be subject to correction in the final voucher, and the certification of the **Engineer**

thereon and the approval of the **Commissioner** thereof, shall be conditions precedent to the right of the **Contractor** to receive any money hereunder. Such final voucher shall be binding and conclusive upon the **Contractor**.

- 45.3.2 Payment pursuant to such final voucher, less any deductions authorized to be made by the **Commissioner** under this **Contract** or by **Law**, shall constitute the final payment, and shall be made by the **Comptroller** within thirty (30) **Days** after the filing of such voucher in his/her office.
- 45.4 The **Contractor** acknowledges that nothing contained in this Article 45 is intended to or shall in any way diminish the force and effect of Article 13.

ARTICLE 46. ACCEPTANCE OF FINAL PAYMENT

- 46.1 The acceptance by the **Contractor**, or by anyone claiming by or through it, of the final payment, whether such payment be made pursuant to any judgment of any court, or otherwise, shall constitute and operate as a release of the **City** from any and all claims of and liability to the **Contractor** for anything heretofore done or furnished for the **Contractor** relating to or arising out of this **Contract** and the **Work** done hereunder, and for any prior act, neglect or default on the part of the **City** or any of its officials, agents or employees, excepting only a claim against the **City** for the amounts deducted or retained in accordance with the terms and provisions of this **Contract** or by **Law**, and excepting any claims, not otherwise waived, or any pending dispute resolution procedures which are contained in the verified statement filed with the **Contractor's** substantial and final requisitions pursuant to Articles 44and 45.
- 46.2 The **Contractor** is warned that the execution by it of a release, in connection with the acceptance of the final payment, containing language purporting to reserve claims other than those herein specifically excepted from the operation of this Article 46, or those for amounts deducted by the **Commissioner** from the final requisition or from the final payment as certified by the **Engineer** and approved by the **Commissioner**, shall not be effective to reserve such claims, anything stated to the **Contractor** orally or in writing by any official, agent or employee of the **City** to the contrary notwithstanding.
- 46.3 Should the **Contractor** refuse to accept the final payment as tendered by the **Comptroller**, it shall constitute a waiver of any right to interest thereon.
- 46.4 The **Contractor**, however, shall not be barred by this Article 46 from commencing an action for breach of **Contract** to the extent permitted by **Law** and by the terms of the **Contract** for any claims that are contained in the verified statement filed with the **Contractor's** substantial and final requisitions pursuant to Articles 44 and 45 or that arose after submission of the final payment requisition, provided that a detailed and verified statement of claim is served upon the contracting **Agency** and **Comptroller** not later than forty (40) **Days** after the making of such final payment by electronic funds transfer (EFT)or the mailing of such final payment. The statement shall specify the items upon which the claim will be based and any such claim shall be limited to such items.

ARTICLE 47. APPROVAL BY PUBLIC DESIGN COMMISSION

47.1 All works of art, including paintings, mural decorations, stained glass, statues, bas-reliefs, and other sculptures, monuments, fountains, arches, and other structures of a permanent character intended for ornament or commemoration, and every design of the same to be used in the performance of this **Contract**, and the design of all bridges, approaches, buildings, gates, fences, lamps, or structures to be erected, pursuant

to the terms of this **Contract**, shall be submitted to the Art Commission, d/b/a the Public Design Commission of the City of New York, and shall be approved by the Public Design Commission prior to the erection or placing in position of the same. The final payment shall not become due or payable under this **Contract** unless and until the Public Design Commission shall certify that the design for the **Work** herein contracted for has been approved by the said Public Design Commission, and that the same has been executed in substantial accordance with the design so approved, pursuant to the provisions of Chapter 37, Section 854 of the **City** Charter, as amended.

CHAPTER X: CONTRACTOR'S DEFAULT

ARTICLE 48. COMMISSIONER'S RIGHT TO DECLARE CONTRACTOR IN DEFAULT

- 48.1 In addition to those instances specifically referred to in other Articles herein, the **Commissioner** shall have the right to declare the **Contractor** in default of this **Contract** if:
 - 48.1.1 The **Contractor** fails to commence **Work** when notified to do so by the **Commissioner**; or if
 - 48.1.2 The **Contractor** shall abandon the **Work**; or if
 - 48.1.3 The **Contractor** shall refuse to proceed with the **Work** when and as directed by the **Commissioner**; or if
 - 48.1.4 The **Contractor** shall, without just cause, reduce its working force to a number which, if maintained, would be insufficient, in the opinion of the **Commissioner**, to complete the **Work** in accordance with the progress schedule; or if
 - 48.1.5 The **Contractor** shall fail or refuse to increase sufficiently such working force when ordered to do so by the **Commissioner**; or if
 - 48.1.6 The **Contractor** shall sublet, assign, transfer, convert or otherwise dispose of this **Contract** other than as herein specified; or sell or assign a majority interest in the **Contractor**; or if
 - 48.1.7 The Contractor fails to secure and maintain all required insurance; or if
 - 48.1.8 A receiver or receivers are appointed to take charge of the **Contractor's** property or affairs; or if
 - 48.1.9 The **Commissioner** shall be of the opinion that the **Contractor** is or has been unnecessarily or unreasonably or willfully delaying the performance and completion of the **Work**, or the award of necessary subcontracts, or the placing of necessary material and equipment orders; or if
 - 48.1.10 The **Commissioner** shall be of the opinion that the **Contractor** is or has been willfully or in bad faith violating any of the provisions of this **Contract**; or if
 - 48.1.11 The **Commissioner** shall be of the opinion that the **Work** cannot be completed within the time herein provided therefor or within the time to which such completion may have been extended; provided, however, that the impossibility of timely completion is, in the

Commissioner's opinion, attributable to conditions within the Contractor's control; orif

- 48.1.12 The **Work** is not completed within the time herein provided therefor or within the time to which the **Contractor** may be entitled to have such completion extended; or if
- 48.1.13 Any statement or representation of the **Contractor** in the **Contract** or in any document submitted by the **Contractor** with respect to the **Work**, the **Project**, or the **Contract** (or for purposes of securing the **Contract**) was untrue or incorrect when made; or if
- 48.1.14 The **Contractor** or any of its officers, directors, partners, five (5%) percent shareholders, principals, or other persons substantially involved in its activities, commits any of the acts or omissions specified as the grounds for debarment in the **PPB** Rules.
- 48.2 Before the **Commissioner** shall exercise his/her right to declare the **Contractor** in default, the **Commissioner** shall give the **Contractor** an opportunity to be heard, upon not less than two (2) **Days**' notice.

ARTICLE 49. EXERCISE OF THE RIGHT TO DECLARE DEFAULT

- 49.1 The right to declare the **Contractor** in default for any of the grounds specified or referred to in Article 48 shall be exercised by sending the **Contractor** a notice, signed by the **Commissioner**, setting forth the ground or grounds upon which such default is declared (hereinafter referred to as a "Notice of Default").
- 49.2 The **Commissioner's** determination that the **Contractor** is in default shall be conclusive, final, and binding on the parties and such a finding shall preclude the **Contractor** from commencing a plenary action for any damages relating to the **Contract**. If the **Contractor** protests the determination of the **Commissioner**, the **Contractor** may commence an action in a court of competent jurisdiction of the State of New York under Article 78 of the New York Civil Practice Law and Rules.

ARTICLE 50. QUITTING THE SITE

50.1 Upon receipt of such notice the **Contractor** shall immediately discontinue all further operations under this **Contract** and shall immediately quit the **Site**, leaving untouched all plant, materials, equipment, tools, and supplies then on the **Site**.

ARTICLE 51. COMPLETION OF THE WORK

- 51.1 The **Commissioner**, after declaring the **Contractor** in default, may then have the **Work** completed by such means and in such manner, by contract with or without public letting, or otherwise, as he/she may deem advisable, utilizing for such purpose such of the **Contractor's** plant, materials, equipment, tools, and supplies remaining on the **Site**, and also such **Subcontractors**, as he/she may deem advisable.
- 51.2 After such completion, the **Commissioner** shall make a certificate stating the expense incurred in such completion, which shall include the cost of re-letting and also the total amount of liquidated damages (at the rate provided for in the **Contract**) from the date when the **Work** should have been completed by the **Contractor** in accordance with the terms hereof to the date of actual completion of the **Work**. Such certificate shall be binding and conclusive upon the **Contractor**, its sureties, and any person claiming under the **Contractor**, as to the amount thereof.

51.3 The expense of such completion, including any and all related and incidental costs, as so certified by the **Commissioner**, and any liquidated damages assessed against the **Contractor**, shall be charged against and deducted out of monies which are earned by the **Contractor** prior to the date of default. Should the expense of such completion, as certified by the **Commissioner**, exceed the total sum which would have been payable under the **Contract** if it had been completed by the **Contractor**, any excess shall be paid by the **Contractor**.

ARTICLE 52. PARTIAL DEFAULT

- 52.1 In case the **Commissioner** shall declare the **Contractor** in default as to a part of the **Work** only, the **Contractor** shall discontinue such part, shall continue performing the remainder of the **Work**in strict conformity with the terms of this **Contract**, and shall in no way hinder or interfere with any **Other Contractor**(s) or persons whom the **Commissioner** may engage to complete the **Work** as to which the **Contractor** was declared in default.
- 52.2 The provisions of this Chapter relating to declaring the **Contractor** in default as to the entire **Work** shall be equally applicable to a declaration of partial default, except that the **Commissioner** shall be entitled to utilize for completion of the part of the **Work** as to which the **Contractor** was declared in default only such plant, materials, equipment, tools, and supplies as had been previously used by the **Contractor** on such part.

ARTICLE 53. PERFORMANCE OF UNCOMPLETED WORK

53.1 In completing the whole or any part of the **Work** under the provisions of this Chapter X, the **Commissioner** shall have the power to depart from or change or vary the terms and provisions of this **Contract**, provided, however, that such departure, change or variation is made for the purpose of reducing the time or expense of such completion. Such departure, change or variation, even to the extent of accepting a lesser or different performance, shall not affect the conclusiveness of the **Commissioner's** certificate of the cost of completion referred to in Article 51, nor shall it constitute a defense to an action to recover the amount by which such certificate exceeds the amount which would have been payable to the **Contractor** hereunder but for its default.

ARTICLE 54. OTHER REMEDIES

- 54.1 In addition to the right to declare the **Contractor** in default pursuant to this Chapter X, the **Commissioner** shall have the absolute right, in his/her sole discretion and without a hearing, to complete or cause to be completed in the same manner as described in Articles 51 and 53, any or all unsatisfactory or uncompleted punch list **Work** that remains after the completion date specified in the **Final Approved Punch List**. A written notice of the exercise of this right shall be sent to the **Contractor** who shall immediately quit the **Site** in accordance with the provisions of Article 50.
- 54.2 The expense of completion permitted under Article 54.1, including any and all related and incidental costs, as so certified by the **Commissioner**, shall be charged against and deducted out of monies which have been earned by the **Contractor** prior to the date of the exercise of the right set forthin Article 54.1; the balance of such monies, if any, subject to the other provisions of this **Contract**, to be paid to the **Contractor** without interest after such completion. Should the expense of such completion, as certified by

the **Commissioner**, exceed the total sum which would have been payable under the **Contract** if it had been completed by the **Contractor**, any excess shall be paid by the **Contractor**.

- 54.3 The previous provisions of this Chapter X shall be in addition to any and all other remedies available under **Law** or in equity.
- 54.4 The exercise by the **City** of any remedy set forth herein shall not be deemed a waiver by the **City** of any other legal or equitable remedy contained in this **Contract** or provided under **Law**.

CHAPTER XI: MISCELLANEOUS PROVISIONS

ARTICLE 55. CONTRACTOR'S WARRANTIES

- 55.1 In consideration of, and to induce, the award of this **Contract** to the **Contractor**, the **Contractor** represents and warrants:
 - 55.1.1 That it is financially solvent, sufficiently experienced and competent to perform the **Work**; and
 - 55.1.2 That the facts stated in its bid and the information given by it pursuant to the Information for Bidders is true and correct in all respects; and
 - 55.1.3 That it has read and complied with all requirements set forth in the **Contract**.

ARTICLE 56. CLAIMS AND ACTIONS THEREON

- 56.1 Any claim, that is not subject to dispute resolution under the **PPB** Rules or this **Contract**, against the **City** for damages for breach of **Contract** shall not be made or asserted in any action, unless the **Contractor** shall have strictly complied with all requirements relating to the giving of notice and of information with respect to such claims, as herein before provided.
- 56.2 Nor shall any action be instituted or maintained on any such claims unless such action is commenced within six (6) months after **Substantial Completion**; except that:
 - 56.2.1 Any claims arising out of events occurring after **Substantial Completion** and before **Final Acceptance** of the **Work** shall be asserted within six (6) months of **Final Acceptance** of the **Work**;
 - 56.2.2 If the **Commissioner** exercises his/her right to complete or cause to complete any or all unsatisfactory or uncompleted punch list **Work** that remains after the completion date specified in the **Final Approved Punch List** pursuant to Article 54, any such action shall be commenced within six (6) months from the date the **Commissioner** notifies the **Contractor** in writing that he/she has exercised such right. Any claims for monies deducted, retained or withheld under the provisions of this **Contract** shall be asserted within six (6) months after the date when such monies otherwise become due and payable hereunder; and
 - 56.2.3 If the **Commissioner** exercises his/her right to terminate the **Contract** pursuant to Article 64, any such action shall be commenced within six (6) months of the date the **Commissioner** exercises said right.

ARTICLE 57. INFRINGEMENT

57.1 The **Contractor** shall be solely responsible for and shall defend, indemnify, and hold the **City** harmless from any and all claims (even if the allegations of the lawsuit are without merit) and judgments for damages and from costs and expenses to which the **City** may be subject to or which it may suffer or incur allegedly arising out of or in connection with any infringement by the **Contractor** of any copyright, trade secrets, trademark or patent rights or any other property or personal right of any third party by the **Contractor** and/or its **Subcontractors** in the performance or completion of the **Work**. Insofar as the facts or **Law** relating to any claim would preclude the **City** from being completely indemnified by the **Contractor**, the **City** shall be partially indemnified by the **Contractor** to the fullest extent permitted by **Law**.

ARTICLE 58. NO CLAIM AGAINST OFFICIALS, AGENTS OR EMPLOYEES

58.1 No claim whatsoever shall be made by the **Contractor** against any official, agent or employeeof the **City** for, or on account of, anything done or omitted to be done in connection with this **Contract**.

ARTICLE 59. SERVICE OF NOTICES

- 59.1 The **Contractor** hereby designates the business address, fax number, and email address specified in its bid, as the place where all notices, directions or other communications to the **Contractor** may be delivered, or to which they may be mailed. Any notice, direction, or communication from either party to the other shall be in writing and shall be deemed to have been given when (i) delivered personally; (ii) sent by certified mail, return receipt requested; (iii) delivered by overnight or same day courier service in a properly addressed envelope with confirmation; or (iv) sent by fax or email and,unless receipt of the fax or e-mail is acknowledged by the recipient by fax or e-mail, deposited in a post office box regularly maintained by the United States Postal Service in a properly addressed, postage pre- paid envelope.
- 59.2 **Contractor's** notice address, email address, or fax number may be changed at any time by an instrument in writing, executed and acknowledged by the **Contractor**, and delivered to the **Commissioner**.
- 59.3 Nothing herein contained shall, however, be deemed to preclude or render inoperative the service of any notice, direction or other communication upon the **Contractor** personally, or, if the **Contractor** is a corporation, upon any officer thereof.

ARTICLE 60. UNLAWFUL PROVISIONS DEEMED STRICKEN FROM CONTRACT

60.1 If this **Contract** contains any unlawful provision not an essential part of the **Contract** and which shall not appear to have been a controlling or material inducement to the making thereof, the same shall be deemed of no effect and shall, upon notice by either party, be deemed stricken from the **Contract** without affecting the binding force of the remainder.

ARTICLE 61. ALL LEGAL PROVISIONS DEEMED INCLUDED

61.1 It is the intent and understanding of the parties to this **Contract** that each and every provision of **Law** required to be inserted in this **Contract** shall be and is inserted herein. Furthermore, it is hereby stipulated that every such provision is to be deemed to be inserted herein, and if, through mistake or otherwise, any such provision is not inserted, or is not inserted in correct form, then this **Contract** shall forthwith upon the application of either party be amended by such insertion so as to comply strictly with the **Law** and without prejudice to the rights of either party hereunder.

ARTICLE 62. TAX EXEMPTION

- 62.1 The **City** is exempt from payment of Federal, State, and local taxes, including sales and compensating use taxes of the State of New York and its cities and counties on all tangible personal property sold to the **City** pursuant to the provisions of this **Contract**. These taxes are not to be included in bids. However, this exemption does not apply to tools, machinery, equipment or other property leased by or to the **Contractor**, **Subcontractor** or **Materialman** or to tangible personal property which, even though it is consumed, is not incorporated into the completed **Work** (consumable supplies) and tangible personal property that the **Contractor** is required to remove from the **Site** during or upon completion of the **Work**. The **Contractor** and its **Subcontractors** and **Materialmen** shall be responsible for and pay any and all applicable taxes, including sales and compensating use taxes, on such leased tools, machinery, equipment or other property and upon all such consumable supplies and tangible personal property that the **Contractor** is required to remove from the **Site** during or upon completion of the **Work**.
- 62.2 The **Contractor** agrees to sell and the **City** agrees to purchase all tangible personal property, other than consumable supplies and other tangible personal property that the **Contractor** is required to remove from the **Site** during or upon completion of the **Work**, that is required, necessary or proper for or incidental to the construction of the **Project** covered by this **Contract**. The sum paid under this **Contract** for such tangible personal property shall be in full payment and consideration for the sale of such tangible personal property.
 - 62.2.1 The **Contractor** agrees to construct the **Project** and to perform all **Work**, labor and services rendered, necessary, proper or incidental thereto for the sum shown in the bid forthe performance of such **Work**, labor, and services, and the sum so paid pursuant to this **Contract** for such **Work**, labor, and services, shall be in full consideration for the performance by the **Contractor** of all its duties and obligations under this **Contract** in connection with said **Work**, labor, and services.
- 62.3 20 NYCRR Section 541.3(d) provides that a **Contractor**'s purchases of tangible personal property that is either incorporated into real property owned by a governmental entity or purchased for and sold to a governmental entity are exempt from sales and use tax. The **City** shall not pay sales tax for any such tangible personal property that it purchases from the **Contractor** pursuant to the **Contract.** With respect to such tangible personal property, the **Contractor**, at the request of the **City**, shall furnish to the **City** such bills of sale and other instruments as may be required by the **City**, properly executed, acknowledged and delivered assuring to the **City** title to such tangible personal property, free of liens and/or encumbrances, and the **Contractor** shall mark or otherwise identify all such tangible personal property as the property of the **City**.
- 62.4 Title to all tangible personal property to be sold by the **Contractor** to the **City** pursuant to the provisions of the **Contract** shall immediately vest in and become the sole property of the **City** upon delivery of such tangible personal property to the **Site**. Notwithstanding such transfer of title, the **Contractor** shall

have the full and continuing responsibility to install such tangible personal property in accordance with the provisions of this **Contract**, protect it, maintain it in a proper condition and forthwith repair, replace and make good any damage thereto, theft or disappearance thereof, and furnish additional tangible personal property in place of any that may be lost, stolen or rendered unusable, without cost to the **City**, until such time as the **Work** covered by the **Contract** is fully accepted by the **City**. Such transfer of title shall in no way affect any of the **Contractor's** obligations hereunder. In the event that, after title has passed to the **City**, any of the tangible personal property is rejected as being defective or otherwise unsatisfactory, title to all such tangible personal property shall be deemed to have been transferred back to the **Contractor**.

- 62.5 The purchase by **Subcontractors** or **Materialmen** of tangible personal property to be sold hereunder shall be a purchase or procurement for resale to the **Contractor** (either directly or through other **Subcontractors**) and therefore not subject to the aforesaid sales and compensating use taxes, provided that the subcontracts and purchase agreements provide for the resale of such tangible personal property and that such subcontracts and purchase agreements are in a form similar to this **Contract** with respect to the separation of the sale of consumable supplies and tangible personal property that the **Contractor** is required to remove from the **Site** during or upon completion of the **Work** from the **Work** and labor, services, and any other matters to be provided, and provided further that the subcontracts and purchase agreements provide separate prices for tangible personal property and all other services and matters. Such separation shall actually be followed in practice, including the separation of payments for tangible personal property from the payments for other **Work** and labor and other things to be provided.
- 62.6 The **Contractor** and its **Subcontractors** and **Materialmen** shall furnish a **Contractor** Exempt Purchase Certificate to all persons, firms or corporations from which they purchase tangible personal property for the performance of the **Work** covered by this **Contract**.
- 62.7 In the event any of the provisions of this Article 62 shall be deemed to be in conflict with any other provisions of this **Contract** or create any ambiguity, then the provisions of this Article 62 shall control.

ARTICLE 63. INVESTIGATION(S) CLAUSE

- 63.1 The parties to this **Contract** agree to cooperate fully and faithfully with any investigation, audit or inquiry conducted by a United States, a State of New York (State) or a **City** governmental agency or authority that is empowered directly or by designation to compel the attendance of witnesses and to examine witnesses under oath, or conducted by the Inspector General of a governmental agency that is a party in interest to the transaction, submitted bid, submitted proposal, contract, lease, permit or license that is the subject of the investigation, audit or inquiry.
- 63.2 If any person who has been advised that his/her statement, and any information from such statement, will not be used against him/her in any subsequent criminal proceeding refuses to testify before a grand jury or other governmental agency or authority empowered directly or by designation to compel the attendance of witnesses and to examine witnesses under oath concerning the award of or performance under any transaction, agreement, lease, permit, contract, or license entered into with the **City**, the State, or any political subdivision or public authority thereof, or the Port Authority of New York and New Jersey, or any local development corporation within the **City**, or any public benefit corporation organized under the **Laws** of the State of New York, or;
- 63.3 If any person refuses to testify for a reason other than the assertion of his/her privilege against self incrimination in an investigation, audit or inquiry conducted by a **City** or State governmental agency or authority empowered directly or by designation to compel the attendance of witnesses and to take testimony under oath, or by the Inspector General of the governmental agency that is a party in interestin, and is

seeking testimony concerning the award of, or performance under any transaction, agreement, lease, permit, contract, or license entered into with the **City**, the State, or any political subdivision thereof or any local development corporation within the **City**, then;

- 63.4 The **Commissioner** whose **Agency** is a party in interest to the transaction, submitted bid, submitted proposal, contract, lease, permit, or license shall convene a hearing, upon not less than five (5) **Days**' written notice to the parties involved to determine if any penalties should attach for the failure of a person to testify.
- 63.5 If any non-governmental party to the hearing requests an adjournment, the **Commissioner** who convened the hearing may, upon granting the adjournment, suspend any contract, lease, permit, or license, pending the final determination pursuant to Article 63.7 without the **City** incurring any penalty or damages for delay or otherwise.
- 63.6 The penalties which may attach after a final determination by the **Commissioner** may include but shall not exceed:
 - 63.6.1 The disqualification for a period not to exceed five (5) years from the date of an adverse determination for any person, or any entity of which such person was a member at the time the testimony was sought, from submitting bids for, or transacting business with, or entering into or obtaining any contract, lease, permit or license with or from the **City**; and/or
 - 63.6.2 The cancellation or termination of any and all such existing **City** contracts, leases, permits or licenses that the refusal to testify concerns and that have not been assigned as permitted under this **Contract**, nor the proceeds of which pledged, to an unaffiliated and unrelated institutional lender for fair value prior to the issuance of the notice scheduling the hearing, without the **City** incurring any penalty or damages on account of such cancellation or termination; monies lawfully due for goods delivered, work done, rentals, or fees accrued prior to the cancellation or termination shall be paid by the **City**.
- 63.7 The **Commissioner** shall consider and address in reaching his/her determination and inassessing an appropriate penalty the factors in Articles 63.7.1 and 63.7.2. The **Commissioner** may also consider, if relevant and appropriate, the criteria established in Articles 63.7.3 and 63.7.4, in addition to any other information which may be relevant and appropriate:
 - 63.7.1 The party's good faith endeavors or lack thereof to cooperate fully and faithfully with any governmental investigation or audit, including but not limited to the discipline, discharge, or disassociation of any person failing to testify, the production of accurate and complete books and records, and the forthcoming testimony of all other members, agents, assignees or fiduciaries whose testimony is sought.
 - 63.7.2 The relationship of the person who refused to testify to any entity that is a party tothe hearing, including but not limited to, whether the person whose testimony is sought has an ownership interest in the entity and/or the degree of authority and responsibility the person has within the entity.
 - 63.7.3 The nexus of the testimony sought to the subject entity and its contracts, leases, permits or licenses with the **City**.
 - 63.7.4 The effect a penalty may have on an unaffiliated and unrelated party or entity thathas a significant interest in an entity subject to penalties under Article 63.6, provided that the party

or entity has given actual notice to the **Commissioner** upon the acquisition of the interest, or at the hearing called for in Article 63.4, gives notice and proves that such interest was previously acquired. Under either circumstance the party or entity shall present evidence at the hearing demonstrating the potential adverse impact a penalty will have on such person or entity.

63.8 Definitions:

- 63.8.1 The term "license" or "permit" as used in this Article 63 shall be defined as a license, permit, franchise or concession not granted as a matter of right.
- 63.8.2 The term "person" as used in this Article 63 shall be defined as any natural person doing business alone or associated with another person or entity as a partner, director, officer, principal or employee.
- 63.8.3 The term "entity" as used in this Article 63 shall be defined as any firm, partnership, corporation, association, joint venture, or person that receives monies, benefits, licenses, leases, or permits from or through the **City** or otherwise transacts business with the **City**.
- 63.8.4 The term "member" as used in this Article 63 shall be defined as any person associated with another person or entity as a partner, director, officer, principal or employee.
- 63.9 In addition to and notwithstanding any other provision of this **Contract**, the **Commissioner** may in his/her sole discretion terminate this **Contract** upon not less than three (3) **Days'** written notice in the event the **Contractor** fails to promptly report in writing to the **Commissioner** of the Department of Investigations ("DOI") of the **City** any solicitation of money, goods, requests for future employment or other benefit or thing of value, by or on behalf of any employee of the **City** or other person, firm, corporation or entity for any purpose which may be related to the procurement or obtaining of this **Contract** by the **Contractor**, or affecting the performance of this **Contract**.

ARTICLE 64. TERMINATION BY THE CITY

- 64.1 In addition to termination pursuant to any other article of this **Contract**, the **Commissioner** may, at any time, terminate this **Contract** by written notice to the **Contractor**. In the event of termination, the **Contractor** shall, upon receipt of such notice, unless otherwise directed by the **Commissioner**:
 - 64.1.1 Stop **Work** on the date specified in the notice;
 - 64.1.2 Take such action as may be necessary for the protection and preservation of the **City's** materials and property;
 - 64.1.3 Cancel all cancelable orders for material and equipment;
 - 64.1.4 Assign to the **City** and deliver to the **Site** or another location designated by the **Commissioner**, any non-cancelable orders for material and equipment that is not capable of use except in the performance of this **Contract** and has been specifically fabricated for the sole purpose of this **Contract** and not incorporated in the **Work**;
 - 64.1.5 Take no action which will increase the amounts payable by the City under this
 - 64.1.5 **Contract**.

- 64.2 In the event of termination by the **City** pursuant to this Article 64, payment to the **Contractor** shall be in accordance with Articles 64.2.1, 64.2.2 or 64.2.3, to the extent that each respective article applies.
 - 64.2.1 Lump Sum Contracts or Items: On all lump sum **Contracts**, or on lump sum items in a **Contract**, the **City** will pay the **Contractor** the sum of the amounts described in Articles 64.2.1(a) and 64.2.1(b), less all payments previously made pursuant to this **Contract**. On lump sum **Contracts** only, the **City** will also pay the **Contractor** an additional sum as provided in Article 64.2.1(c).
 - 64.2.1(a) For **Work** completed prior to the notice of termination, the **Contractor** shall be paid a pro rata portion of the lump sum bid amount, plus approved change orders, based upon the percent completion of the **Work**, as determined by the **Commissioner**. For the purpose of determining the pro rata portion of the lump sum bid amount to which the **Contractor** is entitled, the bid breakdown submitted in accordance with Article 41 shall be considered, but shall not be dispositive. The **Commissioner's** determination hereunder shall be final, binding, and conclusive.
 - 64.2.1(b) For non-cancelable material and equipment that is not capable of use except in the performance of this **Contract** and has been specifically fabricated for the sole purpose of this **Contract**, but not yet incorporated in the **Work**, the **Contractor** shall be paid the lesser of the following, less salvage value:
 - 64.2.1(b)(i) The Direct Cost, as defined in Article 64.2.4; or
 - 64.2.1(b)(ii) The fair and reasonable value, if less than Direct Cost, of such material and equipment, plus necessary and reasonable delivery costs.
 - 64.2.1(b)(iii) In addition, the **Contractor** shall be paid five (5%) percent of the amount described in Article 64.2.1(b)(i) or Article 64.2.1(b)(ii), whichever applies.
 - 64.2.1(c) Except as otherwise provided in Article 64.2.1(d), on all lump sum **Contracts**, the **Contractor** shall be paid the percentage indicated below applied to the difference between the total lump sum bid amount and the total of all payments made prior to the notice of termination plus all payments allowed pursuant to Articles 64.2.1(a) and 64.2.1(b):
 - 64.2.1(c)(i) Five (5%) percent of the first five million (\$5,000,000) dollars; and
 - 64.2.1(c)(ii) Three (3%) percent of any amount between five million (\$5,000,000) dollars and fifteen million (\$15,000,000) dollars; plus
 - 64.2.1(c)(iii) One (1%) percent of any amount over fifteen million (\$15,000,000) dollars.
 - 64.2.1(d) In the event the **City** terminates a lump sum **Contract** pursuant to this Article 64 within ninety (90) **Days** after registration of the **Contract** with the **Comptroller**, the **Contractor** shall be paid one (1%) percent of the difference between the lump sum bid amount and the total of all payments made pursuant to this Article 64.2.
 - 64.2.2 Unit Price Contracts or Items: On all unit price Contracts, or on unit price items in a

Contract, the **City** will pay the **Contractor** the sum of the amounts described in Articles 64.2.2(a) and 64.2.2(b), less all payments previously made pursuant to this **Contract**:

- 64.2.2(a) For all completed units, the unit price stated in the Contract, and
- 64.2.2(b) For units that have been ordered but are only partially completed, the **Contractor** will be paid:
 - 64.2.2(b)(i) A pro rata portion of the unit price stated in the **Contract** based upon the percent completion of the unit and
 - 64.2.2(b)(ii) For non-cancelable material and equipment, payment willbe made pursuant to Article 64.2.1(b).
- 64.2.3 Time and Materials Contracts or Items Based on Time and Material Records: On all **Contracts** or items in a **Contract** where payment for the **Work** is based on time and material records, the **Contractor** shall be paid in accordance with Article 26, less all payments previously made pursuant to this **Contract**.
- 64.2.4 Direct Costs: Direct Costs as used in this Article 64.2 shall mean:
 - 64.2.4(a) The actual purchase price of material and equipment, plus necessary and reasonable delivery costs,
 - 64.2.4(b) The actual cost of labor involved in construction and installation at the **Site**, and
 - 64.2.4(c) The actual cost of necessary bonds and insurance purchased pursuant to requirements of this **Contract** less any amounts that have been or should be refunded by the **Contractor's** sureties or insurance carriers.
 - 64.2.4(d) Direct Costs shall not include overhead.
- 64.3 In no event shall any payments under this Article 64 exceed the **Contract** price for such items.
- 64.4 All payments pursuant to Article 64 shall be in the nature of liquidated damages and shall be accepted by the **Contractor** in full satisfaction of all claims against the **City**.
- 64.5 The **City** may deduct or set off against any sums due and payable pursuant to this Article 64, any deductions authorized by this **Contract** or by **Law** (including but not limited to liquidated damages) and any claims it may have against the **Contractor**. The **City's** exercise of the right to terminate the **Contract** pursuant to this Article 64 shall not impair or otherwise effect the **City's** right to assert any claims it may have against the **Contractor** in a plenary action.
- 64.6 Where the **Work** covered by the **Contract** has been substantially completed, as determined in writing by the **Commissioner**, termination of the **Work** shall be handled as an omission of **Work** pursuant to Articles 29 and 33, in which case a change order will be issued to reflect an appropriate reduction in the **Contract** sum, or if the amount is determined after final payment, such amount shall be paid by the **Contractor**.

ARTICLE 65. CHOICE OF LAW, CONSENT TO JURISDICTION AND VENUE

- 65.1 This **Contract** shall be deemed to be executed in the **City** regardless of the domicile of the **Contractor**, and shall be governed by and construed in accordance with the **Laws** of the State of New York and the **Laws** of the United States, where applicable.
- 65.2 The parties agree that any and all claims asserted against the **City** arising under this **Contract** or related thereto shall be heard and determined in the courts of the State of New York ("New York State Courts") located in the **City** and County of New York. To effect this **Contract** and intent, the **Contractor** agrees:
 - 65.2.1 If the **City** initiates any action against the **Contractor** in Federal court or in a New York State Court, service of process may be made on the **Contractor** either in person, wherever such **Contractor** may be found, or by registered mail addressed to the **Contractor** at its address as set forth in this **Contract**, or to such other address as the **Contractor** may provide to the **City** in writing; and
 - 65.2.2 With respect to any action between the **City** and the **Contractor** in a New York State Court, the **Contractor** hereby expressly waives and relinquishes any rights it might otherwise have:
 - 65.2.2(a) To move to dismiss on grounds of forum non conveniens;
 - 65.2.2(b) To remove to Federal Court; and
 - 65.2.2(c) To move for a change of venue to a New York State Court outside New York County.
 - 65.2.3 With respect to any action brought by the **City** against the **Contractor** in a Federal Court located in the **City**, the **Contractor** expressly waives and relinquishes any right it might otherwise have to move to transfer the action to a Federal Court outside the **City**.
 - 65.2.4 If the **Contractor** commences any action against the **City** in a court located other than in the **City** and County of New York, upon request of the **City**, the **Contractor** shall either consent to a transfer of the action to a New York State Court of competent jurisdiction located in the **City** and County of New York or, if the Court where the action is initially brought will not or cannot transfer the action, the **Contractor** shall consent to dismiss such action without prejudice and may thereafter reinstate the action in a New York State Court of competent jurisdiction in New York County.
- 65.3 If any provision(s) of this Article 65 is held unenforceable for any reason, each and all other provision(s) shall nevertheless remain in full force and effect.

ARTICLE 66. PARTICIPATION IN AN INTERNATIONAL BOYCOTT

66.1 The **Contractor** agrees that neither the **Contractor** nor any substantially owned affiliated company is participating or shall participate in an international boycott in violation of the provisions of the Federal Export Administration Act of 1979, as amended, or the regulations of the United States Department of Commerce (Commerce Department) promulgated thereunder.

- 66.2 Upon the final determination by the Commerce Department or any other agency of the United States as to, or conviction of the **Contractor** or a substantially-owned affiliated company thereof for participation in an international boycott in violation of the provisions of the Export Administration Act of 1979, as amended, or the regulations promulgated thereunder, the **Comptroller** may, at his/her option, render forfeit and void this **Contract**.
- 66.3 The **Contractor** shall comply in all respects, with the provisions of Section 6-114 of the Administrative Code and the rules and regulations issued by the **Comptroller** thereunder.

ARTICLE 67. LOCALLY BASED ENTERPRISE PROGRAM

- 67.1 This **Contract** is subject to the requirements of Section 6-108.1 of the Administrative Code and regulations promulgated thereunder. No construction contract shall be awarded unless and until these requirements have been complied with in their entirety; however, compliance with this Article 67 is not required if the Agency sets Subcontractor Participation Goals for Minority- and Women-Owned Business Enterprises (M/WBEs).
- 67.2 Unless specifically waived by the **Commissioner** with the approval of the Division of Economic and Financial Opportunity of the **City** Department of Business Services, if any portion of the **Contract** is subcontracted, not less than ten (10%) percent of the total dollar amount of the **Contract** shall be awarded to locally based enterprises (LBEs); except that where less than ten (10%) percent of the total dollar amount of the **Contract** is subcontracted, such lesser percentage shall be so awarded.
 - 67.3 The **Contractor** shall not require performance and payment bonds from LBE **Subcontractors**.
- 67.4 If the **Contractor** has indicated prior to award that no **Work** will be subcontracted, no **Work** shall be subcontracted without the prior approval of the **Commissioner**, which shall be granted only if the **Contractor** makes a good faith effort beginning at least six (6) weeks before the **Work** is to be performed to obtain LBE **Subcontractors** to perform the **Work**.
- 67.5 If the **Contractor** has not identified sufficient LBE **Subcontractors** prior to award, it shall sign a letter of compliance stating that it complies with Section 6-108.1 of the Administrative Code, recognizes that achieving the LBE requirement is a condition of its **Contract**, and shall submit documentation demonstrating its good faith efforts to obtain LBEs. After award, the **Contractor** shall begin to solicit LBE's to perform subcontracted **Work** at least six (6) weeks before the date such **Work** is to be performed and shall demonstrate that a good faith effort has been made to obtain LBEs on each subcontract until it meets the required percentage.
- 67.6 Failure of the **Contractor** to comply with the requirements of Section 6-108.1 of the Administrative Code and the regulations promulgated thereunder shall constitute a material breach of this **Contract**. Remedy for such breach may include the imposition of any or all of the following sanctions:
 - 67.6.1 Reducing the **Contractor's** compensation by an amount equal to the dollar value of the percentage of the LBE subcontracting requirement not complied with;
 - 67.6.2 Declaring the **Contractor** in default;
 - 67.6.3 If the **Contractor** is an LBE, de-certifying and declaring the **Contractor** ineligible to participate in the LBE program for a period of up to three (3) years.

ARTICLE 68. ANTITRUST

68.1 The **Contractor** hereby assigns, sells, and transfers to the **City** all right, title, and interest in and to any claims and causes of action arising under the antitrust **Laws** of New York State or of the United States relating to the particular goods or services purchased or procured by the **City** under this **Contract**.

ARTICLE 69. MacBRIDE PRINCIPLES PROVISIONS

- 69.1 Notice To All Prospective **Contractors**:
 - 69.1.1 Local Law No. 34 of 1991 became effective on September 10, 1991 and added Section 6-115.1 of the Administrative Code. The local **Law** provides for certain restrictions on **City Contracts** to express the opposition of the people of the **City** to employment discrimination practices in Northern Ireland to promote freedom of work-place opportunity.
 - 69.1.2 Pursuant to Section 6-115.1, prospective **Contractors** for **Contracts** to provide goods or services involving an expenditure of an amount greater than ten thousand (\$10,000.) dollars, or for construction involving an amount greater than fifteen thousand (\$15,000.) dollars, are asked to sign a rider in which they covenant and represent, as a material condition of their **Contract**, that any business operations in Northern Ireland conducted by the **Contractor** and any individual or legal entity in which the **Contractor** holds a ten (10%) percent or greater ownership interest in the **Contractor** will be conducted in accordance with the MacBride Principles of nondiscrimination in employment.
 - 69.1.3 Prospective **Contractors** are not required to agree to these conditions. However, in the case of **Contracts** let by competitive sealed bidding, whenever the lowest responsible bidder has not agreed to stipulate to the conditions set forth in this notice and another bidder who has agreed to stipulate to such conditions has submitted a bid within five (5%) percent of the lowest responsible bid for a **Contract** to supply goods, services or contraction of comparable quality, the **Agency** shall refer such bids to the Mayor, the Speaker or other officials, as appropriate, who may determine, in accordance with applicable **Law**, that it is in the best interest of the **City** that the **Contract** be awarded to other than the lowest responsible pursuant to Section 313(b)(2) of the **City** Charter.
 - 69.1.4 In the case of **Contracts** let by other than competitive sealed bidding, if a prospective **Contractor** does not agree to these conditions, no **Agency**, elected official or the **City** Council shall award the **Contract** to that bidder unless the **Agency** seeking to use the goods, services or construction certifies in writing that the **Contract** is necessary for the **Agency** to perform its functions and there is no other responsible **Contractor** who will supply goods, services or construction of comparable quality at a comparable price.
- 69.2 In accordance with Section 6-115.1 of the Administrative Code, the **Contractor** stipulates that such **Contractor** and any individual or legal entity in which the **Contractor** holds a ten (10%) percent or greater ownership interest in the **Contractor** either:
 - 69.2.1 Have no business operations in Northern Ireland, or
 - 69.2.2 Shall take lawful steps in good faith to conduct any business operations they have in

Northern Ireland in accordance with the MacBride Principles, and shall permit independent monitoring of their compliance with such principles.

- 69.3 For purposes of this Article, the following terms shall have the following meanings:
 - 69.3.1 "MacBride Principles" shall mean those principles relating to nondiscrimination in employment and freedom of work-place opportunity which require employers doing business in Northern Ireland to:
 - 69.3.1(a) increase the representation of individuals from under-represented religious groups in the workforce, including managerial, supervisory, administrative, clerical and technical jobs;
 - 69.3.1(b) take steps to promote adequate security for the protection of employees from under-represented religious groups both at the work-place and while traveling to and from **Work**:
 - 69.3.1(c) ban provocative religious or political emblems from the workplace;
 - 69.3.1(d) publicly advertise all job openings and make special recruitment efforts to attract applicants from under-represented religious groups;
 - 69.3.1(e) establish layoff, recall, and termination procedures which do not in practice favor a particular religious group;
 - 69.3.1(f) abolish all job reservations, apprenticeship restrictions and different employment criteria which discriminate on the basis of religion;
 - 69.3.1(g) develop training programs that will prepare substantial numbers of current employees from under-represented religious groups for skilled jobs, including the expansion of existing programs and the creation of new programs to train, upgrade, and improve the skills of workers from under-represented religious groups;
 - 69.3.1(h) establish procedures to asses, identify, and actively recruit employees from under-represented religious groups with potential for further advancement; and
 - 69.3.1(i) appoint a senior management staff member to oversee affirmative actionefforts and develop a timetable to ensure their full implementation.
- 69.4 The **Contractor** agrees that the covenants and representations in Article 69.2 are material conditions to this **Contract**. In the event the **Agency** receives information that the **Contractor** who made the stipulation required by this Article 69 is in violation thereof, the **Agency** shall review such information and give the **Contractor** an opportunity to respond. If the **Agency** finds that a violation has occurred, the **Agency** shall have the right to declare the **Contractor** in default in default and/or terminate this **Contract** for cause and procure supplies, services or **Work** from another source in the manner the **Agency** deems proper. In the event of such termination, the **Contractor** shall pay to the **Agency**, or the **Agency** in its sole discretion may withhold from any amounts otherwise payable to the **Contractor**, the difference between the **Contract** price for the uncompleted portion of this **Contract** and the cost to the **Agency** of completing performance of this **Contract** either itself or by engaging another **Contractor** or **Contractors**. In the case of a requirement **Contract**, the **Contractor** shall be liable for such difference in price for the entire amount of supplies required by the **Agency** for the uncompleted term of **Contractor**'s **Contract**. In the case of a construction **Contract**, the **Agency** shall also have the right to hold the **Contractor** in partial or total default in

accordance with the default provisions of this **Contract**, and/or may seek debarment or suspension of the **Contractor**. The rights and remedies of the **Agency** hereunder shall be in addition to, and not in lieu of, any rights and remedies the **Agency** has pursuant to this **Contract** or by operation of **Law**.

ARTICLE 70. ELECTRONIC FILING/NYC DEVELOPMENT HUB

70.1 The **Contractor** shall electronically file all alteration type-2 and alteration type-3 applications via the New York City Development Hub Web site, except applications for the following types of minor alterations: enlargements, curb cuts, legalizations, fire alarms, builders pavement plans, and jobs filed on Landmark Preservation Commission calendared properties. All such filings must be professionally certified. Information about electronic filing via the New York City Development Hub is available on the **City** Department of Buildings Web site at www.nyc.gov/buildings.

ARTICLE 71. PROHIBITION OF TROPICAL HARDWOODS

71.1 Tropical hardwoods, as defined in Section 165 of the New York State Finance Law (Finance Law), shall not be utilized in the performance of this **Contract** except as expressly permitted by Section 165 of the Finance Law.

ARTICLE 72. CONFLICTS OF INTEREST

72.1 Section 2604 of the **City** Charter and other related provisions of the **City** Charter, the Administrative Code, and the Penal Law are applicable under the terms of this **Contract** in relation to conflicts of interest and shall be extended to **Subcontractors** authorized to perform **Work**, labor and services pursuant to this **Contract** and further, it shall be the duty and responsibility of the **Contractor** so inform its respective **Subcontractors**. Notice is hereby given that, under certain circumstances, penalties may be invoked against the donor as well as the recipient of any form of valuable gift.

ARTICLE 73. MERGER CLAUSE

73.1 The written **Contract** herein, contains all the terms and conditions agreed upon by the parties hereto, and no other agreement, oral or otherwise, regarding the subject matter of this **Contract** shall be deemed to exist or to bind any of the parties hereto, or to vary any of the terms contained herein.

ARTICLE 74. STATEMENT OF WORK

74.1 The **Contractor** shall furnish all labor and materials and perform all **Work** in strictaccordance with the **Specifications** and **Addenda** thereto, numbered as shown in Schedule A.

ARTICLE 75. COMPENSATION TO BE PAID TO CONTRACTOR

75.1 The **City** will pay and the **Contractor** will accept in full consideration for the performance of the **Contract**, subject to additions and deductions as provided herein, the total sum shown in Schedule A, this said sum being the amount at which the **Contract** was awarded to the **Contractor** at a public letting thereof, based upon the **Contractor**'s bid for the **Contract**.

ARTICLE 76. ELECTRONIC FUNDS TRANSFER

- 76.1 In accordance with Section 6-107.1 of the Administrative Code, the **Contractor** agrees to accept payments under this **Contract** from the **City** by electronic funds transfer (EFT). An EFT is any transfer of funds, other than a transaction originated by check, draft or similar paper instrument, which is initiated through an electronic terminal, telephonic instrument or computer or magnetic tape so as to order, instruct or authorize a financial institution to debit or credit an account. Prior to the first payment made under this **Contract**, the **Contractor** shall designate one financial institution or other authorized payment agent and shall complete the attached "EFT Vendor Payment Enrollment Form" in order to provide the Commissioner of the **City** Department of Finance with information necessary for the **Contractor** to receive electronic funds transfer payments through a designated financial institution or authorized payment agent. The crediting of the amount of a payment to the appropriate account on the books of a financial institution or other authorized payment agent designated by the **Contractor** shall constitute full satisfaction by the **City** for the amount of the payment under this **Contract**. The account information supplied by the **Contractor** to facilitate the electronic funds transfer shall remain confidential to the fullest extent provided by **Law**.
- 76.2 The **Commissioner** may waive the application of the requirements of this Article 76 to payments on contracts entered into pursuant to Section 315 of the **City** Charter. In addition, the Commissioner of the Department of Finance and the Comptroller may jointly issue standards pursuant to which the **Agency** may waive the requirements of this Article 76 for payments in the following circumstances: (i) for individuals or classes of individuals for whom compliance imposes a hardship; (ii) for classifications or types of checks; or (iii) in other circumstances as may be necessary in the interest of the **City**.

ARTICLE 77. RECORDS RETENTION

77.1 The **Contractor** agrees to retain all books, records, and other documents relevant to this **Contract** for six years after the final payment or termination of this **Contract**, whichever is later. **City**, state, and federal auditors and any other persons duly authorized by the **City** shall have full access to and the right to examine any such books, records, and other documents during the retention period.

ARTICLE 78. EXAMINATION AND VIEWING OF SITE, CONSIDERATION OF OTHER SOURCES OF INFORMATION AND CHANGED SITE CONDITIONS

78.1 Pre-Bidding (Investigation) Viewing of Site – Bidders must carefully view and examine the **Site** of the proposed **Work**, as well as its adjacent area, and seek other usual sources of information, for they will be conclusively presumed to have full knowledge of any and all conditions and hazards on, aboutor above the **Site** relating to or affecting in any way the performance of the **Work** to be done under the **Contract** that were or should have been known by a reasonably prudent bidder. To arrange a date for visiting the **Site**,

bidders are to contact the **Agency** contact person specified in the bid documents.

78.2 Should the **Contractor** encounter during the progress of the Work site conditions or environmental hazards at the **Site** materially differing from any shown on the **Contract Drawings** or indicated in the **Specifications** or such conditions or environmental hazards as could not reasonablyhave been anticipated by the **Contractor**, which conditions or hazards will materially affect the cost of the **Work** to be done under the **Contract**, the attention of the **Commissioner** must be called immediately to such conditions or hazards before they are disturbed. The **Commissioner** shall thereupon promptly investigate the conditions or hazards. If the **Commissioner** finds that they do so materially differ, and that they could not have been reasonably anticipated by the **Contractor**, the **Contract** may be modified with the **Commissioner**'s written approval.

ARTICLE 79. PARTICIPATION BY MINORITY-OWNED AND WOMEN-OWNED BUSINESS ENTERPRISES IN CITY PROCUREMENT

ARTICLE I. M/WBE PROGRAM

Section 6-129 of the Administrative Code of the City of New York ("Section 6-129") establishes the program for participation in City procurement ("M/WBE Program") by minority- owned business enterprises ("MBEs") and women-owned business enterprises ("WBEs"), certified in accordance with Section 1304 of the New York City Charter. As stated in Section 6- 129, the intent of the program is to address the impact of discrimination on the City's procurement process, and to promote the public interest in avoiding fraud and favoritism in the procurement process, increasing competition for City business, and lowering contract costs. The contract provisions contained herein are pursuant to Section 6-129, and the rules of the Department of Small Business Services ("DSBS") promulgated thereunder.

If this Contract is subject to the M/WBE Program established by Section 6-129, the specific requirements of MBE and/or WBE participation for this Contract are set forth in Schedule B of the Contract (entitled the "M/WBE Utilization Plan") and are detailed below.

The Contractor must comply with all applicable MBE and WBE requirements for this Contract.

All provisions of Section 6-129 are hereby incorporated in the Contract by reference and all terms used herein that are not defined herein shall have the meanings given such terms in Section 6-129.

References to MBEs or WBEs shall also include such businesses certified pursuant to the executive law where credit is required by section 311 of the New York City Charter or other provision of law.

Article I, Part A, below, sets forth provisions related to the participation goals for construction, standard and professional services contracts.

Article I, Part B, below, sets forth miscellaneous provisions related to the M/WBE Program.

PART A: PARTICIPATION GOALS FOR CONSTRUCTION, STANDARD AND PROFESSIONAL SERVICES CONTRACTS OR TASK ORDERS

1. The MBE and/or WBE Participation Goals established for this Contract or Task Orders issued pursuant to this Contract, ("Participation Goals"), as applicable, are set forth on Schedule B, Part 1 to this Contract (see Page 1, Line 1 Total Participation Goals) or will be set forth on Schedule B, Part 1 to Task Orders issued pursuant to this Contract, as applicable.

The Participation Goals represent a percentage of the total dollar value of the Contract or Task Order, as applicable, that may be achieved by awarding subcontracts to firms certified with DSBS as MBEs and/or WBEs, and/or by crediting the participation of prime contractors and/or qualified joint ventures as provided in Section 3 below, unless the goals have been waived or modified by Agency in accordance with Section 6-129 and Part A, Sections 10 and 11 below, respectively.

- 2. If Participation Goals have been established for this Contract or Task Orders issued pursuant to this Contract, Contractor agrees or shall agree as a material term of the Contract that Contractor shall be subject to the Participation Goals, unless the goals are waived or modified by Agency in accordance with Section 6-129 and Part A, Sections 10 and 11 below, respectively.
- 3. If Participation Goals have been established for this Contract or Task Order issued pursuant to this Contract, a Contractor that is an MBE and/or WBE shall be permitted to count its own participation toward fulfillment of the relevant Participation Goal, provided that in accordance with Section 6-129 the value of Contractor's participation shall be determined by subtracting from the total value of the Contract or Task Order, as applicable, any amounts that the Contractor pays to direct subcontractors (as defined in Section 6-129(c)(13)), and provided further that a Contractor that is certified as both an MBE and a WBE may count its own participation either toward the goal for MBEs or the goal for WBEs, but not both.

A Contractor that is a qualified joint venture (as defined in Section 6-129(c)(30)) shall be permitted to count a percentage of its own participation toward fulfillment of the relevant Participation Goal. In accordance with Section 6-129, the value of Contractor's participation shall be determined by subtracting from the total value of the Contract or Task Order, as applicable, any amounts that Contractor pays to direct subcontractors, and then multiplying the remainder by the percentage to be applied to total profit to determine the amount to which an MBE or WBE is entitled pursuant to the joint venture agreement, provided that where a participant in a joint venture is certified as both an MBE and a WBE, such amount shall be counted either toward the goal for MBEs or the goal for WBEs, but not both.

- 4. A. If Participation Goals have been established for this Contract, a prospective contractor shall be required to submit with its bid or proposal, as applicable, a completed Schedule B, M/WBE Utilization Plan, Part 2 (see Pages1-2) indicating: (a) whether the contractor is an MBE or WBE, or qualified joint venture; (b) the percentage of work it intends to award to direct subcontractors; (c) in cases where the contractor intends to award direct subcontracts, a description of the type and dollar value of work designated for participation by MBEs and/or WBEs, and the time frames in which such work is scheduled to begin and end; as well as the name, addresses, and telephone numbers of the M/WBE subcontractors if required by the solicitation; and (d) the prospective contractor's required certification and affirmations. In the event that this M/WBE Utilization Plan indicates that the bidder or proposer, as applicable, does not intend to meet the Participation Goals, the bid or proposal, as applicable, shall be deemed non-responsive, unless Agency has granted the bidder or proposer, as applicable, a pre-award waiver of the Participation Goals in accordance with Section 6-129 and Part A, Section 10 below.
- B. (i) If this Contract is for a master services agreement or other requirements type contract that will result in the issuance of Task Orders that will be individually registered ("Master Services Agreement") and is subject to M/WBE Participation Goals, a prospective contractor shall be required to submit with its bid or proposal, as applicable, a completed Schedule B, M/WBE Participation Requirements for Master Services Agreements That Will Require Individually Registered Task Orders, Part 2 (page 2) indicating the prospective contractor's certification and required affirmations to make all reasonable good faith efforts to meet participation goals established on each individual Task Order issued pursuant to this Contract, or if a partial waiver is obtained or such goals are modified by the Agency, to meet the modified Participation Goals by soliciting and obtaining the participation of certified MBE and/or WBE firms. In the event that the Schedule B indicates that the bidder or proposer, as applicable, does not intend to meet the Participation Goals that may be established on Task Orders issued pursuant to this Contract, the bid or proposal, as applicable, shall be deemed non-responsive.

- (ii) Participation Goals on a Master Services Agreement will be established for individual Task Orders issued after the Master Services Agreement is awarded. If Participation Goals have been established on a Task Order, a contractor shall be required to submit a Schedule B M/WBE Utilization Plan For Independently Registered Task Orders That Are Issued Pursuant to Master Services Agreements, Part 2 (see Pages 1-2) indicating: (a) whether the contractor is an MBE or WBE, or qualified joint venture; (b) the percentage of work it intends to award to direct subcontractors; (c) in cases where the contractor intends to award direct subcontracts, a description of the type and dollar value of work designated for participation by MBEs and/or WBEs, and the time frames in which such work is scheduled to begin and end; as well as the name, addresses, and telephone numbers of the M/WBE subcontractors if required by the solicitation; and (d) the prospective contractor's required certification and affirmations. The contractor must engage in good faith efforts to meet the Participation Goals as established for the Task Order unless Agency has granted the contractor a pre-award waiver of the Participation Goals in accordance with Section 6-129 and Part A, Section 10 below.
- THE BIDDER/PROPOSER MUST COMPLETE THE SCHEDULE B INCLUDED HEREIN (SCHEDULE B, PART 2). A SCHEDULE B SUBMITTED BY THE BIDDER/PROPOSER WHICH DOES NOT INCLUDE THE VENDOR CERTIFICATION AND REQUIRED AFFIRMATIONS WILL BE DEEMED TO BE NON-RESPONSIVE, UNLESS A FULL WAIVER OF THE PARTICIPATION GOALS IS GRANTED (SCHEDULE B, PART 3). IN THE EVENT **THAT DETERMINES THAT** THE BIDDER/PROPOSER HAS SUBMITTED A SCHEDULE B WHERE THE VENDOR CERTIFICATION AND REQUIRED AFFIRMATIONS ARE COMPLETED BUT OTHER ASPECTS OF THE SCHEDULE B ARE NOT COMPLETE, OR CONTAIN A COPY OR COMPUTATION ERROR THAT IS AT ODDS WITH THE VENDOR CERTIFICATION AND AFFIRMATIONS, THE BIDDER/PROPOSER WILL BE NOTIFIED BY THE AGENCY AND WILL BE GIVEN FOUR (4) CALENDAR DAYS FROM RECEIPT OF NOTIFICATION TO CURE THE SPECIFIED DEFICIENCIES AND RETURN A COMPLETED SCHEDULE B TO THE AGENCY. FAILURE TO DO SO WILL RESULT IN A DETERMINATION THAT THE BID/PROPOSAL IS NON-RESPONSIVE. RECEIPT OF NOTIFICATION IS DEFINED AS THE DATE NOTICE IS E-MAILED OR FAXED (IF THE BIDDER/PROPOSER HAS PROVIDED AN E-MAIL ADDRESS OR FAX NUMBER), OR NO LATER THAN FIVE (5) CALENDAR DAYS FROM THE DATE OF MAILING OR UPON DELIVERY, IF DELIVERED.
- Where an M/WBE Utilization Plan has been submitted, the Contractor shall, within 30 days of issuance by Agency of a notice to proceed, submit a list of proposed persons or entities to which it intends to award subcontracts within the subsequent 12 months. In the case of multi- year contracts, such list shall also be submitted every year thereafter. The Agency may also require the Contractor to report periodically about the contracts awarded by its direct subcontractors to indirect subcontractors (as defined in Section 6-129(c)(22)). PLEASE NOTE: If this Contract is a public works project subject to GML §101(5) (i.e., a contract valued at or below \$3M for projects in New York City) or if the Contract is subject to a project labor agreement in accordance with Labor Law §222, and the bidder is required to identify at the time of bid submission its intended subcontractors for the Wicks trades (plumbing and gas fitting; steam heating, hot water heating, ventilating and air conditioning (HVAC); and electric wiring), the Contractor must identify all those to which it intends to award construction subcontracts for any portion of the Wicks trade work at the time of bid submission, regardless of what point in the life of the contract such subcontracts will occur. In identifying intended subcontractors in the bid submission, bidders may satisfy any Participation Goals established for this Contract by proposing one or more subcontractors that are MBEs and/or WBEs for any portion of the Wicks trade work. In the event that the Contractor's selection of a subcontractor is disapproved, the Contractor shall have a reasonable time to propose alternate subcontractors.
- 6. MBE and WBE firms must be certified by DSBS in order for the Contractor to credit such firms' participation toward the attainment of the Participation Goals. Such certification must occur prior to the firms' commencement of work. A list of city-certified MBE and WBE firms may be obtained from the DSBS website at www.nyc.gov/buycertified, by emailing DSBS at buyer@sbs.nyc.gov, by calling (212) 513-6451, or by visiting or writing DSBS at One Liberty Plaza ., New York, New York, 10006, 11th floor. Eligible firms that have not yet

been certified may contact DSBS in order to seek certification by visiting www.nyc.gov/getcertified, emailing MWBE@sbs.nyc.gov, or calling the DSBS certification helpline at (212) 513-6311. A firm that is certified as both an MBE and a WBE may be counted either toward the goal for MBEs or the goal for WBEs, but not both. No credit shall be given for participation by a graduate MBE or graduate WBE, as defined in Section 6-129(c)(20).

- 7. Where an M/WBE Utilization Plan has been submitted, the Contractor shall, with each voucher for payment, and/or periodically as Agency may require, submit statements, certified under penalty of perjury, which shall include, but not be limited to,: the total amount the Contractor paid to its direct subcontractors, and, where applicable pursuant to Section 6-129(j), the total amount direct subcontractors paid to indirect subcontractors; the names, addresses and contact numbers of each MBE or WBE hired as a subcontractor by the Contractor, and, where applicable, hired by any of the Contractor's direct subcontractors; and the dates and amounts paid to each MBE or WBE. The Contractor shall also submit, along with its voucher for final payment: the total amount it paid to subcontractors, and, where applicable pursuant to Section 6- 129(j), the total amount its direct subcontractors paid directly to their indirect subcontractors; and a final list, certified under penalty of perjury, which shall include the name, address and contact information of each subcontractor that is an MBE or WBE, the work performed by, and the dates and amounts paid to each.
- 8. If payments made to, or work performed by, MBEs or WBEs are less than the amount specified in the Contractor's M/WBE Utilization Plan, Agency shall take appropriate action, in accordance with Section 6-129 and Article II below, unless the Contractor has obtained a modification of its M/WBE Utilization Plan in accordance with Section 6-129 and Part A, Section 11 below.
- 9. Where an M/WBE Utilization Plan has been submitted, and the Contractor requests a change order the value of which exceeds the greater of 10 percent of the Contract or Task Order, as applicable, or \$500,000, Agency shall review the scope of work for the Contract or Task Order, as applicable, and the scale and types of work involved in the change order, and determine whether the Participation Goals should be modified.
- 10. Pre-award waiver of the Participation Goals. (a) A bidder or proposer, or contractor with respect to a Task Order, may seek a pre-award full or partial waiver of the Participation Goals in accordance with Section 6-129, which requests that Agency change one or more Participation Goals on the grounds that the Participation Goals are unreasonable in light of the availability of certified firms to perform the services required, or by demonstrating that it has legitimate business reasons for proposing a lower level of subcontracting in its M/WBE Utilization Plan.
- (b) To apply for a full or partial waiver of the Participation Goals, a bidder, proposer, or contractor, as applicable, must complete Part 3 of Schedule B and submit such request no later than seven (7) calendar days prior to the date and time the bids, proposals, or Task Orders are due, in writing by email at MWBEModification@ddc.nyc.gov. Full or partial waiver requests that are received later than seven (7) calendar days prior to the date and time the bids, proposals, or Task Orders are due may be rejected as untimely. Bidders, proposers, or contractors, as applicable, who have submitted timely requests will receive an Agency response by no later than two (2) calendar days prior to the due date for bids, proposals, or Task Orders; provided, however, that if that date would fall on a weekend or holiday, an Agency response will be provided by close-of-business on the business day before such weekend or holiday date.
- (c) If the Agency determines that the Participation Goals are unreasonable in light of the availability of certified firms to perform the services required, it shall revise the solicitation and extend the deadline for bids and proposals, or revise the Task Order, as applicable.
- (d) Agency may grant a full or partial waiver of the Participation Goals to a bidder, proposer or contractor, as applicable, who demonstrates—before submission of the bid, proposal or Task Order, as applicable—that it has legitimate business reasons for proposing the level of subcontracting in its M/WBE Utilization Plan. In making its determination, Agency shall consider factors that shall include, but not be limited

to, whether the bidder, proposer or contractor, as applicable, has the capacity and the bona fide intention to perform the Contract without any subcontracting, or to perform the Contract without awarding the amount of subcontracts represented by the Participation Goals. In making such determination, Agency may consider whether the M/WBE Utilization Plan is consistent with past subcontracting practices of the bidder, proposer or contractor, as applicable, whether the bidder, proposer or contractor, as applicable, has made efforts to form a joint venture with a certified firm, and whether the bidder, proposer, or contractor, as applicable, has made good faith efforts to identify other portions of the Contract that it intends to subcontract.

- 11. Modification of M/WBE Utilization Plan. (a) A Contractor may request a modification of its M/WBE Utilization Plan after award of this Contract. PLEASE NOTE: If this Contract is a public works project subject to GML §101(5) (i.e., a contract valued at or below \$3M for projects in New York City) or if the Contract is subject to a project labor agreement in accordance with Labor Law §222, and the bidder is required to identify at the time of bid submission its intended subcontractors for the Wicks trades (plumbing and gas fitting; steam heating, hot water heating, ventilating and air conditioning (HVAC); and electric wiring), the Contractor may request a Modification of its M/WBE Utilization Plan as part of its bid submission. The Agency may grant a request for Modification of a Contractor's M/WBE Utilization Plan if it determines that the Contractor has established, with appropriate documentary and other evidence, that it made reasonable, good faith efforts to meet the Participation Goals. In making such determination, Agency shall consider evidence of the following efforts, as applicable, along with any other relevant factors:
 - (i) The Contractor advertised opportunities to participate in the Contract, where appropriate, in general circulation media, trade and professional association publications and small business media, and publications of minority and women's business organizations;
 - (ii) The Contractor provided notice of specific opportunities to participate in the Contract, in a timely manner, to minority and women's business organizations;
 - (iii) The Contractor sent written notices, by certified mail or facsimile, in a timely manner, to advise MBEs or WBEs that their interest in the Contract was solicited;
 - (iv) The Contractor made efforts to identify portions of the work that could be substituted for portions originally designated for participation by MBEs and/or WBEs in the M/WBE Utilization Plan, and for which the Contractor claims an inability to retain MBEs or WBEs;
 - (v) The Contractor held meetings with MBEs and/or WBEs prior to the date their bids or proposals were due, for the purpose of explaining in detail the scope and requirements of the work for which their bids or proposals were solicited;
 - (vi) The Contractor made efforts to negotiate with MBEs and/or WBEs as relevant to perform specific subcontracts, or act as suppliers or service providers;
 - (vii) Timely written requests for assistance made by the Contractor to Agency's M/WBE liaison officer and to DSBS:
 - (viii) Description of how recommendations made by DSBS and Agency were acted upon and an explanation of why action upon such recommendations did not lead to the desired level of participation of MBEs and/or WBEs.

Agency's M/WBE officer shall provide written notice to the Contractor of the determination.

- (b) The Agency may modify the Participation Goals when the scope of the work has been changed by the Agency in a manner that affects the scale and types of work that the Contractor indicated in its M/WBE Utilization Plan would be awarded to subcontractors.
- 12. If the Contractor was required to identify in its bid or proposal the MBEs and/or WBEs they intended to use in connection with the performance of the Contract or Task Order, substitutions to the identified firms may only be made with the approval of the Agency, which shall only be given when the Contractor has proposed to use a firm that would satisfy the Participation Goals to the same extent as the firm previously identified, unless the Agency determines that the Contractor has established, with appropriate documentary and other evidence, that it made reasonable, good faith efforts. In making such determination, the Agency shall require evidence of the

efforts listed in Section 11(a) above, as applicable, along with any other relevant factors.

- 13. If this Contract is for an indefinite quantity of construction, standard or professional services or is a requirements type contract and the Contractor has submitted an M/WBE Utilization Plan and has committed to subcontract work to MBEs and/or WBEs in order to meet the Participation Goals, the Contractor will not be deemed in violation of the M/WBE Program requirements for this Contract with regard to any work which was intended to be subcontracted to an MBE and/or WBE to the extent that the Agency has determined that such work is not needed.
- 14. If Participation Goals have been established for this Contract or a Task Order issued pursuant to this Contract, at least once annually during the term of the Contract or Task Order, as applicable, Agency shall review the Contractor's progress toward attainment of its M/WBE Utilization Plan, including but not limited to, by reviewing the percentage of work the Contractor has actually awarded to MBE and/or WBE subcontractors and the payments the Contractor made to such subcontractors.
- 15. If Participation Goals have been established for this Contract or a Task Order issued pursuant to this Contract, Agency shall evaluate and assess the Contractor's performance in meeting those goals, and such evaluation and assessment shall become part of the Contractor's overall contract performance evaluation.

PART B: MISCELLANEOUS

The Contractor shall take notice that, if this solicitation requires the establishment of a M/WBE Utilization Plan, the resulting contract may be audited by DSBS to determine compliance with Section 6-129. See §6-129(e)(10). Furthermore, such resulting contract may also be examined by the City's Comptroller to assess compliance with the M/WBE Utilization Plan.

- 1. Pursuant to DSBS rules, construction contracts that include a requirement for a M/WBE Utilization Plan shall not be subject to the law governing Locally Based Enterprises set forth in Section 6-108.1 of the Administrative Code of the City of New York.
- 2. DSBS is available to assist contractors and potential contractors in determining the availability of MBEs and/or WBEs to participate as subcontractors, and in identifying opportunities that are appropriate for participation by MBEs and/or WBEs in contracts.
- 3. Prospective contractors are encouraged to enter into qualified joint venture agreements with MBEs and/or WBEs as defined by Section 6-129(c)(30).
- 4. By submitting a bid or proposal the Contractor hereby acknowledges its understanding of the M/WBE Program requirements set forth herein and the pertinent provisions of Section 6-129, and any rules promulgated thereunder, and if awarded this Contract, the Contractor hereby agrees to comply with the M/WBE Program requirements of this Contract and pertinent provisions of Section 6-129, and any rules promulgated thereunder, all of which shall be deemed to be material terms of this Contract. The Contractor hereby agrees to make all reasonable, good faith efforts to solicit and obtain the participation of MBEs and/or WBEs to meet the required Participation Goals.

ARTICLE II. ENFORCEMENT

- 1. If Agency determines that a bidder or proposer, as applicable, has, in relation to this procurement, violated Section 6-129 or the DSBS rules promulgated pursuant to Section 6-129, Agency may disqualify such bidder or proposer, as applicable, from competing for this Contract and the Agency may revoke such bidder's or proposer's prequalification status, if applicable.
- 2. Whenever Agency believes that the Contractor or a subcontractor is not in compliance with Section 6-129

or the DSBS rules promulgated pursuant to Section 6-129, or any provision of this Contract that implements Section 6-129, including, but not limited to any M/WBE Utilization Plan, Agency shall send a written notice to the Contractor describing the alleged noncompliance and offering the Contractor an opportunity to be heard. Agency shall then conduct an investigation to determine whether such Contractor or subcontractor is in compliance.

- 3. In the event that the Contractor has been found to have violated Section 6-129, the DSBS rules promulgated pursuant to Section 6-129, or any provision of this Contract that implements Section 6-129, including, but not limited to, any M/WBE Utilization Plan, Agency may determine that one of the following actions should be taken:
 - (a) entering into an agreement with the Contractor allowing the Contractor to cure the violation;
 - (b) revoking the Contractor's pre-qualification to bid or make proposals for future contracts;
 - (c) making a finding that the Contractor is in default of the Contract;
 - (d) terminating the Contract;
 - (e) declaring the Contractor to be in breach of Contract;
 - (f) withholding payment or reimbursement;
 - (g) determining not to renew the Contract;
 - (h) assessing actual and consequential damages;
 - (i) assessing liquidated damages or reducing fees, provided that liquidated damages may be based on amounts representing costs of delays in carrying out the purposes of the M/WBE Program, or in meeting the purposes of the Contract, the costs of meeting utilization goals through additional procurements, the administrative costs of investigation and enforcement, or other factors set forth in the Contract:
 - (j) exercising rights under the Contract to procure goods, services or construction from another contractor and charge the cost of such contract to the Contractor that has been found to be in noncompliance; or
 - (k) taking any other appropriate remedy.
- 4. If an M/WBE Utilization Plan has been submitted, and pursuant to this Article II, Section 3, the Contractor has been found to have failed to fulfill its Participation Goals contained in its M/WBE Utilization Plan or the Participation Goals as modified by Agency pursuant to Article I, Part A, Section 11, Agency may assess liquidated damages in the amount of ten percent (10%) of the difference between the dollar amount of work required to be awarded to MBE and/or WBE firms to meet the Participation Goals and the dollar amount the Contractor actually awarded and paid, and/or credited, to MBE and/or WBE firms. In view of the difficulty of accurately ascertaining the loss which the City will suffer by reason of Contractor's failure to meet the Participation Goals, the foregoing amount is hereby fixed and agreed as the liquidated damages that the City will suffer by reason of such failure, and not as a penalty. Agency may deduct and retain out of any monies which may become due under this Contract the amount of any such liquidated damages; and in case the amount which may become due under this Contract shall be less than the amount of liquidated damages suffered by the City, the Contractor shall be liable to pay the difference.
- 5. Whenever Agency has reason to believe that an MBE and/or WBE is not qualified for certification, or is participating in a contract in a manner that does not serve a commercially useful function (as defined in Section 6-129(c)(8)), or has violated any provision of Section 6-129, Agency shall notify the Commissioner of DSBS who shall determine whether the certification of such business enterprise should be revoked.
- 6. Statements made in any instrument submitted to Agency pursuant to Section 6-129 shall be submitted under penalty of perjury and any false or misleading statement or omission shall be grounds for the application of any applicable criminal and/or civil penalties for perjury. The making of a false or fraudulent statement by an MBE and/or WBE in any instrument submitted pursuant to Section 6-129 shall, in addition, be grounds for revocation of its certification.
- 7. The Contractor's record in implementing its M/WBE Utilization Plan shall be a factor in the evaluation of

its performance. Whenever Agency determines that a Contractor's compliance with an M/WBE Utilization Plan has been unsatisfactory, Agency shall, after consultation with the City Chief Procurement Officer, file an advice of caution form for inclusion in PASSPort as caution data.

CONTRACT SIGNATURE PAGE

This Contract is entered by and between the City of New York ("City"), acting by and through the **DEPARTMENT OF DESIGN AND CONSTRUCTION**, and **PERFETTO ENTERPRISES COMPANY INC** ("Contractor").

This Contract consists of this contract signature page as well as the following documents ("Contract Documents") which are located in the Documents tab of the PASSPort record titled **85023B0062-SEQNS003/HWQ1195**.

- 1. (Question answer) GCA-Perfetto Good Standing 41223,pdf Sep 26 2023 5:51PM
- 2. (Question answer) OSHA 300-2021.pdf Oct 18 2023 3:10PM
- 3. (Question answer) Osha 300-2022.pdf Sep 26 2023 5:51PM
- 4. (Question answer) OSHA FORM 300-2020.pdf Sep 26 2023 5:51PM
- 5. (Question answer) SEQNS003 Qualification.pdf Sep 26 2023 5:51PM
- 6. (Question answer) SEQNS003 Bid Schedule JB Specialty Items .xlsx Sep 26 2023 5:51PM
- 7. (Question answer) SEQNS003_Bidschedule_04-20-2023_Addendum5_Perfetto Enterprises Company.xlsx Sep 26 2023 5:51PM
- 8. Bid Breakdown/Bid Schedule Oct 23 2023 2:26PM
- 9. Broker's Certificate Oct 13 2023 7:26PM
- 10. Disability Insurance Oct 13 2023 7:19PM
- 11. Insurance Certificate Oct 13 2023 7:27PM
- 12. Payment & Performance Bonds Oct 13 2023 7:16PM
- 13. Proposal/Bid Sep 26 2023 5:51PM
- 14. RD Oct 23 2023 2:39PM
- 15. RFx Document Sep 26 2023 5:51PM
- 16. Schedule B (CURED) Oct 12 2023 12:33PM
- 17. Schedule B MWBE Sep 26 2023 5:51PM
- 18. SEQN003 DRAWINGS PART 1 Revised(Addendum3) Sep 26 2023 5:51PM
- 19. SEQNS003 Addendum 1 Sep 26 2023 5:51PM
- 20. SEQNS003 Addendum 2 Sep 26 2023 5:51PM
- 21. SEQNS003 Addendum 3 Sep 26 2023 5:51PM
- 22. SEQNS003 Addendum 4 Sep 26 2023 5:51PM
- 23. SEQNS003 Addendum 5 Sep 26 2023 5:51PM
- 24. SEQNS003 Bidschedule Addendum5 Sep 26 2023 5:51PM
- 25. SEQNS003 HWQ1195 SWPPP Sep 26 2023 5:51PM
- 26. SEQNS003 PLANHOLDERS LIST (Addendum1) Sep 26 2023 5:51PM
- 27. SEQNS003 VOL2 OF 3 Sep 26 2023 5:51PM
- 28. SEQNS003 VOL3 OF 3 (Addendum1) Sep 26 2023 5:51PM
- 29. SEQNS003 VOL3 OF 3 Addendum5 Sep 26 2023 5:51PM
- 30. V1 Infra Bid Booklet Sep 26 2023 5:51PM
- 31. Worker's Compensation Oct 13 2023 7:25PM

The above order does not represent an order of precedence. The Contract shall be governed by the order of precedence, if any, in the Contract Documents or by ordinary contract principles if no such order of precedence exists.

Each party is signing this Contract electronically on the date stated in that party's electronic signature.

The City of New York

By: DEPARTMENT OF DESIGN AND CONSTRUCTION

ENC MICFUNINE
(Signature)

Name: ERIC MACFARLANE

Title: First Deputy Commissioner

Date: 10/27/2023 | 12:11:01 PDT

Contractor

By DEFREETTO ENTERPRISES COMPANY INC

Claudio Perfetto

(Signature)

Name: Claudio Perfetto

Title: _President

Date: 10/27/2023 | 15:09:23 EDT

Client#: 1335944 PERFEENT2

 $ACORD_{\scriptscriptstyle{\mathsf{IM}}}$

CERTIFICATE OF LIABILITY INSURANCE

DATE (MM/DD/YYYY) 10/06/2023

THIS CERTIFICATE IS ISSUED AS A MATTER OF INFORMATION ONLY AND CONFERS NO RIGHTS UPON THE CERTIFICATE HOLDER. THIS CERTIFICATE DOES NOT AFFIRMATIVELY OR NEGATIVELY AMEND, EXTEND OR ALTER THE COVERAGE AFFORDED BY THE POLICIES BELOW. THIS CERTIFICATE OF INSURANCE DOES NOT CONSTITUTE A CONTRACT BETWEEN THE ISSUING INSURER(S), AUTHORIZED REPRESENTATIVE OR PRODUCER, AND THE CERTIFICATE HOLDER.

IMPORTANT: If the certificate holder is an ADDITIONAL INSURED, the policy(ies) must have ADDITIONAL INSURED provisions or be endorsed. If SUBROGATION IS WAIVED, subject to the terms and conditions of the policy, certain policies may require an endorsement. A statement on this certificate does not confer any rights to the certificate holder in lieu of such endorsement(s).

and commented accounts and regime to the commented metals in model of accounts in the comment of					
PRODUCER	CONTACT Katlen M. Yesse				
USI Insurance Services - CL	PHONE (A/C, No, Ext): 973 965-3100 FAX (A/C, No): 610 537-2349				
180 Park Avenue	E-MAIL ADDRESS: katlen.yesse@usi.com				
Suite 103	INSURER(S) AFFORDING COVERAGE	NAIC #			
Florham Park, NJ 07932	INSURER A: Travelers Indemnity Company of CT	25682			
INSURED	INSURER B: Travelers Indemnity Company	25658			
Perfetto Enterprises Co., Inc. 2074 Richmond Terrace	INSURER C: Starr Indemnity and Liability Company	38318			
	INSURER D: Phoenix Insurance Company	25623			
Staten Island, NY 10302	INSURER E: Travelers Property Cas. Co. of America	25674			
	INSURER F:				

COVERAGES CERTIFICATE NUMBER: REVISION NUMBER:

THIS IS TO CERTIFY THAT THE POLICIES OF INSURANCE LISTED BELOW HAVE BEEN ISSUED TO THE INSURED NAMED ABOVE FOR THE POLICY PERIOD INDICATED. NOTWITHSTANDING ANY REQUIREMENT, TERM OR CONDITION OF ANY CONTRACT OR OTHER DOCUMENT WITH RESPECT TO WHICH THIS CERTIFICATE MAY BE ISSUED OR MAY PERTAIN, THE INSURANCE AFFORDED BY THE POLICIES DESCRIBED HEREIN IS SUBJECT TO ALL THE TERMS, EXCLUSIONS AND CONDITIONS OF SUCH POLICIES. LIMITS SHOWN MAY HAVE BEEN REDUCED BY PAID CLAIMS.

TYPE OF INSURANCE	ADDL: INSR	SUBR WVD	POLICY NUMBER	POLICY EFF (MM/DD/YYYY)	POLICY EXP (MM/DD/YYYY)	LIMIT	S
X COMMERCIAL GENERAL LIABILITY	X	Χ	DT1NCO9M842435	01/29/2023			\$2,000,000
CLAIMS-MADE X OCCUR			TCT23			DAMAGE TO RENTED PREMISES (Ea occurrence)	\$300,000
X BI/PD Ded:10000						MED EXP (Any one person)	\$5,000
						PERSONAL & ADV INJURY	\$2,000,000
GEN'L AGGREGATE LIMIT APPLIES PER:					_	GENERAL AGGREGATE	\$4,000,000
POLICY X PRO- JECT LOC						PRODUCTS - COMP/OP AGG	\$4,000,000
OTHER:							\$
AUTOMOBILE LIABILITY			BA2L5522312326G	01/29/2023	01/29/2024	COMBINED SINGLE LIMIT (Ea accident)	\$1,000,000
X ANY AUTO					_	BODILY INJURY (Per person)	\$
AUTOS ONLY AUTOS			Comp Ded: \$1,000			BODILY INJURY (Per accident)	\$
X HIRED AUTOS ONLY X NON-OWNED AUTOS ONLY			Coll Ded: \$1,000			PROPERTY DAMAGE (Per accident)	\$
X Phys Damage							\$
X UMBRELLA LIAB X OCCUR	Χ	Χ	CUP9M8724032326	01/29/2023	01/29/2024	EACH OCCURRENCE	\$9,000,000
X EXCESS LIAB CLAIMS-MADE	Χ	Χ	1000585556231	01/29/2023	01/29/2024	AGGREGATE	\$9,000,000
DED X RETENTION \$10000							\$
WORKERS COMPENSATION AND EMPLOYERS' LIABILITY			UB2L5521022236G	01/29/2023	01/29/2024	X PER OTH- STATUTE ER	
ANY PROPRIETOR/PARTNER/EXECUTIVE					_	E.L. EACH ACCIDENT	\$1,000,000
(Mandatory in NH)	., ,					E.L. DISEASE - EA EMPLOYEE	\$1,000,000
If yes, describe under DESCRIPTION OF OPERATIONS below						E.L. DISEASE - POLICY LIMIT	\$1,000,000
Contractors'			QT6601N177260TIL23	01/29/2023	01/29/2024	Own/Sched: See Val	l Bel
Equipment/						Leased/Rented: \$25	0,000
Property						Bldg/BPP/BI :\$2,774	,500
	X COMMERCIAL GENERAL LIABILITY CLAIMS-MADE X OCCUR X BI/PD Ded:10000 GEN'L AGGREGATE LIMIT APPLIES PER: POLICY X JECT LOC OTHER: AUTOMOBILE LIABILITY X ANY AUTO OWNED AUTOS ONLY AUTOS ONLY X Phys Damage X UMBRELLA LIAB X OCCUR X EXCESS LIAB CLAIMS-MADE DED X RETENTION \$10000 WORKERS COMPENSATION AND EMPLOYERS' LIABILITY ANY PROPRIETOR/PARTNER/EXECUTIVE OFFICER/MEMBER EXCLUDED? (Mandatory in NH) If yes, describe under DESCRIPTION OF OPERATIONS below Contractors' Equipment/ Property	X COMMERCIAL GENERAL LIABILITY CLAIMS-MADE X OCCUR X BI/PD Ded:10000 GEN'L AGGREGATE LIMIT APPLIES PER: POLICY X JECT LOC OTHER: AUTOMOBILE LIABILITY X ANY AUTO OWNED AUTOS ONLY AUTOS ONLY X Phys Damage X UMBRELLA LIAB X OCCUR X EXCESS LIAB CLAIMS-MADE DED X RETENTION \$10000 WORKERS COMPENSATION AND EMPLOYERS' LIABILITY ANY PROPRIETOR/PARTNER/EXECUTIVE OFFICER/MEMBER EXCLUDED? (Mandatory in NH) If yes, describe under DESCRIPTION OF OPERATIONS below Contractors' Equipment/ Property	X COMMERCIAL GENERAL LIABILITY X X CLAIMS-MADE X OCCUR X BI/PD Ded:10000 GEN'L AGGREGATE LIMIT APPLIES PER: POLICY X JECT LOC OTHER: AUTOMOBILE LIABILITY X ANY AUTO OWNED AUTOS ONLY AUTOS ONLY X HIRED AUTOS ONLY X Phys Damage X UMBRELLA LIAB X OCCUR X EXCESS LIAB CLAIMS-MADE X X EXCESS LIAB CLAIMS-MADE X X WORKERS COMPENSATION AND EMPLOYERS' LIABILITY ANY PROPRIETOR/PARTNER/EXECUTIVE N OFFICER/MEMBER EXCLUDED? (Mandatory in NH) If yes, describe under DESCRIPTION OF OPERATIONS below Contractors' Equipment/ Property	X COMMERCIAL GENERAL LIABILITY X CLAIMS-MADE X OCCUR X BI/PD Ded:10000 GEN'L AGGREGATE LIMIT APPLIES PER: POLICY X JECT LOC OTHER: AUTOMOBILE LIABILITY X ANY AUTO OWNED AUTOS ONLY AUTOS ONLY X Phys Damage X UMBRELLA LIAB X OCCUR X EXCESS LIAB CLAIMS-MADE DED X RETENTION \$10000 WORKERS COMPENSATION AND EMPLOYERS' LIABILITY Y/N OFFICER/MEMBER EXCLUDED? (Mandatory in NH) If yes, describe under DESCRIPTION OF OPERATIONS below COMMENDATION AND EMPLOYERS' LIABILITY Y/N OFFICER/MEMBER EXCLUDED? (Mandatory in NH) If yes, describe under DESCRIPTION OF OPERATIONS below COntractors' Equipment/ Property DED COMMERCIAL LIABILITY X X DT1NCO9M842435 TCT23 BA2L5522312326G Comp Ded: \$1,000 Comp Ded: \$1,000 Coll Ded: \$1,000 Coll Ded: \$1,000 UB2L5521022236G UB2L5521022236G QT6601N177260TIL23	TYPE OF INSURANCE INSER WYD POLICY NUMBER (MM/DD/YYYY) X COMMERCIAL GENERAL LIABILITY X X DT1NCO9M842435 01/29/2023 CLAIMS-MADE X OCCUR X DFOLO DECINITY APPLIES PER: POLICY X JECT LOC OTHER: AUTOMOBILE LIABILITY BALTO OWNED AUTOS ONLY AUTOS ONLY AUTOS ONLY X AUTOS ONLY X AUTOS ONLY X AUTOS ONLY X DECINITY AUTOS ONLY X DECINI	CLAIMS-MADE X OCCUR X BI/PD Ded:10000 GENL AGGREGATE LIMIT APPLIES PER: POLICY X PRODUCT X JECT LOC OTHER: AUTOMOBILE LIABILITY X ANY AUTO QUINED AUTOS ONLY X PHYS Damage X EXCESS LIAB CLAIMS-MADE X OCCUR X PRODUCT X JECT LOC OTHER: AUTOS ONLY X AUTOS ONLY X PHYS Damage X UMBRELLA LIAB X OCCUR X EXCESS LIAB CLAIMS-MADE DED X RETENTION \$10000 WORKERS COMPENSATION AND EMPLOYERS' LABILITY ANY PROPRIETOR/PARTIER/EXECUTIVE N OFFICE/RMIEMBER EXCLUDED? ANY PROPRIETOR/PARTIER/EXECUTIVE N If yes, describe under COntractors' Equipment/ Property DIAMOND/YYYY) (MM/DD/YYYY) (MM/DD/YYYYY) (MM/DD/YYYYYY) (MM/DD/YYYYYY) (MM/DD/YYYYYY) (MM/DD/YYYYYY) (MM/DD/YYYYYY) (MM/DD/YYYYYY) (MM/DD/YYYYYY) (MM/DD/YYYYYYYYYYYYYYYYYYYYYYYYYYYYYYYYY	COMMERCIAL GENERAL LIABILITY X X DTINCO9M842435 DTINCO9M84243435 DTINCO9M84243

DESCRIPTION OF OPERATIONS / LOCATIONS / VEHICLES (ACORD 101, Additional Remarks Schedule, may be attached if more space is required)

The General Liability and Auto Liability policy includes an automatic Additional Insured endorsement that provides Additional Insured status to the Certificate Holder City of New York, including its officials and employees, Consolidated Edison, Inc, Verizon Communications, Inc., National Grid, Crown Castle International Corp only when there is a written contract that requires such status, and only with regard to work performed by or on behalf of the named insured.

New York City Department of Design & Construction 30-30 Thompson Avenue Long Island City, NY 11101	SHOULD ANY OF THE ABOVE DESCRIBED POLICIES BE CANCELLED BEFORE THE EXPIRATION DATE THEREOF, NOTICE WILL BE DELIVERED IN ACCORDANCE WITH THE POLICY PROVISIONS.
, , , , , , , , , , , , , , , , , , ,	AUTHORIZED REPRESENTATIVE
	<u> </u>

CANCELLATION

Muse D.

© 1988-2015 ACORD CORPORATION. All rights reserved.

CERTIFICATE HOLDER



Policy Number: DT1NCO9M842435 TCT23

COMMERCIAL GENERAL LIABILITY

THIS ENDORSEMENT CHANGES THE POLICY, PLEASE READ IT CAREFULLY

BLANKET ADDITIONAL INSURED (CONTRACTORS)

This endorsement modifies insurance provided under the following:

COMMERCIAL GENERAL LIABILITY COVERAGE PART

- WHO IS AN INSURED (Section II) is amended to include any person or organization that you agree in a "written contract requiring insurance" to include as an additional insured on this Coverage Part, but:
 - a) Only with respect to liability for "bodily injury", "property damage" or "personal injury"; and
 - b) If, and only to the extent that, the injury or damage is caused by acts or omissions of you or your subcontractor in the performance of "your work" to which the "written contract requiring insurance" applies. The person or organization does not qualify as an additional insured with respect to the independent acts or omissions of such person or organization.
- The insurance provided to the additional insured by this endorsement is limited as follows:
 - a) In the event that the Limits of Insurance of this Coverage Part shown in the Declarations exceed the limits of liability required by the "written contract requiring insurance", the insurance provided to the additional insured shall be limited to the limits of liability required by that "written contract requiring insurance". This endorsement shall not increase the limits of insurance described in Section III — Limits Of Insurance.
 - b) The insurance provided to the additional insured does not apply to "bodily injury", "property damage" or "personal injury" arising out of the rendering of, or failure to render, any professional architectural, engineering or surveying services, including:
 - The preparing, approving, or falling to prepare or approve, maps, shop drawings, opinions, reports, surveys, field orders or change orders, or the preparing, approving, or failing to prepare or approve, drawings and specifications; and
 - Supervisory, inspection, architectural or engineering activities.

- c) The insurance provided to the additional insured does not apply to "bodily injury" or "property damage" caused by "your work" and included in the "products-completed operations hazard" unless the "written contract requiring insurance" specifically requires you to provide such coverage for that additional insured, and then the insurance provided to the additional insured applies only to such "bodily injury" or "property damage" that occurs before the end of the period of time for which the "written contract requiring insurance" requires you to provide such coverage or the end of the policy period, whichever is earlier.
- 3. The insurance provided to the additional insured by this endorsement is excess over any valid and collectible "other insurance", whether primary, excess, contingent or on any other basis, that is available to the additional insured for a loss we cover under this endorsement. However, if the "written contract requiring insurance" specifically requires that this insurance apply on a primary basis or a primary and non-contributory basis, this insurance is primary to "other insurance" available to the additional insured which covers that person or organization as a named insured for such loss, and we will not share with that "other insurance". But the insurance provided to the additional insured by this endorsement still is excess over any valid and collectible "other insurance", whether primary, excess, contingent or on any other basis, that is available to the additional insured when that person or organization is an additional insured under such "other insur-
- 4. As a condition of coverage provided to the additional insured by this endorsement:
 - a) The additional insured must give us written notice as soon as practicable of an "occurrence" or an offense which may result in a claim. To the extent possible, such notice should include:

COMMERCIAL GENERAL LIABILITY

- How, when and where the "occurrence" or offense took place;
- The names and addresses of any injured persons and witnesses; and
- III. The nature and location of any injury or damage arising out of the "occurrence" or offense
- b) If a claim is made or "suit" is brought against the additional insured, the additional insured must:
 - Immediately record the specifics of the claim or "suit" and the date received; and
 - ii. Notify us as soon as practicable.

The additional insured must see to it that we receive written notice of the claim or "suit" as soon as practicable.

- c) The additional insured must immediately send us copies of all legal papers received in connection with the claim or "suit", cooperate with us in the investigation or sattlement of the claim or defense against the "suit", and otherwise compty with all policy conditions.
- d) The additional insured must tender the defense and indemnity of any claim or "suit" to

any provider of "other insurance" which would cover the additional insured for a loss we cover under this endorsement. However, this condition does not affect whether the insurance provided to the additional insured by this endorsement is primary to "other insurance" available to the additional insured which covers that person or organization as a named insured as described in paragraph 3.

 The following definition is added to SECTION V. - DEFINITIONS:

"Written contract requiring insurance" means that part of any written contract or agreement under which you are required to include a person or organization as an additional insured on this Coverage Part, provided that the "bodily injury" and "property damage" occurs and the "personal injury" is caused by an offense committed:

- After the signing and execution of the contract or agreement by you;
- b. While that part of the contract or agreement is in effect; and
- c. Before the end of the policy period.

Policy Number: DT1NCO9M842435 TCT23

COMMERCIAL GENERAL LIABILITY

THIS ENDORSEMENT CHANGES THE POLICY. PLEASE READ IT CAREFULLY.

CONTRACTORS XTEND ENDORSEMENT

This endorsement modifies insurance provided under the following:

COMMERCIAL GENERAL LIABILITY COVERAGE PART

GENERAL DESCRIPTION OF COVERAGE – This endorsement broadens coverage. However, coverage for any injury, damage or medical expenses described in any of the provisions of this endorsement may be excluded or limited by another endorsement to this Coverage Part, and these coverage broadening provisions do not apply to the extent that coverage is excluded or limited by such an endorsement. The following listing is a general coverage description only. Limitations and exclusions may apply to these coverages. Read all the provisions of this endorsement and the rest of your policy carefully to determine rights, duties, and what is and is not covered.

- A. Aircraft Chartered With Pilot
- B. Damage To Premises Rented To You
- C. Increased Supplementary Payments
- D. Incidental Medical Malpractice
- E. Who is An insured Newly Acquired Or Formed Organizations
- F. Who is An Insured Broadened Named Insured Unnamed Subsidiaries
- G. Blanket Additional Insured Owners, Managers Or Lessors Of Premises

PROVISIONS

A. AIRCRAFT CHARTERED WITH PILOT

The following is added to Exclusion g.. Aircraft, Auto Or Watercraft, in Paragraph 2. of SECTION I — COVERAGES — COVERAGE A BODILY INJURY AND PROPERTY DAMAGE LIABILITY:

This exclusion does not apply to an aircraft that is:

- (a) Chartered with a pilot to any insured;
- (b) Not owned by any insured; and
- (c) Not being used to carry any person or property for a charge.

B. DAMAGE TO PREMISES RENTED TO YOU

- The first paragraph of the exceptions in Exclusion J., Damage To Property, in Paragraph 2. of SECTION I COVERAGES COVERAGE A BODILY INJURY AND PROPERTY DAMAGE LIABILITY is deleted.
- The following replaces the last paragraph of Paragraph 2., Exclusions, of SECTION I – COVERAGES – COVERAGE A. BODILY

- H. Blanket Additional Insured Lessors Of Leased Equipment
- Blanket Additional Insured States Or Political Subdivisions – Permits
- J. Knowledge And Notice Of Occurrence Or Offense
- K. Unintentional Omission
- L. Blanket Waiver Of Subrogation
- M. Amended Bodily Injury Definition
- N. Contractual Liability Railroads

INJURY AND PROPERTY DAMAGE LI-ABILITY:

Exclusions c. and g. through n. do not apply to "premises damage". Exclusion f.(1)(a) does not apply to "premises damage" caused by:

- a. Fire:
- b. Explosion;
- c. Lightning;
- d. Smoke resulting from such fire, explosion, or lightning; or
- e. Water;

unless Exclusion f. of Section I – Coverage A – Bodily Injury And Property Damage Liability is replaced by another endorsement to this Coverage Part that has Exclusion – All Pollution Injury Or Damage or Total Pollution Exclusion in its title.

A separate limit of insurance applies to "premises damage" as described in Paragraph 6. of SECTION III - LIMITS OF INSURANCE.

 The following replaces Paragraph 6. of SEC-TION III - LIMITS OF INSURANCE:

Subject to 5, above, the Damage To Premises Rented To You Limit is the most we will pay under Coverage A for damages because of "premises damage" to any one premises. The Damage To Premises Rented To You Limit will apply to all "property damage" proximately caused by the same "occurrence", whether such damage results from: fire; explosion; lightning; smoke resulting from such fire, explosion, or lightning; or water; or any combination of any of these causes.

The Damage To Premises Rented To You Limit will be:

- The amount shown for the Damage To Premises Rented To You Limit on the Declarations of this Coverage Part; or
- S300,000 if no amount is shown for the Damage To Premises Rented To You Limit on the Declarations of this Coverage Part.
- The following replaces Paragraph a. of the definition of "insured contract" in the DEFINI-TIONS Section:
 - a. A contract for a lease of premises. However, that portion of the contract for a lease of premises that indemnifies any person or organization for "premises damage" is not an "insured contract";
- The following is added to the DEFINITIONS Section:

"Premises damage" means "property damage" to:

- Any premises while rented to you or temporarily occupied by you with permission of the owner; or
- The contents of any premises white such premises is rented to you, if you rent such premises for a period of seven or fewer consecutive days.
- The following replaces Paragraph 4.b.(1)(b) of SECTION IV – COMMERCIAL GENERAL LIABILITY CONDITIONS:
 - (b) That is insurance for "premises damage"; or
- Paragraph 4.b.(1)(c) of SECTION IV COMMERCIAL GENERAL LIABILITY CON-DITIONS is deleted.

C. INCREASED SUPPLEMENTARY PAYMENTS

- The following replaces Paragraph 1.b. of SUPPLEMENTARY PAYMENTS - COVER-AGES A AND B of SECTION I - COVER-AGE:
 - b. Up to \$2,500 for the cost of bail bonds required because of accidents or traffic law violations arising out of the use of any vehicle to which the Bodily Injury Liability Coverage applies. We do not have to furnish these bonds.
- The following replaces Paragraph 1.d. of SUPPLEMENTARY PAYMENTS - COVER-AGES A AND B of SECTION I - COVER-AGES:
 - d. All reasonable expenses incurred by the insured at our request to assist us in the investigation or defense of the claim or "suit", including actual loss of earnings up to \$500 a day because of time off from work.

D. INCIDENTAL MEDICAL MALPRACTICE

- The following is added to the definition of "occurrence" in the DEFINITIONS Section:
 - "Occurrence" also means an act or omission committed in providing or falling to provide "incidental medical services", first aid or "Good Samaritan services" to a person.
- 2. The following is added to Paragraph 2.a.(1) of SECTION II WHO IS AN INSURED:

Paragraph (1)(d) above does not apply to "bodily injury" arising out of providing or falling to provide:

- (i) "Incidental medical services" by any of your "employees" who is a nurse practitioner, registered nurse, licensed practical nurse, nurse assistant, emergency medical technician or paramedic; or
- (ii) First aid or "Good Samaritan services" by any of your "employees" or "volunteer workers", other than an employed or volunteer doctor. Any such "employees" or "volunteer workers" providing or failing to provide first aid or "Good Samaritan services" during their work hours for you will be deemed to be acting within the scope of their employment by you or performing duties related to the conduct of your busipess.

3. The following is added to Paragraph 5. of SECTION III – LIMITS OF INSURANCE:

For the purposes of determining the applicable Each Occurrence Limit, all related acts or omissions committed in providing or failing to provide "incidental medical services", first aid or "Good Samaritan services" to any one person will be deemed to be one "occurrence".

 The following exclusion is added to Paragraph 2., Exclusions, of SECTION I – COV-ERAGES – COVERAGE A BODILY INJURY AND PROPERTY DAMAGE LIABILITY:

Sale Of Pharmaceuticals

"Bodily Injury" or "property damage" arising out of the willful violation of a penal statute or ordinance relating to the sale of pharmaceuticals committed by, or with the knowledge or consent of the insured.

The following is added to the DEFINITIONS Section:

"Incidental medical services" means:

- Medical, surgical, dental, laboratory, x-ray or nursing service or treatment, advice or instruction, or the related furnishing of food or beverages; or
- The furnishing or dispensing of drugs or medical, dental, or surgical supplies or appliances.
- "Good Samaritan services" means any emeragency medical services for which no compensation is demanded or received.
- The following is added to Paragraph 4.b., Excess Insurance, of SECTION IV COMMERCIAL GENERAL LIABILITY CONDITIONS:

The insurance is excess over any valid and collectible other insurance available to the insured, whether primary, excess, contingent or on any other basis, that is available to any of your "employees" or "volunteer workers" for "bodily injury" that arises out of providing or failing to provide "incidental medical services", first aid or "Good Samaritan services" to any person to the extent not subject to Paragraph 2.a.(1) of Section II – Who is An Insured.

E. WHO IS AN INSURED - NEWLY ACQUIRED OR FORMED ORGANIZATIONS

The following replaces Paragraph 4, of SECTION II – WHO IS AN INSURED:

- 4. Any organization you newly acquire or form, other than a partnership, joint venture or limited liability company, of which you are the sole owner or in which you maintain the majority ownership interest, will qualify as a Named Insured if there is no other insurance which provides similar coverage to that organization. However:
- a. Coverage under this provision is afforded only:
 - (1) Until the 180th day after you acquire or form the organization or the end of the policy period, whichever is earlier, if you do not report such organization in writing to us within 180 days after you acquire or form it; or
 - (2) Until the end of the policy period, when that date is later than 180 days after you acquire or form such organization, if you report such organization in writing to us within 180 days after you acquire or form it, and we agree in writing that it will continue to be a Named Insured until the end of the policy period:
- b. Coverage A does not apply to "bodily injury" or "property damage" that occurred before you acquired or formed the organization; and
- c. Coverage B does not apply to "personal injury" or "advertising injury" arising out of an offense committed before you acquired or formed the organization.
- F. WHO IS AN INSURED BROADENED NAMED INSURED UNNAMED SUBSIDIARIES

The following is added to SECTION II – WHO IS AN INSURED:

Any of your subsidiaries, other than a partnership, joint venture or limited flability company, that is not shown as a Named Insured in the Declarations is a Named Insured if you maintain an ownership interest of more than 50% in such subsidiary on the first day of the policy period.

No such subsidiary is an insured for "bodily injury" or "property damage" that occurred, or "personal injury" or "advertising injury" caused by an offense committed after the date, if any, during the policy period, that you no longer maintain an ownership interest of more than 50% in such subsidiary.

G. BLANKET ADDITIONAL INSURED – OWNERS, MANAGERS OR LESSORS OF PREMISES

The following is added to SECTION II - WHO IS AN INSURED:

Any person or organization that is a premises owner, manager or lessor and that you have agreed in a written contract or agreement to include as an additional insured on this Coverage Part is an insured, but only with respect to liability for "bodily injury", "property damage", "personal injury" or "advertising injury" that:

- a. Is "bodily injury" or "property damage" that occurs, or is "personal injury" or "advertising injury" caused by an offense that is committed, subsequent to the execution of that contract or agreement; and
- Arises out of the ownership, maintenance or use of that part of any premises leased to you.

The insurance provided to such premises owner, manager or lessor is subject to the following provisions:

- a. The limits of insurance provided to such premises owner, manager or lessor will be the minimum limits which you agreed to provide in the written contract or agreement, or the limits shown on the Declarations, whichever are less.
- The insurance provided to such premises owner, manager or lessor does not apply to:
 - (1) Any "bodity injury" or "property damage" that occurs, or "personal injury" or "advertising injury" caused by an offense that is committed, after you cease to be a tenant in that premises; or
 - (2) Structural alterations, new construction or demolition operations performed by or on behalf of such premises owner, lessor or manager.
- c. The insurance provided to such premises owner, manager or lessor is excess over any valid and collectible other insurance available to such premises owner, manager or lessor, whether primary, excess, contingent or on any other basis, unless you have agreed in the written contract or agreement that this insurance must be primary to, or noncontributory with, such other insurance, in which case this insurance will be primary to, and non-contributory with, such other insurance.

H. BLANKET ADDITIONAL INSURED - LESSORS OF LEASED EQUIPMENT

The following is added to SECTION II - WHO IS AN INSURED:

Any person or organization that is an equipment lessor and that you have agreed in a written contract or agreement to include as an insured on this Coverage Part is an insured, but only with respect to liability for "bodily injury", "property damage", "personal injury" or "advertising injury" that:

- a. Is "bodily injury" or "property damage" that occurs, or is "personal injury" or "advertising injury" caused by an offense that is committed, subsequent to the execution of that contract or agreement; and
- b. Is caused, in whole or in part, by your acts or omissions in the maintenance, operation or use of equipment leased to you by such equipment lessor.

The insurance provided to such equipment lessor is subject to the following provisions:

- a. The limits of insurance provided to such equipment lessor will be the minimum limits which you agreed to provide in the written contract or agreement, or the limits shown on the Declarations, whichever are less.
- b. The insurance provided to such equipment lessor does not apply to any "bodily injury" or "properly damage" that occurs, or "personal injury" or "advertising injury" caused by an offense that is committed, after the equipment lease expires.
- c. The insurance provided to such equipment lessor is excess over any valid and collectible other insurance available to such equipment lessor, whether primary, excess, contingent or on any other basis, unless you have agreed in the written contract or agreement that this insurance must be primary to, or non-contributory with, such other insurance, in which case this insurance will be primary to, and non-contributory with, such other insurance.

I. BLANKET ADDITIONAL INSURED – STATES OR POLITICAL SUBDIVISIONS – PERMITS

The following is added to SECTION II - WHO IS AN INSURED:

Any state or political subdivision that has issued a permit in connection with operations performed by you or on your behalf and that you are required

by any ordinance, law or building code to include as an additional insured on this Coverage Part is an insured, but only with respect to liability for "bodily injury", "property damage", "personal injury" or "advertising injury" arising out of such operations.

The insurance provided to such state or political subdivision does not apply to:

- Any "bodily injury," "property damage," "personal injury" or "advertising injury" arising out of operations performed for that state or political subdivision; or
- Any "bodily injury" or "property damage" included in the "products-completed operations hazard"
- J. KNOWLEDGE AND NOTICE OF OCCUR-RENCE OR OFFENSE

The following is added to Paragraph 2., Duties in The Event of Occurrence, Offense, Claim or Suit, of SECTION IV - COMMERCIAL GENERAL LIABILITY CONDITIONS:

- The following provisions apply to Paragraph

 above, but only for the purposes of the insurance provided under this Coverage Part to you or any insured listed in Paragraph 1. or 2. of Section II Who Is An Insured:
 - (1) Notice to us of such "occurrence" or offense must be given as soon as practicable only after the "occurrence" or offense is known by you (if you are an individual), any of your partners or members who is an individual (if you are a partnership or joint venture), any of your managers who is an individual (if you are a limited liability company), any of your "executive officers" or directors (if you are an organization other than a partnership, joint venture or limited liability company) or any "employee" authorized by you to give notice of an "occurrence" or offense.
 - (2) If you are a partnership, joint venture or limited liability company, and none of your partners, joint venture members or managers are individuals, notice to us of such "occurrence" or offense must be given as soon as practicable only after the "occurrence" or offense is known by:
 - (a) Any Individual who is:
 - A partner or member of any partnership or joint venture;

- (II) A manager of any limited liability company; or
- (III) An executive officer or director of any other organization;
- that is your partner, joint venture member or manager; or
- (b) Any "employee" authorized by such partnership, joint venture, limited liability company or other organization to give notice of an "occurrence" or offense.
- (3) Notice to us of such "occurrence" or of an offense will be deemed to be given as soon as practicable if it is given in good faith as soon as practicable to your workers' compensation insurer. This applies only if you subsequently give notice to us of the "occurrence" or offense as soon as practicable after any of the persons described in Paragraphs e. (1) or (2) above discovers that the "occurrence" or offense may result in sums to which the insurance provided under this Coverage Part may apply.

However, if this Coverage Part includes an endorsement that provides limited coverage for "bodily injury" or "property damage" or pollution costs arising out of a discharge, release or escape of "pollutants" which contains a requirement that the discharge, release or escape of "pollutants" must be reported to us within a specific number of days after its abrupt commencement, this Paragraph e. does not affect that requirement.

K. UNINTENTIONAL OMISSION

The following is added to Paragraph 6., Representations, of SECTION IV - COMMERCIAL GENERAL LIABILITY CONDITIONS:

The unintentional omission of, or unintentional error in, any information provided by you which we relied upon in Issuing this policy will not prejudice your rights under this insurance. However, this provision does not affect our right to collect additional premium or to exercise our rights of cancellation or nonrenewal in accordance with applicable insurance laws or regulations.

L. BLANKET WAIVER OF SUBROGATION

The following is added to Paragraph 8., Transfer Of Rights Of Recovery Against Others To Us, of SECTION IV — COMMERCIAL GENERAL LIABILITY CONDITIONS:

COMMERCIAL GENERAL LIABILITY

if the insured has agreed in a contract or agreement to waive that insured's right of recovery against any person or organization, we waive our right of recovery against such person or organization, but only for payments we make because of:

- a. "Bodily injury" or "property damage" that occurs; or
- "Personal injury" or "advertising injury" caused by an offense that is committed;

subsequent to the execution of that contract or agreement.

M. AMENDED BODILY INJURY DEFINITION

The following replaces the definition of "bodily injury" in the DEFINITIONS Section:

 "Bodify injury" means bodily injury, mental anguish, mental injury, shock, fright, disability, humillation, sickness or disease sustained by a person, including death resulting from any of these at any time.

N. CONTRACTUAL LIABILITY - RAILROADS

- The following replaces Paragraph c. of the definition of "insured contract" in the DEFINI-TIONS Section:
 - c. Any easement or license agreement;
- Paragraph f.(1) of the definition of "insured contract" in the DEFINITIONS Section is deleted.



CERTIFICATE OF NYS WORKERS' COMPENSATION INSURANCE COVERAGE

1a. Legal Name & Address of Insured (use street address only)	1b. Business Telephone Number of Insured
Perfetto Enterprises Co., Inc. 2074 Richmond Terrace Staten Island, NY 10302	718-442-4212 1c. NYS Unemployment Insurance Employer Registration Number of Insured
Work Location of Insured (Only required if coverage is specifically limited to certain locations in New York State, i.e., a Wrap-Up Policy)	1d. Federal Employer Identification Number of Insured or Social Security Number 20-0602614
Name and Address of Entity Requesting Proof of Coverage (Entity Being Listed as the Certificate Holder) New York City Department of Design & Construction 30-30 Thompson Avenue Long Island City, NY 11001	3a. Name of Insurance Carrier Phoenix Insurance Company 3b. Policy Number of Entity Listed in Box "1a" UB2L5521022236G 3c. Policy effective period 1/29/2023 to 1/29/2024 3d. The Proprietor, Partners or Executive Officers are included. (Only check box if all partners/officers included) all excluded or certain partners/officers excluded.

This certifies that the insurance carrier indicated above in box "3" insures the business referenced above in box "1a" for workers' compensation under the New York State Workers' Compensation Law. (To use this form, New York (NY) must be listed under Item 3A on the INFORMATION PAGE of the workers' compensation insurance policy). The Insurance Carrier or its licensed agent will send this Certificate of Insurance to the entity listed above as the certificate holder in box "2".

The insurance carrier must notify the above certificate holder and the Workers' Compensation Board within 10 days IF a policy is canceled due to nonpayment of premiums or within 30 days IF there are reasons other than nonpayment of premiums that cancel the policy or eliminate the insured from the coverage indicated on this Certificate. (These notices may be sent by regular mail.) Otherwise, this Certificate is valid for one year after this form is approved by the insurance carrier or its licensed agent, or until the policy expiration date listed in box "3c", whichever is earlier.

This certificate is issued as a matter of information only and confers no rights upon the certificate holder. This certificate does not amend, extend or alter the coverage afforded by the policy listed, nor does it confer any rights or responsibilities beyond those contained in the referenced policy.

This certificate may be used as evidence of a Workers' Compensation contract of insurance only while the underlying policy is in effect.

Please Note: Upon cancellation of the workers' compensation policy indicated on this form, if the business continues to be named on a permit, license or contract issued by a certificate holder, the business must provide that certificate holder with a new Certificate of Workers' Compensation Coverage or other authorized proof that the business is complying with the mandatory coverage requirements of the New York State Workers' Compensation Law.

Under penalty of perjury, I certify that I am an authorized representative or licensed agent of the insurance carrier referenced above and that the named insured has the coverage as depicted on this form.

Approved by:	Andy Castle	
•	(Print name of authorized representative or licensed agent of i	,
Approved by:	Marc	1/29/2023
	(Signature)	(Date)
Title: _	Broker	
Γelephone Number of authorize	d representative or licensed agent of insurance carrier:	973-965-3166

Please Note: Only insurance carriers and their licensed agents are authorized to issue Form C-105.2. Insurance brokers are <u>NOT</u> authorized to issue it.

C-105.2 (9-17) www.wcb.ny.gov

Workers' Compensation Law

Section 57. Restriction on issue of permits and the entering into contracts unless compensation is secured.

- 1. The head of a state or municipal department, board, commission or office authorized or required by law to issue any permit for or in connection with any work involving the employment of employees in a hazardous employment defined by this chapter, and notwithstanding any general or special statute requiring or authorizing the issue of such permits, shall not issue such permit unless proof duly subscribed by an insurance carrier is produced in a form satisfactory to the chair, that compensation for all employees has been secured as provided by this chapter. Nothing herein, however, shall be construed as creating any liability on the part of such state or municipal department, board, commission or office to pay any compensation to any such employee if so employed.
- 2. The head of a state or municipal department, board, commission or office authorized or required by law to enter into any contract for or in connection with any work involving the employment of employees in a hazardous employment defined by this chapter, notwithstanding any general or special statute requiring or authorizing any such contract, shall not enter into any such contract unless proof duly subscribed by an insurance carrier is produced in a form satisfactory to the chair, that compensation for all employees has been secured as provided by this chapter.

CITY OF NEW YORK

CERTIFICATION BY INSURANCE BROKER OR AGENT

The undersigned insurance broker or agent represents to the City of New York that the attached Certificate of Insurance is accurate in all material respects.

USI Insurance Services, LLC

	[Name of broker or agent (typewritten)]
	180 Park Avenue, 1st Floor, Florham Park, NJ 07932
	[Address of broker or agent (typewritten)]
	katlen.yesse@usi.com
	[Email address of broker or agent (typewritten)]
	973-965-3166/610-537-4508
	[Phone number/Fax number of broker or agent (typewritten)]
	[Signature of authorized of ficial, broker, or agent]
	Katlen M. Yesse, Broker
	[Name and title of authorized official, broker, or agent (typewritten)]
State ofNewJersey)	
County of	
Sworn to before me this 5th day ofOc	tober 20_23
NOTARY PUBLIC FOR THE STATE O	OF New Jersey
THOMAS F DORNER SR.	7

Notary Public, State of New Jersey My Commission Expires Apr 23, 2028



CERTIFICATE OF INSURANCE COVERAGE DISABILITY AND PAID FAMILY LEAVE BENEFITS LAW

PART 1. To be con	mpleted by Disability and Paid Family	Leave Benefits Carr	ier or Licensed Insurance Agent of	that Carrie	r
_		ss only)	1b. Business Telephone Number of 718-442-4212	f Insured	
	Insured (Only required if coverage is socations in New York State, i.e., Wrap		1c. Federal Employer Identification or Social Security Number 20-0602614	n Number o	of Insured
	ress of Entity Requesting Proof of Cov	erage	3a. Name of Insurance Carrier		
' '	sted as the Certificate Holder) partment of Design		Shelterpoint Life Insurance Co.		
and Construction	·		3b. Policy Number of Entity Listed	in Box "1a	"
30-30 Thomson A Long Island City, I			dbl479451		
			3c. Policy effective period		
			1/1/2023	to	1/1/2024
C. Paid fa 5. Policy covers: A. All of th B. Only th Under penalty of p	r 973-965-3166 If Boxes 4A and 5A are checked, and Insurance Agent of that carrier, this contracts the second seco	d representative or lippefits insurance consumature of insurance consumature and Title Katled this form is signed certificate is COMPL	censed agent of the insurance carriverage as described above. Ince carrier's authorized representation of the insurance carrier's authorized by the insurance carrier's authorized ETE. Mail it directly to the certificate	er reference ve or NYS ed represe e holder.	Licensed Insurance Agent of ntative or NYS Licensed
If Box 4B, 4C or 5B is checked, this certificate is NOT COMPLETE for purposes of Section 220, Subd. 8 of the NYS Disability and Paid Family Leave Benefits Law. It must be mailed for completion to the Workers' Compensation Board, Plans Acceptance Unit, PO Box 5200, Binghamton, NY 13902-5200.					
PART 2. To be completed by the NYS Workers' Compensation Board (Only if Box 4C or 5B of Part 1 has been checked)					
State of New York Workers' Compensation Board According to information maintained by the NYS Workers' Compensation Board, the above-named employer has complied with the NYS Disability and Paid Family Leave Benefits Law with respect to all of his/her employees.					
Date Signed	By				
		(Signatur	e of Authorized NYS Workers' Com	pensation	Board Employee)
Telephone Number	er N	Name and Title			

Please Note: Only insurance carriers licensed to write NYS disability and paid family leave benefits insurance policies and NYS licensed insurance agents of those insurance carriers are authorized to issue Form DB-120.1. Insurance brokers are NOT authorized to issue this form.

Additional Instructions for Form DB-120.1

By signing this form, the insurance carrier identified in Box 3 on this form is certifying that it is insuring the business referenced in box "1a" for disability and/or paid family leave benefits under the New York State Disability and Paid Family Leave Benefits Law. The Insurance Carrier or its licensed agent will send this Certificate of Insurance to the entity listed as the certificate holder in Box 2.

The insurance carrier must notify the above certificate holder and the Workers' Compensation Board within 10 days IF a policy is cancelled due to nonpayment of premiums or within 30 days IF there are reasons other than nonpayment of premiums that cancel the policy or eliminate the insured from coverage indicated on this Certificate. (These notices my be sent by regular mail.) Otherwise, this Certificate is valid for one year after this form is approved by the insurance carrier or its licensed agent, or until the policy expiration date listed in Box 3c, whichever is earlier

This certificate is issued as a matter of information only and confers no rights upon the certificate holder. This certificate does not amend, extend or alter the coverage afforded by the policy listed, nor does it confer any rights or responsibilities beyond those contained in the referenced policy.

This certificate may be used as evidence of a Disability and/or Paid Family Leave Benefits contract of insurance only while the underlying policy is in effect.

Please Note: Upon the cancellation of the disability and/or paid family leave benefits policy indicated on this form, if the business continues to be named on a permit, license or contract issued by a certificate holder, the business must provide that certificate holder with a new Certificate of NYS Disability and/or Paid Family Leave Benefits Coverage or other authorized proof that the business is complying with the mandatory coverage requirements of the New York State Disability and Paid Family Leave Benefits Law.

DISABILITY AND PAID FAMILY LEAVE BENEFITS LAW

§220. Subd. 8

- (a) The head of a state or municipal department, board, commission or office authorized or required by law to issue any permit for or in connection with any work involving the employment of employees in employment as defined in this article, and not withstanding any general or special statute requiring or authorizing the issue of such permits, shall not issue such permit unless proof duly subscribed by an insurance carrier is produced in a form satisfactory to the chair, that the payment of disability benefits and after January first, two thousand and twenty-one, the payment of family leave benefits for all employees has been secured as provided by this article. Nothing herein, however, shall be construed as creating any liability on the part of such state or municipal department, board, commission or office to pay any disability benefits to any such employee if so employed.
- (b) The head of a state or municipal department, board, commission or office authorized or required by law to enter into any contract for or in connection with any work involving the employment of employees in employment as defined in this article and notwithstanding any general or special statute requiring or authorizing any such contract, shall not enter into any such contract unless proof duly subscribed by an insurance carrier is produced in a form satisfactory to the chair, that the payment of disability benefits and after January first, two thousand eighteen, the payment of family leave benefits for all employees has been secured as provided by this article.

PERFORMANCE BOND #1

<u>Performance Bond #1 (4 Pages)</u>: Use if the total contract price is \$5 Million Or Less. Performance Bond #1 has been approved by the U.S. Small Business Administration ("SBA") for participation in its Bond Guarantee Program.

PERFORMANCE BOND #1 (Page 1)

	BY THESE PRESENTS:,
That we,	
hereinafter referred to as thand,	ne "Principal,"
YORK, hereinafter referre	the "Surety" ("Sureties") are held and firmly bound to THE CITY OF NEW d to as the "City" or to its successors and assigns in the penal sum
(\$	Dollars, lawful money of the United States for the payment of whichsaid truly to be made, we, and each of us, bind ourselves, our heirs, executors, and assigns, jointly and severally, firmly by these presents.
WHEREAS, the Principal	is about to enter, or has entered, into a Contract in writing with the City for

a copy of which Contract is annexed to and hereby made a part of this bond as though herein set forth infull; **NOW, THEREFORE,** the conditions of this obligation are such that if the Principal, his or its representatives or assigns, shall well and faithfully perform the said Contract and all modifications, amendments, additions and alterations thereto that may hereafter be made, according to its terms and its true intent and meaning, including repair and or replacement of defective work and guarantees of maintenance for the periods stated in the Contract, and shall fully indemnify and save harmless the City from all cost and damage which it may suffer by reason of the Principal's default of the Contract, and shall fully reimburse and repay the City for all outlay and expense which the City may incur in making good any such default and shall protect the said City of New York against, and pay any and all amounts, damages, cost and judgments which may or shall be recovered against said City or its officers or agents or which the said City of New York may be called upon to pay any person or corporation by reason of any damages arising or growing out of the Principal's default of the Contract, then this obligation shall be nulland void, otherwise to remain in full force and effect.

PERFORMANCE BOND #1 (Page 2)

The Surety (Sureties), for value received, hereby stipulates and agrees, upon written notice from the Citythat the City has determined that the Principal is in default of the Contract, to (1) pay the City the cost tocomplete the contract as determined by the City in excess of the balance of the Contract held by the City, plus any damages or costs to which the City is entitled, up to the full amount of the above penal sum, (2) fully perform and complete the Work to be performed under the Contract, pursuant to the terms, conditions, and covenants thereof, or (3) tender a completion Contractor that is acceptable to the City. The Surety (Sureties) further agrees, at its option, either to notify the City that it elects to pay the city thecost of completion plus any applicable damages and costs under option (1) above, or to commence and diligently perform the Work specified in the Contract, including physical site work, within twenty-five

(25) business days after written notice thereof from the City and, if the Surety elects to fully perform and complete the Work, then to complete all Work within the time set forth in the Contract or such other time as agreed to between the City and Surety in accordance with the Contract. If the Surety elects to tender payment pursuant to (1) above, then the Surety shall tender such amount within fifteen (15) business days notification from the City of the cost of completion. The Surety and the City reserve all rights and defenses each may have against the other; provided, however, that the Surety expressly agrees that its reservation of rights shall not provide a basis for non-performance of its obligation to pay the City the cost of completion, to commence and complete all Work as provided herein, or to tender a completion contractor.

The Surety (Sureties), for value received, for itself and its successors and assigns, hereby stipulates and agrees that the obligation of said Surety (Sureties) and its bond shall be in no way impaired or affected by any extension of time, modification, omission, addition, or change in or to the said Contract or the Workto be performed thereunder, or by any payment thereunder before the time required therein, or by any waiver of any provisions thereof, or any moneys due or to become due thereunder; and said Surety (Sureties) does hereby waive notice of any and all of such extensions, modifications, omissions, additions, changes, payments, and waivers, and hereby expressly stipulates and agrees that any and all things done and omitted to be done by and in relation to subcontractors shall have the same effect as to said Surety (Sureties) as though done or omitted to be done by or in relation to said Principal. Notwithstanding the above, if the City makes payments to the Principal before the time required by the contract that in the aggregate exceed \$100,000 or 10% of the Contract price, whichever is less, and that have not become earned prior to the Principal being found to be in default, then all payments made to the Principal before the time required by the Contract shall be added to the remaining contract value available to be paid for the completion of the Contract as if such sums had not been paid to the Principal, but shall not provide abasis for non-performance of its obligation to pay the City the cost of completion, to commence and to complete all Work as provided herein, or to tender a completion contractor.

PERFORMANCE BOND #1 (Page 3)

IN WITNESS WHEREOF, The Principal and the Surety (Sureties) have hereunto set their hands and seals, and such of them as are corporations have caused their corporate seals to be hereunto affixed and these presents to be signed by their proper officers, this

	day of		, 20	(Sea
			Principal	(L.S.)
(Seal)	By:			
		Surety		
(Seal)			Surety	<u>.</u>
		Ву:		
(Seal)			Surety	<u> </u>
		Ву <u>:</u>		·
(Seal)			Surety	·
(Seal)			Surety	.
		Ву:		·
Bond Premium Rate			<u>.</u>	
Bond Premium Cost			<u>-</u>	

If the Contractor (Principal) is a partnership, the bond should be signed by each of the individuals who are partners.

If the Contractor (Principal) is a corporation, the bond should be signed in its correct corporate name by aduly authorized officer, agent, or attorney-in-fact.

There should be executed an appropriate number of counterparts of the bond corresponding to the number of counterparts of the Contract.

PERFORMANCE BOND #1 (Page 4)

ACKNOWLEDGMENT OF PRINCIPAL IF A CORPORATION

State of	Coun	ty of	ss:
On this	day of	, 20	before me personally
came	o, being by me duly sworn d		
to me known, who	o, being by me duly sworn d	id depose and say that he/s	he residesat
C.1	1 11 11 11 11 1	that he/she is the	nent; and that he/she signed his/her
name to the foreg	going instrument by order of	f the directors of said corp	oration as the duly authorized and
Notary Public or C	Commissioner of Deeds.		
	ACKNOWLEDGMENT	OF PRINCIPAL IF A PA	RTNERSHIP
State of	Coun	ty of	ss:
On this	day of	. 20	before me personally
came			
	o, being by me duly sworn d	id dispose and say that he/s	she residesat
	, a limited/general p	; that he/she is	partner of
			d the foregoing instrument; and
	his/her name to the foregon	ng instrument as the duly a	uthorized and binding act of said
partnership.			
	ommissioner of Deeds.		
, ,	ACKNOWLEDGMENT	OF PRINCIPAL IF AN I	NDIVIDUAL
State of			
State of	Coun	ity oi	ss:
On this	day of	, 20	before me personally
to me known, who	o, being by me duly sworn d	id depose and say that he/s	he residesat
		, and that he/she is the	e individual whose name is
	within instrument and ackno		her signature on the
instrument, said in	ndividual executed the instru	ment.	
Notary Public or (Commissioner of Deeds		
•			1 6.1
	_		edgments of the respective parties;
			ificate of authority where bond is
			y; (c) a duly certified extract from other certificate of authority of its
-		•	est published financial statement of
assets and liabiliti	_	ia (a) common copy of fact	of published imanetal statement of
assets and navillu	cs of Surety.		

Affix Acknowledgments and Justification of Sureties.

PERFORMANCE BOND #2

Performance Bond #2 (4 pages): Use if the total contract price is more than \$5 Million.

Bond No: 9409662 PERFORMANCE BOND #2 (Page 1) PERFORMANCE BOND #2KNOW ALL PERSONS BY THESE PRESENTS:. Perfetto Enterprises Company, Inc. That we. 2074 Richmond Terrace Staten Island, NY 10302 hereinafter referred to as the "Principal," Fidelity and Deposit Company of Maryland and, 1299 Zurich Way, 5th Floor Schaumburg, IL 60196 hereinafter referred to as the "Surety" ("Sureties") are held and firmly bound to THE CITY OF NEW YORK, hereinafter referred to as the "City" or to its successors and assigns in the penal sum Twenty Five Million Six Hundred Twenty Six Thousand Nine Hundred Fifty Nine Dollars and Fifty Cents 25,626,959,50) Dollars, lawful money of the United States for the payment of which said sum of money well and truly to be made, we, and each of us, bind ourselves, our heirs, executors, administrators, successors and assigns, jointly and severally, firmly by these presents. WHEREAS, the Principal is about to enter, or has entered, into a Contract in writing with the City for 85023B0062-SEQNS003/HWQ1195 Reconstruction of Roadways and Construction of Sanitary, Storm Sewers and

Watermains

NOW, THEREFORE, the conditions of this obligation are such that if the Principal, his or its representatives or assigns, shall well and faithfully perform the said Contract and all modifications, amendments, additions and alterations thereto that may hereafter be made, according to its terms and its true intent and meaning, including repair and or replacement of defective work and guarantees of maintenance for the periods stated in the Contract, and shall fully indemnify and save harmless the Cityfrom all cost and damage which it may suffer by reason of the Principal's default of the Contract, and shall fully reimburse and repay the City for all outlay and expense which the City may incur in making

a copy of which Contract is annexed to and hereby made a part of this bond as though herein set forth infull;

good any such default and shall protect the said City of New York against, and pay any and all amounts,damages, cost and judgments which may or shall be recovered against said City or its officers or agents orwhich the said City of New York may be called upon to pay any person or corporation by reason of anydamages arising or growing out of the Principal's default of the Contract, then this obligation shall be nulland void, otherwise to remain in full force and effect.

PERFORMANCE BOND #2 (Page 2)

The Surety (Sureties), for value received, hereby stipulates and agrees, upon written notice from the Citythat the City has determined that the Principal is in default of the Contract, to either (1) pay the full amount of the above penal sum in complete discharge and exoneration of this bond and of all the liabilities of the Surety relating to this bond, or (2) fully perform and complete the Work to be performed under the Contract, pursuant to the terms, conditions, and covenants thereof. The Surety (Sureties) further agrees, at its option, either to tender the penal sum or to commence and diligently perform the Work specified in the Contract, including physical site work, within twenty-five (25) business days after written notice thereof from the City and to complete all Work within the time set forth in the Contract or such other time as agreed to between the City and Surety in accordance with the Contract. The Surety and the City reserve all rights and defenses each may have against the other; provided, however, that the Surety expressly agrees that its reservation of rights shall not provide a basis for non-performance of its obligation to commence and to complete all Work as provided herein.

The Surety (Sureties), for value received, for itself and its successors and assigns, hereby stipulates and agrees that the obligation of said Surety (Sureties) and its bond shall be in no way impaired or affected byany extension of time, modification, omission, addition, or change in or to the said Contract or the Workto be performed thereunder, or by any payment thereunder before the time required therein, or by any waiver of any provisions thereof, or by any assignment, subletting or other transfer thereof or of any Work to be performed or any moneys due or to become due thereunder; and said Surety (Sureties) does hereby waive notice of any and all of such extensions, modifications, omissions, additions, changes, payments, waivers, assignments, subcontracts and transfers, and hereby expressly stipulates and agrees that any and all things done and omitted to be done by and in relation to assignees, subcontractors, and other transferees shall have the same effect as to said Surety (Sureties) as though done or omitted to be done by or in relation to said Principal.

PERFORMANCE BOND #2 (Page 3)

IN WITNESS WHEREOF, The Principal and the Surety (Sureties) have hereunto set their hands and seals, and such of them as are corporations have caused their corporate seals to be hereunto affixed and these presents to be signed by their proper officers, this

02	day of	October	20	23
(Seal)		Perfetto Ent	erprises Company, In Principal	
(Seal)	Ву:	Surety Fide	elity and Deposit Com	npany of Maryland
(Seal)		By: Pamela I	Lipkin-Sauertig, Attorr	Sau-Aney-In-Fact
(Seal)			Surety	
(Seal)		:	Surety	
(Seal)			Surety	· · · · · · · · · · · · · · · · · · ·
Bond Premium Rate	16.56/10.01/7.94/7			Ţ
Bond Premium Cost	208,426.00			

If the Contractor (Principal) is a partnership, the bond should be signed by each of the individuals who are partners.

If the Contractor (Principal) is a corporation, the bond should be signed in its correct corporate name by aduly authorized officer, agent, or attorney-in-fact.

There should be executed an appropriate number of counterparts of the bond corresponding to the number of counterparts of the Contract.

PERFORMANCE BOND #2 (Page 4)

	ACKNOWLED	GMENT OF PR	INCIPAL IF A	CORPORATION
State of N	ewYork	County of	Richmon	ss:before me personally
On this 200	day of O	chber	.20 2-3	before me personally
came_Clau	dio Perfetto,			oerore me personany
to me known, v	who, being by me dul	y sworn did depo	se and say that h	strument; that he/she signed his/her
of the corporat	on described in and	which are the	at he/she is the_	President
name to thefore	egoing instrument hy	order of the dire	the foregoing in	strument; that he/she signed his/her
binding act ther	eof.		otors of said cor	CLAUDIO MICHAEL PERFEFTON
11/2 1	v. Sefttor r Commissioner of D		ľ	IOTARY PUBLIC, STATE OF NEW YORK Registration No. 01PE6439323
Notary D. 1.1:	V, Septe		- 1	Qualified in Richmond County
Notary Public o	r Commissioner of D	leeds.	L	Commission Expires 08/22/2026
	ACKNOWLEDO	GMENT OF PR	NCIPAL IF A	PARTNERSHIP
State of		County of		ss:
On this	day of		20	ss: before me personally
				-
to me known, w	ho, being by me duly	sworn did depos	se and say that he	e/she residesat
		; that	he/she is	partner of gunder the laws of the State of
-	, a li	mited/general par	tnership existing	g under the laws of the State of
	THE DATE	nerchin decombe	1 is ond walking.	. 1
partnership.	u ms/her name to the	foregoing instru	ment as the duly	xecuted the foregoing instrument; and authorized and binding act of said
-				
Notary Public or	Commissioner of De	eds		
	ACKNOWLEDG	MENT OF PRI	NCIPAL IF AN	INDIVIDUAL
State of		County of		ss: before me personally
On this	day of		, 20	hefore me personally
o ma known				orioro mo personany
o me known, wh	o, being by me duly	sworn did depose	and say that he	she residesat
		and t	hat ha/aha ia tha	i ii i i i i i i
said individual ex	ecuted the instrument an	a acknowledged	to me that by his	her signature on the instrument,
	outed the manufillen	ι.		
Notary Public or (Commissioner of Dee	eds		
ach executed bo	nd should be accome	aniad by (a)	Carrier V	
				eledgments of the respective parties; tificate of authority where bond is
		ued, and (d) cert	ified copy of late	other certificate of authority of its est published financial statement of
ssets and liabilitie	es of Surety.			
	A.CC A.1	* * * * *		
	ATTIV Arbnox	wledgments and	I4:C:	

CITY OF NEW YORK NYC DDC

SURETY ACKNOWLEDGEMENT

State of New Jersey

SS:

County of Morris

On this 2nd day of October, 2023, before me personally comes Pamela Lipkin-Sauertig to me known, who, being by me duly sworn, deposes and says that she is the Attorney-In-Fact of the Fidelity and Deposit Company of Maryland the Corporation described in and which executed the foregoing instrument; that she knows that seal of said Corporation; that the seal affixed to the said instrument is such Corporate seal; that it was so affixed by the order of the Board of Directors of the said Corporation, and that she signed her name thereto by like order.

NICOLE KAETZEL NOTARY PUBLIC OF NEW JERSEY My Commission Expires 4/9/2025

(Signature and Title of Official Taking Acknowledgement)

EXTRACT FROM BY-LAWS OF THE COMPANIES

"Article V, Section 8, Attorneys-in-Fact. The Chief Executive Officer, the President, or any Executive Vice President or Vice President may, by written instrument under the attested corporate seal, appoint attorneys-in-fact with authority to execute bonds, policies, recognizances, stipulations, undertakings, or other like instruments on behalf of the Company, and may authorize any officer or any such attorney-in-fact to affix the corporate seal thereto; and may with or without cause modify of revoke any such appointment or authority at any time."

CERTIFICATE

I, the undersigned, Vice President of the ZURICH AMERICAN INSURANCE COMPANY, the COLONIAL AMERICAN CASUALTY AND SURETY COMPANY, and the FIDELITY AND DEPOSIT COMPANY OF MARYLAND, do hereby certify that the foregoing Power of Attorney is still in full force and effect on the date of this certificate; and I do further certify that Article V, Section 8, of the By-Laws of the Companies is still in force.

This Power of Attorney and Certificate may be signed by facsimile under and by authority of the following resolution of the Board of Directors of the ZURICH AMERICAN INSURANCE COMPANY at a meeting duly called and held on the 15th day of December 1998.

RESOLVED: "That the signature of the President or a Vice President and the attesting signature of a Secretary or an Assistant Secretary and the Seal of the Company may be affixed by facsimile on any Power of Attorney...Any such Power or any certificate thereof bearing such facsimile signature and seal shall be valid and binding on the Company."

This Power of Attorney and Certificate may be signed by facsimile under and by authority of the following resolution of the Board of Directors of the COLONIAL AMERICAN CASUALTY AND SURETY COMPANY at a meeting duly called and held on the 5th day of May, 1994, and the following resolution of the Board of Directors of the FIDELITY AND DEPOSIT COMPANY OF MARYLAND at a meeting duly called and held on the 10th day of May, 1990.

RESOLVED: "That the facsimile or mechanically reproduced seal of the company and facsimile or mechanically reproduced signature of any Vice-President, Secretary, or Assistant Secretary of the Company, whether made heretofore or hereafter, wherever appearing upon a certified copy of any power of attorney issued by the Company, shall be valid and binding upon the Company with the same force and effect as though manually affixed.

IN TESTIMONY WHEREOF, I have hereunto subscribed my name and affixed the corporate seals of the said Companies, this _____ day of __October _____, 20 23 ____







Thomas O. McClellan Vice President

TO REPORT A CLAIM WITH REGARD TO A SURETY BOND, PLEASE SUBMIT A COMPLETE DESCRIPTION OF THE CLAIM INCLUDING THE PRINCIPAL ON THE BOND, THE BOND NUMBER, AND YOUR CONTACT INFORMATION TO:

Zurich Surety Claims 1299 Zurich Way Schaumburg, IL 60196-1056 reportsfelaims@zurichna.com 800-626-4577

ZURICH AMERICAN INSURANCE COMPANY COLONIAL AMERICAN CASUALTY AND SURETY COMPANY FIDELITY AND DEPOSIT COMPANY OF MARYLAND POWER OF ATTORNEY

KNOW ALL MEN BY THESE PRESENTS: That the ZURICH AMERICAN INSURANCE COMPANY, a corporation of the State of New York, the COLONIAL AMERICAN CASUALTY AND SURETY COMPANY, a corporation of the State of Illinois, and the FIDELITY AND DEPOSIT COMPANY OF MARYLAND a corporation of the State of Illinois (herein collectively called the "Companies"), by Robert D. Murray, Vice President, in pursuance of authority granted by Article V, Section 8, of the By-Laws of said Companies, which are set forth on the reverse side hereof and are hereby certified to be in full force and effect on the date hereof, do hereby nominate, constitute, and appoint Michael CULNEN and Pamela B. LIPKIN-SAUERTIG, of Florham Park, New Jersey, its true and lawful agent and Attorney-in-Fact, to make, execute, seal and deliver, for, and on its behalf as surety, and as its act and deed: any and all bonds and undertakings, and the execution of such bonds or undertakings in pursuance of these presents, shall be as binding upon said Companies, as fully and amply, to all intents and purposes, as if they had been duly executed and acknowledged by the regularly elected officers of the ZURICH AMERICAN INSURANCE COMPANY at its office in New York, New York., the regularly elected officers of the FIDELITY AND DEPOSIT COMPANY of MARYLAND at its office in Owings Mills, Maryland., and the regularly elected officers of the FIDELITY AND DEPOSIT COMPANY OF MARYLAND at its office in Owings Mills, Maryland., in their own proper persons.

The said Vice President does hereby certify that the extract set forth on the reverse side hereof is a true copy of Article V, Section 8, of the By-Laws of said Companies, and is now in force.

IN WITNESS WHEREOF, the said Vice-President has hereunto subscribed his/her names and affixed the Corporate Seals of the said ZURICH AMERICAN INSURANCE COMPANY, COLONIAL AMERICAN CASUALTY AND SURETY COMPANY, and FIDELITY AND DEPOSIT COMPANY OF MARYLAND, this 24th day of July, A.D. 2023.

ZURICH AMERICAN INSURANCE COMPANY
COLONIAL AMERICAN CASUALTY AND SURETY COMPANY
FIDELITY AND DEPOSIT COMPANY OF MARYLAND

By: Robert D. Murray Vice President

By: Dawn E. Brown Secretary

State of Maryland County of Baltimore

On this 24th day of July, A.D. 2023, before the subscriber, a Notary Public of the State of Maryland, duly commissioned and qualified, Robert D. Murray, Vice President and Dawn E. Brown, Secretary of the Companies, to me personally known to be the individuals and officers described in and who executed the preceding instrument, and acknowledged the execution of same, and being by me duly sworn, deposeth and saith, that he/she is the said officer of the Company aforesaid, and that the seals affixed to the preceding instrument are the Corporate Seals of said Companies, and that the said Corporate Seals and the signature as such officer were duly affixed and subscribed to the said instrument by the authority and direction of the said Corporations.

IN TESTIMONY WHEREOF, I have hereunto set my hand and affixed my Official Seal the day and year first above written.

Iva Bethea Notary Public

My Commission Expires September 30, 2023

THE FIDELITY AND DEPOSIT COMPANY

OF MARYLAND 1299 Zurich Way Schaumburg, IL 60196

Statement of Financial Condition

As Of December 31, 2022

ASSETS

28002430		
Bonds	\$	219,365,765
Stocks	***************	17,619,752
Cash and Short-Term Investments		2,767,685
Reinsurance Recoverable	**********	12,309,422
Federal Income Tax Recoverable	**************	0
Other Accounts Receivable		32,200,768
TOTAL ADMITTED ASSETS	\$	
	•	tandii
LIABILITIES, SURPLUS AND OTHER FUNDS		
Reserve for Taxes and Expenses	\$	545,031
Ceded Reinsurance Premiums Payable		42,850,834
Remittances and Items Unallocated		, , o
Payable to parents, subs and affiliates		0
Securities Lending Collateral Liability		ŏ
TOTAL LIABILITIES	\$	43,395,865
Capital Stock, Paid Up\$		
Surplus	240,867,527	
Surplus as regards Policyholders.		240,867,527
Total	\$	284,263,392

Securities carried at \$78,455,274 in the above statement are deposited with various states as required by law.

Securities carried on the basis prescribed by the National Association of Insurance Commissioners. On the basis of market quotations for all bonds and stocks owned, the Company's total admitted assets at December 31, 2022 would be \$266,908,407 and surplus as regards policyholders \$223,512,542.

I, LAURA J. LAZARCZYK, Corporate Secretary of the FIDELITY AND DEPOSIT COMPANY OF MARYLAND, do hereby certify that the foregoing statement is a correct exhibit of the assets and liabilities of the said Company on the 31st day of December, 2022.

Corporate Secretary

State of Illinois
City of Schaumburg } SS

Subscribed and sworn to, before me, a Notary Public of the State of Illinois, in the City of Schaumburg, this 15th day of March, 2023.

RYAN HORGAN
Official Seal
Notary Public - State of Illinois
My Commission Expires Dec 10, 2024

Notary Public

PAYMENT BOND

Use for any contract for which a Payment Bond is required.

PAYMENT BOND (Page 1)

Bond No: 9409662

PAYMENT BOND

KNOW ALL PERSONS BY THESE PRESENTS, That we,
Perfetto Enterprises Company, Inc.
2074 Richmond Terrace
Staten Island, NY 10302
hereinafter referred to as the "Principal", and _Fidelity and Deposit Company of Maryland
1299 Zurich Way, 5th Floor
Schaumburg, IL 60196
hereinafter referred to as the "Surety" ("Sureties") are held and firmly bound to THE CITY OF NEW YORK, hereinafter referred to as the "City" or to its successors and assigns, in the penal sum of
Twenty Five Million Six Hundred Twenty Six Thousand Nine Hundred Fifty Nine Dollars and Fifty Cents
(\$25,626,959.50) Dollars, lawful money of the United States, for the payment of which said sum of money well and truly to be made, we, and each of us, bind ourselves, our heirs, executors, administrators, successors and assigns, jointly and severally, firmly by these presents.
WHEREAS, the Principal is about to enter, or has entered, into a Contract in writing with the City for
85023B0062-SEQNS003/HWQ1195 Reconstruction of Roadways and Construction of Sanitary, Storm Sewers and
Watermains
a copy of which Contract is annexed to and hereby made a part of this bond as though herein set forth in full;

NOW, THEREFORE, the conditions of this obligation are such that if the Principal, his or its representatives or assigns and other Subcontractors to whom Work under this Contract is sublet and his or their successors and assigns shall promptly pay or cause to be paid all lawful claims for

Wages and compensation for labor performed and services rendered by all persons engaged in the prosecution of the Work under said Contract, and any amendment or extension thereof or addition thereto, whether such persons be agents servants or employees of the Principal or any such Subcontractor, including all persons so engaged who perform the work of laborers or mechanics at or in the vicinity of the site of the Project regardless of any contractual relationship between the Principal or such Subcontractors, or his or their successors or assigns, on the one hand and such laborers or mechanics on the other, but not including office employees not regularly stationed at the site of the project; and

PAYMENT BOND (Page 2)

(b) Materials and supplies (whether incorporated in the permanent structure or not), as well as teams, fuels, oils, implements or machinery furnished, used or consumed by said Principal or any subcontractor at or in the vicinity of the site of the Project in the prosecution of the Work under said Contract and any amendment or extension thereof or addition thereto; then this obligation shall be void, otherwise to remain infull force and effect.

This bond is subject to the following additional conditions, limitations and agreements:

- (a) The Principal and Surety (Sureties) agree that this bond shall be for the benefit of any materialmen or laborer having a just claim, as well as the City itself.
- (b) All persons who have performed labor, rendered services or furnished materials and supplies, as aforesaid, shall have a direct right of action against the Principal and his, its or their successors and assigns, and the Surety (Sureties) herein, or against either or both or any of them and their successors and assigns. Such persons may sue in their own name, and may prosecute the suit to judgment and execution without the necessity of joining with any other persons as party plaintiff.
- (c) The Principal and Surety (Sureties) agree that neither of them will hold the City liable for any judgment for costs of otherwise, obtained by either or both of them against a laborer or materialman in a suit brought by either a laborer or materialman under this bond for moneys allegedly due for performing work or furnishing material.
- (d) The Surety (Sureties) or its successors and assigns shall not be liable for any compensation recoverable by an employee or laborer under the Workmen's Compensation Law.
- (e) In no event shall the Surety (Sureties), or its successors or assigns, be liable for a greater sum than the penalty of this bond or be subject to any suit, action or proceeding hereon that is instituted by any person, firm, or corporation hereunder later than two years after the complete performance of said Contract and final settlement thereof.

The Principal, for himself and his successors and assigns, and the Surety (Sureties), for itself and its successors and assigns, do hereby expressly waive any objection that might be interposed as to the right of the City to require a bond containing the foregoing provisions, and they do hereby further expressly waive any defense which they or either of them might interpose to an action brought hereon by any person, firm or corporation, including subcontractors, materialmen and third persons, for work, labor, services, supplies or material performed rendered, or furnished as aforesaid upon the ground that there is no law authorizing the City to require the foregoing provisions to be place in this bond.

And the Surety (Sureties), for value received, for itself and its successors and assigns, hereby stipulates and agrees that the obligation of said Surety (Sureties), and its bonds shall be in no way impaired or affected by any extension of time, modification, omission, addition, or change in or of the said Contract or the work to be performed thereunder, or by any payment thereunder before the time required therein, or by any waiver of any provisions thereof, or by any assignment, subletting or other transfer thereof or of any part thereof, or of any Work to be performed, or any moneys due to become due thereunder and said Surety (Sureties) does hereby waive notice of any and all of such extensions, modifications, omissions, additions, changes, payments, waivers, assignments, subcontracts and transfers, and hereby expressly stipulates and agrees that any and all things done and omitted to be done by and in relation to assignees, Subcontractors, and other transferees shall have the same effect as to said Surety (Sureties) as though done or omitted to be done or in relation to said Principal.

PAYMENT BOND (Page 3)

IN WITNESS WHEREOF, the Princip seals, and such of them as are corporations have presents to be signed by their proper officers, this	oal and the Surety (Sureties) have hereing the caused their corporate seals to be hereing the seal of	anto set their handsand reunto affixed and these
(Seal)	Perfetto Enterprises Company, Inc. (L.	S.)Principal
(Seal) Fi	delity and Deposit Company of Maryland Parulo Liph - So Pamela Lipkin-Sauertig, Attorney-In-F	Surety
(Seal)	By:	_ Surety
(Seal)	By:	Surety
(Seal)	By:	_ Surety
If the Contractor (Principal) is a partnership, the partners.	bond should be signed by each of the in	dividuals who are
If the Contractor (Principal) is a corporation, the authorized officer, agent, or attorney-in-fact.	bond should be signed in its correct con	rporate name by aduly
There should be executed an appropriate number counterparts of the Contract.	of counterparts of the bond correspond	ing to the numberof

PAYMENT BOND (Page 4)

ACKNOWLEDGMENT OF PRINCIPAL, IF A CORPORATION
State of New York County of Richmond ss:
On this 2 nd day of Oct , 7023, before me personally came Claudin Perfector to me known, who, being by me duly sworn did depose and say that he resides at 134 Checa Asc that he is the corporation described in and which executed the foregoing instrument; that he knows the seal of said corporation; that one of the seals affixed to said instrument is such seal; that it was so affixed by order of the directors of said corporation, and that he signed his name thereto by like order.
Notary Public or Commissioner of Deeds Notary Principal, IF A PARTNERSHIP CLAUDIO MICHAEL PERFETTO NOTARY PUBLIC, STATE OF NEW YORK Registration No. 01PE6439323 Qualified in Richmond County Commission Expires 08/22/2026
State ofcounty ofss:
On thisday of, before me personally appeared to me known, and known to me to be one of the members of the firm of described in and who executed the foregoing instrument; and he acknowledged to me that he executed the same as and for the act and deed of said firm.
Notary Public or Commissioner of Deeds
CKNOWLEDGMENT OF PRINCIPAL, IF AN INDIVIDUAL
State of County ofss:
On this day of,, before me personally appeared to me known, and known to me to be the person described in and who executed the foregoing instrument; and acknowledged that he executed the same.
Notary Public or Commissioner of Deeds
Each executed bond should be accompanied by: (a) appropriate acknowledgments of the respective parties; (b) appropriate duly certified copy of Power of Attorney or other certificate of authority where bondis executed by agent, officer or other representative of Principal or Surety; (c) a duly certified extract from By-Laws or resolutions of Surety under which Power of Attorney or other certificate of authority of its agent, officer or representative was issued, and (d) certified copy of latest published financial statement of assets and liabilities of Surety.

* * * * * * * * * * * * * * Affix Acknowledgments and Justification of Sureties.

SURETY ACKNOWLEDGEMENT

State of New Jersey

SS:

County of Morris

On this 2nd day of October, 2023, before me personally comes Pamela Lipkin-Sauertig to me known, who, being by me duly sworn, deposes and says that she is the Attorney-In-Fact of the Fidelity and Deposit Company of Maryland the Corporation described in and which executed the foregoing instrument; that she knows that seal of said Corporation; that the seal affixed to the said instrument is such Corporate seal; that it was so affixed by the order of the Board of Directors of the said Corporation, and that she signed her name thereto by like order.

NICOLE KAETZEL NOTARY PUBLIC OF NEW JERSEY My Commission Expires 4/9/2025

(Signature and Title of Official Taking Acknowledgement)

ZURICH AMERICAN INSURANCE COMPANY COLONIAL AMERICAN CASUALTY AND SURETY COMPANY FIDELITY AND DEPOSIT COMPANY OF MARYLAND POWER OF ATTORNEY

KNOW ALL MEN BY THESE PRESENTS: That the ZURICH AMERICAN INSURANCE COMPANY, a corporation of the State of New York, the COLONIAL AMERICAN CASUALTY AND SURETY COMPANY, a corporation of the State of Illinois, and the FIDELITY AND DEPOSIT COMPANY OF MARYLAND a corporation of the State of Illinois (herein collectively called the "Companies"), by Robert D. Murray, Vice President, in pursuance of authority granted by Article V, Section 8, of the By-Laws of said Companies, which are set forth on the reverse side hereof and are hereby certified to be in full force and effect on the date hereof, do hereby nominate, constitute, and appoint Michael CULNEN and Pamela B. LIPKIN-SAUERTIG, of Florham Park, New Jersey, its true and lawful agent and Attorney-in-Fact, to make, execute, seal and deliver, for, and on its behalf as surety, and as its act and deed: any and all bonds and undertakings, and the execution of such bonds or undertakings in pursuance of these presents, shall be as binding upon said Companies, as fully and amply, to all intents and purposes, as if they had been duly executed and acknowledged by the regularly elected officers of the ZURICH AMERICAN INSURANCE COMPANY at its office in New York, New York., the regularly elected officers of the FIDELITY AND DEPOSIT COMPANY OF MARYLAND at its office in Owings Mills, Maryland., and the regularly elected officers of the FIDELITY AND DEPOSIT COMPANY OF MARYLAND at its office in Owings Mills, Maryland., in their own proper persons.

The said Vice President does hereby certify that the extract set forth on the reverse side hereof is a true copy of Article V, Section 8, of the By-Laws of said Companies, and is now in force.

IN WITNESS WHEREOF, the said Vice-President has hereunto subscribed his/her names and affixed the Corporate Seals of the said ZURICH AMERICAN INSURANCE COMPANY, COLONIAL AMERICAN CASUALTY AND SURETY COMPANY, and FIDELITY AND DEPOSIT COMPANY OF MARYLAND, this 24th day of July, A.D. 2023.

ZURICH AMERICAN INSURANCE COMPANY
COLONIAL AMERICAN CASUALTY AND SURETY COMPANY
FIDELITY AND DEPOSIT COMPANY OF MARYLAND

By: Robert D. Murray Vice President

By: Dawn E. Brown
Secretary

State of Maryland County of Baltimore

On this 24th day of July, A.D. 2023, before the subscriber, a Notary Public of the State of Maryland, duly commissioned and qualified, Robert D. Murray, Vice President and Dawn E. Brown, Secretary of the Companies, to me personally known to be the individuals and officers described in and who executed the preceding instrument, and acknowledged the execution of same, and being by me duly sworn, deposeth and saith, that he/she is the said officer of the Company aforesaid, and that the seals affixed to the preceding instrument are the Corporate Seals of said Companies, and that the said Corporate Seals and the signature as such officer were duly affixed and subscribed to the said instrument by the authority and direction of the said Corporations.

IN TESTIMONY WHEREOF, I have hereunto set my hand and affixed my Official Seal the day and year first above written.

Iva Bethea Notary Public

My Commission Expires September 30, 2023

EXTRACT FROM BY-LAWS OF THE COMPANIES

"Article V, Section 8, Attorneys-in-Fact. The Chief Executive Officer, the President, or any Executive Vice President or Vice President may, by written instrument under the attested corporate seal, appoint attorneys-in-fact with authority to execute bonds, policies, recognizances, stipulations, undertakings, or other like instruments on behalf of the Company, and may authorize any officer or any such attorney-in-fact to affix the corporate seal thereto; and may with or without cause modify of revoke any such appointment or authority at any time."

CERTIFICATE

I, the undersigned, Vice President of the ZURICH AMERICAN INSURANCE COMPANY, the COLONIAL AMERICAN CASUALTY AND SURETY COMPANY, and the FIDELITY AND DEPOSIT COMPANY OF MARYLAND, do hereby certify that the foregoing Power of Attorney is still in full force and effect on the date of this certificate; and I do further certify that Article V, Section 8, of the By-Laws of the Companies is still in force.

This Power of Attorney and Certificate may be signed by facsimile under and by authority of the following resolution of the Board of Directors of the ZURICH AMERICAN INSURANCE COMPANY at a meeting duly called and held on the 15th day of December 1998.

RESOLVED: "That the signature of the President or a Vice President and the attesting signature of a Secretary or an Assistant Secretary and the Seal of the Company may be affixed by facsimile on any Power of Attorney...Any such Power or any certificate thereof bearing such facsimile signature and seal shall be valid and binding on the Company."

This Power of Attorney and Certificate may be signed by facsimile under and by authority of the following resolution of the Board of Directors of the COLONIAL AMERICAN CASUALTY AND SURETY COMPANY at a meeting duly called and held on the 5th day of May, 1994, and the following resolution of the Board of Directors of the FIDELITY AND DEPOSIT COMPANY OF MARYLAND at a meeting duly called and held on the 10th day of May, 1990.

RESOLVED: "That the facsimile or mechanically reproduced seal of the company and facsimile or mechanically reproduced signature of any Vice-President, Secretary, or Assistant Secretary of the Company, whether made heretofore or hereafter, wherever appearing upon a certified copy of any power of attorney issued by the Company, shall be valid and binding upon the Company with the same force and effect as though manually affixed.

| IN TES | ΓΙΜΟΝΥ W | HEREOF, I ha | ve hereunto subscribed my | y name and affixed the corpor | rate seals of the said | Companies, |
|--------|----------|--------------|---------------------------|-------------------------------|------------------------|------------|
| 02 | | October | . 20 23 | | | |







O WILLA

Thomas O. McClellan Vice President

TO REPORT A CLAIM WITH REGARD TO A SURETY BOND, PLEASE SUBMIT A COMPLETE DESCRIPTION OF THE CLAIM INCLUDING THE PRINCIPAL ON THE BOND, THE BOND NUMBER, AND YOUR CONTACT INFORMATION TO:

Zurich Surety Claims 1299 Zurich Way Schaumburg, IL 60196-1056 reportsfclaims@zurichna.com 800-626-4577

THE FIDELITY AND DEPOSIT COMPANY

OF MARYLAND 1299 Zurich Way Schaumburg, IL 60196

Statement of Financial Condition

As Of December 31, 2022

A COMMO

| ASSETS | |
|--|---|
| Bonds | 219,365,765 |
| Stocks | 17,619,752 |
| Cash and Short-Term Investments | 2,767,685 |
| Reinsurance Recoverable | 12,309,422 |
| Federal Income Tax Recoverable | 0 |
| Other Accounts Receivable | 32,200,768 |
| TOTAL ADMITTED ASSETS\$ | 284,263,392 |
| LIABILITIES, SURPLUS AND OTHER FUNDS Reserve for Taxes and Expenses | 42,850,834
0
0
0
43,395,865 |
| Surplus as regards Policyholders | 240,867,527 |
| TOTAL\$ | 284,263,392 |
| • | / |

Securities carried at \$78,455,274 in the above statement are deposited with various states as required by law.

Securities carried on the basis prescribed by the National Association of Insurance Commissioners. On the basis of market quotations for all bonds and stocks owned, the Company's total admitted assets at December 31, 2022 would be \$266,908,407 and surplus as regards policyholders \$223,512,542.

I, LAURA J. LAZARCZYK, Corporate Secretary of the FIDELITY AND DEPOSIT COMPANY OF MARYLAND, do hereby certify that the foregoing statement is a correct exhibit of the assets and liabilities of the said Company on the 31st day of December, 2022.

Corporate Secretary

State of Illinois City of Schaumburg

Subscribed and sworn to, before me, a Notary Public of the State of Illinois, in the City of Schaumburg, this 15th day of March, 2023.

RYAN HORGAN Official Seal Notary Public - State of Illinois My Commission Expires Dec 10, 2024 THE CONTRACTOR OF THE PROPERTY OF THE PROPERTY

Notary Public

LABOR LAW ARTICLE 8 - NYC PUBLIC WORKS

Workers, Laborers and Mechanics employed on a public work project must receive not less than the prevailing rate of wage and benefits for the classification of work performed by each upon such public work. Pursuant to New York Labor Law Article 8 the Comptroller of the City of New York has promulgated this schedule solely for Workers, Laborers and Mechanics engaged by private contractors on New York City public work projects. Prevailing rates are required to be annexed to and form part of the public work contract pursuant to Labor Law section 220 (3).

This schedule is a compilation of separate determinations of the prevailing rate of wage and supplements made by the Comptroller for each trade classification listed herein pursuant to Labor Law section 220 (5). The source of the wage and supplement rates, whether a collective bargaining agreement, survey data or other, is listed at the end of each classification.

Agency Chief Contracting Officers should contact the Bureau of Labor Law's Classification Unit with any questions concerning trade classifications, prevailing rates or prevailing practices with respect to procurement on New York City public work contracts. Contractors are advised to review the Comptroller's Prevailing Wage Schedule before bidding on public work contracts. Contractors with questions concerning trade classifications, prevailing rates or prevailing practices with respect to public work contracts in the procurement stage must contact the contracting agency responsible for the procurement.

Any error as to compensation under the prevailing wage law or other information as to trade classification, made by the contracting agency in the contract documents or in any other communication, will not preclude a finding against the contractor of prevailing wage violation.

Any questions concerning trade classifications, prevailing rates or prevailing practices on New York City public work contracts that have already been awarded may be directed to the Bureau of Labor Law's Classification Unit by calling (212) 669-4443. All callers must have the agency name and contract registration number available when calling with questions on public work contracts. Please direct all other compliance issues to: laborlaw@comptroller.nyc.gov or Bureau of Labor Law, Attn: Paul Brumlik, Office of the Comptroller, 1 Centre Street, Room 651, New York, N.Y. 10007.

Pursuant to Labor Law § 220 (3-a) (a), the appropriate schedule of prevailing wages and benefits must be posted in a prominent and accessible place at all public work sites along with the Construction Poster provided on our web site at comptroller.nyc.gov/wages. In addition, covered employees must be given the appropriate schedule of prevailing wages and benefits along with the Worker Notice provided on our web site at the time the public work project begins, and with the first paycheck to each such employee after July first of each year.

This schedule is applicable to work performed during the effective period, unless otherwise noted. Changes to this schedule are published on our web site comptroller.nyc.gov/wages. Contractors must pay the wages and supplements in effect when the worker, laborer, mechanic performs the work. Preliminary schedules for future one-year periods appear in the City Record on or about June 1 each succeeding year. Final schedules appear on or about July 1 in the City Record and on our web site comptroller.nyc.gov/wages.

Prevailing rates and ratios for apprentices are published in the Construction Apprentice Prevailing Wage Schedule. Pursuant to Labor Law § 220 (3-e), only apprentices who are individually registered in a bona fide program to which the employer contractor is a participant, registered with the

New York State Department of Labor, may be paid at the apprentice rates. Apprentices who are not so registered must be paid as journey persons.

New York City public work projects awarded pursuant to a Project Labor Agreement ("PLA") in accordance with Labor Law section 222 may have different labor standards for shift, premium and overtime work. Please refer to the PLA's pre-negotiated labor agreements for wage and benefit rates applicable to work performed outside of the regular workday. More information is available at the Mayor's Office of Contract Services (MOCS) web page at:

https://www1.nyc.gov/site/mocs/legal-forms/project-labor-agreements.page

All the provisions of Labor Law Article 8 remain applicable to PLA work including, but not limited to, the enforcement of prevailing wage requirements by the Comptroller in accordance with the trade classifications in this schedule; however, we will enforce shift, premium, overtime and other non-standard rates as they appear in a project's pre-negotiated labor agreement.

In order to meet their obligation to provide prevailing supplemental benefits to each covered employee, employers must either:

- 1) Provide bona fide fringe benefits which cost the employer no less than the prevailing supplemental benefits rate; or
- 2) Supplement the employee's hourly wage by an amount no less than the prevailing supplemental benefits rate; or
- 3) Provide a combination of bona fide fringe benefits and wage supplements which cost the employer no less than the prevailing supplemental benefits rate in total.

Although prevailing wage laws do not require employers to provide bona fide fringe benefits (as opposed to wage supplements) to their employees, other laws may. For example, the Employee Retirement Income Security Act, 29 U.S.C. § 1001 et seq., the Patient Protection and Affordable Care Act, 42 U.S.C. § 18001 et seq., and the New York City Paid Sick Leave Law, N.Y.C. Admin. Code § 20-911 et seq., require certain employers to provide certain benefits to their employees. Labor agreements to which employers are a party may also require certain benefits. The Comptroller's Office does not enforce these laws or agreements.

Employers must provide prevailing supplemental benefits at the straight time rate for each hour worked unless otherwise noted in the classification.

Paid Holidays, Vacation and Sick Leave when listed must be paid or provided in addition to the prevailing hourly supplemental benefit rate.

For more information, please refer to the Comptroller's Prevailing Wage Law Regulations in Title 44 of the Rules of the City of New York, Chapter 2, available at <u>comptroller.nyc.gov/wages</u>.

Paul Brumlik
Director of Classifications
Bureau of Labor Law

TABLE OF CONTENTS

| CLASSIFICATION | <u>PAGE</u> |
|---|-------------|
| ASBESTOS HANDLER | 5 |
| BLASTER | 5 |
| BOILERMAKER | 6 |
| BRICKLAYER | 7 |
| CARPENTER - BUILDING COMMERCIAL | 8 |
| CARPENTER - HEAVY CONSTRUCTION WORK | 9 |
| CARPENTER - HIGH RISE CONCRETE FORMS | 10 |
| CARPENTER - SIDEWALK SHED, SCAFFOLD AND HOIST | 11 |
| CARPENTER - WOOD WATER STORAGE TANK | 12 |
| CEMENT & CONCRETE WORKER | 13 |
| CEMENT MASON | 14 |
| CORE DRILLER | 14 |
| DERRICKPERSON AND RIGGER | 16 |
| DIVER | 17 |
| DOCKBUILDER - PILE DRIVER | 18 |
| DRIVER: TRUCK (TEAMSTER) | 19 |
| ELECTRICIAN | 21 |
| ELECTRICIAN - ALARM TECHNICIAN | 25 |
| ELECTRICIAN-STREET LIGHTING WORKER | 26 |
| ELEVATOR CONSTRUCTOR | 27 |
| ELEVATOR REPAIR & MAINTENANCE | 28 |
| ENGINEER | 29 |
| ENGINEER - CITY SURVEYOR AND CONSULTANT | 34 |
| ENGINEER - FIELD (BUILDING CONSTRUCTION) | 35 |
| ENGINEER - FIELD (HEAVY CONSTRUCTION) | 36 |
| ENGINEER - FIELD (STEEL ERECTION) | 37 |
| ENGINEER - OPERATING | 38 |
| FLOOR COVERER | 46 |
| GLAZIER | 47 |
| GLAZIER - REPAIR & MAINTENANCE | 48 |
| HAZARDOUS MATERIAL HANDLER | 48 |
| HEAT AND FROST INSULATOR | 49 |
| HOUSE WRECKER | 50 |
| IRON WORKER - ORNAMENTAL | 51 |
| IRON WORKER - STRUCTURAL | 52 |
| LABORER | 53 |
| LANDSCAPING | 54 |

| MARBLE MECHANIC | 55 |
|---|----|
| MASON TENDER | 57 |
| MASON TENDER (INTERIOR DEMOLITION WORKER) | 58 |
| METALLIC LATHER | 59 |
| MILLWRIGHT | 59 |
| MOSAIC MECHANIC | 60 |
| PAINTER | 61 |
| PAINTER - LINE STRIPING (ROADWAY) | 62 |
| PAINTER - METAL POLISHER | 63 |
| PAINTER - SIGN | 65 |
| PAINTER - STRUCTURAL STEEL | 65 |
| PAPERHANGER | 66 |
| PAVER AND ROADBUILDER | 67 |
| PLASTERER | 69 |
| PLASTERER - TENDER | 70 |
| PLUMBER | 71 |
| PLUMBER (MECHNICAL EQUIPMENT AND SERVICE) | |
| PLUMBER (RESIDENTIAL RATES FOR 1, 2 AND 3 FAMILY HOME CONSTRUCTION) | 72 |
| PLUMBER: PUMP & TANK | 73 |
| POINTER, WATERPROOFER, CAULKER, SANDBLASTER, STEAMBLASTER | |
| ROOFER | 75 |
| SHEET METAL WORKER | |
| SHEET METAL WORKER - SPECIALTY | |
| SHIPYARD WORKER | 78 |
| SIGN ERECTOR | 79 |
| STEAMFITTER | |
| STEAMFITTER - REFRIGERATION AND AIR CONDITIONER | |
| STONE MASON - SETTER | |
| TAPER | _ |
| TELECOMMUNICATION WORKER | 83 |
| TILE FINISHER | 84 |
| TILE LAYER - SETTER | 85 |
| TIMBERPERSON | |
| TUNNEL WORKER | _ |
| UTILITY LOCATOR | 89 |
| WEI DED | 90 |

ASBESTOS HANDLER SEE HAZARDOUS MATERIAL HANDLER

BLASTER

Blaster

Effective Period: 7/1/2022 - 6/30/2023

Wage Rate per Hour: \$57.21

Supplemental Benefit Rate per Hour: \$50.43

Blaster - Hydraulic Trac Drill

Effective Period: 7/1/2022 - 6/30/2023

Wage Rate per Hour: \$51.35

Supplemental Benefit Rate per Hour: \$50.43

Blaster - Wagon: Air Trac: Quarry Bar: Drillrunners

Effective Period: 7/1/2022 - 6/30/2023

Wage Rate per Hour: \$50.02

Supplemental Benefit Rate per Hour: \$50.43

Blaster - Journeyperson

(Laborer, Chipper/Jackhammer including Walk Behind Self Propelled Hydraulic Asphalt and Concrete Breakers and Hydro (Water) Demolition, Powder Carrier, Hydraulic Chuck Tender, Chuck Tender and Nipper)

Effective Period: 7/1/2022 - 6/30/2023

Wage Rate per Hour: \$44.00

Supplemental Benefit Rate per Hour: \$50.43

Blaster - Magazine Keepers: (Watch Person)

Effective Period: 7/1/2022 - 6/30/2023

Wage Rate per Hour: \$22.00

Supplemental Benefit Rate per Hour: \$50.43

Overtime

Time and one half the regular rate after an 8 hour day. Time and one half the regular rate for Saturday. Double time the regular rate for Sunday.

PUBLISH DATE: 7/1/2022 EFFECTIVE PERIOD: JULY 1, 2022 THROUGH JUNE 30, 2023 Page 5 of 90

Overtime Holidays

Double time the regular rate for work on the following holiday(s). New Year's Day
Memorial Day
Independence Day
Labor Day
Columbus Day
Thanksgiving Day
Christmas Day

Paid Holidays

Labor Day Thanksgiving Day

Shift Rates

When two shifts are employed, single time rate shall be paid for each shift. When three shifts are found necessary, each shift shall work seven and one half hours (7 $\frac{1}{2}$), but shall be paid for eight (8) hours of labor, and be permitted one half hour for lunch.

(Local #731)

BOILERMAKER

Boilermaker

Effective Period: 7/1/2022 - 6/30/2023

Wage Rate per Hour: \$64.38

Supplemental Benefit Rate per Hour: \$47.35

Supplemental Note: For time and one half overtime - \$70.58 For double overtime - \$93.80

Overtime Description

For Repair and Maintenance work:

Time and one half the regular rate after an 8 hour day.

Time and one half the regular rate for Saturday.

Double time the regular rate for Sunday.

For New Construction work:

Double time the regular rate after an 8 hour day.

Double time the regular time rate for Saturday.

Double time the regular rate for Sunday.

Overtime Holidays

Double time the regular rate for work on the following holiday(s).

New Year's Day

President's Day

Memorial Day

Independence Day

PUBLISH DATE: 7/1/2022 EFFECTIVE PERIOD: JULY 1, 2022 THROUGH JUNE 30, 2023 Page 6 of 90

Columbus Day Election Day Veteran's Day Thanksgiving Day Christmas Day

Quadruple time the regular rate for work on the following holiday(s). Labor Day

Paid Holidays

Good Friday
Day after Thanksgiving
Day before Christmas
Day before New Year's Day

Shift Rates

On jobs requiring two (2) or three (3) shifts, the first shift shall work eight (8) hours at the regular straight-time hourly rate. The second shift shall work eight (8) hours and receive eight hours at the regular straight time hourly rate plus two dollars (\$2.00) per hour. The third shift shall work eight (8) hours and receive eight hours at the regular straight time hourly rate plus two dollars and twenty-five cents (\$2.25) per hour.

(Local #5)

BRICKLAYER

Bricklayer

Effective Period: 7/1/2022 - 6/30/2023

Wage Rate per Hour: \$58.23

Supplemental Benefit Rate per Hour: \$37.75

Overtime Description

Time and one half the regular rate after a 7 hour day. If working on a job that is predominately Pointer, Cleaner, Caulker work, then Time and one half the regular rate after an 8 hour day.

Overtime

Time and one half the regular rate for Saturday.

Double time the regular rate for Sunday.

Saturday may be used as a make-up day at straight time when a day is lost during that week to inclement weather.

Overtime Holidays

Double time the regular rate for work on the following holiday(s).

New Year's Day

President's Day

Memorial Day

Independence Day

PUBLISH DATE: 7/1/2022 EFFECTIVE PERIOD: JULY 1, 2022 THROUGH JUNE 30, 2023 Page 7 of 90

Labor Day Thanksgiving Day Christmas Day

Paid Holidays

None

Shift Rates

The second shift wage rate shall be a 15% wage premium with no premium for supplemental benefits. There must be a first shift in order to work a second shift. When it is not possible to conduct alteration or repair work during regular working hours in a building occupied by tenants, eight hours will be paid at straight time rate for seven hours of work.

(Bricklayer District Council)

CARPENTER - BUILDING COMMERCIAL

Building Commercial

Effective Period: 7/1/2022 - 6/30/2023

Wage Rate per Hour: \$55.05

Supplemental Benefit Rate per Hour: \$47.83

Overtime

Time and one half the regular rate after an 8 hour day.

Time and one half the regular rate for Saturday.

Double time the regular rate for Sunday.

Saturday may be used as a make-up day at straight time when a day is lost during that week to inclement weather.

Overtime Holidays

Double time the regular rate for work on the following holiday(s).

New Year's Day

President's Day

Memorial Day

Independence Day

Labor Day

Columbus Day

Presidential Election Day

Thanksgiving Day

Day after Thanksgiving

Christmas Day

Paid Holidays

None

Shift Rates

The second shift will receive one hour at the double time rate of pay for the last hour of the shift; eight hours pay for seven hours of work, nine hours pay for eight hours of work. There must be a first shift in order to work a second shift. When it is not possible to conduct alteration or repair work during regular working hours in a building occupied by tenants, the rule for the second shift will apply.

(Carpenters District Council)

CARPENTER - HEAVY CONSTRUCTION WORK

(Construction of Engineered Structures and Building Foundations including all form work)

Heavy Construction Work

Effective Period: 7/1/2022 - 6/30/2023

Wage Rate per Hour: \$58.16

Supplemental Benefit Rate per Hour: \$54.26

Overtime

Time and one half the regular rate after an 8 hour day.

Time and one half the regular rate for Saturday.

Double time the regular rate for Sunday.

Saturday may be used as a make-up day at straight time when a day is lost during that week to inclement weather.

Overtime Holidays

Double time the regular rate for work on the following holiday(s).

New Year's Day

President's Day

Memorial Day

Independence Day

Labor Dav

Columbus Day

Presidential Election Day

Thanksgiving Day

Christmas Day

Paid Holidays

None

Shift Rates

Off shift work commencing between 5:00 P.M. and 11:00 P.M. shall work eight and one half hours allowing for one half hour for lunch. The wage rate shall be 113% of the straight time hourly wage rate and the supplemental benefits shall be paid at the straight time rate. When two (2) or more shifts of Carpenters are employed, single time will be paid for each shift.

PUBLISH DATE: 7/1/2022 EFFECTIVE PERIOD: JULY 1, 2022 THROUGH JUNE 30, 2023 Page 9 of 90

(Carpenters District Council)

CARPENTER - HIGH RISE CONCRETE FORMS

(Excludes Engineered Structures and Building Foundations)

Carpenter High Rise A

Effective Period: 7/1/2022 - 6/30/2023

Wage Rate per Hour: \$50.78

Supplemental Benefit Rate per Hour: \$44.44

Carpenter High Rise B

Carpenter High Rise B worker is excluded from high risk operations such as erection decking, perimeter debris netting, leading edge work, self-climbing form systems, and the installation of cocoon systems unless directly supervised by a Carpenter High Rise A worker.

Effective Period: 7/1/2022 - 6/30/2023

Wage Rate per Hour: \$40.19

Supplemental Benefit Rate per Hour: \$17.75

Overtime

Time and one half the regular rate after an 8 hour day.

Time and one half the regular rate for Saturday.

Double time the regular rate for Sunday.

Saturday may be used as a make-up day at straight time when a day is lost during that week to inclement weather.

Overtime Holidays

Time and one half the regular rate for work on the following holiday(s).

New Year's Day

President's Day

Good Friday

Memorial Day

Independence Day

Labor Day

Columbus Day

Presidential Election Day

Thanksgiving Day

Christmas Day

Paid Holidays

None

Shift Rates

The second shift wage rate shall be 113% of the straight time hourly wage rate. However, any shift beginning after 5:00 P.M. shall be paid at time and one half the regular hourly rate. There must be a first shift in order to work a second shift. When it is not possible to conduct alteration or repair work during regular working hours in a building occupied by tenants, the rule for the second shift will apply.

(Carpenters District Council)

CARPENTER - SIDEWALK SHED, SCAFFOLD AND HOIST

Carpenter - Hod Hoist

(Assisted by Mason Tender)

Effective Period: 7/1/2022 - 6/30/2023

Wage Rate per Hour: \$53.00

Supplemental Benefit Rate per Hour: \$47.65

Overtime

Time and one half the regular rate after an 8 hour day.

Time and one half the regular rate for Saturday.

Double time the regular rate for Sunday.

Saturday may be used as a make-up day at straight time when a day is lost during that week to inclement weather.

Overtime Holidays

Double time the regular rate for work on the following holiday(s).

New Year's Day

President's Day

Memorial Day

Independence Day

Labor Day

Columbus Day

Presidential Election Day

Thanksgiving Day

Day after Thanksgiving

Christmas Day

Paid Holidays

None

Shift Rates

The second shift will receive 112% of the straight time hourly rate. Benefit fund contributions shall be paid at the straight time rate. There must be a first shift in order to work a second shift. When it is not possible to conduct alteration or repair work during regular working hours in a building occupied by tenants, the rule for the second shift will apply.

PUBLISH DATE: 7/1/2022 EFFECTIVE PERIOD: JULY 1, 2022 THROUGH JUNE 30, 2023 Page 11 of 90

(Carpenters District Council)

CARPENTER - WOOD WATER STORAGE TANK

Tank Mechanic

Effective Period: 7/1/2022 - 6/30/2023

Wage Rate per Hour: \$36.42

Supplemental Benefit Rate per Hour: \$23.10

Tank Helper

Effective Period: 7/1/2022 - 6/30/2023

Wage Rate per Hour: \$28.76

Supplemental Benefit Rate per Hour: \$23.10

Overtime

Time and one half the regular rate after an 8 hour day.

Time and one half the regular rate for Saturday.

Double time the regular rate for Sunday.

Time and one half the regular rate for work on a holiday plus the day's pay.

Paid Holidays

New Year's Day

President's Day

Good Friday

Memorial Day

Independence Day

Labor Day

Columbus Day

Thanksgiving Day

Day after Thanksgiving

1/2 day on Christmas Eve if work is performed in the A.M.

Christmas Day

1/2 day on New Year's Eve if work is performed in the A.M.

Vacation

| Employed for one (1) year | one (1) week vacation (40 hours) |
|--|-----------------------------------|
| Employed for three (3) years | two (2) weeks vacation (80 hours) |
| Employed for more than twenty (20) yearsthree (3) weeks vacation (120 hours) | |

SICK LEAVE:

Two (2) sick days after being employed for twenty (20) years.

(Carpenters District Council)

PUBLISH DATE: 7/1/2022 EFFECTIVE PERIOD: JULY 1, 2022 THROUGH JUNE 30, 2023 Page 12 of 90

CEMENT & CONCRETE WORKER

Cement & Concrete Worker

Effective Period: 7/1/2022 - 6/30/2023

Wage Rate per Hour: \$46.28

Supplemental Benefit Rate per Hour: \$30.20

Supplemental Note: \$34.20 on Saturdays; \$38.20 on Sundays & Holidays

Cement & Concrete Worker - (Hired after 2/6/2016)

Effective Period: 7/1/2022 - 6/30/2023

Wage Rate per Hour: \$35.80

Supplemental Benefit Rate per Hour: \$22.20

Supplemental Note: \$24.20 on Saturdays; \$26.20 on Sundays & Holidays

Overtime Description

Time and one half the regular rate after 7 hour day (time and one half the regular rate after an 8 hour day when working with Dockbuilders on pile cap forms and for work below street level to the top of the foundation wall, not to exceed 2 feet or 3 feet above the sidewalk-brick shelf, when working on the foundation and structure.)

Overtime

Time and one half the regular rate for Saturday. Double time the regular rate for Sunday.

Overtime Holidays

Double time the regular rate for work on the following holiday(s).
New Year's Day
President's Day
Good Friday
Memorial Day
Independence Day
Labor Day

Columbus Day Presidential Election Day Thanksgiving Day Christmas Day

Paid Holidays

1/2 day before Christmas Day 1/2 day before New Year's Day

Shift Rates

On shift work extending over a twenty-four hour period, all shifts are paid at straight time.

(Cement & Concrete Workers District Council 16)

PUBLISH DATE: 7/1/2022 EFFECTIVE PERIOD: JULY 1, 2022 THROUGH JUNE 30, 2023 Page 13 of 90

CEMENT MASON

Cement Mason

Effective Period: 7/1/2022 - 6/30/2023

Wage Rate per Hour: \$46.77

Supplemental Benefit Rate per Hour: \$41.01

Supplemental Note: Supplemental benefit time and one half rate: \$71.97; Double time rate: double the base

supplemental benefit rate.

Overtime Description

Time and one-half the regular rate after an 8 hour day, double time the regular rate after 10 hours. Time and one-half the regular rate on Saturday, double time the regular rate after 10 hours. Double time the regular rate on Sunday. Four Days a week at Ten (10) hours straight time is allowed.

Overtime Holidays

Double time the regular rate for work on the following holiday(s).

New Year's Day President's Day Good Friday Memorial Day Independence Day

Independence Day Labor Day

Columbus Day

Presidential Election Day

Thanksgiving Day

Christmas Day

Paid Holidays

Any worker who reports to work on Christmas Eve or New Year's Eve pursuant to his employer's instruction shall be entitled to three (3) hours afternoon pay without working.

Shift Rates

For off shift work, (at times other than the regular 7:00 A.M. to 3:30 P.M. work day) a cement mason shall be paid at the regular hourly rate plus a 25% per hour differential.

(Local #780) (BCA)

CORE DRILLER

Core Driller

PUBLISH DATE: 7/1/2022 EFFECTIVE PERIOD: JULY 1, 2022 THROUGH JUNE 30, 2023 Page 14 of 90

Effective Period: 7/1/2022 - 10/17/2022

Wage Rate per Hour: \$42.54

Supplemental Benefit Rate per Hour: \$30.60

Effective Period: 10/18/2022 - 6/30/2023

Wage Rate per Hour: \$43.88

Supplemental Benefit Rate per Hour: \$31.35

Core Driller Helper

Effective Period: 7/1/2022 - 10/17/2022

Wage Rate per Hour: \$33.47

Supplemental Benefit Rate per Hour: \$30.60

Effective Period: 10/18/2022 - 6/30/2023

Wage Rate per Hour: \$34.47

Supplemental Benefit Rate per Hour: \$31.35

Core Driller Helper(Third year in the industry)

Effective Period: 7/1/2022 - 10/17/2022

Wage Rate per Hour: \$30.12

Supplemental Benefit Rate per Hour: \$30.60

Effective Period: 10/18/2022 - 6/30/2023

Wage Rate per Hour: \$31.02

Supplemental Benefit Rate per Hour: \$31.35

Core Driller Helper (Second year in the industry)

Effective Period: 7/1/2022 - 10/17/2022

Wage Rate per Hour: \$26.78

Supplemental Benefit Rate per Hour: \$30.60

Effective Period: 10/18/2022 - 6/30/2023

Wage Rate per Hour: \$27.58

Supplemental Benefit Rate per Hour: \$31.35

Core Driller Helper (First year in the industry)

Effective Period: 7/1/2022 - 10/17/2022

Wage Rate per Hour: \$23.43

Supplemental Benefit Rate per Hour: \$30.60

Effective Period: 10/18/2022 - 6/30/2023

Wage Rate per Hour: \$24.13

Supplemental Benefit Rate per Hour: \$31.35

PUBLISH DATE: 7/1/2022 EFFECTIVE PERIOD: JULY 1, 2022 THROUGH JUNE 30, 2023 Page 15 of 90

Overtime Description

Time and one half the regular rate for work on a holiday plus Holiday pay when worked.

Overtime

Time and one half the regular rate after an 8 hour day.
Time and one half the regular rate for Saturday.
Double time the regular rate for Sunday.
Time and one half the regular rate for work on the following holiday(s).

Paid Holidays

New Year's Day Memorial Day Independence Day Labor Day Thanksgiving Day Christmas Day

Shift Rates

When two (2) or more shifts are employed, single time shall be paid for each shift, but those employees employed on a shift other than from 8:00 A.M. to 5:00 P.M. shall, in addition, receive two dollars (\$2.00) per hour differential for each hour worked. When three (3) shifts are needed, each shift shall work seven and one-half (7½) hours paid for eight (8) hours of labor and be permitted one-half (½) hour for mealtime.

(Carpenters District Council)

DERRICKPERSON AND RIGGER

Derrick Person & Rigger

Effective Period: 7/1/2022 - 6/30/2023

Wage Rate per Hour: \$57.76

Supplemental Benefit Rate per Hour: \$56.24

Derrick Person & Rigger - Site Work

Assists the Stone Mason-Setter in the setting of stone and paving stone.

Effective Period: 7/1/2022 - 6/30/2023

Wage Rate per Hour: \$46.20

Supplemental Benefit Rate per Hour: \$44.97

Overtime Description

The first two hours of overtime on weekdays and the first seven hours of work on Saturdays are paid at time and one half for wages and supplemental benefits. All additional overtimes is paid at double time for wages and supplemental benefits.

PUBLISH DATE: 7/1/2022 EFFECTIVE PERIOD: JULY 1, 2022 THROUGH JUNE 30, 2023 Page 16 of 90

Overtime

Double time the regular rate for Sunday.

Overtime Holidays

Double time the regular rate for work on the following holiday(s).

New Year's Day Washington's Birthday **Good Friday Memorial Day** Independence Day **Labor Day**

Thanksgiving Day **Christmas Day**

Paid Holidays

1/2 day on Christmas Eve if work is performed in the A.M.

(Local #197)

DIVER

Diver (Marine)

Effective Period: 7/1/2022 - 6/30/2023

Wage Rate per Hour: \$73.03

Supplemental Benefit Rate per Hour: \$54.26

Diver Tender (Marine)

Effective Period: 7/1/2022 - 6/30/2023

Wage Rate per Hour: \$52.57

Supplemental Benefit Rate per Hour: \$54.26

Overtime

Time and one half the regular rate after an 8 hour day.

Time and one half the regular rate for Saturday.

Double time the regular rate for Sunday.

Saturday may be used as a make-up day at straight time when a day is lost during that week to inclement weather.

Overtime Holidays

Double time the regular rate for work on the following holiday(s).

New Year's Day President's Day Memorial Day

Independence Day

PUBLISH DATE: 7/1/2022 EFFECTIVE PERIOD: JULY 1, 2022 THROUGH JUNE 30, 2023 Page 17 of 90

Labor Day Columbus Day Presidential Election Day Thanksgiving Day Christmas Day

Paid Holidays

None

Shift Rates

When three shifts are utilized each shift shall work seven and one half-hours (7 1/2 hours) and paid for 8 hours, allowing for one half hour for lunch.

(Carpenters District Council)

DOCKBUILDER - PILE DRIVER

Dockbuilder - Pile Driver

Effective Period: 7/1/2022 - 6/30/2023

Wage Rate per Hour: \$58.16

Supplemental Benefit Rate per Hour: \$54.26

Overtime

Time and one half the regular rate after an 8 hour day.

Time and one half the regular rate for Saturday.

Double time the regular rate for Sunday.

Saturday may be used as a make-up day at straight time when a day is lost during that week to inclement weather.

Overtime Holidays

Double time the regular rate for work on the following holiday(s).

New Year's Day

President's Day

Memorial Day

Independence Day

Labor Day

Columbus Day

Presidential Election Day

Thanksgiving Day

Christmas Day

Paid Holidays

None

Shift Rates

PUBLISH DATE: 7/1/2022 EFFECTIVE PERIOD: JULY 1, 2022 THROUGH JUNE 30, 2023 Page 18 of 90

Off shift work commencing between 5:00 P.M. and 11:00 P.M. shall work eight and one half hours allowing for one half hour for lunch. The wage rate shall be 113% of the straight time hourly wage rate.

(Carpenters District Council)

DRIVER: TRUCK (TEAMSTER)

<u> Driver - Dump Truck</u>

Effective Period: 7/1/2022 - 6/30/2023

Wage Rate per Hour: \$44.17

Supplemental Benefit Rate per Hour: \$53.95

Supplemental Note: Over 40 hours worked: at time and one half rate - \$24.00; at double time rate - \$32.00

Driver - Tractor Trailer

Effective Period: 7/1/2022 - 6/30/2023

Wage Rate per Hour: \$47.32

Supplemental Benefit Rate per Hour: \$52.40

Supplemental Note: Over 40 hours worked: at time and one half rate - \$23.25; at double time rate - \$31.00

Driver - Euclid & Turnapull Operator

Effective Period: 7/1/2022 - 6/30/2023

Wage Rate per Hour: \$47.88

Supplemental Benefit Rate per Hour: \$52.40

Supplemental Note: Over 40 hours worked: at time and one half rate - \$23.25; at double time rate - \$31.00

Overtime Description

For Paid Holidays: Holiday pay for all holidays shall be prorated based two hours per day for each day worked in the holiday week, not to exceed 8 hours of holiday pay. For Thanksgiving week, the prorated share shall be 5 1/3 hours of holiday pay for each day worked in Thanksgiving week.

Overtime

Time and one half the regular rate after an 8 hour day. Time and one half the regular rate for Saturday.

Double time the regular rate for Sunday.

Overtime Holidays

Double time the regular rate for work on the following holiday(s).

New Year's Day President's Day Memorial Day

Independence Day

Labor Day

Columbus Day

PUBLISH DATE: 7/1/2022 EFFECTIVE PERIOD: JULY 1, 2022 THROUGH JUNE 30, 2023 Page 19 of 90

Veteran's Day Thanksgiving Day Day after Thanksgiving Christmas Day

Paid Holidays

New Year's Day
President's Day
Memorial Day
Independence Day
Labor Day
Columbus Day
Veteran's Day
Thanksgiving Day
Day after Thanksgiving
Christmas Day

Shift Rates

Off shift work commencing between 6:00 P.M. and 4:30 A.M. shall work eight and one half (8 1/2) hours allowing for one half hour for lunch and receive 9 hours pay for 8 hours of work.

Driver Redi-Mix (Sand & Gravel)

Effective Period: 7/1/2022 - 6/30/2023

Wage Rate per Hour: \$40.89

Supplemental Benefit Rate per Hour: \$47.85

Supplemental Note: Over 40 hours worked: time and one half rate \$18.68; double time rate \$24.90

Overtime Description

For Paid Holidays: Employees who do not work on a contractual holiday shall be compensated two (2) hours extra pay in straight time wages and benefits for every day on which the Employee does not pass up a day's work during the calendar week (Sunday through Saturday) of the holiday, up to a maximum of ten (10) hours in wages and eight (8) hours in benefit contributions for the holiday

Overtime

Time and one half the regular rate after an 8 hour day. Time and one half the regular rate for Saturday. Double time the regular rate for Sunday.

Overtime Holidays

Double time the regular rate for work on the following holiday(s). President's Day
Columbus Day
Veteran's Day

Triple time the regular rate for work on the following holiday(s). New Year's Day Memorial Day Independence Day

PUBLISH DATE: 7/1/2022 EFFECTIVE PERIOD: JULY 1, 2022 THROUGH JUNE 30, 2023 Page 20 of 90

Labor Day Thanksgiving Day Christmas Day

Paid Holidays

New Year's Day
President's Day
Memorial Day
Independence Day
Labor Day
Columbus Day
Election Day
Thanksgiving Day
Christmas Day

(Local #282)

ELECTRICIAN

(Including installation of low voltage cabling carrying data, video and/or voice on building construction/alteration/renovation projects.)

<u> Electrician "A" (Regular Day / Day Shift)</u>

Effective Period: 7/1/2022 - 4/12/2023

Wage Rate per Hour: \$59.00

Supplemental Benefit Rate per Hour: \$57.84

* Supplemental Note: See Supplemental Benefit Rate per Hour Note below

Effective Period: 4/13/2023 - 6/30/2023

Wage Rate per Hour: \$61.00

Supplemental Benefit Rate per Hour: \$60.06

* Supplemental Note: See Supplemental Benefit Rate per Hour Note below

Electrician "A" (Regular Day Overtime after 7 hrs / Day Shift Overtime after 8 hrs)

Effective Period: 7/1/2022 - 4/12/2023

Wage Rate per Hour: \$88.50

Supplemental Benefit Rate per Hour: \$59.74

* Supplemental Note: See Supplemental Benefit Rate per Hour Note below

Effective Period: 4/13/2023 - 6/30/2023

Wage Rate per Hour: \$91.50

Supplemental Benefit Rate per Hour: \$62.02

* Supplemental Note: See Supplemental Benefit Rate per Hour Note below

PUBLISH DATE: 7/1/2022 EFFECTIVE PERIOD: JULY 1, 2022 THROUGH JUNE 30, 2023 Page 21 of 90

Electrician "A" (Swing Shift)

Effective Period: 7/1/2022 - 4/12/2023

Wage Rate per Hour: \$69.23

Supplemental Benefit Rate per Hour: \$65.68

* Supplemental Note: See Supplemental Benefit Rate per Hour Note below

Effective Period: 4/13/2023 - 6/30/2023

Wage Rate per Hour: \$71.57

Supplemental Benefit Rate per Hour: \$68.14

* Supplemental Note: See Supplemental Benefit Rate per Hour Note below

Electrician "A" (Swing Shift Overtime after 7.5 hours)

Effective Period: 7/1/2022 - 4/12/2023 Wage Rate per Hour: \$103.85

Supplemental Benefit Rate per Hour: \$67.90

* Supplemental Note: See Supplemental Benefit Rate per Hour Note below

Effective Period: 4/13/2023 - 6/30/2023

Wage Rate per Hour: \$107.36

Supplemental Benefit Rate per Hour: \$70.45

* Supplemental Note: See Supplemental Benefit Rate per Hour Note below

Electrician "A" (Graveyard Shift)

Effective Period: 7/1/2022 - 4/12/2023

Wage Rate per Hour: \$77.54

Supplemental Benefit Rate per Hour: \$72.31

* Supplemental Note: See Supplemental Benefit Rate per Hour Note below

Effective Period: 4/13/2023 - 6/30/2023

Wage Rate per Hour: \$80.17

Supplemental Benefit Rate per Hour: \$74.99

* Supplemental Note: See Supplemental Benefit Rate per Hour Note below

Electrician "A" (Graveyard Shift Overtime after 7 hours)

Effective Period: 7/1/2022 - 4/12/2023 Wage Rate per Hour: \$116.31

Supplemental Benefit Rate per Hour: \$74.80

Effective Period: 4/13/2023 - 6/30/2023

Wage Rate per Hour: \$120.26

Supplemental Benefit Rate per Hour: \$77.57

* Supplemental Note: See Supplemental Benefit Rate per Hour Note below

* Supplemental Benefit Rate per Hour Note

In addition to the Supplemental Benefit Rates per Hour listed above, the employer must provide an additional 6.2% of taxable gross pay earned on covered work only. This additional Supplemental Benefit Rate will terminate

PUBLISH DATE: 7/1/2022 EFFECTIVE PERIOD: JULY 1, 2022 THROUGH JUNE 30, 2023 Page 22 of 90

when the employee has contributed the maximum annual Social Security tax required by law, on all work performed.

Overtime

Time and one half the regular rate after a 7 hour day. Time and one half the regular rate for Saturday. Time and one half the regular rate for Sunday.

Overtime Holidays

Time and one half the regular rate for work on a holiday.
New Year's Day
Martin Luther King Jr. Day
President's Day
Memorial Day
Independence Day
Labor Day
Columbus Day
Veteran's Day
Thanksgiving Day
Day after Thanksgiving
Christmas Day

Paid Holidays

None

Shift Rates

For multiple shifts of temporary light and/or power, the temporary light and/or power employee shall be paid for 8 hours at the straight time rate. For three or less workers performing 8 hours temporary light and/or power the supplemental benefit rate is \$24.36, effective 04/13/2023 the supplemental benefit rate is \$24.78 - See * Supplemental Benefit Rate per Hour Note above.

Electrician "M" (First 8 hours)

"M" rated work shall be defined as jobbing: electrical work of limited duration and scope, also consisting of repairs and/or replacement of electrical and tele-data equipment. Includes all work necessary to retrofit, service, maintain and repair all kinds of lighting fixtures and local lighting controls and washing and cleaning of foregoing fixtures.

Effective Period: 7/1/2022 - 4/12/2023

Wage Rate per Hour: \$31.25

Supplemental Benefit Rate per Hour: \$25.30

First and Second Year "M" Wage Rate Per Hour: \$26.75 First and Second Year "M" Supplemental Rate: \$22.88

Effective Period: 4/13/2023 - 6/30/2023

Wage Rate per Hour: \$31.25

Supplemental Benefit Rate per Hour: \$26.55

First and Second Year "M" Wage Rate Per Hour: \$26.75 First and Second Year "M" Supplemental Rate: \$24.13

PUBLISH DATE: 7/1/2022 EFFECTIVE PERIOD: JULY 1, 2022 THROUGH JUNE 30, 2023 Page 23 of 90

Electrician "M" (Overtime After First 8 hours)

"M" rated work shall be defined as jobbing: electrical work of limited duration and scope, also consisting of repairs and/or replacement of electrical and tele-data equipment. Includes all work necessary to retrofit, service, maintain and repair all kinds of lighting fixtures and local lighting controls and washing and cleaning of foregoing fixtures.

Effective Period: 7/1/2022 - 4/12/2023

Wage Rate per Hour: \$46.88

Supplemental Benefit Rate per Hour: \$27.28

First and Second Year "M" Wage Rate Per Hour: \$40.13 First and Second Year "M" Supplemental Rate: \$24.57

Effective Period: 4/13/2023 - 6/30/2023

Wage Rate per Hour: \$46.88

Supplemental Benefit Rate per Hour: \$28.53

First and Second Year "M" Wage Rate Per Hour: \$40.13 First and Second Year "M" Supplemental Rate: \$25.82

Overtime

Time and one half the regular rate after an 8 hour day. Time and one half the regular rate for Saturday. Time and one half the regular rate for Sunday.

Overtime Holidays

Time and one half the regular rate for work on the following holiday(s).

New Year's Day

Martin Luther King Jr. Day

President's Day

Memorial Day

Independence Day

Labor Day

Columbus Day

Veteran's Day

Thanksgiving Day

Day after Thanksgiving

Christmas Day

Paid Holidays

None

(Local #3)

ELECTRICIAN - ALARM TECHNICIAN

(Scope of Work - Inspect, test, repair, and replace defective, malfunctioning, or broken devices, components and controls of Fire, Burglar and Security Systems)

Alarm Technician

Effective Period: 7/1/2022 - 3/8/2023 Wage Rate per Hour: \$35.40

Supplemental Benefit Rate per Hour: \$19.79

Supplemental Note: \$17.91 only after 8 hours worked in a day

Effective Period: 3/9/2023 - 6/30/2023

Wage Rate per Hour: \$36.40

Supplemental Benefit Rate per Hour: \$20.67

Supplemental Note: \$18.80 only after 8 hours worked in a day

Overtime Description

Time and one half the regular rate for work on the following holidays: Columbus Day, Veterans Day, Day after

Double time the regular rate for work on the following holidays: New Year's day, Martin Luther King Jr. Day, President's Day, Memorial Day, Independence Day, Labor Day, Thanksgiving Day, Christmas Day.

Overtime

Time and one half the regular rate after an 8 hour day. Time and one half the regular rate for Saturday. Time and one half the regular rate for Sunday.

Paid Holidays

New Year's Day
Martin Luther King Jr. Day
President's Day
Memorial Day
Independence Day
Labor Day
Columbus Day
Veteran's Day
Thanksgiving Day
Day after Thanksgiving
Christmas Day

Shift Rates

Night Differential is based upon a ten percent (10%) differential between the hours of 4:00 P.M. and 12:30 A.M. and a fifteen percent (15%) differential for the hours 12:00 A.M. to 8:30 A.M.

Vacation

| At least 1 year of employment | ten (10) days |
|-------------------------------|-------------------|
| 5 years or more of employment | fifteen (15) days |
| 10 years of employment | twenty (20) days |

PUBLISH DATE: 7/1/2022 EFFECTIVE PERIOD: JULY 1, 2022 THROUGH JUNE 30, 2023 Page 25 of 90

Plus one Personal Day per year

Sick Days:

One day per Year. Up to 4 vacation days may be used as sick days.

(Local #3)

ELECTRICIAN-STREET LIGHTING WORKER

Electrician - Electro Pole Electrician

Effective Period: 7/1/2022 - 4/19/2023

Wage Rate per Hour: \$59.00

Supplemental Benefit Rate per Hour: \$59.85

Effective Period: 4/20/2023 - 6/30/2023

Wage Rate per Hour: \$61.00

Supplemental Benefit Rate per Hour: \$62.13

* Supplemental Note: See Supplemental Benefit Rate per Hour Note below

Electrician - Electro Pole Foundation Installer

Effective Period: 7/1/2022 - 4/18/2023

Wage Rate per Hour: \$44.66

Supplemental Benefit Rate per Hour: \$45.27

Effective Period: 4/20/2023 - 6/30/2023

Wage Rate per Hour: \$46.66

Supplemental Benefit Rate per Hour: \$47.16

* Supplemental Note: See Supplemental Benefit Rate per Hour Note below

Electrician - Electro Pole Maintainer

Effective Period: 7/1/2022 - 4/18/2023

Wage Rate per Hour: \$38.61

Supplemental Benefit Rate per Hour: \$41.00

Effective Period: 4/20/2023 - 6/30/2023

Wage Rate per Hour: \$40.61

Supplemental Benefit Rate per Hour: \$42.88

* Supplemental Note: See Supplemental Benefit Rate per Hour Note below

* Supplemental Benefit Rate per Hour Note

In addition to the Supplemental Benefit Rates per Hour listed above, the employer must provide an additional 6.2% of taxable gross pay earned on covered work only. This additional Supplemental Benefit Rate will terminate when the employee has contributed the maximum annual Social Security tax required by law, on all work performed.

PUBLISH DATE: 7/1/2022 EFFECTIVE PERIOD: JULY 1, 2022 THROUGH JUNE 30, 2023 Page 26 of 90

Overtime Description

Electrician - Electro Pole Electrician: Time and one half the regular rate after a 7 hour day and after 5 consecutive days worked per week.

Electrician - Electro Pole Foundation Installer: Time and one half the regular rate after 8 hours within a 24 hour period and Saturday and Sunday.

Electrician - Electro Pole Maintainer: Time and one half the regular rate after a 7 hour day and after 5 consecutive days worked per week. Saturdays and Sundays may be used as a make-up day at straight time when a day is lost during the week to inclement weather.

Overtime Holidays

Time and one half the regular rate for work on the following holiday(s).

New Year's Day

Martin Luther King Jr. Day

President's Day

Memorial Day

Independence Day

Labor Day

Columbus Day

Veteran's Day

Thanksgiving Day

Day after Thanksgiving

Christmas Day

Paid Holidays

None

(Local #3)

ELEVATOR CONSTRUCTOR

Elevator Constructor

Effective Period: 7/1/2022 - 3/16/2023

Wage Rate per Hour: \$75.14

Supplemental Benefit Rate per Hour: \$39.11

Effective Period: 3/17/2023 - 6/30/2023

Wage Rate per Hour: \$77.49

Supplemental Benefit Rate per Hour: \$40.62

Overtime Description

For New Construction: work performed after an 8 hour day, Saturday, Sunday or between 4:30pm and 7:00am shall be paid at double time rate.

Existing buildings: work performed after an 8 hour day, Saturday, Sunday or between 5:30pm and 7:00 am shall be paid time and one half.

PUBLISH DATE: 7/1/2022 EFFECTIVE PERIOD: JULY 1, 2022 THROUGH JUNE 30, 2023 Page 27 of 90

Overtime

Double time the regular rate for work on the following holiday(s).

Paid Holidays

New Year's Day
President's Day
Good Friday
Memorial Day
Independence Day
Labor Day
Columbus Day
Veteran's Day
Thanksgiving Day
Day after Thanksgiving
Christmas Day

Vacation

Employer contributes 8% of regular basic hourly rate as vacation pay for employees with more than 15 years of service, and 6% for employees with 5 to 15 years of service, and 4% for employees with less than 5 years of service.

(Local #1)

ELEVATOR REPAIR & MAINTENANCE

Elevator Service/Modernization Mechanic

Effective Period: 7/1/2022 - 3/16/2023

Wage Rate per Hour: \$59.09

Supplemental Benefit Rate per Hour: \$39.01

Effective Period: 3/17/2023 - 6/30/2023

Wage Rate per Hour: \$60.89

Supplemental Benefit Rate per Hour: \$40.52

Overtime Description

For Scheduled Service Work: Double time - work scheduled in advance by two or more workers performed on Sundays, Holidays, and between midnight and 7:00am.

Overtime

Time and one half the regular rate after an 8 hour day.

Time and one half the regular rate for Saturday.

Time and one half the regular rate for Sunday.

Time and one half the regular rate for work on a holiday plus the day's pay.

Paid Holidays

PUBLISH DATE: 7/1/2022 EFFECTIVE PERIOD: JULY 1, 2022 THROUGH JUNE 30, 2023 Page 28 of 90

New Year's Day
President's Day
Good Friday
Memorial Day
Independence Day
Labor Day
Columbus Day
Veteran's Day
Thanksgiving Day
Day after Thanksgiving
Christmas Day

Shift Rates

Afternoon shift - regularly hourly rate plus a (15%) fifteen percent differential. Graveyard shift - time and one half the regular rate.

Vacation

Employer contributes 8% of regular basic hourly rate as vacation pay for employees with more than 15 years of service, and 6% for employees with 5 to 15 years of service, and 4% for employees with less than 5 years of service.

(Local #1)

ENGINEER

Engineer - Heavy Construction Operating Engineer I

Cherrypickers 20 tons and over and Loaders (rubber tired and/or tractor type with a manufacturer's minimum rated capacity of six cubic yards and over).

Effective Period: 7/1/2022 - 6/30/2023 Wage Rate per Hour: \$74.86

Supplemental Benefit Rate per Hour: \$44.72 Supplemental Note: \$82.04 on overtime

Shift Wage Rate: \$119.78

Engineer - Heavy Construction Operating Engineer II

Backhoes, Basin Machines, Groover, Mechanical Sweepers, Bobcat, Boom Truck, Barrier Transport (Barrier Mover) & machines of similar nature. Operation of Churn Drills and machines of a similar nature, Stetco Silent Hoist and machines of similar nature, Vac-Alls, Meyers Machines, John Beam and machines of a similar nature, Ross Carriers and Travel Lifts and machines of a similar nature, Bulldozers, Scrapers and Turn-a-Pulls: Tugger Hoists (Used exclusively for handling excavated material); Tractors with attachments, Hyster and Roustabout Cranes, Cherrypickers. Austin Western, Grove and machines of a similar nature, Scoopmobiles, Monorails, Conveyors, Trenchers: Loaders-Rubber Tired and Tractor: Barber Greene and Eimco Loaders and Eimco Backhoes; Mighty Midget and similar breakers and Tampers, Curb and Gutter Pavers and Motor Patrol, Motor Graders and all machines of a similar nature. Locomotives 10 Tons or under. Mini-Max, Break-Tech and machines of a similar nature; Milling machines, robotic and demolition machines and machines of a similar

PUBLISH DATE: 7/1/2022 EFFECTIVE PERIOD: JULY 1, 2022 THROUGH JUNE 30, 2023 Page 29 of 90

nature, shot blaster, skid steer machines and machines of a similar nature including bobcat, pile rig rubber-tired excavator (37,000 lbs. and under), 2 man auger.

Effective Period: 7/1/2022 - 6/30/2023

Wage Rate per Hour: \$72.55

Supplemental Benefit Rate per Hour: \$44.72 Supplemental Note: \$82.04 on overtime

Shift Wage Rate: \$116.08

Engineer - Heavy Construction Operating Engineer III

Minor Equipment such as Tractors, Post Hole Diggers, Ditch Witch (Walk Behind), Road Finishing Machines, Rollers five tons and under, Tugger Hoists, Dual Purpose Trucks, Fork Lifts, and Dempsey Dumpers, Fireperson.

Effective Period: 7/1/2022 - 6/30/2023

Wage Rate per Hour: \$68.68

Supplemental Benefit Rate per Hour: \$44.72 Supplemental Note: \$82.04 on overtime

Shift Wage Rate: \$109.89

Engineer - Heavy Construction Maintenance Engineer I

Installing, Repairing, Maintaining, Dismantling and Manning of all equipment including Steel Cutting, Bending and Heat Sealing Machines, Mechanical Heaters, Grout Pumps, Bentonite Pumps & Plants, Screening Machines, Fusion Coupling Machines, Tunnel Boring Machines Moles and Machines of a similar nature, Power Packs, Mechanical Hydraulic Jacks; all drill rigs including but not limited to Churn, Rotary Caisson, Raised Bore & Drills of a similar nature; Personnel, Inspection & Safety Boats or any boats used to perform functions of same, Mine Hoists, Whirlies, all Climbing Cranes, all Tower Cranes, including but not limited to Truck Mounted and Crawler Type and machines of similar nature; Maintaining Hydraulic Drills and machines of a similar nature; Well Point System-Installation and dismantling; Burning, Welding, all Pumps regardless of size and/or motor power, except River Cofferdam Pumps and Wells Point Pumps; Motorized Buggies (three or more); equipment used in the cleaning and televising of sewers, but not limited to jet-rodder/vacuum truck, vacall/vactor, closed circuit television inspection equipment; high powered water pumps, jet pumps; screed machines and concrete finishing machines of a similar nature; vermeers.

Effective Period: 7/1/2022 - 6/30/2023

Wage Rate per Hour: \$72.19

Supplemental Benefit Rate per Hour: \$44.72 Supplemental Note: \$82.04 on overtime

Shift Wage Rate: \$115.50

Engineer - Heavy Construction Maintenance Engineer II

On Base Mounted Tower Cranes

Effective Period: 7/1/2022 - 6/30/2023

Wage Rate per Hour: \$95.74

Supplemental Benefit Rate per Hour: \$44.72 Supplemental Note: \$82.04 on overtime

Shift Wage Rate: \$153.18

PUBLISH DATE: 7/1/2022 EFFECTIVE PERIOD: JULY 1, 2022 THROUGH JUNE 30, 2023 Page 30 of 90

Engineer - Heavy Construction Maintenance Engineer III

On Generators, Light Towers

Effective Period: 7/1/2022 - 6/30/2023

Wage Rate per Hour: \$46.62

Supplemental Benefit Rate per Hour: \$44.72 Supplemental Note: \$82.04 on overtime

Shift Wage Rate: \$74.59

Engineer - Heavy Construction Maintenance Engineer IV

On Pumps and Mixers including mud sucking

Effective Period: 7/1/2022 - 6/30/2023

Wage Rate per Hour: \$47.90

Supplemental Benefit Rate per Hour: \$44.72 Supplemental Note: \$82.04 on overtime

Shift Wage Rate: \$76.64

Engineer - Heavy Construction Service Engineer

Gradalls: Concrete Pumps: Power Houses: Driving Truck Cranes: Driving and Operating Fuel and Grease Trucks.

Effective Period: 7/1/2022 - 6/30/2023

Wage Rate per Hour: \$64.78

Supplemental Benefit Rate per Hour: \$44.72 Supplemental Note: \$82.04 on overtime

Shift Wage Rate: \$103.65

Engineer - Heavy Construction Service Mechanic

Shovels: Cranes: Draglines: Backhoes: Keystones: Pavers: Trenching Machines: Gunite Machines: Compressors (three (3) or more in Battery): Crawler Cranes- having a straight lattice boom with no attachment or luffing boom, no jib and no auxiliary attachment.

Effective Period: 7/1/2022 - 6/30/2023

Wage Rate per Hour: \$43.90

Supplemental Benefit Rate per Hour: \$44.72 Supplemental Note: \$82.04 on overtime

Shift Wage Rate: \$70.24

Engineer - Steel Erection Maintenance Engineers

Derrick, Travelers, Tower, Crawler Tower and Climbing Cranes

Effective Period: 7/1/2022 - 6/30/2023

Wage Rate per Hour: \$69.19

Supplemental Benefit Rate per Hour: \$44.72 Supplemental Note: \$82.04 on overtime

PUBLISH DATE: 7/1/2022 EFFECTIVE PERIOD: JULY 1, 2022 THROUGH JUNE 30, 2023 Page 31 of 90

Shift Wage Rate: \$110.70

Engineer - Steel Erection Oiler I

On a Truck Crane

Effective Period: 7/1/2022 - 6/30/2023

Wage Rate per Hour: \$64.57

Supplemental Benefit Rate per Hour: \$44.72 Supplemental Note: \$82.04 on overtime

Shift Wage Rate: \$103.31

Engineer - Steel Erection Oiler II

On a Crawler Crane

Effective Period: 7/1/2022 - 6/30/2023

Wage Rate per Hour: \$48.44

Supplemental Benefit Rate per Hour: \$44.72 Supplemental Note: \$82.04 on overtime

Shift Wage Rate: \$77.50

Overtime Description

On jobs of more than one shift, if the next shift employee fails to report for work through any cause over which the employer has no control, the employee on duty who works the next shift continues to work at the single time rate.

Overtime

Double time the regular rate after an 8 hour day. Double time the regular time rate for Saturday. Double time the regular rate for Sunday.

Double time the regular rate for work on the following holiday(s).

Paid Holidays

New Year's Day Lincoln's Birthday **President's Day Memorial Day** Independence Day **Labor Day Columbus Day Veteran's Day** Thanksgiving Day Day after Thanksgiving **Christmas Day**

Employees must work at least one day in the payroll week in which the holiday occurs to receive the paid holiday

Engineer - Building Work Maintenance Engineers I

PUBLISH DATE: 7/1/2022 EFFECTIVE PERIOD: JULY 1, 2022 THROUGH JUNE 30, 2023 Page 32 of 90

Installing, repairing, maintaining, dismantling (of all equipment including: Steel Cutting and Bending Machines, Mechanical Heaters, Mine Hoists, Climbing Cranes, Tower Cranes, Linden Peine, Lorain, Liebherr, Mannes, or machines of a similar nature, Well Point Systems, Deep Well Pumps, Concrete Mixers with loading Device, Concrete Plants, Motor Generators when used for temporary power and lights), skid steer machines of a similar nature including bobcat.

Effective Period: 7/1/2022 - 6/30/2023

Wage Rate per Hour: \$64.47

Supplemental Benefit Rate per Hour: \$43.81 Supplemental Note: \$80.22 on overtime

Engineer - Building Work Maintenance Engineers II

On Pumps, Generators, Mixers and Heaters

Effective Period: 7/1/2022 - 6/30/2023

Wage Rate per Hour: \$49.42

Supplemental Benefit Rate per Hour: \$43.81 Supplemental Note: \$80.22 on overtime

Engineer - Building Work Oilers I

All gasoline, electric, diesel or air operated Gradealls: Concrete Pumps, Overhead Cranes in Power Houses: Their duties shall be to assist the Engineer in oiling, greasing and repairing of all machines; Driving Truck Cranes: Driving and Operating Fuel and Grease Trucks, Cherrypickers (hydraulic cranes) over 70,000 GVW, and machines of a similar nature.

Effective Period: 7/1/2022 - 6/30/2023

Wage Rate per Hour: \$61.15

Supplemental Benefit Rate per Hour: \$43.81 Supplemental Note: \$80.22 on overtime

Engineer - Building Work Oilers II

Oilers on Crawler Cranes, Backhoes, Trenching Machines, Gunite Machines, Compressors (three or more in Battery).

Effective Period: 7/1/2022 - 6/30/2023

Wage Rate per Hour: \$44.68

Supplemental Benefit Rate per Hour: \$43.81 Supplemental Note: \$80.22 on overtime

Overtime Description

On jobs of more than one shift, if an Employee fails to report for work through any cause over which the Employer has no control, the Employee on duty will continue to work at the rate of single time.

Overtime

Double time the regular rate after an 8 hour day. Double time the regular time rate for Saturday. Double time the regular rate for Sunday.

PUBLISH DATE: 7/1/2022 EFFECTIVE PERIOD: JULY 1, 2022 THROUGH JUNE 30, 2023 Page 33 of 90

Double time the regular rate for work on the following holiday(s).

Paid Holidays

New Year's Day
Lincoln's Birthday
President's Day
Memorial Day
Independence Day
Labor Day
Columbus Day
Veteran's Day
Thanksgiving Day

Employees must work at least one day in the payroll week in which the holiday occurs to receive the paid holiday

Shift Rates

Christmas Day

When two (2) or more shifts are employed, single time will be paid for each shift.

(Local #15)

ENGINEER - CITY SURVEYOR AND CONSULTANT

Party Chief

Effective Period: 7/1/2022 - 6/30/2023

Wage Rate per Hour: \$42.49

Supplemental Benefit Rate per Hour: \$25.50

Supplemental Note: Overtime Benefit Rate - \$30.50 per hour (time & one half) \$35.50 per hour (double time).

Instrument Person

Effective Period: 7/1/2022 - 6/30/2023

Wage Rate per Hour: \$34.64

Supplemental Benefit Rate per Hour: \$25.50

Supplemental Note: Overtime Benefit Rate - \$30.50 per hour (time & one half) \$35.50 per hour (double time).

<u>Rodperson</u>

Effective Period: 7/1/2022 - 6/30/2023

Wage Rate per Hour: \$29.69

Supplemental Benefit Rate per Hour: \$25.50

Supplemental Note: Overtime Benefit Rate - \$30.50 per hour (time & one half) \$35.50 per hour (double time).

Overtime Description

PUBLISH DATE: 7/1/2022 EFFECTIVE PERIOD: JULY 1, 2022 THROUGH JUNE 30, 2023 Page 34 of 90

Time and one half the regular rate after an 8 hour day, Time and one half the regular rate for Saturday for the first eight hours worked, Double time the regular time rate for Saturday for work performed in excess of eight hours, Double time the regular rate for Sunday and Double time the regular rate for work on a holiday.

Paid Holidays

New Year's Day
Lincoln's Birthday
President's Day
Memorial Day
Independence Day
Labor Day
Columbus Day
Veteran's Day
Thanksgiving Day
Day after Thanksgiving
Christmas Day

Employees must work at least one day in the payroll week in which the holiday occurs to receive the paid holiday

(Operating Engineer Local #15-D)

ENGINEER - FIELD (BUILDING CONSTRUCTION)

(Construction of Building Projects, Concrete Superstructures, etc.)

Field Engineer - BC Party Chief

Effective Period: 7/1/2022 - 6/30/2023

Wage Rate per Hour: \$66.46

Supplemental Benefit Rate per Hour: \$40.09

Supplemental Note: Overtime Benefit Rate - \$56.54 per hour (time & one half) \$72.98 per hour (double time).

Field Engineer - BC Instrument Person

Effective Period: 7/1/2022 - 6/30/2023

Wage Rate per Hour: \$50.97

Supplemental Benefit Rate per Hour: \$40.09

Supplemental Note: Overtime Benefit Rate - \$56.54 per hour (time & one half) \$72.98 per hour (double time).

Field Engineer - BC Rodperson

Effective Period: 7/1/2022 - 6/30/2023

Wage Rate per Hour: \$31.90

Supplemental Benefit Rate per Hour: \$40.09

Supplemental Note: Overtime Benefit Rate - \$56.54 per hour (time & one half) \$72.98 per hour (double time).

Overtime Description

PUBLISH DATE: 7/1/2022 EFFECTIVE PERIOD: JULY 1, 2022 THROUGH JUNE 30, 2023 Page 35 of 90

Time and one half the regular rate after a 7 hour work and time and one half the regular rate for Saturday for the first seven hours worked, Double time the regular time rate for Saturday for work performed in excess of seven hours, Double time the regular rate for Sunday and Double time the regular rate for work on a holiday.

Paid Holidays

New Year's Day President's Day Good Friday Memorial Day Independence Day Labor Day Columbus Day Veteran's Day Thanksgiving Day Christmas Day

Employees must work at least one day in the payroll week in which the holiday occurs to receive the paid holiday

(Operating Engineer Local #15-D)

ENGINEER - FIELD (HEAVY CONSTRUCTION)

(Construction of Roads, Tunnels, Bridges, Sewers, Building Foundations, Engineering Structures etc.)

Field Engineer - HC Party Chief

Effective Period: 7/1/2022 - 6/30/2023

Wage Rate per Hour: \$77.31

Supplemental Benefit Rate per Hour: \$42.52

Supplemental Note: Overtime benefit rate - \$60.06 per hour (time & one half), \$77.60 per hour (double time).

<u>Field Engineer - HC Instrument Person</u>

Effective Period: 7/1/2022 - 6/30/2023

Wage Rate per Hour: \$55.97

Supplemental Benefit Rate per Hour: \$42.52

Supplemental Note: Overtime benefit rate - \$60.06 per hour (time & one half), \$77.60 per hour (double time).

<u>Field Engineer - HC Rodperson</u>

Effective Period: 7/1/2022 - 6/30/2023

Wage Rate per Hour: \$46.47

Supplemental Benefit Rate per Hour: \$42.52

Supplemental Note: Overtime benefit rate - \$60.06 per hour (time & one half), \$77.60 per hour (double time).

PUBLISH DATE: 7/1/2022 EFFECTIVE PERIOD: JULY 1, 2022 THROUGH JUNE 30, 2023 Page 36 of 90

Overtime Description

Time and one half the regular rate after an 8 hour day, Time and one half the regular rate for Saturday for the first eight hours worked, Double time the regular time rate for Saturday for work performed in excess of eight hours, Double time the regular rate for Sunday and Double time the regular rate for work on a holiday.

Paid Holidays

New Year's Day Lincoln's Birthday President's Day Memorial Day Independence Day Labor Day Columbus Day Veteran's Day Thanksgiving Day Christmas Day

Employees must work at least one day in the payroll week in which the holiday occurs to receive the paid holiday

(Operating Engineer Local #15-D)

ENGINEER - FIELD (STEEL ERECTION)

Field Engineer - Steel Erection Party Chief

Effective Period: 7/1/2022 - 6/30/2023

Wage Rate per Hour: \$71.98

Supplemental Benefit Rate per Hour: \$42.07

Supplemental Note: Overtime benefit rate - \$59.38 per hour (time & one half), \$76.69 per hour (double time).

<u>Field Engineer - Steel Erection Instrument Person</u>

Effective Period: 7/1/2022 - 6/30/2023

Wage Rate per Hour: \$55.42

Supplemental Benefit Rate per Hour: \$42.07

Supplemental Note: Overtime benefit rate - \$59.38 per hour (time & one half), \$76.69 per hour (double time).

<u>Field Engineer - Steel Erection Rodperson</u>

Effective Period: 7/1/2022 - 6/30/2023

Wage Rate per Hour: \$36.05

Supplemental Benefit Rate per Hour: \$42.07

Supplemental Note: Overtime benefit rate - \$59.38 per hour (time & one half), \$76.69 per hour (double time).

Overtime Description

Time and one half the regular rate for Saturday for the first eight hours worked. Double time the regular rate for Saturday for work performed in excess of eight hours.

PUBLISH DATE: 7/1/2022 EFFECTIVE PERIOD: JULY 1, 2022 THROUGH JUNE 30, 2023 Page 37 of 90

Overtime

Time and one half the regular rate after an 8 hour day.

Double time the regular rate for Sunday.

Double time the regular rate for work on the following holiday(s).

Paid Holidays

New Year's Day Lincoln's Birthday President's Day Memorial Day Independence Day Labor Day Columbus Day Veteran's Day Thanksgiving Day Christmas Day

Employees must work at least one day in the payroll week in which the holiday occurs to receive the paid holiday

(Operating Engineer Local #15-D)

ENGINEER - OPERATING

Operating Engineer - Road & Heavy Construction I

Back Filling Machines, Cranes, Mucking Machines and Dual Drum Paver.

Effective Period: 7/1/2022 - 6/30/2023

Wage Rate per Hour: \$88.32

Supplemental Benefit Rate per Hour: \$35.30 Supplemental Note: \$64.40 overtime hours

Shift Wage Rate: \$141.31

Operating Engineer - Road & Heavy Construction II

Backhoes, Power Shovels, Hydraulic Clam Shells, Steel Erection, Moles and machines of a similar nature.

Effective Period: 7/1/2022 - 6/30/2023

Wage Rate per Hour: \$91.40

Supplemental Benefit Rate per Hour: \$35.30 Supplemental Note: \$64.40 overtime hours

Shift Wage Rate: \$146.24

Operating Engineer - Road & Heavy Construction III

Mine Hoists (Cranes, etc. when used as Mine Hoists)

PUBLISH DATE: 7/1/2022 EFFECTIVE PERIOD: JULY 1, 2022 THROUGH JUNE 30, 2023 Page 38 of 90

Effective Period: 7/1/2022 - 6/30/2023

Wage Rate per Hour: \$94.31

Supplemental Benefit Rate per Hour: \$35.30 Supplemental Note: \$64.40 overtime hours

Shift Wage Rate: \$150.90

Operating Engineer - Road & Heavy Construction IV

Gradealls, Keystones, Cranes on land or water (with digging buckets), Bridge Cranes, Vermeer Cutter and machines of a similar nature, Trenching Machines.

Effective Period: 7/1/2022 - 6/30/2023

Wage Rate per Hour: \$92.06

Supplemental Benefit Rate per Hour: \$35.30 Supplemental Note: \$64.40 overtime hours

Shift Wage Rate: \$147.30

Operating Engineer - Road & Heavy Construction V

Pile Drivers & Rigs (working alongside Dock Builder foreperson): Derrick Boats, Tunnel Shovels.

Effective Period: 7/1/2022 - 6/30/2023

Wage Rate per Hour: \$90.26

Supplemental Benefit Rate per Hour: \$35.30 Supplemental Note: \$64.40 overtime hours

Shift Wage Rate: \$144.42

Operating Engineer - Road & Heavy Construction VI

Mixers (Concrete with loading attachment), Concrete Pavers, Cableways, Land Derricks, Power Houses (Low Air Pressure Units).

Effective Period: 7/1/2022 - 6/30/2023

Wage Rate per Hour: \$85.80

Supplemental Benefit Rate per Hour: \$35.30 Supplemental Note: \$64.40 overtime hours

Shift Wage Rate: \$137.28

Operating Engineer - Road & Heavy Construction VII

Barrier Movers, Barrier Transport and Machines of a Similar Nature.

Effective Period: 7/1/2022 - 6/30/2023

Wage Rate per Hour: \$69.52

Supplemental Benefit Rate per Hour: \$35.30 Supplemental Note: \$64.40 overtime hours

Shift Wage Rate: \$111.23

Operating Engineer - Road & Heavy Construction VIII

PUBLISH DATE: 7/1/2022 EFFECTIVE PERIOD: JULY 1, 2022 THROUGH JUNE 30, 2023 Page 39 of 90

Utility Compressors

Effective Period: 7/1/2022 - 6/30/2023

Wage Rate per Hour: \$54.21

Supplemental Benefit Rate per Hour: \$35.30 Supplemental Note: \$64.40 overtime hours

Shift Wage Rate: \$68.04

Operating Engineer - Road & Heavy Construction IX

Horizontal Boring Rig

Effective Period: 7/1/2022 - 6/30/2023

Wage Rate per Hour: \$81.67

Supplemental Benefit Rate per Hour: \$35.30 Supplemental Note: \$64.40 overtime hours

Shift Wage Rate: \$130.67

Operating Engineer - Road & Heavy Construction X

Elevators (manually operated as personnel hoist).

Effective Period: 7/1/2022 - 6/30/2023

Wage Rate per Hour: \$75.16

Supplemental Benefit Rate per Hour: \$35.30 Supplemental Note: \$64.40 overtime hours

Shift Wage Rate: \$120.26

Operating Engineer - Road & Heavy Construction XI

Compressors (Portable 3 or more in battery), Driving of Truck Mounted Compressors, Well-point Pumps, Tugger Machines Well Point Pumps, Churn Drill.

Effective Period: 7/1/2022 - 6/30/2023

Wage Rate per Hour: \$58.61

Supplemental Benefit Rate per Hour: \$35.30 Supplemental Note: \$64.40 overtime hours

Shift Wage Rate: \$93.78

Operating Engineer - Road & Heavy Construction XII

All Drills and Machines of a similar nature.

Effective Period: 7/1/2022 - 6/30/2023

Wage Rate per Hour: \$86.71

Supplemental Benefit Rate per Hour: \$35.30 Supplemental Note: \$64.40 overtime hours

Shift Wage Rate: \$138.74

PUBLISH DATE: 7/1/2022 EFFECTIVE PERIOD: JULY 1, 2022 THROUGH JUNE 30, 2023 Page 40 of 90

Operating Engineer - Road & Heavy Construction XIII

Concrete Pumps, Concrete Plant, Stone Crushers, Double Drum Hoist, Power Houses (other than above).

Effective Period: 7/1/2022 - 6/30/2023

Wage Rate per Hour: \$84.02

Supplemental Benefit Rate per Hour: \$35.30 Supplemental Note: \$64.40 overtime hours

Shift Wage Rate: \$134.43

Operating Engineer - Road & Heavy Construction XIV

Concrete Mixer

Effective Period: 7/1/2022 - 6/30/2023

Wage Rate per Hour: \$80.36

Supplemental Benefit Rate per Hour: \$35.30 Supplemental Note: \$64.40 overtime hours

Shift Wage Rate: \$128.58

Operating Engineer - Road & Heavy Construction XV

Compressors (Portable Single or two in Battery, not over 100 feet apart), Pumps (River Cofferdam) and Welding Machines, Push Button Machines, All Engines Irrespective of Power (Power-Pac) used to drive auxiliary equipment, Air, Hydraulic, etc.

Effective Period: 7/1/2022 - 6/30/2023

Wage Rate per Hour: \$54.56

Supplemental Benefit Rate per Hour: \$35.30 Supplemental Note: \$64.40 overtime hours

Shift Wage Rate: \$87.30

Operating Engineer - Road & Heavy Construction XVI

Concrete Breaking Machines, Hoists (Single Drum), Load Masters, Locomotives (over ten tons) and Dinkies over ten tons, Hydraulic Crane-Second Engineer.

Effective Period: 7/1/2022 - 6/30/2023

Wage Rate per Hour: \$76.80

Supplemental Benefit Rate per Hour: \$35.30 Supplemental Note: \$64.40 overtime hours

Shift Wage Rate: \$122.88

Operating Engineer - Road & Heavy Construction XVII

On-Site concrete plant engineer, On-site Asphalt Plant Engineer, and Vibratory console.

Effective Period: 7/1/2022 - 6/30/2023

Wage Rate per Hour: \$77.36

Supplemental Benefit Rate per Hour: \$35.30

PUBLISH DATE: 7/1/2022 EFFECTIVE PERIOD: JULY 1, 2022 THROUGH JUNE 30, 2023 Page 41 of 90

Supplemental Note: \$64.40 overtime hours

Shift Wage Rate: \$123.78

Operating Engineer - Road & Heavy Construction XVIII

Tower Crane

Effective Period: 7/1/2022 - 6/30/2023 Wage Rate per Hour: \$110.56

Supplemental Benefit Rate per Hour: \$35.30 Supplemental Note: \$64.40 overtime hours

Shift Wage Rate: \$176.90

Operating Engineer - Paving I

Asphalt Spreaders, Autogrades (C.M.I.), Roto/Mil

Effective Period: 7/1/2022 - 6/30/2023

Wage Rate per Hour: \$85.80

Supplemental Benefit Rate per Hour: \$35.30 Supplemental Note: \$64.40 overtime hours

Shift Wage Rate: \$137.28

Operating Engineer - Paving II

Asphalt Roller

Effective Period: 7/1/2022 - 6/30/2023

Wage Rate per Hour: \$83.63

Supplemental Benefit Rate per Hour: \$35.30 Supplemental Note: \$64.40 overtime hours

Shift Wage Rate: \$133.81

Operating Engineer - Paving III

Asphalt Plants

Effective Period: 7/1/2022 - 6/30/2023

Wage Rate per Hour: \$70.88

Supplemental Benefit Rate per Hour: \$35.30 Supplemental Note: \$64.40 overtime hours

Shift Wage Rate: \$113.41

Operating Engineer - Concrete I

Cranes

Effective Period: 7/1/2022 - 6/30/2023

Wage Rate per Hour: \$91.66

PUBLISH DATE: 7/1/2022 EFFECTIVE PERIOD: JULY 1, 2022 THROUGH JUNE 30, 2023 Page 42 of 90

Supplemental Benefit Rate per Hour: \$35.30 Supplemental Note: \$64.40 overtime hours

<u>Operating Engineer - Concrete II</u>

Compressors

Effective Period: 7/1/2022 - 6/30/2023

Wage Rate per Hour: \$54.97

Supplemental Benefit Rate per Hour: \$35.30 Supplemental Note: \$64.40 overtime hours

<u>Operating Engineer - Concrete III</u>

Micro-traps (Negative Air Machines), Vac-All Remediation System.

Effective Period: 7/1/2022 - 6/30/2023

Wage Rate per Hour: \$73.46

Supplemental Benefit Rate per Hour: \$35.30 Supplemental Note: \$64.40 overtime hours

Operating Engineer - Steel Erection I

Three Drum Derricks

Effective Period: 7/1/2022 - 6/30/2023

Wage Rate per Hour: \$95.02

Supplemental Benefit Rate per Hour: \$35.30 Supplemental Note: \$64.40 overtime hours

Shift Wage Rate: \$152.03

Operating Engineer - Steel Erection II

Cranes, 2 Drum Derricks, Hydraulic Cranes, Fork Lifts and Boom Trucks.

Effective Period: 7/1/2022 - 6/30/2023

Wage Rate per Hour: \$91.33

Supplemental Benefit Rate per Hour: \$35.30 Supplemental Note: \$64.40 overtime hours

Shift Wage Rate: \$146.13

Operating Engineer - Steel Erection III

Compressors, Welding Machines.

Effective Period: 7/1/2022 - 6/30/2023

Wage Rate per Hour: \$54.68

Supplemental Benefit Rate per Hour: \$35.30 Supplemental Note: \$64.40 overtime hours

Shift Wage Rate: \$87.49

PUBLISH DATE: 7/1/2022 EFFECTIVE PERIOD: JULY 1, 2022 THROUGH JUNE 30, 2023 Page 43 of 90

Operating Engineer - Steel Erection IV

Compressors - Not Combined with Welding Machine. (Public Works Only)

Effective Period: 7/1/2022 - 6/30/2023

Wage Rate per Hour: \$52.10

Supplemental Benefit Rate per Hour: \$35.30 Supplemental Note: \$64.40 overtime hours

Shift Wage Rate: \$83.36

Operating Engineer - Building Work I

Forklifts, Plaster (Platform machine), Plaster Bucket, Concrete Pump and all other equipment used for hoisting material.

Effective Period: 7/1/2022 - 6/30/2023

Wage Rate per Hour: \$73.28

Supplemental Benefit Rate per Hour: \$35.30 Supplemental Note: \$64.40 overtime hours

Operating Engineer - Building Work II

Compressors, Welding Machines (Cutting Concrete-Tank Work), Paint Spraying, Sandblasting, Pumps (with the exclusion of Concrete Pumps), All Engines irrespective of Power (Power-Pac) used to drive Auxiliary Equipment, Air, Hydraulic, Jacking System, etc.

Effective Period: 7/1/2022 - 6/30/2023

Wage Rate per Hour: \$54.94

Supplemental Benefit Rate per Hour: \$35.30 Supplemental Note: \$64.40 overtime hours

Operating Engineer - Building Work III

Double Drum

Effective Period: 7/1/2022 - 6/30/2023

Wage Rate per Hour: \$86.78

Supplemental Benefit Rate per Hour: \$35.30 Supplemental Note: \$64.40 overtime hours

Operating Engineer - Building Work IV

Stone Derrick, Cranes, Hydraulic Cranes Boom Trucks.

Effective Period: 7/1/2022 - 6/30/2023

Wage Rate per Hour: \$91.86

Supplemental Benefit Rate per Hour: \$35.30 Supplemental Note: \$64.40 overtime hours

PUBLISH DATE: 7/1/2022 EFFECTIVE PERIOD: JULY 1, 2022 THROUGH JUNE 30, 2023 Page 44 of 90

Operating Engineer - Building Work V

Dismantling and Erection of Cranes, Relief Engineer.

Effective Period: 7/1/2022 - 6/30/2023

Wage Rate per Hour: \$81.38

Supplemental Benefit Rate per Hour: \$35.30 Supplemental Note: \$64.40 overtime hours

Operating Engineer - Building Work VI

4 Pole Hoist, Single Drum Hoists.

Effective Period: 7/1/2022 - 6/30/2023

Wage Rate per Hour: \$80.52

Supplemental Benefit Rate per Hour: \$35.30 Supplemental Note: \$64.40 overtime hours

Operating Engineer - Building Work VII

Rack & Pinion and House Cars

Effective Period: 7/1/2022 - 6/30/2023

Wage Rate per Hour: \$64.09

Supplemental Benefit Rate per Hour: \$35.30 Supplemental Note: \$64.40 overtime hours

For New House Car projects Wage Rate per Hour \$51.21

For New House Car projects: Supplemental Benefit overtime hours: \$49.85

Overtime Description

On jobs of more than one shift, if an Employee fails to report for work through any cause over which the Employer has no control, the Employee on duty will continue to work at the rate of single time.

For House Cars and Rack & Pinion only: Overtime paid at time and one-half for all hours in excess of eight hours in a day, Saturday, Sunday and Holidays worked.

Overtime

Double time the regular rate after an 8 hour day.

Double time the regular time rate for Saturday.

Double time the regular rate for Sunday.

Double time the regular rate for work on the following holiday(s).

Paid Holidays

New Year's Day
Martin Luther King Jr. Day
President's Day
Memorial Day
Independence Day
Labor Day
Columbus Day
Veteran's Day

PUBLISH DATE: 7/1/2022 EFFECTIVE PERIOD: JULY 1, 2022 THROUGH JUNE 30, 2023 Page 45 of 90

Thanksgiving Day Day after Thanksgiving Christmas Day

Employees must work at least one day in the payroll week in which the holiday occurs to receive the paid holiday

Shift Rates

When two (2) or more shifts are employed, single time will be paid for each shift.

For Steel Erection Only: Shifts may be worked at the single time rate at other than the regular working hours (8:00 A.M. to 4:30 P.M.) on the following work ONLY: Heavy construction jobs on work below the street level, over railroad tracks and on building jobs.

(Operating Engineer Local #14)

FLOOR COVERER

(Interior vinyl composition tile, sheath vinyl linoleum and wood parquet tile including site preparation and synthetic turf not including site preparation)

Floor Coverer

Effective Period: 7/1/2022 - 6/30/2023

Wage Rate per Hour: \$55.05

Supplemental Benefit Rate per Hour: \$47.83

Overtime

Time and one half the regular rate after an 8 hour day.

Time and one half the regular rate for Saturday.

Double time the regular rate for Sunday.

Saturday may be used as a make-up day at straight time when a day is lost during that week to inclement weather.

Overtime Holidays

Double time the regular rate for work on the following holiday(s).

New Year's Day

President's Day

Memorial Day

Independence Day

Labor Day

Columbus Day

Presidential Election Day

Thanksgiving Day

Day after Thanksgiving

Day before Christmas

Christmas Day

Day before New Year's Day

PUBLISH DATE: 7/1/2022 EFFECTIVE PERIOD: JULY 1, 2022 THROUGH JUNE 30, 2023 Page 46 of 90

Shift Rates

Two shifts may be utilized with the first shift working 8 a.m. to the end of the shift at straight time rate of pay. The wage rate for the second shift consisting of 7 hours shall be paid at 114.29% of straight time wage rate. The wage rate for the second shift consisting of 8 hours shall be paid 112.5% of the straight time wage rate. When it is not possible to conduct alteration or repair work during regular working hours in a building occupied by tenants, the rule for the second shift will apply.

(Carpenters District Council)

GLAZIER

(New Construction, Remodeling, and Alteration)

<u>Glazier</u>

Effective Period: 7/1/2022 - 6/30/2023

Wage Rate per Hour: \$46.55

Supplemental Benefit Rate per Hour: \$50.04

Supplemental Note: Supplemental Benefit Overtime Rate: \$75.07

Overtime

Time and one half the regular rate after an 8 hour day. Time and one half the regular rate for Saturday. Time and one half the regular rate for Sunday.

Overtime Holidays

Time and one half the regular rate for work on the following holiday(s).

New Year's Day President's Day Memorial Day Independence Day

Thanksgiving Day Day after Thanksgiving

Christmas Day

Paid Holidays

None

Shift Rates

Shifts shall be any 8 consecutive hours after the normal working day for which the Glazier shall receive 9 hours pay for 8 hours worked.

(Local #1281)

PUBLISH DATE: 7/1/2022 EFFECTIVE PERIOD: JULY 1, 2022 THROUGH JUNE 30, 2023 Page 47 of 90

GLAZIER - REPAIR & MAINTENANCE

(For the Installation of Glass - All repair and maintenance work on a particular building.)

Craft Jurisdiction for repair, maintenance and fabrication

Plate glass replacement, Residential glass replacement, Residential mirrors and shower doors, Storm windows and storm doors, Residential replacement windows, Herculite door repairs, Door closer repairs, Retrofit apartment house (non-commercial buildings), Glass tinting.

Effective Period: 7/1/2022 - 6/30/2023

Wage Rate per Hour: \$26.40

Supplemental Benefit Rate per Hour: \$25.32

Overtime

Time and one half the regular rate after an 8 hour day.

Time and one half the regular rate for Sunday.

Time and one half the regular rate for work on the following holiday(s).

Time and one half the regular hourly rate after 40 straight time hours in any work week.

Paid Holidays

New Year's Day
President's Day
Memorial Day
Independence Day
Labor Day
Thanksgiving Day
Day after Thanksgiving
Christmas Day

Employees must work at least one day in the payroll week in which the holiday occurs to receive the paid holiday

(Local #1281)

HAZARDOUS MATERIAL HANDLER

(Removal, abatement, encapsulation or decontamination of asbestos, lead, mold, or other toxic or hazardous waste/materials)

Handler

Effective Period: 7/1/2022 - 7/3/2022 Wage Rate per Hour: \$38.05

PUBLISH DATE: 7/1/2022 EFFECTIVE PERIOD: JULY 1, 2022 THROUGH JUNE 30, 2023 Page 48 of 90

Supplemental Benefit Rate per Hour: \$19.10

Effective Period: 7/4/2022 - 6/30/2023

Wage Rate per Hour: \$38.05

Supplemental Benefit Rate per Hour: \$19.60

Overtime

Time and one half the regular rate after an 8 hour day.

Time and one half the regular rate for Sunday.

Time and one half the regular hourly rate after 40 straight time hours in any work week.

Overtime Holidays

Time and one half the regular rate for work on the following holiday(s).

New Year's Day Good Friday Memorial Day Independence Day Labor Day Thanksgiving Day Christmas Day Easter

Paid Holidays

None

(Local #78 and Local #12A)

HEAT AND FROST INSULATOR

Heat & Frost Insulator

Effective Period: 7/1/2022 - 6/30/2023

Wage Rate per Hour: \$62.71

Supplemental Benefit Rate per Hour: \$41.91

Overtime Description

Double time shall be paid for supplemental benefits during overtime work.

8th hour paid at time and one half.

Overtime

Time and one half the regular rate after a 7 hour day. Time and one half the regular rate for Saturday.

Double time the regular rate for Sunday.

Overtime Holidays

Double time the regular rate for work on the following holiday(s).

PUBLISH DATE: 7/1/2022 EFFECTIVE PERIOD: JULY 1, 2022 THROUGH JUNE 30, 2023 Page 49 of 90

New Year's Day
Martin Luther King Jr. Day
President's Day
Memorial Day
Independence Day
Columbus Day
Veteran's Day
Thanksgiving Day
Day after Thanksgiving
Christmas Day

Triple time the regular rate for work on the following holiday(s). Labor Day

Paid Holidays

None

Shift Rates

The first shift shall work seven hours at the regular straight time rate. The second and third shift shall work seven hours the regular straight time hourly rate plus a fourteen percent wage and benefit premium. There must be a first shift to work the second shift, and a second shift to work the third shift. Off-hour jobs in occupied buildings may be worked on weekdays with an increment of one-dollar (\$1.00) per hour and eight (8) hours pay for seven (7) hours worked.

(Local #12) (BCA)

HOUSE WRECKER (TOTAL DEMOLITION)

House Wrecker - Tier A

On all work sites the first, second, eleventh and every third House Wrecker thereafter will be Tier A House Wreckers (i.e. 1st, 2nd, 11th, 14th etc). Other House Wreckers may be Tier B House Wreckers.

Effective Period: 7/1/2022 - 6/30/2023

Wage Rate per Hour: \$38.23

Supplemental Benefit Rate per Hour: \$30.97

House Wrecker - Tier B

Effective Period: 7/1/2022 - 6/30/2023

Wage Rate per Hour: \$27.46

Supplemental Benefit Rate per Hour: \$23.38

Overtime

PUBLISH DATE: 7/1/2022 EFFECTIVE PERIOD: JULY 1, 2022 THROUGH JUNE 30, 2023 Page 50 of 90

Time and one half the regular rate after an 8 hour day. Time and one half the regular rate for Saturday. Double time the regular rate for Sunday.

Overtime Holidays

Double time the regular rate for work on the following holiday(s).
New Year's Day
President's Day
Memorial Day
Independence Day
Labor Day
Thanksgiving Day
Christmas Day

Paid Holidays

None

(Mason Tenders District Council)

IRON WORKER - ORNAMENTAL

Iron Worker - Ornamental

Effective Period: 7/1/2022 - 6/30/2023

Wage Rate per Hour: \$46.65

Supplemental Benefit Rate per Hour: \$61.62

Supplemental Note: Supplemental benefits are to be paid at the applicable overtime rate when overtime is in

effect.

Overtime Description

Time and one half the regular rate after a 7 hour day for a maximum of two hours on any regular work day (the 8th and 9th hour) and double time shall be paid for all work on a regular work day thereafter, time and one half the regular rate for Saturday for the first seven hours of work and double time shall be paid for all work on a Saturday thereafter.

Overtime

Double time the regular rate for Sunday.

Overtime Holidays

Double time the regular rate for work on the following holiday(s). New Year's Day President's Day Memorial Day Independence Day

Labor Day

Thanksgiving Day

Christmas Day

PUBLISH DATE: 7/1/2022 EFFECTIVE PERIOD: JULY 1, 2022 THROUGH JUNE 30, 2023 Page 51 of 90

Paid Holidays

None

Shift Rates

When two or three shifts are employed on a job, Monday through Friday, the second and third shift are paid eight and one half (8 ½) hours at the straight time rate for seven (7) hours of work, and ten (10) hours at the straight time rate for eight (8) hours of work. When it is not possible to conduct alteration or repair work during regular working hours in a building occupied by tenants, eight hours will be paid at straight time rate for seven hours of work, and all overtime shall be paid at time and one-half the regular straight time rates but on Sundays and Holidays, time and one-half the regular straight time rate shall be paid for all work up to seven (7) hours and double time shall be paid for all work thereafter.

(Local #580)

IRON WORKER - STRUCTURAL

Iron Worker - Structural

Effective Period: 7/1/2022 - 6/30/2023

Wage Rate per Hour: \$55.70

Supplemental Benefit Rate per Hour: \$84.79

Supplemental Note: Supplemental benefits are to be paid at the applicable overtime rate when overtime is in

effect.

Overtime Description

Monday through Friday- the first eight hours are paid at straight time, the 9th and 10th hours are paid at time and one-half the regular rate, all additional weekday overtime is paid at double the regular rate. Saturdays- the first eight hours are paid at time and one-half the regular rate, double time thereafter. Sunday-all shifts are paid at double time. Four Days a week at Ten (10) hours straight time is allowed.

Overtime

Time and one half the regular rate after an 8 hour day. Time and one half the regular rate for Saturday. Double time the regular rate for Sunday.

Overtime Holidays

Double time the regular rate for work on the following holiday(s).
New Year's Day
President's Day
Memorial Day
Independence Day
Labor Day
Thanksgiving Day
Christmas Day

Paid Holidays

1/2 day on Christmas Eve if work is performed in the A.M. 1/2 day on New Year's Eve if work is performed in the A.M.

Shift Rates

Monday through Friday - First Shift: First eight hours are paid at straight time, the 9th & 10th hours are paid at time and a half, double time paid thereafter. Second and third Shifts: First eight hours are paid at time and one-half, double time thereafter. Saturdays: All shifts, first eight hours paid at time and one-half, double time thereafter: Sunday all shifts are paid at double time.

Four (4), ten (10) hour days may be worked at straight time during a week, Monday thru Thursday.

(Local #40 & #361)

LABORER

(Foundation, Concrete, Excavating, Street Pipe Layer and Common)

Laborer

Excavation and foundation work for buildings, heavy construction, engineering work, and hazardous waste removal in connection with the above work. Landscaping tasks in connection with heavy construction work, engineering work and building projects. Projects include, but are not limited to pollution plants, sewers, parks, subways, bridges, highways, etc.

Effective Period: 7/1/2022 - 6/30/2023

Wage Rate per Hour: \$44.00

Supplemental Benefit Rate per Hour: \$50.43

Overtime

Time and one half the regular rate after an 8 hour day. Time and one half the regular rate for Saturday. Double time the regular rate for Sunday.

Overtime Holidays

Double time the regular rate for work on the following holiday(s).
New Year's Day
Memorial Day
Independence Day
Labor Day
Columbus Day
Thanksgiving Day
Christmas Day

Paid Holidays

Labor Day

PUBLISH DATE: 7/1/2022 EFFECTIVE PERIOD: JULY 1, 2022 THROUGH JUNE 30, 2023 Page 53 of 90

Thanksgiving Day

Shift Rates

When two shifts are employed, single time rate shall be paid for each shift. When three shifts are found necessary, each shift shall work seven and one half hours (7 $\frac{1}{2}$), but shall be paid for eight (8) hours of labor, and be permitted one half hour for lunch.

(Local #731)

LANDSCAPING

(Landscaping tasks, such as tree pruning, tree removing and spraying in connection with Green Infrastructure maintenance and the planting of street trees and trees in City parks, but not when such activities are performed as part of construction or reconstruction projects.)

Landscaper (Year 6 and above)

Effective Period: 7/1/2022 - 6/30/2023

Wage Rate per Hour: \$35.06

Supplemental Benefit Rate per Hour: \$17.55

<u>Landscaper (Year 3 - 5)</u>

Effective Period: 7/1/2022 - 6/30/2023

Wage Rate per Hour: \$33.93

Supplemental Benefit Rate per Hour: \$17.55

Landscaper (up to 3 years)

Effective Period: 7/1/2022 - 6/30/2023

Wage Rate per Hour: \$31.09

Supplemental Benefit Rate per Hour: \$17.55

<u>Groundperson</u>

Effective Period: 7/1/2022 - 6/30/2023

Wage Rate per Hour: \$31.09

Supplemental Benefit Rate per Hour: \$17.55

Tree Remover / Pruner

Effective Period: 7/1/2022 - 6/30/2023

PUBLISH DATE: 7/1/2022 EFFECTIVE PERIOD: JULY 1, 2022 THROUGH JUNE 30, 2023 Page 54 of 90

Wage Rate per Hour: \$40.76

Supplemental Benefit Rate per Hour: \$17.55

Landscaper Sprayer (Pesticide Applicator)

Effective Period: 7/1/2022 - 6/30/2023

Wage Rate per Hour: \$29.39

Supplemental Benefit Rate per Hour: \$17.55

Watering - Plant Maintainer

Effective Period: 7/1/2022 - 6/30/2023

Wage Rate per Hour: \$23.68

Supplemental Benefit Rate per Hour: \$17.55

Overtime Description

For all overtime work performed, supplemental benefits shall include an additional seventy-five (\$0.75) cents per hour.

Overtime

Time and one half the regular rate after an 8 hour day.

Time and one half the regular rate for Saturday.

Double time the regular rate for Sunday.

Time and one half the regular rate for work on a holiday plus the day's pay.

Paid Holidays

New Year's Day Memorial Day Independence Day Labor Day Thanksgiving Day Christmas Day

Shift Rates

Work performed on a 4pm to 12am shift has a 15% differential. Work performed on a 12am to 8am shift has a 20% differential.

(Local #175)

MARBLE MECHANIC

Marble Setter

Effective Period: 7/1/2022 - 7/3/2022 Wage Rate per Hour: \$57.17

PUBLISH DATE: 7/1/2022 EFFECTIVE PERIOD: JULY 1, 2022 THROUGH JUNE 30, 2023 Page 55 of 90

Supplemental Benefit Rate per Hour: \$42.26

Effective Period: 7/4/2022 - 6/30/2023

Wage Rate per Hour: \$57.40

Supplemental Benefit Rate per Hour: \$42.66

Marble Finisher

Effective Period: 7/1/2022 - 7/3/2022 Wage Rate per Hour: \$44.42

Supplemental Benefit Rate per Hour: \$39.46

Effective Period: 7/4/2022 - 6/30/2023

Wage Rate per Hour: \$44.65

Supplemental Benefit Rate per Hour: \$39.76

Marble Polisher

Effective Period: 7/1/2022 - 7/3/2022 Wage Rate per Hour: \$43.35

Supplemental Benefit Rate per Hour: \$32.26

Effective Period: 7/4/2022 - 6/30/2023

Wage Rate per Hour: \$43.71

Supplemental Benefit Rate per Hour: \$32.46

Marble Maintenance Finisher

Effective Period: 7/1/2022 - 7/3/2022

Wage Rate per Hour: \$27.01

Supplemental Benefit Rate per Hour: \$13.99

Effective Period: 7/4/2022 - 6/30/2023

Wage Rate per Hour: \$27.17

Supplemental Benefit Rate per Hour: \$14.23

Overtime Description

Supplemental Benefit contributions are to be made at the applicable overtime rates.

Overtime

Time and one half the regular rate after an 8 hour day. Time and one half the regular rate for Saturday. Double time the regular rate for Sunday.

Overtime Holidays

Double time the regular rate for work on the following holiday(s). New Year's Day President's Day Good Friday

PUBLISH DATE: 7/1/2022 EFFECTIVE PERIOD: JULY 1, 2022 THROUGH JUNE 30, 2023 Page 56 of 90

Memorial Day Independence Day Labor Day Columbus Day Veteran's Day Thanksgiving Day Day after Thanksgiving Christmas Day

Paid Holidays

None

(Local #7)

MASON TENDER

Mason Tender

Effective Period: 7/1/2022 - 6/30/2023

Wage Rate per Hour: \$39.95

Supplemental Benefit Rate per Hour: \$31.99

Overtime

Time and one half the regular rate after an 8 hour day.

Time and one half the regular rate for Saturday.

Double time the regular rate for Sunday.

Saturday may be used as a make-up day at straight time when a day is lost during that week to inclement weather.

Overtime Holidays

Double time the regular rate for work on the following holiday(s).

New Year's Day

President's Day

Memorial Day

Independence Day

Labor Day

Thanksgiving Day

Christmas Day

Paid Holidays

None

Shift Rates

The employer may work two (2) shifts with the first shift at the straight time wage rate and the second shift receiving eight (8) hours paid for seven (7) hours work at the straight time wage rate. When it is not possible to conduct alteration work during regular working hours in a building occupied by tenants, the rule for the second shift will apply.

PUBLISH DATE: 7/1/2022 EFFECTIVE PERIOD: JULY 1, 2022 THROUGH JUNE 30, 2023 Page 57 of 90

(Local #79)

MASON TENDER (INTERIOR DEMOLITION WORKER)

Mason Tender Tier A

Tier A Interior Demolition Worker performs all burning, chopping, and other technically skilled tasks related to interior demolition work.

Effective Period: 7/1/2022 - 6/30/2023

Wage Rate per Hour: \$37.69

Supplemental Benefit Rate per Hour: \$26.10

Mason Tender Tier B

Tier B Interior Demolition Worker performs manual work and work incidental to demolition work, such as loading and carting of debris from the work site to an area where it can be loaded in to bins/trucks for removal. Also performs clean-up of the site when demolition is completed.

Effective Period: 7/1/2022 - 6/30/2023

Wage Rate per Hour: \$26.88

Supplemental Benefit Rate per Hour: \$20.42

Overtime

Time and one half the regular rate after an 8 hour day. Time and one half the regular rate for Sunday.

Overtime Holidays

Double time the regular rate for work on the following holiday(s).

New Year's Day President's Day Memorial Day

Independence Day

Labor Day

Thanksgiving Day

Christmas Day

Paid Holidays

None

(Local #79)

METALLIC LATHER

Metallic Lather

Effective Period: 7/1/2022 - 6/30/2023

Wage Rate per Hour: \$46.40

Supplemental Benefit Rate per Hour: \$51.30

Supplemental Note: For time and one half overtime - \$63.05 For double overtime - \$79.10

Overtime

Time and one half the regular rate after an 8 hour day. Time and one half the regular rate for Saturday. Double time the regular rate for Sunday.

Overtime Holidays

Double time the regular rate for work on the following holiday(s). New Year's Day

President's Day Memorial Day

Independence Day

Labor Day

Columbus Day

Thanksgiving Day

Christmas Day

Paid Holidays

1/2 day on Christmas Eve if work is performed in the A.M. 1/2 day on New Year's Eve if work is performed in the A.M.

Shift Rates

Off-shift work outside of normal working hours shall receive straight time rate plus \$12 per hour for the first eight (8) hours.

(Local #46)

MILLWRIGHT

<u>Millwright</u>

Effective Period: 7/1/2022 - 6/30/2023

Wage Rate per Hour: \$57.80

Supplemental Benefit Rate per Hour: \$55.96

Overtime

PUBLISH DATE: 7/1/2022 EFFECTIVE PERIOD: JULY 1, 2022 THROUGH JUNE 30, 2023 Page 59 of 90

Time and one half the regular rate after an 8 hour day.

Time and one half the regular rate for Saturday.

Double time the regular rate for Sunday.

Saturday may be used as a make-up day at straight time when a day is lost during that week to inclement

weather.

Overtime Holidays

Double time the regular rate for work on the following holiday(s).

New Year's Dav President's Day Good Friday Memorial Day Independence Day

Labor Day Columbus Day

Presidential Election Day

Veteran's Day Thanksgiving Day **Christmas Day**

Paid Holidays

1/2 day on Christmas Eve if work is performed in the A.M. 1/2 day on New Year's Eve if work is performed in the A.M.

Shift Rates

Second and third shifts receives the straight time rate of pay plus fifteen (15%) percent allowing for one half hour for a meal. There must be a first shift to work a second and third shift. All additional hours worked shall be paid at the time and one-half rate of pay plus fifteen (15%) percent for weekday hours.

(Local #740)

MOSAIC MECHANIC

Mosaic Mechanic - Mosaic & Terrazzo Mechanic

Effective Period: 7/1/2022 - 6/30/2023 Wage Rate per Hour: \$52.75

Supplemental Benefit Rate per Hour: \$44.37

Mosaic Mechanic - Mosaic & Terrazzo Finisher

Effective Period: 7/1/2022 - 6/30/2023

Wage Rate per Hour: \$51.14

Supplemental Benefit Rate per Hour: \$44.37

Mosaic Mechanic - Machine Operator Grinder

PUBLISH DATE: 7/1/2022 EFFECTIVE PERIOD: JULY 1, 2022 THROUGH JUNE 30, 2023 Page 60 of 90

Effective Period: 7/1/2022 - 6/30/2023

Wage Rate per Hour: \$51.14

Supplemental Benefit Rate per Hour: \$44.37

Overtime

Time and one half the regular rate after a 7 hour day. Time and one half the regular rate for Saturday. Double time the regular rate for Sunday.

Overtime Holidays

Double time the regular rate for work on the following holiday(s).

New Year's Day

Washington's Birthday

Good Friday
Independence Day
Labor Day
Columbus Day

Veteran's Day

Thanksgiving Day

Day after Thanksgiving

Christmas Day

Paid Holidays

None

(Local #7)

PAINTER

Painter - Brush & Roller

Effective Period: 7/1/2022 - 6/30/2023

Wage Rate per Hour: \$43.00

Supplemental Benefit Rate per Hour: \$38.78 Supplemental Note: \$46.62 on overtime

Spray & Scaffold / Decorative / Sandblast

Effective Period: 7/1/2022 - 6/30/2023

Wage Rate per Hour: \$46.00

Supplemental Benefit Rate per Hour: \$38.78 Supplemental Note: \$46.62 on overtime

Overtime

Time and one half the regular rate after a 7 hour day.

PUBLISH DATE: 7/1/2022 EFFECTIVE PERIOD: JULY 1, 2022 THROUGH JUNE 30, 2023 Page 61 of 90

Time and one half the regular rate for Saturday. Time and one half the regular rate for Sunday.

Overtime Holidays

Time and one half the regular rate for work on the following holiday(s).

New Year's Day

President's Day

Memorial Day

Independence Day

Labor Day

Columbus Day

Thanksgiving Day

Christmas Day

Paid Holidays

None

(District Council of Painters #9)

PAINTER - LINE STRIPING (ROADWAY)

Striping - Machine Operator

Effective Period: 7/1/2022 - 6/30/2023

Wage Rate per Hour: \$39.00

Supplemental Benefit Rate per Hour: \$15.27

Supplemental Note: Overtime Supplemental Benefit rate - \$15.90

Lineperson (Thermoplastic)

Effective Period: 7/1/2022 - 6/30/2023

Wage Rate per Hour: \$43.00

Supplemental Benefit Rate per Hour: \$15.27

Supplemental Note: Overtime Supplemental Benefit rate - \$15.90

Striping Assistant & Traffic Safety

Effective Period: 7/1/2022 - 6/30/2023

Wage Rate per Hour: \$37.00

Supplemental Benefit Rate per Hour: \$15.27

Supplemental Note: Overtime Supplemental Benefit rate - \$15.90

Overtime Description

For Paid Holidays: Employees will only receive Holiday Pay for holidays not worked if said employee worked both the regularly scheduled workday before and after the holiday.

PUBLISH DATE: 7/1/2022 EFFECTIVE PERIOD: JULY 1, 2022 THROUGH JUNE 30, 2023 Page 62 of 90

Overtime

Time and one half the regular rate for Saturday.

Time and one half the regular rate for Sunday.

Time and one half the regular rate for work on the following holiday(s).

Paid Holidays

New Year's Day
Good Friday
Memorial Day
Independence Day
Labor Day
Columbus Day
Presidential Election Day
Thanksgiving Day
Christmas Day

Vacation

Employees with one to two years service shall accrue vacation based on hours worked: 250 hours worked - 1 day vacation; 500 hours worked - 2 days vacation; 750 hours worked - 3 days vacation; 900 hours worked - 4 days vacation; 1,000 hours worked - 5 days vacation. Employees with two to five years service receive two weeks vacation. Employees with five to twenty years service receive three weeks vacation. Employees with twenty to twenty-five years service receive four weeks vacation. Employees with 25 or more years service receive five weeks vacation.

(Local #1010)

PAINTER - METAL POLISHER

<u>METAL POLISHER</u>

Effective Period: 7/1/2022 - 6/30/2023

Wage Rate per Hour: \$32.51

Supplemental Benefit Rate per Hour: \$10.92

METAL POLISHER - NEW CONSTRUCTION

Effective Period: 7/1/2022 - 6/30/2023

Wage Rate per Hour: \$33.46

Supplemental Benefit Rate per Hour: \$10.92

<u>METAL POLISHER - SCAFFOLD OVER 34 FEET</u>

Effective Period: 7/1/2022 - 6/30/2023

Wage Rate per Hour: \$36.01

Supplemental Benefit Rate per Hour: \$10.92

ASSISTANT METAL POLISHER

PUBLISH DATE: 7/1/2022 EFFECTIVE PERIOD: JULY 1, 2022 THROUGH JUNE 30, 2023 Page 63 of 90

Effective Period: 7/1/2022 - 6/30/2023

Wage Rate per Hour: \$25.31

Supplemental Benefit Rate per Hour: \$10.44

<u>ASSISTANT METAL POLISHER - NEW CONSTRUCTION</u>

Effective Period: 7/1/2022 - 6/30/2023

Wage Rate per Hour: \$26.26

Supplemental Benefit Rate per Hour: \$10.44

<u> ASSISTANT METAL POLISHER - SCAFFOLD OVER 34 FEET</u>

Effective Period: 7/1/2022 - 6/30/2023

Wage Rate per Hour: \$27.81

Supplemental Benefit Rate per Hour: \$10.44

Overtime Description

All work performed on Saturdays shall be paid at time-in-a half. The exception being; for suspended scaffold work and work deemed as a construction project; an eight (8) hour shift lost during the week due to circumstances beyond the control of the employer, up to a maximum of eight (8) hours per week, may be worked on Saturday at the straight time rate.

Overtime

Time and one half the regular rate after an 8 hour day.

Time and one half the regular rate for Saturday.

Double time the regular rate for Sunday.

Saturday may be used as a make-up day at straight time when a day is lost during that week to inclement weather.

Triple time the regular rate for work on the following holiday(s).

Paid Holidays

New Year's Day
President's Day
Memorial Day
Independence Day
Labor Day
Columbus Day
Election Day
Thanksgiving Day
Day after Thanksgiving
Christmas Day

Shift Rates

Four Days a week at Ten (10) hours straight a day.

Local 8A-28A

PUBLISH DATE: 7/1/2022 EFFECTIVE PERIOD: JULY 1, 2022 THROUGH JUNE 30, 2023 Page 64 of 90

PAINTER - SIGN

Sign Painter

Effective Period: 7/1/2022 - 6/30/2023

Wage Rate per Hour: \$45.54

Supplemental Benefit Rate per Hour: \$22.29

Assistant Sign Painter

Effective Period: 7/1/2022 - 6/30/2023

Wage Rate per Hour: \$38.70

Supplemental Benefit Rate per Hour: \$20.20

Overtime Description

If any employee is required to work on any of the paid holidays then the employee shall receive double time rate of wages as well as the holiday pay for that day.

Overtime

Time and one half the regular rate after an 8 hour day. Time and one half the regular rate for Saturday. Time and one half the regular rate for Sunday.

Paid Holidays

New Year's Day
President's Day
Memorial Day
Independence Day
Labor Day
Columbus Day
Election Day
Thanksgiving Day
Day after Thanksgiving
Christmas Day

Vacation

| At least 1 year of employment | 1 week |
|-------------------------------|---------|
| 2 years or more of employment | 2 weeks |
| 8 years or more of employment | 3 weeks |

(Local #8A-28A)

PAINTER - STRUCTURAL STEEL

Painters on Structural Steel

PUBLISH DATE: 7/1/2022 EFFECTIVE PERIOD: JULY 1, 2022 THROUGH JUNE 30, 2023 Page 65 of 90

Effective Period: 7/1/2022 - 6/30/2023

Wage Rate per Hour: \$53.00

Supplemental Benefit Rate per Hour: \$49.83

Painter - Power Tool

Effective Period: 7/1/2022 - 6/30/2023

Wage Rate per Hour: \$59.50

Supplemental Benefit Rate per Hour: \$49.83

Overtime Wage Rate: \$6.50 above the "Painters on Structural Steel" overtime rate.

Overtime Description

Supplemental Benefits shall be paid for each hour worked, up to forty (40) hours per week for the period of May 1st to November 15th or up to fifty (50) hours per week for the period of November 16th to April 30th.

Overtime

Time and one half the regular rate after a 7 hour day. Time and one half the regular rate for Saturday. Time and one half the regular rate for Sunday.

Overtime Holidays

Double time the regular rate for work on the following holiday(s). New Year's Day
Memorial Day
Independence Day
Labor Day
Thanksgiving Day
Christmas Day

Paid Holidays

None

Shift Rates

Second shift is paid at regular hourly wage rates plus a ten percent (10%) differential. There must be a first shift in order to work a second shift.

(Local #806)

PAPERHANGER

Paperhanger

Effective Period: 7/1/2022 - 6/30/2023

Wage Rate per Hour: \$47.37

PUBLISH DATE: 7/1/2022 EFFECTIVE PERIOD: JULY 1, 2022 THROUGH JUNE 30, 2023 Page 66 of 90

Supplemental Benefit Rate per Hour: \$39.06

Supplemental Note: Supplemental benefits are to be paid at the appropriate straight time and overtime rate.

Overtime

Time and one half the regular rate after a 7 hour day. Time and one half the regular rate for Saturday. Time and one half the regular rate for Sunday.

Overtime Holidays

Time and one half the regular rate for work on the following holiday(s).

New Year's Day

President's Day

Memorial Day

Independence Day

Labor Day

Thanksgiving Day

Day after Thanksgiving

Christmas Day

Paid Holidays

None

Shift Rates

Evening shift - 4:30 P.M. to 12:00 Midnight (regular rate of pay); any work performed before 7:00 A.M. shall be at time and one half the regular base rate of pay.

(District Council of Painters #9)

PAVER AND ROADBUILDER

Paver & Roadbuilder - Formsetter

Effective Period: 7/1/2022 - 6/30/2023

Wage Rate per Hour: \$48.35

Supplemental Benefit Rate per Hour: \$50.19

Supplemental Note: For time and one half overtime - \$54.44 For double overtime - \$58.69

Paver & Roadbuilder - Laborer

Paving and road construction work, regardless of material used, including but not limited to preparation of job sites, removal of old surfaces, asphalt and/or concrete, by whatever method, including but not limited to milling; laying of concrete; laying of asphalt for temporary, patchwork, and utility paving (but not production paving); site preparation and incidental work for installation of rubberized materials and similar surfaces; installation and repair of temporary construction fencing; slurry/seal coating, paving stones, maintenance of safety surfaces; play equipment installation, and other related work.

PUBLISH DATE: 7/1/2022 EFFECTIVE PERIOD: JULY 1, 2022 THROUGH JUNE 30, 2023 Page 67 of 90

Effective Period: 7/1/2022 - 6/30/2023

Wage Rate per Hour: \$44.48

Supplemental Benefit Rate per Hour: \$50.19

Supplemental Note: For time and one half overtime - \$54.44 For double overtime - \$58.69

Production Paver & Roadbuilder - Screed Person

(Production paving is asphalt paving when using a paving machine or on a project where a paving machine is traditionally used)

Adjustment of paving machinery on production paving jobs.

Effective Period: 7/1/2022 - 6/30/2023

Wage Rate per Hour: \$48.95

Supplemental Benefit Rate per Hour: \$50.19

Supplemental Note: For time and one half overtime - \$54.44 For double overtime - \$58.69

Production Paver & Roadbuilder - Raker

Effective Period: 7/1/2022 - 6/30/2023

Wage Rate per Hour: \$48.35

Supplemental Benefit Rate per Hour: \$50.19

Supplemental Note: For time and one half overtime - \$54.44 For double overtime - \$58.69

Production Paver & Roadbuilder - Shoveler

General laborer (except removal of surfaces - see Paver and Roadbuilder-Laborer) including but not limited to tamper, AC paint and liquid tar work.

Effective Period: 7/1/2022 - 6/30/2023

Wage Rate per Hour: \$44.48

Supplemental Benefit Rate per Hour: \$50.19

Supplemental Note: For time and one half overtime - \$54.44 For double overtime - \$58.69

Overtime Description

If an employee works New Year's Day or Christmas Day, they receive the single time rate plus 25%.

For Paid Holidays: Holiday pay for all holidays shall be prorated based two hours per day for each day worked in the holiday week, not to exceed 8 hours of holiday pay.

Overtime

Time and one half the regular rate after an 8 hour day. Time and one half the regular rate for Saturday. Double time the regular rate for Sunday.

Overtime Holidays

Double time the regular rate for work on the following holiday(s).
Memorial Day
Independence Day
Labor Day
Columbus Day

PUBLISH DATE: 7/1/2022 EFFECTIVE PERIOD: JULY 1, 2022 THROUGH JUNE 30, 2023 Page 68 of 90

Thanksgiving Day

Paid Holidays

Memorial Day Independence Day Labor Day Thanksgiving Day

Shift Rates

When two shifts are employed, the work period for each shift shall be a continuous eight (8) hours. When three shifts are employed, each shift will work seven and one half (7 $\frac{1}{2}$) hours but will be paid for eight (8) hours at the straight time rate since only one half (1/2) hour is allowed for meal time.

When two or more shifts are employed, single time will be paid for each shift.

Night Work - On night work, the first eight (8) hours of work will be paid for at the single time rate, except that production paving work shall be paid at 10% over the single time rate for the screed person, rakers and shovelers directly involved only. This differential is to be paid when there is only one shift and the shift works at night. All other workers will be exempt. Hours worked over eight (8) hours during said shift shall be paid for at the time and one-half rate.

(Local #1010)

PLASTERER

<u>Plasterer</u>

Effective Period: 7/1/2022 - 6/30/2023

Wage Rate per Hour: \$47.03

Supplemental Benefit Rate per Hour: \$28.79

Overtime

Time and one half the regular rate after an 8 hour day.

Time and one half the regular rate for Saturday.

Double time the regular rate for Sunday.

Saturday may be used as a make-up day at straight time when a day is lost during that week to inclement weather.

Overtime Holidays

Double time the regular rate for work on the following holiday(s).

New Year's Day President's Day Memorial Day Independence Day Labor Day Thanksgiving Day Christmas Day

PUBLISH DATE: 7/1/2022 EFFECTIVE PERIOD: JULY 1, 2022 THROUGH JUNE 30, 2023 Page 69 of 90

Paid Holidays

None

Shift Rates

When it is not possible to conduct work during regular working hours (between 6:30am and 4:30pm), a shift differential shall be paid at the regular hourly rate plus a twelve percent (12%) per hour differential. Workers on shift work shall be allowed a paid one-half hour meal break.

(Local #262)

PLASTERER - TENDER

Plasterer - Tender

Effective Period: 7/1/2022 - 6/30/2023

Wage Rate per Hour: \$39.95

Supplemental Benefit Rate per Hour: \$31.99

Overtime

Time and one half the regular rate after an 8 hour day.

Time and one half the regular rate for Saturday.

Double time the regular rate for Sunday.

Saturday may be used as a make-up day at straight time when a day is lost during that week to inclement weather.

Overtime Holidays

Double time the regular rate for work on the following holiday(s).

New Year's Day

Washington's Birthday

Memorial Day

Independence Day

Labor Dav

Presidential Election Day

Thanksgiving Day

Christmas Day

Paid Holidays

None

Shift Rates

When work commences outside regular work hours, workers receive an hour additional (differential) wage and supplement payment. Eight hours pay for seven hours work or nine hours pay for eight hours work.

(Mason Tenders District Council)

PUBLISH DATE: 7/1/2022 EFFECTIVE PERIOD: JULY 1, 2022 THROUGH JUNE 30, 2023 Page 70 of 90

PLUMBER

Plumber

Effective Period: 7/1/2022 - 6/30/2023

Wage Rate per Hour: \$72.50

Supplemental Benefit Rate per Hour: \$41.45

Supplemental Note: Supplemental benefit contributions are to be made at the applicable overtime rates.

Plumber - Temporary Services

Temporary Services - When there are no Plumbers on the job site, there may be three shifts designed to cover the entire twenty-four hour period, including weekends if necessary, at the following rate straight time.

Effective Period: 7/1/2022 - 6/30/2023

Wage Rate per Hour: \$58.08

Supplemental Benefit Rate per Hour: \$33.08

Overtime

Double time the regular rate after an 8 hour day. Double time the regular time rate for Saturday. Double time the regular rate for Sunday.

Overtime Holidays

Double time the regular rate for work on the following holiday(s).

New Year's Day President's Day Memorial Day Independence Day

Labor Day

Columbus Day

Veteran's Day

Thanksgiving Day

Day after Thanksgiving

Christmas Day

Shift Rates

30% shift premium shall be paid for wages and fringe benefits for 4:00 pm and midnight shifts Monday to Friday. 50% shift premium shall be paid for wages and fringe benefits for 4:00 pm and midnight shift work performed on weekends. For shift work on holidays, double time wages and fringe benefits shall be paid.

(Plumbers Local #1)

PLUMBER (MECHNICAL EQUIPMENT AND SERVICE)

(Mechanical Equipment and Service work shall include any repair and/or replacement of the present plumbing system.)

Plumber

Effective Period: 7/1/2022 - 6/30/2023

Wage Rate per Hour: \$46.60

Supplemental Benefit Rate per Hour: \$19.96

Overtime

Time and one half the regular rate after an 8 hour day. Time and one half the regular rate for Saturday. Time and one half the regular rate for Sunday.

Overtime Holidays

Time and one half the regular rate for work on the following holiday(s).

New Year's Day

President's Day

Memorial Day

Independence Day

Thanksgiving Day

Day after Thanksgiving

Christmas Day

Paid Holidays

None

(Plumbers Local # 1)

PLUMBER (RESIDENTIAL RATES FOR 1, 2 AND 3 FAMILY HOME CONSTRUCTION)

Effective Period: 7/1/2022 - 6/30/2023

Wage Rate per Hour: \$50.35

Supplemental Benefit Rate per Hour: \$29.73

Overtime

Double time the regular rate after an 8 hour day. Double time the regular time rate for Saturday. Double time the regular rate for Sunday.

Overtime Holidays

PUBLISH DATE: 7/1/2022 EFFECTIVE PERIOD: JULY 1, 2022 THROUGH JUNE 30, 2023 Page 72 of 90

Double time the regular rate for work on the following holiday(s).

New Year's Day
President's Day
Memorial Day
Independence Day
Labor Day
Columbus Day
Veteran's Day
Thanksgiving Day
Day after Thanksgiving
Christmas Day

Paid Holidays

None

Shift Rates

30% shift premium shall be paid for wages and fringe benefits for 4:00 pm and midnight shifts Monday to Friday. 50% shift premium shall be paid for wages and fringe benefits for 4:00 pm and midnight shift work performed on weekends. For shift work on holidays, double time wages and fringe benefits shall be paid.

(Plumbers Local #1)

PLUMBER: PUMP & TANK

Oil Trades (Installation and Maintenance)

Plumber - Pump & Tank

Effective Period: 7/1/2022 - 6/30/2023

Wage Rate per Hour: \$69.73

Supplemental Benefit Rate per Hour: \$28.48

Overtime

Time and one half the regular rate after an 8 hour day. Time and one half the regular rate for Saturday.

Time and one half the regular rate for Sunday.

Overtime Holidays

Time and one half the regular rate for work on the following holiday(s).

New Year's Day President's Day Memorial Day Independence Day Labor Day

Columbus Day Veteran's Day

Thanksgiving Day

PUBLISH DATE: 7/1/2022 EFFECTIVE PERIOD: JULY 1, 2022 THROUGH JUNE 30, 2023 Page 73 of 90

Day after Thanksgiving Christmas Day

Paid Holidays

None

Shift Rates

All work outside the regular workday (8:00 A.M. to 3:30 P.M.) is to be paid at time and one half the regular hourly rate

(Plumbers Local #1)

POINTER, WATERPROOFER, CAULKER, SANDBLASTER, STEAMBLASTER

(Exterior Building Renovation)

Journeyperson

Effective Period: 7/1/2022 - 6/30/2023

Wage Rate per Hour: \$58.83

Supplemental Benefit Rate per Hour: \$30.10

Overtime

Time and one half the regular rate after an 8 hour day.

Time and one half the regular rate for Saturday.

Time and one half the regular rate for Sunday.

Saturday may be used as a make-up day at straight time when a day is lost during that week to inclement weather.

Overtime Holidays

Time and one half the regular rate for work on the following holiday(s).

New Year's Day

Martin Luther King Jr. Day

President's Day

Memorial Day

Independence Day

Labor Day

Thanksgiving Day

Christmas Day

Paid Holidays

None

Shift Rates

PUBLISH DATE: 7/1/2022 EFFECTIVE PERIOD: JULY 1, 2022 THROUGH JUNE 30, 2023 Page 74 of 90

All work outside the regular work day (an eight hour workday between the hours of 6:00 A.M. and 4:00 P.M.) is to be paid at time and one half the regular rate. However, the employer may establish one (1) or two (2) shifts starting at or after 4:00 P.M. to be paid at the regular hourly rate plus a 10% differential.

(Bricklayer District Council)

ROOFER

Roofer

Effective Period: 7/1/2022 - 6/30/2023

Wage Rate per Hour: \$45.25

Supplemental Benefit Rate per Hour: \$37.56

Overtime

Time and one half the regular rate after an 8 hour day. Time and one half the regular rate for Saturday. Time and one half the regular rate for Sunday.

Overtime Holidays

Time and one half the regular rate for work on the following holiday(s).

New Year's Day

Memorial Day
Independence Day
Labor Day
Thanksgiving Day
Christmas Day

Paid Holidays

None

Shift Rates

Second shift - Regular hourly rate plus a 10% differential. Third shift - Regular hourly rate plus a 15% differential. There must be a first shift to work the second shift, and a second shift to work the third shift. All other work outside the regular work day (an eight hour workday between the hours of 5:00 A.M. and 4:00 P.M.) is to be paid at time and one half the regular rate.

(Local #8)

SHEET METAL WORKER

PUBLISH DATE: 7/1/2022 EFFECTIVE PERIOD: JULY 1, 2022 THROUGH JUNE 30, 2023 Page 75 of 90

Sheet Metal Worker

Effective Period: 7/1/2022 - 6/30/2023

Wage Rate per Hour: \$52.10

Supplemental Benefit Rate per Hour: \$55.18

Supplemental Note: Supplemental benefit contributions are to be made at the applicable overtime rates.

Sheet Metal Worker - Fan Maintenance

(The temporary operation of fans or blowers in new or existing buildings for heating and/or ventilation, and/or air conditioning prior to the completion of the project.)

Effective Period: 7/1/2022 - 6/30/2023

Wage Rate per Hour: \$41.68

Supplemental Benefit Rate per Hour: \$55.18

Sheet Metal Worker - Duct Cleaner

Effective Period: 7/1/2022 - 6/30/2023

Wage Rate per Hour: \$19.12

Supplemental Benefit Rate per Hour: \$12.01

Overtime

Time and one half the regular rate after an 8 hour day. Time and one half the regular rate for Saturday. Double time the regular rate for Sunday.

Overtime Holidays

Double time the regular rate for work on the following holiday(s). New Year's Day

Martin Luther King Jr. Day

President's Day

Memorial Day

Independence Day

Labor Day

Columbus Day

Veteran's Day

Thanksgiving Day

Day after Thanksgiving

Christmas Day

Paid Holidays

None

Shift Rates

Work that can only be performed outside regular working hours (eight hours of work between 7:30 A.M. and 3:30 P.M.) - First shift (work between 3:30 P.M. and 11:30 P.M.) - 10% differential above the established hourly rate. Second shift (work between 11:30 P.M. and 7:30 A.M.) - 15% differential above the established hourly rate.

For Fan Maintenance: On all full shifts of fan maintenance work the straight time hourly rate of pay will be paid for each shift, including nights, Saturdays, Sundays, and holidays.

PUBLISH DATE: 7/1/2022 EFFECTIVE PERIOD: JULY 1, 2022 THROUGH JUNE 30, 2023 Page 76 of 90

(Local #28)

SHEET METAL WORKER - SPECIALTY

(Decking & Siding)

Sheet Metal Specialty Worker

The first worker to perform this work must be paid at the rate of the Sheet Metal Worker. The second and third workers shall be paid the Specialty Worker Rate. The ratio of One Sheet Metal Worker, then Two Specialty Workers shall be utilized thereafter.

Effective Period: 7/1/2022 - 6/30/2023

Wage Rate per Hour: \$49.05

Supplemental Benefit Rate per Hour: \$27.76

Supplemental Note: Supplemental benefit contributions are to be made at the applicable overtime rates.

Overtime

Time and one half the regular rate after an 8 hour day. Time and one half the regular rate for Saturday. Double time the regular rate for Sunday.

Overtime Holidays

Double time the regular rate for work on the following holiday(s).

New Year's Day

Martin Luther King Jr. Day

President's Day

Memorial Day

Independence Day

Labor Day

Columbus Day

Veteran's Day

Thanksgiving Day

Christmas Day

Paid Holidays

None

(Local #28)

SHIPYARD WORKER

Shipyard Mechanic - First Class

Effective Period: 7/1/2022 - 6/30/2023

Wage Rate per Hour: \$28.85

Supplemental Benefit Rate per Hour: \$3.93

Shipyard Mechanic - Second Class

Effective Period: 7/1/2022 - 6/30/2023

Wage Rate per Hour: \$22.07

Supplemental Benefit Rate per Hour: \$3.79

Shipyard Laborer - First Class

Effective Period: 7/1/2022 - 6/30/2023

Wage Rate per Hour: \$22.48

Supplemental Benefit Rate per Hour: \$3.77

Shipyard Laborer - Second Class

Effective Period: 7/1/2022 - 6/30/2023

Wage Rate per Hour: \$17.93

Supplemental Benefit Rate per Hour: \$3.78

Shipyard Dockhand - First Class

Effective Period: 7/1/2022 - 6/30/2023

Wage Rate per Hour: \$22.15

Supplemental Benefit Rate per Hour: \$3.70

Shipyard Dockhand - Second Class

Effective Period: 7/1/2022 - 6/30/2023

Wage Rate per Hour: \$18.04

Supplemental Benefit Rate per Hour: \$3.61

Overtime Description

Work performed on holiday is paid double time the regular hourly wage rate plus holiday pay.

Overtime

Time and one half the regular rate after an 8 hour day.

Time and one half the regular rate for Saturday.

Double time the regular rate for Sunday.

Time and one half the regular hourly rate after 40 straight time hours in any work week.

Paid Holidays

PUBLISH DATE: 7/1/2022 EFFECTIVE PERIOD: JULY 1, 2022 THROUGH JUNE 30, 2023 Page 78 of 90

New Year's Day
Martin Luther King Jr. Day
President's Day
Good Friday
Memorial Day
Independence Day
Labor Day
Thanksgiving Day
Day after Thanksgiving
Christmas Day

Based on Survey Data

SIGN ERECTOR

(Sheet Metal, Plastic, Electric, and Neon)

Sign Erector

Effective Period: 7/1/2022 - 6/30/2023

Wage Rate per Hour: \$53.79

Supplemental Benefit Rate per Hour: \$59.56

Overtime

Time and one half the regular rate after a 7 hour day.
Time and one half the regular rate for Saturday.
Time and one half the regular rate for Sunday.
Time and one half the regular rate for work on the following holiday(s).

Paid Holidays

New Year's Day
President's Day
Memorial Day
Independence Day
Labor Day
Columbus Day
Election Day
Thanksgiving Day
Day after Thanksgiving
Christmas Day

Shift Rates

Time and one half the regular hourly rate is to be paid for all hours worked outside the regular workday either (7:00 A.M. through 2:30 P.M.) or (8:00 A.M. through 3:30 P.M.)

(Local #137)

PUBLISH DATE: 7/1/2022 EFFECTIVE PERIOD: JULY 1, 2022 THROUGH JUNE 30, 2023 Page 79 of 90

STEAMFITTER

Steamfitter

Effective Period: 7/1/2022 - 6/30/2023

Wage Rate per Hour: \$61.30

Supplemental Benefit Rate per Hour: \$59.89

Supplemental Note: Overtime supplemental benefit rate: \$119.04

Steamfitter -Temporary Services

Effective Period: 7/1/2022 - 6/30/2023

Wage Rate per Hour: \$46.59

Supplemental Benefit Rate per Hour: \$48.70

Overtime Description

Double time after a 7 hour day except for Temporary Services.

Overtime

Double time the regular time rate for Saturday. Double time the regular rate for Sunday.

Overtime Holidays

Double time the regular rate for work on the following holiday(s).

New Year's Day

President's Day

Memorial Day

Independence Day

Labor Day

Columbus Day

Veteran's Day

Thanksgiving Day

Day after Thanksgiving

Christmas Day

Paid Holidays

None

Shift Rates

May be performed outside of the regular workday except Saturday, Sunday and Holidays. When shift work is performed the wage rate for regular time worked is a 15% percent premium on wage and 15% percent premium on supplemental benefits.

Local 638

STEAMFITTER - REFRIGERATION AND AIR CONDITIONER

(Maintenance and Installation Service Person)

Refrigeration and Air Conditioner Mechanic

Effective Period: 7/1/2022 - 6/30/2023

Wage Rate per Hour: \$43.85

Supplemental Benefit Rate per Hour: \$19.96

Overtime

Time and one half the regular rate after an 8 hour day. Time and one half the regular rate for Saturday. Double time the regular rate for Sunday.

Overtime Holidays

Double time the regular rate for work on the following holiday(s).
New Year's Day
Independence Day
Labor Day
Veteran's Day
Thanksgiving Day
Christmas Day

Double time and one half the regular rate for work on the following holiday(s).

Martin Luther King Jr. Day

President's Day

Memorial Day

Columbus Day

Paid Holidays

New Year's Day
Martin Luther King Jr. Day
President's Day
Memorial Day
Independence Day
Labor Day
Columbus Day
Veteran's Day
Thanksgiving Day
Christmas Day

(Local #638-B)

STONE MASON - SETTER

Stone Mason - Setter

(Assisted by Derrickperson and Rigger)

Effective Period: 7/1/2022 - 6/30/2023

Wage Rate per Hour: \$57.16

Supplemental Benefit Rate per Hour: \$50.17

Overtime

Time and one half the regular rate after a 7 hour day. Time and one half the regular rate for Saturday. Double time the regular rate for Sunday.

Overtime Holidays

Double time the regular rate for work on the following holiday(s).
New Year's Day
Washington's Birthday
Good Friday
Memorial Day
Independence Day
Labor Day
Thanksgiving Day
Christmas Day

Paid Holidays

1/2 day on Christmas Eve if work is performed in the A.M.

Shift Rates

For all work outside the regular workday (8:00 A.M. to 3:30 P.M. Monday through Friday), the pay shall be straight time plus a ten percent (10%) differential.

(Bricklayers District Council)

TAPER

Drywall Taper

Effective Period: 7/1/2022 - 6/30/2023

Wage Rate per Hour: \$48.47

Supplemental Benefit Rate per Hour: \$30.01

Overtime

Time and one half the regular rate after a 7 hour day.

PUBLISH DATE: 7/1/2022 EFFECTIVE PERIOD: JULY 1, 2022 THROUGH JUNE 30, 2023 Page 82 of 90

Time and one half the regular rate for Saturday. Time and one half the regular rate for Sunday.

Overtime Holidays

Time and one half the regular rate for work on the following holiday(s).

New Year's Day

Martin Luther King Jr. Day

President's Day

Good Friday

Memorial Day

Independence Day

Labor Day

Columbus Day

Thanksgiving Day

Christmas Day

Paid Holidays

Any worker who reports to work on Christmas Eve or New Year's Eve pursuant to his employer's instruction shall be entitled to three (3) hours afternoon pay without working.

(Local #1974)

TELECOMMUNICATION WORKER

(Install/maintain/repair telecommunications cables carrying data, video, and/or voice except for installation on building construction/alteration/renovation projects.)

Telecommunication Worker

Effective Period: 7/1/2022 - 6/30/2023

Wage Rate per Hour: \$47.03

Supplemental Benefit Rate per Hour: \$23.15

Supplemental Note: The above rate applies for Manhattan, Bronx, Brooklyn, Queens. \$22.84 for Staten Island

only.

Overtime

Time and one half the regular rate after an 8 hour day. Time and one half the regular rate for Saturday.

Time and one half the regular rate for Sunday.

Overtime Holidays

Time and one half the regular rate for work on the following holiday(s). New Year's Day

New Year's Day Lincoln's Birthday Washington's Birthday

PUBLISH DATE: 7/1/2022 EFFECTIVE PERIOD: JULY 1, 2022 THROUGH JUNE 30, 2023 Page 83 of 90

Memorial Day Independence Day Labor Day Columbus Day Election Day Veteran's Day Thanksgiving Day Christmas Day

Paid Holidays

New Year's Day
Lincoln's Birthday
Washington's Birthday
Memorial Day
Independence Day
Labor Day
Columbus Day
Election Day
Veteran's Day
Thanksgiving Day
Christmas Day

Employees have the option of observing either Martin Luther King's Birthday or the day after Thanksgiving instead of Lincoln's Birthday

Shift Rates

For any workday that starts before 8A.M. or ends after 6P.M. there is a 10% differential for the applicable worker's hourly rate.

Vacation

| After 6 months | one week. |
|---|-------------|
| After 12 months but less than 7 years | two weeks. |
| After 7 or more but less than 15 years | |
| After 15 years or more but less than 25 years | four weeks. |

(C.W.A.)

TILE FINISHER

Tile Finisher

Effective Period: 7/1/2022 - 6/30/2023

Wage Rate per Hour: \$44.40

Supplemental Benefit Rate per Hour: \$35.56

Overtime

Time and one half the regular rate after a 7 hour day. Time and one half the regular rate for Saturday. Double time the regular rate for Sunday.

PUBLISH DATE: 7/1/2022 EFFECTIVE PERIOD: JULY 1, 2022 THROUGH JUNE 30, 2023 Page 84 of 90

Overtime Holidays

Double time the regular rate for work on the following holiday(s).

New Year's Day

President's Day

Good Friday

Memorial Day

Independence Day

Labor Day

Columbus Day

Veteran's Day

Thanksgiving Day

Day after Thanksgiving

Christmas Day

Paid Holidays

None

Shift Rates

Off shift work day (work performed outside the regular 8:00 A.M. to 3:30 P.M. workday): shift differential of one and one quarter (11/4) times the regular straight time rate of pay for the seven hours of actual off-shift work.

(Local #7)

TILE LAYER - SETTER

Tile Layer - Setter

Effective Period: 7/1/2022 - 6/30/2023

Wage Rate per Hour: \$57.41

Supplemental Benefit Rate per Hour: \$40.11

Overtime

Time and one half the regular rate after a 7 hour day. Time and one half the regular rate for Saturday. Double time the regular rate for Sunday.

Overtime Holidays

Double time the regular rate for work on the following holiday(s).

New Year's Day

President's Day

Good Friday

Memorial Day

Independence Day

Labor Day

Columbus Day

Veteran's Day

PUBLISH DATE: 7/1/2022 EFFECTIVE PERIOD: JULY 1, 2022 THROUGH JUNE 30, 2023 Page 85 of 90

Thanksgiving Day Day after Thanksgiving Christmas Day

Shift Rates

Off shift work day (work performed outside the regular 8:00 A.M. to 3:30 P.M. workday): shift differential of one and one quarter (11/4) times the regular straight time rate of pay for the seven hours of actual off-shift work.

(Local #7)

TIMBERPERSON

Timberperson

Effective Period: 7/1/2022 - 6/30/2023

Wage Rate per Hour: \$53.05

Supplemental Benefit Rate per Hour: \$53.94

Overtime

Time and one half the regular rate after an 8 hour day.

Time and one half the regular rate for Saturday.

Double time the regular rate for Sunday.

Saturday may be used as a make-up day at straight time when a day is lost during that week to inclement weather.

Overtime Holidays

Double time the regular rate for work on the following holiday(s).

New Year's Day

President's Day

Memorial Day

Independence Day

Labor Dav

Columbus Day

Presidential Election Day

Thanksgiving Day

Christmas Day

Paid Holidays

None

Shift Rates

Off shift work commencing between 5:00 P.M. and 11:00 P.M. shall work eight and one half hours allowing for one half hour for lunch. The wage rate shall be 113% of the straight time hourly wage rate. Benefits for off-shift work shall be paid at the straight time rate.

(Local #1536)

PUBLISH DATE: 7/1/2022 EFFECTIVE PERIOD: JULY 1, 2022 THROUGH JUNE 30, 2023 Page 86 of 90

TUNNEL WORKER

Blasters, Mucking Machine Operators (Compressed Air Rates)

Effective Period: 7/1/2022 - 6/30/2023

Wage Rate per Hour: \$68.58

Supplemental Benefit Rate per Hour: \$60.19

<u>Tunnel Workers (Compressed Air Rates)</u>

Includes shield driven liner plate portions or solidification portions work (8 hour shift) during excavation phase.

Effective Period: 7/1/2022 - 6/30/2023

Wage Rate per Hour: \$66.14

Supplemental Benefit Rate per Hour: \$58.29

<u>Top Nipper (Compressed Air Rates)</u>

Effective Period: 7/1/2022 - 6/30/2023

Wage Rate per Hour: \$65.04

Supplemental Benefit Rate per Hour: \$57.14

<u>Outside Lock Tender, Outside Gauge Tender, Muck Lock Tender (Compressed Air Rates)</u>

Effective Period: 7/1/2022 - 6/30/2023

Wage Rate per Hour: \$63.74

Supplemental Benefit Rate per Hour: \$56.20

Bottom Bell & Top Bell Signal Person: Shaft Person (Compressed Air Rates)

Effective Period: 7/1/2022 - 6/30/2023

Wage Rate per Hour: \$63.74

Supplemental Benefit Rate per Hour: \$56.20

Changehouse Attendant: Powder Watchperson (Compressed Air Rates)

Effective Period: 7/1/2022 - 6/30/2023

Wage Rate per Hour: \$56.04

Supplemental Benefit Rate per Hour: \$52.83

<u>Blasters (Free Air Rates)</u>

PUBLISH DATE: 7/1/2022 EFFECTIVE PERIOD: JULY 1, 2022 THROUGH JUNE 30, 2023 Page 87 of 90

Effective Period: 7/1/2022 - 6/30/2023

Wage Rate per Hour: \$65.41

Supplemental Benefit Rate per Hour: \$57.80

Tunnel Workers (Free Air Rates)

Effective Period: 7/1/2022 - 6/30/2023

Wage Rate per Hour: \$62.58

Supplemental Benefit Rate per Hour: \$55.38

All Others (Free Air Rates)

Effective Period: 7/1/2022 - 6/30/2023

Wage Rate per Hour: \$57.84

Supplemental Benefit Rate per Hour: \$51.26

Microtunneling (Free Air Rates)

Effective Period: 7/1/2022 - 6/30/2023

Wage Rate per Hour: \$50.06

Supplemental Benefit Rate per Hour: \$44.30

Overtime Description

For work performed during excavation and primary concrete tunnel lining phases - Double time the regular rate after an 8 hour day and Saturday, Sunday and on the following holiday(s) listed below.

For Repair-Maintenance Work on Existing Equipment and Facilities - Time and one half the regular rate after a 7 hour day, Saturday, Sunday and double time the regular rate for work on the following holiday(s) listed below. For Small-Bore Micro Tunneling Machines - Time and one-half the regular rate shall be paid for all overtime. For work not listed above - Time and one half the regular rate after an 8 hour day and Saturday and double time the regular rate on Sunday and on the following holiday(s) listed below.

Paid Holidays

New Year's Day
Lincoln's Birthday
President's Day
Memorial Day
Independence Day
Labor Day
Columbus Day
Election Day
Veteran's Day
Thanksgiving Day
Christmas Day

(Local #147)

UTILITY LOCATOR

(Locate & mark underground utilities for street excavation.)

Utility Locator (Year 7 and above)

Effective Period: 7/1/2022 - 6/30/2023

Wage Rate per Hour: \$31.56

Supplemental Benefit Rate per Hour: \$1.43

Utility Locator (Year 5 - 6)

Effective Period: 7/1/2022 - 6/30/2023

Wage Rate per Hour: \$22.85

Supplemental Benefit Rate per Hour: \$1.43

Utility Locator (Year 4)

Effective Period: 7/1/2022 - 6/30/2023

Wage Rate per Hour: \$21.54

Supplemental Benefit Rate per Hour: \$1.43

Utility Locator (Year 3)

Effective Period: 7/1/2022 - 6/30/2023

Wage Rate per Hour: \$20.30

Supplemental Benefit Rate per Hour: \$1.43

Utility Locator (Year 2)

Effective Period: 7/1/2022 - 6/30/2023

Wage Rate per Hour: \$19.13

Supplemental Benefit Rate per Hour: \$1.43

Utility Locator (Year 1)

Effective Period: 7/1/2022 - 6/30/2023

Wage Rate per Hour: \$18.04

Supplemental Benefit Rate per Hour: \$1.43

Utility Locator (Up to 1 year)

Effective Period: 7/1/2022 - 6/30/2023

Wage Rate per Hour: \$17.00

Supplemental Benefit Rate per Hour: \$1.43

Supplemental Note: No benefits for the first 90 days of employment.

PUBLISH DATE: 7/1/2022 EFFECTIVE PERIOD: JULY 1, 2022 THROUGH JUNE 30, 2023 Page 89 of 90

Overtime

Time and one half the regular rate for work on the following holiday(s). Time and one half the regular hourly rate after 40 straight time hours in any work week.

Paid Holidays

New Year's Day **Memorial Day Independence Day** Thanksgiving Day **Christmas Day**

Shift Rates

10% shift differential to employees working any shift starting between noon and 5 AM.

Vacation

For up to 1 year 0 hours For year 1 - 2 48 hours per year For year 3 - 9 96 hours per year For year 10 or more

144 hours per year

Sick Days:

For up to 1 year employee receives 40 hours paid sick leave.

For year 1 employee earns 2 hours of paid sick leave for every 100 overtime hours worked.

For year 2 - 9 years employee earns 4 hours of paid sick leave for every 100 overtime hours worked.

For year 10 or more employee earns 6 hours of paid sick leave for every 100 overtime hours worked.

(C.W.A.)

WELDER

TO BE PAID AT THE RATE OF THE JOURNEYPERSON IN THE TRADE PERFORMING THE WORK.

PUBLISH DATE: 7/1/2022 EFFECTIVE PERIOD: JULY 1, 2022 THROUGH JUNE 30, 2023 Page 90 of 90

OFFICE OF THE COMPTROLLER

CITY OF NEW YORK

CONSTRUCTION APPRENTICE PREVAILING WAGE SCHEDULE

Pursuant to Labor Law § 220 (3-e), only apprentices who are individually registered in a bona fide program to which the employer contractor is a participant and registered with the New York State Department of Labor, may be paid at the apprentice rates in this schedule. Apprentices who are not so registered must be paid as journey persons in accordance with the trade classification of the work they actually performed.

Apprentice ratios are established to ensure the proper safety, training and supervision of apprentices. A ratio establishes the number of journey workers required for each apprentice in a program and on a job site. Ratios are interpreted as follows: in the case of a 1:1, 1:4 ratio, there must be one journey worker for the first apprentice, and four additional journey workers for each subsequent apprentice.

TABLE OF CONTENTS

| CLASSIFICATION | <u>PAGE</u> |
|--|-------------|
| BOILERMAKER | 3 |
| BRICKLAYER | 4 |
| CARPENTER | 5 |
| CARPENTER - HIGH RISE CONCRETE FORMS | 5 |
| CEMENT AND CONCRETE WORKER | 6 |
| CEMENT MASON | 7 |
| DERRICKPERSON & RIGGER (STONE) | 7 |
| DOCKBUILDER/PILE DRIVER | 8 |
| ELECTRICIAN | 9 |
| ELEVATOR CONSTRUCTOR | 10 |
| ELEVATOR REPAIR & MAINTENANCE | |
| ENGINEER | 12 |
| ENGINEER - OPERATING | 13 |
| FLOOR COVERER | 14 |
| GLAZIER | |
| HAZARDOUS MATERIAL HANDLER | 15 |
| HEAT & FROST INSULATOR | 16 |
| HOUSE WRECKER | |
| IRON WORKER - ORNAMENTAL | |
| IRON WORKER - STRUCTURAL | |
| LABORER (FOUNDATION, CONCRETE, EXCAVATING, STREET PIPE LAYER & COMMON) | |
| MARBLE MECHANICS | |
| MASON TENDER | |
| MASON TENDER (INTERIOR DEMOLITION WORKER) | |
| METALLIC LATHER | |
| MILLWRIGHT | |
| PAINTER | |
| PAINTER - LINE STRIPING (ROADWAY) | |
| PAINTER - METAL POLISHER | |
| PAINTER - STRUCTURAL STEEL | |
| PAVER AND ROADBUILDER | |
| PLASTERER | |
| PLASTERER - TENDER | |
| PLUMBER | _ |
| - , - , - , - , - , - , - , - , - , - , | 29 |
| ROOFER | |
| SHEET METAL WORKER | |
| SIGN ERECTOR | |
| STEAMFITTER | |
| STEAMFITTER - REFRIGERATION & AIR CONDITIONER | |
| STONE MASON - SETTER | |
| TAPER | |
| TILE LAYER - SETTER | |
| TIMREDDEDSON | 32 |

BOILERMAKER

(Ratio of Apprentice to Journeyperson: 1 to 1, 1 to 3)

Boilermaker (First Year)

Effective Period: 7/1/2022 - 6/30/2023

Wage Rate Per Hour: 65% of Journeyperson's rate Supplemental Benefit Rate Per Hour: \$33.57

Boilermaker (Second Year: 1st Six Months)

Effective Period: 7/1/2022 - 6/30/2023

Wage Rate Per Hour: 70% of Journeyperson's rate Supplemental Benefit Rate Per Hour: \$35.54

Boilermaker (Second Year: 2nd Six Months)

Effective Period: 7/1/2022 - 6/30/2023

Wage Rate Per Hour: 75% of Journeyperson's rate Supplemental Benefit Rate Per Hour: \$37.51

Boilermaker (Third Year: 1st Six Months)

Effective Period: 7/1/2022 - 6/30/2023

Wage Rate Per Hour: 80% of Journeyperson's rate Supplemental Benefit Rate Per Hour: \$39.48

Boilermaker (Third Year: 2nd Six Months)

Effective Period: 7/1/2022 - 6/30/2023

Wage Rate Per Hour: 85% of Journeyperson's rate Supplemental Benefit Rate Per Hour: \$41.45

Boilermaker (Fourth Year: 1st Six Months)

Effective Period: 7/1/2022 - 6/30/2023

Wage Rate Per Hour: 90% of Journeyperson's rate Supplemental Benefit Rate Per Hour: \$43.42

Boilermaker (Fourth Year: 2nd Six Months)

Effective Period: 7/1/2022 - 6/30/2023

Wage Rate Per Hour: 95% of Journeyperson's rate Supplemental Benefit Rate Per Hour: \$45.39

(Local #5)

PUBLISH DATE: 7/1/2022 EFFECTIVE PERIOD: JULY 1, 2022 THROUGH JUNE 30, 2023 Page 3 of 38

BRICKLAYER

(Ratio of Apprentice to Journeyperson: 1 to 1, 1 to 4)

Bricklayer (First 750 Hours)

Effective Period: 7/1/2022 - 6/30/2023

Wage Rate Per Hour: 50% of Journeyperson's rate Supplemental Benefit Rate Per Hour: \$23.85

Bricklayer (Second 750 Hours)

Effective Period: 7/1/2022 - 6/30/2023

Wage Rate Per Hour: 60% of Journeyperson's rate Supplemental Benefit Rate Per Hour: \$23.85

Bricklayer (Third 750 Hours)

Effective Period: 7/1/2022 - 6/30/2023

Wage Rate Per Hour: 70% of Journeyperson's rate Supplemental Benefit Rate Per Hour: \$23.85

Bricklayer (Fourth 750 Hours)

Effective Period: 7/1/2022 - 6/30/2023

Wage Rate Per Hour: 80% of Journeyperson's rate Supplemental Benefit Rate Per Hour: \$23.85

Bricklayer (Fifth 750 Hours)

Effective Period: 7/1/2022 - 6/30/2023

Wage Rate Per Hour: 90% of Journeyperson's rate Supplemental Benefit Rate Per Hour: \$23.85

Bricklayer (Sixth 750 Hours)

Effective Period: 7/1/2022 - 6/30/2023

Wage Rate Per Hour: 95% of Journeyperson's rate Supplemental Benefit Rate Per Hour: \$23.85

(Bricklayer District Council)

CARPENTER

(Ratio of Apprentice to Journeyperson: 1 to 1, 1 to 4)

Carpenter (First Year)

Effective Period: 7/1/2022 - 6/30/2023

Wage Rate Per Hour For Building Apprentice: \$19.80

Supplemental Benefit Rate Per Hour For Building Apprentice: \$16.85

Wage Rate Per Hour For Heavy Apprentice: \$24.60

Supplemental Benefit Rate Per Hour For Heavy Apprentice: \$36.26

Carpenter (Second Year)

Effective Period: 7/1/2022 - 6/30/2023

Wage Rate Per Hour For Building Apprentice: \$22.80

Supplemental Benefit Rate Per Hour For Building Apprentice: \$18.35

Wage Rate Per Hour For Heavy Apprentice: \$30.20

Supplemental Benefit Rate Per Hour For Heavy Apprentice: \$36.26

Carpenter (Third Year)

Effective Period: 7/1/2022 - 6/30/2023

Wage Rate Per Hour For Building Apprentice: \$27.05

Supplemental Benefit Rate Per Hour For Building Apprentice: \$21.95

Wage Rate Per Hour For Heavy Apprentice: \$38.58

Supplemental Benefit Rate Per Hour For Heavy Apprentice: \$36.26

Carpenter (Fourth Year)

Effective Period: 7/1/2022 - 6/30/2023

Wage Rate Per Hour For Building Apprentice: \$34.93

Supplemental Benefit Rate Per Hour For Building Apprentice: \$23.95

Wage Rate Per Hour For Heavy Apprentice: \$46.97

Supplemental Benefit Rate Per Hour For Heavy Apprentice: \$36.26

(Carpenters District Council)

CARPENTER - HIGH RISE CONCRETE FORMS

(Ratio of Apprentice to Journeyperson: 1 to 1, 2 to 5)

PUBLISH DATE: 7/1/2022 EFFECTIVE PERIOD: JULY 1, 2022 THROUGH JUNE 30, 2023 Page 5 of 38

Carpenter - High Rise (First Year)

Effective Period: 7/1/2022 - 6/30/2023

Wage Rate per Hour: \$18.27

Supplemental Benefit Rate per Hour: \$16.55

Carpenter - High Rise (Second Year)

Effective Period: 7/1/2022 - 6/30/2023

Wage Rate per Hour: \$24.70

Supplemental Benefit Rate per Hour: \$17.68

Carpenter - High Rise (Third Year)

Effective Period: 7/1/2022 - 6/30/2023

Wage Rate per Hour: \$31.28

Supplemental Benefit Rate per Hour: \$17.81

Carpenter - High Rise (Fourth Year)

Effective Period: 7/1/2022 - 6/30/2023

Wage Rate per Hour: \$38.90

Supplemental Benefit Rate per Hour: \$17.96

(Carpenters District Council)

CEMENT AND CONCRETE WORKER

(Ratio of Apprentice to Journeyperson: 1 to 1, 1 to 3)

Cement & Concrete Worker (First 1333 hours)

Effective Period: 7/1/2022 - 6/30/2023

Wage Rate Per Hour: 53% of Journeyperson's rate Supplemental Benefit Rate Per Hour: \$14.79

Cement & Concrete Worker (Second 1333 hours)

Effective Period: 7/1/2022 - 6/30/2023

Wage Rate Per Hour: 69% of Journeyperson's rate Supplemental Benefit Rate Per Hour: \$19.72

Cement & Concrete Worker (Last 1334 hours)

PUBLISH DATE: 7/1/2022 EFFECTIVE PERIOD: JULY 1, 2022 THROUGH JUNE 30, 2023 Page 6 of 38

Effective Period: 7/1/2022 - 6/30/2023

Wage Rate Per Hour: 85% of Journeyperson's rate Supplemental Benefit Rate Per Hour: \$21.30

(Cement Concrete Workers District Council)

CEMENT MASON

(Ratio of Apprentice to Journeyperson: 1 to 1, 1 to 4)

Cement Mason (First Year)

Effective Period: 7/1/2022 - 6/30/2023

Wage Rate per Hour: \$19.92

Supplemental Benefit Rate per Hour: \$15.61

Cement Mason (Second Year)

Effective Period: 7/1/2022 - 6/30/2023

Wage Rate per Hour: \$24.82

Supplemental Benefit Rate per Hour: \$15.91

<u>Cement Mason (Third Year)</u>

Effective Period: 7/1/2022 - 6/30/2023

Wage Rate per Hour: \$30.22

Supplemental Benefit Rate per Hour: \$16.02

(Local #780)

DERRICKPERSON & RIGGER (STONE)

(Ratio of Apprentice to Journeyperson: 1 to 1, 1 to 4)

<u>Derrickperson & Rigger (stone) - First Year</u>

Effective Period: 7/1/2022 - 6/30/2023

Wage Rate Per Hour: 50% of Journeyperson's rate

Supplemental Benefit Rate Per Hour: 50% of Journeyperson's rate

PUBLISH DATE: 7/1/2022 EFFECTIVE PERIOD: JULY 1, 2022 THROUGH JUNE 30, 2023 Page 7 of 38

<u>Derrickperson & Rigger (stone) - Second Year: 1st Six Months</u>

Effective Period: 7/1/2022 - 6/30/2023

Wage Rate Per Hour: 70% of Journeyperson's rate

Supplemental Benefit Rate Per Hour: 75% of Journeyperson's rate

Derrickperson & Rigger (stone) - Second Year: 2nd Six Months

Effective Period: 7/1/2022 - 6/30/2023

Wage Rate Per Hour: 80% of Journeyperson's rate

Supplemental Benefit Rate Per Hour: 75% of Journeyperson's rate

Derrickperson & Rigger (stone) - Third Year

Effective Period: 7/1/2022 - 6/30/2023

Wage Rate Per Hour: 90% of Journeyperson's rate

Supplemental Benefit Rate Per Hour: 75% of Journeyperson's rate

(Local #197)

DOCKBUILDER/PILE DRIVER

(Ratio of Apprentice to Journeyperson: 1 to 1, 1 to 6)

Dockbuilder/Pile Driver (First Year)

Effective Period: 7/1/2022 - 6/30/2023

Wage Rate Per Hour: \$24.60

Supplemental Benefit Rate Per Hour: \$36.26

<u>Dockbuilder/Pile Driver (Second Year)</u>

Effective Period: 7/1/2022 - 6/30/2023

Wage Rate Per Hour: \$30.20

Supplemental Benefit Rate Per Hour: \$36.26

Dockbuilder/Pile Driver (Third Year)

Effective Period: 7/1/2022 - 6/30/2023

Wage Rate Per Hour: \$38.58

Supplemental Benefit Rate Per Hour: \$36.26

Dockbuilder/Pile Driver (Fourth Year)

Effective Period: 7/1/2022 - 6/30/2023

Wage Rate Per Hour: \$46.97

PUBLISH DATE: 7/1/2022 EFFECTIVE PERIOD: JULY 1, 2022 THROUGH JUNE 30, 2023 Page 8 of 38

Supplemental Benefit Rate Per Hour: \$36.26

(Carpenters District Council)

ELECTRICIAN

(Ratio of Apprentice to Journeyperson: 1 to 1, 1 to 3)

Electrician (First Term: 0-6 Months)

Effective Period: 7/1/2022 - 6/30/2023

Wage Rate per Hour: \$18.00

Supplemental Benefit Rate per Hour: \$15.68
Overtime Supplemental Rate Per Hour: \$16.88

Electrician (First Term: 7-12 Months)

Effective Period: 7/1/2022 - 6/30/2023

Wage Rate per Hour: \$18.50

Supplemental Benefit Rate per Hour: \$15.94 Overtime Supplemental Rate Per Hour: \$17.17

Electrician (Second Term: 0-6 Months)

Effective Period: 7/1/2022 - 6/30/2023

Wage Rate per Hour: \$19.50

Supplemental Benefit Rate per Hour: \$16.47 Overtime Supplemental Rate Per Hour: \$17.76

Electrician (Second Term: 7-12 Months)

Effective Period: 7/1/2022 - 6/30/2023

Wage Rate per Hour: \$20.50

Supplemental Benefit Rate per Hour: \$16.99 Overtime Supplemental Rate Per Hour: \$18.35

Electrician (Third Term: 0-6 Months)

Effective Period: 7/1/2022 - 6/30/2023

Wage Rate per Hour: \$21.50

Supplemental Benefit Rate per Hour: \$17.52
Overtime Supplemental Rate Per Hour: \$18.94

PUBLISH DATE: 7/1/2022 EFFECTIVE PERIOD: JULY 1, 2022 THROUGH JUNE 30, 2023 Page 9 of 38

Electrician (Third Term: 7-12 Months)

Effective Period: 7/1/2022 - 6/30/2023

Wage Rate per Hour: \$22.50

Supplemental Benefit Rate per Hour: \$18.04
Overtime Supplemental Rate Per Hour: \$19.53

Electrician (Fourth Term: 0-6 Months)

Effective Period: 7/1/2022 - 6/30/2023

Wage Rate per Hour: \$23.50

Supplemental Benefit Rate per Hour: \$18.56
Overtime Supplemental Rate Per Hour: \$20.12

Electrician (Fourth Term: 7-12 Months)

Effective Period: 7/1/2022 - 6/30/2023

Wage Rate per Hour: \$25.50

Supplemental Benefit Rate per Hour: \$19.61
Overtime Supplemental Rate Per Hour: \$21.30

Electrician (Fifth Term: 0-12 Months)

Effective Period: 7/1/2022 - 6/30/2023

Wage Rate per Hour: \$26.75

Supplemental Benefit Rate per Hour: \$22.88 Overtime Supplemental Rate Per Hour: \$24.57

Electrician (Fifth Term: 13-18 Months)

Effective Period: 7/1/2022 - 6/30/2023

Wage Rate per Hour: \$31.25

Supplemental Benefit Rate per Hour: \$25.30 Overtime Supplemental Rate Per Hour: \$27.28

Overtime Description

Overtime Wage paid at time and one half the regular rate

(Local #3)

ELEVATOR CONSTRUCTOR

(Ratio of Apprentice to Journeyperson: 1 to 1, 1 to 2)

PUBLISH DATE: 7/1/2022 EFFECTIVE PERIOD: JULY 1, 2022 THROUGH JUNE 30, 2023 Page 10 of 38

Elevator (Constructor) - First Year

Effective Period: 7/1/2022 - 3/16/2023

Wage Rate Per Hour: 50% of Journeyperson's rate

Supplemental Rate Per Hour: \$33.38

Effective Period: 3/17/2023 - 6/30/2023

Wage Rate Per Hour: 50% of Journeyperson's rate

Supplemental Rate Per Hour: \$34.64

Elevator (Constructor) - Second Year

Effective Period: 7/1/2022 - 3/16/2023

Wage Rate Per Hour: 55% of Journeyperson's rate

Supplemental Rate Per Hour: \$33.96

Effective Period: 3/17/2023 - 6/30/2023

Wage Rate Per Hour: 55% of Journeyperson's rate

Supplemental Rate Per Hour: \$35.24

Elevator (Constructor) - Third Year

Effective Period: 7/1/2022 - 3/16/2023

Wage Rate Per Hour: 65% of Journeyperson's rate

Supplemental Rate Per Hour: \$35.10

Effective Period: 3/17/2023 - 6/30/2023

Wage Rate Per Hour: 65% of Journeyperson's rate

Supplemental Rate Per Hour: \$36.43

Elevator (Constructor) - Fourth Year

Effective Period: 7/1/2022 - 3/16/2023

Wage Rate Per Hour: 75% of Journeyperson's rate

Supplemental Rate Per Hour: \$36.24

Effective Period: 3/17/2023 - 6/30/2023

Wage Rate Per Hour: 75% of Journeyperson's rate

Supplemental Rate Per Hour: \$37.63

(Local #1)

ELEVATOR REPAIR & MAINTENANCE

(Ratio of Apprentice to Journeyperson: 1 to 1, 1 to 2)

PUBLISH DATE: 7/1/2022 EFFECTIVE PERIOD: JULY 1, 2022 THROUGH JUNE 30, 2023 Page 11 of 38

Elevator Service/Modernization Mechanic (First Year)

Effective Period: 7/1/2022 - 3/16/2023

Wage Rate Per Hour: 50% of Journeyperson's rate

Supplemental Benefit Per Hour: \$33.33

Effective Period: 3/17/2023 - 6/30/2023

Wage Rate Per Hour: 50% of Journeyperson's rate

Supplemental Benefit Per Hour: \$34.59

Elevator Service/Modernization Mechanic (Second Year)

Effective Period: 7/1/2022 - 3/16/2023

Wage Rate Per Hour: 55% of Journeyperson's rate

Supplemental Benefit Per Hour: \$33.90

Effective Period: 3/17/2023 - 6/30/2023

Wage Rate Per Hour: 55% of Journeyperson's rate

Supplemental Benefit Per Hour: \$35.18

Elevator Service/Modernization Mechanic (Third Year)

Effective Period: 7/1/2022 - 3/16/2023

Wage Rate Per Hour: 65% of Journeyperson's rate

Supplemental Benefit Per Hour: \$35.03

Effective Period: 3/17/2023 - 6/30/2023

Wage Rate Per Hour: 65% of Journeyperson's rate

Supplemental Benefit Per Hour: \$36.37

Elevator Service/Modernization Mechanic (Fourth Year)

Effective Period: 7/1/2022 - 3/16/2023

Wage Rate Per Hour: 75% of Journeyperson's rate

Supplemental Benefit Per Hour: \$36.17

Effective Period: 3/17/2023 - 6/30/2023

Wage Rate Per Hour: 75% of Journeyperson's rate

Supplemental Benefit Per Hour: \$37.55

(Local #1)

ENGINEER

(Ratio of Apprentice to Journeyperson: 1 to 1, 1 to 5)

Engineer - First Year

PUBLISH DATE: 7/1/2022 EFFECTIVE PERIOD: JULY 1, 2022 THROUGH JUNE 30, 2023 Page 12 of 38

Effective Period: 7/1/2022 - 6/30/2023

Wage Rate per Hour: \$27.47

Supplemental Benefit Rate per Hour: \$30.97

Engineer - Second Year

Effective Period: 7/1/2022 - 6/30/2023

Wage Rate per Hour: \$34.34

Supplemental Benefit Rate per Hour: \$30.97

Engineer - Third Year

Effective Period: 7/1/2022 - 6/30/2023

Wage Rate per Hour: \$37.77

Supplemental Benefit Rate per Hour: \$30.97

Engineer - Fourth Year

Effective Period: 7/1/2022 - 6/30/2023

Wage Rate per Hour: \$41.21

Supplemental Benefit Rate per Hour: \$30.97

(Local #15)

ENGINEER - OPERATING

(Ratio of Apprentice to Journeyperson: 1 to 1, 1 to 5)

Operating Engineer - First Year

Effective Period: 7/1/2022 - 6/30/2023

Wage Rate Per Hour: 40% of Operating Engineer - Road & Heavy Construction V's Rate

Supplemental Benefit Per Hour: \$24.80

Operating Engineer - Second Year

Effective Period: 7/1/2022 - 6/30/2023

Wage Rate Per Hour: 50% of Operating Engineer - Road & Heavy Construction V's Rate

Supplemental Benefit Per Hour: \$24.80

Operating Engineer - Third Year

Effective Period: 7/1/2022 - 6/30/2023

Wage Rate Per Hour: 60% of Operating Engineer - Road & Heavy Construction V's Rate

PUBLISH DATE: 7/1/2022 EFFECTIVE PERIOD: JULY 1, 2022 THROUGH JUNE 30, 2023 Page 13 of 38

Supplemental Benefit Per Hour: \$24.80

(Local #14)

FLOOR COVERER

(Ratio of Apprentice to Journeyperson: 1 to 1, 1 to 4)

Floor Coverer (First Year)

Effective Period: 7/1/2022 - 6/30/2023

Wage Rate per Hour: \$24.80

Supplemental Benefit Rate per Hour: \$16.83

Floor Coverer (Second Year)

Effective Period: 7/1/2022 - 6/30/2023

Wage Rate per Hour: \$27.80

Supplemental Benefit Rate per Hour: \$18.33

Floor Coverer (Third Year)

Effective Period: 7/1/2022 - 6/30/2023

Wage Rate per Hour: \$32.05

Supplemental Benefit Rate per Hour: \$21.93

Floor Coverer (Fourth Year)

Effective Period: 7/1/2022 - 6/30/2023

Wage Rate per Hour: \$39.93

Supplemental Benefit Rate per Hour: \$23.93

(Carpenters District Council)

GLAZIER

(Ratio of Apprentice to Journeyperson: 1 to 1, 1 to 3)

Glazier (First Year)

PUBLISH DATE: 7/1/2022 EFFECTIVE PERIOD: JULY 1, 2022 THROUGH JUNE 30, 2023 Page 14 of 38

Effective Period: 7/1/2022 - 6/30/2023

Wage and Supplemental Rate Per Hour: 40% of Journeyperson's rate

Glazier (Second Year)

Effective Period: 7/1/2022 - 6/30/2023

Wage and Supplemental Rate Per Hour: 50% of Journeyperson's rate

Glazier (Third Year)

Effective Period: 7/1/2022 - 6/30/2023

Wage and Supplemental Rate Per Hour: 60% of Journeyperson's rate

Glazier (Fourth Year)

Effective Period: 7/1/2022 - 6/30/2023

Wage and Supplemental Rate Per Hour: 80% of Journeyperson's rate

(Local #1281)

HAZARDOUS MATERIAL HANDLER

(Ratio of Apprentice Journeyperson: 1 to 1, 1 to 3)

Handler (First 1000 Hours)

Effective Period: 7/1/2022 - 7/3/2022 Wage Rate per Hour: \$20.00

Supplemental Benefit Rate per Hour: \$14.25

Effective Period: 7/4/2022 - 6/30/2023

Wage Rate per Hour: \$20.00

Supplemental Benefit Rate per Hour: \$14.75

Handler (Second 1000 Hours)

Effective Period: 7/1/2022 - 7/3/2022

Wage Rate per Hour: \$21.00

Supplemental Benefit Rate per Hour: \$14.25

Effective Period: 7/4/2022 - 6/30/2023

Wage Rate per Hour: \$21.00

Supplemental Benefit Rate per Hour: \$14.75

PUBLISH DATE: 7/1/2022 EFFECTIVE PERIOD: JULY 1, 2022 THROUGH JUNE 30, 2023 Page 15 of 38

Handler (Third 1000 Hours)

Effective Period: 7/1/2022 - 7/3/2022 Wage Rate per Hour: **\$24.00**

Supplemental Benefit Rate per Hour: \$14.25

Effective Period: 7/4/2022 - 6/30/2023

Wage Rate per Hour: \$24.00

Supplemental Benefit Rate per Hour: \$14.75

Handler (Fourth 1000 Hours)

Effective Period: 7/1/2022 - 7/3/2022 Wage Rate per Hour: **\$26.00**

Supplemental Benefit Rate per Hour: \$14.25

Effective Period: 7/4/2022 - 6/30/2023

Wage Rate per Hour: \$26.00

Supplemental Benefit Rate per Hour: \$14.75

(Local #78)

HEAT & FROST INSULATOR

(Ratio of Apprentice to Journeyperson: 1 to 1, 1 to 3)

Heat & Frost Insulator (First Year)

Effective Period: 7/1/2022 - 6/30/2023

Wage and Supplemental Rate Per Hour: 40% of Journeyperson's rate

Heat & Frost Insulator (Second Year)

Effective Period: 7/1/2022 - 6/30/2023

Wage and Supplemental Rate Per Hour: 50% of Journeyperson's rate

Heat & Frost Insulator (Third Year)

Effective Period: 7/1/2022 - 6/30/2023

Wage and Supplemental Rate Per Hour: 60% of Journeyperson's rate

Heat & Frost Insulator (Fourth Year)

Effective Period: 7/1/2022 - 6/30/2023

Wage and Supplemental Rate Per Hour: 70% of Journeyperson's rate

PUBLISH DATE: 7/1/2022 EFFECTIVE PERIOD: JULY 1, 2022 THROUGH JUNE 30, 2023 Page 16 of 38

(Local #12)

HOUSE WRECKER (TOTAL DEMOLITION)

(Ratio of Apprentice to Journeyperson: 1 to 1, 1 to 3)

House Wrecker - First Year

Effective Period: 7/1/2022 - 6/30/2023

Wage Rate per Hour: \$20.80

Supplemental Benefit Rate per Hour: \$10.67

House Wrecker - Second Year

Effective Period: 7/1/2022 - 6/30/2023

Wage Rate per Hour: \$22.75

Supplemental Benefit Rate per Hour: \$10.67

House Wrecker - Third Year

Effective Period: 7/1/2022 - 6/30/2023

Wage Rate per Hour: \$24.25

Supplemental Benefit Rate per Hour: \$10.67

House Wrecker - Fourth Year

Effective Period: 7/1/2022 - 6/30/2023

Wage Rate per Hour: \$26.75

Supplemental Benefit Rate per Hour: \$10.67

(Mason Tenders District Council)

IRON WORKER - ORNAMENTAL

(Ratio of Apprentice to Journeyperson: 1 to 1, 1 to 4)

Iron Worker (Ornamental) - First Year

PUBLISH DATE: 7/1/2022 EFFECTIVE PERIOD: JULY 1, 2022 THROUGH JUNE 30, 2023 Page 17 of 38

Effective Period: 7/1/2022 - 6/30/2023

Wage Rate per Hour: \$20.63

Supplemental Benefit Rate per Hour: \$17.61

<u>Iron Worker (Ornamental) - Second Year</u>

Effective Period: 7/1/2022 - 6/30/2023

Wage Rate per Hour: \$24.22

Supplemental Benefit Rate per Hour: \$18.86

<u>Iron Worker (Ornamental) - Third Year</u>

Effective Period: 7/1/2022 - 6/30/2023

Wage Rate per Hour: \$27.80

Supplemental Benefit Rate per Hour: \$20.12

Iron Worker (Ornamental) - Fourth Year

Effective Period: 7/1/2022 - 6/30/2023

Wage Rate per Hour: \$31.38

Supplemental Benefit Rate per Hour: \$21.38

(Local #580)

IRON WORKER - STRUCTURAL

(Ratio of Apprentice to Journeyperson: 1 to 1, 1 to 6)

Iron Worker (Structural) - 1st Six Months

Effective Period: 7/1/2022 - 6/30/2023

Wage Rate per Hour: \$28.97

Supplemental Benefit Rate per Hour: \$58.62

Iron Worker (Structural) - 7- 18 Months

Effective Period: 7/1/2022 - 6/30/2023

Wage Rate per Hour: \$29.57

Supplemental Benefit Rate per Hour: \$58.62

Iron Worker (Structural) - 19 - 36 months

Effective Period: 7/1/2022 - 6/30/2023

PUBLISH DATE: 7/1/2022 EFFECTIVE PERIOD: JULY 1, 2022 THROUGH JUNE 30, 2023 Page 18 of 38

Wage Rate per Hour: \$30.18

Supplemental Benefit Rate per Hour: \$58.62

(Local #40 and #361)

LABORER (FOUNDATION, CONCRETE, EXCAVATING, STREET PIPE LAYER & COMMON)

(Ratio Apprentice to Journeyperson: 1 to 1, 1 to 3)

<u>Laborer (Foundation, Concrete, Excavating, Street Pipe Layer & Common) - First</u> 1000 hours

Effective Period: 7/1/2022 - 6/30/2023

Wage Rate Per Hour: 50% of Journeyperson's rate

Supplemental Rate Per Hour: \$50.43

<u>Laborer (Foundation, Concrete, Excavating, Street Pipe Layer & Common) - Second 1000 hours</u>

Effective Period: 7/1/2022 - 6/30/2023

Wage Rate Per Hour: 60% of Journeyperson's rate

Supplemental Rate Per Hour: \$50.43

<u>Laborer (Foundation, Concrete, Excavating, Street Pipe Layer & Common) -</u> Third 1000 hours

Effective Period: 7/1/2022 - 6/30/2023

Wage Rate Per Hour: 75% of Journeyperson's rate

Supplemental Rate Per Hour: \$50.43

<u>Laborer (Foundation, Concrete, Excavating, Street Pipe Layer & Common) -</u> Fourth 1000 hours

Effective Period: 7/1/2022 - 6/30/2023

Wage Rate Per Hour: 90% of Journeyperson's rate

Supplemental Rate Per Hour: \$50.43

(Local #731)

PUBLISH DATE: 7/1/2022 EFFECTIVE PERIOD: JULY 1, 2022 THROUGH JUNE 30, 2023 Page 19 of 38

MARBLE MECHANICS

(Ratio of Apprentice to Journeyperson: 1 to 1, 1 to 4)

Cutters & Setters - First 750 Hours

Effective Period: 7/1/2022 - 6/30/2023

Wage and Supplemental Rate Per Hour: 40% of Journeyperson's rate

NO BENEFITS PAID DURING THE FIRST TWO MONTHS (PROBATIONARY PERIOD)

Cutters & Setters - Second 750 Hours

Effective Period: 7/1/2022 - 6/30/2023

Wage and Supplemental Rate Per Hour: 45% of Journeyperson's rate

Cutters & Setters - Third 750 Hours

Effective Period: 7/1/2022 - 6/30/2023

Wage and Supplemental Rate Per Hour: 50% of Journeyperson's rate

Cutters & Setters - Fourth 750 Hours

Effective Period: 7/1/2022 - 6/30/2023

Wage and Supplemental Rate Per Hour: 55% of Journeyperson's rate

Cutters & Setters - Fifth 750 Hours

Effective Period: 7/1/2022 - 6/30/2023

Wage and Supplemental Rate Per Hour: 60% of Journeyperson's rate

Cutters & Setters - Sixth 750 Hours

Effective Period: 7/1/2022 - 6/30/2023

Wage and Supplemental Rate Per Hour: 65% of Journeyperson's rate

Cutters & Setters - Seventh 750 Hours

Effective Period: 7/1/2022 - 6/30/2023

Wage and Supplemental Rate Per Hour: 70% of Journeyperson's rate

Cutters & Setters - Eighth 750 Hours

Effective Period: 7/1/2022 - 6/30/2023

Wage and Supplemental Rate Per Hour: 75% of Journeyperson's rate

<u>Cutters & Setters - Ninth 750 Hours</u>

Effective Period: 7/1/2022 - 6/30/2023

PUBLISH DATE: 7/1/2022 EFFECTIVE PERIOD: JULY 1, 2022 THROUGH JUNE 30, 2023 Page 20 of 38

Wage and Supplemental Rate Per Hour: 85% of Journeyperson's rate

Cutters & Setters - Tenth 750 Hours

Effective Period: 7/1/2022 - 6/30/2023

Wage and Supplemental Rate Per Hour: 95% of Journeyperson's rate

Polishers & Finishers - First 900 Hours

Effective Period: 7/1/2022 - 6/30/2023

Wage and Supplemental Rate Per Hour: 70% of Journeyperson's rate

NO BENEFITS PAID DURING THE FIRST TWO MONTHS (PROBATIONARY PERIOD)

Polishers & Finishers - Second 900 Hours

Effective Period: 7/1/2022 - 6/30/2023

Wage and Supplemental Rate Per Hour: 80% of Journeyperson's rate

Polishers & Finishers - Third 900 Hours

Effective Period: 7/1/2022 - 6/30/2023

Wage and Supplemental Rate Per Hour: 90% of Journeyperson's rate

(Local #7)

MASON TENDER

(Ratio of Apprentice to Journeyperson: 1 to 1, 1 to 3)

Mason Tender - First Year

Effective Period: 7/1/2022 - 6/30/2023

Wage Rate per Hour: \$20.95

Supplemental Benefit Rate per Hour: \$10.82

Mason Tender - Second Year

Effective Period: 7/1/2022 - 6/30/2023

Wage Rate per Hour: \$22.90

Supplemental Benefit Rate per Hour: \$10.82

Mason Tender - Third Year

Effective Period: 7/1/2022 - 6/30/2023

PUBLISH DATE: 7/1/2022 EFFECTIVE PERIOD: JULY 1, 2022 THROUGH JUNE 30, 2023 Page 21 of 38

Wage Rate per Hour: \$24.40

Supplemental Benefit Rate per Hour: \$10.82

Mason Tender - Fourth Year

Effective Period: 7/1/2022 - 6/30/2023

Wage Rate per Hour: \$26.90

Supplemental Benefit Rate per Hour: \$10.82

(Local #79)

MASON TENDER (INTERIOR DEMOLITION WORKER)

(Ratio of Apprentice to Journeyperson: 1 to 1, 1 to 3)

Mason Tender (Interior Demolition) - First Year

Effective Period: 7/1/2022 - 6/30/2023

Wage Rate per Hour: \$20.70

Supplemental Benefit Rate per Hour: \$10.82

Mason Tender (Interior Demolition) - Second Year

Effective Period: 7/1/2022 - 6/30/2023

Wage Rate per Hour: \$22.65

Supplemental Benefit Rate per Hour: \$10.82

Mason Tender (Interior Demolition) - Third Year

Effective Period: 7/1/2022 - 6/30/2023

Wage Rate per Hour: \$24.15

Supplemental Benefit Rate per Hour: \$10.82

Mason Tender (Interior Demolition) - Fourth Year

Effective Period: 7/1/2022 - 6/30/2023

Wage Rate per Hour: \$26.65

Supplemental Benefit Rate per Hour: \$10.82

(Local #79)

PUBLISH DATE: 7/1/2022 EFFECTIVE PERIOD: JULY 1, 2022 THROUGH JUNE 30, 2023 Page 22 of 38

METALLIC LATHER

(Ratio of Apprentice to Journeyperson: 1 to 1, 1 to 3)

Metallic Lather (First Year)

Effective Period: 7/1/2022 - 6/30/2023

Wage Rate per Hour: \$22.55

Supplemental Benefit Rate per Hour: \$17.87

Metallic Lather (Second Year)

Effective Period: 7/1/2022 - 6/30/2023

Wage Rate per Hour: \$23.60

Supplemental Benefit Rate per Hour: \$16.87

Metallic Lather (Third Year)

Effective Period: 7/1/2022 - 6/30/2023

Wage Rate per Hour: \$24.60

Supplemental Benefit Rate per Hour: \$15.92

Metallic Lather (Fourth Year)

Effective Period: 7/1/2022 - 6/30/2023

Wage Rate per Hour: \$37.18

Supplemental Benefit Rate per Hour: \$21.82

(Local #46)

MILLWRIGHT

(Ratio of Apprentice to Journeyperson: 1 to 1, 1 to 4)

Millwright (First Year)

Effective Period: 7/1/2022 - 6/30/2023

Wage Rate per Hour: \$31.24

Supplemental Benefit Rate per Hour: \$35.94

Millwright (Second Year)

PUBLISH DATE: 7/1/2022 EFFECTIVE PERIOD: JULY 1, 2022 THROUGH JUNE 30, 2023 Page 23 of 38

Effective Period: 7/1/2022 - 6/30/2023

Wage Rate per Hour: \$36.69

Supplemental Benefit Rate per Hour: \$39.64

Millwright (Third Year)

Effective Period: 7/1/2022 - 6/30/2023

Wage Rate per Hour: \$42.14

Supplemental Benefit Rate per Hour: \$43.99

Millwright (Fourth Year)

Effective Period: 7/1/2022 - 6/30/2023

Wage Rate per Hour: \$53.04

Supplemental Benefit Rate per Hour: \$50.75

(Local #740)

PAINTER

(Ratio of Apprentice to Journeyperson: 1 to 1, 1 to 3)

Painter - Brush & Roller - First Year

Effective Period: 7/1/2022 - 6/30/2023

Wage Rate per Hour: \$17.20

Supplemental Benefit Rate per Hour: \$17.42

Painter - Brush & Roller - Second Year

Effective Period: 7/1/2022 - 6/30/2023

Wage Rate per Hour: \$21.50

Supplemental Benefit Rate per Hour: \$22.41

Painter - Brush & Roller - Third Year

Effective Period: 7/1/2022 - 6/30/2023

Wage Rate per Hour: \$25.80

Supplemental Benefit Rate per Hour: \$26.46

Painter - Brush & Roller - Fourth Year

Effective Period: 7/1/2022 - 6/30/2023

PUBLISH DATE: 7/1/2022 EFFECTIVE PERIOD: JULY 1, 2022 THROUGH JUNE 30, 2023 Page 24 of 38

Wage Rate per Hour: \$34.40

Supplemental Benefit Rate per Hour: \$34.15

(District Council of Painters)

PAINTER - LINE STRIPING (ROADWAY)

(Ratio of Apprentice to Journeyperson: 1 to 1, 1 to 3)

Painter - Line Striping (Roadway) - First Year (Minimum 1000 hours)

Effective Period: 7/1/2022 - 6/30/2023

Wage Rate per Hour: \$30.36

Supplemental Benefit Rate per Hour: \$15.27

Painter - Line Striping (Roadway) - Second Year (Minimum 1000 hours)

Effective Period: 7/1/2022 - 6/30/2023

Wage Rate per Hour: \$32.00

Supplemental Benefit Rate per Hour: \$15.27

(Local #1010)

PAINTER - METAL POLISHER

(Ratio of Apprentice to Journeyperson: 1 to 1, 1 to 3)

Metal Polisher (First Year)

Effective Period: 7/1/2022 - 6/30/2023

Wage Rate per Hour: \$16.00

Supplemental Benefit Rate per Hour: \$7.96

New Construction - Wage Rate Per Hour: \$16.39

Scaffold Over 34 Feet - Wage Rate Per Hour: \$18.50

Metal Polisher (Second Year)

Effective Period: 7/1/2022 - 6/30/2023

Wage Rate per Hour: \$17.00

PUBLISH DATE: 7/1/2022 EFFECTIVE PERIOD: JULY 1, 2022 THROUGH JUNE 30, 2023 Page 25 of 38

Supplemental Benefit Rate per Hour: \$7.96

New Construction - Wage Rate Per Hour: \$17.44

Scaffold Over 34 Feet - Wage Rate Per Hour: \$19.50

Metal Polisher (Third Year)

Effective Period: 7/1/2022 - 6/30/2023

Wage Rate per Hour: \$18.00

Supplemental Benefit Rate per Hour: \$7.96

New Construction - Wage Rate Per Hour: \$18.54

Scaffold Over 34 Feet - Wage Rate Per Hour: \$20.50

(Local 8A-28)

PAINTER - STRUCTURAL STEEL

(Ratio of Apprentice to Journeyperson: 1 to 1, 1 to 3)

Painters - Structural Steel (First Year)

Effective Period: 7/1/2022 - 6/30/2023

Wage and Supplemental Rate Per Hour: 40% of Journeyperson's rate

Painters - Structural Steel (Second Year)

Effective Period: 7/1/2022 - 6/30/2023

Wage and Supplemental Rate Per Hour: 60% of Journeyperson's rate

Painters - Structural Steel (Third Year)

Effective Period: 7/1/2022 - 6/30/2023

Wage and Supplemental Rate Per Hour: 80% of Journeyperson's rate

(Local #806)

PAVER AND ROADBUILDER

(Ratio of Apprentice to Journeyperson: 1 to 1, 1 to 3)

Paver and Roadbuilder - First Year (Minimum 1000 hours)

PUBLISH DATE: 7/1/2022 EFFECTIVE PERIOD: JULY 1, 2022 THROUGH JUNE 30, 2023 Page 26 of 38

Effective Period: 7/1/2022 - 6/30/2023

Wage Rate per Hour: \$29.86

Supplemental Benefit Rate per Hour: \$24.60

Paver and Roadbuilder - Second Year (Minimum 1000 hours)

Effective Period: 7/1/2022 - 6/30/2023

Wage Rate per Hour: \$32.00

Supplemental Benefit Rate per Hour: \$24.60

(Local #1010)

PLASTERER

(Ratio of Apprentice to Journeyperson: 1 to 1, 1 to 3) (Each Term is 800 Hours.)

Plasterer - First Term

Effective Period: 7/1/2022 - 6/30/2023

Wage Rate Per Hour: 55% of Journeyperson's rate

Supplemental Rate Per Hour: \$17.48

<u>Plasterer - Second Term</u>

Effective Period: 7/1/2022 - 6/30/2023

Wage Rate Per Hour: 60% of Journeyperson's rate

Supplemental Rate Per Hour: \$18.63

Plasterer - Third Term

Effective Period: 7/1/2022 - 6/30/2023

Wage Rate Per Hour: 70% of Journeyperson's rate

Supplemental Rate Per Hour: \$20.93

Plasterer - Fourth Term

Effective Period: 7/1/2022 - 6/30/2023

Wage Rate Per Hour: 75% of Journeyperson's rate

Supplemental Rate Per Hour: \$22.10

(Local #262)

PUBLISH DATE: 7/1/2022 EFFECTIVE PERIOD: JULY 1, 2022 THROUGH JUNE 30, 2023 Page 27 of 38

PLASTERER - TENDER

(Ratio of Apprentice to Journeyperson: 1 to 1, 1 to 3)

Plasterer Tender - First Year

Effective Period: 7/1/2022 - 6/30/2023

Wage Rate per Hour: \$21.45

Supplemental Benefit Rate per Hour: \$10.32

Plasterer Tender - Second Year

Effective Period: 7/1/2022 - 6/30/2023

Wage Rate per Hour: \$23.40

Supplemental Benefit Rate per Hour: \$10.32

Plasterer Tender - Third Year

Effective Period: 7/1/2022 - 6/30/2023

Wage Rate per Hour: \$24.90

Supplemental Benefit Rate per Hour: \$10.32

Plasterer Tender - Fourth Year

Effective Period: 7/1/2022 - 6/30/2023

Wage Rate per Hour: \$27.40

Supplemental Benefit Rate per Hour: \$10.32

(Local #79)

PLUMBER

(Ratio of Apprentice to Journeyperson: 1 to 1, 1 to 3)

Plumber - First Year: 1st Six Months

Effective Period: 7/1/2022 - 6/30/2023

Wage Rate per Hour: \$16.78

Supplemental Benefit Rate per Hour: \$5.43

PUBLISH DATE: 7/1/2022 EFFECTIVE PERIOD: JULY 1, 2022 THROUGH JUNE 30, 2023 Page 28 of 38

Plumber - First Year: 2nd Six Months

Effective Period: 7/1/2022 - 6/30/2023

Wage Rate per Hour: \$19.78

Supplemental Benefit Rate per Hour: \$6.43

Plumber - Second Year

Effective Period: 7/1/2022 - 6/30/2023

Wage Rate per Hour: \$28.99

Supplemental Benefit Rate per Hour: \$21.95

Plumber - Third Year

Effective Period: 7/1/2022 - 6/30/2023

Wage Rate per Hour: \$31.09

Supplemental Benefit Rate per Hour: \$21.95

Plumber - Fourth Year

Effective Period: 7/1/2022 - 6/30/2023

Wage Rate per Hour: \$33.94

Supplemental Benefit Rate per Hour: \$21.95

Plumber - Fifth Year: 1st Six Months

Effective Period: 7/1/2022 - 6/30/2023

Wage Rate per Hour: \$35.34

Supplemental Benefit Rate per Hour: \$21.95

Plumber - Fifth Year: 2nd Six Months

Effective Period: 7/1/2022 - 6/30/2023

Wage Rate per Hour: \$47.41

Supplemental Benefit Rate per Hour: \$21.95

(Plumbers Local #1)

POINTER, WATERPROOFER, CAULKER, SANDBLASTER, STEAMBLASTER

(Exterior Building Renovation)

(Ratio of Apprentice to Journeyperson: 1 to 1, 1 to 4)

PUBLISH DATE: 7/1/2022 EFFECTIVE PERIOD: JULY 1, 2022 THROUGH JUNE 30, 2023 Page 29 of 38

Pointer, Waterproofer, Caulker, Sandblaster, Steamblaster - First Year

Effective Period: 7/1/2022 - 6/30/2023

Wage Rate per Hour: \$29.86

Supplemental Benefit Rate per Hour: \$15.00

Pointer, Waterproofer, Caulker, Sandblaster, Steamblaster - Second Year

Effective Period: 7/1/2022 - 6/30/2023

Wage Rate per Hour: \$33.74

Supplemental Benefit Rate per Hour: \$20.05

Pointer, Waterproofer, Caulker, Sandblaster, Steamblaster - Third Year

Effective Period: 7/1/2022 - 6/30/2023

Wage Rate per Hour: \$39.02

Supplemental Benefit Rate per Hour: \$23.80

Pointer, Waterproofer, Caulker, Sandblaster, Steamblaster - Fourth Year

Effective Period: 7/1/2022 - 6/30/2023

Wage Rate per Hour: \$47.05

Supplemental Benefit Rate per Hour: \$24.80

(Bricklayer District Council)

ROOFER

(Ratio of Apprentice to Journeyperson: 1 to 1, 1 to 2)

Roofer - First Year

Effective Period: 7/1/2022 - 6/30/2023

Wage Rate Per Hour: 35% of Journeyperson's rate Supplemental Benefit Rate Per Hour: \$3.82

Roofer - Second Year

Effective Period: 7/1/2022 - 6/30/2023

Wage Rate Per Hour: 50% of Journeyperson's rate Supplemental Benefit Rate Per Hour: \$18.92

Roofer - Third Year

PUBLISH DATE: 7/1/2022 EFFECTIVE PERIOD: JULY 1, 2022 THROUGH JUNE 30, 2023 Page 30 of 38

Effective Period: 7/1/2022 - 6/30/2023

Wage Rate Per Hour: 60% of Journeyperson's rate Supplemental Benefit Rate Per Hour: \$22.64

Roofer - Fourth Year

Effective Period: 7/1/2022 - 6/30/2023

Wage Rate Per Hour: 75% of Journeyperson's rate Supplemental Benefit Rate Per Hour: \$28.24

(Local #8)

SHEET METAL WORKER

(Ratio of Apprentice to Journeyperson: 1 to 1, 1 to 3)

Sheet Metal Worker (0-6 Months)

Effective Period: 7/1/2022 - 6/30/2023

Wage Rate Per Hour: 25% of Journeyperson's rate

Supplemental Rate Per Hour: \$6.84

Sheet Metal Worker (7-18 Months)

Effective Period: 7/1/2022 - 6/30/2023

Wage Rate Per Hour: 35% of Journeyperson's rate

Supplemental Rate Per Hour: \$20.20

Sheet Metal Worker (19-30 Months)

Effective Period: 7/1/2022 - 6/30/2023

Wage Rate Per Hour: 45% of Journeyperson's rate

Supplemental Rate Per Hour: \$27.48

Sheet Metal Worker (31-36 Months)

Effective Period: 7/1/2022 - 6/30/2023

Wage Rate Per Hour: 55% of Journeyperson's rate

Supplemental Rate Per Hour: \$32.52

Sheet Metal Worker (37-42 Months)

Effective Period: 7/1/2022 - 6/30/2023

Wage Rate Per Hour: 55% of Journeyperson's rate

Supplemental Rate Per Hour: \$32.52

PUBLISH DATE: 7/1/2022 EFFECTIVE PERIOD: JULY 1, 2022 THROUGH JUNE 30, 2023 Page 31 of 38

Sheet Metal Worker (43-48 Months)

Effective Period: 7/1/2022 - 6/30/2023

Wage Rate Per Hour: 70% of Journeyperson's rate

Supplemental Rate Per Hour: \$40.08

Sheet Metal Worker (49-54 Months)

Effective Period: 7/1/2022 - 6/30/2023

Wage Rate Per Hour: 70% of Journeyperson's rate

Supplemental Rate Per Hour: \$40.08

Sheet Metal Worker (55-60 Months)

Effective Period: 7/1/2022 - 6/30/2023

Wage Rate Per Hour: 80% of Journeyperson's rate

Supplemental Rate Per Hour: \$45.12

(Local #28)

SIGN ERECTOR

(Ratio of Apprentice to Journeyperson: 1 to 1, 1 to 4)

Sign Erector - First Year: 1st Six Months

Effective Period: 7/1/2022 - 6/30/2023

Wage Rate Per Hour: 35% of Journeyperson's rate

Supplemental Rate Per Hour: \$17.09

Sign Erector - First Year: 2nd Six Months

Effective Period: 7/1/2022 - 6/30/2023

Wage Rate Per Hour: 40% of Journeyperson's rate

Supplemental Rate Per Hour: \$19.39

Sign Erector - Second Year: 1st Six Months

Effective Period: 7/1/2022 - 6/30/2023

Wage Rate Per Hour: 45% of Journeyperson's rate

Supplemental Rate Per Hour: \$21.70

Sign Erector - Second Year: 2nd Six Months

Effective Period: 7/1/2022 - 6/30/2023

PUBLISH DATE: 7/1/2022 EFFECTIVE PERIOD: JULY 1, 2022 THROUGH JUNE 30, 2023 Page 32 of 38

Wage Rate Per Hour: 50% of Journeyperson's rate

Supplemental Rate Per Hour: \$24.02

Sign Erector - Third Year: 1st Six Months

Effective Period: 7/1/2022 - 6/30/2023

Wage Rate Per Hour: 55% of Journeyperson's rate

Supplemental Rate Per Hour: \$32.50

Sign Erector - Third Year: 2nd Six Months

Effective Period: 7/1/2022 - 6/30/2023

Wage Rate Per Hour: 60% of Journeyperson's rate

Supplemental Rate Per Hour: \$35.35

Sign Erector - Fourth Year: 1st Six Months

Effective Period: 7/1/2022 - 6/30/2023

Wage Rate Per Hour: 65% of Journeyperson's rate

Supplemental Rate Per Hour: \$39.00

Sign Erector - Fourth Year: 2nd Six Months

Effective Period: 7/1/2022 - 6/30/2023

Wage Rate Per Hour: 70% of Journeyperson's rate

Supplemental Rate Per Hour: \$41.95

Sign Erector - Fifth Year

Effective Period: 7/1/2022 - 6/30/2023

Wage Rate Per Hour: 75% of Journeyperson's rate

Supplemental Rate Per Hour: \$44.89

<u> Sign Erector - Sixth Year</u>

Effective Period: 7/1/2022 - 6/30/2023

Wage Rate Per Hour: 80% of Journeyperson's rate

Supplemental Rate Per Hour: \$47.80

(Local #137)

STEAMFITTER

(Ratio of Apprentice to Journeyperson: 1 to 1, 1 to 3)

Steamfitter - First Year

PUBLISH DATE: 7/1/2022 EFFECTIVE PERIOD: JULY 1, 2022 THROUGH JUNE 30, 2023 Page 33 of 38

Effective Period: 7/1/2022 - 6/30/2023

Wage Rate and Supplemental Per Hour: 40% of Journeyperson's rate

Steamfitter - Second Year

Effective Period: 7/1/2022 - 6/30/2023

Wage Rate and Supplemental Rate Per Hour: 50% of Journeyperson's rate.

<u>Steamfitter - Third Year</u>

Effective Period: 7/1/2022 - 6/30/2023

Wage Rate and Supplemental Rate per Hour: 60% of Journeyperson's rate.

Steamfitter - Fourth Year

Effective Period: 7/1/2022 - 6/30/2023

Wage Rate and Supplemental Rate Per Hour: 70% of Journeyperson's rate.

Steamfitter - Fifth Year

Effective Period: 7/1/2022 - 6/30/2023

Wage Rate and Supplemental Rate Per Hour: 80% of Journeyperson's rate.

(Local #638)

STEAMFITTER - REFRIGERATION & AIR CONDITIONER

(Ratio of Apprentice to Journeyperson: 1 to 1, 1 to 3)

Refrigeration & Air Conditioner (First Year)

Effective Period: 7/1/2022 - 6/30/2023

Wage Rate per Hour: \$21.23

Supplemental Benefit Rate per Hour: \$13.29

Refrigeration & Air Conditioner (Second Year)

Effective Period: 7/1/2022 - 6/30/2023

Wage Rate per Hour: \$25.63

Supplemental Benefit Rate per Hour: \$14.57

Refrigeration & Air Conditioner (Third Year)

Effective Period: 7/1/2022 - 6/30/2023

PUBLISH DATE: 7/1/2022 EFFECTIVE PERIOD: JULY 1, 2022 THROUGH JUNE 30, 2023 Page 34 of 38

Wage Rate per Hour: \$29.85

Supplemental Benefit Rate per Hour: \$15.91

Refrigeration & Air Conditioner (Fourth Year)

Effective Period: 7/1/2022 - 6/30/2023

Wage Rate per Hour: \$36.05

Supplemental Benefit Rate per Hour: \$17.72

(Local #638-B)

STONE MASON - SETTER

(Ratio Apprentice of Journeyperson: 1 to 1, 1 to 2)

Stone Mason - Setters - First 750 Hours

Effective Period: 7/1/2022 - 6/30/2023

Wage and Supplemental Rate Per Hour: 50% of Journeyperson's rate

Stone Mason - Setters - Second 750 Hours

Effective Period: 7/1/2022 - 6/30/2023

Wage Rate Per Hour: 60% of Journeyperson's rate

Supplemental Rate Per Hour: 50% of Journeyperson's rate

Stone Mason - Setters - Third 750 Hours

Effective Period: 7/1/2022 - 6/30/2023

Wage Rate Per Hour: 70% of Journeyperson's rate

Supplemental Rate Per Hour: 50% of Journeyperson's rate

Stone Mason - Setters - Fourth 750 Hours

Effective Period: 7/1/2022 - 6/30/2023

Wage Rate Per Hour: 80% of Journeyperson's rate

Supplemental Rate Per Hour: 50% of Journeyperson's rate

Stone Mason - Setters - Fifth 750 Hours

Effective Period: 7/1/2022 - 6/30/2023

Wage Rate Per Hour: 90% of Journeyperson's rate

Supplemental Rate Per Hour: 50% of Journeyperson's rate

Stone Mason - Setters - Sixth 750 Hours

PUBLISH DATE: 7/1/2022 EFFECTIVE PERIOD: JULY 1, 2022 THROUGH JUNE 30, 2023 Page 35 of 38

Effective Period: 7/1/2022 - 6/30/2023

Wage Rate Per Hour: 100% of Journeyperson's rate

Supplemental Rate Per Hour: 50% of Journeyperson's rate

(Bricklayers District Council)

TAPER

(Ratio of Apprentice to Journeyperson: 1 to 1, 1 to 4)

Drywall Taper - First Year

Effective Period: 7/1/2022 - 6/30/2023

Wage Rate per Hour: \$20.97

Supplemental Benefit Rate per Hour: \$14.25

Drywall Taper - Second Year

Effective Period: 7/1/2022 - 6/30/2023

Wage Rate per Hour: \$24.24

Supplemental Benefit Rate per Hour: \$21.26

<u> Drywall Taper - Third Year</u>

Effective Period: 7/1/2022 - 6/30/2023

Wage Rate per Hour: \$29.08

Supplemental Benefit Rate per Hour: \$23.01

<u> Drywall Taper - Fourth Year</u>

Effective Period: 7/1/2022 - 6/30/2023

Wage Rate per Hour: \$38.78

Supplemental Benefit Rate per Hour: \$26.51

(Local #1974)

TILE LAYER - SETTER

(Ratio of Apprentice to Journeyperson: 1 to 1, 1 to 4)

PUBLISH DATE: 7/1/2022 EFFECTIVE PERIOD: JULY 1, 2022 THROUGH JUNE 30, 2023 Page 36 of 38

Tile Layer - Setter - First 750 Hours

Effective Period: 7/1/2022 - 6/30/2023

Wage and Supplemental Rate Per Hour:35% of Journeyperson's rate

Tile Layer - Setter - Second 750 Hours

Effective Period: 7/1/2022 - 6/30/2023

Wage and Supplemental Rate Per Hour 40% of Journeyperson's rate

Tile Layer - Setter - Third 750 Hours

Effective Period: 7/1/2022 - 6/30/2023

Wage and Supplemental Rate Per Hour: 50% of Journeyperson's rate

Tile Layer - Setter - Fourth 750 Hours

Effective Period: 7/1/2022 - 6/30/2023

Wage and Supplemental Rate Per Hour: 55% of Journeyperson's rate

Tile Layer - Setter - Fifth 750 Hours

Effective Period: 7/1/2022 - 6/30/2023

Wage and Supplemental Rate Per Hour: 60% of Journeyperson's rate

<u>Tile Layer - Setter - Sixth 750 Hours</u>

Effective Period: 7/1/2022 - 6/30/2023

Wage and Supplemental Rate Per Hour: 65% of Journeyperson's rate

<u> Tile Layer - Setter - Seventh 750 Hours</u>

Effective Period: 7/1/2022 - 6/30/2023

Wage and Supplemental Rate Per Hour: 70% of Journeyperson's rate

<u>Tile Layer - Setter - Eighth 750 Hours</u>

Effective Period: 7/1/2022 - 6/30/2023

Wage and Supplemental Rate Per Hour: 75% of Journeyperson's rate

Tile Layer - Setter - Ninth 750 Hours

Effective Period: 7/1/2022 - 6/30/2023

Wage and Supplemental Rate Per Hour:80% of Journeyperson's rate

<u>Tile Layer - Setter - Tenth 750 Hours</u>

Effective Period: 7/1/2022 - 6/30/2023

Wage and Supplemental Rate Per Hour: 90% of Journeyperson's rate

PUBLISH DATE: 7/1/2022 EFFECTIVE PERIOD: JULY 1, 2022 THROUGH JUNE 30, 2023 Page 37 of 38

(Local #7)

TIMBERPERSON

(Ratio of Apprentice to Journeyperson: 1 to 1, 1 to 6)

Timberperson - First Year

Effective Period: 7/1/2022 - 6/30/2023

Wage Rate Per Hour: \$22.42

Supplemental Rate Per Hour: \$36.22

Timberperson - Second Year

Effective Period: 7/1/2022 - 6/30/2023

Wage Rate Per Hour: \$27.53

Supplemental Rate Per Hour: \$36.22

Timberperson - Third Year

Effective Period: 7/1/2022 - 6/30/2023

Wage Rate Per Hour: \$35.18

Supplemental Rate Per Hour: \$36.22

Timberperson - Fourth Year

Effective Period: 7/1/2022 - 6/30/2023

Wage Rate Per Hour: \$42.84

Supplemental Rate Per Hour: \$36.22

(Local #1536)



THE CITY OF NEW YORK OFFICE OF THE COMPTROLLER 1 CENTRE STREET ROOM 1120 NEW YORK, N.Y. 10007-2341

TELEPHONE: (212) 669-3622 FAX NUMBER: (212) 669-8499

ALAN G. HEVESI COMPTROLLER

MEMORANDUM

November 6, 2000

To

Agency Chief Contracting Officers

From:

Leonard A. Mancusi

Re:

Security at Construction Sites

Prior to the enactment of Administrative Code §6-109, security guards on construction sites were not subject to prevailing wages. Security guards under the New York State labor law are covered under §230 which provides that prevailing wages are to be paid for security guards in existing buildings. §6-109 of the Administrative Code which was enacted in 1996 closed this loophole by including all security guards working pursuant to a city contract as a prevailing wage trade.

Although some construction contract boilerplate language has been amended to include §6-109, sub-contractors performing security services have advised us that they were not aware of this provision and, since traditionally, security guards were not a covered trade on construction sites, and they were not advised by a prime contractor that they would have to pay prevailing wages, they have not been doing so.

To avoid the possibility of issuing stop payments against prime contractors for the failure of their security service sub-contractors to pay

prevailing wages, we suggest-that you write to all your existing security guard sub-contractors and their primes and in the future, upon approval of a security guard sub-contractor, advise the contractors of their obligation to pay prevailing wages under §6-109 of the Administrative Code.

As always, your cooperation is appreciated.

LAM:er acco.security at sites



DIVISION OF INFRASTRUCTURE BUREAU OF DESIGN VOLUME 2 OF 3

PROJECT ID: SEQNS003(HWQ1195)

RECONSTRUCTION OF ROADWAY AND CONSTRUCTION OF SANITARY, STORM SEWERS AND WATERMAINS REPLACEMENT AND APPURTENANCES IN SOUTHEAST QUEENS COLFAX MURDOCK AREA-WIDE

PROJECT-SEQNS003

CONSTRUCTION OF POST-CONSTRUCTION STORM WATER MANAGEMENT PRACTICES IN:

MURDOCK AVENUE BETWEEN 209TH STREET AND SPRINGFIELD BLVD COLFAX STREET BETWEEN 113TH AVENUE AND SPRINGFIELD BLVD 212TH STREET BETWEEN MURDOCK AVENUE AND NASHVILLE BLVD SPRINGFIELD BLVD BETWEEN MURDOCK AVENUE AND 115TH AVENUE 115TH AVENUE BETWEEN 211TH STREET AND SPRINGFIELD BLVD 211TH STREET BETWEEN MURDOCK AVENUE AND 115TH AVENUE 210TH STREET BETWEEN MURDOCK AVENUE AND 113TH AVENUE

PROJECT- HWQ1195

THE RECONSTRUCTION OF ROADWAY:

MURDOCK AVENUE BETWEEN 209TH STREET AND SPRINGFIELD BLVD COLFAX STREET BETWEEN 113TH AVENUE AND SPRINGFIELD BLVD 212TH STREET BETWEEN MURDOCK AVENUE AND NASHVILLE BLVD 211TH STREET BETWEEN COLFAX STREET AND 115TH AVENUE NASHVILLE BOULEVARD BETWEEN 115TH AVENUE AND MURDOCK AVE

INCLUDING STREET LIGHTING, TRAFFIC SIGNAL WORK, RIGHT-OF-WAY GREEN INFRASTRUCTURE AND PCSMP

Together With All Work Incidental Thereto BOROUGH OF QUEENS CITY OF NEW YORK

| | Contractor |
|--|----------------------------|
| Dated | |
| APPROVED AS TO FORM
CERTIFIED AS TO LEGAL AUTHORITY | |
| | Acting Corporation Counsel |
| Dated | |



Department of Design and Construction

THE CITY OF NEW YORK DEPARTMENT OF DESIGN AND CONSTRUCTION DIVISION OF INFRASTRUCTURE

30-30 THOMSON AVENUE LONG ISLAND CITY, NY, 11101

TEL: 718.391.1000 WEB: <u>www.nyc.gov/ddc</u>

| TO BE FILLED IN BY THE BIDDER: |
|--------------------------------|
| BIDDER'S NAME: |
| |
| |
| BID SECURITY (CIRCLE ONE): |
| BID BOND / CERTIFIED CHECK |
| NUMBER OF ADDENDUMS RECEIVED |
| AND ATTACHED TO BID: |
| ADDENDUMS |
| |

DDC CLIENT AGENCY:

THE DEPARTMENT OF ENVIRONMENTAL PROTECTION PREPARED BY: IN-HOUSE DESIGN DATE PREPARED: 02/02/2022



VOLUME 3 OF 3

FOR FURNISHING ALL LABOR AND MATERIALS NECESSARY AND REQUIRED FOR:

PROJECT ID:SEQNS003(HWQ1195)

SCHEDULE A SPECIFICATIONS AND REVISIONS TO STANDARD SPECIFICATIONS

RECONSTRUCTION OF ROADWAY AND CONSTRUCTION OF SANITARY, STORM SEWERS AND WATERMAINS REPLACEMENT AND APPURTENANCES IN SOUTHEAST QUEENS COLFAX MURDOCK AREA-WIDE

PROJECT ID: SEQNS003

CONSTRUCTION OF POST-CONSTRUCTION STORM WATER MANAGEMENT PRACTICES IN:

MURDOCK AVENUE BETWEEN 209TH STREET AND SPRINGFIELD BLVD COLFAX STREET BETWEEN 113TH AVENUE AND SPRINGFIELD BLVD 212TH STREET BETWEEN MURDOCK AVENUE AND NASHVILLE BLVD SPRINGFIELD BLVD BETWEEN MURDOCK AVENUE AND 115TH AVE NASHVILLE BLVD BETWEEN MURDOCK AVE AND 115TH AVENUE 115TH AVENUE BETWEEN 211TH STREET AND SPRINGFIELD BLVD 211TH STREET BETWEEN MURDOCK AVENUE AND 115TH AVENUE 210TH STREET BETWEEN MURDOCK AVENUE AND 113TH AVENUE

PROJECT ID: HWQ1195

THE RECONSTRUCTION OF ROADWAY:

MURDOCK AVENUE BETWEEN 209TH STREET AND SPRINGFIELD BLVD COLFAX STREET BETWEEN 113TH AVENUE AND SPRINGFIELD BLVD 212TH STREET BETWEEN MURDOCK AVENUE AND NASHVILLE BLVD 211TH STREET BETWEEN MURDOCK AVENUE AND 115TH AVENUE NASHVILLE BOULEVARD BETWEEN 115TH AVENUE AND MURDOCK AVE

INCLUDING STREET LIGHTING, TRAFFIC WORK, RIGHT-OF-WAY GREEN INFRASTRUCTURE AND PCSMP

TOGETHER WITH ALL WORK INCIDENTAL THERETO

BOROUGH OF QUEENS
CITY OF NEW YORK

CITY OF NEW YORK DEPARTMENT OF DESIGN AND CONSTRUCTION DIVISION OF INFRASTRUCTURE

ADDENDA CONTROL SHEET

BID SUBMISSION DATE/ TIME: April 19, 2023; between 8:30 AM and 11:00 AM

BID OPENING DATE/ TIME: April 19, 2023; 11:30 AM

PROJECT No.: SEQNS003/HWQ1195

TITLE: RECONSTRUCTION OF ROADWAY AND CONSTRUCTION OF SEWERS AND WATERMAINS REPLACEMENT BOROUGH OF QUEENS.

| | ADDENDA ISSUED NO. OF DWG | | APP | APP R OVE D B Y : | |
|---|---------------------------|------------|------------|--|--|
| ADDENDA ISSUED | | DATE | SPECS UNIT | GENE R AL
COUNSEL | |
| #1 Question and Answer Revisions to the Documents | 0 | 03/31/2023 | | 3/31/2023 | |
| | | | | | |
| | | | | | |
| | | | | | |
| | | | | | |
| | | | | | |
| | | | | | |
| | | | | | |
| | | | | | |
| | | | | | |
| | | | | | |
| | | | | | |

THE CITY OF NEW YORK DEPARTMENT OF DESIGN AND CONSTRUCTION DIVISION OF INFRASTRUCTURE

03/31/2023

ADDENDUM No. #1

FOR FURNISHING ALL LABOR AND MATERIAL NECESSARY AND REQUIRED FOR:

85023B0062- SEQNS003/HWQ1195 RECONSTRUCTION OF ROADWAY AND CONSTRUCTION OF SEWERS AND WATERMAINS REPLACEMENT -BOROUGH OF QUEENS.

This addendum is issued for the purpose of amending the requirements of the Bid and Contract Documents and is hereby made a part of said Bid and Contract Documents to the same extent as though it were originally included therein.

The bidder is advised that the items listed below apply to the project:

- Bidders Questions and Responses to Questions: Attachment A is included with this Addendum.
- Revisions to Documents: Attachment B is included with this Addendum.
- Revisions to PASSPort forms:
 No Attachment C is included with this Addendum.

<u>Transferring Data Between Rounds of an RFX:</u> A new document titled "Transferring Data Between Rounds of an RFX" has been added to the Documents section of the View RFx tab. Please refer to this document when an addendum has been issued. Note: Whenever an addendum is issued, the RFX item grid will be cleared. You can import the work you have already done by following the steps on this document.

DDC strongly advises vendors to finalize and submit bids 48 hours prior to due date and time. The City is not responsible for technical issues (e.g. internet connection, power outages, technology malfunction, computer errors, etc.) related to bid submissions.

If additional information is required, please contact the Department of Design and Construction, Contract Section at (718) 391-1041 or by email at CSB projectinguiries@ddc.nyc.gov.

Richard Jones, PE CWI CDT Executive Director, Specifications

<u>PROJECT NAME:</u> RECONSTRUCTION OF ROADWAY AND CONSTRUCTION OF SEWERS AND WATERMAINS REPLACEMENT -BOROUGH OF QUEENS.

ATTACHMENT A - BIDDERS QUESTIONS AND DDC RESPONSES

<u>None</u>

| No. | Bidders Questions | DDC Responses |
|-----|---|---|
| 1 | Would you release the list of plan holders for this project, please? I appreciate it! | Please refer to Attachment B of this Addendum |

<u>PROJECT NAME:</u> RECONSTRUCTION OF ROADWAY AND CONSTRUCTION OF SEWERS AND WATERMAINS REPLACEMENT -BOROUGH OF QUEENS.

ATTACHMENT B - REVISIONS TO THE DOCUMENTS

A) VOLUME 3 OF 3:

- 1) Revised R-Pages
- 2) Revised Specifications and Standards of New York City
- 3) Revised I-Pages Added Section 6.39.
- B) Added Planholder List

<u>PROJECT NAME:</u> RECONSTRUCTION OF ROADWAY AND CONSTRUCTION OF SEWERS AND WATERMAINS REPLACEMENT -BOROUGH OF QUEENS.

<u>ATTACHMENT C - REVISIONS TO PASSPORT FORMS</u>

This Addendum initiates Round 2 of the procurement.

Please note that numbering of addenda is independent of rounds.

Questionnaire Changes:

None.

CITY OF NEW YORK DEPARTMENT OF DESIGN AND CONSTRUCTION DIVISION OF INFRASTRUCTURE

ADDENDA CONTROL SHEET

BID SUBMISSION DATE/ TIME: April 19, 2023; between 8:30 AM and 11:00 AM

BID OPENING DATE/ TIME: April 19, 2023; 11:30 AM

PROJECT No.: SEQNS003/HWQ1195

TITLE: RECONSTRUCTION OF ROADWAY AND CONSTRUCTION OF SEWERS AND WATERMAINS REPLACEMENT BOROUGH OF QUEENS.

| | NO. OF | | APP R OVE D B Y : | |
|--|-------------|------------|--|-----------------------------|
| ADDENDA ISSUED | D WG | DATE | SPECS UNI T | GENE R AL
COUNSEL |
| #1 Question and Answer Revisions to the Documents | 0 | 03/31/2023 | | |
| #2 Question and Answer Revisions to the PASSPort Forms | 0 | 04/05/2023 | | 4/5/2023 |
| | | | | |
| | | | | |
| | | | | |
| | | | | |
| | | | | |
| | | | | |
| | | | | |
| | | | | |
| | | | | |
| | | | | |
| | | | | |
| | | | | |
| | | | | |
| | | | | |
| | | | | |

THE CITY OF NEW YORK DEPARTMENT OF DESIGN AND CONSTRUCTION DIVISION OF INFRASTRUCTURE

04/05/2023

ADDENDUM No. # 2

FOR FURNISHING ALL LABOR AND MATERIAL NECESSARY AND REQUIRED FOR:

85023B0062- SEQNS003/HWQ1195 RECONSTRUCTION OF ROADWAY AND CONSTRUCTION OF SEWERS AND WATERMAINS REPLACEMENT -BOROUGH OF QUEENS.

This addendum is issued for the purpose of amending the requirements of the Bid and Contract Documents and is hereby made a part of said Bid and Contract Documents to the same extent as though it were originally included therein.

The bidder is advised that the items listed below apply to the project:

- Bidders Questions and Responses to Questions: Attachment A is included with this Addendum.
- Revisions to Documents: No Attachment B is included with this Addendum.
- Revisions to PASSPort forms:
 Attachment C is included with this Addendum.

<u>Transferring Data Between Rounds of an RFX:</u> A new document titled "Transferring Data Between Rounds of an RFX" has been added to the Documents section of the View RFx tab. Please refer to this document when an addendum has been issued. Note: Whenever an addendum is issued, the RFX item grid will be cleared. You can import the work you have already done by following the steps on this document.

DDC strongly advises vendors to finalize and submit bids 48 hours prior to due date and time. The City is not responsible for technical issues (e.g. internet connection, power outages, technology malfunction, computer errors, etc.) related to bid submissions.

If additional information is required, please contact the Department of Design and Construction, Contract Section at (718) 391-1041 or by email at CSB projectinguiries@ddc.nyc.gov.

Richard Jones, PE CWI CDT Executive Director, Specifications

<u>PROJECT NAME:</u> RECONSTRUCTION OF ROADWAY AND CONSTRUCTION OF SEWERS AND WATERMAINS REPLACEMENT -BOROUGH OF QUEENS.

ATTACHMENT A - BIDDERS QUESTIONS AND DDC RESPONSES

<u>None</u>

| No. | Bidders Questions | DDC Responses |
|-----|---|---|
| 1 | Items 182 (GI-2.08 L) & 183(GI-2.08L) seem to be the same item with different quantities, please clarify. | Please refer to Attachment C of this Addendum |

<u>PROJECT NAME:</u> RECONSTRUCTION OF ROADWAY AND CONSTRUCTION OF SEWERS AND WATERMAINS REPLACEMENT -BOROUGH OF QUEENS.

ATTACHMENT B - REVISIONS TO THE DOCUMENTS

None

<u>PROJECT NAME:</u> RECONSTRUCTION OF ROADWAY AND CONSTRUCTION OF SEWERS AND WATERMAINS REPLACEMENT -BOROUGH OF QUEENS.

<u>ATTACHMENT C - REVISIONS TO PASSPORT FORMS</u>

This Addendum initiates Round 3 of the procurement.

Please note that numbering of addenda is independent of rounds.

Questionnaire Changes:

- A) Updated Bid Schedule
 - 1) Item GI-2.08L → Quantities Revised.
 - 2) Item GI-2.08 L → Removed

Item Grid Changes:

None.

CITY OF NEW YORK DEPARTMENT OF DESIGN AND CONSTRUCTION DIVISION OF INFRASTRUCTURE

ADDENDA CONTROL SHEET

BID SUBMISSION DATE/ TIME: April 25, 2023; between 8:30 AM and 11:00 AM

BID OPENING DATE/ TIME: April 25, 2023; 11:30 AM

PROJECT No.: SEQNS003/HWQ1195

TITLE: RECONSTRUCTION OF ROADWAY AND CONSTRUCTION OF SEWERS AND WATERMAINS REPLACEMENT BOROUGH OF QUEENS.

| | NO. OF | DATE | APP R OVE D B Y : | |
|--|--------------------|--------------|--|-----------------------------|
| ADDENDA ISSUED | ADDENDA ISSUED DWG | | SPECS UNI T | GENE R AL
COUNSEL |
| #1 | | | | |
| Question and Answer Revisions to the Documents | 0 | 03/31/2023 | | |
| #2 | | | | |
| Question and Answer | 0 | 04/04/2023 | | |
| Revisions to the PASSPort Forms #3 | | | | |
| Question and Answer | 9 | 0.4/4.0/0.00 | | 0 0 |
| Revised Bid Date | | 04/18/2023 | | لمكر |
| Revised Drawings | | | | 4/18/23 |
| | | | | |
| | | | | |
| | | | | |
| | | | | |
| | | | | |
| | | | | |
| | | | | |
| | | | | |
| | | | | |
| | | | | |
| | | | | |
| | | | | |
| | | | | |
| | | | | |

THE CITY OF NEW YORK DEPARTMENT OF DESIGN AND CONSTRUCTION DIVISION OF INFRASTRUCTURE

04/18/2023

ADDENDUM No. #3

FOR FURNISHING ALL LABOR AND MATERIAL NECESSARY AND REQUIRED FOR:

85023B0062- SEQNS003/HWQ1195 RECONSTRUCTION OF ROADWAY AND CONSTRUCTION OF SEWERS AND WATERMAINS REPLACEMENT -BOROUGH OF QUEENS.

This addendum is issued for the purpose of amending the requirements of the Bid and Contract Documents and is hereby made a part of said Bid and Contract Documents to the same extent as though it were originally included therein.

The bidder is advised that the items listed below apply to the project:

- 1. Bid Date Revised to 04/25/23
- 2. Bidders Questions and Responses to Questions: Attachment A is included with this Addendum.
- Revisions to Documents:
 Attachment B is included with this Addendum.
- 4. Revisions to PASSPort forms: Attachment C is included with this Addendum.

<u>Transferring Data Between Rounds of an RFX:</u> A new document titled "Transferring Data Between Rounds of an RFX" has been added to the Documents section of the View RFx tab. Please refer to this document when an addendum has been issued. Note: Whenever an addendum is issued, the RFX item grid will be cleared. You can import the work you have already done by following the steps on this document.

DDC strongly advises vendors to finalize and submit bids 48 hours prior to due date and time. The City is not responsible for technical issues (e.g. internet connection, power outages, technology malfunction, computer errors, etc.) related to bid submissions.

If additional information is required, please contact the Department of Design and Construction, Contract Section at (718) 391-1041 or by email at CSB_projectinguiries@ddc.nyc.gov.

Richard Jones, PE CWI CDT Executive Director, Specifications

PROJECT NAME: RECONSTRUCTION OF ROADWAY AND CONSTRUCTION OF SEWERS AND WATERMAINS REPLACEMENT -BOROUGH OF QUEENS.

ATTACHMENT A - BIDDERS QUESTIONS AND DDC RESPONSES

| No. | Bidders Questions | DDC Responses |
|-----|---|---|
| 1 | For Infiltration Basin with Grass Top Type 1: a. What bid item does the precast concrete chamber get paid under? | GI-4.06 CC-A CONCRETE CHAMBER AT INLET |
| 2 | For Infiltration Basin with Grass Top Type 3: a. What bid item does the precast concrete chamber get paid under? | GI-4.06 CC-A CONCRETE CHAMBER AT INLET |
| 3 | Bid Item GI-2.16P-: Solid HDPE Pipe (6" Dia.) a. Where is this item being used? | Bid items GI-2.16S and GI-2.16P, have been removed from the Bid schedule, refer to Attachment C. |
| 4 | Bid Item GI-2.16S30- Solid HDPE Pipe (30" Dia.): a. Where is this item being used? | GI-2.16S30 is used for sediment control at the inlets of each asset, per sheet GI-501D in the Standards for Green Infrastructure. |
| 5 | Dwg. U8 – Sewer Profile for 10" E.S.V.P. San. Swr. On Cradle: a. What Bid Item does Std. 8' Dia. Precast MH get paid under. | Bid item (51.11P008) has been added to the Bid schedule, refer to Attachment C. |
| 6 | Please see sheet U1 (Sheet 27 of 91). The utility profile shows 12" ESVP Storm Sewer Encased (191 LF). This is not a bid item. Please either revise the sheet or add the bid item. | Bid item (50.31ME12) has been added to the Bid schedule, refer to Attachment C. |
| 7 | We are requesting a two-week (2) postponement to provide a competitive bid and due to the overwhelming number of bids DDC is currently putting out | Please refer the Attachment C of this Addendum |

| No. | Bidders Questions | DDC Responses |
|-----|--|--|
| 8 | Refer to the second set of Green Infrastructure Drawings in Drawing Set#2. These drawings reference the NYC DEP Green Infrastructure Standard Drawings dated 07-19-2017. The current most to date GI standard is dated May 2022. Please advise which standard is to be followed on this project. | Yes, the May 2022 standards are to be followed. |
| 9 | On sheet U1/U16, a 12" Storm Sewer, encased is shown. The bid schedule does not have this item. Please add this item to the bid schedule. | See response on question #6 |
| 10 | Please confirm the gas company will cut and loop gas services at contractors request. | Yes |
| 11 | Items "GI-4.06 A" (with a space) and "GI-4.06A" (without a space) appear to be duplicates. | Use GI-4.06 A, see revised bid schedule. |
| 12 | Drawing U-1: New 12" E.S.V.P. STM. ENC. IN CONC. — There is NO Bid Item. Please provide a Bid Item for this work | See response on question #6 |
| 13 | On drawing no U6 (sheet no 32), It shows new Standard 8'-0 Manhole on 10"ESVP Sanitary Sewer on concrete cradle line. Bid item list does not have this item. Please clarify. | See response on question #5 |
| 14 | On drawing no U1 (sheet no 27), It shows new Standard 4'-0 Manhole on 10"ESVP Sanitary Sewer on concrete cradle line at intersection 211th st. and Murdock Avenue. However, same new manhole labeled as Type A-1 at Drawing no U10 (sheet no 36). Please Clarify. | Drawings no U10 (sheet no:36) revised to reflect 4' dia precast modified manhole. See the reissued drawings. |
| 15 | The contract drawings do not give us borings. The borings provided to us in volume 3 of the specifications book do not give us pavement cores. We would like to know what the existing pavement in all three locations is composed of. Please provide pavement cores for all three locations | See the contract drawings on sheet 80-91 for the borings with the pavement cores data. |

| No. | Bidders Questions | DDC Responses |
|-----|--|---|
| 16 | Drawings U1 thru U16 – Call outs "Conn. New to Ex. MH Done Under Project" or "Conn. New 8" WM to Ex. 8" WM to be Done under Project SEQNS002 Watermain – Is it the intent to cap the existing and new at the tie-in location? Sewer- Its remove or abandon – If the connection is not made how do we control upstream flow? See Dwg. U9 - Intersection 115th Ave & 211 St., Sanitary, Intersection 115th Ave & Nashville Blvd, Storm, for example. Also see Dwg. U10. | Refer to Attachment B for revised drawings. |
| 17 | Drawings GI-01 thru GI-09: a. In the May 2022 Green Infrastructure Standards, there are not any ROWB with Bridge details listed in the table of contents. Please provide the standard detail for the different types. b. In the GI Dwgs. – What Bid Item does 4' Wide Concrete Walkway get paid under. How thick is the concrete. c. In GI Dwgs., The existing site plan depicts an area and calls out "Field Designated Bioswale Extent", What is this call out telling us about the existing condition? Are there existing Bioswales Present? Sometimes it matches the proposed, sometimes it does not. | a. Refer to GI-125 – Hydraulically Connected ROW Bioswale b. That is to be paid as GI-4.06CO. use 4" thick concrete. c. It means that is what had been spraypainted on original walkthroughs. The proposed conditions should be followed, not the field designated bioswale extent. |
| 18 | Please confirm the Bid qty's are correct for all the GI bid items in the schedule. GI-4.06 CG seems high, GI-4.06 CS seems low. | Refer to Attachment C for revised bid schedule. |

| No. | Bidders Questions | DDC Responses |
|-----|--|--|
| 19 | Please advise where Bid Item GI-4.06 CT is | Bid Item GI-4.06 CT 5" THICK CONCRETE TOP is |
| | called out for use. | proposed as part of ROWIB GI-14 INFILTRATION |
| | | BASIN GI14 10'x4' WITH CONCRETE TOP TYPE 3. |
| | | |
| 20 | Please note there are duplicate Bid Items for | Use GI-4.06 A, see revised bid schedule. |
| | Reinforced Concrete Apron. | |
| 21 | Passport / Manage Responses / Proposal 1/\$ | Correct, the value entered into the Item Grid is the |
| | Item / Bid Price (Tab): | total from the Bid Schedule in the questionnaire. |
| | a. Please confirm in Item Code – bid_1, Label | |
| | -Total Bid Price (From Bid Schedule) is the | The costs for the JB Specialty Items are already |
| | Total of the Bid Schedule ONLY- (Excel File - | included in the JB Fixed Sum items within the Bid |
| | SEQNS003 Bidschedule 04-04- | Schedule. |
| | 2023Addendum2).xlsx) NOT including the JB | |
| | Specialty Items (Excel File SEQNS003 Bid | |
| | Schedule (JB Specialty Items).xlsx. | |
| 22 | JB Specialty Items - Excel File - SEQNS003 Bid | Correct |
| | Schedule (JB Specialty Items).xlsx: | |
| | a. Please confirm Note on Excel Sheet | |
| | Bottom "Prices bid for these items will be | |
| | paid under the respective JB Fixed Sum items | |
| | in the Bid Schedule" is correct, meaning the | |
| | bid Item in JB Specialty Items Schedule will | |
| | be paid under Bid Items JB-FS-CC, JB-FS-CE, | |
| | and JB-FS-VZ, at the Unit Pricing provided in | |
| | the JB Specialty Items Schedule, if used. | |
| 23 | Drawings GI-01 thru GI-08 (Packages Pgs_74- | Yes, the May 2022 standards are to be followed |
| | 142—Sheets 31-39)", Note 1 on most of | |
| | these pages states " Per DEP Standards for | |
| | Green Infrastructure, Dated 07-19-2017": | |
| | a. When Clicking on the link in Vol 3 of 3 | |
| | provided on the sheet entitled Specifications | |
| | and Standards of New York City, Note #5 – | |
| | " Green Infrastructure", it brings you to | |
| | the Green Infrastructure Standards that are | |
| | dated May 2022. Please advise if the May | |
| | 2022 Standards are to be followed. | |
| 24 | Do you know if there are any piles on this | No piles are on this project. |
| | project? | |
| | | |

| No. | Bi dd ers Questions | DDC Responses |
|-----|---|---|
| 25 | Please refer to the OCMC stipulations. Please refer to the stipulations for Murdock Ave between 209th Street and Springfield Blvd / Colfax St between 113th Ave and Springfield Blvd. The second point says we must return roadway ONE lane in each direction after work hours. However, point 5 says that we must return the full width of the roadway when the site is left unattended. Please confirm if we have to return the FULL width of the roadway or if we must just allow ONE lane in each direction at the end of work day. | Please note that point #2 is for during work hours, and point #5 is for when the site is unattended. Follow the traffic stipulations as included in the contract documents. |
| 26 | Again, we are requesting a two-week (2) postponement due to the overwhelming number of bids DDC has put out | Please refer the Attachment C of this Addendum |
| 27 | Why is there an item for 10" DI Spurs when there is no 10" DI Sanitary Sewer? Please clarify. | There are no 10" DI Spurs in bid schedule. |
| 28 | On Sheet 32 (U6), the existing catch basin on the SEC of Nashville Blvd. on 115th Ave is noted to be reconnected to the new 30" storm sewer. However, on sheet 35 (U9) a new catch basin is proposed to be installed at the same location. Please clarify which is correct? | Refer to Attachment B for revised drawings. |

| No. | Bi dd ers Questions | DDC Responses |
|-----|--|--|
| 29 | Please clarify the following traffic | Please follow the traffic stipulation as issued by |
| | stipulations: | DOT OCMS for all the listed streets and submit |
| | a. 115th Ave. is 7am – 6pm. Nashville Blvd. is | this for all requests for street permits. |
| | 7am-6pm. Why is the intersection of 115th | |
| | Ave & Nashville Blvd. 10am-4pm? | |
| | b. 115th Ave. is 7am – 6pm. 211th St is 7am- | |
| | 6pm. Why is the intersection of 115th Ave & | |
| | 211th St. 10am-4pm? | |
| | c. Murdock Ave blocks are 9am-4pm. The | |
| | blocks on 210th St., 211th St, 212th St and | |
| | Nashville Blvd are 7am-6pm. Why are the | |
| | cross intersections of Murdock Ave with | |
| | 210th St., 211th St, 212th St and Nashville | |
| | Blvd as well with Delevan St 10am-4pm? | |
| | | |
| | d. Colfax St blocks are 9am-4pm. 212th St | |
| | block is 7am-6pm. Nashville Blvd is 7am- | |
| | 6pm. Why are the intersections of Colfax St | |
| | with Nashville Blvd and 212th St 10am-4pm? | |
| | e. Murdock Ave is 9am-4pm. Colfax St is 9am | |
| | -4pm. Why is the intersection of Murdock | |
| | Ave and Colfax St 10am-4pm? | |
| | f. Nashville Blvd is 7am-6pm. 212th St is | |
| | 7am-6pm. Why is the intersection of | |
| | Nashville Blvd & 212th St 10am-4pm? | |
| | g. Does the traffic stipulation of 7am-6pm | |
| | apply to 211th St from Colfax St to Murdock | |
| | Ave? | |
| | h. Does the traffic stipulation of 7am-6pm | |
| | apply to 212th St from Nashville Blvd to | |
| | Colfax St? | |
| | | |
| | | |
| 30 | For Bid Item no. 214 JB-FS-CC: CROWN | There is no anticipated Crown Castle interference |
| | CASTLE JB FIXED SUM: | work. |
| | a. Please provide the Engineer's Estimate | |
| | Quantity and types of interference for this | |
| | Fix Sum Item, like the other JB Items. | |
| 21 | In the drawing III 9 III there is 9" DID II 5 | 9" DID II C dysin (Now Court) sharesed to 9" |
| 31 | In the drawing U1 & U4 there is 8" DIP H.S | 8" DIP H.C drain (New Conn.) changed to 8" |
| | Drain on Conc. Cradle (New Conn) | E.S.V.P Reconnection. See the reissued drawings. |
| | a. Where does this item get paid under? | |
| | | |

| No. | Bi dd ers Questions | DDC Responses |
|-----|---|---|
| 32 | M\WBE Goals for this project. a. For the breakdown of the M/WBE owners ethnicity/race/group requirements, please advise if M/WBE Suppliers of material can be considered towards the goals of the project. | Suppliers do not count towards M/WBE goals. |
| | | |

<u>PROJECT NAME:</u> RECONSTRUCTION OF ROADWAY AND CONSTRUCTION OF SEWERS AND WATERMAINS REPLACEMENT -BOROUGH OF QUEENS.

ATTACHMENT B - REVISIONS TO THE DOCUMENTS

Drawings Part 1: Revised Drawings (U1,U2,U4,U5,U6,U7,U9,U10,U11)

<u>PROJECT NAME:</u> RECONSTRUCTION OF ROADWAY AND CONSTRUCTION OF SEWERS AND WATERMAINS REPLACEMENT -BOROUGH OF QUEENS.

<u>ATTACHMENT C - REVISIONS TO PASSPORT FORMS</u>

This Addendum initiates Round 4 of the procurement.

Please note that numbering of addenda is independent of rounds.

Bid date Revised.

Questionnaire Changes:

- A) Updated Bid Schedule
 - 1) Item GI-2.16S,GI-2.16P & GI-4.06A→ Removed.
 - 2) Item 51.11P008 and 50.31ME12 → Item Added
 - 3) Item GI-4.06 A, GI-4.06 CS, GI-4.06 CG → Quantity Revised

Item Grid Changes:

None.

CITY OF NEW YORK DEPARTMENT OF DESIGN AND CONSTRUCTION DIVISION OF INFRASTRUCTURE

ADDENDA CONTROL SHEET

BID SUBMISSION DATE/ TIME: May 03, 2023; between 8:30 AM and 11:00 AM

BID OPENING DATE/ TIME: May 03, 2023; 11:30 AM

PROJECT No.: SEQNS003/HWQ1195

TITLE: RECONSTRUCTION OF ROADWAY AND CONSTRUCTION OF SEWERS AND WATERMAINS REPLACEMENT BOROUGH OF QUEENS.

| | NO. OF
D WG | DATE | APP R OVE D B Y : | |
|---------------------------------|-----------------------|---------------|--|-----------------------------|
| ADDENDA ISSUED | | | SPECS UNI T | GENE R AL
COUNSEL |
| #1 | | | | |
| Question and Answer | 0 | 03/31/2023 | | |
| Revisions to the Documents | | | | |
| #2 | | | | |
| Question and Answer | 0 | 04/04/2023 | | |
| Revisions to the PASSPort Forms | | | | |
| #3 | | | | |
| Question and Answer | 9 | 04/17/2023 | | |
| Revised Bid Date | | 0 1/ 11//2020 | | |
| Revised Drawings | | | | |
| #4 | | | | |
| Revised Bid Date | 0 | 04/24/2023 | | |
| | | | | |
| | | | | |
| | | | | |
| | | | | |
| | | | | |
| | | | | |
| | | | | |
| | | | | |
| | | | | |
| | | | | |
| | | | | |
| | | | | |
| | | | | |
| | | | | |

THE CITY OF NEW YORK DEPARTMENT OF DESIGN AND CONSTRUCTION DIVISION OF INFRASTRUCTURE

04/24/2023

ADDENDUM No. #4

FOR FURNISHING ALL LABOR AND MATERIAL NECESSARY AND REQUIRED FOR:

85023B0062- SEQNS003/HWQ1195 RECONSTRUCTION OF ROADWAY AND CONSTRUCTION OF SEWERS AND WATERMAINS REPLACEMENT -BOROUGH OF QUEENS.

This addendum is issued for the purpose of amending the requirements of the Bid and Contract Documents and is hereby made a part of said Bid and Contract Documents to the same extent as though it were originally included therein.

The bidder is advised that the items listed below apply to the project:

- 1. Bid Date Revised to 05/03/23
- 2. Bidders Questions and Responses to Questions: No Attachment A is included with this Addendum.
- Revisions to Documents:
 No Attachment B is included with this Addendum.
- 4. Revisions to PASSPort forms: Attachment C is included with this Addendum.

<u>Transferring Data Between Rounds of an RFX:</u> A new document titled "Transferring Data Between Rounds of an RFX" has been added to the Documents section of the View RFx tab. Please refer to this document when an addendum has been issued. Note: Whenever an addendum is issued, the RFX item grid will be cleared. You can import the work you have already done by following the steps on this document.

DDC strongly advises vendors to finalize and submit bids 48 hours prior to due date and time. The City is not responsible for technical issues (e.g. internet connection, power outages, technology malfunction, computer errors, etc.) related to bid submissions.

If additional information is required, please contact the Department of Design and Construction, Contract Section at (718) 391-1041 or by email at CSB_projectinguiries@ddc.nyc.gov.

Richard Jones, PE CWI CDT Executive Director, Specifications

<u>PROJECT NAME:</u> RECONSTRUCTION OF ROADWAY AND CONSTRUCTION OF SEWERS AND WATERMAINS REPLACEMENT -BOROUGH OF QUEENS.

ATTACHMENT A - BIDDERS QUESTIONS AND DDC RESPONSES

None

<u>PROJECT NAME:</u> RECONSTRUCTION OF ROADWAY AND CONSTRUCTION OF SEWERS AND WATERMAINS REPLACEMENT -BOROUGH OF QUEENS.

ATTACHMENT B - REVISIONS TO THE DOCUMENTS

None

<u>PROJECT NAME:</u> RECONSTRUCTION OF ROADWAY AND CONSTRUCTION OF SEWERS AND WATERMAINS REPLACEMENT -BOROUGH OF QUEENS.

<u>ATTACHMENT C - REVISIONS TO PASSPORT FORMS</u>

Bid date Revised.

This Addendum is included within Round 4 of the procurement.

Please note that numbering of addenda is independent of rounds.

Bid date Revised.

Questionnaire Changes:

None

Item Grid Changes:

None.

CITY OF NEW YORK DEPARTMENT OF DESIGN AND CONSTRUCTION DIVISION OF INFRASTRUCTURE

ADDENDA CONTROL SHEET

BID SUBMISSION DATE/ TIME: May 03, 2023; between 8:30 AM and 11:00 AM

BID OPENING DATE/ TIME: May 03, 2023; 11:30 AM

PROJECT No.: SEQNS003/HWQ1195

TITLE: RECONSTRUCTION OF ROADWAY AND CONSTRUCTION OF SEWERS AND WATERMAINS REPLACEMENT BOROUGH OF QUEENS.

| | NO. OF
D WG | DATE | APP R OVE D B Y : | |
|--|-----------------------|------------|--|-----------------------------|
| ADDENDA ISSUED | | | SPECS UNI T | GENE R AL
COUNSEL |
| #1 | | | | |
| Question and Answer | 0 | 03/31/2023 | | |
| Revisions to the Documents | | | | |
| #2 | | | | |
| Question and Answer | 0 | 04/04/2023 | | |
| Revisions to the PASSPort Forms | | | | |
| #3 | | | | |
| Question and Answer | 9 | 04/17/2023 | | |
| Revised Bid Date | | 0 | | |
| Revised Drawings | | | | |
| #4 | | 04/04/0000 | | |
| Revised Bid Date | 0 | 04/24/2023 | | 0.0 |
| #5 | | | | ا لالا ا |
| Question and Answer Revisions to the Documents | 0 | 04/27/2023 | | 4/27/2023 |
| Revisions to the Documents | | | | 4/21/2023 |
| | | | | |
| | | | | |
| | | | | |
| | | | | |
| | | | | |
| | | | | |
| | | | | |
| | | | | |
| | | | | |
| | | | | |
| | | | | |
| | | | | |
| | | | | 1 |

THE CITY OF NEW YORK DEPARTMENT OF DESIGN AND CONSTRUCTION DIVISION OF INFRASTRUCTURE

04/27/2023

ADDENDUM No. #5

FOR FURNISHING ALL LABOR AND MATERIAL NECESSARY AND REQUIRED FOR:

85023B0062- SEQNS003/HWQ1195 RECONSTRUCTION OF ROADWAY AND CONSTRUCTION OF SEWERS AND WATERMAINS REPLACEMENT -BOROUGH OF QUEENS.

This addendum is issued for the purpose of amending the requirements of the Bid and Contract Documents and is hereby made a part of said Bid and Contract Documents to the same extent as though it were originally included therein.

The bidder is advised that the items listed below apply to the project:

- 1. Bidders Questions and Responses to Questions: Attachment A is included with this Addendum.
- Revisions to Documents:
 Attachment B is included with this Addendum.
- Revisions to PASSPort forms:
 Attachment C is included with this Addendum.

<u>Transferring Data Between Rounds of an RFX:</u> A new document titled "Transferring Data Between Rounds of an RFX" has been added to the Documents section of the View RFx tab. Please refer to this document when an addendum has been issued. Note: Whenever an addendum is issued, the RFX item grid will be cleared. You can import the work you have already done by following the steps on this document.

DDC strongly advises vendors to finalize and submit bids 48 hours prior to due date and time. The City is not responsible for technical issues (e.g. internet connection, power outages, technology malfunction, computer errors, etc.) related to bid submissions.

If additional information is required, please contact the Department of Design and Construction, Contract Section at (718) 391-1041 or by email at CSB projectinguiries@ddc.nyc.gov.

Richard Jones, PE CWI CDT Executive Director, Specifications

PROJECT NAME: RECONSTRUCTION OF ROADWAY AND CONSTRUCTION OF SEWERS AND WATERMAINS REPLACEMENT -BOROUGH OF QUEENS.

ATTACHMENT A - BIDDERS QUESTIONS AND DDC RESPONSES

| No. | Bidders Questions | DDC Responses |
|-----|---|---|
| 1 | Sheet 32 of 91 (U6) calls for an 8ft dia MH on the sanitary sewer. There is no bid item for this, and I can't see a reason for such a large manhole to accept 10" ESVP sewer. Please clarify. | Please refer to Question #5 of Addendum 3 |
| 2 | As of this e-mail, there has been no responses from the DDC. Currently the Bid date is next Wednesday April 19, 2023. It is requested that a time extension be added to the Bidding date if the DDC's responses are not issued this afternoon, to allow for reasonable time frame to review and incorporate your responses and the new Bid Item Schedule, into our proposal. The additional time will allow for a more comprehensive competitive proposal to be submitted. Any guidance for when or if the DDC plans to respond to the RFI's, will be greatly appreciated. | Please refer to Addendum 4 |
| 3 | On sheet U1, a 12" storm sewer (encased) on Murdock Ave from 209th St to 210th St including A-1 manholes to be paid by NYCDOT is noted on plan and in profile but there is no item for said sewer in the bid schedule. Please clarify if the work including encased storm sewer, A-1 manholes, catch basins & connections is indeed included in the contract. | Bid item (50.31ME12) has been added to the Bid schedule. Sheet 27 (U1) has been revised. See the reissued drawings in Addendum3 |
| 4 | Please refer to bid item 6.75 Grinding Existing Asphaltic Concrete Wearing Course. Can the DDC please verify this item and where it will occur? To our understanding, all roadway constructions within the given limits will be Full Depth Reconstruction. | This item will be used at adjustment areas as shown in the drawings for all streets with highway reconstruction and for streets specified as in page SW-9 Sections 7(A), In Streets Requiring Overlay, and 7(B), In Streets Not Requiring Overlay, as per the typical grinding detail asphaltic |

| No. | Bidders Questions | DDC Responses |
|-----|--|--|
| | | materials of Section 6.75 of the NYC DOT standard |
| | | highway specifications. |
| | | Also, quantity revised, see revised bid schedule. |
| 5 | The second set of bioswale plans (sheets GI-02 - GI-09) specify planting plans that are no | Please refer to the below listed planting plans from May 2022 GI standards for planting plans: |
| | longer available in the current edition of the NYC DEP Green Infrastructure Standards. For | 1032A -Dry-Mixed Sun/Shade (East/West
Facing) |
| | example, "RESIDENTIAL PLAN 1" is no longer part of the May 2022 GI Standards. Please | 1032B -Dry-Mixed Sun/Shade (East/West |
| | advise what planting schemes/schedules | Facing) • 1032C -Dry-Mixed Sun/Shade (East/West |
| | should be followed to determine the correct | Facing) |
| | amount and types of plants required for each GI asset. | 1032D -Combination Wet/Dry-Sun/Shade
(East/West Facing) |
| | | 1034A -Wet-Shady (North Facing) |
| | | 1040C -Wet-Mixed Sun/Shade (East/West
Facing) |
| | | 1043A -Wet-Mixed Sun/Shade (East/West |
| | | Facing) • 1046A -Combination Wet/Dry-Shady |
| | | (North Facing) |
| | | 1046B -Wet-Shady (North Facing) |
| | | 1249A -Combination Wet/Dry-Sun/Shade
(East/West Facing) |
| | | • 1249B -Wet-Mixed Sun/Shade (East/West Facing) |
| | | 1249C -Wet-Mixed Sun/Shade (East/West) |
| | | Facing) • 1250A -Combination Wet/Dry-Shady |
| | | (North Facing) |
| | | • 1250B -Wet-Shady (North Facing) |
| | | 1250C -Combination Wet/Dry-Shady
(North Facing) |
| | | • 1250D -Wet-Shady (North Facing) |
| | | • 1257A -Wet-Sunny (South Facing) |
| | | 1044-1A -Combination Wet/Dry-Sun/Shade
(East/West Facing) |
| | | 1044-1B -Combination Wet/Dry-Sun/Shade |
| | | (East/West Facing)1044-1C -Combination Wet/Dry-Sun/Shade |
| | | (East/West Facing) |
| | | 1044-1D -Wet-Shady (North Facing) |
| | | 1052-1B -Wet-Shady (North Facing) |

| No. | Bidders Questions | DDC Responses |
|-----|--|--|
| | | 1249-1A -Combination Wet/Dry-Sunny
(South Facing) 1249-1B -Wet-Sunny (South Facing) |
| | | Bid items 4.17 D3G, 4.17 D5G, 4.17 EG3G, 4.17 OG2G, 4.17 PG1G and 4.17PG2G are substituted with GI-4.17 D2G, GI-4.17 EG2G, GI-4.17 OG1G, GI-4.17 FB and GI-4.17 PG1G |
| | | Please note that for the substituted items, the specification language remains the same as the deleted items. The only change is that GI is prefixed to these item numbers. See the revised bid schedule. |
| 6 | Item 4.02 AF-R is not called out in the plans, and it is not called out in the "Specific pavement restoration provisions" on volume 3 of the specification book. Please tell us specifically where we need to put 2" of asphaltic concrete wearing course. Overlay of the road from curb to curb is not called out anywhere. Are we required to do a final overlay of all roads? | Added to Attachment B. Please refer to Revised SW Page 10. |
| 7 | Bid Item 4.02 AB-R- ASPHALTIC CONCRETE WEARING COURSE- 1.5" THICK: a. Please confirm this Item is only being used for permanent trench restoration on 115th Ave., 210th St., and Springfield Blvd. b. Please confirm Qty. Seems like the qty is SF but listed as SY. | a) For locations, refer to (7)(B) on page SW-9, (7)(B) In Streets Not Requiring Overlay. b) See revised bid schedule with revised quantity. |
| 8 | 2. Bid Item 4.02 AF: ASPHALTIC CONCRETE WEARING COURSE, 2" THICK: a. Please confirm this Item is only being used for the overlay of 115th Ave-between 211th St. and Springfield Blvd. b. Please confirm Qty. | Bid item 4.02 AF is substituted with 4.02 AF-R in bid schedule. (See revised page SW-10) a) For locations, refer to (7)(A) on page SW-9, (7) (A)In Street Requiring Overlay. b) See revised bid schedule with revised quantity. |
| 9 | 3. GI Bid Items – Excavation- In the specifications some items include excavation others do not. The problem is the total excavation qty. is not achieved. Example: Item GI-2.17 A- Gabion, Excavation is not | Please refer to Attachment C for revised quantities. |

| No. | Bidders Questions | DDC Responses |
|-----|---|---|
| | included, resulting in missing volume of materials the need to be removed and disposed. | |
| | a. Please clarify how excavation for the GI Items will be paid. | |
| 10 | Duplicated Bid Items- Multiple are still in Bid Schedule a. Please amend Bid Schedule Items. | Please refer to Question #20 of Addendum 3 |
| 11 | Bid Item 6.02 AAN – Unclassified Excavation a. Please confirm Qty. | See revised bid schedule with revised quantity |
| 12 | Bid Item 4.11 CA: a. Please provide additional information, Sections on where this item will be used. | Bid items 4.11 CA and 4.11 CC, have been removed from the Bid schedule. |
| 13 | We have submitted 6 – RFI's. As of this email, there has been no responses from the DDC. Currently the Bid date is this Wednesday April 19, 2023. It is requested that a time extension be added to the Bidding date since the DDC has been non-responsive to the RFI's that have been submitted thus far and it is anticipated an addendum is forthcoming with the engineer's responses. Reasonable time to review/digest and incorporate the responses will be needed to enable a comprehensive competitive proposal to be submitted. | Please refer to Addendum 4 |
| 14 | We have a number of pending pre-bid questions on this project. Is an addendum and/or postponement coming? | Please refer to Addendum 4 |
| 15 | On Bid item schedule same item has been listed twice with different quantities. 194 - GI-4.06 A - REINFORCED CONRETE APRON and 200 - GI-4.06A - REINFORCED CONRETE APRON. Please clarify. | Please refer to Question #20 of Addendum 3 |
| 16 | We have not received any response to our previous questions. We are requesting a week postponement from the current bid date. | Please refer to Addendum 4 |
| 17 | Bid item 4.02AF take of quantity based on specification subsection 71.41.4 is a fraction of bid quantity. Please verify. | See response to question #8 of this Addendum |

| No. | Bidders Questions | DDC Responses |
|-----|---|--|
| 18 | 12" ESVP Storm Sewer Encased in Concrete is missing. | Please refer to Question #12 of Addendum 3 |
| 19 | Standard 8'-0" Diameter Precast Manhole is missing. | Please refer to Question #5 of Addendum 3 |
| 20 | Due to the holiday, we are experiencing a delay in subcontractor and vendor pricing. As such, we respectfully request a bid postponement. | Please refer to Addendum 4 |
| 21 | We believe there is a repeated item. There is NYCDOT Bid Item 6.50 Cleaning of Drainage Structures and there is NYCDEP Bid Item 54.12CS Cleaning of Drainage Structures. Please verify or clarify the difference between the two. Based on the spec, they serve the same purpose. | Bid item 6.50 has been removed from the Bid schedule. |
| 22 | Please revise changes made on Amendment #3. Attachment C did not include several other changes made to bid items (added bid items, removed bid items, change in quantities). | Please see revised bid schedule in Attachment C of this Addendum |
| 23 | Drawing M1 (Sheet 74 of 91) - Under
Heading – INSTALLATION OF WATER MAINS
LESS THAN 20" DIAMETER –: | |
| | a. Note #6 - Confirm when performing / installing water mains and services less than 20" in dimeter, if Flagmen are specified by the Engineer "NO SEPARATE PAYMENT" will be made, and Flagmen Hrs. shall be included in all associated water main pay items | a. Confirmed |
| | b. Confirm Flagmen will NOT be paid under
Bid Item 6.52 CG: Crossing Guard for water
mains less than 20" in diameter | b. Confirmed |
| | c. Note #3 – States "PLACE TEMPORARY PAVEMENT OF 4" BINDER". Please advise how or what item this will be paid under or provide a new pay item. | c. 4.02CB – Asphaltic Concrete Mixture |
| 24 | Confirm Flagmen will NOT be paid under Bid Item 6.52 CG: Crossing Guard for water mains less than 20" in diameter. respond to the RFI's, will be greatly appreciated. | Confirmed |

| No. | Bidders Questions | DDC Responses |
|-----|---|---------------|
| 25 | Drawing M1 & M2 (Sheet 74 & 75 of 91): a. Please confirm all notes that state Temporary or Transition with Asphaltic concrete mixture or asphaltic mixture, will be paid under Bid Item 4.02 CB: Asphaltic Concrete Mixture. | Confirmed |
| 26 | Bid Item 6.25 RS Temporary Signs – a. Please confirm the quantity of 8,695 SF. | Confirmed |

<u>PROJECT NAME:</u> RECONSTRUCTION OF ROADWAY AND CONSTRUCTION OF SEWERS AND WATERMAINS REPLACEMENT -BOROUGH OF QUEENS.

ATTACHMENT B - REVISIONS TO THE DOCUMENTS

1)VOLUME 3 OF 3 :→ SW Pages → On Page SW-10, Item "4.02 AF" replaced with "4.02 AF-R"

<u>PROJECT NAME:</u> RECONSTRUCTION OF ROADWAY AND CONSTRUCTION OF SEWERS AND WATERMAINS REPLACEMENT -BOROUGH OF QUEENS.

<u>ATTACHMENT C - REVISIONS TO PASSPORT FORMS</u>

This Addendum initiates Round 5 of the procurement.

Please note that numbering of addenda is independent of rounds.

Questionnaire Changes:

- A) Updated Bid Schedule:
 - 1) Item 4.17 D3G, 4.17 D5G, 4.17 EG3G, 4.17 OG2G, 4.17 PG1G, 4.17 PG2G 4.02 AF, 6.50, 4.11 CA and 4.11 CC → Removed.
 - 2) Item GI-4.17 D2G, GI-4.17 EG2G, GI-4.17 OG1G, GI-4.17 FB and GI-4.17 PG1G, 4.02 AF-R → Item Added
 - 3) Item 6.75 ,4.02 AB-R and 6.02 AAN → Quantity Revised

Item Grid Changes:

None.

VOLUME 3 OF 3

TABLE OF CONTENTS

| <u>SECTION</u> | DESCRIPTION | |
|----------------|--|--|
| | SPECIFICATIONS AND STANDARDS OF NEW YORK CITY | |
| SCHEDULE A | GENERAL CONDITIONS TO CONSTRUCTION CONTRACT | |
| R – PAGES | REVISIONS TO STANDARD SPECIFICATIONS | |
| S- PAGES | SPECIAL PROVISIONS | |
| SW – PAGES | SEWER AND WATER MAIN REVISIONS TO SPECIFICATIONS | |
| I-PAGES | NEW SECTION | |
| EP7 – PAGES | GAS COST SHARING (EP7) STANDARD SPECIFICATIONS | |
| HAZ – PAGES | SPECIFICATIONS FOR HANDLING, TRANSPORTATION
AND DISPOSAL OF NONHAZARDOUS AND
POTENTIALLY HAZARDOUS CONTAMINATED
MATERIALS | |
| JB 4.0 – PAGES | JOINT BID | |

(NO TEXT ON THIS PAGE)

SPECIFICATIONS AND STANDARDS OF NEW YORK CITY

The following specifications and standards are incorporated into the Contract Documents by reference as though fully set forth herein.

1. Standard Specifications and Drawings for New York City Department of Transportation (NYCDOT) are available:

Online at: http://www1.nyc.gov/site/ddc/resources/publications.page

- a. NYC DOT Standard Highway Specifications
- b. NYC DOT Standard Details of Construction

Online at: https://www1.nyc.gov/html/dot/html/about/dotlibrary.shtml#spec

- c. NYC DOT Division of Street Lighting Standard Drawings
- d. NYC DOT Standard Specifications for Traffic Signals
- e. NYC DOT Standard Drawings for Traffic Signals

For purchase between 9:00 A.M. and 3:00 P.M. Bid Window, at 55 Water St., Ground Floor, NYC, N.Y. 10041. Tel. (212) 839-9435.

- f. NYC DOT Division of Street Lighting Specifications
- 2. The 2010 Americans with Disabilities Act (ADA) Standards; available online at: https://www.ada.gov/regs2010/2010ADAStandards/2010ADAStandards.htm
- 3. The 2013 Public Rights-of-Way Accessibility Guidelines (PROWAG); available online at: https://www.access-board.gov/files/prowag/PROW-SUP-SNPRM-2013.pdf
- 4. Standard Specifications and Drawings for New York City Department of Environmental Protection (NYCDEP) are available online at: http://www1.nyc.gov/site/ddc/resources/publications.page
 - a. NYC DEP Standard Sewer and Water Main Specifications, August 8, 2022
 - b. NYC DEP Instructions to Architect/Engineers Specifications for Concrete, January 1992
 - c. NYC DEP General Specification 11-Concrete, November 1991
 - d. NYC DEP Sewer Design Standards, August 2018
 - e. NYC DEP Water Main Standard Drawings, December 2020
 - f. Specifications for Trunk Main Work, July 2014
 - g. Standard Green Infrastructure Specifications September 1,2021
- 5. Standard Design and Guidelines for Green Infrastructure Practices, latest version, available only online at: https://www1.nyc.gov/assets/dep/downloads/pdf/water/stormwater/green-infrastructure/green-infrastructure-standard-designs.pdf
- Standard Specifications and Drawings for New York City Fire Department Communications facilities of New York City are available online at https://www1.nyc.gov/assets/fdny/downloads/pdf/about/fdny-plant-operations-standard-drawings-specifications.pdf or for pick up from the FDNY Facilities Management Bureau, Plant Operations Engineering, 316 Sgt. Beers Avenue Cluster 1 Box 16, Fort Totten, N.Y. 11359. Contact: Mr. Ed Durkin, Tel. (718) 281-3933
- 7. Tree Planting Standards of the City of New York Parks & Recreation are available at the following Department of Parks & Recreation website: http://www.nycgovparks.org/pagefiles/53/Tree-Planting-Standards.pdf
- 8. Standards and Specifications for Utility Joint Bid work are available online at http://www1.nyc.gov/site/ddc/resources/publications.page
 - a. CET SPECIFICATIONS AND SKETCHES, dated November 2010
 - b. JOINT-BIDDING SPECIFICATIONS AND SKETCHES FOR MANHATTAN, Issued August 1, 2005

8/8/2022 Page 1 of 1

SCHEDULE A

(GENERAL CONDITIONS TO CONSTRUCTION CONTRACT (INCLUDING GENERAL CONDITIONS RELATED TO ARTICLE 22 – INSURANCE) PART I. REQUIRED INFORMATION

| INFORMATION FOR BIDDERS SECTION 26 BID SECURITY | Required provided the TOTAL BID PRICE set forth on the Bid Form is \$1,000,000. or more. |
|--|---|
| The Contractor shall obtain a bid security in the amount indicated to the right. | Certified Check: 2% of Bid Amount or Bond: 10% of Bid Amount |
| INFORMATION FOR BIDDERS SECTION 26 PERFORMANCE AND PAYMENT BONDS | Required for contracts in the amount of \$1,000,000 or more. |
| The Contractor shall obtain performance and payment bonds in the amount indicated to the right. | Performance Security and Payment Security shall each be in an amount equal to 100% of the Contract Price. |
| INFORMATION FOR BIDDERS DEPARTMENT OF DESIGN AND CONSTRUCTION SAFETY REQUIREMENTS | ■ Project Safety Representative |
| The Contractor shall provide the safety personnel as indicated to the right. | Dedicated, full-time Project Safety
Manager |
| CONTRACT ARTICLE 14 DATE FOR SUBSTANTIAL COMPLETION The Contractor shall substantially complete the Work in the number of calendar days indicated to the right. | See Page SA-4 |
| CONTRACT ARTICLE 15 LIQUIDATED DAMAGES If the Contractor fails to substantially complete the Work within the time fixed for substantial completion plus authorized time extensions or if the Contractor, in the sole determination of the Commissioner, has abandoned the Work, the Contractor shall pay to the City the amount indicated to the right. | \$7 <u>000</u> for each consecutive calendar day over substantial completion time |
| CONTRACT ARTICLE 17. SUB-CONTRACTOR The Contractor shall not make subcontracts totaling an amount more than the percentage of the total Contract price indicated to the right. | Not to exceed 35 % of the Contract price |

| | · · · · · · · · · · · · · · · · · · · |
|---|---|
| CONTRACT ARTICLE 21. RETAINAGE The Commissioner shall deduct and retain until the substantial completion of the Work the percent | 5 % of the value of the Work |
| value of the Work indicated to the right. CONTRACT ARTICLE 22. (Per Directions Below) | See pages SA-5 through SA-12 |
| CONTRACT ARTICLE 24. DEPOSIT GUARANTEE As security for the faithful performance of its obligations, the Contractor, upon filing its requisition for payment on Substantial Completion, shall deposit with the Commissioner a sum equal to the percentage of the Contract price indicated to the right. | 1% of Contract price |
| CONTRACT ARTICLE 24. PERIOD OF GUARANTEE | Eighteen (18) Months, excluding Trees |
| Periods of maintenance and guarantee other than the period set forth in Article 24.1 are indicated to the right. | Twenty-four (24) Months for Tree
Planting |
| CONTRACT ARTICLE 75. COMPENSATION TO BE PAID TO CONTRACTOR The City shall pay and the Contractor shall accept in full consideration for the performance of the Contract, subject to additions and deductions as provided herein, the total sum shown in the column to the right, being the amount at which the Contract was awarded to the Contractor at a public letting thereof, based upon the Contractor's bid for the Contract. | Amount for which the Contract was Awarded: Dollars (\$) |
| CONTRACT ARTICLE 79. PARTICIPATION BY MINORITY-OWNED AND WOMEN-OWNED BUSINESS ENTERPRISES IN CITY PROCUREMENT | See M/WBE Utilization Plan in PASSPort |

STANDARD HIGHWAY SPECIFICATIONS SECTION 6.40 LIQUIDATED DAMAGES FOR ENGINEER'S FIELD OFFICE

If the Contractor fails to satisfactorily provide the field office and all equipment specified in **Section 6.40 - Engineer's Field Office**, and/or if a cited deficiency exceed seventy two (72) hours after notice from the Engineer in writing, or is permitted to recur, liquidated damages will be assessed in the amount specified herein for each subsequent calendar day or part thereof that a cited deficiency resulting in nonpayment, as described in **Section 6.40.5**. is not corrected.

\$ <u>500.00</u> for each calendar day of deficiency

STANDARD HIGHWAY SPECIFICATIONS SECTION 6.70 LIQUIDATED DAMAGES FOR MAINTENANCE AND PROTECTION OF TRAFFIC

- \$ <u>250.00</u> for each instance of failure to comply with the Maintenance and Protection of Traffic requirements within three (3) hours after written notice from the Engineer.
- \$ 500.00 for each and every hour of failing to open the entire width of roadway to traffic the morning following a night/weekend work operation.

STANDARD HIGHWAY SPECIFICATIONS SECTION 7.13 LIQUIDATED DAMAGES FOR MAINTENANCE OF SITE

If the Contractor fails to comply, within three (3) consecutive hours after written notice from the Engineer, with the requirements of **Section 7.13** - **Maintenance of Site**, the Contractor shall pay to the City of New York, until such notice has been complied with or rescinded, the sum specified above per calendar day, for each instance of such failure, as liquidated damages and not as a penalty, for such default.

\$ <u>1400.00</u> for each calendar day, for each occurrence

Date for Substantial Completion (Reference: Article 14)

The Contractor shall substantially complete the Work within the Final Contract Duration determined in accordance with the terms and conditions set forth herein.

The Base Contract Duration for this project is _____consecutive calendar days ("ccds").

The Final Contract Duration shall be the Base Contract Duration when a check mark is indicated before the word "NO", below, and shall be the Base Contract Duration adjusted by the table set forth below when a check mark is indicated before the word "YES", below.

| YES | NO |) |
|-----|-----|--------|
| | YES | YES NO |

When the Final Contract Duration is indicated above to be adjusted by the table below, the table may increase the Base Contract Duration depending on the date of scheduled substantial completion to avoid a scheduled substantial completion of the Work during the winter months. The date of scheduled substantial completion shall be determined by adding the Base Contract Duration to the date specified to commence work in the written Notice to Proceed. The Final Contract Duration shall then be determined as follows:

- (a) Find the row that corresponds to the month of substantial completion based on the Base Contract Duration added to the date specified to commence work in the written Notice to Proceed.
- (b) Find the number of days to be added to the Base Contract Duration in the table below. Add that number of days to the Base Contract Duration to obtain the Final Contract Duration in consecutive calendar days.

| Month of Substantial Completion based on the Base | Number of Days of
adjustment |
|---|---------------------------------|
| Contract Duration | |
| January | 150 |
| February | 120 |
| March | 90 |
| April | 60 |
| May | 30 |
| June | 0 |
| July | 0 |
| August | 0 |
| September | 0 |
| October | 0 |
| November –December 15 | 0 |
| December 16 – December 31 | 180 |

In addition, should Item No. 9.30, "Storm Water Pollution Prevention," exist in the Contract and the required Storm Water Pollution Prevention Plan (SWPPP) does not conform to NYSDEC's recommended Standards, an additional 60 ccd shall be added to the above Final Contract Duration.

(GENERAL CONDITIONS RELATING TO ARTICLE 22 – INSURANCE)

PART II. TYPES OF INSURANCE, MINIMUM LIMITS AND SPECIAL CONDITIONS

<u>Note</u>: All certificate(s) of insurance submitted pursuant to Contract Article 22.3.3 must be accompanied by a Certification by Broker consistent with Part III below and include the following information:

- For each insurance policy, the name and NAIC number of issuing company, number of policy, and effective dates;
- Policy limits consistent with the requirements listed below;
- Additional insureds or loss payees consistent with the requirements listed below;
 and
- The number assigned to the Contract by the City (in the "Description of Operations" field).

Insurance indicated by a blackened box (■) or by X in a □ to left will be required under this contract

| Types of Insurance
(per Article 22 in its entirety, including listed
paragraph) | Minimum Limits and Special Conditions |
|---|--|
| | The minimum limits shall be \$ 3,000,000 per occurrence and \$ 6,000,000 per project aggregate applicable to this Contract . |
| ■ Commercial General Liability Art. 22.1.1 | Additional Insureds: City of New York, including its officials and employees, with coverage at least as broad as ISO Form CG 20 10 and CG 20 37, All person(s) or organization(s), if any, that Article 22.1.1(b) of the Contract requires to be named as Additional Insured(s), with coverage at least as broad as ISO Form CG 20 26. The Additional Insured endorsement shall either specify the entity's name, if known, or the entity's title (e.g., Project Manager), Consolidated Edison, Inc Verizon Communications, Inc. National Grid Crown Castle International Corp |

| | | Workers' Compensation, Employers' Liability, and Disability Benefits Insurance: Statutory per New York State law without regard to jurisdiction. |
|--|--|---|
| ■ Workers' Compensation ■ Disability Benefits Insurance ■ Employers' Liability □ Jones Act □ U.S. Longshoremen's and Hark Compensation Act | Art. 22.1.2
Art. 22.1.2
Art. 22.1.3
Art. 22.1.3
For Workers
Art. 22.1.3 | Note: The following forms are acceptable: (1) New York State Workers' Compensation Board Form No. C-105.2, (2) State Insurance Fund Form No. U-26.3, (3) New York State Workers' Compensation Board Form No. DB-120.1 and (4) Request for WC/DB Exemption Form No. CE-200. The City will not accept an ACORD form as proof of Workers' Compensation or Disability Insurance. Jones Act and U.S. Longshoremen's and Harbor Workers' Compensation Act: Statutory per U.S. Law. Additional Requirements: |
| □ Builders' Risk | Art. 22.1.4 | □ Required: 100% of total bid amount □ Required: 100 % of total bid amount for Item(s): Contractor the Named Insured; the City both an Additional Insured and one of the loss payees as its interests may appear. If the Work does not involve construction of a new building or gut renovation work, the Contractor may provide an installation floater in lieu of Builders Risk insurance. Note: Builders Risk Insurance may terminate upon Substantial Completion of the Work in its entirety. |

| ■ Commercial Auto Liability Art. 22.1.5 | \$ 2,000,000 per accident combined single limit If vehicles are used for transporting hazardous materials, the Contractor shall provide pollution liability broadened coverage for covered vehicles (endorsement CA 99 48) as well as proof of MCS 90 Additional Insureds. |
|--|---|
| □Contractors Pollution Liability Art. 22.1.6 | \$ 5,000,000 per occurrence \$ 5,000,000 aggregate Additional Insureds: 1. City of New York, including its officials and employees, and 2 3 |
| ☐ Marine Protection and Indemnity Art. 22.1.7(a) | \$each occurrence \$aggregate Additional Insureds: 1. City of New York, including its officials and employees, and 2 3 |
| ☐ Hull and Machinery Insurance Art. 22.1.7(b) | \$ per occurrence \$ aggregate Additional Insureds: 1. City of New York, including its officials and employees, and 2 3 |

| ☐ Marine Pollution Liability | Art. 22.1.7(c) | \$\frac{1,000,000}{1,000,000}\$ per occurrence \$\frac{1,000,000}{2,000}\$ aggregate Additional Insureds: 1. City of New York, including its officials and employees. 2. 3. |
|--|---|--|
| [OTHER] | Art. 22.1.8 | |
| ☐ Railroad Protection Liability Policy | , | |
| (ISO-RIMA or equivalent form) ap Permittor covering the work to be the designated site and affording damages arising out of bodily injure physical damage to or destruction including damage to the Insured's and conforming to the following: Policy Endorsement CG 28 31 - Exclusion Amendment is require endorsed onto the policy when environmental-related work and exposures exist. Indicate the Name and address Contractor to perform the work, and the name of the railroad prothe work is being performed and Permit. Evidence of Railroad Protective Insurance, must be provided in Original Policy. A detailed Insura (ACORD or Manuscript Form) wascepted pending issuance of the Policy, which must be provided of the Binder Approval. | performed at protection for ry or death, of property, sown property Pollution ed to be /or of the the Contract # operty where death and the Agency Liability the form of the ance Binder will be the Original | \$ 2,000,000 per occurrence \$ 6,000,000 annual aggregate Named Insureds: 1. New York City Transit Authority (NYCTA), the Manhattan and Bronx Surface Transit Operation Authority (MaBSTOA), the Staten Island Rapid Transit Operation Authority (SIRTOA), MTA Capital Construction Co., the Metropolitan Transportation Authority (MTA) including its subsidiaries and affiliates, and the City of New York (as Owner) and all other indemnified parties. |

[OTHER] Art. 22.1.8

Professional Liability

- A. The Contractor's Professional Engineer shall maintain and submit evidence of Professional Liability Insurance in the minimum amount of \$1,000,000 per claim. The policy or policies shall include an endorsement to cover the liability assumed by the Contractor under this Contract arising out of the negligent performance of professional services or caused by an error, omission or negligent act of the Contractor's Professional Engineer or anyone employed by the Contractor's Professional Engineer.
- B. Claims-made policies will be accepted for Professional Liability Insurance. All such policies shall have an extended reporting period option or automatic coverage of not less than two (2) years. If available as an option, the Contractor's Professional Engineer shall purchase extended reporting period coverage effective on cancellation or termination of such insurance unless a new policy is secured with a retroactive date, including at least the last policy year.

[OTHER]

Art. 22.1.8

■ Engineer's Field Office

Section 6.40, Standard Highway Specifications

Fire insurance, extended coverage and vandalism, malicious mischief and burglary, and theft insurance coverage in the amount of \$40,000

[OTHER] Art. 22.1.8

☐ The Following Additional Insurance Must Be Provided:

Umbrella/Excess Liability Insurance - The Contractor shall provide Umbrella/Excess Liability Insurance in the minimum amount of \$10,000,000 per Occurrence and \$10,000,000 in Aggregate. The policy terms and condition should be at least as broad as the underlying policies. The underlying policies should comply with the insurance provision as outlined by the contract. Defense cost should be in addition to the limit of liability. The City of New York, including its officials and employees, should be included as additional insured as respects to the noted project.

SCHEDULE A (GENERAL CONDITIONS TO CONSTRUCTION CONTRACT) (GENERAL CONDITIONS RELATING TO ARTICLE 22 – INSURANCE)

PART III. CERTIFICATES OF INSURANCE

All certificates of insurance (except certificates of insurance solely evidencing Workers' Compensation Insurance, Employer's Liability Insurance, and/or Disability Benefits Insurance) must be accompanied by one of the following:

(1) the Certification by Insurance Broker or Agent on the following page setting forth the required information and signatures;

-- OR --

(2) copies of all policies as certified by an authorized representative of the issuing insurance carrier that are referenced in such certificate of insurance. If any policy is not available at the time of submission, certified binders may be submitted until such time as the policy is available, at which time a certified copy of the policy shall be submitted.

CITY OF NEW YORK CERTIFICATION BY INSURANCE BROKER OR AGENT

The undersigned insurance broker represents to the City of New York that the attached Certificate of Insurance is accurate in all material respects.

| [Name of broker or agent (typewritten)] |
|---|
| [Address of broker or agent (typewritten)] |
| |
| [Email address of broker or agent (typewritten)] |
| [Phone number/Fax number of broker or agent (typewritten)] |
| [Signature of authorized official, broker, or agent] |
| [Name and title of authorized official, broker, or agent (typewritten)] |
| state of)
) ss.:
County of) |
| county of) |
| worn to before me this day of, 20 |
| IOTARY PUBLIC FOR THE STATE OF |

SCHEDULE A

(GENERAL CONDITIONS TO CONSTRUCTION CONTRACT)

PART IV. ADDRESS OF COMMISSIONER

Wherever reference is made in Article 7 or Article 22 to documents to be sent to the Commissioner (e.g., notices, filings, or submissions), such documents must be sent through email to insurance@ddc.nyc.gov. Hard copy documents of the above requirement are no longer required.

(NO FURTHER TEXT ON THIS PAGE)

SA-12

R-PAGES

REVISIONS TO STANDARD SPECIFICATIONS

NOTICE

The Specification Bulletin(s) ("SB(s)") referenced in this Section (R-Pages) may consist of revisions to the following Standard Specifications:

- New York City Department of Transportation ("NYC DOT") Standard Highway Specifications, dated 5/16/2022;
- New York City Department of Environmental Protection ("NYC DEP") Standard Sewer and Water Main Specifications, dated 8/8/2022; and
- NYC DEP Specifications for Trunk Main Work, dated 7/2014.

The SB(s) modify and supersede portions of the applicable Standard Specifications. The provisions contained in this Contract's I-Pages, S-Pages and SW-Pages may further modify the applicable Standard Specifications.

The following active SB(s) are included as part of this contract:

• SB 22-006 - INCREMENTAL COST NEAR TRANSIT FACILITIES

The SB(s) are available online at:

http://www1.nyc.gov/site/ddc/resources/specification-bulletins.page

(NO FURTHER TEXT ON THIS PAGE)

11/7/2022 R-1



GENERAL AND SPECIAL PROVISIONS:

- (A) GENERAL PROVISIONS
- (B) HIGHWAY PROJECT SPECIFIC PROVISIONS
- (C) SEWER & WATER MAIN PROJECT SPECIFIC PROVISIONS
- (D) GREEN INFRASTRUCTURE PROVISIONS

NOTICE

THE PAGES CONTAINED HEREIN (S-PAGES) ARE GENERAL AND SPECIAL PROVISIONS THAT APPLY TO THE WORK AND ARE PART OF THE CONTRACT DOCUMENTS.



TABLE OF CONTENTS

(A) GENERAL PROVISIONS

| ARTICLE | DESCRIPTION | PAGE NO. |
|---------|--|----------|
| Α | LINES AND GRADES | S-1 |
| В | SPECIFIC TRAFFIC STIPULATIONS | S-1 |
| С | HOLIDAYS CONSTRUCTION EMBARGO | S-1 |
| D | CONTRACT ITEMS THAT INCLUDE BACKFILL AS PART OF THEIR WORK | S-2 |
| Е | ACCELERATED PROJECT SCHEDULE AND COMBINATION OF STAGES | S-2 |
| F | DISPOSAL OF EXCESS EXCAVATED MATERIAL | S-2 |
| G | NO EXTENSIONS OF TIME FOR WINTER SHUT-DOWN | S-2 |
| Н | PRIVATE UTILITY HARDWARE ADJUSTMENTS | S-2 |
| I | SURVEY MONUMENTS | S-2 |
| J | RESTORATION OF ADJACENT AREAS | S-2 |
| K | FLAGGERS | S-2 |
| L | FUEL COST | S-3 |
| М | NYCDPR CONSTRUCTION PERMITS AND OTHER REQUIREMENT | S S-3 |
| N | START OF CONTRACT WORK | S-4 |
| 0 | STANDARD WORKING HOURS | S-4 |
| Р | TREE BARRIERS | S-4 |
| Q | UTILITIES | S-4 |
| R | HOUSE CONNECTIONS | S-4 |
| S | STREET LIGHT AND TRAFFIC SIGNAL | S-4 |
| Т | SAW CUT | S-5 |
| U | PRE-CONSTRUCTION STAGE | S-5 |

| ARTICLE | DESCRIPTION | PAGE NO. |
|---------|--|----------|
| V | EXISTING SEWERS. WATER AND APPURTENANCE | S-5 |
| W | RECONNECTING EXISTING SEWERS TO NEW MANHOLES | S-5 |
| Χ | VIBRATION MONITORING | S-5 |
| Υ | CITY ASSETS | S-6 |
| Z | "AS-BUILT" DRAWINGS FOR WATER MAINS AND APPURTENANCES 24-INCHES (600-MM.) AND LARGER | S-6 |
| AA | NO ADDITIONAL PAYMENT | S-7 |
| AB | SHEETING AND EXCAVATION AT TRANSIT FACILITIES | S-7 |
| AC | ARCHAEOLOGICAL DISCOVERIES | S-7 |
| AD | USE OF CITY WATER | S-8 |
| AE | PUBLIC DISSEMINATION OF INFORMATION | S-8 |
| AF | PRICES TO INCLUDE | S-9 |

(B) HIGHWAY PROJECT SPECIFIC PROVISIONS

(NO TEXT)

SKETCHES / DRAWINGS

(NO TEXT)

(C) SEWER & WATER MAIN PROJECT SPECIFIC PROVISIONS

(NO TEXT)

(D) GREEN INFRASTRUCTURE PROVISIONS

(NO TEXT)

(NO TEXT ON THIS PAGE)

(A) GENERAL PROVISIONS

- A. <u>LINES AND GRADES</u>. The Contractor must furnish lines and grades in accordance with Section 1.06.27 of the NYCDOT Standard Highway Specifications, except that survey controls established for this project may no longer exist and the Contractor will be required to re-establish the survey control information using official Borough Survey Control Monuments and Bench Marks, where they exist. The Contractor must check with Topographic Section of the Borough President's Office as to the reliability and accuracy of the data to be used for lines and grades.
- B. <u>SPECIFIC TRAFFIC STIPULATIONS</u>. Under this contract, the Contractor must perform the work in strict accordance with the requirements of Section 6.70 in the Standard Highway Specifications, specific traffic stipulations as called for on the plans, Office of Construction Mitigation and Coordination (OCMC) Traffic Stipulations attached to the end of these Special Provisions, and the directions of the Engineer. In case of a conflict, the Engineer's decision will be final.

The Contractor must plan and schedule the work in order to accommodate all special events listed in the NYCDOT Special Events Annual Calendars. The calendars are available at the following link:

https://nycdot.sharepoint.com/:f:/s/publicshare/Ei2XN4G99_JFkdrtjD_cJ0QBtSPr2xhVrApcqAs1KSLpeA?e=j276PF

In addition, the cost of compliance with requirements of the OCMC Traffic Stipulations, unless otherwise provided for, will be deemed included in the prices bid for all scheduled items.

C. <u>HOLIDAY CONSTRUCTION EMBARGO</u>. A special Holiday Construction Embargo will be in effect on the Friday of the week preceding Thanksgiving Day week from 6:00 AM to 11:59 PM and again from the Monday of Thanksgiving Day week from 6:00 AM through January 2, at 11:59 PM. Roadway and sidewalk construction activities will be restricted during the embargo period on the streets listed below*.

Any permits issued prior to the date of this notice, for work during this embargo period on the streets listed below* which do not already have the permit stipulation "410" are hereby suspended for the period noted above. All permittees must comply with this embargo unless a special waiver is granted by OCMC. Waiver requests must be filed at least thirteen days before Thanksgiving Day, in the Permit Office by filing a "Request for Roadway/Sidewalk Permits During "Embargo Periods" and submitting supporting documentation. Waiver requests should only be submitted for critical reasons for a specific project. If a waiver is granted, the applicant will be notified so they can apply for the approved permits. Waivers <u>are not</u> required for ongoing Building Construction Activity Permits which already include the "410" permit stipulation. Waiver request forms may be obtained at any Permit Office or on the Department of Transportation's website at:

http://www.nyc.gov/html/dot/downloads/pdf/holidayembapp.pdf

Prior to this embargo period all necessary measures must be taken so that all roadways and sidewalks are in proper condition to allow for the expeditious and safe movement of vehicular, bicycle and pedestrian traffic. Tool carts, cable reels, containers, and material stored on roadways must be removed during the embargo period.

The opening of utility access covers is prohibited on any of the streets noted below** between the hours of 6:00 AM and midnight unless the utility or Contractor files for an Emergency Authorization Number as required by Section 2-07 of the Department of Transportation's Highway Rules. The planned opening of utility access covers may occur during the hours of 12:01 AM and 5:59 AM where no authorization number is required.

Temporary restoration of the streets and sidewalks and removal thereof, if required for the Holiday Embargo period, will be paid for under the appropriate scheduled items.

No extension of time due to the shutdown period will be granted to the Contractor for completion of the work.

^{*} Please note that this embargo only applies to NYCDOT construction permits.

^{**} List of street and maps of the affected locations are available by borough on the Department of Transportation's website at: http://www.nyc.gov/html/dot/html/motorist/trafalrt.shtml

- D. <u>CONTRACT ITEMS THAT INCLUDE BACKFILL AS A PART OF THEIR WORK.</u> The following will pertain to all contract items that have backfill as a part of their work: Backfilling will comply with Subsection 4.11.3 of the Standard Specifications and no additional payment will be made for any Highway or Street Lighting work item requiring Contractor to furnish additional fill material to meet these requirements when backfilling.
- E. <u>ACCELERATED PROJECT SCHEDULE AND COMBINATION OF STAGES</u>. Contractor will plan and/or stage his/her work schedule using all hours/days available. Contractor is advised that all applicable unit prices will include, for the purpose of this contract, all overtime costs, premium time costs, shift differentials required to complete construction within the specified "Time(s) of Completion" stipulated in this contract.

Contractor will be permitted to accelerate this project, to combine stages and/or work sequences. Any such changes will be shown in the construction schedule, to be furnished in accordance with the General Provisions of the Standard Specifications.

- F. <u>DISPOSAL OF EXCESS EXCAVATED MATERIAL</u>. All excess excavated material, with the exception of contaminated material, will become the property of the Contractor and will be properly disposed of away from the site, at the Contractor's expense. Contaminated material will be disposed of separately in accordance with contract requirements.
- G. <u>NO EXTENSION OF TIME FOR WINTER SHUT-DOWN</u>. Where the Contractor's approved work schedule for installing sidewalk, curb, roadway base and/or pavement falls within the winter period of December 1st through April 1st, the Contractor will <u>NOT</u> be granted an extension of time for completion of this contract due to the winter shut-down period, unless otherwise provided in Schedule A.
- H. <u>PRIVATE UTILITY HARDWARE ADJUSTMENTS.</u> will be performed by the owning utility company or its agent, at its expense. The Contractor must notify the utility company 72 hours prior to start of work at each location where its hardware requires adjustment.
- I. <u>SURVEY MONUMENTS</u>. When working in the vicinity of survey monument the Contractor will hand excavate per Item 8.02 AB-S, 8.02 A and 8.02 B (as applicable), at City Survey Monuments, for a distance of five (5) feet around each monument, as directed by the Engineer.
- J. <u>RESTORATION OF ADJACENT AREAS</u>. The Contractor will be required to remove all form work. In planting strip areas, the Contractor will be required to restore areas damaged as a result of the Contractor's operations, to the satisfaction of the Engineer, with sod. The Contractor will also, as directed by the Engineer, make safe adjacent areas to the Contractor's work, such as: restoring missing or damaged pavement markings that were removed or damaged as a result of the Contractor's operations (as per requirements of Section 6.44 in the Standard Specifications); resetting granite blocks in tree pits; and, applying binder mixture (Item 4.02 CA or as applicable) where badly broken sidewalk or curb may create a dangerous condition just outside his area of operation, where and when directed by the Engineer.

All restoration work must be performed to the satisfaction of the Engineer.

K. <u>FLAGGERS.</u> The Contractor is notified that wherever the Item No. "6.52" and words "flagger", "flagperson" and "flagman" are used in the contract documents and drawings it will mean the Item No. "6.52 CG" and the words "Crossing Guard", respectively. The Contractor is advised that until the Comptroller of the City of New York sets a prevailing wage rate for crossing guards, there are no prevailing wage rates for crossing guards.

For projects that require compliance with the Davis-Bacon Act, wherever the Item No. "6.52" and words "flagger", "flagperson" and "flagman" are used in the contract documents and drawings it will mean the Item No. "6.52 FED" and the words "Uniformed Flagperson", respectively.

FUEL COST. The Contractor is notified that the fuel cost per gallon used in the formula under Sub-Article 26.2.8 of the Standard Construction Contract for Extra Work will be derived from the fuel price index for the United States East Coast published weekly by the United States Energy Information Administration ("USEIA"), and available on website http://www.eia.gov/petroleum/gasdiesel/. The USEIA-published cost per gallon for the applicable fuel on the East Coast for the week in which the first day of each calendar guarter during the contract term occurs (i.e., January 1st, April 1st, July 1st and September 1st) will be used in the reimbursement formula for all Extra Work invoiced that was performed during that calendar quarter. Should the USEIA stop publishing this fuel price index, the fuel cost per gallon will be determined by reference to a substitute index to be agreed upon by the Contractor and the City.

M. NYCDPR CONSTRUCTION PERMITS AND OTHER REQUIREMENTS.

- 1. At least thirty (30) days prior to the upcoming start of construction at or near the New York City Department of Parks and Recreation (NYCDPR) land, the Contractor is required to issue a notice to NYCDPR about the start of construction activity. At least 30 days in advance of the Order to Work Date, the Contractor must notify the New York City Department of Parks and Recreation (NYCDPR) of the upcoming start of construction by emailing interagency@parks.nyc.gov.
- 2. Parks Construction Permits are required for all work on Parkland. Construction Permits may also be required for work on sidewalks adjacent to Parks properties or other areas maintained by NYCDPR such as Greenstreets depending on the scope of work. It is the Contractor's responsibility to coordinate with Parks via email at interagency@parks.nyc.gov to establish whether Construction Permits are required for the contract scope of work.
- 3. The Contractor will not be permitted to store, stage, stockpile, barricade, lay down construction materials or equipment, or otherwise impede access to Parkland, Greenstreets, or sidewalks in the right-of-way fronting Park properties unless such permission is granted by NYCDPR via issuance of a Parks Construction Permit.
- 4. The Contractor must obtain the necessary Parks Construction Permit from NYCDPR prior to the start of work on Parkland or areas under Parks' jurisdiction. The Construction Permit application is found online at https://www.nycgovparks.org/permits/construction.
- 5. When no Construction Permit is required, the contactor must notify Parks at interagency@parks.nyc.gov at least one week in advance of any construction adjacent to Greenstreets or in the right-of-way fronting Parks properties to allow for coordination as needed.
- 6. The Contractor is responsible for the protection of any Greenstreets, sidewalks, and other landscape features under NYCDPR jurisdiction that are adjacent to or enclosed by the construction area, including hardscape, landscape, shrubs, and trees. Any areas and features disturbed or damaged during construction activity are the responsibility of the Contractor to restore and repair.
- 7. Many NYCDPR properties are indicated on the publicly accessible online mapping resource of the New York City Department of Information Technology and Telecommunications (DOITT) at http://maps.nyc.gov/doitt/nycitymap/. However, the map is not exhaustive, and Contractors should confirm Parks properties in the vicinity of their work with NYCDPR.
- 8. The Contractor must take necessary precautions to prevent interference with or damage to utilities or other facilities during construction. The cost of all work connected with

maintaining and protecting utilities affected by the work be borne by the Contractor and the cost will be deemed included in the price bid for the various items in the contract.

- 9. In the event the Contractor damages an existing utility or interrupts utility service, the Contractor will immediately notify its owner and the Engineer and must commence repair/replacement work as instructed by the Engineer.
- 10. In the event the Contractor causes an interruption in utility service, the Contractor will immediately arrange for service to be restored and may not cease the repair work until service is restored. The Contractor will not continue work until the service is restored, unless otherwise directed by the Engineer. All corrective utility work will be acceptable to the engineer and the subject utility owner.
- 11. If any utility service or connection of unknown ownership is encountered during construction which appears to enter or serve Parkland, Contractor must contact Parks at interagency@parks.nyc.gov to inquire if Parks is the owner of such utility.
- N. <u>START OF CONTRACT WORK</u>. The Contractor is notified that a Notice To Proceed (NTP) date will be issued for work to commence within 21 to 30 Days of Contract Registration.
- O. <u>STANDARD WORKING HOURS:</u> In absence of OCMC Traffic Stipulations, Section 1.06.23 (P) of NYC DOT STANDARD HIGHWAY SPECIFICATIONS regarding standard working hours is to be followed is to be followed. Work performed outside the standard working hours must be pre-approved by NYC DDC.
- P. <u>TREE BARRIERS</u>. The Contractor will furnish, install, maintain and subsequently remove temporary Protective Tree Barriers. Protective Tree Barriers will be Type B, unless otherwise directed by the Engineer, and will be constructed and installed as shown on the Protective Tree Barrier sketch in Department Of Transportation, Standard Highway Details Of Construction, Drawing No. H-1046A, as directed by the Engineer, and in accordance with Department of Parks and Recreation requirements.

Price of the tree barriers must be included in the in the unit prices bid for all scheduled items.

- Q. <u>UTILITIES</u>. All utility locations and invert elevations are not guaranteed, nor is there any guarantee that all existing utilities, whether functional or abandoned within the project area are shown.
- R. <u>HOUSE CONNECTIONS</u>. All existing house connections will be maintained and supported during construction. The Contractor will replace any existing house connection damaged as a result of the Contractor's construction operations as ordered by the Engineer at no cost to the City.
- S. <u>STREET LIGHT AND TRAFFIC SIGNAL</u>. The Contractor is responsible for any damage to the existing street lighting and traffic signal equipment, including underground conduits and the safety of both pedestrian and vehicular traffic for the duration of the contract.

Should any conduits, cables or foundations need repair due to the Contractor's negligent operations during construction, all work will be performed according to NYCDOT Bureau of Traffic's Standard Drawings and Specifications and City of New York DOT System Engineering Specifications (dated November 2013) at the sole expense of the Contractor.

It is the Contractor's responsibility to secure an approved electrical Contractor to perform all traffic signal work (if any). For list of approved electrical Contractors, contact Bjorn Seedan or James Celentano, New York City Department of Transportation at (212) 839-3790.

- T. <u>SAW CUT</u>. The Contractor is advised that where the existing roadway pavement is designated to be replaced from curb to curb, then no full depth saw cutting of pavement for sewer and water main trenches will be required, except at the limits of full width pavement restoration. No separate or additional payment will be made for any saw cutting.
- U. <u>PRE-CONSTRUCTION STAGE.</u> The Contractor is advised that the Base Contract Duration (consecutive calendar days "ccds") must also include pre-construction stage from the Notice To Proceed date. During this stage the Contractor is required to submit the necessary shop drawings, obtain all permits and submit the health and safety plan for review and approval. The Engineer's field office will also need to be established during this pre-construction stage period. Failure to comply with the pre-construction stage requirements may result in assessing liquidated damages to the Contractor for everyday beyond the pre-construction stage duration. The liquidated damage will be of equivalent value as identified in the Schedule A for work beyond the construction completion date.
- V. <u>EXISTING SEWERS, WATER AND APPURTENANCE</u>. The Contractor is notified that at some locations there may exists sewers, manholes, water mains, etc., which are to remain undisturbed and are in close proximity to the line of the proposed work. The Contractor exercise extreme care, minimize the trench width of the proposed sewers and take all necessary precautions in placing sheeting and during excavation of the trenches to prevent any damage to the existing structures, pavement, curbs, and sidewalks that are to remain while working adjacent to them. The Contractor maybe restricted to use wood sheeting at certain critical locations as directed by the Engineer. Should any damage occur to any portion of the existing structures that are to remain due to the Contractor's operations, the Contractor will make all repairs to the existing structures to the satisfaction of and as directed by the Engineer. The cost of such repair will be borne by the Contractor, at no cost to the City. Additional cost to use wood sheeting specifically to ensure integrity of existing sewer structures will be deemed included in all bid items for work.
- W. <u>RECONNECTING EXISTING SEWERS TO NEW MANHOLES</u>. If there are locations on the contract plans, where the Contractor is required to reconnect all existing sewers to the proposed manholes in this contract. The said manholes will be fabricated to provide openings for the existing sewers at the specified invert elevations as shown on the contract drawings. The cost of reconnecting existing sewer pipes to new manholes, including concrete collar with steel reinforcements and/or grouting around the existing sewer pipes at the openings and all work necessary to complete the pipe reconnection, to the satisfaction of the Resident Engineer will be deemed included in the prices bid for all items of work. No additional payment will be made.

[ARTICLE "X" IS ONLY APPLICABLE IF ITEMS FOR VIBRATION MONITORING ITEM NO. 76.31 IS IN THE BID SCHEDULE]

- X. <u>VIBRATION MONITORING</u>. In case of structures requiring vibration monitoring, the Contractor, in addition to Continuous Real Time Monitoring for Vibrations as determined in the Construction Report must provide Continuous Real Time Monitoring for Vibrations of existing buildings/structures adjacent to or in the proximity of different types of construction activities being conducted including, but not limited to, installation of sheeting for construction of proposed water and sewer mains, installation of sheeting for excavation of jacking/receiving pits, direct jacking of sewers, piling work or as directed by the Engineer.
- Y. <u>CITY ASSETS.</u> The Contractor is advised that any City owned light poles, traffic signals, street name signs, traffic signs and encumbrances including, but not limited to, underground conduit displaced as the result of the installation of the new sewers, water mains, catch basins, catch basin connections and appurtenances will be replaced in kind and as directed by the Engineer. The cost of such work will be deemed included in the prices bid for all items of work under this contract.

[ARTICLE "Z" IS ONLY APPLICABLE FOR WATERMAIN 24-INCHES AND HIGHER]

- Z. <u>"AS-BUILT" DRAWINGS FOR WATER MAINS AND APPURTENANCES 24-INCHES (600-MM.) AND LARGER</u>: Upon the completion of the work for each Capital Project and as a condition precedent to obtaining the certificate for Substantial Completion for each Capital Project under Article 44 of the Contract, the Contractor will furnish "As-Built" drawings for water mains and appurtenances 24-inches and larger to the City. The Contractor will prepare and submit the "As-Built" record drawings to the Engineer for approval. Approved "As-Built" drawings will be delivered to the Department of Design and Construction, 30-30 Thomson Avenue, Long Island City, New York, 11101-3045. The following guideline is provided for the preparation of "As-Built" record drawings:
- 1. The Contractor will prepare the "As-Built" drawings on AutoCAD and will provide to the City two (2) sets of Mylar and AutoCAD files on a CD. The drawings on CD's and the plotted Mylar's will conform to the standard size of 22" x 36" (559-mm. x 914-mm.) using a 1"=30' (1:360) horizontal and 1"=10' (1:120) vertical scale. The Mylar will be 3-mil in thickness.
- 2. The "As-Built" drawings will include but not be limited to the following guidelines summarized below:
- (a) Drawings will consist of the same legend and layout of title boxes shown on the contract drawings.
- (b) Each plotted Mylar drawing will contain the signature and stamp of the Contractor's NYS Professional Engineer/Registered Architect.
 - (c) The drawings will include:
 - street name and crossing street(s) or distance from;
 - north arrow;
 - property lines and widths;
 - legal and existing street widths, street alignment and grades;
 - "new" curb lines and widths;
 - water main center line measured off the "new" curb line:
 - horizontal stationing for all valves, hydrants, outlets, blow-offs, house service connections, etc., measured on a horizontal line as established by the Borough Office Bureau of Topographic;
 - alignment and appurtenance location stationing, and deflection angles;
 - cover and elevations (Datum used will be that of the Borough where work is located);
 - location of pipe joints;
 - profile of all piping;
 - complete details of all outlet piping roundabouts;
 - complete details of all blow-off connections to the sewer;
 - complete details of all air cocks;
 - location of taps and access manholes;

- location of all cathodic protection stations;
- Venturi sensing lines plans and profiles;
- all appropriate notes.
- 3. The cost of preparing and submitting "As-Built" approved drawings will be deemed included in the prices bid for all scheduled bid items in the contract. No separate or additional payment will be made for this work.
- AA. <u>NO ADDITIONAL PAYMENT</u>. The Contractor is advised that any fences, guardrails, boulders, asphalt walkway of the park, fixtures, other encumbrances removed within project limits during construction will be replaced in kind to the satisfaction of the Engineer. The cost of such work will be deemed included in the prices bid for all contract items of work and no additional or separate payment will be made.
- AB. <u>SHEETING AND EXCAVATION AT TRANSIT FACILITIES</u>. In case of transit facilities like MTA, LIRR, METRO NORTH etc., the Contractor will exercise extreme caution and take all necessary precautions in placing sheeting and excavation to prevent any damage to the existing underground or overhead structures and its appurtenances during construction work throughout the project area. The Contractor must take full responsibility to protect the said structures and its appurtenances and any damage caused by the Contractor's operations must be made good by the Contractor to the satisfaction of the Engineer at no additional cost to the City.

The Contractor must submit shop drawings to the Transit facilities showing all the details and methods of construction, such as, sheeting and bracing, including the Contractor's procedure and sequence of construction, supporting and/or protection of the existing structures and its appurtenances, with necessary design calculations for approval prior to starting of the construction. The design will be made by a New York State Licensed Professional Engineer skilled in this type of construction and as further evidenced by the imprint of Professional Engineer's seal and signature on all drawings. The cost of this work will be deemed included in the price bid for all items of work under this contract.

AC. <u>ARCHAEOLOGICAL DISCOVERIES</u>. The Contractor is notified that if requested by the Resident Engineer and the City, the Contractor will be required retain the services of an Archaeologist (the "City's Archaeologist") for this project.

The City's Archaeologist will be notified in advance and will be present on site during subsurface excavations as deemed necessary. The City's Archaeologist will be authorized to halt construction at any time in order to record and/or recover any archaeological resources encountered during excavations, and to stabilize in place any human remains encountered.

For the purpose of evaluating and recording archaeological resources, the City's Archaeologist will be allowed to enter trenches provided all standard safety requirements are met. It is understood that some construction down time may be necessary.

In the event that human remains, and/or other significant archaeological deposits are encountered during construction or archaeological investigations, Landmarks Preservation Commission (LPC) will be notified as directed by the City's Archaeologist and the State Historic Preservation Office (SHPO) requires that the following protocol is implemented:

1. At all times human remains must be treated with the utmost dignity and respect. Should human remains be encountered work in the general area of the discovery will stop

immediately and the location will be immediately secured and protected from damage and disturbance.

- 2. Human remains or associated artifacts will be left in place and not disturbed. No skeletal remains or materials associated with the remains will be collected or removed until appropriate consultation has taken place and a plan of action has been developed.
- 3. The County coroner and local law enforcement as well as the SHPO and the involved agency will be notified immediately. The coroner and local law enforcement will make the official ruling on the nature of the remains, being either forensic or archeological. If the remains are archeological in nature, a bio-archaeologist will confirm the identification as human.
- 4. If human remains are determined to be Native American, the remains will be left in place and protected from further disturbance until a plan for their protection or removal can be generated. The involved agency will consult SHPO and appropriate Native American groups to determine a plan of action that is consistent with the Native American Graves Protection and Repatriation Act (NAGPRA) guidance.
- 5. If human remains are determined to be Euro-American, African- American, etc., the remains will be left in place and protected from further disturbance until a plan for their avoidance or removal can be generated. Consultation with the SHPO and other appropriate parties will be required to determine a plan of action.

Should extra work be ordered by the Resident Engineer as a result of any archaeological discoveries, it will be paid for from the Fixed Sum included in, and in accordance with Item HW-908 Allowance for Extra Work Due To Archaeological Discoveries.

- AD. <u>USE OF CITY WATER</u>. Please refer to NYCDOT STANDARD HIGHWAY SPECIFICATIONS (May 16, 2022), Sub Section 1.06.23 (A), Rules, Laws, and Requirements, for use of City water.
- AE. PUBLIC DISSEMINATION OF INFORMATION. The Contractor agrees to hold confidential, both during and after the completion or termination of this Contract, all of the reports, information, or data, furnished to, or prepared, assembled or used by, the Contractor under this Contract. The Contractor agrees to maintain the confidentiality of such reports, information, or data by using a reasonable degree of care, and using at least the same degree of care that the Contractor uses to preserve the confidentiality of its own confidential information. The Contractor agrees that such reports, information, or data will not be made available to any person or entity without the prior written approval of the Commissioner. The obligation under this Section to hold reports, information or data confidential will not apply where the Contractor is legally required to disclose such reports, information or data by virtue of a subpoena, court order or otherwise ("disclosure demand"), provided that the Contractor complies with the following: (1) the Contractor will provide advance notice to the Commissioner, in writing or by e-mail, that it received a disclosure demand for such reports, information or data and (2) if requested by the Commissioner, the Contractor will not disclose such reports, information or data until the City has exhausted its legal rights, if any, to prevent disclosure of all or a portion of such reports, information, or data. The previous sentence will not apply if the Contractor is prohibited by law from disclosing to the City the disclosure demand for such reports, information or data.

The Contractor will restrict access to confidential information to persons who have a legitimate work-related purpose to access such information. The Contractor agrees that it will instruct its officers, employees, and agents to maintain the confidentiality of any and all information required to be kept confidential by this Contract.

The Contractor, and its officers, employees, and agents will notify the Commissioner, at any time either during or after completion or termination of this Contract, of any intended statement to the press or any intended issuing of any material for publication in any media of communication (print, news, television, radio, Internet, etc.) regarding the services provided or the data collected pursuant to this Contract at least twenty-four (24) hours prior to any statement to the press or at least five (5) business days prior to the submission of the material for publication, or such shorter periods as are reasonable under the circumstances. The Contractor may not issue any statement or submit any material for publication that includes confidential information as prohibited by this Section.

At the request of the Commissioner, the Contractor will return to the Commissioner any and all confidential information in the possession of the Contractor or its subContractors. If the Contractor or its subContractors are legally required to retain any confidential information, the Contractor will notify the Commissioner in writing and set forth the confidential information that it intends to retain and the reasons why it is legally required to retain such information. The Contractor will confer with the Commissioner, in good faith, regarding any issues that arise from the Contractor retaining such confidential information. If the Commissioner does not request such information, or the Law does not require otherwise, such information will be maintained in accordance with the requirements set forth in the Contract Documents.

AF. <u>PRICES TO INCLUDE</u>. No direct payment will be made for costs incurred in complying with the foregoing Special Provisions, unless otherwise provided. Said costs will be deemed to have been included in the prices bid for all the scheduled contract items.

(B)HIGHWAY PROJECT SPECIFIC PROVISIONS

(NO TEXT)

(C) SEWER & WATER MAIN PROJECT SPECIFIC PROVISIONS

(NO TEXT)

(D) GREEN INFRASTRUCTURE PROVISIONS

(NO TEXT)

SW - PAGES SEWER AND WATER MAIN REVISIONS TO SPECIFICATIONS

NOTICE

The Standard Sewer And Water Main Specifications of the Department of Environmental Protection (dated August 8, 2022), Sewer Design Standards of the Department of Environmental Protection (dated (September 2007) Revised (August 2018), Water Main Standard Drawings of the Department of Environmental Protection (latest revisions), Specifications For Trunk Main Work of the Department of Environmental Protection (dated July 2014) and the Standard Highway Specifications of the Department of Transportation (dated May 16, 2022) of The City of New York, must be included as part of the contract documents. These said specifications and standard drawings are hereby revised under the following section headings:

- A. NOTICE TO BIDDERS
- B. REVISIONS TO THE STANDARD HIGHWAY SPECIFICATIONS
- C. REVISIONS TO THE STANDARD SEWERAND WATER MAIN SPECIFICATIONS
- D. REVISIONS TO THE SPECIFICATIONS FOR TRUNK MAIN WORK

A. NOTICE TO BIDDERS

(1) The Contractor is responsible for any damage to the existing street and traffic signal equipment, including underground conduits and the safety of both pedestrian and vehicular traffic for the duration of the contract.

Should any conduits, cables or foundations need repair due to the Contractor's negligent operationsduring construction, all work must be performed according to NYCDOT Bureau of Traffic's StandardDrawings and Specifications at the sole expense of the Contractor.

It is the Contractor's responsibility to secure an approved electrical contractor to perform all traffic signal work (if any). For list of approved electrical contractors, contact Mr. Seedan Bjorn of New York City Department of Transportation at (212) 839-3790.

- (2) The Contractor is advised that at locations throughout this project, where proposed sewer(s) or water main(s) crosses under existing water mains which are not designated for replacement/relocation, the Contractor must properly support and protect the said existing sewers and water mains during the construction of new sewer(s). The Contractor must take full responsibility for any damage to the said existing water mains and must submit support and protection systems and design computations to DDC for approval at least two (2) weeks prior to the start of construction. The cost of this work including supporting design and all necessary incidental work thereto will be deemed to be included in all bid items of work.
- (3) The Contractor is notified that at some locations, existing sewers, manholes, water mains, etc. which are to remain undisturbed are in close proximity to the line of the proposed work. The Contractor will exercise extreme care, minimize the trench width of the proposed water main and take all necessary precautions in placing sheeting and during excavation of the trenches to prevent damage to the existing city-owned structures that are to remain undisturbed. Any damage to existing city-owned structures caused by the Contractor's construction operations must be repaired or replaced as directed by the engineer. The cost of such repair or replacement must be borne solely at the Contractor's own expense.

B. REVISIONS TO THE STANDARD HIGHWAY SPECIFICATIONS

DATED: December 21, 2022

(NO TEXT)

C. REVISIONS TO THE STANDARD SEWER AND WATER MAIN SPECIFICATIONS

- (1) Refer to Subsection 10.15 Notice To Utility Companies, Etc., To Remove Structures Occupying Place Of Sewers, Water Mains Or Appurtenances, Page I-11: Add the following to Subsection 10.15:
 - (1) CONSOLIDATED EDISON COMPANY OF NEW YORK (CON EDISON)

There are CON EDISON facilities in the area of construction. The Contractor shall notify CON EDISON at least seventy-two (72) hours prior to the start of construction by contacting Mr. Dimitrios Karounis at (718) 275-4085.

(2) NATIONAL GRID

There are NATIONAL GRID facilities in the area of construction. The Contractor shall notify NATIONAL GRID at least seventy-two (72) hours prior to the start of construction by contacting Mr. Neville Jacobs Jr. at (718) 963-5612.

(3) VERIZON

There are VERIZON facilities in the area of construction. The Contractor shall notify VERIZON at least seventy-two (72) hours prior to the start of construction by contacting Mr. David Reid at (718) 977-8138.

(4) CROWN CASTLE

There are CROWN CASTLE facilities in the area of construction. The Contractor shall notify CROWN CASTLE at least seventy-two (72) hours prior to the start of construction by contacting Mr. Bryant Lowe at (724) 416-9169.

- (2) <u>Refer</u> to Subsection 10.21 Contractor To Notify City Departments, Page I-13: <u>Add</u> the following to Subsection 10.21:
 - (1) N.Y.C. D.E.P., BUREAU OF WATER AND SEWERS OPERATIONS

The Contractor shall notify Ms. Sol Posada, P.E., Chief, Linear Capital Program Management Division at the Department of Environmental Protection, 59-17 Junction Blvd., 3rd floor low rise, Corona N.Y. 11368, at (718) 595-4347 at least thirty (30) days prior to the start of construction.

(2) NEW YORK CITY FIRE DEPARTMENT

The Contractor shall notify the Bureau of Fire Communications at least thirty (30) days prior to the start of construction by contacting Mr. Ed Durkin at (718) 624-4194 or (718) 624-3752.

(3) N.Y.C. DEPARTMENT OF TRANSPORTATION

The Contractor shall notify Mr. Bjorn Seedan / Akmal Mikhail - Signal/Street Lighting Operations, 34-02 Queens Blvd., Long Island City, N.Y. 11101 at (212) 839-3790 / (212) 839-3368, at least seventy-two (72) hours prior to the start of construction.

(4) N.Y.C. DEPARTMENT OF PARKS AND RECREATION

The Contractor shall notify the Parks Department at least seventy-two (72) hours prior to the start of construction by contacting Mr. Kyle Walsh at (718) 393-7373 ext.03212.

DATED: December 21, 2022 PROJECT ID.: SEQNS003(HWQ1195)

- (5) N.Y.C. TRANSIT AUTHORITY
- (a) The Contractor shall notify the Transit Authority by the morning of the next business day following the day of notification of the work order at each ordered location by contacting Ms. Sarah Wyss, Director Of Short Range, Bus Service Planning (SRB), 2 Broadway, 17th Floor, New York, N.Y. 10004, Telephone No. (646) 252-5517, sarah.wyss@nyct.com, if any bus routes as well as bus stops may be affected by the work.
- (3) Refer to Subsection 10.24 Damaged Water Service Pipes To Be Repaired By A Licensed Plumber, Page I-14:

Add the following to **Subsection 10.24**:

If the damaged or cut water service pipe is lead, galvanized steel, or galvanized iron, the service pipe must not be partially replaced, but fully replaced from the main to the house control valve. If the service pipe was damaged, cut, or otherwise interrupted due to the Contractor's actions or means & methods (including selection of shoring systems), the water service pipe will be replaced at the Contractor's own cost.

- (4) <u>Refer</u> to <u>Subsection 10.30 Contractor To Provide For Traffic</u>, Page I-15: <u>Add</u> the following to <u>Subsection 10.30</u>:
 - (1) Traffic Stipulations:

The Contractor shall refer to the Traffic Stipulations (six (6) pages) that are attached to the end of this section, and as directed by the Engineer.

- (5) Refer to Subsection 40.02.15 Disposal Of Water From Trenches, Page IV-9: Add the following to Subsection 40.02.15:
 - (A) The Department of Design and Construction has <u>not</u> filed application for Dewatering Permit with the New York State Department of Conservation (NYSDEC), under the Environmental Conservation Law (ECL), Title 15 of Article 15, for a Temporary Well Point System Permit. However, it is anticipated that the criteria for rate of pumping specified herebefore in this section will be exceeded in areas of construction; the Contractor shall be responsible for applying and obtaining the necessary dewatering permit prior to the dewatering of trenches within the scope of this project.

As part of the permit application the Contractor will be required to comply with all the requirements of **Section 40.14** of this section.

Copies of all materials submitted to NYSDEC shall be sent to the New York City Department of Design and Construction (NYCDDC), Infrastructure/Design.

The following minimum requirements set forth by the New York Department of Environmental Conservation shall be complied with prior to the start of work in areas of construction requiring dewatering permit:

(1) An analysis must be made of water samples taken. The results are to be submitted to the Regional Permit Administrator. An analysis shall be made for BOD, salinity, oil, and grease. The samples shall be analyzed by a laboratory certified by the New York State Health

Department and the results are to be submitted directed to the New York State Department of Environmental Conservation by the laboratory.

(2) Prior to setting any wells, wellpoints or header pipes, the Contractor shall submit to the NYSDEC a layout of the complete dewatering system including the location of the discharge point. When permitted by the NYSDEC, discharge of groundwater on the beach areas shall be done in such a manner as to eliminate any erosion or siltation and will require the installation of splash blocks and/or settling basins.

The Contractor is advised that all work required in obtaining a permit, must be submitted to, and approved by the NYSDEC prior to the commencement of any work in areas of construction requiring dewatering permit. No payment for any item of work will be made, and no shop drawing shall be approved for the areas of construction until such time that a written approval is obtained from the NYSDEC.

(B) The Contractor is advised that all work shall be governed by the provisions and requirements of the obtained permit, and their said provisions and requirements shall be made a part of the contract and the Contractor shall be responsible for strict adherence thereto.

The cost of all work required for applying, complying and obtaining required dewatering permits including the cost for any required updating of permits shall be deemed included in the prices bid for all item of this contract. No additional or separate payment will be made for any work required in order to comply with these requirements.

(6) Refer to Page IV-34:

Add the following new Section 40.14:

SECTION 40.14 DEWATERING PERMITS

40.14.1 DESCRIPTION

Under this contract, and at locations where groundwater will be present in the trenches and excavations, the Contractor is required to install, maintain and operate a temporary dewatering system of sufficient size and capacity to control ground and surface water flow into the excavation and to allow all work to be accomplished in the "dry condition".

The Contractor shall be required to obtain the following permits in order to operate a temporary dewatering system.

- (A) A Dewatering/Discharge Permit from the New York City Department of Environmental Protection (NYCDEP);
- (B) A Long Island Well Permit from the New York State Department of Environmental Conservation (NYSDEC), under the Environmental Conservation Law (ECL), Title 15 of Article 15, implemented by 6NYCRR Part 601 Water Supply and Part 602 Long Island Well. This permit is required only in the Boroughs of Brooklyn and Queens to withdraw water using a well point or deep well system where the total capacity of such well or wells is in excess of 45-gallons per minute (or 64,800-gallons per day); and,
- (C) An Industrial State Pollutant Discharge Elimination System (SPDES) or a NonJurisdictional Determination Letter in compliance with Title 8 and 7 of Article 17 of the Environmental Conservation Law of New York State, respectively.

The Contractor is advised that the provisions and requirements of the aforementioned permits shall govern all work, and the said provisions and requirements are hereby made a part of the sewer contract and the Contractor shall be responsible for strict adherence thereto.

No dewatering work shall commence until the above-mentioned Permits have been obtained for this project.

The Contractor is advised that in order to comply with all the permits requirements, the Contractor will be required to submit maps, test data, etc. prior to the start of work. In order to expedite the processing of the permit and its requirements, the Contractor shall be required to obtain the services of an independent Environmental Scientist as herein described below in **Subsection 40.14.2** to perform this work and act as liaison with NYSDEC and NYCDEP.

40.14.2 QUALIFICATIONS

The Environmental Scientist utilized to perform the work required under this section must have adequate experience in work of this nature (obtaining Long Island Well Permit/Dewatering Permit) and must have previous experience in working with the NYSDEC and the NYCDEP, designing equivalent dewatering systems, and have successfully obtained the type of permits required under this contract. Prior to the start of work, the Contractor will be required to submit the name and resume of the Environmental Scientist for approval.

40.14.3 NYSDEC DEWATERING PERMITS

The dewatering system shall be designed by the Environmental Scientist using accepted and professional methods of design and engineering consistent with the best modern practices.

The material to be submitted shall include, but not be limited to the following:

(1) Site Plan - Scaled, showing construction activity (e.g. excavation, pathway of the pipe, new outfalls, etc.) locations of well points, header pipes and pumps, and all staging and storage areas.

Also included herein shall be a layout of the complete dewatering system including the location of the discharge point. When permitted by the NYSDEC, discharge of groundwater on beach areas shall be done in such a manner as to prevent any erosion or siltation and will require the design and installation of splash blocks and/or settling basins.

(2) Dewatering System Specifications:

(a) Number of Well Points

(b) Diameter of Well Points

(c) Spacing of Well Points

(d) Length to Screen

(e) Depth to Bottom of Screen

(f) Static Water Level

(g) Drawdown Required

(h) Total Volume Pumped

(i) Number of Pumps

(j) Capacity of Pumps

(k) Duration of Pumping

(I) Initial and Average GPM

(m) Estimated Daily Pumpage

(n) Flow Meter

- (3) Cross Section Scaled, showing well points, riser, header, annular material (if used) and other equipment associated with each point. A typical construction style drawing may be utilized. Should the Contractor be permitted to use a deep well system, all information regarding it must be submitted.
- (4) Drawdown Contour Map Based upon a review of the surrounding area affected by the dewatering and upon boring within the project area and characteristics of the soils, the depth and pumping rate of dewatering system and the duration of the pumping, the Environmental Scientist shall submit both a narrative and diagram showing the anticipated maximum cone of depression which shall be

shown from both above and in cross section on scaled diagrams. Contour lines on diagrams shall be labeled to show depth from land surface.

- (5) Description of Site and Adjacent Areas A short narrative shall be prepared describing the land use in the area paying attention to any potential sources of groundwater contamination that may migrate into the well's cone of depression, such as gas stations, chemical plants, wrecking yards, sanitary landfills, etc. Latest map of the area shall be included in the narrative.
- (6) Groundwater Analysis The Environmental Scientist shall develop and submit a sampling and analysis program subject to NYSDEC Approval (a minimum of one groundwater sample from a site well shall be collected and analyzed). A laboratory certified by the New York State Health Department shall analyze the samples. The sampling and analysis program must include but is not limited to the following:

NYSDEC REGION 2 - DEWATERING PROJECTS SAMPLING INFORMATION

| NO. | PARAMETERS | TYPE | EPA METHOD | DETECTION |
|-----|-----------------------------|------|---------------------|--------------|
| 1 | рН | Grab | 150.1 | EPA min |
| 2 | Temperature | °F | After Pumping | EPA min |
| 3 | Fecal Coliform | Grab | 5-Tubes/3-Dilutions | 2-MPN/100-ml |
| 4 | Oil & Grease | Grab | 413.1 | EPA min |
| 5 | BOD□ | Grab | 405.1 | EPA min |
| 6 | Total Suspended Solids | Grab | 160.2 | EPA min |
| 7 | Settleable Solids | Grab | 160.5 | EPA min |
| 8 | Chlorides | Grab | 325.1-325.3 | EPA min |
| 9 | Benzene | Grab | 602 | EPA min |
| 10 | Toluene | Grab | 602 | EPA min |
| 11 | Xylenes | Grab | 602 | EPA min |
| 12 | Ethylbenzene | Grab | 602 | EPA min |
| 13 | PCB's | Grab | 608 | (See Note 1) |
| 14 | Pesticides | Grab | 608 | EPA min |
| 15 | 13 Priority Metals | Grab | 200 series | EPA min |
| 16 | Acids Base/Neutrals | Grab | 625-GC/MS | EPA min |
| 17 | Halogenated Volatiles | Grab | 601-GC | EPA min |
| 18 | Nitrate/Nitrite | Grab | 300 or 353.3 | EPA min |
| 19 | Aromatic Volatiles | Grab | 602-GC | EPA min |
| 20 | Cyanide (total or amenable) | Grab | 335.1/335.2 | EPA min |

NOTE:

(1) List each individual aroclor found and report the concentration of each aroclor tested. Use the N.Y.S. detection limit, which is 0.065-µg/l.

Small dewatering projects with a total estimated pumped volume up to 15-Million Gallons (MG) require sampling analysis for parameters No.'s 1 through 12.

Medium dewatering projects with a total estimated pumped volume between 15-MG and 60-MG require sampling analysis for parameters No.'s 1 through 14.

Large dewatering projects with a total estimated pumped volume greater than 60-MG require sampling analysis for parameters No.'s 1 through 20.

Samples are to be collected after development of the well by a licensed well driller.

A laboratory certified by the NYS Department of Health must conduct all testing.

Irrespective of the aforementioned sampling requirements based on total estimated pumped volumes, the Department may require sampling of additional parameters if the proposed dewatering site is suspected of being contaminated.

40.14.4 SUBMISSION OF DEWATERING PLAN

The Environmental Scientist will be required to submit two (2) copies of the Dewatering Plan (together with all reports, materials, designs, drawings, maps and plans) to the Infrastructure Engineering Support Unit for review and approval. Once approved the Environmental Scientist shall submit in triplicate the Final Dewatering Plan to both the NYSDEC and the NYCDEP. The Dewatering Plan should be bound and bear the name of the Contractor, NYSDEC Application Number and the Signature of the preparer. All drawings and maps shall be on sheets 27-inches by 40-inches and to scale not less than 1"=30'.

40.14.5 DAMAGES

The Contractor shall be responsible for and shall repair at no cost to the City any damage caused by inadequate or improper design and operation of the dewatering system, and any mechanical or electrical failure of the dewatering system.

40.14.6 SYSTEM REMOVAL

The Contractor shall remove all dewatering equipment and temporary electrical service from the site. All wells shall be removed or cut off a minimum of three (3) feet below the final ground surface and capped. Holes left from pulling wells or wells that are capped shall be grouted in a manner approved by the Engineer.

40.14.7 PAYMENTS

No additional or separate payment will be made for any work described herein. The costs for all labor, materials, equipment, permit fees, samples, tests, reports, services and insurance required or necessary to perform all the work described herein shall be deemed included in the price bid for all items of work.

- (7) <u>Refer</u> to Subsection 71.41.4 Specific Pavement Restoration Provisions, Page VII-67: <u>Add</u> the following to Subsection 71.41.4:
 - (E) Specific Pavement Restoration Provisions:
 - (1) Within the limits of the highway reconstruction the restoration shall be accomplished and paid for in accordance with the contract Drawings

(2) In street areas requiring sewer and water main work outside the limits of highway reconstruction, the restoration shall be as follows:

(A) In Street Requiring Overlay:

DATED: December 21, 2022

- 1. 115th Avenue. between 211 Street and Springfield BLVD. (STA 13+40 to 18+50)
- (a) The permanent restoration over the trench width and cutbacks only shall consist of a top course of one and one-half (1-1/2) inches of asphaltic concrete mixture on a base course of a minimum of four and one-half (4-1/2) inches of asphaltic concrete mixture, or a top course of a minimum of three (3) inches of asphaltic concrete mixture on a base course of a minimum of six (6) inches of concrete, to match the existing pavement as directed by the Engineer.
- (b) Finally an overlay of two (2) inches of asphaltic concrete wearing course shall be installed over the entire width of the roadway from curb to curb or edge to edge of existing roadway.
- (B) In Streets Not Requiring Overlay:
 - 1. 210th Street. between Murdock Ave. and 113th Ave. (STA 10+30 to 15+90)
 - 2. Springfield BLVD. between Murdock Ave. and 115th Ave. (STA 10+00 to 19+50)
 - (a) The permanent restoration over the **trench width and cutbacks only** shall consist of a top course of one and one-half (1-1/2) inches of asphaltic concrete wearing course on a base course of a minimum of four and one-half (4-1/2) inches of asphaltic concrete mixture, or a top course of one and one-half (1-1/2) inches of asphaltic concrete wearing course on a minimum of one and one-half (1-1/2) inches of asphaltic concrete mixture on a base course of a minimum of six (6) inches of concrete, to match the existing pavement as directed by the Engineer for the following streets:

The contractor must follow the typical highway pavement section if any area is being overlapped with full-depth highway reconstruction.

- (2) The following requirements apply:
 - (a) Before the top course is installed, an additional width of asphalt beyond the edge of new base course shall be saw-cut and removed from all edges of trenches to a depth to accommodate the specified top course and the entire area restored. This additional removal shall be in accordance with paragraph (b) below.
 - (b) Pavement excavation along with saw cutting of pavements for sewer and water main trenches shall be in accordance with Section 71.21 - Pavement Excavation of the Standard Sewer And Water Main Specifications.
 - (c) At locations requiring the installation of a concrete base course, a reflective cracking membrane shall be installed over joints prior to restoration, the cost of which shall be

deemed included in the prices bid for all pavement restoration items. Additionally, appropriate pavement keys as described below shall be used.

- (d) Pavement keys **Type B-1** shall be used to insure a desired four (4) inch curb reveal (two and one-half (2-1/2) inch absolute minimum). Pavement key **Type A** shall be used in all intersections. Both keys are to be per Department Of Transportation Specifications and Standard Details of Construction.
- (e) Unless otherwise specified, the cost for Proctor analyses, in-place soil density tests, tack coating, eradication of temporary roadway markings, stripping or milling of pavement keys and adjustment of city-owned castings for all roadway work shall be deemed included in the prices bid for all pavement restoration items.
- (f) Payment for placement of temporary pavement marking shall be made under Item No. 6.49 TEMPORARY PAVEMENT MARKINGS (4" WIDE).
- (g) Payment for removal of existing pavement markings shall be made under Item No. 6.53 REMOVE EXISTING LANE MARKINGS (4"WIDE).
- (h) Payment for placement of permanent pavement marking with thermoplastic reflectorized pavement markings (crosswalk and lane dividers) shall be made under Item No. 6.44 - THERMOPLASTIC REFLECTORIZED PAVEMENT MARKINGS (4" WIDE).
- (i) Payment for pavement restoration shall be made under the following items:

Item No. Payment Description Item 4.02 AB-R Asphaltic Concrete Wearing (For asphaltic concrete wearing course top course when no overlay is required.) Course, 1- 1/2" Thick 4.02 AF Asphaltic Concrete Wearing (For 2" asphaltic concrete wearing Course, 2" Thick course overlay from curb to curb or edge to edge.) 4.02 CB Asphaltic Concrete Mixture (For asphaltic concrete mixture base course over trenches and cutbacks; asphaltic concrete mixture top filler course under asphaltic concrete wearing course when no overlay is required; asphaltic concrete mixture top course when overlay is required; asphaltic concrete mixture in Type A and B Keys; and asphaltic concrete mixture to fill in roadway depressions and to provide a leveling course prior to overlay where ordered.) 4.04 H Concrete Base For Pavement. (For concrete base course over trenches Variable Thickness For Trench and cutbacks.) Restoration, (High Early Strength)

| PROJEC [®] | י חו ד | SEO | いらしいる | | 1105 |
|---------------------|--------|-----|-------|------|--------|
| PRUJEC | 1 ID.: | SEW | いろいいる | COVU | וכפווו |

D. REVISIONS TO THE SPECIFICATIONS FOR TRUNK MAIN WORK

DATED: December 21, 2022

NO TEXT

END OF SECTION

This Section consists of twelve (12) pages plus six (6) pages of attachments.



Department of Transportation

Ydanis Rodriguez, Commissioner

OCMC TRAFFIC STIPULATIONS

August 26, 2022

OCMC FILE NO:

QEC-19-905

CONTRACT NO:

SEQNS003/HWQ1195

PROJECT:

RECONSTRUCTION OF COLFAX MURDOCK AREA-WIDE AND CONSTRUCTION OF SANITARY,

STORM SEWERS, WATERMAINS REPLACEMENT AND APPURTENANCES IN SOUTHEAST QUEENS

LOCATION(S):

BOROUGH OF QUEENS (COMMUNITY BOARDS 12 AND 13)

PERMISSION IS HEREBY GRANTED TO THE **NYCDDC** AND ITS DULY AUTHORIZED AGENT, TO ENTER UPON AND RESTRICT THE FLOW OF TRAFFIC AT THE ABOVE LOCATION(S) FOR THE PURPOSE OF CARRYING OUT THE ABOVE NOTED PROJECT, SUBJECT TO THE STIPULATIONS, AS NOTED BELOW:

I. SPECIAL STIPULATIONS

- A. <u>EMBARGOES</u> A CONSTRUCTION EMBARGO WILL APPLY TO THOSE LOCATIONS BELOW WHICH FALL WITHIN THE <u>HOLIDAY EMBARGO</u> OR ANY OTHER SPECIAL EVENT EMBARGOES PUBLISHED BY THE BUREAU OF PERMIT MANAGEMENT AND CONSTRUCTION CONTROL.
- B. <u>BIKE LANES</u> IF WORK IS IN OR AFFECTING A BIKE LANE, THE PERMITTEE MUST POST ADVANCE WARNING SIGNS 350 FEET AND 200 FEET PRIOR TO THE WORK ZONE STATING "CONSTRUCTION IN BIKE LANE AHEAD PROCEED WITH CAUTION", AND ALSO POST A SIGN AT THE WORK ZONE STATING "CONSTRUCTION IN BIKE LANE PROCEED WITH CAUTION". SUCH SIGNS SHALL BE ORANGE, 3' X 3', DIAMOND-SHAPED WITH 4" BLACK LETTERING. SIGNS SHALL BE POSTED IN ACCORDANCE WITH THE FEDERAL MANUAL ON UNIFORM TRAFFIC CONTROL DEVICES (MUTCD).
- C. <u>BIKE SHARE STATIONS</u>: THE PERMITTEE SHALL NOT REMOVE, RELOCATE, DAMAGE OR DISRUPT THE OPERATION OF EXISTING BIKE SHARE STATIONS WITHOUT FIRST CONTACTING NYC BIKE SHARE A123 ST 855-245-3311 FOR THEIR REQUIREMENTS PRIOR TO COMMENCING WORK.
- D. CITYBENCH: THE PERMITTEE SHALL NOT REMOVE, RELOCATE, DAMAGE OR DISRUPT AN EXISTING CITYBENCH WITHOUT FIRST CONTACTING NYC DOT at 212-839-6569, OR VIA EMAIL AT CITYBENCH@DOT.NYC.GOV PRIOR TO COMMENCING WORK.
- E. PROTECTION OF NYC DEP GREEN INFRASTRUCTURE: THE PERMITTEE SHALL TAKE PRECAUTION OF NYC DEP GREEN INFRASTRUCTURE IN THE RIGHT-OF-WAY. THE PERMITTEE MUST PROTECT NYC DEP GREEN INFRASTRUCTURE DOWNSTREAM OF THE WORK OR WITHIN FIVE (5) FEET OF THE WORK AREA. THE PERMITTEE MUST EMAIL NYC DEP AT SUSTAINABILITY@DEP.NYC.GOV FOR PROTECTION REQUIREMENTS PRIOR TO COMMENCING WORK. THE PERMITTEE IS RESPONSIBLE FOR RESTORATION OF DAMAGED NYC DEP INFRASTRUCTURE AS DIRECTED BY NYC DEP.
- F. BUS STOPS THE PERMITTEE SHALL PROVIDE WRITTEN NOTICE TO NYC DOT OCMC AND NEW YORK CITY TRANSIT (NYCT) A MINIMUM OF FIVE (5) WEEKS IN ADVANCE FOR LANE/STREET CLOSURES THAT AFFECT BUS ROUTES/BUS STOPS.
- G. STREET LIGHTS / TRAFFIC SIGNALS: THE PERMITTEE SHALL NOT REMOVE OR RELOCATE EXISTING STREET LIGHTS OR TRAFFIC SIGNALS WITHOUT FIRST OBTAINING APPROVAL FROM NYCDOT STREET LIGHTING / TRAFFIC SIGNALS UNIT.
- H. TRAFFIC CAMERAS, DETECTION/COMMUNICATION EQUIPMENT: IF AT ANY TIME DURING THE APPROVED WORK, THE PERMITTEE ENCOUNTERS TRAFFIC SURVEILLANCE CAMERAS, DETECTION EQUIPMENT OR ANY TYPE OF COMMUNICATION EQUIPMENT (WIRELÈSS OR HARD-WIRED) ON ANY NYC DOT FACILITY, THAT IS NOT INCLUDED ON THE DESIGN/BUILD DRAWINGS, THE PERMITTEE SHALL IMMEDIATELY NOTIFY NYC DOT TRAFFIC MANAGEMENT BY PHONE AT 718-433-3390 OR 718-433-3340 AND VIA EMAIL AT TMC@DOT.NYC.GOV AND AWAIT DIRECTION PRIOR TO CONTINUING WORK.
- METERS THE PERMITTEE SHALL NOT REMOVE OR RELOCATE PARKING METERS WITHOUT FIRST OBTAINING APPROVAL FROM NYCDOT PARKING METER DIVISION AT 718 – 894 – 8651.
- J. TEST PITS THE BELOW TRAFFIC STIPULATIONS DO NOT APPLY TO TEST PIT WORK RELATED TO THIS CONTRACT. WORK HOURS AND OTHER REQUIREMENTS FOR TEST PIT OPERATIONS MAY DIFFER FROM THE STIPULATIONS IDENTIFIED BELOW. THE PERMITTEE SHALL BE REQUIRED TO OBTAIN SEPARATE PERMITS RELATED TO TEST PITS.
- K. TEMPORARY PARKING REGULATIONS/PAVEMENT MARKINGS THE PERMITTEE IS REQUIRED TO INSTALL, MAINTAIN AND REMOVE ALL NECESSARY TEMPORARY PARKING AND REGULATORY SIGNS AND PAVEMENT MARKINGS, AND RESTORE THEIR ORIGINAL CONDITION PER NYC DOT STANDARDS, PRIOR TO EXPIRATION OF THEIR PERMITS. THE PERMITTEE OR AGENCY PERFORMING PUBLIC OUTREACH SHALL POST AND MAINTAIN ADVISORY SIGNS A MINIMUM OF 48 HOURS PRIOR TO CHANGING EXISTING PARKING REGULATION SIGNS TO APPROVED TEMPORARY CONSTRUCTION PARKING REGULATION SIGNS. THE ADVISORY SIGNS SHOULD BE POSTED ON ALL POLES AND DRIVE RAILS ON THE SEGMENT AFFECTED, INDICATING THE DATE OF THE CHANGE, THE NEW REGULATIONS AND A TELEPHONE NUMBER TO OBTAIN MORE INFORMATION.
- L. <u>ACCESS TO ABUTTING PROPERTIES</u> THE PERMITTEE SHALL COORDINATE ALL ACTIVITIES WITH ABUTTING PROPERTY OWNERS TO ENSURE ACCESS IS PROVIDED TO/FROM ENTRANCES/DRIVEWAYS AT ALL TIMES.
- M. AUTHORIZED PARKING PRIOR TO PERFORMING WORK WHICH IMPACTS AUTHORIZED PARKING, THE PERMITTEE SHALL SUBMIT IN WRITING, AND COPY OCMC-STREETS, A REQUEST TO OCCUPY SPACE CURRENTLY USED BY AUTHORIZED VEHICLES. APPROVAL MUST BE RECEIVED FROM AUTHORIZED PARKING PRIOR TO OCCUPYING THESE AREAS.

NYC Department of Transportation

Bureau of Permit Management and Construction Control

55 Water Street - 7th Floor, New York, NY 10041

T: 212.839.9621 F: 212.839.8970

www.nyc.gov/dot

OCMC FILE NO:

QEC-19-905

CECNICOCO (IIIMO

CONTRACT NO: PROJECT:

SEQNS003/HWQ1195

RECONSTRUCTION OF COLFAX MURDOCK AREA-WIDE AND CONSTRUCTION OF SANITARY, STORM SEWERS, WATERMAINS REPLACEMENT AND APPURTENANCES IN SOUTHEAST QUEENS

Page 2 of 6

August 26, 2022

N. NOTIFICATION — THE PERMITTEE MUST AT LEAST TWO (2) WORKING DAYS BEFORE THE START OF CONSTRUCTION NOTIFY THE NYC FIRE DEPARTMENT, NYC POLICE DEPARTMENT, NYCEMS, LOCAL COMMUNITY BOARD, BOROUGH PRESIDENT'S OFFICE-CHIEF ENGINEER, NYCDOT OCMC OFFICE, AND ALL ABUTTING PROPERTY OWNERS.

O. CONSTRUCTION INFORMATIONAL SIGNS — THIS PROJECT REQUIRES A CONSTRUCTION PROJECT INFORMATIONAL SIGN (CPIS) IN ACCORDANCE WITH NYCDOT HIGHWAY RULE SECTION 2-02 (4) AND (5). CRITERIA AND A PROTOTYPE FOR THIS SIGN MAY BE FOUND ON THE NYCDOT WEBSITE AT:

HTTP://WWW.NYC.GOV/HTML/DOT/DOWNLOADS/PDF/DOT CPIS DIRECTIONS.PDF

II. MAINTENANCE AND PROTECTION OF TRAFFIC – RECONSTRUCTION OF COLFAX MURDOCK AREA-WIDE AND CONSTRUCTION OF SANITARY, STORM SEWERS, WATERMAINS REPLACEMENT AND APPURTENANCE IN SOUTHEAST QUEENS

1. MURDOCK AVENUE BETWEEN 209 STREET AND SPRINGFIELD BOULEVARD

2. COLFAX STREET BETWEEN 113 AVENUE AND SPRINGFIELD BOULEVARD

- 1. Work hours shall be as follows: 9am to 4pm Monday through Friday.
- During work hours, the contractor shall maintain one eleven foot lane for 2 way traffic with flaggers at each end of work zone. And must return roadway after working hours, one lane in each direction.
- 3. The contractor shall maintain a minimum of 5 feet wide sidewalk or 5 feet wide protected pedestrian walkway in the roadway at all times.
- 4. The contractor shall not block buses from loading and unloading.
- 5. Full width of roadway, including parking lanes must be restore to traffic with site is unattended.
- 6. Contractor must coordinate with the businesses in the area prior to mobilizing

3. 115TH AVENUE BETWEEN 211TH STREET AND SPRINGFIELD BOULEVARD

- 4. 210 STREET BETWEEN MURDOCK AVENUE AND 113TH AVENUE
- 211TH STREET BETWEEN MURDOCK AND 115TH AVENUE
- 212TH STREET BETWEEN MURDOCK AVENUE AND COLFAX STREET
 - NASHVILLE AVENUE BETWEEN MURDOCK AVENUE AND 115TH AVENUE
 - 1. Work hours shall be as follows: 7am to 6pm Monday through Friday.
 - 2. During work hours, the contractor shall maintain one 11 foot lane for 2 way thru traffic with flaggers at each intersection and at each end of the work zone.
 - 3. The contractor shall maintain a minimum of 5 feet wide sidewalk or 5 feet wide protected pedestrian walkway in the roadway at all times.
 - 4. The contractor must return full width of the sidewalk to pedestrians when site is unattended.
 - 5. The contractor must return full width of roadway including parking lanes to traffic when site is unattended
 - 6. Contractor must coordinate with the businesses in the area prior to mobilizing

8. SPRINGFIELD BOULEVARD BETWEEN MURDOCK AVENUE AND 115TH AVENUE

- 1. Work hours shall be as follows: 10am to 4pm Monday through Friday.
- During work hours the contractor shall maintain three 11 foot lanes for traffic on Springfield Boulevard and maintain one 11 foot lane for 2 way thru traffic.
- 3. The contractor shall maintain a minimum of 5 feet wide sidewalk or 5 feet wide protected pedestrian walkway in the roadway at all times.
- 4. Full width of the sidewalk must be restored to pedestrians when site is unattended
- 5. After work hours the contractor shall restore all travel lanes and sidewalk when site is unattended.
- 6. Contractor must coordinate with the businesses in the area prior to mobilizing

9. INTERSECTION OF MURDOCK AVENUE AND 210TH STREET

- 10. INTERSECTION OF MURDOCK AVENUE AND 211TH STREET
- 11. INTERSECTION OF MURDOCK AVENUE AND NASHVILLE BOULEVARD
 - 1. Work hours shall be as follows: 10am to 4pm Monday through Friday.
 - 2. During work hours the contractor shall maintain two 11 foot lanes for traffic on Murdock Avenue
 - During work hours, the contractor shall maintain one 11 foot lane for 2 way thru traffic with flaggers on 210th Street, 211th Street and Nashville Boulevard at the work zone.
 - 4. After work hours contractor shall restore all travel lanes.

OCMC FILE NO: CONTRACT NO: QEC-19-905

PROJECT:

SEQNS003/HWQ1195

RECONSTRUCTION OF COLFAX MURDOCK AREA-WIDE AND CONSTRUCTION OF SANITARY,

STORM SEWERS, WATERMAINS REPLACEMENT AND APPURTENANCES IN SOUTHEAST QUEENS

Page 3 of 6

August 26, 2022

- 12. INTERSECTION OF MURDOCK AVENUE AND COLFAX STREET
- 13. INTERSECTION OF MURDOCK AVENUE AND 212TH STREET
- 14. INTERSECTION OF MURDOCK AVENUE AND DELEVAN STREET
 - Work hours shall be as follows: 10am to 4pm Monday through Friday.
 - During work hours at the intersection of Murdock Avenue, Colfax Street, 212th Street and Delevan Street contractor must maintain two lanes for traffic, one lane in each direction.
 - After work hours contractor must restore all travel lanes

15. INTERSECTION OF MURDOCK AVENUE AND SPRINGFIELD BOULEVARD

- Work hours shall be as follows: 10am to 4pm Monday through Friday. 1.
- 2. During work hours the contractor shall maintain two 11 foot lanes for traffic, one in each direction on Murdock Avenue
- During work hours at the intersection of Springfield Boulevard contractor must maintain three 11 foot lanes 3. for traffic
- After work hours contractor must restore all travel lanes.

16. INTERSECTION OF COLFAX STREET AND MURDOCK AVENUE

17. INTERSECTION OF COLFAX STREET AND 212TH STREET

- 1. Work hours shall be as follows: 10am to 4pm Monday through Friday,
- During work hours at the intersections, contractor must maintain two 11 foot lanes for traffic, one in each 2. direction on all roadways
- 3. After work hours contractor must restore all travel lanes.

18. INTERSECTION OF COLFAX STREET AND NASHVILLE BOULEVARD

- Work hours shall be as follows: 9am to 4pm Monday through Friday.
- During work hours the contractor shall maintain two 11 foot lanes for traffic on Colfax Street
- During work hours at the intersection of Nashville Boulevard contractor must maintain one 11 foot lane for 2 way thru traffic.
- After work hours contractor must restore all travel lanes.

19. INTERSECTION OF COLFAX STREET AND SPRINGFIELD BOULEVARD

- Work hours shall be as follows: 10am to 4pm Monday through Friday.
- During work hours the contractor shall maintain two 11 foot lanes for traffic on Colfax Street
- During work hours at the intersection of Springfield Boulevard contractor must maintain three 11 foot lanes for traffic
- After work hours contractor must restore all travel lanes.

20. INTERSECTION OF 212TH STREET AND MURDOCK AVENUE

21. INTERSECTION OF 212TH STREET AND COLFAX STREET

- 1. Work hours shall be as follows: 10am to 4pm Monday through Friday.
- During work hours the contractor shall maintain two 11 foot lanes for traffic, one in each direction on all 2. roadways
- After work hours contractor must restore all travel lanes.

INTERSECTION OF 212TH STREET AND NASHVILLE BOULEVARD

- 1. Work hours shall be as follows: 10am to 4pm Monday through Friday.
- During work hours the contractor shall maintain two 11 foot lanes for traffic on 212th Street and
- During work hours the contractor shall maintain one 11 foot lane for 2 way thru traffic
- After work hours contractor must restore all travel lanes.

OCMC FILE NO: CONTRACT NO: QEC-19-905

PROJECT:

37.

SEQNS003/HWQ1195

RECONSTRUCTION OF COLFAX MURDOCK AREA-WIDE AND CONSTRUCTION OF SANITARY. STORM SEWERS, WATERMAINS REPLACEMENT AND APPURTENANCES IN SOUTHEAST QUEENS

Page 4 of 6

August 26, 2022

- INTERSECTION OF SPRINGFIELD BOULEVARD AND MURDOCK AVENUE 23.
- INTERSECTION OF SPRINGFIELD BOULEVARD AND COLFAX STREET 24.
- INTERSECTION OF SPRINGFIELD BOULVARD AND 115TH AVENUE 25.
 - Work hours shall be as follows: 10am to 4pm Monday through Friday.
 - During work hours the contractor shall maintain three 11 foot lanes for traffic, on Springfield Boulevard
 - Must maintain two lanes for traffic, one lane in each direction on Murdock Avenue, Colfax Street and 115th Avenue
 - After work hours contractor must restore all travel lanes. 4.
- 26. INTERSECTION OF SPRINGFIELD BOULEVARD AND 113TH DRIVE
- 27. INTERSECTION OF SPRINGFIELD BOULEVARD AND COLFAX STREET
- 28. INTERSECTION OF SPRINGFILD BOULEVARD AND 114TH AVENUE
 - Work hours shall be as follows: 10am to 4pm Monday through Friday.
 - During work hours the contractor shall maintain three 1.1 foot lanes for traffic, on Springfield Boulevard and must maintain two lanes for traffic, one lane in each direction on 113th Drive, Colfax Street and 114th
 - 3. After work hours contractor must restore all travel lanes.
- 29. INTERSECTION OF 115TH AVENUE AND 210TH STREET
- 30. INTERSECTION OF 115TH AVENUE AND 211TH STREET
- 31. INTERSECTION OF 115TH AVENUE AND NASHVILLE BOULEVARD
 - Work hours shall be as follows: 10am to 4pm Monday through Friday.
 - During work hours the contractor shall maintain one 11 foot lane for 2 way thru traffic with flaggers at each end of the intersection on all roadways
 - 3. After work hours contractor must restore all travel lanes.

32. INTERSECTION OF 115TH AVENUE AND SPRINGFIELD BOULEVARD

- Work hours shall be as follows: 10am to 4pm Monday through Friday.
- During work hours the contractor shall maintain two lanes for traffic, one in each direction on 115th Avenue and three 11 foot lane's for traffic, on Springfield Boulevard
- 3. After work hours contractor must restore all travel lanes.
- 33. INTERSECTION OF NASHVILLE BOULEVARD AND MURDOCK AVENUE
- 34. INTERSECTION OF NASHVILLE BOULEVARD AND COLFAX STREET
- 35. INTERSECTION OF NASHVILLE BOULEVARD AND 115TH AVENUE
 - Work hours shall be as follows: 10am to 4pm Monday through Friday.
 - During work hours the contractor shall maintain one 11 foot lane for 2 way thru traffic with flaggers at each intersection on Nashville Boulevard and 115th Avenue.
 - During work hours the contractor shall maintain two 11 foot lanes for traffic on Murdock Avenue and Colfax Street.
 - 4. After work hours contractor must restore all travel lanes.
- INTERSECTION OF 211TH STREET AND 115TH AVENUE 36.
 - INTERSECTION OF 211TH STREET AND MURDOCK AVENUE
 - Work hours shall be as follows: 10am to 4pm Monday through Friday.
 - During work hours the contractor shall maintain one 11 foot lane for 2 way thru traffic with flaggers at each side of 211th Street and maintain two 11 foot lanes for traffic on Murdock Avenue and Colfax Street
 - After work hours contractor must restore all travel lanes.
- INTERSECTION OF 210TH STREET AND 113TH AVENUE 38.
- INTERSECTION OF 210TH STREET AND MURDOCK AVENUE 39.
 - Work hours shall be as follows: 10am to 4pm Monday through Friday. 1.
 - During work hours the contractor shall maintain one 11 foot lane for 2 way thru traffic with flaggers at each side of 210th Street and 113th Avenue

OCMC FILE NO: CONTRACT NO:

PROJECT:

QEC-19-905

SEQNS003/HWQ1195

August 26, 2022

RECONSTRUCTION OF COLFAX MURDOCK AREA-WIDE AND CONSTRUCTION OF SANITARY. STORM SEWERS, WATERMAINS REPLACEMENT AND APPURTENANCES IN SOUTHEAST QUEENS

Page 5 of 6

- 3. Must maintain two 11 foot lanes for traffic on Murdock Avenue
- 4. After work hours contractor must restore all travel lanes

III. SPECIAL STIPULATIONS

- MUST COORDINATE WITH NYCT BEFORE MOBILIZING AND AT ALL TIMES THEREAFTER.
- MUST COMPLETE SIGNAGE FORM AND UPLOAD TO OCMC STREET APPLICATION SYSTEM FOR REVIEW AND APPROVAL BEFORE PLACING SIGNS AT WORK ZONES
- MUST COORDINTE WITH OCMC STREET BEFORE PLACING STORAGE ON STREETS
- MUST NOT PLACE MATERIALS, TRAILERS, CRANES, CONTAINERS OR EQUIPMENT IN FROMT OF DRIVEWAYS, BUS STIPS WITHIN FIFTEEN FFFT OF A FIRE HYDRANT, IN AUTHORIZED PARKING ZONES OR BLOCKING ACCESS TO DEP WATER TESTING BOXED.
- CONTRACTOR CANNON EXTEND MORE THAN 11 FEET AT A TIME. MUST BACKFILL OR PLATE BEFORE PROCEEDING.
- WORK SATURDAY 8AM TO 4PM AT ALL LOCATION (SEGMENT & INTERSECTION)

IV. GENERAL NOTES

- A. THIS IS NOT A PERMIT. THIS STIPULATION SHEET MUST BE SUBMITTED WITH ALL REQUESTS FOR PERMITS PERTAINING TO THE ABOVE CONTRACT AND PRESENT AT THE WORK SITE ALONG WITH ALL ACTIVE CONSTRUCTION PERMITS WHEN THE APPROVED WORK IS BEING PERFORMED.
- B. THE PERMITTEE MUST COMPLY WITH ALL CONSTRUCTION EMBARGOS ISSUED BY THE NYCDOT INCLUDING THE HOLIDAY EMBARGO.
- C. THE PERMITTEE SHALL COMPLY WITH ALL REQUIREMENTS OF THE NYCDOT SPECIAL EVENTS UNIT AS IDENTIFIED BELOW:

1. STREET FAIRS / FESTIVALS

- ALL EXCAVATIONS MUST BE PLATED WITH SKID RESISTANT PLATES.
- PLATES MUST BE RECESSED AND FLUSH WITH PAVEMENT.
- ALL PAVEMENT DEFECTS MUST BE CORRECTED WITHIN OR ADJACENT TO THE WORK ZONE.
- THE CONTRACTOR IS RESPONSIBLE FOR ANY DEFECTS WITHIN THE IMMEDIATE VICINITY IF NYCDOT STREET & ARTERIAL MAINTENANCE CANNOT MAKE REPAIRS DUE TO PROJECT INTERFERENCE (AS DETERMINED BY NYCDOT).
- ALL EQUIPMENT, TRAILERS AND MATERIAL STORAGE MUST BE REMOVED.

RUNNING / WALKING / BIKING EVENTS

- ALL EXCAVATIONS MUST BE BACKFILLED AND PAVED OR PLATES MUST BE RECESSED AND PAVED OVER FLUSH WITH PAVEMENT.
- ALL PAVEMENT DEFECTS MUST BE CORRECTED WITHIN OR ADJACENT TO THE WORK ZONE.
- THE CONTRACTOR IS RESPONSIBLE FOR ANY DEFECTS WITHIN THE IMMEDIATE VICINITY IF NYCDOT STREET & ARTERIAL MAINTENANCE CANNOT MAKE REPAIRS DUE TO PROJECT INTERFERENCE (AS DETERMINED BY NYCDOT).
- ALL EQUIPMENT, TRAILERS AND MATERIAL STORAGE MUST BE REMOVED.

PARADES

- ALL EXCAVATIONS MUST BE BACKFILLED AND PAVED OR PLATES MUST BE RECESSED AND PAVED OVER FLUSH WITH PAVEMENT.
- FORMATION AND DISPERSAL AREA PLATES MUST BE RECESSED AND FLUSH WITH PAVEMENT (PLATES MUST BE SKID RESISTANT).
- ALL PAVEMENT DEFECTS MUST BE CORRECTED WITHIN OR ADJACENT TO THE WORK ZONE.
- THE CONTRACTOR IS RESPONSIBLE FOR ANY DEFECTS WITHIN THE IMMEDIATE VICINITY IF NYCDOT STREET & ARTERIAL MAINTENANCE CANNOT MAKE REPAIRS DUE TO PROJECT INTERFERENCE (AS DETERMINED BY NYCDOT).
- ALL EQUIPMENT, TRAILERS AND MATERIAL STORAGE MUST BE REMOVED.

- ALL EXCAVATIONS MUST BE BACKFILLED AND PAVED OR PLATES MUST BE RECESSED AND PAVED OVER FLUSH WITH PAVEMENT.
- ALL PAVEMENT DEFECTS MUST BE CORRECTED WITHIN OR ADJACENT TO THE WORK ZONE.
- THE CONTRACTOR IS RESPONSIBLE FOR ANY DEFECTS WITHIN THE IMMEDIATE VICINITY IF NYCDOT STREET & ARTERIAL MAINTENANCE CANNOT MAKE REPAIRS DUE TO PROJECT INTERFERENCE (AS DETERMINED BY NYCDOT).
- ALL EQUIPMENT, TRAILERS AND MATERIAL STORAGE MUST BE REMOVED.
- D. ALL RELOCATION WORK BY THE UTILITIES SUCH AS; CON EDISON, TELEPHONE, GAS AND CABLE COMPANIES SHALL PRECEDE THE CONTRACTORS' START OF WORK ON ALL AFFECTED ROADWAYS IN THE IMPACTED CONTRACT AREA.
- THE CONTRACTOR IS ADVISED THAT OTHER CONTRACTORS MAY BE WORKING IN THE GENERAL AREA DURING THE TERM OF THIS STIPULATION. IN WHICH EVENT, THE CONTRACTOR MAY REQUIRE MODIFICATIONS BY THE OCMC-STREETS.
- THE PERMITTEE IS NOT AUTHORIZED TO ENTER, OCCUPY OR USE ANY PUBLICLY-OWNED OR PRIVATELY OWNED, NON-PAVED, LANDSCAPE OR NON-LANDSCAPED LOCATION WITHOUT SPECIFIC WRITTEN PERMISSION. WHEN THE LOCATION IS WITHIN THE RIGHT-OF-WAY OF A LIMITED-ACCESS ARTERIAL HIGHWAY, WRITTEN APPROVAL FROM THE NYCDOT OCMC-HIGHWAYS IS REQUIRED. WHEN THE LOCATION IS WITHIN THE RIGHT-OF-WAY OF A PUBLIC STREET OR PUBLIC PARK, WRITTEN APPROVAL FROM THE NEW YORK CITY DEPARTMENT OF

OCMC FILE NO:

QEC-19-905 August 26, 2022

CONTRACT NO: PROJECT:

SEQNS003/HWQ1195

RECONSTRUCTION OF COLFAX MURDOCK AREA-WIDE AND CONSTRUCTION OF SANITARY. STORM SEWERS. WATERMAINS REPLACEMENT AND APPURTENANCES IN SOUTHEAST QUEENS

Page 6 of 6

TRANSPORTATION OR NEW YORK CITY DEPARTMENT OF PARKS AND RECREATION IS REQUIRED. WHEN THE LOCATION IS WITHIN THE RIGHT-OF-WAY OF ANY OTHER JURISDICTION SUCH AS PRIVATE PROPERTY, STATE, FEDERAL ETC., IT IS THE PERMITTEE'S RESPONSIBILITY TO DETERMINE THE PROPERTY OWNER AND OBTAIN THE WRITTEN APPROVAL.

- G. THE PERMITTEE SHALL ADHERE TO THE NYCDOT BUREAU OF BRIDGES' SPECIAL PROVISIONS FOR LANDSCAPE PROTECTION, MAINTENANCE AND RESTORATION, ITEMS 1.18.15 THROUGH 1.18.19, WHENEVER AND WHEREVER ANY OF THE PERMITTEE'S ACTIVITIES OCCUR WITHIN A LIMITED ACCESS ARTERIAL HIGHWAY RIGHT - OF - WAY.
- H. NO DEVIATION OR DEPARTURE FROM THESE STIPULATIONS WILL BE PERMITTED WITHOUT THE PRIOR WRITTEN APPROVAL FROM THE OCMC-STREETS. REQUEST FOR SUCH MODIFICATIONS SHALL BE SUBMITTED TO THE OFFICE OF THE OCMC-STREETS, NEW YORK CITY DEPARTMENT OF TRANSPORTATION, A MINIMUM OF TWENTY (20) DAYS IN ADVANCE FOR CONSIDERATION.
- FOR ANY CONSTRUCTION ACTIVITY RESULTING IN THE FULL CLOSURE OF A ROADWAY FOR MORE THAN 180 CONSECUTIVE CALENDAR DAYS, THE CONTRACTOR MUST PRODUCE AND SUBMIT A COMMUNITY REASSESSMENT, IMPACT AND AMELIORATION (CRIA) STATEMENT TO NYCDOT PLANNING AND OBTAIN THEIR APPROVAL BEFORE APPLYING FOR PERMITS, IN COMPLIANCE WITH THE PROVISIONS OF LOCAL LAW 24 STREET CLOSURE LAW.
- FOR THIS PROJECT THE CONTRACTOR SHALL FURNISH, INSTALL AND MAINTAIN ALL NECESSARY ADVANCE WARNING AND DETOUR SIGNS, TEMPORARY CONTROL DEVICES, BARRICADES, LIGHTS AND FLASHING ARROW BOARDS IN ACCORDANCE WITH THE "MANUAL ON UNIFORM TRAFFIC CONTROL DEVICES," THE TYPICAL SCHEMES INCLUDED IN THIS SPECIFICATION; AND AS ORDERED BY THE ENGINEER-IN-CHARGE AND THE OCMC-STREETS.
- K. THE CONTRACTOR SHALL BE RESPONSIBLE FOR IDENTIFYING HIS CONSTRUCTION SIGNAGE. THE IDENTIFICATION SHALL INCLUDE THE CONTRACTOR'S NAME, SPONSORING AGENCY NAME AND THE CONTRACT NUMBER. THE IDENTIFICATION SHALL BE PLACED ON THE BACK OF THE SIGN. THE LETTERING SHALL BE THREE (3) INCHES HIGH.

THE OCMC-STREETS RESERVES THE RIGHT TO VOID OR MODIFY THESE STIPULATIONS SHOULD CONSTRUCTION FAIL TO COMMENCE WITHIN TWO (2) YEARS OF THE SIGNED DATE OF THESE STIPULATIONS.

GARY SMALLS

DIRECTOR

OCMC-STREETS

XIOMARA AGUILERA

PROJECT MANAGER

OCMC-STREETS


CLARENCE JOHNSON

PROJECT MANAGER **OCMC-STREETS**

NOTICE

UNLESS OTHERWISE NOTED, ALL SECTIONS, SUBSECTIONS, ARTICLES, OR SUB ARTICLES AS REFERRED TO HEREIN WITHIN THESE NEW SECTION SPECIFICATIONS WILL BE THOSE OF THE NEW YORK CITY DEPARTMENT OF TRANSPORTATION (NYC DOT) CURRENT STANDARD HIGHWAY SPECIFICATIONS WITH CURRENT ADDITIONS, MODIFICATIONS AND REVISIONS TO THE STANDARD HIGHWAY SPECIFICATIONS (R-PAGES).

THE STANDARD HIGHWAY SPECIFICATIONS ARE NOT INCLUDED IN THESE I-PAGES. SEE THE NYC DOT STANDARD HIGHWAY SPECIFICATIONS BOOKS FOR STANDARD SPECIFICATIONS TEXTS.



PROJECT ID.: SEQNS003(HWQ1195)

TABLE OF CONTENTS

| SECTION | DESCRIPTION | PAGE NO. |
|---------|---|---------------|
| 6.40 | ENGINEER'S FIELD OFFICE | I-1 |
| 7.13 | MAINTENANCE OF SITE | I - 9 |
| 7.35 | PEDESTRIAN CHANNELIZER | I-17 |
| 7.70TPR | TEMPORARY PEDESTRIAN RAMP | I - 20 |
| 9.23 | ASPHALT, FUEL, AND STEEL PRICE ADJUSTMENT ALLOWANCE | I-22 |
| 9.28 | EXPANDED WORK ALLOWANCE | I-28 |

(NO TEXT)

<u>The Section below supersedes and replaces Section 6.40 of NYC DOT</u> <u>Standard Specifications dated May 16, 2022</u>

SECTION 6.40 - Engineer's Field Office

6.40.1. DESCRIPTION. The Contractor shall provide, furnish, and maintain a fully equipped field office (Type A, B, C, CU, D, DC, or DU, as specified) for the exclusive use of and occupancy by the Department's engineering personnel and/or Supervising Consultant (herein after called "City personnel"), and by the engineering personnel of private utilities when specified. The field office shall be at a location approved by the Engineer and shall be a commercial building, store front, or with the approval of both Office of Construction Mitigation and Coordination (OCMC) and the Community Board it may be a mobile trailer(s). If a trailer is used it shall be subject to approval by the Engineer, and all necessary permits shall be obtained by the Contractor. The Contractor may have facilities in an adjoining area separated by a lockable door, provided such facilities are in a location approved by the Engineer. The field office must be within ½ mile of the job site. Field offices located further than ½ mile from the job site will require approval by the Director or Assistant Commissioner for Construction.

The field office structure and occupancy thereof shall conform to the requirements of all laws, rules, regulations, and orders applicable to it.

The field office and all equipment, except as otherwise specified, may be new materials or may be used materials in good condition and satisfactory to the Engineer.

6.40.2. MATERIALS.

- (A) GENERAL CONSTRUCTION. The Engineer's Field Office shall be in an approved and weatherproof building. It shall have a minimum ceiling height of seven (7') feet and be partitioned to provide the number of rooms required for the type of office specified. Floor space for Field Office Types C, CU, D, and DU shall be subdivided into work areas based on a floor plan provided by the City to the Contractor upon notification of space availability.
- (B) GENERAL FACILITIES. The field office shall contain or have the following facilities incorporated:
 - (a) <u>Lighting</u> Electric light, non-glare type luminaries to provide a minimum illumination level of 100 ft.- candles at desk height level.
 - (b) <u>Heating and Cooling</u> Adequate equipment to maintain an ambient air temperature of 70° F. ±5°.
 - (c) Electrical Energy Outlets
 - (d) <u>Toilet</u> A separate enclosed room, properly ventilated per code and complying with applicable sanitary codes shall contain a lavatory with a sink that provides running hot and cold water, flush-type toilet, mirror, electric hand dryer, and paper towel dispenser.
 - (e) <u>Potable Water</u> Potable water supplied from an existing system or five (5) gallon capacity water cooler of a type to be approved by the Engineer shall be provided for use by City personnel. Replacement bottles of water shall be provided by the Contractor, when required.
 - (f) <u>Signs</u> Store front locations shall have a window graphic sign in black and white lettering with the following inscription. Other locations shall have a wood or metal sign affixed on the outside wall of the building with the following inscription painted in black block lettering on a white background. Paints shall be approved exterior enamels.

| CITY OF NEW YORK | 2-1/2" |
|---------------------------------------|--------|
| DEPARTMENT OF DESIGN AND CONSTRUCTION | 3-1/2" |
| INFRASTRUCTURE | 2-1/2" |
| RESIDENT ENGINEER'S FIELD OFFICE | 2-1/2" |

- (g) Electric Refrigerator Five (5) cubic feet minimum capacity for use by City personnel.
- (h) <u>Microwave, Toaster Oven, and Coffee Maker</u> Basic reheating equipment or approved appliances for use by City personnel.
- (i) <u>Windows and Doors</u> All windows and doors shall be weatherproof, and each equipped with adequate locking devices. Each window shall be equipped with vertical blinds. Exterior doors shall be provided with two (2) separate "high security" dead bolt type cylinder locks, keyed alike, and three (3) keys shall be furnished for each lock.
- (j) <u>Partitions</u> Partitions for workspace enclosures shall be either permanent walls or of the modular type similar to Herman Miller's standard fabric covered line.
- (k) <u>Kitchen Sink</u> Mechanism to provide non-drinking, hot and cold, running water.
- (I) <u>Security Cameras</u> Wi-Fi enabled security cameras must be provided at all entrances and exits, except that fire escapes / emergency stairwells do not require cameras. One security camera must be provided for the interior of the field office, with the location to be determined by the Engineer. Cameras must be minimum 1080p video resolution. Cameras must have internet cloud storage, with all videos stored for a minimum of two weeks. The cloud storage must be accessible via desktop or mobile. Cameras may be hardwired for power or battery powered; battery powered cameras must have the batteries changed by the Contractor as required to ensure no lapses of service. Signs must be posted indicating that the area is under video surveillance.
- (C) OFFICE EQUIPMENT.
 - (a) Pencil Sharpener One standard pencil sharpener for use by City personnel.
 - (b) <u>Telephone Answering Machine</u> The telephone answering machine to be provided shall be an electronic digital voice machine with emergency call forwarding capability. It shall be operable twenty-four (24) hours per day and, when unattended, shall transmit to the caller the following message:

"You have reached the Field Office of the New York City Dept. of Design and Construction. No one is here now. We check our incoming messages frequently. We will get back to you as soon as possible. Please leave your name, message, and phone number where you may be reached. In case of emergency, call the New York City Hotline at 311. Again, the emergency number is 311."

All electronic voicemail messages shall be automatically forwarded as email attachments, to allow for the voicemails to be played remotely.

(c) <u>Computer Equipment</u> - Computers shall be provided for all contracts regardless of construction duration.

Computers furnished by the Contractor for use by City Personnel, for the duration of the contract, shall be in accordance with Table I - ADDITIONAL SPECIFIC REQUIREMENTS, contained herein, and shall meet the following minimum requirements:

- (1) Personal Computers Personal Computers must meet the requirements of the US General Services Administration (GSA) Government-Wide Strategic Solutions (GSS) Standard Laptop, Desktop, and Tablet Specifications, V7. (Available online at https://hallways.cap.gsa.gov/)
 - (a) Computer type for Personal Computers to be "Desktop Small Form Factor." Computer type for projector laptop to be "Lightweight Notebook" or "Notebook"
 - (b) The following components listed as optional in the GSA specification must be provided with each personal computer: monitor, speakers, optical drive, smart card reader, webcam, and headset.

- (c) The following additional software must be provided with licenses for each computer:
 - Adobe Acrobat Pro DC or Bluebeam Revu
 - 2. Microsoft Office Professional
 - 3. Autodesk AutoCAD LT
 - 4. Anti-virus software
 - 5. Microsoft Visio (only one license required per field office)
- (2) All field offices requiring computers shall be provided with the following:
 - (a) One (1) broad-band internet service account. See table below for minimum required upload and download speeds. Telephone service should be bundled together with Internet connectivity. Because of throughput requirements Verizon FIOS is the preferred connectivity provider where available.

| Office Personnel # | Download Speeds
(<i>Minimum</i>) | Upload Speeds
(<i>Minimum</i>) |
|--------------------|---------------------------------------|-------------------------------------|
| 1 – 5 | 10 Mbps | 15 Mbps |
| 6 – 10 | 20 Mbps | 15 Mbps |
| 11 – 15 | 25 Mbps | 15 Mbps |
| 16 – 20 | 50 Mbps | 15 Mbps |

This account will be active for the life of the project. The e-mail name for the account shall be the NYCDDC Field Office/project Id (preferably Gmail or Outlook – e.g. HWK666@gmail.com).

- (b) All necessary Cabling.
- (c) Storage Boxes for and Blank CDs/DVDs.
- (d) UPS/Surge Suppressor combo.
- (e) 10 USB Thumb (or Flash) Drive 16 GB each
- (3) All computers required for use in the Engineer's Field Office shall be delivered, installed, and setup in the Field Office by the Contractor.
- (4) All Computer Hardware shall come with a three (3) year warranty for on-site repair or replacement. Additionally, and notwithstanding any terms of the warranty to the contrary, the Contractor is responsible for rectifying all computer problems or equipment failures within one (1) business day.
- (5) An adequate supply of blank CDs/DVDs, and paper and toner cartridges for the printer shall be provided by the Contractor and shall be replenished by the Contractor as required by the Engineer.
- (6) It is the Contractor's responsibility to ensure that electrical service and phone connections are also available at all times; that is, the Field Office Computer(s) is to be powered and turned on twenty-four (24) hours each day.

Broadband connectivity is preferred at each field office location. Please take into consideration that an extra phone line dedicated to the modem must be ordered as part of the contract unless Internet broadband connectivity, via Cable or FiOS, is available at the planned field office location. Any questions regarding this policy should be directed to the Director of Information Technology Services at 718-391-1761.

(d) <u>Data Access</u> - Electronic access to the Equipment Watch Retail Rental Rates database (formerly known as The AED Green Book, published by Equipment Watch), shall be provided for all contracts that have a total Consecutive Calendar Days for General Construction duration as set forth in Schedule A of greater than 545 CCD's. Contracts of lesser duration shall not require any data access.

(D) Field Testing Equipment.

- (a) <u>Air Entrainment Meters</u> Pressure Type, with carrying case for use by City personnel. Each meter shall be capable of producing an accurate test result in approximately five (5) minutes and shall comply with ASTM Designation C231.
- (b) <u>Slump Test Sets</u> Slump cone and test sets conforming to the requirements of ASTM Designation C143, complete with rod and scoop for use by City personnel.
- (c) Thermometers: For use by City personnel.
 - (1) 1 Minimum-maximum thermometer.
 - (2) 3 Asphalt thermometers of stainless-steel construction with an accuracy of 0.5% of the full scale, able to measure temperatures from 50 to 500 degrees F. in 5-degree increments.
 - (3) 3 Surface Thermometers able to measure temperatures of flat surfaces similar to Sargent-Welsh Model S81441-D, or an approved equivalent.
- (d) Non sparking Pinch Bar For use in opening manholes.
- (e) <u>Gas Meters</u> For use in detecting the presence of explosive gases and vapors for use by City personnel.
- (f) <u>Straight Edge</u> One 10-foot-long straight edge for use by City personnel in detecting pavement surface tolerance.
- (g) 48" Smart Level For use in determining pedestrian ramp and sidewalk slopes.
- (h) Chlorine Test Kits For testing residual chlorine levels following water main flushing.
- (i) Green Florescent Power Trace-Dye For testing sewer connections.
- (j) One Million Candlepower Rechargeable Flashlight.
- (k) <u>Distance Measuring Wheel</u> For measuring long distances.

(E) Additional Office Electronics -

- (a) Photocopying machine must be a stand-alone, heavy duty, electric, dry-process color photocopying type with color scan and send capability via e-mail, a minimum production rate of 70 pages per minute and an adequate supply of copy paper, toner, etc. The machine shall be capable of duplex copying paper sizes of 8-1/2 x 11 inches, 8-1/2 x 14 inches and 11 x 17 inches and have separate trays for each paper size. It shall have a document feeder, collator, stapler, and the capability to reduce/enlarge copies between each paper size. The supply of each size copy paper, toner, etc. shall be replenished and the machines shall be maintained for the duration of the contract by the Contractor as required by the Engineer. Make and model can be Minolta, Canon, IBM, Epson, or an approved equivalent, and shall be networked to the office computers for printing capability.
- (b) Fax machine must be provided with an adequate supply of copy paper, toner, etc. The supply of copy paper, toner, etc. shall be replenished and the machines shall be maintained for the duration of the contract by the Contractor as required by the Engineer.
- (c) Paper shredder must be a heavy-duty commercial grade diamond cut shredder with automatic start. The shredder shall be able to receive 8-1/2 inch wide paper and shred a minimum of 15 sheets simultaneously along with CDs and staples.

(d) Projector must be 1080p LCD with a min. of 2200 ANSI Lumens, 1920 x 1080, 16:9, 40,000:1 contrast ratio, HDMI, VGA, USB, and a 10' diagonal, 16:9 Projection Screen. A screen must be provided if directed by the Engineer. A laptop must be provided for use with the projector, and all required cables for connecting the laptop to the projector.

6.40.3. SPECIFIC REQUIREMENTS FOR ENGINEER'S FIELD OFFICE.

In addition to the general requirements, each type of Field Office shall have the minimum floor area indicated in Table 6.40-I calculated based on usable area only, excluding any loss factors. Loss factors are defined as those areas such as lobby, sidewalk window ledge, elevator shafts and stairways. The Contractor shall provide and maintain furnishings for each type of Field Office in the quantity specified in Table 6.40-I. The furnishings shall be new or used equipment satisfactory to the Engineer:

- (a) Each Type shall have a minimum of one outside door and four windows.
- (b) Type C shall be partitioned to provide three (3) rooms.
- (c) Type CU shall be partitioned to provide four (4) rooms, one of which shall be at least 150 s.f. in area (for use by private utilities).
- (d) Type D and DC shall be partitioned to provide four (4) rooms.
- (e) Type DU shall be partitioned to provide five (5) rooms, one of which shall be at least 150 s.f. in area (for use by private utilities).

TABLE 6.40-I - ADDITIONAL SPECIFIC REQUIREMENTS

| SPECIFIC REQUIREMENTS | | | FIELD | OFFIC | E TYPE | | |
|---|-----|-----|-------|-----------------|--------|-------|-----------------|
| | Α | В | С | CU | D | DC | DU |
| Minimum useable floor space (Square Feet) | 400 | 800 | 1,200 | 1,200 | 1,800 | 2,320 | 1,800 |
| Office desks, at least 4'-8" x 2'-8", with drawers, locks, and keys. | 2 | 2 | 4 | 8 a | 8 | 8 | 12 ª |
| Swivel chairs, with arms, for the above. | 2 | 2 | 4 | 8 a | 8 | 8 | 12 ª |
| Office folding chairs, metal, with padded seats and backs. | 2 | 3 | 6 | 14 ^b | 8 | 8 | 16 ^b |
| Steel supply cabinets (approximate size 72" high by 36" wide by 18" deep), with four adjustable shelves, tumbler lock and 3 keys. | 1 | 1 | 1 | 1 | 1 | 1 | 1 |
| Fire resistant cabinet, 4-drawer, legal size with lock and three (3) keys, meeting the requirements for "Filing devices, Insulated (36 E 9)" Class D Label, of the Underwriters' Laboratories, Inc. Specifications. | 1 | 1 | 1 | 3 ° | 4 | 4 | 6° |
| Individual lockers (17" wide x 18" deep x 72" high) with flat key locks and two (2) keys each. | 1 | 1 | 4 | 4 | 4 | 4 | 4 |
| Calculating machines, tape type with digital display registering at least ten (10) digits. | 1 | 1 | 2 | 2 | 3 | 3 | 3 |
| Wastepaper baskets (metal, approximately 12" square by 16" high). | 1 | 2 | 2 | 6 ª | 4 | 4 | 8 a |
| Fire extinguishers, non-toxic, dry chemical type meeting Underwriters Laboratories, Inc., approval for Class A, Class B and Class C fires with a minimum rating of 2A: IOB:10C. | 1 | 1 | 2 | 3 ^d | 4 | 8 | 5 ^d |
| First Aid Kit kept properly stocked with appropriate first aid supplies at all times. | 1 | 1 | 1 | 1 | 2 | 2 | 2 |

I-5

| SPECIFIC REQUIREMENTS | | | FIELD | OFFIC | E TYPE | | |
|--|---|---|-------|----------------|--------|----|----------------|
| | Α | В | С | CU | D | DC | DU |
| Drafting tables (3'-0" x 5'-0") with storage drawers and stool. | 1 | 2 | 2 | 3 ^d | 4 | 4 | 5 ^d |
| Photocopying Machine | 1 | 1 | 1 | 1 | 1 | 1 | 1 |
| Standalone networked color laser printer. (Not required if photocopying machine prints in color) | 1 | 1 | 1 | 1 | 1 | 1 | 1 |
| Vertical filing plan racks for six sets of 22"x36" plans each rack. | 1 | 1 | 2 | 3 ^d | 4 | 4 | 5 ^d |
| Telephone lines for calls, where one shall be dedicated for the Fax Machine, one for each computer fax/modem and the others for telephone instruments. | 4 | 6 | 6 | 7 ^e | 8 | 8 | 9 e |
| Telephone instruments. | 2 | 2 | 3 | 5 ^e | 4 | 4 | 6 e |
| Telephone answering machine. | 1 | 1 | 1 | 1 | 1 | 1 | 1 |
| Fax Machine | 1 | 1 | 1 | 1 | 1 | 1 | 1 |
| Personal Computer | 1 | 3 | 3 | 3 | 4 | 4 | 4 |
| Bottled water with refrigerator unit-hot/cold water. (For private utilities room.) | 0 | 0 | 0 | 1 | 0 | 0 | 1 |
| Paper Shredder | 1 | 1 | 1 | 1 | 1 | 1 | 1 |
| Projector | 0 | 0 | 1 | 1 | 1 | 1 | 1 |
| Conference Room, 320 square feet (20'x16' minimum, equipped with (2) 3'x6.5' tables and (30) chairs. | 0 | 0 | 0 | 0 | 0 | 1 | 0 |

- Provide four (4) each of Office Desks, Swivel Chairs and Wastepaper Baskets in private utilities room.
- b Provide eight (8) Folding Chairs in private utilities room.
- Provide two (2) Fire Resistant 4- Drawer Legal Size Cabinets in private utilities room.
- Provide one (1) each of Fire Extinguisher, Drafting Table and Vertical File Rack in private utilities room.
- Provide one (1) telephone line and two (2) telephone instruments for the exclusive use by private utilities personnel. The line shall interconnect the two telephone instruments by push button control.

6.40.4. CONSTRUCTION METHODS. The building shall be fully equipped and made available for use and occupancy by the Department's personnel and/or Supervision Consultant not less than thirty (30) days prior to the start of any contract work.

The building interior (including access foyers, stairwells, etc.) shall be maintained in good, clean, and sanitary working condition by the Contractor for the duration of the contract. The Contractor shall provide and pay all costs for electrical service, telephone service for calls within New York City limits, hot and cold water, heat and fuel, and daily janitor service. Staples, such as paper towels, hand soap, toilet paper, and similar supplies, shall always be available.

Where necessary, the site for a mobile trailer(s) shall be graded and shoulder stone placed and maintained as directed by the Engineer to provide a parking area for City personnel and, if necessary, an approach road shall be provided. Plumbing work shall include all water supply, drainage and piping required for the operation of a complete installation. Temporary water service shall be provided from an existing main and extended into the trailer and all fixtures requiring water supply shall be properly connected up. All necessary soil, waste, vent and drainage piping shall be provided and connected to the existing sewer or as otherwise directed.

The office, incorporated facilities, equipment, and personal property of the Department's employees shall be protected by the Contractor against loss or damage from fire, theft, or other causes, at all hours of the day and night. The Contractor shall provide fire insurance, extended coverage and vandalism, malicious mischief and burglary, and theft insurance coverage in the amount of forty thousand dollars (\$40,000.00) for office equipment of the City of New York in the Engineer's field office and for property of City personnel that is used in the contract work and stored in the office. All insurance coverage shall be written by a company

approved by the Commissioner and payable in case of loss to the City of New York. The office shall be maintained by the Contractor in first class condition until final acceptance of the work.

At the direction of the Engineer, any equipment on the above lists may be deleted. The Engineer may direct that other equipment of equivalent value be supplied by the Contractor or an appropriate credit be taken for the value of equipment not provided.

When directed by the Engineer, the Contractor shall disconnect all services and remove and dispose of all temporary installations from the site, including fencing, surfacing and utilities, the area shall then be cleaned, loamed, and seeded if required and left in a neat and acceptable condition. On and after the date of the Engineer's Final Acceptance, the temporary structure and all installed equipment shall become the property of the Contractor, and shall be disposed of, by him, away from the site of the work. Engineer's Final Acceptance shall be when the Contractor has completed all punch list work and Official Completion Date has been set.

6.40.5. NONCONFORMANCE. No payment will be made under Engineer's Field Office for each calendar day during which there are deficiencies in compliance with the requirements of any subsection of this specification. The first calendar day shall commence twenty-four (24) hours after notice to the Contractor of such a deficiency. This non-payment shall be deducted from the Contractor's next estimate as a charge to the Contractor on the item. The amount of such calendar day non-payment will be determined by dividing the unit price bid per month by 30.

In addition, the Contractor may be subject to liquidated damages in accordance with Schedule A.

6.40.6. MEASUREMENT. The quantity to be measured for payment under this item shall be the number of months that the Field Office is available for occupancy by the Field Engineers during the period of the contract. Payment will begin the first month that the office is fully equipped, serviced as specified, and made available for occupancy. The Field Office is to be continuously made available and monthly payments will continue for the duration of the contract through a period not to exceed 6 months past the Substantial Completion date. When directed in writing by the Commissioner, the Field Office will be provided and paid for a period of time beyond 6 months past the Substantial Completion date. Payment for each month's occupancy after the date of Substantial Completion acceptance will be made as part of the final estimate. Monthly payments may be terminated on a specified date prior to acceptance of the contract by written notification by the Engineer that such office will no longer be required on the contract.

In order to incentivize early Substantial Completion of the Project, the City agrees to share the savings resulting from the reduction of the quantity measured for payment under this item.

If the determination of Substantial Completion is reached at least two (2) months earlier than the Substantial Completion date set forth in the Notice to Proceed letter, plus any approved time extensions, the Contractor and the City will evenly split the saved amount. This payment will be in addition to any payments of incentive for early completion if one is specified for the Project.

For example, using a contract with a 30-month duration for achievement of substantial completion, with the Engineer's Field Office directed by the Commissioner to remain open six (6) months after the substantial completion date per Subsection 6.40.6 above, the following would apply under these two scenarios:

- 1. Project substantial completion is achieved in 28.5 months: Because the contract was completed within two (2) months of the scheduled substantial completion date, the contractor is entitled to be paid for the 28.5 month project duration plus the six (6) months after Substantial Completion, amounting to 34.5 months to be paid to the Contractor for the Engineer's Field Office, with no additional amounts due to the contractor from any savings.
- 2. <u>Project substantial completion is achieved in 26 months</u>: Because the contract was substantially completed more than two (2) months early, the contractor is entitled to be paid for the 26 month project duration plus six (6) months after substantial completion plus half of the four months saved, amounting to 34 months to be paid to the contractor for the Engineer's Field Office.

6.40.7. PRICE TO COVER. The unit price bid per month for the item Engineer's Field Office shall include the cost of furnishing all labor, materials, equipment, ground rental, fire and theft insurance, and utility charges necessary to complete the work of providing or constructing the field office; making all necessary electrical, water, sewer, and other connections required to make the above facilities operative; payment of all rental costs; furnishing and paying for heating fuel, as required; all electrical energy; private telephone services; staples, as specified; and all necessary incidentals to complete the work - all in accordance with the specifications and the directions of the Engineer.

Payment will be made under:

| 6.40 A ENGINEER'S FIELD OFFICE (Type A) MONTH 6.40 B ENGINEER'S FIELD OFFICE (Type B) MONTH 6.40 C ENGINEER'S FIELD OFFICE (Type C) MONTH 6.40 CU ENGINEER'S FIELD OFFICE (Joint Use) (Type CU) MONTH 6.40 D ENGINEER'S FIELD OFFICE (Type D) MONTH 6.40 DC ENGINEER'S FIELD OFFICE WITH CONFERENCE ROOM MONTH 6.40 DU ENGINEER'S FIELD OFFICE (Joint Use) (Type DU) MONTH | Item No. | Item | Pay Unit |
|--|---------------------------------------|--|----------------------------------|
| | 6.40 B
6.40 C
6.40 CU
6.40 D | ENGINEER'S FIELD OFFICE (Type B) ENGINEER'S FIELD OFFICE (Type C) ENGINEER'S FIELD OFFICE (Joint Use) (Type CU) ENGINEER'S FIELD OFFICE (Type D) | MONTH
MONTH
MONTH
MONTH |

<u>The Section below supersedes and replaces Section 7.13 of NYC DOT</u>

Standard Specifications dated May 16, 2022

SECTION 7.13 – Maintenance of Site

7.13.1. DESCRIPTION. This section describes the maintenance, protection, and cleanup of the construction site. The Contractor is placed on notice that a safe and clean site throughout all phases of the work and during all operations must be provided by the Contractor, and further that the monitoring by the City of the Contractor's site maintenance, site protection and site cleanup is considered for the purposes of the contract to be a Project objective necessary to eliminate and/or mitigate public disruption and inconvenience, and to insure public health and safety. The Contractor shall therefore, at all times, conduct this operation in a manner which promotes a clean site and ensures the convenience, safety and health of general users consisting of, but not limited to, the motorist, the pedestrian, and the abutting property owners/tenants, as well as those of the Contractor's employees. This includes compliance with the Contractor Code of Conduct in **Section 1.06.19**.

The provisions of this section are supplementary to and do not abrogate the General Conditions (Section 1.06) or the General Notes on the Contract Drawings relating to the protection and cleanup of the site, and the delivery and storage of materials at the site. Furthermore, any conditions pertaining to the maintenance, protection, and cleanup of the construction site during the life of the contract which are addressed in the General Conditions and in the General Notes on the Contract Drawings, whether or not addressed under this Section, shall be deemed as having been addressed under this Section.

7.13.2. **METHODS**.

(A) GENERAL

Work under this Item shall start from the date of written notice to commence work or from the actual start of construction work at the site, whichever is later.

The Contractor shall be responsible for the maintenance of the contract streets or portions of streets pursuant to Article 7 of the Standard Construction Contract.

The Contractor shall provide the necessary personnel and equipment for adequate site maintenance within and adjacent to the contract site and all detour routes. The Contractor shall keep the work site and adjacent areas free and clean from all rubbish, debris, dust, idle construction equipment, discarded or leftover construction material and excavated material as outlined below. The Contractor shall also keep all haul routes outside the work site free and clean from all rubbish, debris and dust resulting from the Contractor's operations.

The Contractor shall protect the public from damage to persons and property, which may result directly or indirectly from any construction operation. Such protection shall include, but not be limited to, providing proper street drainage and diversion of runoffs from private properties by such means as sandbagging or pumping, controlling soil erosion and/or soil migration.

All existing Fire Department Communication facilities shall be protected, and provisions made for their continuous operation during construction. ALL ALARM BOXES AND POSTS MUST REMAIN ACCESSIBLE. If, due to the Contractor's operations, Fire Alarm Service is inadvertently interrupted or Fire Communication System equipment or facilities are damaged, the Contractor will be held responsible and shall replace them at its own expense and in accordance with Fire Department requirements.

The Contractor shall be fully responsible for maintaining the completed work in an acceptable condition and protecting the completed work until relieved of such responsibility by acceptance of the contract or the completed items of work. Upon completion of each phase of work, or when ordered by the Engineer, and before acceptance and final payment are made, the Contractor shall remove all surplus and discarded material, rubbish, equipment, debris, and temporary structures from the site, and restore the working site as directed by and to the satisfaction of the Engineer. All sewers, water mains, appurtenant structures, etc., shall be clean, free from debris and deposits.

(B) MAINTENANCE OF STREETS

Maintenance of streets and detours for vehicles shall include any repairs, as directed, including the filling of pre-existing and new potholes that may be necessary due to usage of streets by traffic. This repair work will be paid for under Item No. 4.02 CB - ASPHALTIC CONCRETE MIXTURE, or 4.02 CA - BINDER MIXTURE, as provided in the Bid Schedule.

Also, the Contractor shall provide reasonably safe and convenient walkways and passageways for pedestrian traffic. Where required by the Contract Documents or when ordered by the Engineer, the Contractor shall construct and maintain, as directed, temporary asphalt walkways and ramps in accordance with the requirements of Subsection 7.13.2.(G)(1), below, temporary wood plank or steel plate ramps or other configurations and materials, as may be required, and provide temporary pedestrian passageways (as per the NYC Department of Transportation's Standard Details of Construction, Standard Drawing H-1004, or as otherwise approved). The Contractor shall make the surface(s) of the pedestrian pathway(s) safe by eliminating ponding conditions, removing debris, sweeping, and wetting for dust control. All walkways and passageways must be in compliance with all ADA requirements.

The Contractor shall maintain access to all abutting properties and pedestrian usage of sidewalk areas, both old and new, at all times, as directed by the Engineer and as shown on the Contract Drawings, except at "Sidewalk Closings" as designated or as directed.

The Contractor shall maintain the traveled way in such a condition and conduct operations in such a manner that snow, and ice may be readily removed by others as and when necessary, and in such a manner that proper drainage is provided for the melting of snow in the banks resulting from normal plowing. However, the Contractor will not be responsible for snow or ice removal on the pavement or traveled way opened for public usage, except within the limits of the work zone(s) which may include, but is not limited to, stairway, promenades, esplanade areas, and sidewalk, including those fronting the Contractor's office and the Engineer's field office all of which will be the responsibility of the Contractor. In order to minimize the amount of salts entering the storm sewer system, snow melt must not be used in place of shoveling, but must be used after all standing snow is removed. This does not prohibit applying reasonable amounts of snow melt prior to snowfall.

(C) CONTROL OF DUST AND DEBRIS

The Contractor shall control dust and debris within the work area and the traveled way. The Contractor shall mitigate material spilling from trucks with the use of tarpaulin covers. All dust producing materials shall be wet down with water to the extent necessary to minimize dust. When public or local inconvenience is caused by dust occasioned by the sweeping and cleaning operations, the Contractor shall furnish and sprinkle water onto the affected surfaces during the sweeping and cleaning operations; however, the application of water shall not be used as a substitute for sweeping.

The Contractor shall perform all work operations so that dust and debris is minimized within the work zone and mitigated before any of it leaves the work zone. Movement of dust and debris by wind, vehicles, persons, and the Contractor's operations shall be cause for sweeping and watering to be implemented immediately as directed by the Engineer. Also, should dust and dirt cover over all or portions of the work site it shall also be cause for immediate sweeping and watering by the Contractor.

All water furnished and applied under this item shall be free from harmful materials and shall be reasonably clean. Water shall be delivered in tanks or tank trucks, or by use of hydrants as permitted by the Department of Environmental Protection; however, no guarantee is made by the City as to the availability of suitable hydrants at the site. Where no suitable hydrants exist at the site, the Contractor shall be required to furnish water in tanks or tank trucks at no additional cost to the City.

(D) CLEANING OF SITE AND WASTE DISPOSAL

The Contractor shall be responsible for the removal of all rubbish and debris from the site of the project. The Contractor shall remove all piles of rubbish, debris, waste material and wood cratings as a result of the Contractor's operations as they accumulate. When directed by the Engineer the Contractor shall cart them away from the site. The Contractor shall employ and keep engaged for this purpose an adequate force of laborers.

The Contractor shall at the beginning and end of each day be required to pick up all litter, trash, and debris (excluding garbage and recycled material set to be picked up by scheduled private and/or public sanitation pickups) adjacent to and within the work zone on a daily basis, seven (7) days a week. The Contractor shall also during the day keep clean all roadways, sidewalks and other places in which the work is being performed or which are to be used in connection therewith.

The Contractor shall protect the site against unauthorized dumping of waste materials by patrolling the site and reporting violations to the Engineer, and should any unauthorized dumping occur, it shall be immediately removed by the Contractor to the Engineer's satisfaction.

While performing the above site cleaning work, the Contractor shall have available an approved mechanical street sweeper, with operator, suitable for removing dirt, debris, dust and loose stones; a sprinkler truck; adequate size pick-up truck with driver and laborers; an adequate supply of brooms, sixteen (16) inch wide or larger; and necessary hand tools and materials. The Contractor shall arrange to have necessary persons and equipment assigned to satisfy concerns relating to required clean up and restoration work. These persons with equipment shall be available to correct all matters requiring attention and shall be immediately available to respond to directives issued by the Engineer regarding specified problems of maintenance and cleaning.

The Contractor shall perform this work during the normal or extended working days. However, when required in accordance with the approved schedule or directed, the Contractor shall be prepared to extend this work beyond the normal workday, including weekends.

The Contractor shall provide trash receptacles for use by its construction staff. The trash shall be periodically removed and disposed of in compliance with local ordinances.

(E) DISPOSAL OF REMOVED MATERIALS

Except as may be otherwise specified herein or in the General Conditions, all materials which are permanently removed from the existing construction by the Contractor in accordance with the Contract Documents shall become the Contractor's property and shall be disposed of by him away from the site.

In addition, it is the intent of NYCDDC to have all metals that are excavated and removed from the site, such as iron castings street hardware (i.e., manhole frames and cover, valve box covers, hydrants, etc.), ductile iron sewer pipe, steel and ductile iron water main pipe, trolley track rails, etc. (excluding steel reinforcement embedded in concrete), recycled provided that they are not deemed contaminated or hazardous. Therefore, the Contractor shall agree to make every effort possible to recycle said metals removed from the site. As a record of such compliance, the Contractor shall be required to keep an accurate log of said materials that are excavated and removed from the site and where and how said materials are either processed for reuse or disposed of away from the site. A copy of said log shall be submitted to the Engineer along with the invoice submitted by the Contractor for payment each month.

(F) REMOVAL OF SURPLUS PLANT AND EQUIPMENT

When ordered by the Engineer, the Contractor shall be required to promptly move from any location within the contract area all such items of plant and equipment determined to be no longer necessary for the effective prosecution of the work at such point, to other locations to be designated by the Engineer. If, in the opinion of the Engineer, plant and equipment are no longer required on any portion of the work, they shall be removed from the site when so ordered.

Where access to regularly scheduled private and/or public sanitation pickups, such as garbage and recycled materials, is blocked due to the Contractor's operations, the Contractor shall coordinate a schedule for collection of said materials, and/or shall collect and transport garbage and recycled materials to collection points, as directed by the Engineer, for disposal by public or private collections, as appropriate.

Waste material shall not be dumped in or on any part of the City's property except by special permission of the Engineer. Concrete mixing trucks shall not be washed on City streets nor shall the waste material from the washing out of concrete mixing trucks be discharged to any street, public property, sewer manhole, catch basin, sewer, street gutter, or other above or below ground structures. All excavated materials falling on roadways and sidewalks shall be promptly swept up and removed.

(G) MAINTAINING ACCESS TO PROPERTIES AT CUT AND FILL LOCATIONS

When it is necessary to cut or fill at abutting properties in accordance with the contract requirements, the Contractor shall immediately commence construction to provide entrance to and egress from said properties as shown on the Contract Drawings and/or by one of the following methods, or modifications made thereto, when so ordered by the Engineer:

(1) "Asphalt Ramps"

Temporary access ramps shall be made hard and smooth surfaced with asphaltic material (to be paid for under Item No. 4.02 CB or 4.02 CA, as provided in the Bid Schedule) The slope of temporary ramps at driveways and transition areas shall be approximately 25% [approximately a three (3") inch rise in one (1') foot] and be limited to a width of not more than eight (8') feet for single driveways and not more than twelve (12') feet for double driveways. The slope of temporary ramps at street hardware shall range between 1:10 and 1:6 (rise:run). The slope of temporary pedestrian ramps shall be limited to a width of not less than four (4') nor more than five (5') feet and a slope of approximately 1:12.

(2) "Benching"

In locations where embankments are to be constructed on existing slopes or against existing embankments with slopes steeper than 1 (vertical) on 3 (horizontal), slopes shall be benched as shown on the Contract Drawings. Benches shall be constructed as a "Temporary Retaining Wall" (Item No. 8.12). Access to abutting properties shall be provided as shown on the Contract Drawings or as per the details shown on the NYC Department of Transportation's Standard Details of Construction, Standard Drawing for Temporary Wooden Steps (Item No. 7.15).

(3) "Specified"

By methods specified and detailed on the Contract Drawings.

(H) FINAL CLEARANCE OF SITE

Immediately after the completion of the contract and before final acceptance of the Work by the Department, the Contractor shall remove all surplus material, temporary structures, and debris resulting from the Contractor's operations. Any painted markings (layout survey, etc.), excluding utility markings made under 16 NYCRR Part 753 (utility markings made under Part 753 shall not be removed), that have been placed by the Contractor and which are still remaining at the end of the contract shall be removed. Removal of painted markings shall be done using an approved power-washing method. The entire area shall be cleared and left in a neat presentable manner satisfactory to the Commissioner.

If as a result of the Contractor's operations, obstructions have fallen into a navigable waterway, they must be removed and the waterway and channel cleared; and the Contractor must obtain a release from the United States Coast Guard.

7.13.3. STORAGE OF MATERIALS AND EQUIPMENT. Roadways, sidewalks, gutters, crosswalks, and driveways shall at all times be kept clear and unobstructed unless a permit has been obtained from NYC Department of Transportation authorizing encumbrance of the roadway and/or sidewalk with equipment and/or material, provided it is in a manner which will not prevent the safe passage of vehicular traffic on such roadway designated to remain open, or the safe passage of pedestrians on such sidewalk and crosswalks, or block the normal drainage flow within the streets.

(A) DELIVERED MATERIALS NOT TO OBSTRUCT TRAFFIC

All materials delivered upon but not placed in the work shall be neatly piled so as not to obstruct public travel and shall be removed from the line of the work, at the direction of the Engineer, at no additional cost to the City. Unless the materials are so removed by the Contractor upon notice from the Engineer, the materials may be removed by the Commissioner and the expense thereof charged to the Contractor.

(B) PILING OF MATERIALS DELIVERED TO WORK SITE

Materials placed on the sidewalk or roadway shall be piled or stacked in a satisfactory and safe manner, enclosed with plastic barrels (Section 6.87) or barricades (Section 6.28 AA or 6.28 BA), and with pedestrian steel barricades (Section 7.36), "WARNING: KEEP OUT" signs (Section 6.25), and heavy duty safety orange construction fencing. The heavy duty safety orange construction fencing shall be safety orange in color, of heavy duty construction grade flexible plastic (light duty plastic screening fence will not be accepted), have a minimum height of four (4') feet, and shall be of a type approved by the Engineer. The heavy duty safety orange construction fencing shall be held vertically in place for its full length and shall be securely attached to barrels, utility poles, or a combination thereof, or other traffic control devices shown on the Contract Drawings or directed, in a manner approved by the Engineer. Loose materials shall be covered with tarpaulins, suitably held down. Areas adjacent to stored materials shall be kept clean and watered as required and as directed by the Engineer. When such materials are removed, the sidewalks and roadways must be immediately swept clean by the Contractor and control of dust shall be mitigated in accordance with the requirements of Subsection 7.13.2.(C), above.

Materials to be used in the work shall be compactly piled within limits to be designated by the Engineer. Sand and coarse aggregate may be piled within the roadway area. All old and such new material as has been approved, except sand and coarse aggregate, shall be neatly piled by the Contractor on the front half of the sidewalk, on planks or plates, if the same be flagged or otherwise improved.

Stored material shall be neatly stacked, placed at locations designated by the Engineer, and suitably enclosed or covered, protected, and wet down, as stipulated above. Streets under such construction material or equipment shall be shielded by wooden planking, skids or other protective covering approved by the Engineer. All pipes, fittings and appurtenances must be carefully stored, as approved by the Engineer, so as to prevent surface drainage, excavation material or other foreign matter from entering into the pipes, fittings and appurtenances.

Waste material and excavated material will under no conditions be permitted to remain on the work site or

Provisions must be made by the Contractor to maintain curb-line drainage through storage areas. Stored materials shall not block the normal drainage flow or cause ponding conditions within streets and shall not be placed within fifteen (15') feet of any fire hydrant (working or not), at bus stops, within tree root zone areas, or any other areas as set forth in the rules of the department the obstruction of which would impair the safety or convenience of the public (also see General Notes on Contract Drawings for any additional information). In a street upon which there is a surface railroad, construction materials or equipment shall not be placed nearer to the track than five (5) feet.

The Contractor shall not be permitted to store, stockpile or lay down any construction material within the boundaries of tree pits or critical root zone (CRZ) of existing trees. This material includes but is not limited to lumber, fuel and oil containers, pipes, pipe fittings, barricades, hand tools, hoses, hardware, bricks, salvaged stone or granite, trash receptacles, or asphalt. Bulk material, equipment, or vehicles shall not be stockpiled or parked within the CRZ of any tree, or within ten (10') feet of the trunk (whichever is greater). This is done to minimize surface and subsurface root and soil compaction. This applies to all CRZs within or outside the project limit line. CRZ is calculated as (DBH x 1.5 ft = Radius). The radius calculation is equal to the critical root zone.

When no work is in progress, at least one half of the roadway must be left clear at all times.

The Contractor must remove any stored materials/equipment from the project street(s), as directed by the Engineer, within forty-eight (48) hours' notice, at no additional cost to the City. Payment for compliance with such a directive shall be deemed included in the unit price bid for this "Maintenance of Site" item.

(C) ILLUMINATION OF BUILDING MATERIAL AND EQUIPMENT ON STREETS

Pursuant to Section 19-121 of the Administrative Code of the City of New York, the Contractor's attention is directed to the following:

- Whenever a permit is issued for any construction material or equipment, the outer surface of such construction material or equipment shall be clearly marked with high intensity fluorescent paint, reflectors, or other marking which is capable of producing a warning glow when illuminated by the headlamps of a vehicle or other source of illumination.
- 2. Each approved storage area shall have at least one (1) sign identifying the Contractor's name, Project ID/Name, and the phone number of the Engineer's Field Office.
- 3. <u>Violations</u>. Any person who shall violate any of the above provisions, upon conviction thereof, shall be subject to the Criminal penalties pursuant to Section 19-149 of the Administrative Code of the City of New York or Civil penalties pursuant to Section 19-150 of the Administrative Code of the City of New York, or both such fines and imprisonment.

(D) STORAGE WITHIN THE PROJECT LIMITS

The Contractor will not be permitted to store construction equipment, construction material or excavated material within the project limits, except where specifically approved by the Engineer and only under the following conditions:

The Contractor will not be permitted to allow the personal vehicles of the Contractor's work force to be stored, parked, or to stand within the limits of any designated work area or in "no parking", "no standing", and/or other restricted zones; vehicles so stored, parked, or found standing may be ticketed and/or towed at the owner's expense. This restriction shall exclude Contractor owned vehicles transporting and/or storing specialized equipment and/or materials necessary for the execution of ongoing contract work, as approved by the Engineer. The Contractor shall be responsible for properly notifying the Contractor's work force of these restrictions.

Payment for traffic control devices such as plastic barrels, barricades, pedestrian steel barricades, and warning signs used to enclose stored materials and equipment within the project limits will be paid for under the appropriately scheduled items; however, when no appropriately scheduled item or items are provided in the bid schedule, the cost of those items shall be deemed included under all scheduled items.

Materials stored on site shall be "Installed in Place" within two (2) consecutive working days of delivery to the job site, unless otherwise specified or permitted by the Engineer. (Construction supervisor will be required to maintain accurate records of all delivery dates.) No material shall be stored on site during construction shutdowns and/or stoppages scheduled to last more than five (5) consecutive working days.

(E) STORAGE OUTSIDE THE PROJECT LIMITS

The Contractor may be permitted to occupy off site street/roadway areas for material storage, subject to their availability and conformance with City wide permitting requirements for storage of materials; however, this neither implies nor guaranties the Contractor the availability and/or approval of any off site street/roadway areas.

Materials and/or equipment must be stored safely and neatly as specified above, with appropriate Maintenance and Protection of Traffic devices separating the storage area from vehicular traffic and pedestrians. Loose materials must be properly and neatly stored.

No separate payment will be made for providing off site storage site(s) where approved or for providing any traffic control devices used for off-site storage, the cost of which shall be deemed included under all scheduled items.

7.13.4. NONCONFORMANCE. No payment will be made under Maintenance of Site for each calendar day during which there are deficiencies in compliance with the foregoing specification requirements, as determined by the Engineer and made evident by the Engineer's failure to sign documents each day approving payment to be made under this item.

The amount of such calendar day non-payment will be determined by dividing the unit price bid per month by thirty (30).

If the Contractor fails to maintain and protect the site, or any portion thereof, adequately and safely for a period of three (3) or more consecutive hours, the Engineer may correct the adverse conditions by any means deemed appropriate, including, but not limited to, "outside services," and shall deduct the cost of the corrective work from any monies due the Contractor. The cost of this work shall be in addition to the nonpayment for site maintenance listed above.

However, where continued nonconformance with the requirements of this specification is noted by the Engineer, and prompt Contractor compliance is deemed not to be obtainable, all contract work may be stopped by direct order of the Engineer, regardless of whether corrections are made by the Engineer as stated in the paragraph above.

Furthermore, in addition to the remedies specified above, in the event the Contractor shall fail to comply, within three (3) consecutive hours after written notice from the Engineer, with the requirements of the contract and the specifications in the matter of providing facilities and services for the maintenance, protection and cleanup of the construction site, the Contractor shall pay to the City of New York, until such notice has been complied with or rescinded, the sum shown per calendar day in Schedule A, for each instance of such failure, as liquidated damages and not as a penalty, for such default.

Any money due the City of New York under this provision shall be deducted from the amounts due or to become due to the Contractor for work performed under the contract.

7.13.5. MEASUREMENT.

(A) MAINTENANCE OF SITE (LUMP SUM)

Payment will be made by lump sum.

(B) MAINTENANCE OF SITE (PER MONTH)

The quantity to be measured for payment under this item shall be the number of months (to the nearest 1/4 month increment) that the Contractor satisfactorily provides for the Maintenance of Site in accordance with these specifications, including winter shut down, holiday embargo, and other work suspension periods for which the Contractor remains responsible for site maintenance. Measurement for this item shall not begin until actual construction work is started at the site.

Periods where the Contractor is demobilized and not continuing the site maintenance will not be measured for payment. The Engineer will provide written notice two weeks in advance that the Contractor is being deemed to be demobilized. For the avoidance of doubt, reduced activity during winter shutdowns, holiday embargos, and other work suspension periods as shown on the Contractor's approved CPM schedule do not count as demobilization, provided the Contractor continues to be responsible for site maintenance and responsive to notifications of nonconformance per **Subsection 7.13.4** above. Should such nonconformance occur during periods of demobilization, the liquidated damages described in **Subsection 7.13.4** above may be assessed during periods where maintenance of site is not being measured for payment.

In order to incentivize early completion, the City agrees to share the savings resulting from the reduction of the quantity measured for payment under this item.

If the determination of Substantial Completion is reached at least two (2) months earlier than the Substantial Completion date set forth in the Notice to Proceed letter, plus any approved time extensions, the Contractor and the City will evenly split the saved amount. This payment will be in addition to any payments of incentive for early completion if one is specified for the Project.

For example, using a contract with a 30-month duration for achievement of substantial completion, the following would apply under these two scenarios:

- 1. <u>Project substantial completion is achieved in 28.5 months:</u> Because the contract was completed within two (2) months of the scheduled substantial completion date, the contractor is entitled to be paid the 28.5 month project duration for the Maintenance of Site, with no additional amounts due to the contractor from any savings.
- 2. <u>Project substantial completion is achieved in 26 months</u>: Because the contract was completed more than two (2) months prior to the scheduled substantial completion date, the contractor is entitled to be paid the 26 month project duration plus half of the four months saved, amounting to 28 months to be paid to the contractor for the Maintenance of Site.

7.13.6. PRICE TO COVER.

(A) MAINTENANCE OF SITE (LUMP SUM)

The lump sum price bid for Maintenance of Site shall include the cost of furnishing all labor, materials, plant, equipment, insurance and incidentals required to maintain, protect and clean up the site, all in accordance with the Contract Drawings, these specifications, and the directions of the Engineer. Payment will be made in proportion to the percentage of actual contract completion. The final payment for this item will be in direct proportion (whether higher or lower) to the final contract value as compared to the original contract value.

(B) MAINTENANCE OF SITE (PER MONTH)

The unit price bid per month for Maintenance of Site shall include the cost of furnishing all labor, materials, plant, equipment, insurance and incidentals required to maintain, protect and clean up the site, all in accordance with the Contract Drawings, these specifications, and the directions of the Engineer.

Where no separate item is provided for this work, the cost thereof shall be deemed to be included under all scheduled items.

Payment will be made under:

| Item No. | Item | Pay Unit |
|----------|---------------------|----------|
| 7.13 A | MAINTENANCE OF SITE | L.S. |
| 7.13 B | MAINTENANCE OF SITE | MONTH |

SECTION 7.35 - PEDESTRIAN CHANNELIZER

7.35.1. INTENT.

This section describes the work of providing interlocking Pedestrian Channelizers to be used as temporary pedestrian access route between pedestrian and construction work areas when directed by the Engineer.

Pedestrian channelizer must provide the same level of pedestrian guidance as concrete or plastic barrier, but should be light weight, easier to transport, install and remove with interlocking arrangements.

7.35.2. MATERIALS.

The work will consist of furnishing, maintaining, relocating, and removing Pedestrian Channelizer in sidewalk areas as per the specifications, as shown on the Contract Drawings, or where otherwise directed by the Engineer.

Pedestrian Channelizer units must meet the requirements of the following standards:

- a. 2010 ADA Standards for Accessible Design
- b. 2011 Proposed Accessibility Guidelines for Pedestrian Facilities in the Public Right-of-Way (PROWAG)
- c. 2009 Manual on Uniform Traffic Control Devices (MUTCD), with FHWA Revisions and NYS Supplements

Product should meet the crash test and evaluation criteria contained in the American Association of State Highway and Transportation Officials' (AASHTO) Manual for Assessing Safety Hardware (MASH) and have a FHWA acceptance letter.

Acceptable products include:

- a. ADA PEDESTRIAN BARRICADE STRONG WALL by PLASTICADE
- b. ADA COMPLIANT PEDESTRIAN BARRICADE like Safety Rail & Safety Wall by PSS
- c. Urbanite 57000 Series by Urbanite
- d. Plastic Safety System Safety Wall by PAUL PETERSON SAFETY DIVISION.
- e. Or approved equivalent

Battery operated flashing units as approved by the Engineer.

7.35.3. METHODS.

Pedestrian Channelizer units of the various sizes required must be furnished to the site, complete, ready to use. All units must be in good condition and acceptable to the Engineer. Pedestrian Channelizer installed must meet the requirements of the standards listed in **Section 7.35.2** above.

The Contractor must install pedestrian channelizer by placing them where shown on the Contract Drawings or where otherwise directed by the Engineer. Adjacent units must be interlocked. Weights (sand or water ballast in the unit, sandbags, concrete blocks, etc.) must be used per the manufacturer's recommendations, as necessary to ensure stability, or as directed by the Engineer. Weights must not interfere with pedestrian travel.

The minimum number of interlocked barricade units in a given run must be two (2), unless otherwise approved by the Engineer. Where less than three (3) units are required and approved by the Engineer, additional measures must be taken by the Contractor to stabilize the shorter length of interlocking barricade and prevent overturning.

At corners, units four (4) feet or less in length must be used to form smooth curved runs of barricade.

Contractor must continuously maintain the temporary pedestrian steel barricades, where shown on the Contract Drawings or directed by the Engineer, until ordered by the Engineer to remove the barricades at the completion of a work stage. Should a unit or units of barricades become damaged or otherwise unacceptable to the Engineer, the Contractor must replace said units within twenty-four (24) hours of notice by the Engineer, at no additional cost to the City.

Battery operated flashing units will be installed on every alternate pedestrian channelizer or as approved by the Engineer.

7.35.4. MEASUREMENT.

The quantity to be measured for payment will be the number of linear feet of Pedestrian Channelizer constructed and placed, complete, based upon the summation of the lengths of the individual units so constructed and placed.

Payment will be made for only the initial installation at any location. Whenever Pedestrian Channelizer are moved to a new location, as required by the Contract Drawings or directed by the Engineer, payment will be made in the same manner as if it were an initial installation. Whenever the Contractor proposes to move Pedestrian Channelizer to a new location, it is subject to approval of the Engineer and must be in accordance with the latest approved progress schedule. Minor movement of the pedestrian channelizer within a work area will not be considered as a movement to a new location and will not entitle the Contractor to additional payment. Minor movement within a work area includes, but is not limited to

- Movement from one side of the roadway to the other side
- Movement to adjust the roadway or work zone width
- Movement required to access the work zone or to secure the work zone
- Linear movement of less than one block within an established work zone
- Rearrangement within a work area

No payment will be made: for non-interlocked units of barricade; for barricade units greater than four (4') feet in length used in corner quadrants; for movements of pedestrian channelizer made for the Contractor's convenience; for movement of barricades at a given location at the end of a work period and subsequent replacement at the same location at the beginning of the next work period; for movement of barricades at a given location during a work period and subsequent replacement at the same location during the same work period; or for the interchanging of barricades between initial installations.

7.35.5. PRICE TO COVER.

The contract price bid per linear foot for PEDESTRIAN CHANNELIZER will cover the cost of furnishing all labor, materials, plant, equipment, insurance, battery operated flashing units and necessary incidentals required to furnish, install, maintain, relocate, and remove PEDESTRIAN CHANNELIZER, complete with weights for stability, in accordance with the Contract Drawings, the specifications, and the directions of the Engineer.

Where there is no scheduled item for temporary Pedestrian Steel Barricades, the cost of furnishing, installation, maintenance, relocation, and subsequent removal of PEDESTRIAN CHANNELIZER as required will be deemed included in the unit price bid for the Maintenance and Protection of Traffic Item.

Payment will be made under:

| Item No. | Item | Pay Unit |
|----------|------------------------|----------|
| 7.35 | PEDESTRIAN CHANNELIZER | L.F. |

SECTION 7.70 TPR – TEMPORARY PEDESTRIAN RAMP (Not a Pay Item)

7.70TPR.1. INTENT.

This section describes the work of providing Temporary Pedestrian Ramps (TPRs) near new pedestrian construction work areas and the ADA guidelines. TPRs must provide access to sidewalk routes when pedestrian ramps are not accessible due to construction activities going on or around pedestrian ramps.

The work will consist of furnishing, installation, maintaining, relocating, and removing TPRs in order to access sidewalk areas as shown on the Contract Drawings or where otherwise directed by the Engineer.

TPRs must consist of temporary pedestrian ramp units having a geometry similar to that shown on the Contract Drawings, as directed the Engineer and complying with the following requirements:

- a. TPR running slope must not exceed 1:12 ramp slope, which equals 4.8 degrees slope or one foot of wheelchair ramp for each inch of rise. For instance, a 30-inch rise requires a 30-foot handicap wheelchair ramp.
- b. Cross slope must not exceed 1:48.
- c. Handrails must be provided on both sides if rise is more than 6 inches.
- d. A minimum 5' x 5' flat, unobstructed area at the top and bottom of the ramp
- e. A Minimum width of 36 inches of clear space across the wheelchair ramp.
- f. A Maximum run of 30 feet of ramp will be allowed before a rest or turn platform.
- g. Ramp handrail height will be between 34" and 38" in height on both sides of the wheelchair ramps.
- h. The TPR must allow for normal street drainage.

7.70TPR.2. MATERIALS AND METHODS.

- (A) LUMBER TPR: Lumber must have a slip-resistant surface. Use pressure treated wood for most of the wood material. Lumber must be preservative-treated southern pine, grade #2 or better. Pressure treated lumber must resists rot and decay with level of treatment as per American Wood Council latest standards. Decking board for the TPR will be at a minimum 2" thick.
- (B) ALUMINUM TPR: Aluminum must be high traction (e.g., textured extruded aluminum surface), dock plate with a coefficient of friction not less than 0.5 and made from high strength, lightweight aluminum; it must be slip-resistant and have a self-adjusting ground transition plate. The Ramp, Step, and Platform system is designed to be a rigid, free-standing structure. All footplates must be fastened securely to a concrete surface or 12" minimum diameter footings in order to achieve full structural integrity. Footing depth will depend on local building code.

Fastening all platforms to the building or modular building with lag screws is highly recommended.

(C) FIBERGLASS/PLASTIC TPR: Fiberglass/ Plastic ramps must be able to take minimum wheelchairs, foot traffic etc., not less than 550 lbs., must be ADA compliant and adapts to varying curb heights from minimum of 2.5" to 7". Must be anti-slip with high visibility surface and must be bolted for maximum stability and security. Coefficient of friction will not be less than 0.5.

All ramp handrails and ramp guardrails are designed to withstand a concentrated load of 200 pounds applied in any direction on the top of the rail.

All ramp handrails are designed to be continuous along ramp runs and in between the inside corner of 90 degree and 180 degree turns in ramp direction. Handrails are not interrupted by posts or other obstructions.

Platforms and landings will be designed to carry a uniform live load of 100 pounds per square foot and a concentrated vertical load of 300 pounds in an area of one square foot.

Walking surfaces for items A, B & C above must be designed to have a coefficient of friction no less than 0.50 in all directions of travel.

7.70TPR.3. METHODS.

All units must be in good condition and acceptable to the Engineer.

The Contractor must install the TPR by placing them where shown on the Contract Drawings, specifications and as directed by the Engineer. All the modular ramps will be assembled as per manufacturer's instructions.

If the modular ramps are pre-assembled and transported to their locations, Contractor must use utmost care in the delivery and installation of these units.

Units can also be fabricated/constructed at site with the approval of the Engineer.

Contractor must continuously maintain the TPR, where shown on the Contract Drawings or directed by the Engineer, until ordered by the Engineer to remove the completion of a work stage. Should a unit or units of barricades become damaged or otherwise unacceptable to the Engineer, the Contractor must replace said units within twenty-four (24) hours of notice by the Engineer, at no additional cost to the City.

7.70TPR.4. MEASUREMENT AND PAYMENT

The price of TPR will be deemed included in the prices bid for all the scheduled contract items.

SECTION 9.23 - ASPHALT, FUEL, AND STEEL PRICE ADJUSTMENT ALLOWANCE

9.23.1 SCOPE AND INTENT

- (A) This section will provide for additional compensation to the Contractor for increases, or repayment by the Contractor for decreases, in the price of asphalt, fuel, or steel products.
- (B) Price Adjustments will be made only for eligible work as defined below. With respect to asphalt and steel eligible work items, price adjustment will be paid, if eligible, only after the items have been permanently incorporated into the Work and accepted by the Commissioner. With respect to fuel, price adjustment will be paid, if eligible, only after fuel has been delivered to the Project site.
- (C) No adjustment will be provided for any extra work paid by fixed price in accordance with the Standard Construction Contract Article 25.3.2 or paid for on a time and material basis per Standard Construction Contract Article 26. Additional quantities of existing Contract pay items at original bid prices will be considered eligible for asphalt, fuel, and steel price adjustments.
- (D) Temporary work performed by the Contractor at its own expense will not be eligible for price adjustment. Notwithstanding the foregoing, temporary asphalt will be eligible if shown on the Contract Drawings or required to complete the Work and must be approved in advance by the Engineer.
- (E) The Contractor, its Subcontractor(s) and/or Materialmen, must, when directed by the Commissioner, provide any and all Project documents and/or records the Commissioner deems pertinent to his/her determination with respect to the price adjustment. If requested by the Commissioner, the Contractor, its Subcontractor(s) and/or Materialmen, must provide copies of Project documents and/or records.
- (F) Failure by the Contractor, its Subcontractor(s) and/or Materialmen, to comply strictly with the requirement to provide Project records will constitute a waiver of any claim for additional compensation the Contractor may have in connection with the price adjustment request.
- (G) Project documents and/or records include, without limitation, Bid and Contract Documents, shop drawings, manufacturing and/or shipping data, as-built drawings, books of account, financial statements, invoices, vouchers, records, daily job diaries and reports.
- (H) If the Contractor is paid additional compensation in accordance with this Section, the Contractor must pay a properly allocated share of such additional compensation to the applicable Subcontractor(s) and/or Materialmen.

9.23.2 PRICE ADJUSTMENT VALUES

- (A) The monthly average asphalt prices, monthly average fuel prices, steel cost basis and steel index values will be posted on the NYS Department of Transportation (NYSDOT) website: https://www.dot.ny.gov/main/business-center/contractors/construction-division/fuel-asphalt-steel-price-adjustments
- (B) Historical index values are available as issued Engineering Bulletins on the NYSDOT website: https://www.dot.ny.gov/eieb

9.23.3 ASPHALT PRICE ADJUSTMENT

(A) Price Changes.

The asphalt price adjustment will be based solely on the price changes for asphalt as determined by the formulas below. No adjustment will be made if the monthly average posted price is within \$15.00 of the asphalt index price. No consideration will be given to the situation where the price paid by the Contractor, its Subcontractors, or the Contractor's or Subcontractor's supplier(s) exceeds the monthly average posted price.

(B) Applicability.

The asphalt price adjustment will apply to all permanent asphalt pavement items. The asphalt price adjustment will apply to temporary asphalt pavement if the temporary asphalt is shown on the Contract Drawings or approved in advance by the Commissioner. No price adjustment will be made for tack coat or pothole cold patch.

(C) Prices.

The asphalt index price and the monthly average posted price are defined as follows:

- Asphalt Index Price. The asphalt index price is a price per ton of binder (also referred to as liquid bitumen or asphaltic cement) used solely as a basis from which to compute asphalt price adjustments. The asphalt index price will be the monthly average posted price for the month and year the bid opening for the Project.
- 2. <u>Monthly Average Posted Price</u>. The monthly asphalt index prices will be determined by NYSDOT using the methods set forth in NYSDOT Standard Specification Section 698.
 - (D) Quantity.

The quantity of asphalt in tons considered for adjustment will be determined by the tons of asphalt actually placed. This will be calculated using the measured volume of asphalt placed, and the asphalt's in-place density, as measured in the field. Quantities of asphalt will be measured to the nearest 0.1 ton.

(E) Adjustment.

Asphalt price adjustment will be based on the following formulas:

- 1. When price increases: Price Adjustment = (Quantity of Asphalt) x (Monthly Average Posted Price Asphalt Index Price \$15.00)
- 2. When price decreases: Price Adjustment = (Quantity of Asphalt) x (Monthly Average Posted Price Asphalt Index Price + \$15.00)
 - (F) Payment of the Price Adjustment.

The Contractor is required to keep a log of all asphalt incorporated into the Project that is eligible for the price adjustment. The log must keep track of the date when the asphalt was purchased, the quantity of the asphalt, the Asphalt Index Price and the Monthly Average Posted Price, as determined in accordance with 9.23.3.C.

When the adjustment amount, calculated in accordance with 9.23.3.E, exceeds \$10,000.00 for all eligible asphalt incorporated into the Project, the Contractor must submit with its monthly payment requisition, the request for payment of the asphalt price adjustment.

9.23.4 FUEL PRICE ADJUSTMENT

(A) Price Changes.

The fuel price adjustment will be based solely on the price changes for fuel as determined by the formulas below. No adjustment will be made if the monthly average posted price is within \$0.10 per gallon of the fuel index price. No consideration will be given to the situation where the price paid by the Contractor, its Subcontractors, or the Contractor's or Subcontractor's supplier(s) exceeds the monthly average posted price.

(B) Applicability.

The intent of the fuel price adjustment is to cover on-site equipment and vehicles only as delineated below.

- 1. The fuel price adjustment will apply for fuel used in:
 - a. Diesel equipment used on site, such as backhoes, excavators, cranes.
 - b. Stationary equipment used on site, such as trailer or skid mounted compressors, generators, or light towers.
 - c. Gasoline or diesel trucks and vans that are assigned to the site full-time, which may be used for off-site pickups and deliveries.
 - d. Equipment used for temporary heating.
- 2. The fuel price adjustment will not apply to:
 - a. On-site gasoline powered hand tools, such as chainsaws, cut-off saws, pressure washers, small generators, etc.
 - b. Vehicles (cars, pickup trucks) that are also used for commuting.
 - c. Delivery vehicles.
 - d. Any equipment at the Contractor's shop, manufacturer's shop, or other off-site facility.
 - (C) Prices.

The fuel index price and the monthly average posted price are defined as follows:

- 1. Fuel Index Price. A price per gallon of fuel used solely as a basis from which to compute fuel price adjustments. The fuel index price will be the monthly average posted price for the month of the bid letting.
- 2. Monthly Average Posted Price. The monthly fuel index prices will be determined by NYSDOT using the methods set forth in NYSDOT Standard Specification Section 698.
 - (D) Quantity.

The quantity of fuel in gallons considered for adjustment will be determined by invoices for fuel delivered to the Project site. Quantities of fuel will be measured to the nearest 0.01 gallon.

(E) Adjustment.

Fuel price adjustment will be based on the following formulas:

- 1. When price increases: Price Adjustment = (Quantity of Fuel) x (Monthly Average Posted Price Fuel Index Price \$0.10)
- 2. When price decreases: Price Adjustment = (Quantity of Fuel) x (Monthly Average Posted Price Fuel Index Price + \$0.10)

(F) Payment of the Price Adjustment.

The Contractor is required to keep a log of all fuel incorporated into the Project that is eligible for the price adjustment. The log must keep track of the date when the fuel was purchased, the quantity of the fuel, the Fuel Index Price and the Monthly Average Posted Price, as determined in accordance with 9.23.4.C.

When the adjustment amount, calculated in accordance with 9.23.4.E, exceeds \$10,000.00 for all eligible fuel delivered to the Project site, the Contractor must submit with its monthly payment requisition, the request for payment of the fuel price adjustment.

9.23.5 STEEL PRICE ADJUSTMENT

(A) Applicability.

The intent of the steel price adjustment is to cover steel materials as follows. For the purposes of this section, steel includes all steel alloys, stainless steel alloys, iron, and ductile iron.

- 1. Steel price adjustment will apply to groups of similar material content.
- 2. The steel price adjustment will apply to the following Material Groups:
 - a. Structural steel
 - b. Reinforcing bars
 - c. Steel water mains, appurtenances, and valves
 - d. Ductile iron water and sewer pipes, appurtenances, fittings, and valves
 - e. Steel piles and minipiles casings
 - f. Municipal steel and iron castings (manhole covers, sewer grates, etc.)
- 3. The steel price adjustment will not apply to the following:
 - Steel in fabricated elements, such as traffic signal cabinets, or electrical fixtures and boxes
 - b. Handrails, access ladders, edging strips and other miscellaneous metals
 - c. Anchor bolts and fasteners
- (B) For each Material Group listed, the Contractor must also identify the parties whose relationship establishes the invoice date. If the parties are known, they must be identified by name. If the two parties are not known, they must be identified by role (Contractor, Subcontractor, Materialman, fabricator, etc.). Different parties may be identified for scopes within a Material Group for the purposes of establishing an invoice date. If the Contractor does not provide a list of materials to which to apply the steel price adjustment, no steel price adjustment will be made.
- (C) If the percentage change for a given month does not exceed 5% plus or minus, from the benchmark steel index, no adjustments will be made for materials invoiced that month.
- (D) The percentage change for each material group identified in Article 9.23.5.A.2 above will be determined using the month that the largest value of materials were invoiced.

- (E) The weight of the steel must exclude minor appurtenances individually weighing less than 5 lbs (i.e., nuts, bolts, washers, etc.) and non-steel components, such as door insulation or glazing. Precast or prestressed concrete items must have total reinforcing steel weight listed on the approved shop drawings. The following sources must be used, in declining order of precedence, to determine the weight of steel: approved shop drawings; verified shipping documents; Contract Documents; industry standards (i.e., AISC Manual of Steel Construction, AWWA Standards, etc.); and manufacturer's data.
 - Indexes and Prices. Adjustments are based on the Producer Price Index (PPI) for Semifinished Steel Mill Products (WPU 101702). PPI values are published by the US Department of Labor, Bureau of Labor Statistics (BLS). Recent PPI values are posted on the NYSDOT website linked above. The Cost Basis, Benchmark Steel Index, Monthly Steel Index, and the Percentage Change are defined as follows:
 - a. Cost Basis (CB). An average price of steel products in dollars per ton used solely as a cost basis from which to compute steel price adjustments. The cost basis for original Contract bid price items and additional work at the original Contract bid price will be the cost basis listed for the month of the bid letting. The cost basis for additional work at agreed price will be the value of the cost basis for the month the agreed price was submitted to the Commissioner.
 - b. Benchmark Steel Index (BI). The benchmark steel index for original Contract bid price items and additional work at the original Contract bid price will be the value of the preliminary PPI for the month of the bid letting. The benchmark steel index for additional work at agreed price will be the value of the preliminary PPI for the month the agreed price was submitted to the Commissioner.
 - c. Monthly Steel Index (MI). Value of the final PPI for the month the material is invoiced.
 - d. Percent Change. The percent change in any given month will be determined as follows:

$$Percentage\ Change = \left(\frac{MI - BI}{BI}\right) x\ 100$$

- (F) The quantity of steel for adjustment of each Material Group will be measured to the nearest 0.1 tons.
 - 1. Percent Change Greater Than +5%. If the Percentage Change is greater than +5% from the benchmark steel index, Price Adjustments will be made for materials invoiced that month. The Contractor must provide the Commissioner a detailed list of the weight of eligible materials within 60 calendar days after installation, including: the Contract pay item, the weight of steel, the month(s) of invoice, the source used to determine the weight, and if requested by the Engineer, copies of invoices to verify the month of invoice.
 - 2. Percent Change -5% to +5%. If the Percentage Change is between -5% and +5%, inclusive, from the benchmark steel index, no adjustments will be made for materials invoiced that month.
 - 3. Percent Change Lower Than -5%. If the Percentage Change is lower than -5% from the benchmark steel index, a Price Adjustment will be charged to the Contractor for materials invoiced that month. The Contractor must provide the Commissioner a detailed list of the weight of eligible materials within 60 calendar days after installation, including: the Contract pay item, the weight of steel, the month(s) of invoice, the source used to determine the weight, and copies of invoices to verify the month of invoice.

(G) Adjustment.

Steel price adjustment will be made for all the materials which the Contractor opted to apply the steel price adjustment, based on the following formulas:

1. When price increases:

Price Adjustment =
$$\left[\left(\frac{MI - BI}{BI} \right) - 0.05 \right] (CB) Qty$$

2. When price decreases:

Price Adjustment =
$$-\left[\left(\frac{MI - BI}{BI}\right) + 0.05\right](CB)Qty$$

(H) Payment of the Price Adjustment.

Steel Price Adjustment will be paid once during the Project duration for each eligible Material Group after the final PPI is available to set the Monthly Steel Index for the invoice month determined in Article 9.23.5.D above.

9.23.6 MEASUREMENT AND PAYMENT

(A) The fixed sum shown in the Bid Schedule for Price Adjustments Allowance will be considered the price bid for this item. The fixed sum is not to be altered in any manner by the bidder. Should the amount shown be altered, the new figures will be disregarded and the original price will be used to determine the total amount bid for the Contract. The fixed sum payment made under this item will be equal to the sum of payments and credits for price adjustments, as approved by the Commissioner, with no markup for overhead, profit, or other fees allowed. The fixed sum amount is included in the bid solely to ensure that sufficient monies will be available to pay the Contractor for the price escalation adjustment payments as delineated herein, which may be more or less than the fixed sum amount.

Payment will be made under:

Item No.ItemPay Unit9.23PRICE ADJUSTMENTSF.S.

SECTION 9.28 – Expanded Work Allowance

9.28.1. **PURPOSE**

An Allowance has been established for the items set forth in sub-Section 9.28.3 below ("Expanded Work Allowance" or "EWA"). Payment for the items set forth in sub-section 9.28.3 ("Expanded Work Items") may be made through the EWA, as directed by the Engineer. "Extra Work", "overrun", and "Allowance" are defined by the Standard Construction Contract (see Articles 2.1.16, 26.1, and 2.1.4, respectively) and nothing in this Section alters, or will be deemed to alter the interpretation or application of, the Standard Construction Contract, including but not limited to Articles 25, 26, 28, and 78 of the Standard Construction Contract.

9.28.2. **PROCESS**

- (a) If the Engineer determines that use of the EWA is appropriate, in their sole discretion, the Engineer will prepare a written scope document for the Expanded Work Items for the Contractor's execution ("EWA Scope Memo"). The EWA Scope Memo will set forth the maximum amount payable from the EWA prior to the execution of a final cost memorandum ("Maximum Amount"), in accordance with this Section. The Maximum Amount may be increased from time to time by the Engineer, in their sole discretion, except that the Maximum Amount may not exceed 80% of the Engineer's estimated total cost for such Work (the "Estimated Cost") unless and until a final cost is determined and a final cost memorandum ("Final Cost Memo") executed in accordance with this Section.
- (b) Neither the Maximum Amount nor the Estimated Cost will be deemed to be the final cost of the Expanded Work Items. The final cost for the Expanded Work Items will be determined in accordance with Article 26 of the Standard Construction Contract. The Contractor must submit its detailed price proposal for the Expanded Work Items, calculated in accordance with the Contract, within the time period set forth in the EWA Scope Memo or within 90 Days after the executed EWA Scope Memo is issued to the Contractor, whichever is sooner.
- (c) Once the EWA Scope Memo is executed and the Contractor is directed to proceed with the Work, DDC will make progress payments, as provided in the Contract, up to the Maximum Amount or until the submission period has expired, whichever occurs sooner.
- (d) DDC will not make any progress payments for the performance of the Expanded Work Items beyond the submission period set forth in sub-Section C, above, unless and until a final cost has been determined and a Final Cost Memo executed in accordance with this Section. No amounts above the Maximum Amount set by the Engineer will be payable from the EWA, unless and until a final cost has been determined and a Final Cost Memo executed in accordance with this Section. In all events, the Contractor shall promptly and diligently comply with the Engineer's direction and perform all Work required by the Contract and the EWA Scope Memo.
- (e) Upon receipt of the Contractor's cost detailed proposal, DDC will evaluate the proposal and initiate negotiations, as necessary, to determine the final cost of the Expanded Work Items in accordance with Article 26 of the Standard Construction Contract. The Contractor is responsible to furnish time and material records in accordance with Article 28 of the Standard Construction Contract until a Final Cost Memo is executed. If the parties cannot agree on a unit

price or fixed price, the Contractor will be paid on the basis of time and material records in accordance with Article 26 the Standard Construction Contract.

(f) A Final Cost Memo will be prepared by the Engineer to be executed by the parties. The total net sum of the amounts added and/or credited under the EWA Scope Memo and payment of the finalized Final Cost Memo constitutes full accord and satisfaction for the costs resulting from the Expanded Work Items. In the event the EWA is insufficient to pay the full amount of the Final Cost Memo, the parties agree to execute change order documents for the remaining funds, subject to registration in accordance with the New York City Charter.

9.28.3. PRICE TO COVER.

Expanded Work Items are those items set forth below. The EWA may be used, in the Engineer's discretion, for the following Expanded Work Items:

- (a) Non-material changes in the Work necessary to complete Contract Work due to site conditions that differ from those included in the Contract Documents and that could not have been anticipated by the Contractor.
- (b) Non-material changes in the Work directed by the Commissioner that result in a net change in the cost to the Contractor for the Work to be performed under this Contract, including but not limited to the following:
 - (i) Overruns of unit price items and quantity increases in portions of work within a lump sum item.
 - (ii) NYCDOT traffic stipulations or permit requirements that significantly differ from those included in the Contract Documents and that could not have been anticipated by the Contractor.
 - (iii) Changes to the sizes of materials or changes to specifications of materials.
 - (iv) Materials/structures not included in the Contract Documents that are necessary to complete Contract Work and that could not have been anticipated the Contractor.

9.28.4. BASIS OF PAYMENT.

- (a) The fixed sum must be considered the price bid for this item. The fixed sum is not to be altered in any manner by the bidder. Should the amount shown be altered, the new figures will be disregarded, and the original price will be used to determine the total amount bid for the contract.
- (b) The payment(s) made under this item will be equal to the Final Cost Memo prepared by the Engineer and executed by the parties in accordance with 9.28.2(f) above as proof of work performed for this item as approved by the Engineer.
- (c) The total estimated cost of this item is the "fixed sum" amount shown for this item in the Bid Schedule and shall not be varied in the bid. The "fixed sum" amount is included in the

PROJECT ID.: SEQNS003(HWQ1195)

bid solely to ensure that sufficient monies will be available to pay the Contractor for this work, which may be more or less than the fixed sum amount.

(d) The price will cover the cost of all labor, materials, equipment, insurance and incidentals necessary to complete the work under this section in accordance with the Contract Drawings, the specifications and the directions of the Engineer.

Payment will be made under:

Item No. Item Pay Unit

9.28 EXPANDED WORK ALLOWANCE F.S.

EP7 (1.0) - PAGES

GAS COST SHARING (EP-7) STANDARD SPECIFICATIONS

NOTICE

THE PAGES CONTAINED IN THIS SECTION REPRESENT THE GAS COST SHARING WORK THAT SHALL APPLY TO AND BECOME A PART OF THE CONTRACT.

(NO TEXT ON THIS PAGE)

TABLE OF CONTENT

I- NOTICE TO ALL BIDDERS; GAS COST SHARING WORK

II - GENERAL PROVISIONS; GAS COST SHARING WORK

- 1. General
- 2. Gas Interferences And Accommodations
 - 2a. Water Main Accommodations
 - 2b. Sewer Accommodations
- 3. Quantity Overruns, EP-7 Funded Bid Items
- 4. Changes And Extra Work
- 5. Excavation
- 6. Backfilling And Street Restoration
- 7. Non-Responsive Bids
- 8 Minimum Clearances
- 9. Work By Facility Operator
- 10. Materials Furnished By Facility Operator
- 11. Liability And Insurance
- 12. Width And Depth Of Excavation
- 13. Depth And Crossing Angles Of Gas Facilities
- 14. Maintenance Of Traffic For Gas Work
- 15. Relocated Gas And Temporary Systems Installation
- 16. Role Of Company Inspector
- 17: Coordination With Gas Company

III - TECHNICAL SECTION

| | Trench Crossings; Support And Protection Of Gas Facilities And Services. Extra Excavation For The Installation Of Catch Basin Sewer Drain Pipes With |
|-------------------|---|
| | Gas Interferences. |
| SECTION 6.02.1 - | - Note - Note that the tribute of the state |
| | Upstream Inverts Greater Than Six (6) Feet. |
| SECTION 6.03 - | Removal Of Abandoned Gas Facilities. All Sizes. |
| SECTION 6.03.1 - | Removal Of Abandoned Gas Facilities With Possible Coal Tar Wrap. All Sizes. |
| | (For National Grid Work Only) |
| SECTION 6.03.1a - | Removal Of Abandoned Gas Facilities With Possible Coal Tar Wrap. All Sizes. |
| | (For Con Edison Work Only) |
| SECTION 6.04 - | Adjust Hardware To Grade Using Spacer Rings/Adaptors. (Street Repaving.) |
| SECTION 6.05 - | Adjust Hardware To Grade By Resetting. (Road Reconstruction.) |
| SECTION 6.06 - | Special Care Excavation And Backfilling. |
| SECTION 6.06A | Special Care Excavation And Backfilling For Transmission Mains. |
| SECTION 6.07 - | Test Pits For Gas Facilities. |
| SECTION 6.08 - | "No Text" |
| SECTION 6.09 - | Trench Excavation and Backfill for New Gas Mains and Services |
| | (For National Grid Work Only) |
| SECTION 6.09a - | Trench Excavation and Backfill for New Gas Mains and Services |
| | |

(For Con Edison Work Only) IV - STANDARD SKETCHES; GAS COST SHARING WORK

- NO. 1 Support Requirements For Gas Mains And Services Crossing Excavation Greater Than 4'0" Wide At Any Angle
- NO. 1A Support Requirements For Gas Mains Over 16" Diameter Up To And Including 48" Diameter Crossing Excavation At Any Angle
- NO. 2 Typical Methods Of Measurement For Gas Crossings
- NO. 3 Utility Crossings During Catch Basin Chute Connection Pipe Installation

Project ID: SEQNS003/HWQ1195

- NO. 4 Utility Crossings During Catch Basin Chute Connection Pipe Installation (Extra Depth)
 NO. 5 Gas Main Encroachment On And/Or Parallel To Excavation Of Unsheeted Trench
- V PRELIMINARY GAS WORK TO BE PERFORMED BY FACILITY OPERATOR
- VI LISTING OF APPROXIMATE LOCATIONS OF EP-7 BID ITEMS QUANTITIES

I - NOTICE TO ALL BIDDERS; GAS COST SHARING WORK

All prospective bidders are hereby advised that, pursuant to the "Gas Facility Cost Allocation Act", ("the Act"), the City of New York has entered into an agreement ("the Agreement") with the gas companies (Con Edison or National Grid (formerly KeySpan Energy Delivery)) operating in their respective areas of the City to "share" the cost of facility relocation and/or support and protection of facilities disturbed by proposed water and/or sewer and related City work specified in this contract. Therefore, bid items, specifications and estimated quantities for the incremental costs of support and protection of certain gas facilities have been included in this contract. The low bid for this contract shall be determined by examining each bid for all work to be performed under this contract including any work of support and protection of gas facilities to be performed. The Contractor shall not seek additional compensation from gas companies except as specifically set forth in its contract.

II - GENERAL PROVISIONS; GAS COST SHARING WORK

1. General:

The Contractor shall perform City work with interferences from existing live and abandoned gas facilities. This shall be defined as utility work. Therefore, this contract includes bid items, specifications and estimated quantities designed to fully compensate him/her for the incremental costs of supporting, protecting, providing accommodations and, avoiding disturbing gas facilities located in the streets shown on the contract drawings. In the event that any other provisions of this contract related to gas facilities (or private utilities) conflict with these provisions, these provisions shall supersede and govern all work related to gas facilities owned by the companies operating in the project area. All utility work, as defined in these specifications, including changes and additions thereto shall be paid solely by the City except when specified otherwise in this contract. Contractor hereby agrees that the facility operator shall not be liable to pay him/her for any work performed including extra utility work. Contractor agrees that its bid prices include all compensation for loss of productivity and efficiency, idle time, delays (including any delays occasioned by negotiation of a contract change), change in operations, mobilization, demobilization, remobilization, added cost or expense, lost of profit, other damages or impact costs that may be suffered by or because of utility work, or the presence of gas facilities in the proximity of City work and that it will not seek additional compensation for these items. All disputes shall be resolved as specified in the contract.

Pursuant to the Act, Agreement, and the New York City Administrative Code, the gas company(ies) has been directed by the Commissioner and is required to perform all maintenance, repairs, replacement, shifting, alteration, relocation, and/or removal work that are not part of this contract. By having bid on this contract, the Contractor understands and agrees that the Commissioner has preasserted any right the City has to require, including the issuance of any directives or so called "order outs" under the New York City Administrative Code, any or all gas companies to maintain, repair, replace, protect, support, shift, alter, relocate, and/or remove all gas facilities that are about to be disturbed by the City contract work. The issuance of additional such directives during the performance of the contract work, where necessary in the sole judgment of the Commissioner, shall be initiated by such Commissioner as set forth in the relevant sections of the Act and Agreement. Contractor further agrees to insert such requirements as set forth herein above into any contracts with its approved subcontractors so that its subcontractors also understand and agree to such contract requirements.

2. Gas Interferences And Accommodations:

During the performance of sewer and water main work funded by the New York City Department of Environmental Protection (NYCDEP), as instructed by the Engineer, the use of any applicable contract bid item is allowed in order to resolve and accommodate all gas facilities interferences with such City work, including the removal of contaminated soil in associated trench excavation. This is in addition to the specified EP-7 bid items in the contract. Payment for such accommodation shall be funded by EP-7 bid item "UTL-GCS-2WS - GAS INTERFERENCES AND ACCOMMODATIONS" (F.S. Fixed Sum). The value of such accommodation shall be computed by multiplying the appropriate unit prices bid to the quantity of work performed, as determined by the Engineer, and applying the total amount thus to be paid

to EP-7 bid item "<u>UTL-GCS-2WS - GAS INTERFERENCES AND ACCOMMODATIONS</u>". When EP-7 bid item "<u>UTL-GCS-2WS - GAS INTERFERENCES AND ACCOMMODATIONS</u>" does not exist, such additional accommodation work shall be at no cost to the City but shall be a matter of adjustment between gas facility operator and Contractor. Private facilities, other than gas, that become in interference due to gas interferences accommodations shall also be accommodated, if so directed by the Resident Engineer, at no additional cost to the City and, provided that its owner agrees to be responsible for all additional costs to Contractor, otherwise, such facility shall be ordered by the City to be maintained, shifted, relocated or replaced by its owner at his/her expenses.

2a. Water Main Accommodations:

When water main construction is to be performed in this contract, Contractor shall be required, if warranted by field conditions, and at locations designated by the Resident or Borough Engineer, to change the vertical or horizontal alignment of water mains including but not limited to all additional labor, material, work method accommodations, furnishing, delivering and laying offset fittings and pipes, etc., necessary in order to complete water main installation and, avoid gas interferences in the project area, including street intersections. Typical work method accommodations shall include, but not be limited to, pier and plate, installation of filter fabric and select fill, etc. Such work shall be performed as directed by the Engineer and in accordance with contract specifications and latest edition of water mains standards and specifications.

2b.Sewer Accommodations:

When sewer construction is to be performed in this contract, Contractor shall be required, if warranted by field conditions, and at locations designated by the Resident or Borough Engineer, to change the horizontal alignment of sewer facilities (if possible) including but not limited to all additional labor, material, work method accommodations, furnishing, delivering and construction of additional manholes or modification of manholes/catch basins, extending chute connections, house connections, using alternate materials and methods, poured-in-place structures, etc., necessary in order to complete sewer installation and, avoid gas interferences in the project area, including street intersections. The term sewer facility shall include, but not be limited to, all sewer pipe and appurtenances, manholes, catch basins, catch basin chutes, etc. Such work shall be performed as directed by the Engineer and in accordance with contract specifications and latest edition of sewer standards and specifications.

3. Quantity Overruns, EP-7 Funded Bid Items:

No quantity overrun, in excess of one hundred twenty five (125) percent, shall be permitted for EP-7 funded bid items (gas) included in this contract, except when Resident Engineer determines that such overruns are caused by field modifications to planned City work, or approved construction methods, or contract scope changes. The Engineer will notify the gas facility operator in writing of overruns. The Contractor must invoice the gas facility operator for payment of all overruns, which will be paid by the gas facility operator at the contract bid price. Gas facility operator will be entitled to reimbursement by NYCDEP under established cost sharing procedures.

4. Changes And Extra Work:

This section is not applicable to work defined under "Emergency Reconstruction Contracts" or so-called "Where and When Contracts" since these projects, by definition, inherently encounter unanticipated gas facilities and cannot be pre-engineered. In all other cases, any contract changes proposed for City work shall also cover and include all associated changes to support and protection of gas facilities affected by such changes to City work. In all other cases where the Contractor finds that City work cannot be performed as planned and specified and/or, as approved because of a need to support, protect and/or alleviate interferences from gas facilities that were not listed and/or shown, or incorrectly shown in contract plans and specifications, he shall immediately notify the Resident Engineer and the facility operators' representative of his findings. Resident Engineer shall promptly examine such claims and determine whether or not such work is covered by contract bid items and /or specifications (contract bid items and specifications shall include city contract items as well as EP-7 items). The Resident Engineer shall also

examine the claim to determine if the application of EP-7 bid item "UTL-GCS-2WS - GAS INTERFERENCES AND ACCOMMODATIONS" is appropriate to resolve the claim. If upon examination, the Engineer determines that such field conditions were unanticipated (not shown and/or listed, or incorrectly shown in contract documents) and are not covered by bid items and contract specifications, he shall then direct the Contractor and the affected facility operator to negotiate the cost of supporting and protecting, and/or alleviating the impact on City work caused by such unanticipated gas facilities with each other with the understanding that the performance of City work shall continue during negotiations. If a cost agreement is reached, the Contractor and facility operator shall adjust such costs between themselves at no additional costs to the City contract. If the Contractor and affected facility operator do not reach an agreement concerning the price to be paid for the extra work within five (5) business days of the Engineer's directive to engage into such negotiations and, after considering: public safety and inconvenience. requirements of laws and regulations applicable to private utilities, integrity of all utility systems, including but not limited to sewer and water, gas, electric, telephone and, cable TV facilities, sound engineering practices, cost (long and short term) to all affected parties, and potential City work delays, then the Resident Engineer, depending on nature and severity of interferences with City work, shall either, direct the facility operator to relocate or replace its facilities at its own discretion and cost, reimbursable by NYCDEP under established gas cost sharing procedures or, direct the Contractor to perform the utility work on actual time, material and equipment costs basis pursuant to relevant contract requirements and amendments. Contract bid prices for any applicable items of work involved shall be applied, or converted to an allowance for time and material charges. Changes shall be for affected portions of utility work and, shall be processed with EP-7 funds.

5. Excavation:

All excavators shall notify the NYC/LI One Call Center at 1-800-272-4480 at least two (2) working days, not including the day of the call, but not more than ten (10) working days in advance of the start of any excavation work. The gas company(ies) will mark out its facilities within the project limits and provide Construction Inspector(s) during all excavation work in close proximity (within twelve (12) inches) to gas facilities. The Contractor shall exercise extreme caution when excavating in the vicinity of any gas facilities. Hand excavation shall be performed within twelve (12) inches of gas facilities. The Contractor prior to excavating underneath these facilities shall adequately support all gas facilities. Standard support details for gas facilities have been included in the specifications. Any damage to gas facilities shall be reported immediately to the gas company(ies). The Contractor shall be responsible for all cost associated with repairs made necessary by damages caused by his operations.

6. Backfilling And Street Restoration:

Backfilling operations and street restorations shall be in accordance with contract requirements.

7. Non-Responsive Bids:

Every gas (EP-7) bid item has a suggested "Not less than" value per unit indicated on contract bid sheet. Bids resulting in cost of less than suggested for EP-7 items are hereby prohibited and if submitted shall be considered NON-RESPONSIVE.

8. Minimum Clearances:

Clearance requirements for City work shall govern and supersede any clearance requirement of gas facility operator. Therefore, a minimum of twelve (12) inches clearance between private utilities and City water mains, sewers or related structures to be installed in this contract shall be maintained. When this clearance is not attainable, the Resident Engineer may allow a minimum of four (4) inches clearance. With less than twelve (12) inches clearance a neoprene/polyethylene shield (to be provided by facility operator) shall be installed as part of all work item specifications. However, if Resident Engineer determines that City work cannot be performed within allowable clearance and no reasonable City accommodation (nocost change to City work) is possible, the City shall direct the facility operator to remove, relocate, shift, or alter their facility(ies) pursuant to the New York City Administrative Code.

9. Work By Facility Operator:

The facility operator may find it necessary to perform the following types of work during performance of City work: accommodating a contractor's request for gas facilities modifications (in order to facilitate City contractor's proposed construction method) or, remedial and emergency work on gas facilities proper with their own resources and materials if an approved method of construction for City work causes unanticipated disturbances to gas facilities or, replacing defective gas facilities when they are exposed by the Contractor and their actual conditions are observable by the facility operator. Also included in the above category of defective gas facilities are: the presence of environmental contaminants attributable to the gas facility in or around gas facilities. If such work is deemed required by the facility operator or if facility operator is directed by the City to address such deficiencies at any time during the course of construction, the Contractor shall modify the construction schedule at no cost to the City and allow the facility operator (in cases of accommodations) or, Contractor (in cases of defective gas facilities) due to such gas work, if any, shall be the responsibility of the parties involved and not of the City. Such costs shall be a matter of adjustment between the Contractor and the facility operator.

10. Materials Furnished By Facility Operator:

It shall be the Contractor's responsibility to inspect material to be installed by him immediately upon delivery and advise the facility operator through its authorized representative, of all damaged materials. The Contractor at no additional costs to the City or the facility operator shall replace any material that is damaged or lost after the Contractor's inspection.

11. Liability And Insurance:

Notwithstanding the provisions of this contract, the existing division of liabilities to third parties shall remain the same as between the City and the company. Therefore, it is specifically agreed by the City, company and Contractor (by bidding on this contract) that for the purpose of any liabilities to third parties, that the City contractor performing work directly and physically relating to gas company facilities in this project, shall be deemed an agent of the company and not an agent of the City, the New York City Municipal Water Finance Authority, or the New York City Water Board. Contractor shall include the company as an additional insured on all insurance policies maintained to comply with the City's insurance requirements.

12. Width And Depth Of Excavation:

Contractor shall not be authorized to deliberately change trench or excavation widths and/or depth specified without Engineer's approval. Enlargement of any side of excavation up to eighteen (18) inches beyond pay limits (or inside face of sheeting) requested by the Contractor for the installation of certain types of sheeting may be granted. However, such enlargements or those greater than allowable shall not be approved when, in the sole judgment of the City, field conditions allow the water mains and sewer work to be performed within the limits specified and, the sole purpose of such enlargement request is to impact adjacent utilities (public or private) whose support and protection are part of this contract. Any approval shall be given at no additional cost to the City contract, including EP-7 funding, and all costs associated with unauthorized enlargements shall be the sole responsibility of the Contractor.

13. Depth And Crossing Angles Of Gas Facilities:

Where gas facilities are shown (or specified as) crossing proposed alignment of sewers, water mains, catch basins and chute connections or any other proposed excavations at specific angles (as measured off plans or sketches or specified in contract), it shall be understood that actual field measurements may deviate (plus or minus) forty-five (45) degrees from those shown or specified. The cover, or depth from street surface to top of facilities, shall be as shown or specified in contract documents, no deviation is to be assumed. Where gas facilities are not shown on contract documents, but their support and protection are otherwise included in this contract then, all references to facilities crossing at "various angles and depth" in the gas sections shall mean that such facilities are crossing sewer, water, catch basin and, catch basin chute, and other excavations at a ninety (90) degree angle to the proposed sheeting line or side of

excavation (for unsheeted trenches) with an allowable deviation of forty-five (45) degrees in any direction, except for catch basin chute excavation where the allowable deviation shall be sixty (60) degrees. Where the cover is not noted or specified, the bottom face of such facilities shall be assumed to be crossing catch basin chutes at a depth of three (3) foot eight (8) inches or less from the street surface. Paragraph No. 2 above shall apply in cases of distribution water main construction. Appropriate bid items and specifications are provided for cases where angle and depth are greater than stated above. This section also applies to work defined in "Emergency Reconstruction Contracts" or so-called "Where and When Contracts". These contracts are not pre-engineered and consequently have no drawings, sketches or determined locations and so, gas facilities encountered will be crossing existing and proposed sewer, water, catch basin/catch basin chutes and all appurtenances at various angles and depths.

14. Maintenance Of Traffic For Gas Work:

All work pertaining to gas bid items and specifications shall be performed within the contract maintenance of traffic plan as specified in the contract document. The bid price for the Maintenance and Protection of Traffic shall cover all work pertaining to gas items. The City shall make compensation for additional maintenance and protection of traffic items in connection with gas item of work only when such additional work is deemed reasonable and necessary by the Resident Engineer and is approved by him prior to its performance.

15. Relocated Gas And Temporary Systems Installation:

In cases where the Contractor is allowed to select the location for temporary construction such as, installation of dewatering headers, wells, well points, etc., he shall not disturb any gas facilities shown on sketches provided in this section. The only exception shall be, if the affected gas company agrees to such relocation and provided that the cost of such relocation is a matter of adjustment between the company and Contractor, and at no cost to the City.

16. Role Of Company Inspector:

In any case in which the City elects to perform some or all support and protection work with its own employees, personnel or contractors, the facility operator shall provide onsite inspectors to approve and certify such support and protection work (exclusive of City accommodations) performed by the City's own employees, personnel, and contractors. Facility operator's inspectors are not authorized to direct City contractor during the performance of contract work. They shall act through the City Resident Engineer and provide him/her required approvals and certifications, prior to preparing partial payments of EP-7 items, in a format and frequency to be prescribed by the appropriate City Head of Construction.

17. Coordination With Gas Company:

The Contractor shall be required to notify the gas company(ies), in writing, at least two (2) weeks prior to the start of final paving in order to allow companies to complete any unfinished gas work located within the area to be paved. Every effort shall be made to maintain gas service with minimum inconvenience to the public.

III - TECHNICAL SECTION

SECTION 6.01 - Trench Crossings; Support And Protection Of Gas Facilities And Services.

1. Description:

Under this section, the Contractor shall provide all labor, materials, equipment, and incidentals required to

support and/or protect the integrity of gas mains, services and appurtenances of any sizes, configurations, and operating pressures crossing trench excavations above subgrade for planned construction of sewers and water mains facilities. A gas service shall be defined as a gas pipe of three (3) inches in diameter or less branching from the main to a customer pick up point or property valve box. A gas main may be any size pipe that is part of a distribution or transmission network other than services described above. Crossings shall be defined as gas facilities spanning the width of excavation (one side to the other side). These crossings may be at various angles and depth as shown on "Gas Cost Sharing Work Standard Sketches Nos. 1 and 1A", and as specified in "General Provisions; Gas Cost Sharing Work Paragraph No. 13" and, at the locations shown or listed in contract documents. The gas company operating in the area, (facility operator), owns these facilities. The work shall be performed in accordance with contract specifications, plans, and at the directions of the Resident Engineer in consultation with the authorized representatives of the facility operator.

Method Of Construction:

- A. Protection: In general, the gas facilities shall be protected as required by New York State Industrial Code 753. In particular, the Contractor shall use hand excavation methods (pick and shovel or hand held power tools) directly below the pavement base to expose the gas facilities (marked out by facility operators) and to ascertain the clearances and cover of the facilities with respect to the proposed excavation. Upon exposing the affected facilities sufficiently, at the discretion of the Resident Engineer, to ascertain the foregoing, Contractor shall be permitted to proceed with a combination of hand and machine excavation, as appropriate, outside a zone of protection whose limit shall be defined as a perimeter located twelve (12) inches from the outside face of each gas facility crossings (See "Gas Cost Sharing Work Standard Sketch No. 2"). If the facilities are in direct interference with City work, meaning that "Minimum Clearances" described in "General Provisions; Gas Cost Sharing Work Paragraph No. 8" cannot be maintained, and excavation has to be temporarily or permanently abandoned then this particular location shall become a test pit and dealt with as specified in Section 6.07, and "General Provisions; Gas Cost Sharing Work Paragraphs Nos. 2 and 8".
- B. Support: Gas mains or services crossing excavations equal or less than four (4) feet wide are generally self supporting, unless field conditions as determined by the Resident Engineer require otherwise. The support requirements for gas mains and services crossing excavations greater than four (4) feet wide shall be as shown on the attached "Gas Cost Sharing Work Standard Sketch No. 1" and Contractor shall use sheeting methods that permit the maintenance of gas facilities in their existing locations and configurations. Alternate methods equivalent to those shown on the sketch or accommodations by the facility operator proposed by the Contractor in order to facilitate the execution of the specified work shall be allowable, provided that prior approval is obtained by the Contractor from the Engineer and the facility operator. The support and protection of gas facilities crossings shown on plans, drawings, listings or otherwise identified in this contract shall not be circumvented with the issuance of so called "order outs".

Method Of Measurement:

The Contractor shall be paid for supporting and/or protecting gas facilities crossing trench excavations under the appropriate bid items covered by this section. The Contractor shall be directly responsible to the facility operator for the total cost of using any alternate method requiring the use of resources owned by the facility operator. Regardless of the method used, the City shall pay the bid price for the appropriate support and/or protect item of work. The average rate charged by the facility operator for alternate support and protection work such as, disconnecting and reconnecting gas services is listed in attached "Schedule GCS-A".

4. Payment Restrictions:

These items shall not be paid for: gas services crossing unsheeted water main trench excavation; abandoned gas main/services identified by facility operator; gas mains/services crossing trench excavations for fire hydrant branch connections pipes, catch basins and/or chutes (sewer drain pipe), house sewer and/or water services; gas facilities encroaching any face of excavation for sewer and/or

water construction, all of which are covered under other contract sections. Also this item shall not be paid for new gas mains and services crossing water trenches when trenching for such new facilities has been performed by the Contractor in common with trench excavation for City work (overlapping trench limits). The cost of supporting and protecting such gas facilities crossings shall be deemed included in the cost of trench excavation for the new gas facilities. This payment restriction shall apply even if such common trench gas excavation is not part of the contract. The prices bid for items covered by this section represent full compensation to Contractor to completely perform the work described. No other bid items shall be combined with these items in order to pay for gas main and/or services crossing excavations specified herein.

5. Method Of Payment:

Each (Ea.) gas facility crossing trench excavation as described in these specifications shall be counted for payment.

6. Price To Cover:

The cost of timber/steel supports installed for gas facilities shall be included in the bid price. The bid price for each crossing shall also cover all additional supervision, labor, material (except those provided by the facility operator), equipment and insurance necessary to completely maintain the gas facilities without disruption of service to the customers and in accordance with contract plans, specifications and facility operator standards. The price shall also include: changes of method of operations; sheeting modifications where necessary to accommodate the gas facilities crossings; installation and removal of water pipe under gas facilities (so called "snaking"); extra care during excavation (including hand excavation under existing single and multiple gas facilities); extra backfilling and compaction around, over and under gas facilities; installation and removal of sheeting around gas facilities; associated maintenance and protection of traffic; barricades; and traffic plates that may be required to temporarily close and/or complete the work.

SECTION 6.02 - Extra Excavation For The Installation Of Catch Basin Sewer Drain Pipes With Gas Interferences.

1. Description:

Under this item, the Contractor shall provide all labor, materials, equipment, insurance, and incidentals for the extra excavation associated with the installation of catch basin sewer drain pipes (chute) under gas facilities of various sizes crossing the trench excavation at various angles and depth at the locations shown in the contract documents and also, for the support and protection of these facilities during associated excavation and backfill operations. The gas company operating in the area, (facility operator), owns these facilities.

2. Method Of Measurement:

The bid price shall be per location (Each) where extra excavation is required when catch basin sewer drain pipes are installed at an upstream invert depth lower than four (4) feet (up to a maximum of six (6) feet) from the proposed pavement grade because the bottom faces of interfering gas mains and appurtenances are located at a depth greater than three (3) foot eight (8) inches from proposed pavement surface (See "Gas Cost Sharing Work Standard Sketch No. 4").

3. Method Of Construction:

Incremental cost responsibility for chute excavation is determined by the first private facility encountered starting from catch basin structure proper and that prevents the installation of the chute connection at an upstream cover less than or equal to three (3) feet or any other minimum cover required to avoid City facilities (e.g. water, sewer, etc.) as directed by the Resident Engineer.

4. Payment Restrictions:

This item shall not apply and related bid item shall not be paid in cases where:

- A. Upstream invert chute is more than six (6) feet deep because of gas facilities.
- B. Chute cannot be installed above existing gas facilities because of interferences with other private facilities that are not otherwise covered under this contract, regardless of upstream invert depth.

The above cases shall be at no cost to the City, but shall be a matter of adjustment between the Contractor and the facility operator(s).

5. Price To Cover:

The bid price shall cover the additional cost of all additional supervision, labor, materials, equipment and insurance, to complete the installation of catch basins and associated sewer connections in accordance with the contract plans and specifications. The price shall include: excavation by hand around and under single and multiple gas facilities; locating, supporting and protecting gas facilities; backfilling and all other items necessary to perform all work incidental thereto including: installation and removal of drain pipe under gas facilities ("snaking"); widening of trenches to facilitate the above work; subsequent additional backfill and pavement restoration; modifying precast catch basin window to accommodate connection; changing sheeting method and configuration to accommodate gas facility crossings; maintenance and protection of traffic; barricades; and installation of traffic plates that may be required to temporarily close and/or complete the work. The price shall not include removal of ledge rock and/or excavation of boulders in open cut.

SECTION 6.02.1 - Extra Excavation For The Installation Of Catch Basin Sewer Drain Pipes With Upstream Inverts Greater Than Six (6) Feet.

1. Description:

Under this item, the Contractor shall provide all labor, materials, equipment, insurance and incidentals for the extra excavation of catch basin chutes where the upstream invert is greater than six (6) feet under gas facilities of various sizes crossing the trench excavation at various angles and depth at the locations shown in the contract documents or as determined by field conditions and also, for the support and protection of these facilities during the associated excavation, sheeting and backfilling operations.

Method Of Measurement:

The bid price shall be per location (Each) where extra excavation and sheeting is required when the catch basin chute installed at an upstream invert depth lower than six (6) feet from the proposed pavement grade because the bottom faces of the interfering gas mains and appurtenances are located at a greater depth than three foot eight inches from the proposed pavement surface only.

3. Method Of Construction:

Incremental cost responsibility for chute excavation is determined by the first private facility encountered during such excavation when initiated from catch basin structure and that prevents the installation of the chute at an upstream cover less than or equal to three (3) feet or any other cover required to avoid City facilities as directed by the Resident Engineer.

4. Payment Restriction:

This item shall not apply and related bid item shall not be paid in cases where: Upstream invert chute is less than or equal to six (6) feet deep because of gas facilities. Section 6.02 shall be paid.

5. Price To Cover:

The bid price shall cover the additional cost of all supervision, labor, materials, equipment and insurance to complete the installation of catch basin and associated sewer connections in accordance with the contract plans and specifications. The price shall include: excavation by hand around and under single and multiple gas facilities; locating, supporting and protecting gas facilities incidental thereto; widening of trenches to facilitate the above work; subsequent additional backfilling and pavement restoration; modifying pre-cast basin window to accommodate connection; the installation of catch basin with deeper sumps as specified; additional sheeting and changes in sheeting method and configuration to accommodate gas facility crossings; maintenance and protection of traffic; barricades; and installation of traffic plates that may be required to temporarily close and/or complete the work.

SECTION 6.03 - Removal Of Abandoned Gas Facilities. All Sizes.

1. Description:

Under this section the Contractor shall provide all labor, materials, equipment, insurance and, incidentals required for the removal of abandoned gas mains, services, or appurtenances thereof, located within the street shown on the contract plans, owned by gas company operating in the project area (facility operator), used or to be used for or in connection with or to facilitate the conveying, transportation, distribution or furnishing of gas (natural or manufactured or mixture of both) for light, heat, or power, but does not include property used solely for or in connection with business of selling, distributing or furnishing of gas in enclosed containers. Such removal shall include only abandoned gas facilities that interfere with (i.e. cause additional work) City work.

2. Determination Of Operating Status Of Gas Facilities:

The Contractor shall notify facility operator, as required by New York State Industrial Code 753. Gas facilities shall not be removed without the approval of the facility operator whose authorized representative shall certify in writing (specific facility or area wide facilities certification) and in a timely manner acceptable to the Resident Engineer that abandoned facilities are free of combustible gas and any other environmental contaminants prior to removal. The Resident Engineer shall rely on facility operator's certification. The facility operator may request the excavation of test pits (See Section 6.07) for this determination ahead of City work and, Contractor shall provide safe access, facilitate and permit facility operator to enter test pit excavations for the purpose of testing gas facilities to be removed by the Contractor. However, facility operator may prefer to make this test during performance of City work, in order to issue the above certification. This shall be permitted provided that it is agreed that additional costs, if any resulting from this choice shall be a matter of adjustment between the Contractor and facility operator only, and at no cost to the City.

3. Restrictions:

The facility operator shall be solely responsible for its contaminated gas facilities, surrounding contaminated soil and their disposal and abatement procedures, unless contract bid items are applicable and provided for such work. In such cases, the quantity removed shall be charged to EP-7 bid item "<u>UTL- GCS-2WS - GAS INTERFERENCES AND ACCOMMODATIONS</u>" at the City bid prices.

Method Of Measurement:

Abandoned gas pipeline removal shall be measured for payment per linear foot of pipe and appurtenances removed.

5. Price To Cover:

The price shall cover all additional cost of supervision, labor, materials, equipment, and insurance necessary to complete this work in accordance with the contract plans and specifications, including excavation by hand around and under other City and facility operator owned properties and, where necessary, support and protection of such properties. The price shall also cover breaking, cutting, and/or burning of abandoned gas pipes and their disposal from the site; sealing open ends remaining in the excavation with concrete or caps (caps to be provided by the facility operator) and backfilling of the area where the pipeline has been removed with clean backfill. The price shall also include any required dump charges. This item does not include any type of extra excavation, backfilling, compaction, pavement removal and restoration associated with abandoned gas facilities removal, all of which are covered under Section 6.06.

SECTION 6.03.1 - Removal Of Abandoned Gas Facilities With Possible Coal Tar Wrap. All Sizes. (For National Grid Work Only)

1. Description:

Under this section the Contractor shall provide all labor, materials, equipment, insurance and, incidentals required for the removal of abandoned gas mains, services or appurtenances thereof, located within the street shown on the contract plans, owned by the gas company operating in the project area (facility operator), used or to be used for or in connection with or to facilitate the conveying, transportation, distribution or furnishing of gas (natural or manufactured or mixture of both) for light, heat, or power, but does not include property used solely for or in connection with business of selling, distributing or furnishing of gas in enclosed containers. Such removal shall include only abandoned gas facilities that interfere with (i.e. cause additional work) City work. These gas facilities may be coated with Coal Tar Wrap and so, may require special handling and disposal methods as specified in National Grid Standard Operating Procedure 12-2, Coal Tar Wrap Handling and 12NYCRR56.

2. Determination Of Operating Status Of Gas Facilities:

The Contractor shall notify facility operator, as required by New York State Industrial Code 753. Gas facilities shall not be removed without the approval of the facility operator whose authorized representative shall certify in writing (specific facility or area wide facilities certification) and in a timely manner acceptable to the Resident Engineer that abandoned facilities are free of combustible gas and any other environmental contaminants prior to removal. The Resident Engineer shall rely on the facility operator's certification. The facility operator may request the excavation of test pits (See Section 6.07) for this determination ahead of City work and, the Contractor shall provide safe access, facilitate and permit facility operator to enter test pit excavations for the purpose of testing gas facilities to be removed by the Contractor. However, the facility operator may prefer to make this test during performance of City work, in order to issue the above certification. This shall be permitted provided that it is agreed that additional costs, if any, resulting from this choice shall be a matter of adjustment between the Contractor and the facility operator only, and at no cost to the City contract. Should such investigation result in the determination that the abandoned gas facilities do not contain Coal Tar Wrap then the removal of said facilities shall be covered under separate item (See Section 6.03).

3. Requirements:

The City Contractor shall excavate abandoned gas facility sufficiently, either in its entirety, or at locations determined by Contractor to allow the removal of Coal Tar Wrap (if present on the abandoned gas facility) and to facilitate the safe extraction of manageable lengths of abandoned pipe without damage to adjacent facilities, utilities or City structures either parallel to or crossing above or below abandoned gas facility. The Contractor is to allow access to the designated cutting points within the Contractor's trench by authorized National Grid personnel who will remove the Coal Tar Wrap as per National Grid procedures. This work by National Grid personnel shall be performed in a timely fashion and shall not unduly impede the Contractor's progress and/or productivity. Upon completion of the coating removal, the Contractor shall be allowed to cut, burn or grind the gas facility and remove the section of abandoned pipe. The

Contractor at a site designated by the Contractor shall stockpile the removed pipe. The facility operator will be responsible to provide trucking and disposal services with its own personnel and shall remove the stockpiled pipes during off hours or during such time as agreed to by the Contractor. Since the pipe removed will remain the property of the facility operator and is to be disposed of by the facility operator, the facility operator shall be responsible for any required notifications, filings, dump charges and incidentals associated with the disposal of abandoned gas facilities found to contain Coal Tar Wrap.

4. Method Of Measurement:

Abandoned gas pipeline removal shall be measured for payment per linear foot of pipe and appurtenances removed.

5. Price To Cover:

The price shall cover all additional cost of supervision, labor, materials, equipment and insurance necessary to complete this work in accordance with the contract plans and specifications, including excavation by hand around and under other City and facility operator owned properties and, where necessary, the support and protection of such properties. The cost shall also include hand excavation in the area(s) of proposed abandoned pipe cut(s), cutting and/or burning of abandoned gas pipes and stockpile of removed sections of abandoned pipe and associated maintenance and protection of traffic, blocking and temporary fencing if required. The unit price shall also cover sealing open ends remaining in the excavation with concrete or end caps (end caps to be provided by the facility operator) and backfilling of the area where the abandoned pipeline has been removed with clean backfill material. This item does not include any type of extra excavation, backfilling, compaction, pavement removal and/or restoration (temporary and permanent) associated with abandoned pipe removal ("lost trench"), all of which are covered under separate Section 6.06. The price shall also include allowance for any loss of productivity by the Contractor due to required facility operator work to remove pipe coating and prepare pipe for cutting as well as any change in Contractor's excavation method, additional trucking and/or stockpiling costs.

SECTION 6.03.1a - Removal Of Abandoned Gas Facilities With Possible Coal Tar Wrap. All Sizes. (For Con Edison Work Only)

1. Description:

Under this section the Contractor shall provide all labor, material, equipment, insurance and, incidentals required to prepare abandoned gas mains, services and appurtenances thereof located within the street shown on contract plans, owned by the gas company operating in the project area (facility operator), for removal due to interference with proposed City work. These abandoned gas facilities were, at one time, used for or in connection with or to facilitate the conveying, transportation, distribution or furnishing of gas (natural, manufactured or a combination of both) for light, heat, or power, but does not include property used solely for or in connection with business of selling, distribution or furnishing of gas in enclosed containers. Such preparation for removal shall include only abandoned gas facilities that interfere with (i.e. cause additional work) City work. These gas facilities may be coated with Coal Tar Wrap which may contain asbestos or PCB's and so, may require special handling and disposal methods as specified in Con Edison - ASBESTOS MANAGEMENT MANUAL, CHAPTER 6 - ASBESTOS WORK PROCEDURES, SECTION 06.04 - COAL TAR WRAP REMOVAL. For under 25' (feet) in length and an approved NYC-DEP variance for over 25' (feet).

2. Determination Of Operating Status Of Gas Facilities:

The Contractor shall notify facility operator, as required by New York State Industrial Code 753. Gas Facilities shall not be removed without the approval of the facility operator whose authorized representative shall certify in writing (specific facility or area wide facilities certification) and in a timely manner acceptable to the Resident Engineer that abandoned facilities are free of combustible gas and any other environmental contaminants prior to removal. The Resident Engineer shall rely on the facility

operator's certification. The facility operator may request the excavation of test pits (See Section 6.07) for this determination ahead of City work and Contractor shall provide safe access, facilitate and permit facility operator to enter test pit excavations for the purpose of testing gas facilities. However, the facility operator may prefer to make this test during performance of City work in order to issue the above certification. This shall be permitted provided that it is agreed that additional costs, if any, resulting from this choice shall be a matter of adjustment between the Contractor and the facility operator only, and at no cost the City contract. Should such investigation result in the determination that the abandoned gas facilities do not contain Coal Tar Warp then the removal of said facilities shall be covered under separate item (See Section 6.03).

3. Requirements:

The Contractor shall excavate abandoned gas facility sufficiently, either in it's entirety, or at locations determined by Contractor to allow the removal of Coal Tar Wrap (if present on the abandoned gas facility) and to facilitate the safe extraction of manageable lengths of abandoned pipe without damage to adjacent facilities, utilities or city structures either parallel to or crossing above or below abandoned gas facility. The Contractor is to allow access to the designated cutting points within the Contractors trench by authorized Con Edison personnel who will remove the Coal Tar Wrap as per Con Edison and/or NYC-DEP approved procedures. This access shall conform to all applicable codes, rules & regulations. This work by Con Edison personnel shall be performed in a timely fashion and shall not unduly impede the Contractors progress and/or productivity. Upon completion of the coating removal, the Contractor shall be allowed to cut, burn or grind the gas facility and remove the section of abandoned pipe. Contractor shall designate a specific site to stockpile those removed pipes. The facility operator will be responsible to provide trucking and disposal services with its own personnel and shall remove the stockpiled pipes during off hours or during such time as agreed to by the Contractor. Since the pipe removed will remain the property of the facility operator and is to be disposed of by the facility operator, the facility operator shall be responsible for any required notifications, filings, dump charges and incidentals associated with the disposal of abandoned gas facilities found to contain Coal Tar Wrap.

4. Method Of Measurement:

Abandoned gas facility removal shall be measured for payment per linear foot of pipe and appurtenances removed.

5. Price To Cover:

The price shall cover all additional cost of supervision, labor, materials, equipment and insurance necessary to complete this work in accordance with the plans and specifications, including, but not limited to, excavation by hand around and under other City and facility operator owned properties and, where necessary, the support and protection of such properties. The cost shall also include hand excavation in the area(s) of proposed abandoned pipe cut(s), cutting and/or burning of abandoned gas pipes and stockpile of removed sections of abandoned pipe and associated maintenance of traffic, blocking and temporary fencing if required. The unit price shall also cover sealing open ends remaining in the excavation with concrete or end caps (end caps to be supplied by facility operator) and backfilling of the area where the abandoned pipeline has been removed with clean backfill material. This item does not include any type of extra excavation, backfilling, compaction, pavement removal and/or restoration (temporary and permanent) associated with abandoned pipe removal ("lost trench"), all of which are covered under separate Section 6.06. The price shall also include allowance for any loss of productivity by the Contractor due to required facility operator work to remove pipe coating and prepare pipe for cutting as well as any change in Contractor excavation method, additional trucking and/or stockpiling costs.

SECTION 6.04 - Adjust Hardware To Grade Using Spacer Rings/Adaptors. (Street Repaying.)

1. Description:

Under this section, the Contractor shall provide all labor, supervision, materials, equipment, insurance and incidentals required to adjust to final grade gas street surface hardware located within the contract area boundaries shown on the plans. The gas company operating in the area, (facility operator), owns these facilities. The work shall be performed in accordance with the contract plans, specifications and at the directions of the Resident Engineer in concurrence with authorized representative of the facility operator.

2. Materials:

The facility operator shall furnish and deliver all prefabricated hardware parts required. These include adaptors for the grade adjustment proper and new street hardware if existing ones are found to be defective, all in accordance with the facility operator standards and City rules and regulations. The Contractor shall notify the facility operator of the installation schedule at least three (3) business days before materials are required on the site. Should the facility operator fail to deliver the necessary material according to any schedule mutually agreed upon by the Contractor and facility operator, the City shall not be responsible for any delays attributable thereto, nor for the failure of delivery of such materials. On project where material storage is not permitted on site, the facility operator shall deliver the required material to the Contractor's yard and it shall be the Contractor's responsibility to transport the material to the work site when needed for installation. It shall also be the Contractor's responsibility to inspect the materials to be installed by him immediately upon delivery and advise the facility operator through its authorized representative, of all damaged materials. The Contractor at no additional expense to the City or the facility operator shall replace any material that is damaged or lost after the Contractor's inspection.

3. Method Of Measurement:

The Contractor shall be paid for each six (6) inch round box and/or nine (9) inch square box adjusted to grade regardless of adjustment height requirements.

4. Price To Cover:

The unit price bid for this item shall include all additional labor, supervision, insurance, equipment and, material (except those to be provided by the facility operator), required to adjust each box to grade as required in the contract plans and specifications. The bid price shall also include the removal of existing frames and covers from existing facilities to be salvaged and returned to the facility operator and, all material transportation from the Contractor's material storage yard to the work site. In addition the bid price shall include "chipping" around existing box using appropriate means and methods where grinding is required.

SECTION 6.05 - Adjust Hardware To Grade By Resetting. (Road Reconstruction.)

1. Description:

Under this item, the Contractor shall provide all labor, supervision, materials, equipment, insurance and incidentals required to adjust to the proposed grade gas street surface hardware located within the contract area boundaries shown on the plans. The gas company operating in the area, (facility operator), owns these facilities. The work shall consist of either building up or lowering or resetting the casting by removing the existing frame and cover building up or decreasing the existing installation, replacing the frame and/or cover if damaged or worn out, as determined by the Resident Engineer, with a new frame and/or cover furnished by the owner, and setting the frame and cover to new elevation. The work shall be performed in accordance with the contract plans, specifications and at the directions of the Resident Engineer.

2. Materials:

The facility operator shall furnish and deliver all new hardware parts required. The Contractor shall furnish materials such as mortar, bricks and concrete in compliance with contract requirements. At locations where high-early strength concrete is required under this contract to be placed adjacent to gas facilities.

then the requirement for concrete shall be high-early strength complying with the current New York State Department of Transportation, Standard Specifications for Class F concrete. Existing castings may be replaced as required and deemed necessary by the Engineer and by City rules and regulations. The Contractor shall install the new castings of various sizes furnished by the facility operator. The Contractor shall notify the facility operator of the installation schedule at least three (3) business days before materials are required on the site and, shall provide off-loading services to the facility operator. Should the facility operator fail to deliver the necessary material according to any schedule mutually agreed upon by the Contractor and facility operator, the City shall not be responsible for any delays attributable thereto, nor for the failure of delivery of such materials. Such delays shall be a matter of adjustment between the Contractor and the facility operator. On project where material storage is not permitted on site, the facility operator shall deliver the required material to the Contractor's yard and it shall be the Contractor's responsibility to transport the material to the work site when needed for installation. It shall also be the Contractor's responsibility to inspect the materials to be installed by him, immediately upon delivery and advise the facility operator through its authorized representative, of all damaged materials. Contractor at no additional expense to the City or the facility operator shall replace any material that is damaged or lost after the Contractor's inspection.

3. Methods Of Construction:

The Contractor shall remove and reinstall existing castings or install new castings to the proposed grade. Setting and resetting the castings shall be done with mortar and brick according to the standards of the facility operator. Work shall be performed in a workmanlike manner. Castings that are deemed unacceptable for resetting shall remain the property of the facility operator and he shall be responsible for their removal and proper disposal from site. No traffic shall be allowed on adjusted street hardware until permitted by the Engineer.

4. Method Of Measurement:

The Contractor shall be paid for each gas hardware adjusted to grade regardless of size or adjustment height requirements (up or down).

5. Price To Cover:

The unit price bid for this item shall include all additional labor, supervision, insurance, equipment and, material (except those to be provided by the facility operator), required to adjust each gas hardware to grade as required in the contract plans and specifications. The bid price shall also include the removal of existing frames and covers from existing facilities; building up the existing installations with bricks and mortar, or lowering the existing installation by removing bricks and mortar; replacing damaged frames and/or covers with new frames and/or covers furnished by the facility operator; setting the frames and covers to the new elevations; protect existing installations; repair minor structural damages to existing installations prior to resetting frames; unloading of furnished castings at the Contractor's yard and transporting castings from the Contractor's yard to the job site as required; completing the work in accordance with the contract plans, specifications and, at the directions of the Engineer. In addition the bid price shall include "chipping" around existing gas facilities using appropriate means and methods where grinding is required.

SECTION 6.06 - Special Care Excavation And Backfilling.

1. Description:

Under this section, the Contractor shall provide all labor, materials, equipment, insurance and incidentals required to support and protect the integrity of live gas facilities including mains, services, related structures and appurtenances during excavations. The gas company operating in the area, (facility operator), owns these facilities. The work shall be performed in accordance with the contract plans, specifications and at the directions of the Resident Engineer in consultation with authorized representatives of the facility operator.

2. Applicability Of Section:

This section shall apply to live gas facilities of various sizes located within two (2) feet of any face of

unsheeted excavation, (unsheeted excavation refers to any excavation performed for city work and includes excavations performed that are to be subsequently sheeted using approved methods) and paralleling or, encroaching any face of excavation. Also, for crossings greater than forty-five (45) degrees and/or located at a cover depth greater than five (5) feet from existing street surface. Parallel facilities are not exposed at any time during excavation (See "Gas Cost Sharing Work Standard Sketch No. 5"). Encroaching facilities are partially exposed inside the limit of excavation (See "Gas Cost Sharing Work Standard Sketch No. 5"). This section shall also apply to gas facilities crossing catch basins excavation, and catch basins sewer connections (chutes) trench excavation only when extra depth (covered in other section), is not required for chutes installations because of such utilities interferences (See "Gas Cost Sharing Work Standard Sketch No. 3"). This section shall also apply to gas services (if shown or otherwise listed in contract documents) crossing unsheeted excavations for water mains, gas facilities crossing fire hydrant branch connections, house sewer and/or water service connections excavations. This section shall also apply for so called "loss trench", as described further, and for additional excavation (pavement and/or soil), backfilling, compaction, roadway base and pavement restoration due to abandoned gas facilities, only if removed by Contractor. If operating status of gas facilities cannot be determined prior to excavation then such facilities shall be considered live and this section shall fully apply. The excavation around fully exposed live gas facilities along and within limits of excavation (not crossings) shall be covered by this section also (not shown on "Gas Cost Sharing Work Standard Sketch No. 5"), however the support requirement, if any is required, of such facilities is beyond the scope of these specifications and therefore shall be the responsibility of facility operator to determine and prescribe, at no cost to the City contract, but shall be a matter of adjustment between the Contractor and facility operator.

3. Payment Restriction:

No special care excavation shall be paid for abandoned gas facilities paralleling and/or encroaching excavation and therefore are not in direct interference with City work. Except as allowed in this section, the bid item specified under this section shall not be used in combination with items covered under other sections for work done due to a particular gas facility. This item shall not be paid for new gas facilities when trenching for such new facilities has been performed by the Contractor of record in common with trench excavation for City Work (overlapping trench limits). The cost of excavating with care as defined in this section shall be deemed included in the cost of trench excavation for the new gas facilities. This restriction shall apply even if such gas common trench excavation is not part of the contract. If facilities are in direct interference with City work, meaning that "Minimum Clearances" described in "General Provisions; Gas Cost Sharing Work Paragraph No. 8" cannot be maintained and excavation has to be temporarily or permanently abandoned then this particular location shall become a test pit and dealt with as specified in Section 6.07 and "General Provisions; Gas Cost Sharing Work Paragraphs Nos. 2 and 8".

4. Method Of Construction:

All excavation in the vicinity of gas facilities shall be as required by NYS Industrial Code 753. Where these facilities are paralleling and located two (2) feet or less from the limits of the proposed excavation, the Contractor shall use hand excavation methods (pick and shovel or hand held power tools) to ascertain the clearances of these facilities with respect to the proposed excavation. Once the location of these facilities with respect to the proposed excavation is verified to the satisfaction of the Resident Engineer, the Contractor shall then proceed with a combination of hand and machine excavation as required preserving the integrity of the facilities. The installation of timber supports or underpinning, when soil foundation cannot fully support partially exposed pipes, may be required to prevent pipe movement as directed by the Resident Engineer.

5. Method Of Payment:

The unit price for this work item shall be based on cubic yard (CY) of average excavation with care and, is to be considered as an incremental cost for performing City work with gas facilities interferences.

Method Of Measurement:

A. For Paralleling Facilities: Volume calculated as: Depth as measured from existing street surface to

the bottom of unsheeted trench excavation allowable by OSHA regulations, multiplied by, the width measured as one (1) foot from the face of excavation toward the center of excavation, multiplied by the length of parallel facility, divided by twenty-seven (27) cubic feet per cubic yard (See "Gas Cost Sharing Work Standard Sketch No. 5"). The gas facility is no longer considered to be in interference once sheeting has been installed, therefore no further compensation for paralleling facilities as described above will be made.

- B. For Encroaching Facilities: Volume calculated as: Depth of trench as allowable by OSHA, maximum up to five (5) feet multiplied by, the width of partially exposed pipe plus one (1) foot, multiplied by the length of facility encroachment, divided by twenty-seven (27) cubic feet per cubic yard (See "Gas Cost Sharing Work Standard Sketch No. 5").
- C. Fully Exposed Gas Facilities: (Not shown on "Gas Cost Sharing Work Standard Sketch No. 5") along and inside trench and/or crossing trench at an angle greater than forty-five (45) degrees and/or a cover depth greater than five (5) feet from the existing street surface. The volume shall be measured as the depth of trench excavation multiplied by the distance measured along the sheeting line between two (2) points of intersections of the gas facilities and the sides of trench excavation, multiplied by the width of trench excavation.
- D. For Additional Excavation And Restoration Due To So Called "Loss Trench", When The Integrity Of Pavement And Soil Above And Around Existing Live Gas Facilities Cannot Be Maintained Due To Its Lack Of Cohesiveness: Volume shall be calculated as: Depth of unsheeted trench excavation multiplied by width measured as distance of facility from closest edge of unsheeted excavation plus, width of facility proper plus, one (1) foot or a maximum width of three (3) feet multiplied by length of facility fully exposed divided by, twenty-seven (27) cubic feet per cubic yard (not shown on "Gas Cost Sharing Work Standard Sketch No. 5").
- E. For Facilities Crossing Excavation For Catch Basins, Or Chutes Installations (When NYCDEP Funded) Or Fire Hydrant Branch Connections, Or Unsheeted Water Main Trench, Or House Sewer And/Or Water Services: Volume calculated as: Depth as measured from existing street surface to the bottom of the trench excavation multiplied by, the width taken as the outside diameter of pipe or the width of structure plus one (1) foot on either side (two (2) feet), multiplied by, the length of exposed facility crossing the trench, divided by twenty-seven (27) cubic feet per cubic yard (not shown on "Gas Cost Sharing Work Standard Sketch No. 5").

Overlapping volume dimensions measured as described above may occur when multiple facilities are paralleling excavations, encroaching excavations or crossing catch basins and catch basin chute installations. In such cases, all such facilities shall be counted as one limited by the extreme pipes, faces (See "Gas Cost Sharing Work Standard Sketch No. 2"). The volume shall then be calculated as described above.

7. Price To Cover:

The bid price shall also cover all additional supervision, labor, material, equipment and insurance necessary to excavate while protecting and maintaining (excluding supports for fully exposed live gas) gas facilities without disruption of service to the public and in accordance with contract specifications. The price shall also include, changes of sheeting method and excavation width configuration where necessary to accommodate gas facilities in their existing locations; difficulties during the installation of catch basins, chute connections, hydrant branch, and house sewer and water connections under or over gas facilities; loss of productivity due to slower rate of excavation (special care) during excavation, including the use of such methods as: hand excavation around existing single and multiple facilities, extra excavation and backfilling due to lost trench because of existing and adjacent gas facilities, compaction, removal of sheeting from the facilities, extra roadway base restoration and temporary pavement, associated maintenance and protection of traffic, barricades, and traffic plates that may be required to temporarily close and/or complete the work.

SECTION 6.06A - Special Care Excavation and Backfilling for Transmission Mains. (Transmission Main is described as any gas main with a MAOP greater than 124 psig)

1. Description:

Under this section, the contractor shall provide all labor, materials (except for sand to be utilized for backfill of a one-foot envelope around the facility to be furnished by the facility operator), equipment, and incidentals required to support and protect the integrity of Gas Transmission Main during excavations. This facility is owned by the gas company operating in the area, hereafter referred to as facility operator. The work shall be performed in accordance with the contract plans, specifications and at the directions of the Resident Engineer in consultation with authorized representatives of the facility operator.

2. Applicability of Section:

This section shall apply to Transmission Main of various sizes located within any excavation sheeted or unsheeted (excavation refers to any excavation performed for city work and includes excavations performed that are to be subsequently unsheeted/sheeted using approved shoring methods and paralleling, encroaching, and crossing any excavation. Parallel facilities are not exposed at any time during excavation (within 2' of edge of excavation)). Encroaching facilities are partially/fully exposed inside the limit of excavation. This section shall also apply to gas facility crossing catch basins excavation and catch basins sewer connections (chutes), water mains, fire hydrant branch connections, sanitary sewer, storm sewer, combination sewer, house sewer and/or water service connections excavations. The excavation around fully exposed live gas facilities along and within limits of excavation shall be covered by this section also, however the support requirement, if any is required, of such facilities is beyond the scope of these specifications and therefore shall be the responsibility of facility operator to determine and prescribe, at no cost to the City contract, but shall be a matter of adjustment between the contractor and facility operator.

3. Payment Restriction:

The bid item specified under this section shall not be used in combination with items covered under other sections for work done due to a particular gas facility. This item shall not be paid for new gas facilities when trenching for such new facilities has been performed by the contractor of record in common with trench excavation for City Work (overlapping trench limits). The cost of excavating with care as defined in this section shall be deemed included in the cost of trench excavation for the new gas facilities. This restriction shall apply even if such gas common trench excavation is not part of the contract. If facilities are in direct interference with City work, meaning that "minimum clearances" described in the General Provisions for Gas Cost Sharing (Para. No.8) cannot be maintained, the excavation shall be abandoned and the contractor shall be compensated as per the provisions specified in Paragraphs Nos. 5 and 6 of this item (6.06A).

4. Method of Construction:

All excavations in the vicinity of gas facilities shall be as required by NYS Industrial Code 753. No saw cutting of pavement or masonry for gas mains having less than 2 feet of cover to break asphalt/concrete as determined by the facility operator. The contractor shall use power excavation for the removal of pavement or masonry but only to the depth of such pavement or masonry (breaking of pavement or masonry shall be done by means of hand held pneumatic breaking equipment). Upon removal of pavement or masonry the contractor shall use hand excavation methods only (pick and shovel; no power tools) to ascertain the clearances of these facilities with respect to the proposed excavation. Once the location of these facilities with respect to the proposed excavation is verified to the satisfaction of the Resident Engineer and the facility operator the contractor shall then proceed with hand only within the zone of protection described as 2 feet from the face of the facility in all directions of the facility as required to preserve the integrity of the facility. Once outside of the zone of protection as described above the contractor may use a combination of hand and machine to complete the excavation.

5. Method of Payment:

The unit price for this work item shall be based on cubic yard (CY) of average excavation with special care and, is to be considered as an incremental cost for performing City work with gas facilities interferences.

6. Method of Measurement:

A. For Paralleling Facilities:

Volume calculated as: Depth as measured from existing street surface to the bottom of facility, multiplied by, the width measured as two (2) feet from the face of excavation toward the center of excavation, multiplied by the length of parallel facility, divided by twenty-seven (27) cubic feet per cubic yard Only hand excavation shall be utilized within the zone of protection identified as 2 feet from face of facility, beyond 2 feet from the face of facility the contractor can use a combination of hand and machine.

B. For Encroaching Facilities:

Volume calculated as: Depth as measured from existing street surface to the bottom of facility, multiplied by, the width measured as two (2) feet plus the exposed facility toward the center of excavation, multiplied by the length of the encroached facility, divided by twenty-seven (27) cubic feet per cubic yard. Only hand excavation shall be utilized within the zone of protection identified as 2 feet from face of facility, beyond 2 feet from the face of facility the contractor can use a combination of hand and machine.

C. Fully Exposed Gas Facilities:

Volume calculated as: Depth as measured from existing street surface to the bottom of facility, multiplied by, the width measured as two (2) feet from the face of the facility on either side plus

the facility, multiplied by the length of the facility, divided by 27 cubic feet per cubic yard. Only hand excavation shall be utilized within the zone of protection identified as 2 feet from face of facility in all directions, beyond 2 feet from the face of facility in all directions the contractor can use a combination of hand and machine.

D. For Additional Excavation And Restoration Due To So Called "Loss Trench", When The Integrity Of Pavement And Soil Above And Around Existing Live Gas Facilities Cannot Be maintained Due To Its Lack of Cohesiveness:

Volume shall be calculated as: Depth of unsheeted trench excavation multiplied by width measured as distance of facility from closest edge of unsheeted excavation plus, width of facility proper plus, one (1) foot or a maximum width of three (3) feet multiplied by length of facility fully exposed divided by, twenty-seven (27) cubic feet per cubic yard (not shown on "Gas Cost Sharing Work Standard Sketch No. 5").

E. For Facilities Crossing Excavation For Catch Basins, Or Chutes Installations (When NYCDEP Funded) Or Fire Hydrant Branch Connections, Or Unsheeted Water Main Trench, Or House Sewer And/Or Water Services:

Volume calculated as: Depth as defined above multiplied by, the width taken as the outside diameter of pipe or the width of structure plus one (1) foot on either side (two (2) feet), multiplied by, the length of exposed facility crossing the trench, divided by twenty-seven (27) cubic feet per cubic yard (not shown on "Gas Cost Sharing Work Standard Sketch No. 5").

7. Price to Cover:

The bid price shall also cover all additional supervision, labor, material, equipment and insurance necessary to excavate while protecting and maintaining (excluding supports for fully exposed live gas) gas facilities without disruption of service to the public and in accordance with contract specifications. The price shall also include, changes of sheeting method and excavation width configuration where necessary to accommodate gas facilities in their existing locations; difficulties during the installation of catch basins, chute connections, hydrant branch, and house sewer, sanitary sewer, storm sewer, combination sewer and water connections under or over gas facilities; loss of productivity due to slower rate of excavation (special care) during excavation, compaction, removal of sheeting from the facilities, extra roadway base restoration and temporary pavement, associated maintenance of traffic, barricades, and traffic plates that may be required to temporarily close and/or complete the work. Breaking shall be done by means of hand held pneumatic breaking equipment. Inspection of exposed mains shall be performed by facility operator in a timely fashion and shall not unduly impede contractor's progress or productivity.

SECTION 6.07 - Test Pits For Gas Facilities.

1. Description:

Under this section, the Contractor shall furnish all labor, materials, insurance, equipment and appliances necessary to excavate, sheet and, maintain test pits at locations approved by the Resident Engineer in consultation with the facility operator. Test pits shall be dug in order to ascertain exact locations, cover and invert elevations, clearances, alignment and operating status (live or dead) of existing gas facilities. The Contractor shall inspect jointly with the Resident Engineer and facility operator, gas facilities and other structures uncovered, take all relevant measurements and elevations as directed by the Resident Engineer. Tests to determine operating status of gas facilities shall be performed by facility operator. The pits shall be covered with steel plates during daytime nonworking hours, and uncovered, as required, until the inspection work is completed. Testing of gas facilities may require a maximum of four (4) hours. Then, the pits shall be backfilled with clean fill, and resurfaced with temporary pavement. All traffic shall be maintained and all safety measures as stipulated shall be complied with.

2. Methods Of Construction:

- A. Excavation: Existing pavement to be removed shall be neatly cut along lines of removal with a saw or other approved equipment which leaves a neat straight joint line along the juncture with subsequently replaced pavement. Excavation in the vicinity of utilities and other structures shall be performed using hand tools. Use of hand operated pneumatic and electric jackhammers will be permitted only for breaking pavement and removal of masonry, concrete and boulders, or as otherwise directed by the Resident Engineer. The Contractor shall properly dispose of all materials excavated from test pits away from site. Test pits shall be excavated at locations shown on the contract drawings or as directed by the Resident Engineer. Additional test pits may be required and shall be excavated where required, as ordered by the Resident Engineer. All test pits shall be excavated to a depth and size necessary to locate the existing facilities. Sheeting shall be used when depth of excavation exceeds five (5) feet. The sheeting required shall be furnished and installed in full compliance with the State of New York and Federal Safety Codes requirements and as specified in contract, whichever is more stringent. Care shall be taken that no existing gas facilities or other structures are broken or damaged. All broken or damaged facilities shall be reported immediately to facility operator who shall decide whether such facilities shall be repaired or replaced by company forces or by City contractor and in conformance with "General Provisions; Gas Cost Sharing Work Paragraph No. 9". Contractor shall excavate all material encountered, including large masses of concrete, cemented masonry and boulders, as directed by the Resident Engineer. Any type of excavation protection used, shall satisfy the following:
 - (a) Industrial Code Rule 753.
 - (b) Prevent injury to workers and the public, and avoid damage to existing water, sewer, and gas pipes or other structures, and to pavements and their foundations, through caving or sliding of the banks of the excavation.

Should it become necessary, as determined by the Resident Engineer, to enlarge any test pit in any dimension after sheeting has been placed, the Contractor shall remove portions of the sheeting, as necessary, enlarge the test pits as directed, and replace the sheeting without additional compensation for this work other than for the additional volume of material excavated.

B. Maintenance Of Test Pits: Excavated test pits shall be maintained free of debris and kept dry by the Contractor in order to permit the inspection and measurements and to determine the locations of facilities. In order to accomplish this, Contractor shall, upon completion of excavation and placement of sheeting (if depth greater than five (5) feet), furnish and install adequate steel plates and posting over the excavated pits and shall temporarily remove all equipment debris and workers, and relocate barricades in order to open the full width of street to traffic during nonworking hours. The Contractor shall then, at no additional cost, relocate such barricades, barrels, cones and other warning devices and remove steel plates, as and when directed by the Resident Engineer to facilitate the inspection of exposed facilities. When work is being performed and the pits are not covered with steel plates, the

Contractor shall provide complete and safe access to the test pits as may be required, and he shall provide construction barricades and maintain traffic at all times as shown or as directed by the Resident Engineer. Upon completion of test pit inspection by the Resident Engineer, the pit shall be backfilled by the Contractor as specified in contract, except that backfill material shall conform to contract specifications for such purpose.

C. Pavement And Sidewalk Restoration: After backfilling is completed, the Contractor shall construct a temporary pavement consisting of a minimum of four (4) inches thick asphaltic concrete mixture in roadway areas or a two (2) inches thick asphaltic concrete mixture in sidewalk areas in order to maintain existing pedestrian and vehicular traffic. This temporary pavement shall be maintained until permanent pavement and sidewalk replacement is constructed as specified in contract.

3. Measurements:

The quantity to be measured for payment shall be the number of cubic yards of material removed from within the limits of the pit dimensions as directed by the Resident Engineer. The volume occupied by existing pipes or other structures remaining within the maximum payment lines will not be deducted from the total volume measured except, where the cross sectional area of these facilities exceeds four (4) square feet. As determined by the Resident Engineer, the quantity measured for payment may be proportionate to a fair and reasonable estimate of gas responsibility in the total volume excavated.

4. Price To Cover:

The contract price bid per cubic yard for test pits shall cover all additional costs of labor, material, insurance, equipment, appliances and incidentals required to excavate test pits, including removal and disposal of excavated materials, sheeting, steel plating, backfill, compaction and temporary pavement and sidewalk restoration all in accordance with the specifications and as directed by the Resident Engineer. The price shall also include the cost of providing safe access to the excavation by facility operator for the performance of certain test to determine operating status of gas facilities prior to City work. The price shall also include support and protection of all gas facilities crossing excavation, paralleling and/or encroaching any face of excavation.

SECTION 6.08 - "NO TEXT"

SECTION 6.09 - Trench Excavation and Backfill for New Gas Mains and Services (For National Grid Work Only)

1. Description:

Under this section, the contractor shall furnish all labor, materials, equipment, insurance, permits and incidentals required to break/remove roadway and sidewalk pavement, excavate, backfill and restore gas trenches. The trench to be excavated shall be determined by the size of the gas facility to be installed. The work shall be performed in accordance with applicable specifications, and/or at the direction of the Resident Engineer in consultation with the facility operator.

Materials:

All materials used to excavate and prepare trenches shall be supplied by the Contractor and be approved by the facility operator in consultation with the Resident Engineer.

3. Method of Construction:

Excavation - The Contractor shall saw cut and/or break and remove existing roadway which may include but is not limited to, asphalt, concrete and cobblestone, utilizing approved equipment that leaves a neat

straight joint line along the juncture with subsequently replaced pavement. Prior to starting the trenching operation, the contractor shall excavate the appropriate gas main tie-in pits at the extremities of the gas main sections to be replaced. Test pits shall be excavated to determine exact location of all tie-in pits and at appropriate intervals along proposed trench excavation to verify lane and clearances as shown on the contract plans. The tie-in pits shall be adequately protected by the contractor using wood fencing or steel traffic plates until such time when the facility operator has completed the tie-in work. The Contractor shall be permitted to excavate utilizing a combination of machine and hand excavation, as field conditions warrant, and as directed by the facility operator. The trench shall be adjusted so as to provide for a nominal cover on the new gas facilities or as required based on field conditions, applicable specifications, or as directed by the facility operator in consultation with the Resident Engineer. The width of the trench shall be as directed by the facility operator in consultation of the Resident Engineer. The bottom of the trench shall be graded smooth with a minimum cushion of 3 inches of clean sand and in conformance with applicable specification and be compacted, to minimize initial settlement and to avoid "point" support of new gas facilities. All stones projecting into the trench bottom shall be removed, and the voids backfilled before the new gas facilities are installed. Where streets are not to final grade, the cover shall be measured from the final grade, or the existing grade, whichever provides the deeper trench. Excavation in the vicinity of utilities and other structures shall be performed using hand tools. The contractor shall properly dispose of all materials excavated away from site. Size and location of excavation shall be as directed by the facility operator in consultation with the Resident Engineer. Trenches shall be excavated to a depth and size necessary to facilitate the installation of the new gas facility and in conformance with the applicable specification. All existing facilities that are encountered during trench excavating shall be protected in a manner suitable to the facility operator in consultation with the Resident Engineer. Tight sheeting shall be used, as required, based on field conditions and/or when the depth of excavation is equal to or greater than five feet. Skeleton type sheeting will not be permitted. The sheeting required shall be furnished and installed in full compliance with the State of New York and Federal Safety Code requirements and in compliance with applicable specifications and/or as directed by the facility operator in consultation with the Resident Engineer. Care shall be taken that no existing gas facilities or other structures are broken or damaged. Contractor shall excavate all material encountered necessary to facilitate the installation of the new gas facilities, and as directed by the facility operator. Care should be taken to avoid damage to existing utility facilities and structures, and to pavements and their foundations, and to avoid caving or sliding banks within the excavation.

Maintenance of Trench Excavation - Excavated trenches shall be maintained free of debris and kept dry by the contractor. In order to accomplish this, contractor shall, upon completion of excavation and placement of sheeting (as required and/or if depth is equal to or greater than five feet), furnish and install adequate steel plates, as directed by the facility operator in consultation with the Resident Engineer, and posting over the excavated trenches and shall temporarily remove all equipment debris and workers, and relocate barricades in order to open the full width of street to traffic during non-working hours, as required based on DOT requirements. National Grid forces will perform all live gas main connections, dead gas main cut-outs. and/or service work associated with disconnecting and reconnecting from old to new gas main The Contractor shall then, at no additional cost, relocate such barricades barrels, cones and other warning devices and remove steel plates, as and when directed by the facility operator in consultation with the Resident Engineer to facilitate the installation of the new gas facilities. When work is being performed and the excavations are not covered with steel plates, the Contractor shall provide complete and safe access to the trench as may be required, and shall provide construction barricades and maintain traffic at all times as shown or as directed by the facility operator in consultation with the Resident Engineer. The contractor has the responsibility to maintain and set to grade all National Grid hardware during backfill and payement restoration. Upon completion of installation of the new gas facility, the trench excavation shall be backfilled by the contractor in accordance with Contract requirements and all backfill material shall conform to contract specifications for such purpose.

Pavement and Sidewalk Restoration - After backfilling is completed, the contractor shall install temporary pavement consisting of six inches (6") thick asphaltic concrete mixture in roadway areas or a two inches (2") thick asphaltic concrete mixture in sidewalk areas in order to maintain existing pedestrian and vehicular traffic. This temporary pavement shall be maintained until permanent replacement as specified in contract. Permanent pavement restoration shall be as required by the appropriate contract specifications and as directed by the Resident Engineer.

4. Method of Measurement:

The quantity to be measured for payment shall be the number of cubic yards (C.Y.) of trench actually excavated, including roadway pavement, base and/or sidewalk concrete removed within the limits of the trench as directed by the Resident Engineer in consultation with the facility operator. The volume occupied by existing pipes or other structures will be deducted from the total volume measured as shown on contract drawing(s) Title: EP-7 SECT. 6.09 GAS SPECIALTY CONTRACTOR WORK, or as encountered based on existing field conditions.

Price to Cover:

The unit price bid per cubic yard for excavation shall include the cost of all supervision, labor, material, equipment, insurance and incidentals necessary to complete excavation trenches, including backfill, compaction testing and restoration of trenches and tie-ins pits as specified or shown on the contract, plans. The bid price shall also include the cost of coordinating the sewer and water main work to be performed by the contractor with the gas installation work to be performed by others. The price shall also include, associated maintenance of traffic, and traffic plates and openings and closings of plates as may be required in order to provide access to the facility operator during the new gas facility installation, and installing, removing and maintaining tight sheeting that may be required, cut, break and remove various thickness of surface and base pavement, excavate by hand, furnish, place and compact, in compliance with DOT requirements, clean sand backfill following installation of the gas facility. Any required removing, trucking, storing, and disposing of material shall be deemed included in the unit price. The price shall also include the cost of providing temporary pavement restoration. Permanent pavement restoration shall be deemed included in this item, as required and as directed by the Resident Engineer.

SECTION 6.09a Trench Excavation and Backfill for New Gas Mains and Services (For Con Edison Work Only)

1. Description:

Under this section, the contractor shall furnish all labor, materials, equipment, insurance, permits and incidentals required to break/remove roadway and sidewalk pavement, excavate, backfill and restore gas trenches. The trench to be excavated shall be determined by the size of the gas facility to be installed. The work shall be performed in accordance with applicable specifications, and/or at the direction of the Resident Engineer in consultation with the facility operator.

2. Materials:

All materials used to excavate and prepare trenches shall be supplied by the Contractor and be approved by the facility operator in consultation with the Resident Engineer. Clean sand backfill material shall be used and shall conform to Con Edison specification EO-1181-rev.6, General Specification for Backfilling of Trench and Small Openings.

3. Method of Construction:

Excavation – The Contractor shall saw cut and/or break and remove existing roadway which may include but is not limited to, asphalt, concrete and cobblestone, utilizing approved equipment that leaves a neat straight joint line along the juncture with subsequently replaced pavement. Prior to starting the trenching operation, the contractor shall excavate the appropriate gas main tie-in pits at the extremities of the gas main sections to be replaced. Test pits shall be excavated to determine exact location of all tie-in pits and at appropriate intervals along proposed trench excavation to verify lane and clearances as shown on the contract plans. The tie-in pits shall be adequately protected by the contractor using wood fencing or steel traffic plates until such time when the facility operator has completed the tie-in work. The Contractor shall be permitted to excavate utilizing a combination of machine and hand excavation, as field conditions warrant, and as directed by the facility operator. The trench shall be adjusted so as to provide for a nominal cover on the new gas facilities or as required based on field conditions, applicable specifications, or as

directed by the facility operator in consultation with the Resident Engineer. The width of the trench shall be as directed by the facility operator in consultation of the Resident Engineer. The width and depth of the trench shall conform to Con Edison Gas Operations drawing 309495 rev. 4, Trench Excavation for Gas Mains Up to 350 PSIG, or as directed by the facility operator in consultation of the Resident Engineer. The bottom of the trench shall be graded smooth with a minimum cushion of 3 inches of clean sand and in conformance with applicable specification and be compacted, to minimize initial settlement and to avoid "point" support of new gas facilities. All stones projecting into the trench bottom shall be removed, and the voids backfilled before the new gas facilities are installed. Where streets are not to final grade, the cover shall be measured from the final grade, or the existing grade, whichever provides the deeper trench. Excavation in the vicinity of utilities and other structures shall be performed using hand tools. The contractor shall properly dispose of all materials excavated away from site. Size and location of excavation shall be as directed by the facility operator in consultation with the Resident Engineer. Trenches shall be excavated to a depth and size necessary to facilitate the installation of the new gas facility and in conformance with the applicable specification. All existing facilities that are encountered during trench excavating shall be protected in a manner suitable to the facility operator in consultation with the Resident Engineer. Tight sheeting shall be used, as required, based on field conditions and/or when the depth of excavation is equal to or greater than five feet. Skeleton type sheeting will not be permitted. The sheeting required shall be furnished and installed in full compliance with the State of New York and Federal Safety Code requirements and in compliance with applicable specifications and/or as directed by the facility operator in consultation with the Resident Engineer. Care shall be taken that no existing gas facilities or other structures are broken or damaged. Contractor shall excavate all material encountered necessary to facilitate the installation of the new gas facilities, and as directed by the facility operator. Care should be taken to avoid damage to existing utility facilities and structures, and to pavements and their foundations, and to avoid caving or sliding banks within the excavation.

Maintenance of Trench Excavation - Excavated trenches shall be maintained free of debris and kept dry by the contractor. In order to accomplish this, contractor shall, upon completion of excavation and placement of sheeting (as required and/or if depth is equal to or greater than five feet), furnish and install adequate steel plates, as directed by the facility operator in consultation with the Resident Engineer, and posting over the excavated trenches and shall temporarily remove all equipment debris and workers, and relocate barricades in order to open the full width of street to traffic during non-working hours, as required based on DOT requirements. Con Edison forces will perform all live gas main connections, dead gas main cut-outs. and/or service work associated with disconnecting and reconnecting from old to new gas main The Contractor shall then, at no additional cost, relocate such barricades barrels, cones and other warning devices and remove steel plates, as and when directed by the facility operator in consultation with the Resident Engineer to facilitate the installation of the new gas facilities. When work is being performed and the excavations are not covered with steel plates, the Contractor shall provide complete and safe access to the trench as may be required, and shall provide construction barricades and maintain traffic at all times as shown or as directed by the facility operator in consultation with the Resident Engineer. The contractor has the responsibility to maintain and set to grade all Con Edison hardware during backfill and pavement restoration. Upon completion of installation of the new gas facility, the trench excavation shall be backfilled by the contractor in accordance with Contract requirements and all backfill material shall conform to contract specifications for such purpose.

Pavement and Sidewalk Restoration - After backfilling is completed, the contractor shall install temporary pavement consisting of six inches (6") thick asphaltic concrete mixture in roadway areas or a two inches (2") thick asphaltic concrete mixture in sidewalk areas in order to maintain existing pedestrian and vehicular traffic. This temporary pavement shall be maintained until permanent replacement as specified in contract. Permanent pavement restoration shall be as required by the appropriate contract specifications and as directed by the Resident Engineer.

4. Method of Measurement:

The quantity to be measured for payment shall be the number of cubic yards (C.Y.) of trench actually excavated, including roadway pavement, base and/or sidewalk concrete removed within the limits of the trench as directed by the Resident Engineer in consultation with the facility operator. The volume occupied by existing pipes or other structures will be deducted from the total volume measured as shown on contract

drawing(s) Title: EP-7 SECT. 6.09 GAS SPECIALTY CONTRACTOR WORK, or as encountered based on existing field conditions.

Price to Cover:

The unit price bid per cubic yard for excavation shall include the cost of all supervision, labor, material, equipment, insurance and incidentals necessary to complete excavation trenches, including backfill, compaction testing and restoration of trenches and tie-ins pits as specified or shown on the contract, plans. The bid price shall also include the cost of coordinating the sewer and water main work to be performed by the contractor with the gas installation work to be performed by others. The price shall also include, associated maintenance of traffic, and traffic plates and openings and closings of plates as may be required in order to provide access to the facility operator during the new gas facility installation, and installing, removing and maintaining tight sheeting that may be required, cut, break and remove various thickness of surface and base pavement, excavate by hand, furnish, place and compact, in compliance with DOT requirements, clean sand backfill following installation of the gas facility. Any required removing, trucking, storing, and disposing of material shall be deemed included in the unit price. The price shall also include the cost of providing temporary pavement restoration. Permanent pavement restoration shall be deemed included in this item, as required and as directed by the Resident Engineer.

GAS COST SHARING STANDARD SPECIFICATIONS SCHEDULE GCS-A

Average rate charged by utility companies to Disconnect and Reconnect Gas Services:

1. National Grid

- \$586.90 per Service/and Visit

2. Con Edison

- \$524.00 per Service/and Visit

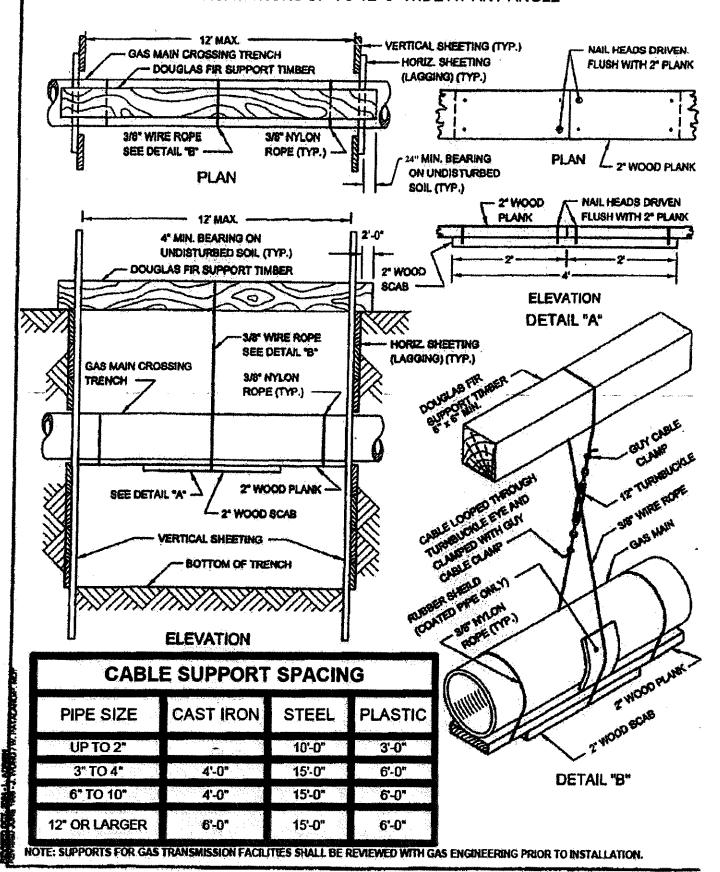
IV - STANDARD SKETCHES; GAS COST SHARING WORK

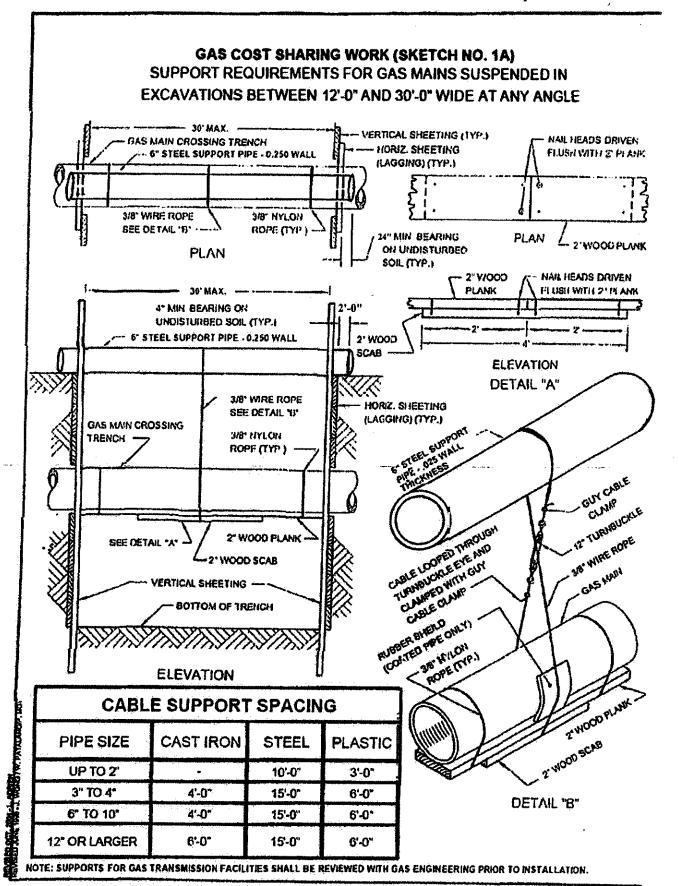
Hereinafter attached are the following Standard Sketches for Gas Cost Sharing Work:

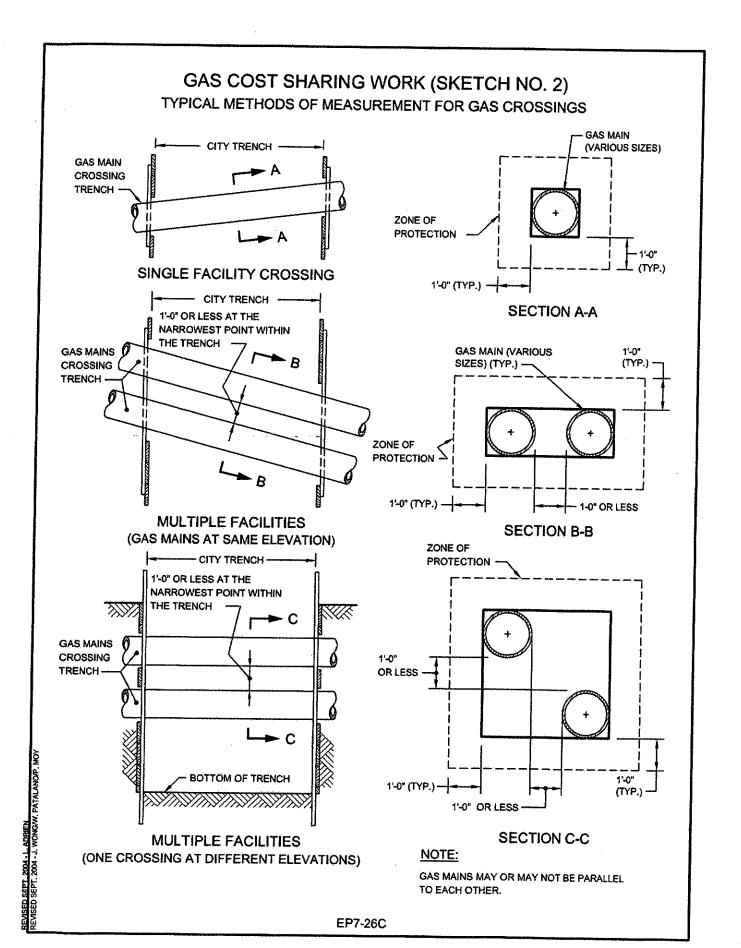
- Sketch No. 1 Support Requirements For Gas Mains And Services Crossing Excavation Greater Than 4' 0" Wide At Any Angle
- Sketch No. 1A Support Requirements For Gas Mains Over 16" Diameter Up To And Including 48" Diameter Crossing Excavation At Any Angle
- Sketch No. 2 Typical Methods Of Measurement For Gas Crossings
- Sketch No. 3 Utility Crossings During Catch Basin Chute Connection Pipe Installation
- Sketch No. 4 Utility Crossings During Catch Basin Chute Connection Pipe Installation (Extra Depth)
- Sketch No. 5 Gas Main Encroachment On And/Or Parallel To Excavation Of Unsheeted Trench

GAS COST SHARING WORK (SKETCH NO. 1)

SUPPORT REQUIREMENTS FOR GAS MAINS SUSPENDED IN EXCAVATIONS UP TO 12'-0" WIDE AT ANY ANGLE







GAS COST SHARING WORK (SKETCH NO. 3) UTILITY CROSSINGS DURING CATCH BASIN CHUTE CONNECTION PIPE INSTALLATION CONC. SDWK. EXISTING SURFACE OR PROPOSED PAVEMENT SURFACE WATER MAIN ELECTRIC/TELEPHONE DEC. SDWK. WATER MAIN ELECTRIC/TELEPHONE

WATER MAIN
ELECTRIC/TELEPHONE

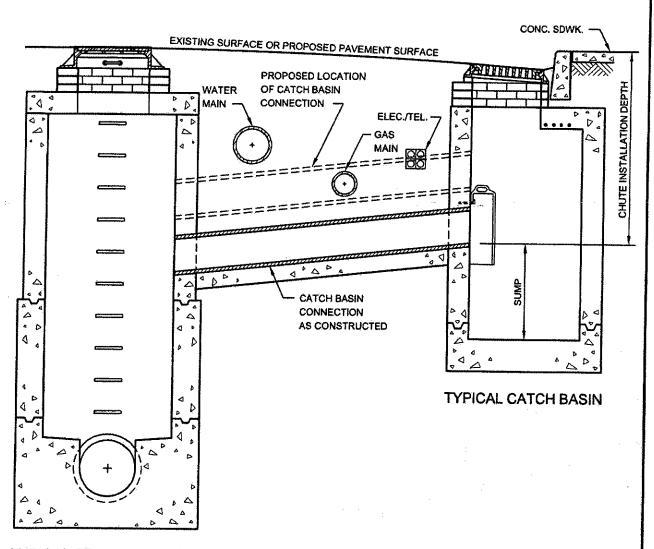
GAS MAIN

TYPICAL CATCH BASIN

TYPICAL SEWER MANHOLE

EP7-26D

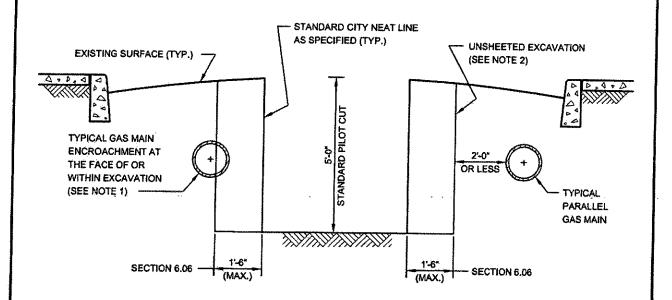
GAS COST SHARING WORK (SKETCH NO. 4) UTILITY CROSSINGS DURING CATCH BASIN CHUTE CONNECTION PIPE INSTALLATION (EXTRA DEPTH)



TYPICAL SEWER MANHOLE

OCT Z004-1 ADRIEN

GAS COST SHARING WORK (SKETCH NO. 5) GAS MAIN ENCROACHMENT ON AND/OR PARALLEL TO EXCAVATION OF UNSHEETED TRENCH



NOTES:

- (1) GAS MAIN LOCATED AS SHOWN MAY HAVE TO BE REMOVED BY THE FACILITY OPERATOR PRIOR TO THE START OF CITY EXCAVATION, OTHERWISE, THE CONTRACTOR WILL BE PAID UNDER SECTION 6.06 FOR THE SAID WORK. IF GAS MAIN IS ABANDONED THEN SECTION 6.03 SHALL APPLY.
- (2) EIGHTEEN (18) INCHES FROM STANDARD NEAT LINE IS THE MAXIMUM ALLOWABLE WIDTH OF AREA THAT MAY BE DISTURBED OR EXCAVATED DURING INSTALLATION OF CERTAIN TYPES OF SHEETING SYSTEMS THAT MEET THE REQUIREMENTS OF THE STANDARD SPECIFICATIONS OF THE DEPARTMENT OF DESIGN AND CONSTRUCTION OF THE CITY OF NEW YORK.

V - PRELIMINARY GAS WORK TO BE PERFORMED BY FACILITY OPERATOR.

APPLICABLE TO ALL GAS DRAWINGS:

- ALL RELOCATION WORK SHOWN IN THIS ADDENDUM IS TO BE PERFORMED BY FACILITY OPERATOR.
- ALL SUPPORT AND PROTECTION WORK TO BE PERFORMED BY CITY CONTRACTOR
- IF ADDITIONAL INFORMATION IS NEEDED REGARDING THE FACILITY OPERATOR'S RELOCATION WORK, THE CONTRACTOR IS ADVISED TO CONTACT THE GAS COMPANY REPRESENTATIVE:

Neville Jacobs Jr.
National Grid Energy Delivery
287 Maspeth Avenue
Brooklyn, NY 11211
Tel: (718) 963-5612
Neville.Jacobs@nationalgrid.com

(NO TEXT IN THIS AREA, TURN PAGE)

national**grid**

PROJECT: SEQNS003/HWQ1195

| SHEET# | HMETE | Action | SIZE | MATL | FOOTAGE | ON STREET | PRESSURE | REIMB |
|---|----------------|---------------------------|---------------------------|-------------|---------|----------------|-----------------------|-------|
| \$ 120 S | 1 | install | | Steel Steel | 350 | Colfax St | and the state of | Yes |
| 1 | 2 | Install | 8" | Piastic | 50 | 113 Ave | LP | Yes |
| 1 | -3 | Retire | 6" | Cast Iron | 100 | 113 Ave | LP | Yes |
| 1 | 4 | Retire | 12" | Steel | 170 | Colfax St | LP | Yes |
| 2.4 | | Install | 20" | Steel | 240 | Coffex St | HP to | Yes |
| 2 | 6 | Install | 24" | Steel | 100 | Colfax St | HP | Yes |
| 2.0 | 2. 3. 7. Lee & | install | 8* | Plastic | 280 | Murdock Ave | LP (See | 4 Yes |
| 2 | 8 | Install | 12" | Steel | 160 | ColfaxSt | LP . | Yes |
| 2 | 9 | Retire | 20" | Cast Iron | 200 | Colfax St | HP HP | Yes |
| 2 | 10 | Retire | 24" | Steel | 70 | Coffax St | ₩P | 'Yes |
| 2 2 2 3 3 3 4 | 11 | Retire | 6" | Cast Iron | 280 | Murdock Ave | P P | Yes |
| 2 | 12 | Retire | 12" | Steel | 120 | Colfax St | LP | Yes |
| 2 14 2 | 13 | Retire | 12" | Plastic | 40 | Colfax St | See UP | Yes |
| 3 | 14 | Install | 20" | Steel | 650 | Colfax St | .HP | Yes |
| 3 3 3 | 15 | Retire | 20° | Cast Iron | 590 | Colfax St | HP × | Yes |
| 3 | 16 | Install | 8" | Plastic | 120 | 212 St | LP | Yes |
| 38.8 | 17 | Retire | 4.64年2月67日 108 年3月 | Cast Iron | 120 | 212 St | LP 🕾 💮 | Yes |
| 3 | .18 | Retire | 8* | Plastic | 20 | 212 St | LÞ | Yes |
| to a 4 control | 19 | instali 🧸 💮 | 20" | Steel | 200 | Colfax St | HP. | Yes / |
| 4 | 20 | Retire | 20* | Cast Iron | 130 | Colfax St | HP | Yes |
| - 5 | 21 | Install | 8" | Plastic | 500 | Nashville Blvd | LP . | Yes |
| 5 | 22 | Retire | 6* | Cast Iron | 135 | 212 St | LP | Yes |
| 《大学》5 李珍等 30 | 23 | Retire | 6" | Steel | 220 | Nashville Blvd | | Yes |
| 5 | 24 | Retire | 8" | Plastic | 100 | Nashville Blvd | ₽₽ | Yes |
| 14 × 6 | 25 | install | 8" | Plastic | 440 | Murdock Ave | P. | Yes |
| 6 | 26 | Retire | 6" | Cast Iron | 420 | Murdock Ave | LP | Yes |
| 7 | 27 | Instell | 8" | Plastic | 120 | Murdock Ave | LP | Yes |
| 7 | 28 | Retire | 6" [| Cast Iron | 110 | Murdock Ave | ĮP į | Yes |
| 8 1 100 | 29 | Install | 8" | Plastic | 190 | Murdock Ave | · P | Yes |
| 8 | 30 | Retire | 6" | Cast Iron | 175 | Murdock Ave | LP | Yes |
| D 3 2 2 2 2 2 2 2 2 2 2 2 2 2 2 2 2 2 2 | 31 | Retire 🐘 | 8.3 | Plastic ** | 20 | Murdock Ave | Telefort (Periodical) | Yes |
| 9 | 32 | Install | -8" | Plastic | 670 | Murdock Ave | LP LP | Yes |
| 9 | 33 | Retire | 6" | Cast Iron | 570 | Murdock Ave | ≤ LP | Yes |
| 9 | 34 | Retire | 6" | Steel | 110 | Murdock Ave | LP | Yes |
| 10 | 35 | Install | 27 Editor | Plastic | 50 | Murdock Ave | LP | Yes |
| 10 | 36 | Retire | 6" | Steel | 40 | Murdock Ave | LP | Yes |

NOTE: GAS INSTALLATION AND RETIREMENT SUBJECT TO CHANGE BY FACILITY OPERATOR

nationalgrid

274-23

SIOTH

15

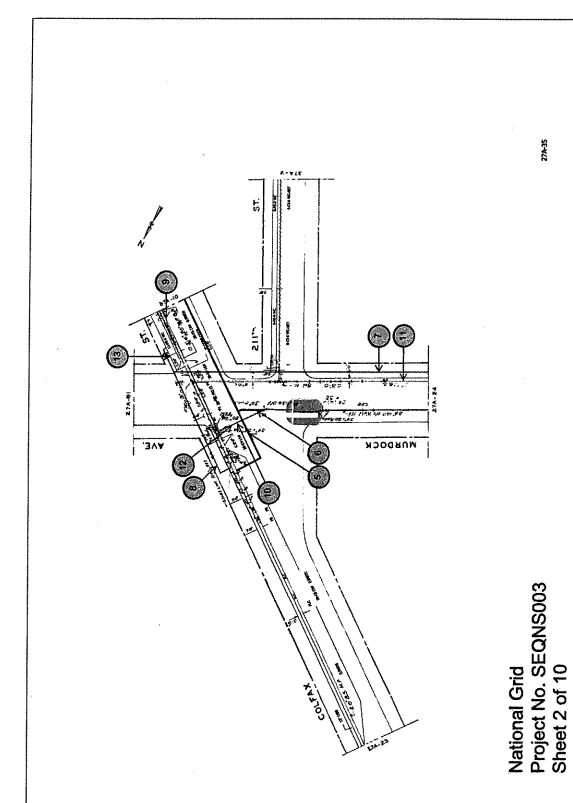
1131

National Grid Project No. SEQNS003 Sheet 1 of 10

I Inch equals 30 feet

EP7-27A2

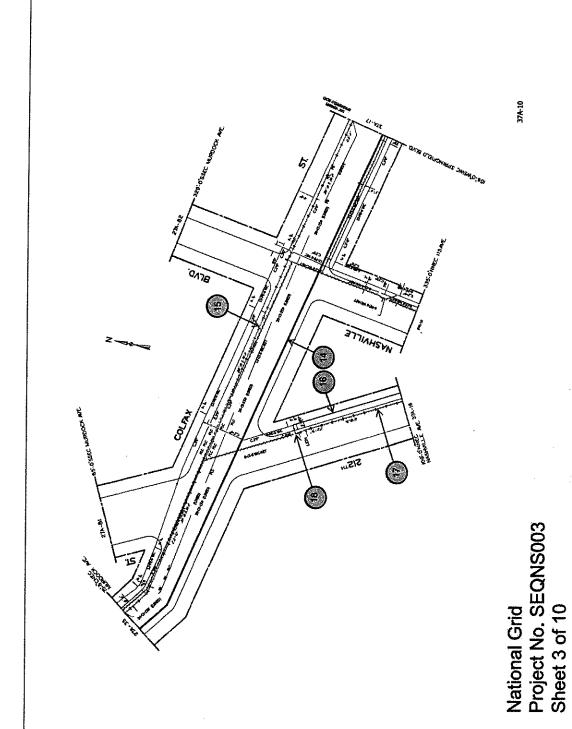
ID-27A-23 ID-27A-23



EP7-27A3

1 Inch equals 30 feet

ID-27A-35 ID-27A-35



EP7-27A4

ID-37A-10 ID-37A-10

37A-17

ਰੂਬ

National Grid Project No. SEQNS003 Sheet 4 of 10

EP7-27A5

ID-37A-17 ID-37A-17

37A-16

National Grid Project No. SEQNS003 Sheet 5 of 10

EP7-27A6 1 Inch exquals 30 feet

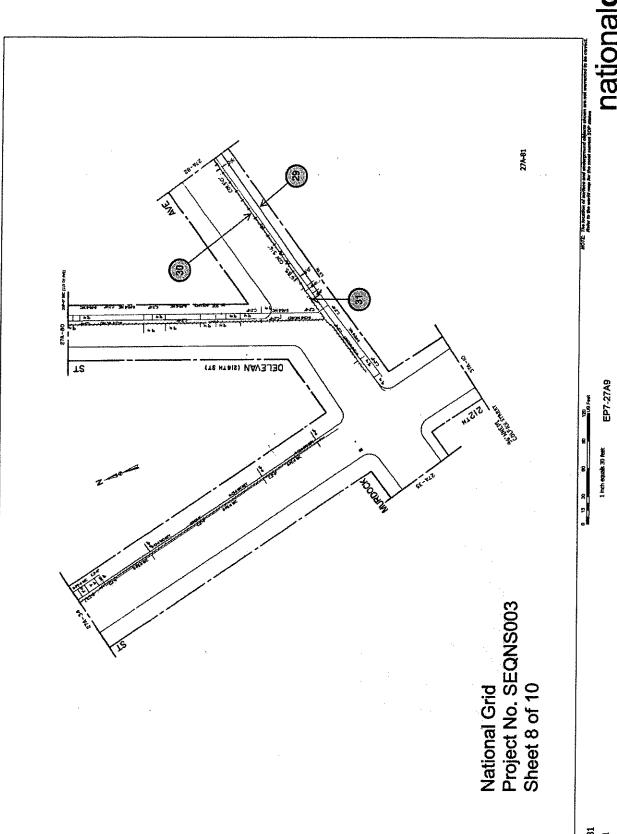
ID-37A-16 ID-37A-16

nationalgrid 27A-24 EP7-27A7 MURDOCK National Grid Project No. SEQNS003 Sheet 6 of 10 118-033¢

ID-27A-24 ID-27A-24

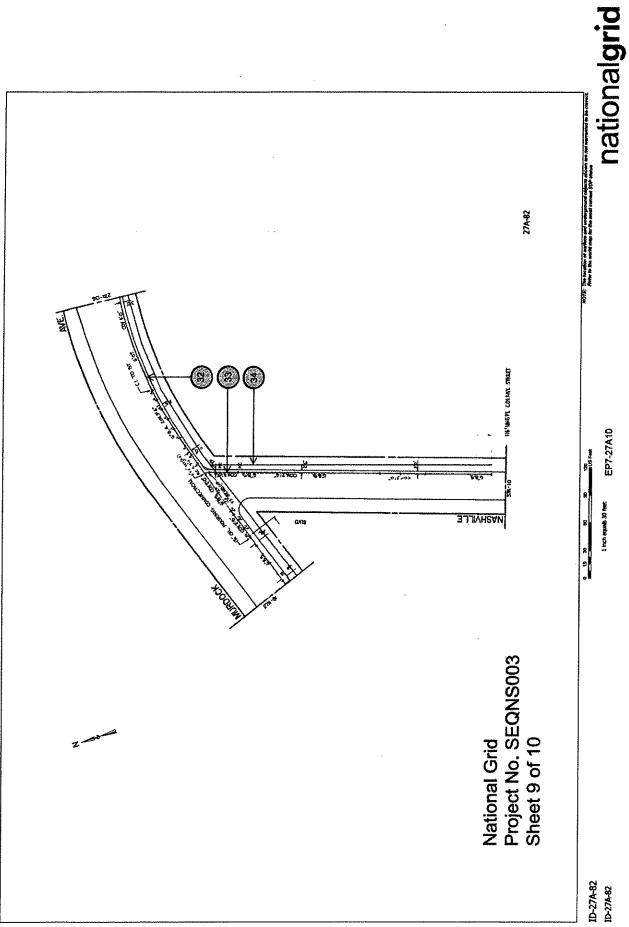
nationalgrid 37A-3 EP7-27A8 2 Inch equals 30 feet National Grid Project No. SEQNS003 Sheet 7 of 10

ID-37A-3 ID-37A-3



nationalgrid

ID-27A-81 ID-27A-81



27A-136

National Grid Project No. SEQNS003 Sheet 10 of 10

1 Inch equals 30 feet

EP7-27A11

ID-27A-136 ID-27A-136

VI - LISTING OF APPROXIMATE LOCATIONS OF EP-7 BID ITEMS QUANTITIES.

(NO TEXT IN THIS AREA, TURN PAGE)

EP-7 STD. SPECS 09/25/2020

SCOPE OF WORK SUPPORT AND PROTECTION FOR CONTRACT SEQNS003/HWQ1195

The City of New York Department of Design and Construction is proposing to install sewers and/or water mains and all appurtenances in various locations in The City of New York along with all work incidental thereto.

6.01.1NG - Gas Main Crossing Sewer Up to 24" in Diameter. (Ea.)

- 2 in Murdock Ave @ 211th St.
- 8 in Murdock Ave @ Colfax St.
- 2 in Murdock Ave & Delevan St.
- 2 in Murdock Ave & 210th St.
- 3 in Colfax St @ 113th Ave.
- 1 in 115th Ave bet Nashville Blvd & Springfield Blvd.
- 1 in Springfield Blvd & 115th Ave.
- 6 in Colfax St @ 212th St.
- 1 in 211th St. &115th Ave.
- 2 in Nashville Blvd @ 212th St.
- 6 in Colfax St @ Nashville Blvd.
- 1 in Colfax St @ Springfield Blvd.

6.01.2NG - Gas Main Crossing Sewer 30" in Diameter. (Ea.)

- 1 in Murdock Ave @ Delevan Ave.
- 1 in 115th Ave bet Nashville Blvd & Springfield Blvd.
- 1 in 115th Ave @ Springfield Blvd.
- 1 in Colfax St @ Springfield Blvd.

6.01.8NG - Gas Services Crossing Trenches and/or Excavations. (Ea.)

- 6 in Murdock Ave bet 210th St & 211th St.
- 4 in Murdock Ave bet 212th St & Delevan St.
- 24 in Murdock Ave bet Delevan St & Nashville Blvd.
- 12 in Murdock Ave bet Nashville Blvd & Springfield Blvd.
- 29 in Colfax St bet 113th Ave & Murdock Ave.
- 6 in 115th St bet Nashville Blvd & Springfield Blvd.
- 16 in 212th St bet Nashville Blvd & Colfax St.
- 4 in Murdock Ave bet 209th St & 210th St.
- 12 in 211th St bet Colfax St & 115th Ave.
- 18 in Colfax St bet 212th St & Nashville Blvd.
- 16 in Colfax St bet Nashville Blvd & Springfield Blvd.
- 8 in Nashville Blvd bet Murdock Ave & Colfax St.

SCOPE OF WORK SUPPORT AND PROTECTION FOR CONTRACT SEQNS003/HWQ1195

The City of New York Department of Design and Construction is proposing to install sewers and/or water mains and all appurtenances in various locations in The City of New York along with all work incidental thereto.

6.01.9NG - Gas Main Crossing Water Main Up to 20" in Diameter. (Ea.)

- 1 in Murdock Ave & 209th St.
- 1 in Murdock Ave bet 209th St & 210th St.
- 4 in Murdock Ave bet 210th St & 211th St.
- 2 in Murdock Ave bet 212th St & Delevan St.
- 5 in Murdock Ave & Colfax St.
- 1 in Murdock Ave & Nashville Blvd.
- 2 in Colfax St @ 113th Ave.
- 2 in Colfax St & 212th St.
- 3 in Colfax St & Nashville Blvd.
- 1 in Colfax St & Springfield Blvd.
- 1 in Nashville Blvd & 115th Ave.
- 4 in Nashville Blvd bet 115th Ave & 212th St.
- 1 in Springfield Blvd & 115th Ave.

6.02NG - Extra Excavation for The Installation of Catch Basin Sewer Drain Pipes with Gas Interferences. (Ea.)

- 2 in Colfax St bet 113th Ave & Murdock Ave.
- 1 in Murdock Ave & Colfax St.
- 1 in Colfax St & 212th St.
- 1 in Colfax St & Nashville Blvd.
- 2 in Colfax St & Springfield Blvd.

6.03NG - Removal of Abandoned Gas Facilities. All Sizes. (L.F.)

2750 in Various Locations as Required.

6.03.1NG - Removal of Abandoned Gas Facilities with Possible Coal Tar Wrap. All Sizes. (L.F.) (For National Grid Work Only)

1550 in Various Locations as Required.

SCOPE OF WORK SUPPORT AND PROTECTION FOR CONTRACT SEQNS003/HWQ1195

The City of New York Department of Design and Construction is proposing to install sewers and/or water mains and all appurtenances in various locations in The City of New York along with all work incidental thereto.

6.04NG - Adjust Hardware to Grade Using Spacer Rings/Adaptors (Street Repaying). (Ea.)

45 in Various Locations as Required.

6.05NG - Adjust Hardware to Grade by Resetting (Road Reconstruction). (Ea.)

30 in Various Locations as Required.

6.06NG - Special Care Excavation and Backfilling. (C.Y.)

2500 in various locations as required, including but not limited to all gas services crossing un-sheeted water main trench

6.07NG - Test Pits for Gas Facilities. (C.Y.)

100 in Various Locations as Required.

6.09NG - Trench Excavation & Backfill For Gas Mains & Services. Gas Installed by Other (C.Y.)

(For National Grid Work Only)

100 in Various Locations as Required.

Project ID: SEQNS003/HWQ1195

END OF EP-7 (1.0) PAGES

THE EP-7 PAGES CONSIST OF FIFTY-TWO(52) PAGES, INCLUDING THIS PAGE.

HAZ - PAGES

SUPPLEMENTAL DOCUMENTATION FOR USE WITH SPECIFICATIONS FOR HANDLING, TRANSPORTATION AND DISPOSAL OF NONHAZARDOUS AND POTENTIALLY HAZARDOUS CONTAMINATED MATERIALS

NOTICE

THE PAGES CONTAINED IN THIS SECTION ARE ISSUED FOR THE PURPOSE OF SPECIFYING THE REQUIREMENTS OF THE CONTRACT DOCUMENTS AND HEREBY MADE PART OF SAID CONTRACT DOCUMENTS.

PROJECT ID: SEQNS003/HWQ1195

FOR CONSTRUCTION OF ROADWAY AND CONSTRUCTION OF SANITARY, STORM SEWERS AND WATER MAINS REPLACEMENT AND APPURTENANCES IN SOUTHEAST QUEENS COLFAX MURDOCK AREA – WIDE

BOROUGH OF QUEENS CITY OF NEW YORK

SUPPLEMENTAL DOCUMENTATION FOR USE WITH SPECIFICATIONS FOR HANDLING, TRANSPORTATION, AND DISPOSAL OF POTENTIAL AND IDENTIFIED CONTAMINATED AND HAZARDOUS MATERIALS

SUPPLEMENTAL DOCUMENTATION FOR USE WITH SPECIFICATIONS FOR HANDLING, TRANSPORTATION, AND DISPOSAL OF POTENTIAL AND IDENTIFIED CONTAMINATED AND HAZARDOUS MATERIALS

FOR CONSTRUCTION OF ROADWAY AND CONSTRUCTION OF SANITARY, STORM SEWERS AND WATER MAINS REPLACEMENT AND APPURTENANCES IN SOUTHEAST QUEENS COLFAX MURDOCK AREA – WIDE

BOROUGH OF QUEENS CITY OF NEW YORK

Project ID: SEQNS003/HWQ1195

Prepared By:



September 9, 2022

These Haz-Pages are to be read in conjunction with the corresponding 8.01 sections of STANDARD HIGHWAY SPECIFICATIONS, May 16, 2022.

DDC Project No.: SEQNS003/HWQ1195 HAZ. - 1 Version Date: May 16, 2022

| ATTACHM | IENT 1: PHASE II S | SUBSURFACE CO | ORRIDOR INVEST | IGATION |
|---------|--------------------|---------------|----------------|---------|
| | | | | |
| | | | | |

- Final -

Phase II Subsurface Corridor Investigation Report

For

Construction of Storm Sewers, Sanitary Sewers, and Water Mains In Various Locations Queens, New York

DDC PROJECT NO. SEQNS003

WORK ORDER NO. 12834-LIRO-3-11624

CONTRACT REGISTRATION NO. 20151405569

Prepared for:



Office of Environmental and Geotechnical Services

B0-30 Thomson Avenue, Third Floor

Long Island City, New York 11101

Prepared by:



LiRo Engineers, Inc. 703 Lorimer Street Brooklyn, New York 11211 PROJECT NO. 15-008-0265

July 13, 2017



TABLE OF CONTENTS

| EXI | ECUTIVE SUMMARY | ES-1 |
|-----|--|-------|
| 1.0 | INTRODUCTION | 1 |
| 1.1 | SUMMARY OF PREVIOUS ENVIRONMENTAL INVESTIGATIONS | 1 |
| 1.2 | SCOPE OF WORK | 2 |
| 2.0 | CORRIDOR INFORMATION | 4 |
| 2.1 | CORRIDOR LOCATION, DESCRIPTION AND USE | 4 |
| 2.2 | DESCRIPTION OF SURROUNDING PROPERTIES | 4 |
| 2.3 | CORRIDOR AND REGIONAL TOPOGRAPHIC SETTING | 4 |
| 2.4 | CORRIDOR AND REGIONAL GEOLOGY | 4 |
| 2.5 | CORRIDOR AND REGIONAL HYDROGEOLOGY | 5 |
| 3.0 | CORRIDOR EVALUATION | 6 |
| 3.1 | SOIL QUALITY INVESTIGATION | 6 |
| 3.2 | GROUNDWATER QUALITY INVESTIGATION | 7 |
| 3.3 | LABORATORY ANALYSES | 8 |
| 3.4 | Data Evaluation | 8 |
| 4.0 | FINDINGS | 9 |
| 4.1 | Field Screening | 9 |
| 4.2 | SOIL AND GROUNDWATER LABORATORY ANALYTICAL RESULTS | 9 |
| | 4.2.1 Volatile Organic Compounds (VOCs) in Soil | 9 |
| | 4.2.2 Polycyclic Aromatic Hydrocarbons (PAHs) in Soil | 9 |
| | 4.2.3 Polychlorinated Biphenyls (PCBs) in Soil | 9 |
| | 4.2.4 Toxicity Characteristic Leaching Procedure (TCLP) Resource Conservation and Recovery Act (| RCRA) |
| | Metals in Soil | 9 |
| | 4.2.5 Waste Characterization of Soil | 9 |
| | 4.2.6 Analysis of NYCDEP Parameters in Groundwater | 10 |
| 5.0 | CONCLUSIONS AND RECOMMENDATIONS | 11 |
| 6.0 | STATEMENT OF LIMITATIONS | 12 |

DDC Project No.: SEQNS003/HWQ1195



New York City Department of Design and Construction Phase II Subsurface Corridor Investigation Report Construction of Storm Sewers, Sanitary Sewers, and Water Mains Various Locations, Queens, NY

| <u>Tables</u> | 1 | Summary of Environmental Boring Data |
|---------------|---|---|
| | 2 | Summary of TCL VOCs Detected in Soil |
| | 3 | Summary of PAHs Detected in Soil |
| | 4 | Summary of PCBs Detected in Soil |
| | 5 | Summary of Waste Characterization in Soil |
| Figures | 1 | Topographic Corridor Location Map |
| | 2 | Sample Location Plan |
| Appendices | A | Boring Location Sketches |
| | В | Geologic Boring Logs |
| | C | Laboratory Analytical Results – Included on Attached CD |
| | | |

DDC Project No.: SEQNS003/HWQ1195 HAZ. - 5 Version Date: May 16, 2022



EXECUTIVE SUMMARY

On behalf of the New York City Department of Design and Construction (DDC), LiRo Engineers, Inc. (LiRo) conducted a Phase II Subsurface Corridor Investigation (Phase II SCI) of the SEQNS003 Corridor located in the Cambria Heights and Queens Village sections of the Borough of Queens, New York (the "Corridor"). Excavation for the construction of storm sewers, sanitary sewers, and water mains is proposed along the Corridor. The proposed depth of excavation for the work is approximately 6 to 18 feet below grade (ftbg). The Phase II SCI was conducted to determine if the Corridor's environmental condition will impact proposed construction activities.

The Corridor is approximately 1.65-miles (8,734-foot) long and consists of the following street segments:

| Street Segments | Length (feet) |
|---|---------------|
| 113 th Avenue from 212 th Street to Springfield Boulevard | 1,031 |
| 113 th Avenue from Colfax Street to approximately 113 feet east of Colfax Street | 113 |
| Murdock Avenue from 210 th Street to Springfield Boulevard | 1,293 |
| 115 th Avenue from 211 th Street to Springfield Boulevard | 469 |
| Springfield Boulevard from 113 th Avenue to 115 th Avenue | 1,078 |
| Delevan Street from 113 th Avenue to Murdock Avenue | 461 |
| Nashville Boulevard from Murdock Avenue to 115 th Avenue | 944 |
| 212 th Street from Murdock Avenue to Nashville Boulevard | 559 |
| Colfax Street from 113 th Avenue to Springfield Boulevard | 1,376 |
| 211 th Street from Colfax Street to 115 th Avenue | 918 |
| 210 th Street from 113 th Avenue to Murdock Avenue | 492 |

LiRo prepared a Phase I Corridor Assessment Report (Phase I CAR) dated April 7, 2017, which presented the results of a survey conducted along the Corridor to assess the presence of potential sources of subsurface contamination within, and in the immediate vicinity of, the Corridor. The Phase I CAR identified one (1) site that had a potential "High" risk and two (2) sites that had a potential "Moderate" risk to impact the subsurface (soil and/or groundwater) of the Corridor and recommended the performance of a Phase II SCI. The objective of the Phase II SCI was to assess the presence of subsurface contamination that might impact proposed construction activities. The proposed construction activities for the Corridor include infrastructure improvements consisting of storm sewers, sanitary sewers, and water mains. The Phase II SCI consisted of the following components:

- The advancement of 18 borings to terminal depths ranging from 6 to 18 ftbg and the field screening of soil samples, including photoionization detector (PID) readings and visual and olfactory indicators of contamination (staining, odors);
- The collection of 18 soil samples which were analyzed for the following parameters: (1) United States Environmental Protection Agency (USEPA) Target Compound List (TCL) volatile organic compounds (VOCs); (2) Polycyclic Aromatic Hydrocarbons (PAHs); (3) polychlorinated biphenyls (PCBs); (4) Total Petroleum Hydrocarbon Diesel Range Organics/Gasoline Range Organics (TPHC DRO/GRO); (5) Resource Conservation and Recovery Act (RCRA) Characteristics; and, (6) Toxicity Characteristic Leaching Procedure (TCLP) RCRA Metals; and,

DDC Project No.: SEQNS003/HWQ1195 HAZ. - 6 Version Date: May 16, 2022

New York City Department of Design and Construction Phase II Subsurface Corridor Investigation Report Construction of Storm Sewers, Sanitary Sewers, and Water Mains Various Locations, Queens, NY

• The preparation of this report, which includes tables summarizing the laboratory analytical results and figures depicting boring locations, significant site features and, if applicable, contamination occurrence and distribution.

Since groundwater was not encountered during drilling, no temporary well points (TWPs) were installed. Therefore, no groundwater samples were collected.

In order to evaluate the subsurface soil quality, laboratory analytical results were compared with the regulatory standards identified in (1) New York State Department of Environmental Conservation (NYSDEC) Subpart 375-6: Remedial Program Unrestricted Use (Track 1) and Restricted Use Residential and Commercial (Track 2) Soil Cleanup Objectives (SCOs); and/or, (2) Toxicity Characteristic Regulatory Levels for Hazardous Waste published in RCRA and 6 New York Code for Rules and Regulation (NYCRR) Part 371.

The subsurface soils encountered during this Phase II SCI consisted predominantly of brown and beige fine to coarse sand with some clay and gravel from grade to 18 ftbg. Man-made material (i.e., brick), which is indicative of urban fill, was encountered within SB-16 from grade to 2 ftbg. Groundwater was not encountered within any of the on-site borings. Bedrock was not encountered during the Phase II SCI.

Field screening (i.e., PID readings and visual and olfactory indications) did not identify signs of impacted soils within the Corridor.

VOCs, including acetone and methylene chloride, were detected in six (6) of the 18 grab samples collected (SB-01, SB-02, SB-05, SB-07, SB-09, and SB-13) at concentrations below the corresponding Unrestricted Use (Track 1) SCOs and Restricted Use (Track 2) Residential and Commercial SCOs. Acetone and methylene chloride are common laboratory cross contaminants and are most likely not representative of subsurface conditions. PAHs, including benzo(a)anthracene, benzo(a)pyrene, benzo (b)fluoranthene, benzo(g,h,i)perylene, benzo(k)fluoranthene, chrysene, fluoranthene, indeno(1,2,3-cd)pyrene, phentanthrene, and/or pyrene, were detected in two (2) of the 18 composite samples collected (SB-06 and SB-16) at concentrations below the corresponding Unrestricted Use (Track 1) and Restricted Use (Track 2) Residential and Commercial SCOs. PCBs were not detected in any of the 18 composite samples collected.

Ignitability (flash point), reactivity (cyanide and sulfide), and corrosivity (pH) for the 18 samples were within the acceptable RCRA ranges. TPHC-DRO were detected at concentrations ranging from approximately 3.372 mg/kg to 17.157 mg/kg in all 18 samples collected. TPHC-GRO were detected in two (2) of the 18 samples collected at 16 mg/kg within SB-06 and 0.014 mg/kg in SB-18. There are no regulatory standards for TPHC-DRO and TPHC-GRO.

Conclusions and Recommendations

Based on the evaluation of the field screening data and the laboratory analytical results, and a comparison to applicable regulatory standards, the following conclusions are presented:

- Field screening (i.e., PID readings and visual and olfactory indications) did not identify signs of impacted soils within the Corridor;
- Laboratory analytical results did not identify significantly petroleum-impacted soils; however, TPHC (GRO/DRO) were detected in soil throughout the Corridor;

DDC Project No.: SEQNS003/HWQ1195 HAZ. - 7 Version Date: May 16, 2022



- The subsurface soil samples collected from the Corridor did not exhibit hazardous waste characteristics; and,
- Groundwater was not encountered during the Corridor subsurface investigation.

Based on the results of the field investigation and laboratory analytical results, LiRo recommends the following:

- The Contract documents should identify provisions and a contingency for managing, handling, transporting and disposing of non-hazardous, contaminated soil. The Contractor should be required to submit a Material Handling Plan to identify the specific protocol and procedures that will be employed to manage the waste in accordance with applicable regulations;
- Dust control procedures are recommended during excavation activities to minimize the creation and dispersion of fugitive airborne dust. The Contractor should implement dust control measures to minimize potential of migrating fugitive airborne contaminants released as a direct result of construction activities:
- Groundwater was not encountered during the Phase II SCI activities and, therefore, dewatering may not be required. However, should dewatering become necessary during construction activities within the Corridor, the contractor should be required to obtain New York City Department of Environmental Protection (NYCDEP) sewer discharge permit. If discharge into storm sewer or surface waters is required during dewatering, it may be done under the appropriate NYSDEC State Pollutant Discharge Elimination System (SPDES) permit. Additional sampling and laboratory analysis may be required to satisfy NYSDEC requirements prior to discharge into storm sewer or surface waters; and,
- Before beginning any excavation activity, the contractor shall submit a Corridor-specific health and safety plan (HASP) that will meet the requirements set forth by the Occupational, Safety and Health Administration (OSHA), the New York State Department of Health (NYSDOH) and any other applicable regulations. The HASP should identify the possible locations and risks associated with the potential contaminants that may be encountered, and the administrative and engineering controls that will be utilized to mitigate concerns (i.e., dust control procedures).

DDC Project No.: SEQNS003/HWQ1195 HAZ. - 8 Version Date: May 16, 2022



1.0 INTRODUCTION

On behalf of the New York City Department of Design and Construction (DDC), LiRo Engineers, Inc. (LiRo) conducted a Phase II Subsurface Corridor Investigation (Phase II SCI) of the SEQNS003 Corridor located in the Cambria Heights and Queens Village sections of the Borough of Queens, New York (the "Corridor"). Excavation for the construction of storm sewers, sanitary sewers, and water mains is proposed along the Corridor. The proposed depth of excavation for the work is approximately 6 to 18 feet below grade (ftbg). The Phase II SCI was conducted to determine if the Corridor's environmental condition will impact proposed construction activities.

The Corridor is approximately 1.65-miles (8,734-foot) long and consists of the following street segments:

| Street Segments | Length (feet) |
|---|---------------|
| 113 th Avenue from 212 th Street to Springfield Boulevard | 1,031 |
| 113 th Avenue from Colfax Street to approximately 113 feet east of Colfax Street | 113 |
| Murdock Avenue from 210 th Street to Springfield Boulevard | 1,293 |
| 115 th Avenue from 211 th Street to Springfield Boulevard | 469 |
| Springfield Boulevard from 113 th Avenue to 115 th Avenue | 1,078 |
| Delevan Street from 113 th Avenue to Murdock Avenue | 461 |
| Nashville Boulevard from Murdock Avenue to 115 th Avenue | 944 |
| 212 th Street from Murdock Avenue to Nashville Boulevard | 559 |
| Colfax Street from 113 th Avenue to Springfield Boulevard | 1,376 |
| 211 th Street from Colfax Street to 115 th Avenue | 918 |
| 210 th Street from 113 th Avenue to Murdock Avenue | 492 |

1.1 Summary of Previous Environmental Investigations

LiRo prepared a Phase I Corridor Assessment Report (Phase I CAR) dated April 7, 2017, which presented the results of a survey conducted along the Corridor to assess the presence of potential sources of subsurface contamination within, and in the immediate vicinity of the Corridor. The survey also included a review of fire insurance maps to document historical use and a limited review of the New York State databases to identify sites that are known to be contaminated.

The Phase I CAR identified one (1) site that had a Final "High" risk and two (2) sites that had a Final "Moderate" risk to potentially impact the subsurface of the Corridor and recommended advancing borings, installing temporary well points, and collecting soil and groundwater samples to assess potential impacts. A summary of the identified risk sites is as follows.

"High" Risk Site:

| No. | Facility Name | Address | Map ID |
|-----|---|--------------------------|--------|
| 1 | Currently a Vacant Commercial Plaza (formerly a | 112-45 Springfield Blvd. | H1 |
| | gas station with three [3] gas tanks) | | |

DDC Project No.: SEQNS003/HWQ1195 HAZ. - 9 Version Date: May 16, 2022



"Moderate" Risk Sites:

| No. | Facility Name | Address | Map ID |
|-----|---|---------------------------------------|--------|
| 1 | Currently and formerly Jamaica Water Supply | 112 th Rd. – Block and Lot | M1 |
| | Station No. 47 | No. 11214-11 | |
| 2 | Currently and formerly K&AW Auto Repair and St. | 112-31 Springfield Blvd. | M2 |
| | Best Jerk Spot | | |

1.2 Scope of Work

The Phase II SCI consisted of a field investigation, laboratory analyses, and the preparation of this report, which includes tables summarizing the laboratory analytical results and figures depicting boring locations, significant site features and, if applicable, contamination occurrence and distribution. Drilling activities for the field investigation were performed by Aquifer Drilling and Testing, Inc. (ADT) of Mineola, New York. Oversight of drilling activities was performed by LiRo. Laboratory analyses were provided by Chemtech of Mountainside, New Jersey, a New York State Department of Health (NYSDOH) approved laboratory (No. 11376). Field derived Quality Assurance/Quality Control (QA/QC) samples (i.e., field blanks, trip blanks, duplicates) were not collected for this project. The field investigation was conducted from May 15 through 22, 2017 and consisted of the following components:

- The advancement of 18 borings (SB-01 through SB-18) to terminal depths ranging from 6 to 18 ftbg;
- The borings were advanced using a GeoProbe direct push drill rig. Prior to direct push advancement, borings were cleared to a depth of 6 ftbg using a hand auger and/or a vacuum excavator (Vacex). Soil samples were collected using 5-foot long, 2-inch diameter Macro Core® stainless steel samplers equipped with polyvinyl chloride (PVC) liners. In addition, a Health and Safety Plan was prepared prior to commencing field work;
- Field screening, classification, and identification of soils from the ground surface to the bottom of each boring. Soil samples were visually classified in the field using the Unified Soil Classification System (USCS). Field screening consisted of visual and olfactory indicators of impacts as well as screening with a photoionization detector (PID);
- The collection of one (1) composite and one (1) grab sample from each of the 18 soil boring locations (SB-01 through SB-18). The composite samples were comprised of soil from the entire boring column. The grab samples were collected from the 6-inch interval exhibiting evidence of petroleum impacts (highest PID reading) or from the bottom 6-inch interval in each boring;
- Laboratory analysis of the composite samples for: (1) Polycyclic Aromatic Hydrocarbons (PAHs) via United States Environmental Protection Agency (USEPA) Method 8270C; (2) Polychlorinated Biphenyls (PCBs) via USEPA Method 3550B/8082; (3) Total Petroleum Hydrocarbon Diesel Range Organics/Gasoline Range Organics (TPHC DRO/GRO) via USEPA Method 8015B; (4) Resource Conservation and Recovery Act (RCRA) Characteristics via USEPA SW-846; and, (5) Toxicity Characteristic Leaching Procedure (TCLP) RCRA Metals via USEPA SW-846;
- Laboratory analysis of the grab samples for Target Compound List (TCL) volatile organic compounds (VOCs) by USEPA Method 8260B; and,

DDC Project No.: SEQNS003/HWQ1195 HAZ. - 10 Version Date: May 16, 2022



New York City Department of Design and Construction Phase II Subsurface Corridor Investigation Report Construction of Storm Sewers, Sanitary Sewers, and Water Mains Various Locations, Queens, NY

• Groundwater was not encountered during the Phase II SCI; therefore, no groundwater samples were collected.

DDC Project No.: SEQNS003/HWQ1195 HAZ. - 11 Version Date: May 16, 2022



2.0 CORRIDOR INFORMATION

2.1 Corridor Location, Description and Use

The approximately 1.65-mile (8,734-foot) long Corridor is located in the Cambria Heights and Queens Village sections of the Borough of Queens, New York. Currently, the Corridor is developed with paved roadways and existing infrastructure systems, and exhibits evidence of utilities, such as manholes, pavement scars, utility mark-outs, and valve covers throughout the roadways and sidewalk areas. Overhead utility lines are present throughout the Corridor. Property usage along the Corridor is primarily residential with the exception of some commercial operations along Springfield Boulevard. No properties of potential environmental concern were noted along the Corridor. A map of the Corridor area is presented as Figure 1.

2.2 Description of Surrounding Properties

The area surrounding the Corridor exhibits similar characteristics as the Corridor with primarily residential usage and some commercial operations, mostly along Springfield Boulevard. One (1) surrounding property of potential environmental concern was identified as K&AW Auto Repair at 112-31 Springfield Boulevard.

2.3 Corridor and Regional Topographic Setting

Based on a review of the United States Geological Survey (USGS) 7.5-Minute Quadrangle Map, Lynbrook, NY, dated 1969, the elevation of the Corridor ranges from approximately 63 feet above mean sea level (amsl) near the intersection of 113th Avenue and 212th Street to 48 feet amsl along the easterly side of the Corridor. The topography of the immediate Corridor area is gently sloping to the south toward Jamaica Bay. A copy of the topographic map is presented in Figure 1.

2.4 Corridor and Regional Geology

Based on the Geologic Map of New York State (Lower Hudson Sheet dated 1970), the Corridor is located within coastal plain deposits and specifically within the Monmouth Group, Matawan Group, and Magothy Formation. The Monmouth Group, Matawan Group, and Magothy Formation are characterized by silty clay, glauconitic sandy clay, sand, and gravel. The coastal plain deposits range in depth from 0 to 2,000 ftbg. In the Corridor area (eastern portion of Queens), the coastal plain deposit thickness is anticipated to be in the middle portion of that range.

Based on the Surficial Geologic Map of New York (Lower Hudson Sheet dated 1989), the surficial geology in the area of the Corridor is characterized by outwash sand and gravel including coarse to fine gravel with sand, proglacial fluvial deposition, well rounded and stratified, generally finer texture away from ice border. The thickness is variable from 6 to 66 feet.

The Corridor is located within the southern portion of the Wisconsin glaciation of the New York/New England region and in the Atlantic Coastal Plain Physiographic Province, which is characterized by flat to gently undulating plains of unconsolidated sedimentary deposits.

DDC Project No.: SEQNS003/HWQ1195 HAZ. - 12 Version Date: May 16, 2022

New York City Department of Design and Construction Phase II Subsurface Corridor Investigation Report Construction of Storm Sewers, Sanitary Sewers, and Water Mains Various Locations, Queens, NY

The subsurface soils encountered during this Phase II SCI consisted predominantly of brown and beige fine to coarse sand with some clay and gravel from grade to 18 ftbg. Man-made material (i.e., brick), which is indicative of urban fill, was encountered within SB-16 from grade to 2 ftbg. Bedrock was not encountered during the Phase II SCI.

2.5 Corridor and Regional Hydrogeology

The first unconfined aquifer encountered in the area of the Corridor is the upper glacial (water table) aquifer. The depth to the water table varies but generally follows topography. Closer to sea level, groundwater depths can occur 5 to 10 ftbg. Generally, groundwater flow follows topographic elevation of the area with flow migrating from higher to lower elevations. Based on the topographic mapping and Groundwater Resources of Kings and Queens Counties, Long Island, New York (dated 1999), groundwater is anticipated to be at approximately 15 to 30 ftbg and to flow south toward Jamaica Bay which is located approximately 5 miles south of the Corridor. Groundwater flow direction may also vary due to seasonal fluctuations in precipitation, local variation in subsurface lithology, underground structures, or local dewatering operations. Groundwater was not encountered within any of the 18 borings advanced along the Corridor during the Phase II SCI.

Based on the National Wetland Inventory and the New York State Department of Environmental Conservation (NYSDEC) wetland mapper, the Corridor is not located within the limits of mapped wetlands. The closest National mapped wetland is approximately 0.9 miles east of the Corridor and is identified as PUBHx. The closest NYSDEC mapped wetland is approximately 1.7 miles north of the Corridor and is identified as JA-2.

Federal Emergency Management Agency (FEMA) Flood Insurance Rate Maps (FIRM) were accessed from the FEMA website. Map panel number 3604970253F indicates that the Corridor is located in a "non-printed flood map boundary." This designation suggests that no mapped flood zones are located within the area of the Corridor.

DDC Project No.: SEQNS003/HWQ1195 HAZ. - 13 Version Date: May 16, 2022



3.0 CORRIDOR EVALUATION

LiRo provided oversight for the advancement of 18 soil borings and the collection of soil samples during the field investigation at the designated areas in the vicinity of the planned construction. The soil samples from the borings were transferred into laboratory supplied sample jars and properly labeled. The samples were stored with ice in a cooler to preserve the samples approximately at 4° Celsius prior to and during shipment. A chain-of-custody was prepared prior to sample shipment. A summary of the field observations, including the location of the sites and the details of the soil borings, is provided in Table 1.

3.1 Soil Quality Investigation

Eighteen (18) borings (SB-01 through SB-18) were advanced to terminal depths ranging from 6 to 18 ftbg using a GeoProbe direct push drill rig. Prior to direct push advancement, borings were cleared to a depth of 6 ftbg using a hand auger and/or a vacuum excavator. Soil samples were collected using 5-foot long, 2-inch diameter Macro Core® stainless steel samplers equipped with polyvinyl chloride (PVC) liners. Soil boring locations are shown on Figure 2. The designations and sampling intervals for the samples that were submitted to the laboratory are included in Table 1. Maps depicting each boring location are included in Appendix A. Boring logs are provided in Appendix B. The locations of each boring are described below:

- **SB-01** Advanced on 113th Avenue, 65 feet east of 212th Street and 3 feet south of 113th Avenue.
- **SB-02** Advanced in the vicinity of "High" risk site No. 1 and "Moderate" risk sites Nos. 1 and 2 and located on 113th Avenue, 213 feet west of Springfield Boulevard and 4 feet north of 113th Avenue.
- SB-03 Advanced on 113th Avenue, 23 feet east of Colfax Street and 2 feet north of 113th Avenue.
- **SB-04** Advanced on Delevan Street, 197 feet north of Murdock Avenue and 3 feet east of Delevan Street.
- **SB-05** Advanced in the vicinity of "High" risk site No. 1 and "Moderate" risk sites Nos. 1 and 2 and located on Murdock Ave, 123 feet east of Nashville Boulevard and 4 feet south of Murdock Avenue.
- **SB-06** Advanced on Colfax Street, 163 feet south-east of 113th Avenue and 3 feet south-west of Colfax Street.
- **SB-07** Advanced on Murdock Avenue, 96 feet west of Nashville Boulevard and 5 feet south of Murdock Avenue.
- **SB-08** Advanced on 210th Street, 196 feet south of 113th Avenue and 3 feet west of 210th Street.
- SB-09 Advanced on 212th Street, 12 feet south of Murdock Avenue and 5 feet east of 212th Street.

DDC Project No.: SEQNS003/HWQ1195 HAZ. - 14 Version Date: May 16, 2022



- **SB-10** Advanced on Nashville Boulevard, 177 feet north of Colfax Street and 4 feet west of Nashville Boulevard.
- **SB-11** Advanced on Springfield Boulevard, 327 feet north of Colfax Street and 1 foot west of Springfield Boulevard.
- SB-12 Advanced on Murdock Avenue, 73 feet east of 210th Street and 4 feet north of Murdock Avenue.
- SB-13 Advanced on Colfax Street, 24 feet south-east of Murdock Avenue and 3 feet south-west of Colfax Street.
- **SB-14** Advanced on 211th Street, 326 feet north of 115th Avenue and 2 feet west of 211th Street.
- SB-15 Advanced on Nashville Boulevard, 26 feet south of 212th Street and 3 feet west of Nashville Boulevard.
- **SB-16** Advanced on Springfield Boulevard, 67 feet south of Colfax Street and 1 foot west of Springfield Boulevard.
- **SB-17** Advanced on 115th Avenue, 22 feet west of Nashville Boulevard and 3 feet south of 115th Avenue.
- SB-18 Advanced on 115th Avenue, 4 feet west of Springfield Boulevard and 2 feet south of 115th Avenue.

Continuous soil samples were collected from each of the borings at 5-foot intervals. Upon sample retrieval, the soils were examined for visual evidence (i.e., staining, discoloration) and any olfactory indications (i.e., odors) of contamination. In addition, a PID was used to screen the soil for VOC vapors. All re-usable sampling equipment was decontaminated using a deionized water and Alconox® soap wash and then rinsed with deionized water between soil borings.

In order to identify representative conditions relative to the presence of PAHs, PCBs, TPHC-DRO/GRO, RCRA Characteristics, and TCLP RCRA metals over the entire soil column in each boring, composite soil samples were collected by mixing the soil from the entire column in a zip lock bag. Boring composite samples were collected from all 18 soil borings.

In order to identify representative conditions relative to the presence of VOCs, grab soil samples were collected from the bottom 6-inch interval in all 18 soil borings.

3.2 Groundwater Quality Investigation

Since groundwater was anticipated to be at a depth between 15 and 30 ftbg and groundwater was not encountered during drilling, no temporary well points (TWPs) were installed. Therefore, no groundwater samples were collected.

DDC Project No.: SEQNS003/HWQ1195 HAZ. - 15 Version Date: May 16, 2022

New York City Department of Design and Construction Phase II Subsurface Corridor Investigation Report Construction of Storm Sewers, Sanitary Sewers, and Water Mains Various Locations, Queens, NY

3.3 Laboratory Analyses

The soil samples were submitted to Chemtech, a NYSDOH approved laboratory (No. 11376). Field derived QA/QC samples (i.e., field blank, trip blank, duplicate) were not collected for this project. Laboratory analytical reports are included in Appendix C.

The grab soil samples were analyzed for USEPA TCL VOCs by Method 8260B. The composite soil samples were analyzed for: PAHs via USEPA Method 8270C; (2) PCBs via USEPA Method 3550B/8082; (3) TPHC DRO/GRO via USEPA Method 8015B; (4) RCRA Characteristics via USEPA SW-846; and, (5) TCLP RCRA Metals via USEPA SW-846.

3.4 Data Evaluation

In order to evaluate the subsurface soil quality, the laboratory analytical results of the grab and composite soil samples were compared with the regulatory standards identified in: (1) NYSDEC Subpart 375-6: Remedial Program Unrestricted Use (Track 1) and Restricted Use Residential and Commercial (Track 2) Soil Cleanup Objectives (SCOs); and/or, (2) Toxicity Characteristic Regulatory Levels for Hazardous Waste published in RCRA and 6 New York Code for Rules and Regulation (NYCRR) Part 371.

DDC Project No.: SEQNS003/HWQ1195 HAZ. - 16 Version Date: May 16, 2022



4.0 FINDINGS

This section discusses the analytical data and findings for the activities discussed in Section 3.0. Boring logs can be found in Appendix B. Complete analytical data reports are included in Appendix C.

4.1 Field Screening

Field screening (i.e., PID readings and visual and olfactory indications) did not identify signs of impacted soils within the Corridor. Refer to Table 1 for a summary of environmental boring data.

4.2 Soil and Groundwater Laboratory Analytical Results

4.2.1 Volatile Organic Compounds (VOCs) in Soil

VOCs were detected in six (6) of the 18 grab samples collected. Acetone and methylene chloride were detected at concentrations below the corresponding Unrestricted Use (Track 1) SCOs and Restricted Use (Track 2) Residential and Commercial SCOs in SB-01, SB-02, SB-05, SB-07, SB-09, and SB-13. Acetone and methylene chloride are common laboratory cross contaminants and are most likely not representative of subsurface conditions. Refer to Table 2 for a summary of TCL VOC detections.

4.2.2 Polycyclic Aromatic Hydrocarbons (PAHs) in Soil

PAHs were detected in two (2) of the 18 composite samples collected. One or more of following PAHs, benzo(a)anthracene, benzo(a)pyrene, benzo(b)fluoranthene, benzo(g,h,i)perylene, benzo(k)fluoranthene, chrysene, fluoranthene, indeno(1,2,3-cd)pyrene, phentanthrene, and pyrene, were detected at concentrations below the corresponding Unrestricted Use (Track 1) and Restricted Use (Track 2) Residential and Commercial SCOs in SB-06 and SB-16. Refer to Table 3 for a summary of PAH detections.

4.2.3 Polychlorinated Biphenyls (PCBs) in Soil

PCBs were not detected in any of the 18 composite samples collected. Refer to Table 4 for a summary of the PCB analysis.

4.2.4 Toxicity Characteristic Leaching Procedure (TCLP) Resource Conservation and Recovery Act (RCRA) Metals in Soil

TCLP RCRA barium was detected in all 18 composite samples collected and lead was detected in SB-06. The barium and lead concentrations were below their corresponding 6 NYCRR Part 371 and RCRA standards. Based on their consistency, most of the detected concentrations are likely attributed to background levels. Refer to Table 5 for a summary of TCLP RCRA metals detections.

4.2.5 Waste Characterization of Soil

Ignitability (flash point), reactivity (cyanide and sulfide), and corrosivity (pH) were within the acceptable RCRA ranges. TPHC-DRO were detected at concentrations ranging from approximately 3.372 mg/kg to 17.157 mg/kg in the 18 samples collected. TPHC-GRO were detected in two (2) of the 18 samples collected. TPHC-GRO were detected at 16 mg/kg within SB-06 and at 0.014 mg/kg in SB-18. There are no regulatory standards for TPHC-DRO and TPHC-GRO. Analytical results will need to be compared to

DDC Project No.: SEQNS003/HWQ1195 HAZ. - 17 Version Date: May 16, 2022

New York City Department of Design and Construction Phase II Subsurface Corridor Investigation Report Construction of Storm Sewers, Sanitary Sewers, and Water Mains Various Locations, Queens, NY

levels acceptable by the chosen receiving facility to determine appropriate waste characterization prior to off-site disposal. Refer to Table 5 for a summary of TCLP parameters, RCRA Characteristics, and TPHC DRO/GRO results.

4.2.6 Analysis of NYCDEP Parameters in Groundwater

Since groundwater was not encountered during drilling, no TWPs were installed. Therefore, no groundwater samples were collected.

DDC Project No.: SEQNS003/HWQ1195 HAZ. - 18 Version Date: May 16, 2022



5.0 CONCLUSIONS AND RECOMMENDATIONS

Based on the evaluation of the field screening data and the laboratory analytical results, and a comparison to applicable regulatory standards, the following conclusions are presented:

- Field screening (i.e., PID readings and visual and olfactory indications) did not identify signs of petroleum-impacted soils within the Corridor;
- Laboratory analytical results did not identify significantly petroleum-impacted soils; however, TPHC (GRO/DRO) were detected in soil throughout the Corridor;
- The subsurface soil samples collected from the Corridor did not exhibit hazardous waste characteristics; and,
- Since groundwater was not encountered, no groundwater samples were collected.

Based on the results of the field investigation and laboratory analytical results, LiRo recommends the following:

- The Contract documents should identify provisions and a contingency for managing, handling, transporting and disposing of non-hazardous, contaminated soil. The Contractor should be required to submit a Material Handling Plan to identify the specific protocol and procedures that will be employed to manage the waste in accordance with applicable regulations;
- Dust control procedures are recommended during excavation activities to minimize the creation and dispersion of fugitive airborne dust. The Contractor should implement dust control measures to minimize potential of migrating fugitive airborne contaminants released as a direct result of construction activities:
- Groundwater was not encountered during the Phase II SCI activities and, therefore, dewatering may not be required. However, should dewatering become necessary during construction activities within the Corridor, the contractor should be required to obtain New York City Department of Environmental Protection (NYCDEP) sewer discharge permit. If discharge into storm sewer or surface waters is required during dewatering, it may be done under the appropriate NYSDEC State Pollutant Discharge Elimination System (SPDES) permit. Additional sampling and laboratory analysis may be required to satisfy NYSDEC requirements prior to discharge into storm sewer or surface waters; and,
- Before beginning any excavation activity, the contractor shall submit a Corridor-specific health and safety plan (HASP) that will meet the requirements set forth by the Occupational, Safety and Health Administration (OSHA), the NYSDOH and any other applicable regulations. The HASP should identify the possible locations and risks associated with the potential contaminants that may be encountered, and the administrative and engineering controls that will be utilized to mitigate concerns (i.e., dust control procedures).

DDC Project No.: SEQNS003/HWQ1195 HAZ. - 19 Version Date: May 16, 2022



6.0 STATEMENT OF LIMITATIONS

The data presented and the opinions expressed in this report are qualified as stated in the attachment to this section of the report.

Report Prepared By:

Amy Hewson

Senior Environmental Analyst

Report Reviewed By:

Stephen Frank Senior Geologist

Report Reviewed By:

Robert Kreuzer Project Manager

Work Order Letter No. 12834-LIRO-3-11624

Version Date: May 16, 2022

12



STATEMENT OF LIMITATIONS

The data presented and the opinions expressed in this report are qualified as follows:

The sole purpose of the investigation and of this report is to assess the physical characteristics of the Corridor with respect to the presence or absence in the environment of oil or hazardous materials and substances as defined in the applicable state and federal environmental laws and regulations and to gather information regarding current and past environmental conditions at the Corridor.

LiRo derived the data in this report primarily from visual inspections, examination of records in the public domain, interviews with individuals with information about the Corridor, and a limited number of subsurface explorations made on the dates indicated. The passage of time, manifestation of latent conditions or occurrence of future events may require further exploration at the Corridor, analysis of the data, and reevaluation of the findings, observations, and conclusions expressed in the report.

In preparing this report, LiRo has relied upon and presumed accurate certain information (or the absence thereof) about the Corridor and adjacent properties provided by governmental officials and agencies, the Client, and others identified herein. Except as otherwise stated in the report, LiRo has not attempted to verify the accuracy or completeness of any such information.

The data reported and the findings, observations, and conclusions expressed in the report are limited by the Scope of Services, including the extent of subsurface exploration and other tests. The Scope of Services was defined by the requests of the Client, the time and budgetary constraints imposed by the Client, and the availability of access to the Corridor.

Because of the limitations stated above, the findings, observations, and conclusions expressed by LiRo in this report are not, and should not be considered, an opinion concerning the compliance of any past or present owner or operator of the Corridor with any federal, state or local law or regulation. No warranty or guarantee, whether express or implied, is made with respect to the data reported or findings, observations, and conclusions expressed in this report. Further, such data, findings, observations, and conclusions are based solely upon Corridor conditions in existence at the time of investigation.

This report has been prepared on behalf of and for the exclusive use of the Client, and is subject to and issued in connection with the Agreement and the provisions thereof.

DDC Project No.: SEQNS003/HWQ1195 HAZ. - 21 Version Date: May 16, 2022



TABLES

TABLE 1 – SUMMARY OF ENVIRONMENTAL BORING DATA TABLE 2 – SUMMARY OF TCL VOCs DETECTED IN SOIL TABLE 3 – SUMMARY OF PAHS DETECTED IN SOIL TABLE 4 – SUMMARY OF PCBs DETECTED IN SOIL TABLE 5 –SUMMARY OF WASTE CHARACTERIZATION IN SOIL

DDC Project No.: SEQNS003/HWQ1195 HAZ. - 22 Version Date: May 16, 2022

July 13, 2017



Table 1. Summary of Environmental Boring Data Phase II Subsurface Corridor Investigation

| Bo r ing
No. | S a mple I D | PI D
(ppm) | Sample
Interval
(ftbg) | Total
VOCs
(ug/kg) | Total
PAHs
(ug/kg) | Total
PCBs
(ug/kg) | TCLP
Metals/Waste
Exceedance(s)
(Yes/No) | Depth to Water
(ftbg) | Total
Depth
(ftbg) | Other Comments |
|------------------------|----------------------------|----------------------|------------------------------|--------------------------|--------------------------|--------------------------|---|--------------------------|--|---|
| SB-01 | SB-01-7.5-8 | <1 | 7.5-8 | 1 | NA | NA | NA | Not known | 8 | No PID readings or visual or olfactory evidence of impacts were |
| OB-01 | SB-01-COMP | \ 1 | 0-8 | NA | ND | ND | No | NOT KHOWH | 0 | detected. |
| SB-02 | SB-02-7.5-8 | <1 | 7.5-8 | 3 | NA | NA | NA | Not known | No PID readings or visual or olfactory evidence of impacts w | No PID readings or visual or olfactory evidence of impacts were |
| 3D-02 | SB-02-COMP | 7 | 0-8 | NA | ND | ND | No | NOT KHOWH | 0 | detected. |
| SB-03 | SB-03-12.5-13 | <1 | 12.5-13 | ND | NA | NA | NA | Not known | 13 | No PID readings or visual or olfactory evidence of impacts were |
| 3D-03 | SB-03-COMP | 7 | 0-13 | NA | ND | ND | No | NOT KHOWH | 2 | detected. |
| SB-04 | SB-04-5.5-6 | <1 | 5.5-6 | ND | NA | NA | NA | Not known | n 6 | No PID readings or visual or olfactory evidence of impacts were |
| 36-04 | SB-04-COMP | < 1 | 0-6 | NA | ND | ND | No | NOT KHOWH | O | detected. |
| SB-05 | SB-05-11.5-12 | <1 | 11.5-12 | 2 | NA | NA | NA | Not known | 12 | No PID readings or visual or olfactory evidence of impacts were |
| 3D-03 | SB-05-COMP | <u> </u> | 0-12 | NA | ND | ND | No | NOT KHOWH | 12 | detected. |
| SB-06 | SB-06-12.5-13 | <1 | 12.5-13 | ND | NA | NA | NA | Not known | 13 | No PID readings or visual or olfactory evidence of impacts were |
| 3D-00 | SB-06-COMP | <1 | 0-13 | NA | 2,890 | ND | No | NOT KHOWH | 13 | detected. |
| SB-07 | SB-07-9.5-10 | <1 | 9.5-10 | 3 | NA | NA | NA | Not known | 10 | No PID readings or visual or olfactory evidence of impacts were |
| 36-07 | SB-07-COMP | < 1 | 0-10 | NA | ND | ND | No | NOT KHOWH | | detected. |
| SB-08 | SB-08-5.5-6 | <1 | 5.5-6 | ND | NA | NA | NA | Not known 6 | 6 | No PID readings or visual or olfactory evidence of impacts were |
| 3B-06 | SB-08-COMP | < 1 | 0-6 | NA | ND | ND | No | | | detected. |
| SB-09 | SB-09-9.5-10 | <1 | 9.5-10 | 1 | NA | NA | NA | Not known | 10 | No PID readings or visual or olfactory evidence of impacts were |
| 36-09 | SB-09-COMP | < I | 0-10 | NA | ND | ND | No | Not known | | detected. |

Notes:

1. TCLP Metal(s) exceeds 6 NYCRR Part 371 and RCRA standards.

Soil samples were analyzed for Target Compound List (TCL) Volatile Organic Compounds (VOCs), Polycyclic Aromatic Hydrocarbons (PAHs), PCBs, Total Petroleum Hydrocarbon (TPHC) Diesel Range Organics/Gasoline Range Organics (TPHC DRO/GRO), Resource Conservation and Recovery Act (RCRA) Characteristics, and/or Toxicity Characteristic Leaching Procedure (TCLP) RCRA Metals.

NA = Not Analyzed/Not Applicable

ND = Non detect

ftbg = feet below grade

ppm = parts per million

ug/kg = microgram per kilogram

LiRo Engineers, Inc.

DDC CAPIS ID No.: SEQNS003

1 of 2

Work Order Letter No. 12834-LIRO-3-11624

DDC Project No.: SEQNS003/HWQ1195 HAZ. - 23 Version Date: May 16, 2022



Table 1. Summary of Environmental Boring Data Phase II Subsurface Corridor Investigation

| Bo r ing
No. | S a mple I D | PI D
(ppm) | Sample
Interval
(ftbg) | Total
VOCs
(ug/kg) | Total
PAHs
(ug/kg) | Total
PCBs
(ug/kg) | TCLP Metals/Waste Exceedance(s) (Yes/No) | Depth to Water
(ftbg) | Total
Depth
(ftbg) | Other Comments |
|------------------------|----------------------------|----------------------|------------------------------|--------------------------|--------------------------|--------------------------|--|--------------------------|--------------------------|--|
| SB-10 | SB-10-12.5-13 | <1 | 12.5-13 | ND | NA | NA | NA
Na | Not known | 13 | No PID readings or visual or olfactory evidence of impacts were |
| | SB-10-COMP
SB-11-5.5-6 | | 0-13
5.5-6 | NA
ND | ND
NA | ND
NA | No
NA | | | detected. No PID readings or visual or olfactory evidence of impacts were |
| SB-11 | SB-11-COMP | <1 | 0-6 | NA | ND | ND | No | Not known | 6 | detected. |
| SB-12 | SB-12-11.5-12 | <1 | 11.5-12 | ND | NA | NA | NA | Not known | 12 | No PID readings or visual or olfactory evidence of impacts were |
| OD 12 | SB-12-COMP | ` ' | 0-12 | NA | ND | ND | No | 140t KHOWH | 12 | detected. |
| SB-13 | SB-13-12.5-13 | <1 | 12.5-13 | 12 | NA | NA | NA | Not known | 13 | No PID readings or visual or olfactory evidence of impacts were |
| 05 10 | SB-13-COMP | ` ' | 0-13 | NA | ND | ND | No | 140t KHOWH | - | detected. |
| SB-14 | SB-14-12.5-13 | <1 | 12.5-13 | ND | NA | NA | NA | Not known | 13 | No PID readings or visual or olfactory evidence of impacts were |
| 0B-14 | SB-14-COMP | 7 | 0-13 | NA | ND | ND | No | NOT KHOWH | 2 | detected. |
| SB-15 | SB-15-13.5-14 | <1 | 13.5-14 | ND | NA | NA | NA | Not known | 14 | No PID readings or visual or olfactory evidence of impacts were |
| 0B-10 | SB-15-COMP | 7 | 0-14 | NA | ND | ND | No | NOT KHOWH | 7 | detected. |
| SB-16 | SB-16-12.5-13 | <1 | 12.5-13 | ND | NA | NA | NA | Not known | 13 | No PID readings or visual or olfactory evidence of impacts were |
| 0B-10 | SB-16-COMP | 7 | 0-13 | NA | 75 | ND | No | NOT KHOWH | 2 | detected. |
| SB-17 | SB-17-17.5-18 | <1 | 17.5-18 | ND | NA | NA | NA | Not known | 18 | No PID readings or visual or olfactory evidence of impacts were |
| 3D-17 | SB-17-COMP | 7 | 0-18 | NA | ND | ND | No | NOT KHOWH | 10 | detected. |
| SB-18 | SB-18-17.5-18 | <1 | 17.5-18 | ND | NA | NA | NA | Not known | 18 | No PID readings or visual or olfactory evidence of impacts were |
| 20-10 | SB-18-COMP | \1 | 0-18 | NA | ND | ND | No | NOT KHOWH | 10 | detected. |

Notes:

1. TCLP Metal(s) exceeds 6 NYCRR Part 371 and RCRA standards.

Soil samples were analyzed for Target Compound List (TCL) Volatile Organic Compounds (VOCs), Polycyclic Aromatic Hydrocarbons (PAHs), PCBs, Total Petroleum Hydrocarbon (TPHC) Diesel Range Organics/Gasoline Range Organics (TPHC DRO/GRO), Resource Conservation and Recovery Act (RCRA) Characteristics, and/or Toxicity Characteristic Leaching Procedure (TCLP) RCRA Metals.

NA = Not Analyzed/Not Applicable

ND = Non detect

ftbg = feet below grade

ppm = parts per million

ug/kg = microgram per kilogram

LiRo Engineers, Inc.

DDC CAPIS ID No.: SEQNS003

2 of 2

Work Order Letter No. 12834-LIRO-3-11624

DDC Project No.: SEQNS003/HWQ1195 HAZ. - 24 Version Date: May 16, 2022



Table 2. Summary of Target Compound List (TCL) Volatile Organic Compounds (VOCs) Detected in Soil

| | Part 375-6.8 (a)
Unrestricted Use | Part 375-6.8 (b) Restricted Use (Track | Part 375-6.8 (b)
Restricted Use (Track | | | | | | | | | | | |
|--------------------|--------------------------------------|--|---|--------------------|--------------------|--------------------------|--------------------|--------------------------|--------------------|--------------------|--|--|--|--|
| TCL VOC | (Tra ck 1) | 2) Residential Soil | 2) Commercial Soil | SB-01-7.5-8 | SB-02-7.5-8 | SB-03-1 2 .5-13.0 | SB-04-5.5-6.0 | SB-05-11.5-1 2 .0 | SB-06-12.5-13.0 | SB-07-9.5-10.0 | | | | |
| | Soil Cle a nup | Cleanup Objectives | Cleanup Objectives | 5/18/ 2 017 | 5/18/ 2 017 | 5/19/ 2 017 | 5/15/ 2 017 | 5/18/ 2 017 | 5/19/ 2 017 | 5/18/ 2 017 | | | | |
| | Objectives (SCOs) | (SCOs) | (SCOs) | 7.5-8 | 7.5-8 | 1 2 .5-13.0 | 5.5-6.0 | 11.5-1 2 .0 | 1 2 .5-13.0 | 9.5-10.0 | | | | |
| Acetone | 50 | 100,000 | 500,000 | ND | ND | ND | ND | ND | ND | ND | | | | |
| Methylene chloride | 50 | 51,000 | 500,000 | 1.1 J | 2.5 J | ND | ND | 1.5 J | ND | 3 J | | | | |
| Total VOCs | NS | NS | NS | 1 | 3 | ND | ND | 2 | ND | 3 | | | | |

Notes:

All concentrations are reported in parts per billion (ppb or ug/kg)

ftbg = feet below grade

NS = No Standard

ND = Compound not detected above method detection limit (see attached lab report for mdl's)

J = Estimated value

SCOs = Soil Cleanup Objectives as per the NYSDEC Regulations 6 NYCRR Subpart 375-6

Remedial Program Soil Cleanup Objectives (December 14, 2006).

DDC Project No.: SEQNS003/HWQ1195 HAZ. - 25 Version Date: May 16, 2022



Table 2. Summary of Target Compound List (TCL) Volatile Organic Compounds (VOCs) Detected in Soil

| | Part 375-6.8 (a)
Unrestricted Use | nrestricted Use Restricted Use (Track Re | | | Sa | mple I D , Dat e Col | lect, and Depti | h (ftbg) | |
|--------------------|--------------------------------------|--|--------------------|--------------------|--------------------|------------------------------------|--------------------|-----------------------------------|--------------------------|
| TCL VOC | (Tra ck 1) | 2) Residential Soil | 2) Commercial Soil | SB-08-5.5-6.0 | SB-09-9.5-10.0 | SB-10-12.5-13.0 | SB-11-5.5-6.0 | SB-1 2 -11.5-1 2 .0 | SB-13-1 2 .5-13.0 |
| | Soil Cle a nup | Cleanup Objectives | Cleanup Objectives | 5/15/ 2 017 | 5/18/ 2 017 | 5/ 22/2 017 | 5/15/ 2 017 | 5/19/ 2 017 | 5/18/ 2 017 |
| | Objectives (SCOs) | (SCOs) | (SCOs) | 5.5-6.0 | 9.5-10.0 | 1 2 .5-13.0 | 5.5-6.0 | 11.5-1 2 .0 | 1 2 .5-13.0 |
| Acetone | 50 | 100,000 | 500,000 | ND | ND | ND | ND | ND | 10.4 J |
| Methylene chloride | 50 | 51,000 | 500,000 | ND | 1.4 J | ND | ND | ND | 1.2 J |
| Total VOCs | NS | NS | NS | ND | 1 | ND | ND | ND | 12 |

Notes:

All concentrations are reported in parts per billion (ppb or ug/kg)

ftbg = feet below grade

NS = No Standard

ND = Compound not detected above method detection limit (see attached lab report for mdl's)

J = Estimated value

SCOs = Soil Cleanup Objectives as per the NYSDEC Regulations 6 NYCRR Subpart 375-6

Remedial Program Soil Cleanup Objectives (December 14, 2006).

 LiRo Engineers, Inc.
 July 13, 2017

 DDC CAPIS ID No.: SEQNS003
 2 of 3

 Work Order Letter No. 12834-LIRO-3-11624

DDC Project No.: SEQNS003/HWQ1195 HAZ. - 26 Version Date: May 16, 2022



Table 2. Summary of Target Compound List (TCL) Volatile Organic Compounds (VOCs) Detected in Soil

| | Part 375-6.8 (a)
Unrestricted Use | Part 375-6.8 (b)
Restricted Use (Track | Part 375-6.8 (b)
Restricted Use (Track | | Sample ID, I | Date Collect, and | Depth (ftbg) | |
|--------------------|--------------------------------------|---|---|-----------------------------------|--------------------------|--------------------|--------------------|--------------------|
| TCL VOC | (Tra ck 1) | 2) Residential Soil | 2) Commercial Soil | SB-1 4 -1 2 .5-13.0 | SB-15-13.5-1 4 .0 | SB-16-12.5-13.0 | SB-17-17.5-18.0 | SB-18-17.5-18.0 |
| | Soil Cle a nup | Cleanup Objectives | Cleanup Objectives | 5/19/ 2 017 | 5/22/2017 | 5/ 22/2 017 | 5/19/ 2 017 | 5/ 22/2 017 |
| | Objectives (SCOs) | (SCOs) | (SCOs) | 1 2 .5-13.0 | 13.5-1 4 .0 | 1 2 .5-13.0 | 17.5-18.0 | 17.5-18.0 |
| Acetone | 50 | 100,000 | 500,000 | ND | ND | ND | ND | ND |
| Methylene chloride | 50 | 51,000 | 500,000 | ND | ND | ND | ND | ND |
| Total VOCs | NS | NS | NS | ND | ND | ND | ND | ND |

Notes:

All concentrations are reported in parts per billion (ppb or ug/kg)

ftbg = feet below grade

NS = No Standard

ND = Compound not detected above method detection limit (see attached lab report for mdl's)

J = Estimated value

SCOs = Soil Cleanup Objectives as per the NYSDEC Regulations 6 NYCRR Subpart 375-6

Remedial Program Soil Cleanup Objectives (December 14, 2006).

 LiRo Engineers, Inc.
 July 13, 2017

 DDC CAPIS ID No.: SEQNS003
 3 of 3

 Work Order Letter No. 12834-LIRO-3-11624

DDC Project No.: SEQNS003/HWQ1195 HAZ. - 27 Version Date: May 16, 2022



Table 3. Summary of Polycyclic Aromatic Hydrocarbons (PAHs) Detected in Soil

| | Part 375-6.8 (a)
Unrestricted Use | Part 375-6.8 (b) Restricted Use (Track | Part 375-6.8 (b) Restricted Use (Track | Sample ID, Date Collect, and Depth (ftbg) | | | | | | | | |
|------------------------|--------------------------------------|--|--|---|--------------------|--------------------|--------------------|--------------------|--------------------|---------------------|--|--|
| PA H s | (Tra ck 1) | 2) Residential Soil | 2) Commercial Soil | SB-01-COMP | SB-02-COMP | SB-03-COMP | SB-04-COMP | SB-05-COMP | SB-06-COMP | SB-07-CO M P | | |
| | Soil Cle a nup | Cleanup Objectives | Cleanup Objectives | 5/18/ 2 017 | 5/18/ 2 017 | 5/19/ 2 017 | 5/15/ 2 017 | 5/18/ 2 017 | 5/19/ 2 017 | 5/18/ 2 017 | | |
| | Objectives (SCOs) | (SCOs) | (SCOs) | 0-8 | 0-8 | 0-13 | 0-6 | 0-1 2 | 0-13 | 0-10 | | |
| Benzo(a)anthracene | 1,000 | 1,000 | 5,600 | ND | ND | ND | ND | ND | 270 J | ND | | |
| Benzo(a)pyrene | 1,000 | 1,000 | 1,000 | ND | ND | ND | ND | ND | 290 J | ND | | |
| Benzo(b)fluoranthene | 1,000 | 1,000 | 5,600 | ND | ND | ND | ND | ND | 390 | ND | | |
| Benzo(g,h,i)perylene | 100,000 | 100,000 | 500,000 | ND | ND | ND | ND | ND | 180 J | ND | | |
| Benzo(k)fluoranthene | 800 | 1,000 | 56,000 | ND | ND | ND | ND | ND | 150 J | ND | | |
| Chrysene | 1,000 | 1,000 | 56,000 | ND | ND | ND | ND | ND | 310 J | ND | | |
| Flouranthene | 100,000 | 100,000 | 500,000 | ND | ND | ND | ND | ND | 510 | ND | | |
| Indeno(1,2,3-cd)pyrene | 500 | 500 | 5,600 | ND | ND | ND | ND | ND | 110 J | ND | | |
| Phenanthrene | 100,000 | 100,000 | 6,700 | ND | ND | ND | ND | ND | 230 J | ND | | |
| Pyrene | 100,000 | 100,000 | 500,000 | ND | ND | ND | ND | ND | 450 | ND | | |
| Total PAHs | NS | NS | NS | ND | ND | ND | ND | ND | 2,890 | ND | | |

All concentrations are reported in parts per billion (ppb or ug/kg)

ftbg = feet below grade

ND = Compound not detected above method detection limit (see attached lab report for mdl's)

NS = No Standard

J = Estimated value

SCOs = Soil Cleanup Objectives as per the NYSDEC Regulations 6 NYCRR Subpart 375-6 Remedial

Program Soil Cleanup Objectives (December 14, 2006).

LiRo Engineers, Inc.

DDC CAPIS ID No.: SEQNS003

1 of 3

Work Order Letter No. 12834-LIRO-3-11624



Table 3. Summary of Polycyclic Aromatic Hydrocarbons (PAHs) Detected in Soil

| | Part 375-6.8 (a)
Unrestricted Use | Part 375-6.8 (b) Restricted Use (Track | Part 375-6.8 (b) Restricted Use (Track | Sample ID, Date Collect, and Depth (ftbg) | | | | | | | | | |
|------------------------|--------------------------------------|--|--|---|---------------------|---------------------|---------------------|------------------------------|---------------------|--------------------|--|--|--|
| PA H s | (Tra ck 1) | 2) Residential Soil | 2) Commercial Soil | SB-08-CO M P | SB-09-CO M P | SB-10-CO M P | SB-11-CO M P | SB-1 2 -CO M P | SB-13-CO M P | SB-14-COMP | | | |
| | Soil Cle a nup | Cle a nup Objec t ives | Cle a nup Objec t ives | 5/15/ 2 017 | 5/18 2 017 | 5/ 22/2 017 | 5/15/ 2 017 | 5/19/ 2 017 | 5/18/ 2 017 | 5/19/ 2 017 | | | |
| | Objectives (SCOs) | (SCOs) | (SCOs) | 0-6 | 0-10 | 0-13 | 0-6 | 0-1 2 | 0-13 | 0-13 | | | |
| Benzo(a)anthracene | 1,000 | 1,000 | 5,600 | ND | ND | ND | ND | ND | ND | ND | | | |
| Benzo(a)pyrene | 1,000 | 1,000 | 1,000 | ND | ND | ND | ND | ND | ND | ND | | | |
| Benzo(b)fluoranthene | 1,000 | 1,000 | 5,600 | ND | ND | ND | ND | ND | ND | ND | | | |
| Benzo(g,h,i)perylene | 100,000 | 100,000 | 500,000 | ND | ND | ND | ND | ND | ND | ND | | | |
| Benzo(k)fluoranthene | 800 | 1,000 | 56,000 | ND | ND | ND | ND | ND | ND | ND | | | |
| Chrysene | 1,000 | 1,000 | 56,000 | ND | ND | ND | ND | ND | ND | ND | | | |
| Flouranthene | 100,000 | 100,000 | 500,000 | ND | ND | ND | ND | ND | ND | ND | | | |
| Indeno(1,2,3-cd)pyrene | 500 | 500 | 5,600 | ND | ND | ND | ND | ND | ND | ND | | | |
| Phenanthrene | 100,000 | 100,000 | 6,700 | ND | ND | ND | ND | ND | ND | ND | | | |
| Pyrene | 100,000 | 100,000 | 500,000 | ND | ND | ND | ND | ND | ND | ND | | | |
| Total PAHs | NS | NS | NS | ND | ND | ND | ND | ND | ND | ND | | | |

All concentrations are reported in parts per billion (ppb or ug/kg)

ftbg = feet below grade

ND = Compound not detected above method detection limit (see attached lab report for mdl's)

NS = No Standard

J = Estimated value

SCOs = Soil Cleanup Objectives as per the NYSDEC Regulations 6 NYCRR Subpart 375-6 Remedial

Program Soil Cleanup Objectives (December 14, 2006).

LiRo Engineers, Inc.

DDC CAPIS ID No.: SEQNS003

University 2 of 3

University 3, 2017

Work Order Letter No. 12834-LIRO-3-11624



Table 3. Summary of Polycyclic Aromatic Hydrocarbons (PAHs) Detected in Soil

| | Part 375-6.8 (a)
Unrestricted Use | Part 375-6.8 (b) Restricted Use (Track | Part 375-6.8 (b)
Restricted Use (Track | Sample ID, Date Collect, and Depth (ftbg) | | | | | |
|------------------------|--------------------------------------|--|---|---|--------------------|---------------------|--------------------|--|--|
| PA H s | (Tra ck 1) | 2) Residential Soil | Commercial Soil | SB-15-COMP | SB-16-COMP | SB-17-CO M P | SB-18-COMP | | |
| | Soil Cle a nup | Cleanup Objectives | Cleanup Objectives | 5/ 22/2 017 | 5/ 22/2 017 | 5/19/ 2 017 | 5/ 22/2 017 | | |
| | Objectives (SCOs) | (SCOs) | (SCOs) | 0-14 | 0-13 | 0-18 | 0-18 | | |
| Benzo(a)anthracene | 1,000 | 1,000 | 5,600 | ND | ND | ND | ND | | |
| Benzo(a)pyrene | 1,000 | 1,000 | 1,000 | ND | ND | ND | ND | | |
| Benzo(b)fluoranthene | 1,000 | 1,000 | 5,600 | ND | ND | ND | ND | | |
| Benzo(g,h,i)perylene | 100,000 | 100,000 | 500,000 | ND | ND | ND | ND | | |
| Benzo(k)fluoranthene | 800 | 1,000 | 56,000 | ND | ND | ND | ND | | |
| Chrysene | 1,000 | 1,000 | 56,000 | ND | ND | ND | ND | | |
| Flouranthene | 100,000 | 100,000 | 500,000 | ND | ND | ND | ND | | |
| Indeno(1,2,3-cd)pyrene | 500 | 500 | 5,600 | ND | ND | ND | ND | | |
| Phenanthrene | 100,000 | 100,000 | 6,700 | ND | ND | ND | ND | | |
| Pyrene | 100,000 | 100,000 | 500,000 | ND | 74.6 J | ND | ND | | |
| Total PAHs | NS | NS | NS | ND | 75 | ND | ND | | |

All concentrations are reported in parts per billion (ppb or ug/kg)

ftbg = feet below grade

ND = Compound not detected above method detection limit (see attached lab report for mdl's)

NS = No Standard

J = Estimated value

SCOs = Soil Cleanup Objectives as per the NYSDEC Regulations 6 NYCRR Subpart 375-6 Remedial

Program Soil Cleanup Objectives (December 14, 2006).

LiRo Engineers, Inc.

DDC CAPIS ID No.: SEQNS003

3 of 3

Work Order Letter No. 12834-LIRO-3-11624

DDC Project No.: SEQNS003/HWQ1195 HAZ. - 30 Version Date: May 16, 2022



NYCDDC
Phase II SCI Report
Construction of Storm Sewers, Sanitary Sewers, Water Mains
Various Locations, Queens, NY

Table 4. Summary of Polychlorinated Biphenyls (PCBs) Detected in Soil

| | | Part 375-6.8 (a)
Unrestricted Use (Track | Part 375-6.8 (b)
Restricted Use (Track 2) | Part 375-6.8 (b)
Restricted Use (Track 2) | | | S a mpl | e I D , Dat e Coll | ect, and Depth | (f t bg) | | |
|---|------------|---|--|--|--------------------|--------------------|--------------------|----------------------------------|--------------------|--------------------|--------------------|--------------------|
| | PCBs | 1) | Residential Soil Cleanup | Comme r ci a l Soil | SB-01-COMP | SB-02-COMP | SB-03-COMP | SB-04-COMP | SB-05-COMP | SB-06-COMP | SB-07-COMP | SB-08-COMP |
| | | Soil Cleanup Objectives | Objectives (SCOs) | Cle a nup Objec t ives | 5/18/ 2 017 | 5/18/ 2 017 | 5/19/ 2 017 | 5/15/ 2 017 | 5/18/ 2 017 | 5/19/ 2 017 | 5/18/ 2 017 | 5/15/ 2 017 |
| | | (SCOs) | Objectives (SCOs) | (SCOs) | 0-8 | 0-8 | 0-13 | 0-6 | 0-1 2 | 0-13 | 0-10 | 0-6 |
| ĺ | Total PCBs | 100 | 1,000 | 1,000 | ND | ND | ND | ND | ND | ND | ND | ND |

Notes:

All concentrations are reported in parts per billion (ppb or ug/kg)

ftbg = feet below grade

ND = Compound not detected above method detection limit (see attached lab report for mdl's)

NS = No Standard

 ${\tt SCOs = Soil\ Cleanup\ Objectives\ as\ per\ the\ NYSDEC\ Regulations\ 6\ NYCRR\ Subpart\ 375-6}$

Remedial Program Soil Cleanup Objectives (December 14, 2006).

 LiRo Engineers, Inc.
 July 13, 2017

 DDC CAPIS ID No.: SEQNS003
 1 of 3
 Work Order Letter No. 12834-LIRO-3-11624

DDC Project No.: SEQNS003/HWQ1195 HAZ. - 31 Version Date: May 16, 2022



NYCDDC
Phase II SCI Report
Construction of Storm Sewers, Sanitary Sewers, Water Mains
Various Locations, Queens, NY

Table 4. Summary of Polychlorinated Biphenyls (PCBs) Detected in Soil

| | Part 375-6.8 (a)
Unrestricted Use (Track | Part 375-6.8 (b)
Restricted Use (Track 2) | Part 375-6.8 (b)
Restricted Use (Track 2) | | | S a mpl | e I D , Dat e Coll | ect, and Depth | (f t bg) | | |
|------------|---|--|--|---------------------|-----------------------------|---------------------|----------------------------------|---------------------|--------------------|-----------------------------|---------------------|
| . 020 | • / | Residential Soil Cleanun | 00 | SB-09-CO M P | SB-10-CO M P | SB-11-CO M P | SB-12-COMP | SB-13-CO M P | SB-14-COMP | SB-15-CO M P | SB-16-CO M P |
| | Soil Cleanup Objectives | Objectives (SCOs) | Cle a nup Objec t ives | 5/18 2 017 | 5/ 22 / 2 017 | 5/15/ 2 017 | 5/19/ 2 017 | 5/18/ 2 017 | 5/19/ 2 017 | 5/ 22 / 2 017 | 5/ 22/2 017 |
| | (SCOs) | Objectives (SCOs) | (SCOs) | 0-10 | 0-13 | 0-6 | 0-1 2 | 0-13 | 0-13 | 0-14 | 0-13 |
| Total PCBs | 100 | 1,000 | 1,000 | ND | ND | ND | ND | ND | ND | ND | ND |

Notes:

All concentrations are reported in parts per billion (ppb or ug/kg)

ftbg = feet below grade

ND = Compound not detected above method detection limit (see attached lab report for mdl's)

NS = No Standard

 ${\tt SCOs = Soil\ Cleanup\ Objectives\ as\ per\ the\ NYSDEC\ Regulations\ 6\ NYCRR\ Subpart\ 375-6}$

Remedial Program Soil Cleanup Objectives (December 14, 2006).

 LiRo Engineers, Inc.
 July 13, 2017

 DDC CAPIS ID No.: SEQNS003
 2 of 3
 Work Order Letter No. 12834-LIRO-3-11624



Table 4. Summary of Polychlorinated Biphenyls (PCBs)

Detected in Soil

| | Part 375-6.8 (a)
Unrestricted Use (Track | Part 375-6.8 (b) Restricted Use (Track 2) | Part 375-6.8 (b)
Restricted Use (Track 2) | | Date Collect,
th (ftbg) |
|------------|---|---|--|---|---|
| PCBs | | Residential Soil Cleanup | | SB-17-CO M P
5/19/ 2 017 | SB-18-CO M P
5/ 22/2 017 |
| | (SCOs) | Objectives (SCOs) | (SCOs) | 0-18 | 0-18 |
| Total PCBs | 100 | 1,000 | 1,000 | ND | ND |

All concentrations are reported in parts per billion (ppb or ug/kg)

ftbg = feet below grade

ND = Compound not detected above method detection limit (see attached lab report for mdl's)

NS = No Standard

SCOs = Soil Cleanup Objectives as per the NYSDEC Regulations 6 NYCRR Subpart 375-6

Remedial Program Soil Cleanup Objectives (December 14, 2006).

 LiRo Engineers, Inc.
 July 13, 2017

 DDC CAPIS ID No.: SEQNS003
 3 of 3

 Work Order Letter No. 12834-LIRO-3-11624

DDC Project No.: SEQNS003/HWQ1195 HAZ. - 33 Version Date: May 16, 2022



Table 5. Summary of Waste Characterization in Soil

| | 6 N YCRR P art 371 a n d | Sample ID, Date Collect | | | | | | | | | | |
|---------------------------------------|--|-------------------------|--------------------|--------------------|--------------------|--------------------|--------------------|---------------------|--------------------|---------------------|--|--|
| P ara me t er | RCRA | SB-01-COMP | SB-02-COMP | SB-03-COMP | SB-04-COMP | SB-05-COMP | SB-06-COMP | SB-07-CO M P | SB-08-COMP | SB-09-CO M P | | |
| | | 5/18/ 2 017 | 5/18/ 2 017 | 5/19/ 2 017 | 5/15/ 2 017 | 5/18/ 2 017 | 5/19/ 2 017 | 5/18/ 2 017 | 5/15/ 2 017 | 5/18 2 017 | | |
| | | 0-8 | 0-8 | 0-13 | 0-6 | 0-1 2 | 0-13 | 0-10 | 0-6 | 0-10 | | |
| METALs ¹ | ug/L | | | | | | | | | | | |
| Arsenic | 5,000 | ND | ND | ND | ND | ND | ND | ND | ND | ND | | |
| Barium | 100,000 | 869 | 913 | 789 | 920 | 719 | 942 | 927 | 935 | 802 | | |
| Cadmium | 1,000 | ND | ND | ND | ND | ND | ND | ND | ND | ND | | |
| Chromium | 5,000 | ND | ND | ND | ND | ND | ND | ND | ND | ND | | |
| Lead | 5,000 | ND | ND | ND | ND | ND | 51.8 J | ND | ND | ND | | |
| Mercury | 200 | ND | ND | ND | ND | ND | ND | ND | ND | ND | | |
| Selenium | 1,000 | ND | ND | ND | ND | ND | ND | ND | ND | ND | | |
| Silver | 5,000 | ND | ND | ND | ND | ND | ND | ND | ND | ND | | |
| RCRA PARAMETERS (units) | | | | | | | | | | | | |
| Reactivity Sulfide (mg/kg) | 500 | ND | 15.9 | 30.2 | 11.1 | ND | 34.9 | 23.8 | 28.6 | 22.3 | | |
| Reactivity Cyanide (mg/kg) | 250 | ND | ND | ND | ND | ND | ND | ND | ND | ND | | |
| pH (SU) | 2-12.5 | 7.62 | 5.92 | 7.05 | 6.33 | 7.68 | 7.72 | 5.73 | 6.83 | 7.04 | | |
| Ignitability | >140 °F | No | No | No | No | No | No | No | No | No | | |
| TPHC Diesel Range Organics (mg/kg) | NS | 5.054 | 4.063 | 5.64 | 3.372 | 4.859 | 17.157 | 4.871 | 4.941 | 5.512 | | |
| TPHC Gasoiline Range Organics (mg/kg) | NS | ND | ND | ND | ND | ND | 16 J | ND | ND | ND | | |

ftbg = feet below grade

NS = No Standard

ND = Compound not detected above method detection limit (see attached

lab report for mdl's)

SU = Standard unit

J = Estimated value

mg/Kg = milligram per kilogram

ug/L = microgram per liter

1 = TCLP RCRA Metals

LiRo Engineers, Inc.

DDC CAPIS ID No.: SEQNS003

1 of 2

Work Order Letter No. 12834-LIRO-3-11624

DDC Project No.: SEQNS003/HWQ1195 HAZ. - 34 Version Date: May 16, 2022



Table 5. Summary of Waste Characterization in Soil

| | 6 N Y C RR Part 371 and | | Sample ID, Date Collect | | | | | | | | | | |
|---------------------------------------|---------------------------------------|--------------------|-------------------------|------------------------------|---------------------|------------------------------|--------------------|--------------------|---------------------|---------------------|--|--|--|
| P ara me t er | RCRA | SB-10-COMP | SB-11-CO M P | SB-1 2 -CO M P | SB-13-CO M P | SB-1 4 -CO M P | SB-15-COMP | SB-16-COMP | SB-17-CO M P | SB-18-CO M P | | | |
| | | 5/ 22/2 017 | 5/15/ 2 017 | 5/19/ 2 017 | 5/18/ 2 017 | 5/19/ 2 017 | 5/ 22/2 017 | 5/ 22/2 017 | 5/19/ 2 017 | 5/ 22/2 017 | | | |
| | | 0-13 | 0-6 | 0-1 2 | 0-13 | 0-13 | 0-1 4 | 0-13 | 0-18 | 0-18 | | | |
| METALs ¹ | ug/L | | | | | | | | | | | | |
| Arsenic | 5,000 | ND | ND | ND | ND | ND | ND | ND | ND | ND | | | |
| Barium | 100,000 | 928 | 1,080 | 1,230 | 919 | 906 | 861 | 838 | 890 | 1,160 | | | |
| Cadmium | 1,000 | ND | ND | ND | ND | ND | ND | ND | ND | ND | | | |
| Chromium | 5,000 | ND | ND | ND | ND | ND | ND | ND | ND | ND | | | |
| Lead | 5,000 | ND | ND | ND | ND | ND | ND | ND | ND | ND | | | |
| Mercury | 200 | ND | ND | ND | ND | ND | ND | ND | ND | ND | | | |
| Selenium | 1,000 | ND | ND | ND | ND | ND | ND | ND | ND | ND | | | |
| Silver | 5,000 | ND | ND | ND | ND | ND | ND | ND | ND | ND | | | |
| RCRA PARAMETERS (units) | | | | | | | | | | | | | |
| Reactivity Sulfide (mg/kg) | 500 | ND | 41.2 | 38.2 | 22.2 | 33.3 | ND | 17.4 | 42.9 | 12.7 | | | |
| Reactivity Cyanide (mg/kg) | 250 | ND | ND | ND | ND | ND | ND | ND | ND | ND | | | |
| pH (SU) | 2-12.5 | 7.24 | 8.17 | 7.58 | 6.95 | 8.3 | 7.27 | 6.67 | 7.01 | 7.03 | | | |
| Ignitability | >140 °F | No | No | No | No | No | No | No | No | No | | | |
| TPHC Diesel Range Organics (mg/kg) | NS | 5.32 | 7.104 | 6.115 | 4.377 | 4.976 | 5.296 | 8.941 | 4.427 | 6.18 | | | |
| TPHC Gasoiline Range Organics (mg/kg) | NS | ND | ND | ND | ND | ND | ND | ND | ND | 0.014 J | | | |

ftbg = feet below grade

NS = No Standard

ND = Compound not detected above method detection limit (see attached

lab report for mdl's)

SU = Standard unit

J = Estimated value

mg/Kg = milligram per kilogram

ug/L = microgram per liter

1 = TCLP RCRA Metals

 LiRo Engineers, Inc.
 July 13, 2017

 DDC CAPIS ID No.: SEQNS003
 2 of 2

 Work Order Letter No. 12834-LIRO-3-11624

DDC Project No.: SEQNS003/HWQ1195 HAZ. - 35 Version Date: May 16, 2022



FIGURE 1 – TOPOGRAPHIC CORRIDOR LOCATION MAP

July 13, 2017

DDC Project No.: SEQNS003/HWQ1195 HAZ. - 36 Version Date: May 16, 2022

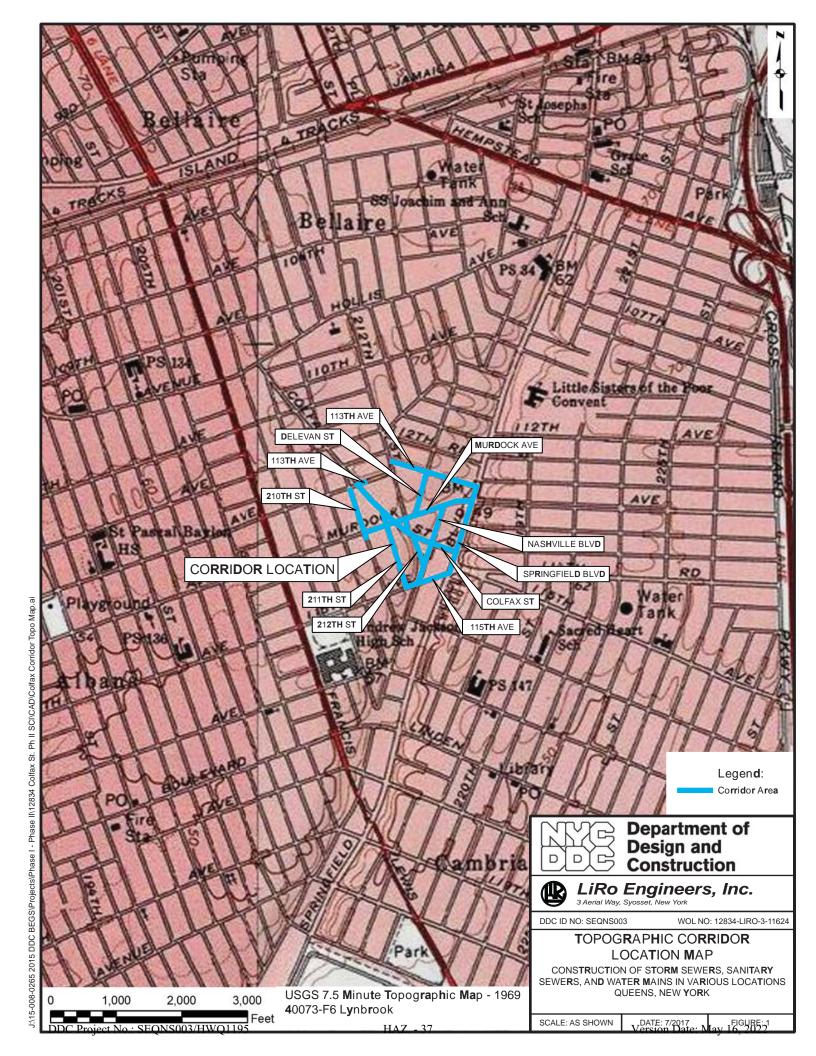
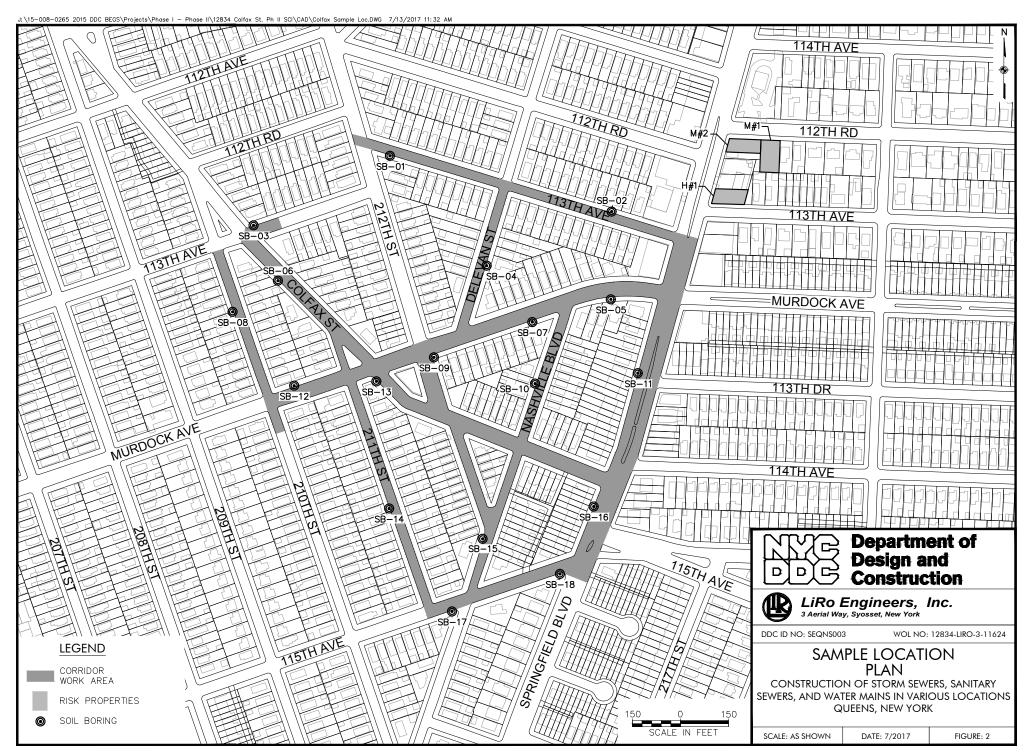




FIGURE 2 – SAMPLE LOCATION PLAN

July 13, 2017

DDC Project No.: SEQNS003/HWQ1195 HAZ. - 38 Version Date: May 16, 2022

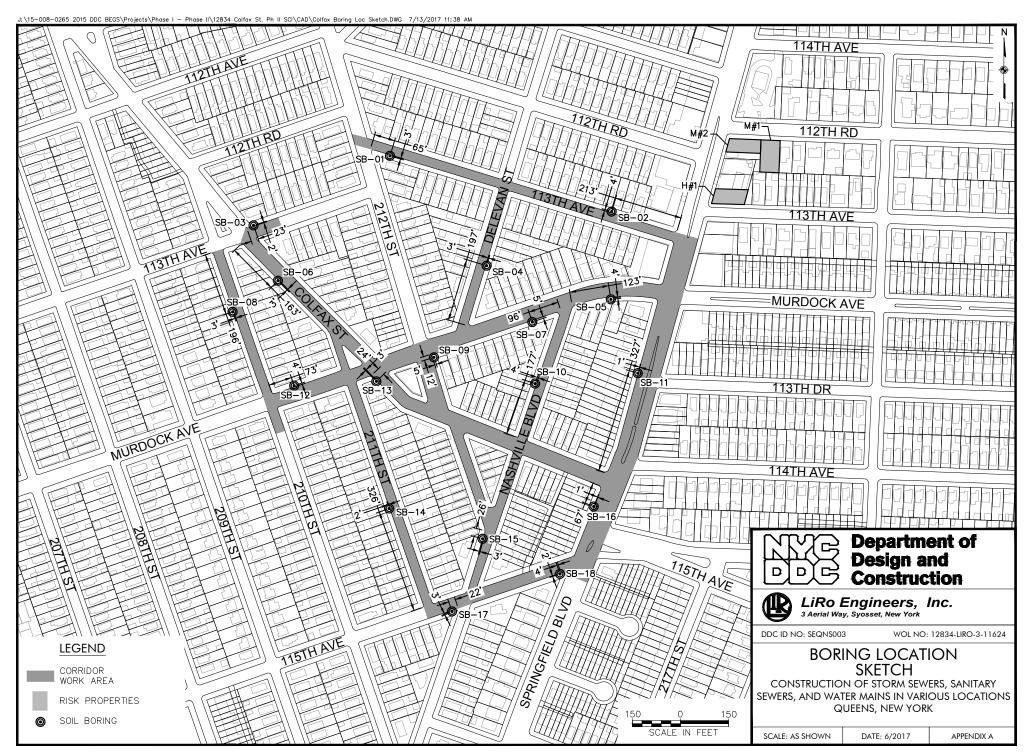




APPENDIX A BORING LOCATION SKETCHES

July 13, 2017

DDC Project No.: SEQNS003/HWQ1195 HAZ. - 40 Version Date: May 16, 2022





APPENDIX B GEOLOGIC BORING LOGS

DDC Project No.: SEQNS003/HWQ1195 HAZ. - 42 Version Date: May 16, 2022

| IIR | | | 1 | LiR | o En | ıgi | neers, | Inc. | | TEST BC | R ING LO |)G |
|----------------------|--------------------------|----------|----------|---------|------------|--------|----------------------------------|--------------------------|------------|--|------------------|-------------------|
| | | | | | | 3 | , | | | BORING NO: | SB-01 | |
| ROJECT | : | Storm 8 | Sanita | ry Sew | ers & Wat | ter Ma | ains in Various | Locations, Quee | ns, NY | SHEET: | 1 of | 18 |
| CLIEN T : | | | | | | | ion - OEGS - S | | | JOB NO.: | 15-008-0 | 2 65 |
| | CONTRAC | | | | Drilling & | | | | | LOCATION: | 113 th Av | |
| | NA T E R : | | | • | | | CAS. | SA M PLE R | TUBE | GROUND ELEVATION: | NA | |
| DATE | TIME | LEV | 'FI | TYF | DE TY | Έ | 0, 10. | 5' Macros | .022 | DATE STARTED: | May 15, | 2 017 |
| DAIL | IIIVIL | LLV | | N/ | _ | IA. | | 3 Wacros | | DATE FINISHED: | May 18, | |
| | | | | 111/ | | /T. | | | | DRILLER: | Todd | 2017 |
| | | | | | | LL | | | | GEOLOGIST: | Eva Jakı | ihowek a |
| | | | | | 1.7 | \LL | | | | REVIEWED BY: | LVaJak | DOWSK |
| | | 2 11 2 | MPLE | | | | | | DESCRIP | | | |
| DEDTH | - 1 | "S" | | DI O | NC DE | C0/ | | CONCICTENCY | DESCRIP | | LICCC | DEMARKS |
| DEPTH | CTDATA | | "N" | BLO/ | | C% | 001.00 | CONSISTENCY | | MATERIAL | USCS | REMARKS |
| FEET | STRATA | NO. | NO. | PER | 6" RQ | D% | COLOR | HARDNESS | | DESCRIPTION | | |
| 1 | | | | | | | | | | 0-1': Fine Sand. | sc | |
| | | | | | | | | | 1 | I-2': Fine Sand, trace of clay. | | Cleared to 6 ftbg |
| | | | Ī | | | | Dark brown | | | | | |
| | | | ľ | | N | IA | to orange | NA | | | | |
| | | | l | | | | brown | | 2-6': Me | edium to coarse Sand, some gravel | | 0.0 ppm |
| | | | | | | | | | | | SW | Moist |
| 6 | | | | | | | | | | | | |
| | | | | | |)% | Light brown | Medium loose | 6-8'· Me | edium to coarse Sand, some gravel | | 0.0 ppm |
| 8 | | | | | | ,,0 | Light brown | Modium 10000 | 0 0 . 1410 | Jaiam to ocaroo cana, como gravor | | Moist |
| 10 | | | | | | | | | | End of borings at 8 ftbg | | |
| 15 | | | | | | | | | | | | |
| 20 | | | | | | | | | | | | |
| | | | | | | | | | | | | |
| 25 | | | | | | | | | | | | |
| | | | | | | | | | | | | |
| 30 | | | | | | | | | | | | |
| | | | | | | | | | | | | |
| | | | | | | | | | | | | |
| 35 | | | | | | | | | | | | |
| O MM EN | | | | | | | | nposite sample | | PROJECT NO.: 15-008-0 2 65 | | |
| OMMEN
ollected fr | | g for re | maining | g paran | | | or VOCs. Con
s classified acc | | | PROJECT NO.: 15-008-0 2 65
BORING NO.: SB-01 | | |

| ハド | | | 1 | LiK | Ro A | Engi | ineers, | Inc. | | TEST BOI | RING LO | OG |
|-------------------|---------|---------|----------|---------|-----------|-----------|---------------------------------------|--------------------------|----------|--|------------------|-------------------|
| | | | | | | O | , | | | BORING NO: | SB-0 2 | |
| ROJECT | : | Storm 8 | . Sanita | ary Se | wers 8 | k Water M | ains in Various | Locations, Quee | ns, NY | SHEET: | 2 of | 18 |
| CLIENT: | | | | | | | tion - OEGS - S | | | JOB NO.: | 15-008-0 | 2 65 |
| BORING C | CONTRAC | TOR: | | Aquife | er Drilli | ng & Test | ing, Inc. | | | LOCATION: | 113 th Av | |
| GROUND | NATER: | NA | | | | | CAS. | SA M PLE R | TUBE | GROUND ELEVATION: | NA | |
| DATE | TIME | LEV | 'FI | TY | 'PE | TYPE | | 5' Macros | | DATE STARTED: | May 15, | 2 017 |
| | | | | | IA | DIA. | | 0 11146166 | | DATE FINISHED: | May 18, | |
| | | | | | ., . | WT. | | | | DRILLER: | Todd | |
| | | | | | | FALL | | | | GEOLOGIST: | | ubowsk a |
| | | | | | | | II | | | REVIEWED BY: | | |
| | | SA | MPLE | | | | | | DESCRIP | | | |
| DEPTH | | "S" | "N" | RI (| OWS | REC% | | CONSISTENCY | DESCRI | MATERIAL | USCS | REMARKS |
| FEET | STRATA | NO. | NO. | | R 6" | RQD% | COLOR | HARDNESS | | DESCRIPTION | 0303 | KLWAKKS |
| | SIRAIA | NO. | NO. | PEI | K 0 | RQD% | COLOR | HARDINE33 | | DESCRIPTION | - | |
| 1 | | | | | | NA | Very dark
brown to
orange brown | NA | 0-4.5 | : Fine Sand, trace of clay and gravel | sw | Cleared to 6 ftbg |
| 6 | | | | | | | Č | | 4.5 | 6': Medium Sand, some gravel. | SVV | Moist |
| 8 | | | • | | | 50% | Light brown | Loose | 6-8': Me | edium to coarse Sand, some gravel. | | 0.0 ppm
Moist |
| 10 | | | | | | | | | | End of borings at 8 ftbg | | |
| 20 | | | | | | | | | | | | |
| 20 | | | | | | | | | | | | |
| | Į. | | | | | | | | | | | |
| 25 | | | | | | | | | | | | |
| 25 | | | | | | | | | | | | |
| 30 | | | | | | | | | | | | |
| | | | | | | | | | | | | |
| 30 | | | | | | | | | | | | |
| 30 | 15: | Grah | nmole : | ollo st | nd @ - | 75044 | for VOCa | | | DBO IECT NO : 45 000 0205 | | |
| 30
35
OMMEN | | | | | | | for VOCs. Com | | | P R OJEC T NO.: 15-008-0 2 65
BO R ING NO.: SB-0 2 | | |

| 11R | | | 1 | LiR | o En | gineers, | Inc. | | TEST BOR | ING L | OG |
|---------------------------|-------------|------------|---------|-------------|---------------|---------------------|--|-------------|--|------------------|-------------------|
| | | | | | | - ' | | | BORING NO: | SB-03 | |
| ROJECT | : | Storm & | Sanita | ary Sewe | ers & Wate | r Mains in Various | Locations, Que | ens, NY | SHEET: | 3 of | 18 |
| CLIEN T : | | Departn | nent of | Design | and Consti | ruction - OEGS - S | SEQNS003 | | JOB NO.: | 15-008-0 | 2 65 |
| BO R ING C | CONTRAC | TOR: | | Aquifer | Drilling & T | esting, Inc. | | | LOCATION: | 113 th Av | /e. |
| G R OUN D V | WATER: | NA | | | | CAS. | SAMPLER | TUBE | GROUND ELEVATION: | NA | |
| DATE | TIME | LEV | EL | TY P | E TY P | E | 5' Macros | | DATE STARTED: | May 16, | 2 017 |
| | | | | NA | DIA | | | | DATE FINISHED: | May 18, | |
| | | | | | WT | | | | DRILLER: | Todd | |
| | | | | | FAL | L | | | GEOLOGIS T : | Eva Jak | ubowsk a |
| | | | | | | | | | REVIEWED BY: | | |
| | | SAM | /IPLE | | | | | DESCRIF | PTION | | |
| DEPTH | | "S" | "N" | BLOW | /S REC | % | CONSISTENCY | | MATERIAL | USCS | REMARKS |
| FEET | STRATA | NO. | NO. | PER 6 | S" RQD | % COLOR | HARDNESS | | DESCRIPTION | | |
| | | | | | | | | | 0-1': Fine Sand. | | |
| 1 | | | | | _ | | | | o i . i inc Garia. | | 01 |
| | | | | | | | | | | | Cleared to 6 ftbg |
| | | | | | NA NA | Dark brown | NA | | | | |
| | | | | | I NA | to light brown | INC | 1-6': F | ine to medium Sand, some gravel. | | |
| | | | | | | | | | | | 0.0 ppm |
| 6 | | | | | | | | | | | Moist |
| U | | | | + | + | + | | | | | |
| | | | | | _ | | | | | SW | 0.0 ppm |
| | | | | | 1009 | % Light brown | Loose | 6-10': N | edium to coarse Sand, some gravel. | | |
| | | | | | | | 20000 | 0 .0 | graven | | Moist |
| 10 | | | | | | | | | | | IVIOISI |
| | | | | | | | | | | | |
| | | | | | 700 | / Limbs b | 1 | 40.405.14 | adiia ta aaaaa Oaad taaaa af suusisi | | 0.0 ppm |
| | | | | | 70% | 6 Light brown | Loose | 10-13': IVI | edium to coarse Sand, trace of gravel. | | Moist |
| | | | | | | | | | | | |
| | | | | | | | | | | | |
| 15 | 1 | | | | | | | | End of boring at 13 ftbg. | | |
| | 1 | | | | | | | | 5 5 | | |
| | | | | | | | | <u> </u> | | | |
| | | | | | | | | | | | |
| | | | | | | | | | | | |
| | | | | | | | | | | | |
| 20 | | | | | | | | | | | |
| | 1 | | | | | | | | | | |
| | | | | | | | | | | | |
| | | | | | | | | | | | |
| | | | | | | | | | | | |
| | J | | | | | | | | | | |
| 25 | | | | | | | | | | | |
| | 1 | | | | | | | | | | |
| | i | | | | | | | | | | |
| | I | | | | | | | | | | |
| | Į | | | | | | | | | | |
| | J | | | | | | | | | | |
| 30 | | | | | | | | | | | |
| | 1 | | | | | | | | | | |
| | i | | | | | | | | | | |
| | ł | | | | | | | | | | |
| | I | | | | | | | | | | |
| | | | | | | | | | | | |
| 35 | | | | | | | | | | | |
| COMMEN | TS: | Grab sa | mple o | ollected | @ 12.5-13 | Iftbg for VOCs. C | Composite sampl | e | PROJECT NO.: 15-008-0 2 65 | | |
| | | | | | | | | - | | | |
| | rom 0-13 f | tha for re | emainir | ng narar | neters So | il was classitiad a | ccording to the | | BORING NO : SB-03 | | |
| ollected fr | rom 0-13 fi | | | | neters. So | il was classified a | ccording to the | | BORING NO.: SB-03 | | |

| | | | 1 | LiRo | Eng | ineers, | Inc. | | TEST BOF | RING LO |)G |
|----------------------|---------|-----------|---------|--------------|-------------|------------------------------------|--------------------------|----------|---|---------------------------|-------------------|
| | | | | | | | | | BORING NO: | SB-0 4 | |
| ROJECT: | : | Storm 8 | Sanita | ary Sewers | & Water M | ains in Various | Locations, Quee | ns, NY | SHEET: | 4 of | 18 |
| CLIENT: | | Departn | nent of | Design and | d Construc | tion - OEGS - S | EQNS003 | | JOB NO.: | 15-008-0 | 2 65 |
| ORING C | CONTRAC | TOR: | | Aquifer Dril | ling & Test | ing, Inc. | | | LOCATION: | D elev a n | St. |
| ROUNDV | NATER: | NA | | | | CAS. | SA M PLE R | TUBE | GROUND ELEVATION: | NA | |
| DATE | TIME | LEV | EL | TYPE | TYPE | | 5' Macros | | DATE STARTED: | May 15, 2 | 2 017 |
| | | | | NA | DIA. | | | | DATE FINISHED: | May 15, 2 | 2 017 |
| | | | | | WT. | | | | DRILLER: | Todd | |
| | | | | | FALL | | | | GEOLOGIST: | Ev a J a kı | ıbowsk a |
| | | | | | | 1 | | | REVIEWED BY: | | |
| | | | ЛРLE | | | | | DESCRIP | | - | |
| DEPTH | | "S" | "N" | BLOWS | REC% | | CONSISTENCY | | MATERIAL | USCS | REMARKS |
| FEET | STRATA | NO. | NO. | PER 6" | RQD% | COLOR | HARDNESS | | DESCRIPTION | | |
| 1 | | | | | | | | | 0-1': Fine Sand. | | |
| | | | | | | | | | | | Cleared to 6 ftbg |
| | | | | | T | Dark brown | | | | 0)4/ | |
| | | | | | NA | to light brown | NA | 1-6': Me | edium to coarse Sand, some gravel. | SW | |
| | | | | | | | | | | | 0.0 ppm |
| 6 | | | | -+ | - | | | | | | Moist |
| 0 | | | | | | | | | | 1 | |
| | 1 | | | | | | | | F 1 (1 : | | |
| | l | | | | | | | | End of borings at 6 ftbg | | |
| | | | | | | | | | | | |
| 10 | | | | | | | | | | | |
| | 1 | | | | | | | | | | |
| | 1 | | | | | | | | | | |
| | Į. | | | | | | | | | | |
| | | | | | | | | | | | |
| | | | | | | | | | | | |
| 15 | | | | | | | | | | | |
| | 1 | | | | | | | | | | |
| | 1 | | | | | | | | | | |
| | 1 | | | | | | | | | | |
| | 1 | | | | | | | | | | |
| | | | | | | | | | | | |
| 20 | | | | | | | | | | | |
| | | | | | | | | | | | |
| | 1 | | | | | | | | | | |
| | 1 | | | | | | | | | | |
| | 1 | | | | | | | | | | |
| | | | | | | | | | | | |
| 25 | | | | | | | | | | | |
| | | | | | | | | | | | |
| | | | | | | | | | | | |
| | | | | | | | | | | | |
| | | | | | | | | | | | |
| | | | | | | | | | | | |
| | | | | | | | | | | | |
| 30 | | | | | | | | | | | |
| 30 | | | | | | | | | | | |
| 30 | | | | | | | | | | | |
| 30 | | | | | | | | | | | |
| 30 | | | | | | | | | | | |
| | | | | | | | | | | | |
| 35 | | | | | | | | | | | |
| 35
O MM EN | | | | | | for VOCs. Com | | | P R OJEC T NO.: 15-008-0 2 65 | | |
| 35
O MM EN | | og for re | maining | g paramete | | for VOCs. Com
is classified acc | | | P R OJEC T NO.: 15-008-0 2 65
BORING NO.: SB-0 4 | | |

| | | | 1 | LiR | o E | Ingi | ineers, | Inc. | | TEST BO | RING L | OG |
|---------------------------|---------------|---------|---------|-------------|----------|----------|----------------------------|--------------------------|----------|-------------------------------------|--------------------------|-----------------------------------|
| | | | | | | | | | | BORING NO: | SB-05 | |
| P R OJEC T | : | Storm & | Sanita | ary Sewe | ers & W | Vater Ma | ains in Various | Locations, Quee | ns, NY | SHEET: | 5 of | 18 |
| CLIEN T : | | Departn | nent of | Design | and Co | onstruct | ion - OEGS - S | EQNS003 | | JOB NO.: | 15-008-0 | 2 65 |
| BO R ING (| CONTRAC | TOR: | | Aquifer | Drilling | & Testi | ing, Inc. | | | LOCATION: | M u rd ocl | k Ave. |
| G R OUN D \ | WATER: | NA | | | | | CAS. | SA M PLE R | TUBE | GROUND ELEVATION: | NA | |
| DATE | TIME | LEV | EL | TY P | E 1 | TYPE | | 5' Macros | | DATE STARTED: | May 16, | 2 017 |
| | | | | NA | ١ | DIA. | | | | DATE FINISHED: | May 18, | 2 017 |
| | | | | | | WT. | | | | DRILLER: | Todd | |
| | | | | | | FALL | | | | GEOLOGIS T : | Ev a J a k | ubowsk a |
| | | | | | | 1 | | | | REVIEWED BY: | | |
| | | | MPLE | | | | | | DESCRIP | | | |
| DEPTH | | "S" | "N" | BLOV | | REC% | | CONSISTENCY | | MATERIAL | USCS | REMARKS |
| FEET | STRATA | NO. | NO. | PER (| 6" I | RQD% | COLOR | HARDNESS | | DESCRIPTION | | |
| 1 | | | | | | NA | Brown to dark
brown | NA | 0-6': F | ine Sand, trace of clay and gravel. | | Cleared to 6 ftbg 0.0 ppm Moist |
| 10 | | | | | | 100% | Dark brown
to red brown | Dense | 6-10': 1 | Medium to coarse Sand and gravel. | S W | 0.0 ppm
Moist |
| | | | | | | 40% | Dark red
brown | Dense | 10-12': | Medium to coarse Sand and gravel. | | 0.0 ppm
Moist |
| 15 | | | | | | | | | | End of boring at 12 ftbg. | | |
| 20 | | | | | | | | | | | | |
| 25 | | | | | | | | | | | | |
| 30 | | | | | | | | | | | | |
| 35 | 1 | | | | | | | | | | | |
| COMMEN | TS: | Grab sa | mple o | ollected | @ 11 | 5-12 fth | g for VOCs C | omposite sample |) | PROJECT NO.: 15-008-0 2 65 | | |
| | | | | | | | as classified ac | | • | BORING NO.: SB-05 | | |
| | il Classifica | | | | | | | <u> </u> | | | | |
| | | | | | | | | | | | | |

| | | | 1 | LiRa | e Eng | ineers, | Inc. | | TEST BOF | RING LO | OG |
|--------------------------|---------|-----------|---------|-----------|----------------|------------------|--------------------------|-----------|--|-------------------|-------------------|
| | | | | | | | | | BORING NO: | SB-06 | |
| P R OJEC T | Γ: | Storm & | Sanita | ary Sewe | rs & Water N | Mains in Various | Locations, Quee | ens, NY | SHEET: | 6 of | 18 |
| CLIEN T : | | Departn | nent of | Design a | and Construc | ction - OEGS - S | EQNS003 | | JOB NO.: | 15-008-0 | 2 65 |
| BO R ING (| CONTRAC | TOR: | | Aquifer [| Drilling & Tes | sting, Inc. | | | LOCATION: | Colf a x S | it. |
| GROUND) | WATER: | NA | | | | CAS. | SA M PLE R | TUBE | GROUND ELEVATION: | NA | |
| DATE | TIME | LEV | EL | TYPE | TYPE | | 5' Macros | | DATE STARTED: | May 15, | 2 017 |
| | | | | NA | DIA. | | | | DATE FINISHED: | May 19, | |
| | | | | | WT. | | | | DRILLER: | Todd | |
| | | | | | FALL | | | | GEOLOGIS T : | Eva Jak | ubowsk a |
| | | | | | | | | | REVIEWED BY: | | |
| | | SAN | MPLE | | | | | DESCRIP | TION | | |
| DEPTH | | "S" | "N" | BLOW | S REC% | | CONSISTENCY | | MATERIAL | USCS | REMARKS |
| FEET | STRATA | NO. | NO. | PER 6 | " RQD% | COLOR | HARDNESS | | DESCRIPTION | | |
| | | | | Т | | | | | 0-1': Fine Sand. | | |
| 1 | | | | | | Dark brown | | | I-3': Fine Sand, trace of clay. | SC | Cleared to 6 ftbg |
| 6 | | | | | NA | to light brown | NA | 3-6': F | ine to medium Sand, some gravel. | | 0.0 ppm
Moist |
| | | | | | 100% | Light brown | Loose | 6-10'· Me | dium to coarse Sand, trace of gravel. | SW | 0.0 ppm |
| 10 | | | | | | | | | ,, | - | Moist |
| | | | | | 70% | Light brown | Loose | 10-13': M | edium to coarse Sand, trace of gravel | | 0.0 ppm
Moist |
| 15 | | | | , | • | | | | End of boring at 13 ftbg. | | |
| 20 25 30 | | | | | | | | | | _ | |
| | | bg for re | emainir | ng param | | ibg for VOCs. C | composite sample | e | PROJECT NO.: 15-008-0 2 65
BORING NO.: SB-06 | | |

| 7-1 | | | I | LiR | o Eı | ngi | neers, | Inc. | | TEST BOF | RING LO | OG |
|---------------------|-----------------|---------|----------|-------------|------------|-------------|-----------------|--------------------------|-----------|--|--------------------------|-------------------|
| | | | | | | O | | | | BORING NO: | SB-07 | |
| ROJECT: | | Storm & | Sanita | ry Sewe | ers & Wa | iter Ma | ains in Various | Locations, Quee | ns, NY | SHEET: | 7 of | 18 |
| LIEN T : | | Departn | nent of | Design | and Con | structi | ion - OEGS - S | EQNS003 | | JOB NO.: | 15-008-0 | 2 65 |
| ORING CC | ON TR AC | TOR: | A | Aquifer | Drilling & | . Testi | ng, Inc. | | | LOCATION: | M u rd ocl | Ave. |
| ROUNDW | /ATER: | NA | | | | | CAS. | SA M PLE R | TUBE | GROUND ELEVATION: | NA | |
| DATE | TIME | LEV | EL | TY P | E TY | / PE | | 5' Macros | | DATE STARTED: | May 16, | 2 017 |
| | | | | NA | . D | IA. | | | | DATE FINISHED: | May 18, | 2 017 |
| | | | | | V | VT. | | | | DRILLER: | T o dd | |
| | | | | | FA | ٩LL | | | | GEOLOGIST: | Ev a J a k | ubowsk a |
| | | | | | | | | | | REVIEWED BY: | | |
| L | | | ИPLE | | | | - | | DESCRIP | TION | | |
| DEPTH | | "S" | "N" | BLOW | | EC% | | CONSISTENCY | | MATERIAL | USCS | REMARKS |
| FEET : | STRATA | NO. | NO. | PER 6 | 6" RC | QD% | COLOR | HARDNESS | | DESCRIPTION | | |
| 1 | | | | | | | | | | 0-1': Fine Sand. | | |
| | | | | | | | | | | | | Cleared to 6 ftbg |
| | | | | | | | Dark brown | | | | | |
| | | | | | | NΑ | to light red- | NA | 1-6': F | ine to medium Sand, some gravel. | | |
| | | | | | | | brown | | | | | 0.0 ppm |
| | | | | | | | | | | | SW | Moist |
| 6 | | | | | | - | | | | | 4 | |
| | | | | | | | | | | | | |
| <u> </u> | | | | | 10 | 00% | Light brown | Loose | 6-10': Fi | ne to medium Sand, trace of gravel. | | 0.0 ppm |
| | | | | | | | g | | | g g | | Moist |
| 10 | | | | | | | | | | | | |
| 20 | | | | | | | | | | | | |
| 25 | | | | | | | | | | | | |
| 30 | ¢. | Grah oc | mple - | Ollecto - | 10054 | 0 fb-c | for VOCs, Cs | mnosito comple | | DBO JECT NO : 15 000 0305 | | |
| 30
35
OMMENTS | | | | | | | for VOCs. Co | mposite sample | | PROJECT NO.: 15-008-0 2 65
BORING NO.: SB-07 | | |

| DEPTH | Del ITRACTO | SAMPL | Aqu Aqu E | Sewers & | Water M | tion - OEGS - S | Locations, Quee | TUBE | MATERIAL DESCRIPTION 0-1': Fine Sand. 1-4': Fine Sand, trace of clay. Fine to medium Sand, some gravel. | SB-08 8 of 15-008-0 210th St NA May 15, Todd Eva Jaku USCS SC | 2 65
2 017 |
|------------------------|------------------|--------------------|-----------------|--|--|--|---|---------|---|---|--|
| DEPTH FEET STR 1 6 10 | Del ITRACTO | SAMPL | t of Des
Aqu | sign and ifer Drillin TYPE NA BLOWS | Constructing & Test TYPE DIA. WT. FALL REC% RQD% | tion - OEGS - Sting, Inc. CAS. COLOR Dark brown | SAMPLER 5' Macros CONSISTENCY HARDNESS | TUBE | JOB NO.: LOCATION: GROUND ELEVATION: DATE STARTED: DATE FINISHED: DRILLER: GEOLOGIST: REVIEWED BY: PTION MATERIAL DESCRIPTION 0-1': Fine Sand. 1-4': Fine Sand, trace of clay. | 15-008-0 210th St NA May 15, Todd Eva Jaku USCS | 2017 2017 2017 Libowska REMARKS Cleared to 6 ftbg 0.0 ppm |
| DEPTH FEET STR 1 6 | TRACTO | DR: A LEVEL SAMPL | Aqu | IFER Drillin TYPE NA BLOWS | TYPE DIA. WT. FALL REC% RQD% | CAS. COLOR Corrections of the control of the cont | SAMPLER 5' Macros CONSISTENCY HARDNESS | DESCRIF | LOCATION: GROUND ELEVATION: DATE STARTED: DATE FINISHED: DRILLER: GEOLOGIST: REVIEWED BY: TION MATERIAL DESCRIPTION 0-1': Fine Sand. 1-4': Fine Sand, trace of clay. | 210th St
NA
May 15,
Todd
Eva Jaku
USCS | 2017 2017 Jobowska REMARKS Cleared to 6 ftbg 0.0 ppm |
| DEPTH FEET STR 1 6 | TER: NA | SAMPL | E B | NA NA SLOWS | TYPE DIA. WT. FALL REC% RQD% | CAS. COLOR Dark brown | 5' Macros CONSISTENCY HARDNESS | DESCRIF | GROUND ELEVATION: DATE STARTED: DATE FINISHED: DRILLER: GEOLOGIST: REVIEWED BY: TION MATERIAL DESCRIPTION 0-1': Fine Sand. 1-4': Fine Sand, trace of clay. | NA May 15, Todd Eva Jaku USCS SC | 2017 2017 Jibowska REMARKS Cleared to 6 ftbg 0.0 ppm |
| DEPTH FEET STR 1 6 | RATA I | SAMPL | E B | NA NA SLOWS | TYPE DIA. WT. FALL REC% RQD% | CAS. COLOR Dark brown | 5' Macros CONSISTENCY HARDNESS | DESCRIF | DATE STARTED: DATE FINISHED: DRILLER: GEOLOGIST: REVIEWED BY: PIION MATERIAL DESCRIPTION 0-1': Fine Sand. 1-4': Fine Sand, trace of clay. | May 15, : May 15, : Todd Eva Jaku USCS SC | REMARKS Cleared to 6 ftbg 0.0 ppm |
| DEPTH FEET STR 1 6 | RATA I | SAMPL | E
N" B | NA
BLOWS | DIA.
WT.
FALL
REC%
RQD% | Dark brown | CONSISTENCY
HARDNESS | | DATE FINISHED: DRILLER: GEOLOGIST: REVIEWED BY: PTION MATERIAL DESCRIPTION 0-1': Fine Sand. 1-4': Fine Sand, trace of clay. Tine to medium Sand, some gravel. | May 15, Todd Eva Jaku USCS SC | REMARKS Cleared to 6 ftbg 0.0 ppm |
| DEPTH FEET STR 1 6 | RATA I | SAMPL | E
N" B | NA
BLOWS | DIA.
WT.
FALL
REC%
RQD% | Dark brown | CONSISTENCY
HARDNESS | | DATE FINISHED: DRILLER: GEOLOGIST: REVIEWED BY: PTION MATERIAL DESCRIPTION 0-1': Fine Sand. 1-4': Fine Sand, trace of clay. Tine to medium Sand, some gravel. | May 15, Todd Eva Jaku USCS SC | REMARKS Cleared to 6 ftbg 0.0 ppm |
| 6 STR | RATA I | "S" " | N" B | BLOWS | WT. FALL REC% RQD% | Dark brown | HARDNESS | | DRILLER: GEOLOGIST: REVIEWED BY: DTION MATERIAL DESCRIPTION 0-1': Fine Sand. 1-4': Fine Sand, trace of clay. Tine to medium Sand, some gravel. | Todd Eva Jaku USCS SC | REMARKS Cleared to 6 ftbg 0.0 ppm |
| 6 STR | RATA I | "S" " | N" B | | REC%
RQD% | Dark brown | HARDNESS | | GEOLOGIST: REVIEWED BY: DTION MATERIAL DESCRIPTION 0-1': Fine Sand. 1-4': Fine Sand, trace of clay. Tine to medium Sand, some gravel. | USCS SC | REMARKS Cleared to 6 ftbg 0.0 ppm |
| 6 STR | RATA I | "S" " | N" B | | REC%
RQD% | Dark brown | HARDNESS | | REVIEWED BY: PTION MATERIAL DESCRIPTION 0-1': Fine Sand. 1-4': Fine Sand, trace of clay. Tine to medium Sand, some gravel. | USCS | REMARKS Cleared to 6 ftbg 0.0 ppm |
| 6 STR | RATA I | "S" " | N" B | | RQD% | Dark brown | HARDNESS | | MATERIAL DESCRIPTION 0-1': Fine Sand. 1-4': Fine Sand, trace of clay. Tine to medium Sand, some gravel. | SC | Cleared to 6 ftbg |
| 6 STR | RATA I | "S" " | N" B | | RQD% | Dark brown | HARDNESS | | MATERIAL DESCRIPTION 0-1': Fine Sand. 1-4': Fine Sand, trace of clay. Fine to medium Sand, some gravel. | SC | Cleared to 6 ftbg |
| 6 STR | RATA I | | | | RQD% | Dark brown | HARDNESS | | DESCRIPTION 0-1': Fine Sand. 1-4': Fine Sand, trace of clay. Tine to medium Sand, some gravel. | SC | Cleared to 6 ftbg |
| 6 | | NO. | U. F | | | Dark brown | | | 0-1': Fine Sand. 1-4': Fine Sand, trace of clay. Fine to medium Sand, some gravel. | | 0.0 ppm |
| 6 | | | | | NA | | NA | | 1-4': Fine Sand, trace of clay. | | 0.0 ppm |
| 10 | | | | | NA | | NA | | ine to medium Sand, some gravel. | | 0.0 ppm |
| 10 | _ | | | | | to light blown | | 4-6': F | <u> </u> | SW | |
| 10 | <u>*********</u> | 1 | | | | | | | | | |
| | | | | | | | | | End of borings at 6 ftbg | | |
| | | | | | | | | | | | |
| 20 | | | | | | | | | | | |
| | | | | | | | | | | | |
| 25 | | | | | | | | | | | |
| | | | | | | | | | | | |
| 30 | | | | | | | | | | | |
| | | | | | | | | | | | |
| 35 | | | | | | | | | | | |
| OMMENTS: | Gr | ab samp | le colle | cted @ 5 | 5.5-6 ftbg | for VOCs. Com | posite sample | | PROJECT NO.: 15-008-0 2 65 | | |
| ollected from 0 | | | | | | as classified acc | | | BORING NO.: SB-08 | | |

| EROJECT: Storm & Sanitary Sewers & Water Mains in Various Locations, Queens, NY SHEET: ZLENT: Department of Design and Construction - OFGS - SEONSO03 JOB NO: BORING CONTRACTOR: Aquiler Drilling & Testing, Inc. JOSANIC CONTRACTOR: Aquiler Drilling & Testing, Inc. DATE TIME LEVEL TYPE TYPE 5' Macros DATE STARTED. DATE TIME LEVEL TYPE TYPE 5' Macros DATE STARTED. DATE TIME LEVEL TYPE TYPE 0' STARTED. DATE STARTED. DATE STARTED. DATE STARTED. DATE STARTED. DATE STARTED. DESCRIPTION MATERIAL DESCRIPTION MATERIAL DESCRIPTION MATERIAL DESCRIPTION NA DATE STRATA NO. NO. PER 6' ROD'S COLOR HARDNESS DESCRIPTION 1 DATE STRATA NO. NO. PER 6' ROD'S COLOR HARDNESS DESCRIPTION 1 DATE STRATA NO. NO. PER 6' ROD'S COLOR HARDNESS DESCRIPTION 1 DOWN TO red-brown NA 1-6': Fine Sand, trace of cl 6 DATE STARTA NO. NO. PER 6' ROD'S COLOR HARDNESS DESCRIPTION 1 DOWN TO STARTA NO. NO. PER 6' ROD'S COLOR HARDNESS DESCRIPTION 1 DOWN TO STARTA NO. NO. PER 6' ROD'S COLOR HARDNESS DESCRIPTION 1 DOWN TO STARTA NO. NO. PER 6' ROD'S COLOR HARDNESS DESCRIPTION 1 DOWN TO STARTA NO. NO. PER 6' ROD'S COLOR HARDNESS DESCRIPTION 1 DOWN TO START NO. NO. PER 6' ROD'S DESCRIPTION NA 1-6': Fine Sand, trace of cl 6 DATE STARTA NO. NO. PER 6' ROD'S DESCRIPTION NA 1-6': Fine Sand, trace of cl 1 DOWN TO START NO. NO. PER 6' ROD'S DESCRIPTION NA 1-6': Fine Sand, trace of cl 1 DOWN TO START NO. ROD'S DESCRIPTION NA 1-6': Fine Sand, trace of cl 2 DESCRIPTION NA 1-6': Fine Sand, trace of cl 3 DOWN TO START NO. ROD'S DESCRIPTION NA 1-6': Fine Sand, trace of cl 4 DESCRIPTION NA 1-6': Fine Sand, trace of cl 5 DESCRIPTION NA 1-6': Fine Sand, trace of cl 5 DESCRIPTION NA 1-6': Fine Sand, trace of cl 5 DESCRIPTION NA 1-6': Fine Sand, trace of cl 5 DESCRIPTION NA 1-6': Fine Sand, trace of cl 5 DESCRIPTION NA 1-6': Fine Sand, trace of cl 5 DESCRIPTION NA 1-6': Fine Sand, trace of cl 5 DESCRIPTION NA 1-6': Fine Sand, trace of cl 5 DESCRIPTION NA 1-6': Fine Sand, trace of cl 5 DESCRIPTION NA 1-6': Fine Sand, trace of cl 5 DESCRI | BORING LOG | |
|--|----------------------|--------------|
| Department of Design and Construction - OEGS - SEQNS003 | SB-09 | |
| DEPTH STRATA NO NO PER of NA Dark brown 10 | 9 of 18 | |
| CORING CONTRACTOR: Aquifer Drilling & Testing, Inc. CAS. SAMPLER TUBE GROUND ELEVATION: | 15-008-0 2 65 | |
| DEPTH STRATA NO NO PER 6" RODS COLOR HARDNESS OF STAND TO SECRIFION NA DATE STRATA NO NO PER 6" RODS TO SECRIFION NA DATE STRATA NO NO PER 6" RODS TO SECRIFION NA DATE STRATA NO NO PER 6" RODS TO SECRIFION NA DATE STRATA NO NO PER 6" RODS TO SECRIFION NA DATE STRATA NO NO PER 6" RODS TO SECRIFION NA DESCRIPTION NA DATE STRATA NO NO PER 6" RODS TO SECRIFION NA DESCRIPTION NA DATE STRATA NO NO PER 6" RODS TO SECRIFION NA DESCRIPTION NA DES | 212th St. | |
| DATE TIME LEVEL TYPE TYPE S Macros DATE STARTED: | NA | |
| NA DIA. WT. DATE FINISHED: | May 16, 2 017 | |
| No. No. PER 6" RQD% COLOR HARDNESS DESCRIPTION | May 18, 2 017 | |
| SAMPLE SAMPLE DEPTH FEET STRATA NO. NO PER 6" ROD% COLOR HARDNESS DESCRIPTION NA Dark brown to red-brown | Todd | |
| DEPTH FEET STRATA NO. NO. PER 6" RQD% COLOR HARDNESS DESCRIPTION 1 | Eva Jakubowska | |
| SAMPLE | Lva oakabowska | |
| DEPTH FEET STRATA NO. NO. PER 6" RQD% COLOR HARDNESS DESCRIPTION O-1": Fine Sand. | | |
| STRATA NO. NO. PER 6" RQD% COLOR HARDNESS DESCRIPTION | USCS RE | MARKS |
| 1 | U3C3 KE | INIANNO |
| NA Dark brown to red-brown NA 1-6: Fine Sand, trace of cl | | |
| 10 NA to red-brown NA 1-6: Fine Sand, trace of cl | | |
| 10 NA to red-brown NA 1-6: Fine Sand, trace of cl | Cleare | ed to 6 ftbg |
| to red-brown 1-6: Fine Sand, trace of cl 100% brown to light brown Loose 6-10: Medium to coarse Sand and 10 ftbg End of boring at 10 ftbg 25 30 30 35 | 00 | |
| End of boring at 10 ftbg 20 20 30 | SC | |
| 10 Loose 6-10: Medium to coarse Sand ar | | 0 ppm |
| 20 25 35 | ľ | Moist |
| 10 | | |
| 10 | | |
| 10 End of boring at 10 ftbg | | 0 ppm |
| End of boring at 10 ftbg 15 20 25 30 | avei. Svv | Moist |
| End of boring at 10 ftbg 15 20 25 30 | | |
| 15
20
25
30
35 | | |
| 30 | | |
| 35 | | |
| 35 | | |
| 35 | | |
| 35 | | |
| | | |
| | | |
| | | |
| | | |
| | | |
| | | |
| OMMENTS: Grab sample collected @ 9.5-10 ftbg for VOCs. Composite sample PROJECT NO.: 15-008-0 | | |
| | | |
| bllected from 0-10 ftbg for remaining parameters. Soil was classified according to the BORING NO.: SB-09 | | |
| nified Soil Classification System (USCS). | | |

| BORING NO: SB-10 PROJECT: Storm & Sanitary Sewers & Water Mains in Various Locations, Queens, NY SHEET: 10 of 18 | | | | 1 | LiR | eo 1 | Engi | ineers, | Inc. | | TEST BOR | ING L | OG |
|--|---------------------------|---------------|----------|---------|---------|-----------|------------|------------------|--------------------------|------------|--|----------------------------|-------------------|
| LIENT Department of Design and Construction - OSC SENSION JOB NO 15-08-0265 | | | | | | | Ü | Í | | | BO R ING NO: | SB-10 | |
| COMMINION CONTRACTOR: Applied Delling & Testing Inc. Co. | P R OJEC T | : | Storm 8 | Sanita | ary Sev | vers & | Water M | ains in Various | Locations, Quee | ens, NY | SHEET: | 10 of | 18 |
| CAS SAMPLE TUSE GROUND ELEVATION: NA DATE TYPE TYPE S Mocros DATE THE TYPE TYPE S Mocros DATE THE TYPE TYPE TYPE S Mocros DATE THE TYPE T | CLIEN T : | | Departn | nent of | Desigr | n and (| Construct | tion - OEGS - S | EQNS003 | | JOB NO.: | 15-008-0 |) 2 65 |
| DATE TAME LEVEL TYPE | BO R ING C | CONTRAC | TOR: | | Aquife | r Drillir | ng & Test | ing, Inc. | | | LOCATION: | N a s h vill | e Blv d . |
| | G R OUN D \ | WATER: | NA | | | | | CAS. | SA M PLE R | TUBE | GROUND ELEVATION: | NA | |
| NA DIA DATE NOSHOTO May 22 2017 | DATE | TIME | LEV | EL | TY | PΕ | TYPE | | 5' Macros | | DATE STARTED: | May 17, | 2 017 |
| | | | | | | | DIA. | | | | | • | |
| SAMPLE DESCRIPTION | | | | | | | WT. | | | | DRILLER: | | |
| DESCRIPTION | | | | | | | FALL | | | | GEOLOGIS T : | Ev a J a k | ubowsk a |
| DEPTH FEET STRATA IRO. NO PER 6* RODS COLOR HARDNESS D-2* Fine to medium Sand, and gravel. Cleared to 6 ftbg | | | | | | | | | | | REVIEWED BY: | | |
| FEET SIBATA NO. NO. PER 6* RODN COLOR HARDNESS DESCRIPTION Cleared to 6 ftbg | | | SAI | MPLE | | | | | | DESCRIP | TION | | |
| 1 | DEPTH | | "S" | "N" | BLO | WS | REC% | | CONSISTENCY | | MATERIAL | USCS | REMARKS |
| Cleared to 6 ftbg Cleared to 6 ftbg Cleared to 6 ftbg | FEET | STRATA | NO. | NO. | PER | 6" | RQD% | COLOR | HARDNESS | | DESCRIPTION | | |
| Cleared to 6 ftbg Cleared to 6 ftbg Cleared to 6 ftbg | | | | | | | | | | | | | |
| NA to light brown NA 2-6': Fine to medium Sand, and gravel. Comments: Craib sample collected @ 12.5-13 titig for VOCs. Composite sample PROJECT NO:: 15-008-0265 | ı | | | | | | | 5 | | (| 0-2': Fine Sand, some gravel. | | Cleared to 6 ftbg |
| Dark brown 10 light brown 2 loose 7-10: Medium to coarse Sand. SW 0.0 ppm Moist 10 light brown 10 light brown 2 loose 10-13' Medium to coarse Sand, trace of gravel. SW 0.0 ppm Moist 15 loose 10-13' Medium to coarse Sand, trace of gravel. SW 0.0 ppm Moist 15 loose 10-13' Medium to coarse Sand, trace of gravel. SW 0.0 ppm Moist 15 loose 10-13' Medium to coarse Sand, trace of gravel. SW 0.0 ppm Moist 15 loose 10-13' Medium to coarse Sand, trace of gravel. SW 0.0 ppm Moist 15 loose 15 loo | | | | | | | NA | | NA | 2-6': I | Fine to medium Sand, and gravel. | | |
| Dark brown to light brown to coarse Sand. 10 | 6 | | | | | | | | | | | | |
| Domments: Grab sample collected @ 12.5-13 ftbg for VOCs. Composite sample PROJECT NO.: 15-008-0265 BORNG NO.: SB-10 | | | | | | | | | | 6-7': Fi | ne to medium Sand, trace of gravel. | sw | 0.0 |
| 10 10 10 10 10 10 10 10 10 10 | | | | | | | 95% | | Loose | 7 | -10': Medium to coarse Sand. | | |
| End of boring at 13 ftbg. End of boring at 13 ftbg. End of boring at 13 ftbg. 20 20 30 30 30 30 30 30 30 30 | 10 | | | | | | | | | | | | Moist |
| 20 25 30 30 30 30 30 30 30 30 30 30 30 30 30 | | | | | | | 60% | Light brown | Loose | 10-13': Me | edium to coarse Sand, trace of gravel. | | |
| 25 30 30 30 30 30 35 COMMENTS: Grab sample collected @ 12.5-13 ftbg for VOCs. Composite sample ollected from 0-13 ftbg for remaining parameters. Soil was classified according to the BORING NO.: SB-10 | 15 | | | | 1 | • | | | | | End of boring at 13 ftbg. | | |
| 25 30 30 30 30 30 35 COMMENTS: Grab sample collected @ 12.5-13 ftbg for VOCs. Composite sample ollected from 0-13 ftbg for remaining parameters. Soil was classified according to the BORING NO.: SB-10 | | | | | | | | | | | | <u></u> | |
| 30 35 COMMENTS: Grab sample collected @ 12.5-13 ftbg for VOCs. Composite sample ollected from 0-13 ftbg for remaining parameters. Soil was classified according to the BORING NO.: SB-10 | 20 | | | | | | | | | | | | |
| 30 35 COMMENTS: Grab sample collected @ 12.5-13 ftbg for VOCs. Composite sample ollected from 0-13 ftbg for remaining parameters. Soil was classified according to the BORING NO.: SB-10 | | | | | | | | | | | | | |
| 30 35 COMMENTS: Grab sample collected @ 12.5-13 ftbg for VOCs. Composite sample ollected from 0-13 ftbg for remaining parameters. Soil was classified according to the BORING NO.: SB-10 | 25 | | | | | | | | | | | | |
| 35 COMMENTS: Grab sample collected @ 12.5-13 ftbg for VOCs. Composite sample PROJECT NO.: 15-008-0265 Collected from 0-13 ftbg for remaining parameters. Soil was classified according to the BORING NO.: SB-10 | | | | | | | | | | | | | |
| 35 COMMENTS: Grab sample collected @ 12.5-13 ftbg for VOCs. Composite sample PROJECT NO.: 15-008-0265 Collected from 0-13 ftbg for remaining parameters. Soil was classified according to the BORING NO.: SB-10 | | | | | | | | | | | | | |
| COMMENTS: Grab sample collected @ 12.5-13 ftbg for VOCs. Composite sample PROJECT NO.: 15-008-0265 ollected from 0-13 ftbg for remaining parameters. Soil was classified according to the BORING NO.: SB-10 | 30 | | | | | | | | | | | | |
| COMMENTS: Grab sample collected @ 12.5-13 ftbg for VOCs. Composite sample PROJECT NO.: 15-008-0265 ollected from 0-13 ftbg for remaining parameters. Soil was classified according to the BORING NO.: SB-10 | | | | | | | | | | | | | |
| ollected from 0-13 ftbg for remaining parameters. Soil was classified according to the BORING NO.: SB-10 | | | | | | | | | | | | | |
| | | | | | | | | | | Э | | | |
| Unified Soil Classification System (USCS). | | | | | | | rs. Soil w | as classified ac | ccording to the | | BORING NO.: SB-10 | | |
| | Unified So | il Classifica | ation Sy | stem (l | JSCS). | | | | | | | | |

| | | | 1 | LiRo | Engi | ineers, | Inc. | | TEST BOI | RING LO | OG |
|--------------------------------|------------|-----------|----------|--------------|-------------|------------------------------------|--------------------------|---------|--|---------------------------|----------------------------|
| | | | | | 3 | , | | | BORING NO: | SB-11 | |
| P R OJEC T : | : | Storm 8 | s Sanita | ary Sewers | & Water M | ains in Various | Locations, Quee | ns, NY | SHEET: | 11 of | 18 |
| CLIEN T : | | Departn | nent of | Design and | d Construct | tion - OEGS - S | EQNS003 | | JOB NO.: | 15-008-0 | 2 65 |
| BORING C | ONTRAC | TOR: | | Aquifer Dril | ling & Test | ing, Inc. | | | LOCATION: | Springfi | el d Blv d . |
| G R OUN D V | VATER: | NA | | | | CAS. | SA M PLE R | TUBE | GROUND ELEVATION: | NA | |
| DATE | TIME | LEV | 'EL | TYPE | TYPE | | 5' Macros | | DATE STARTED: | May 15, | 2 017 |
| | | | | NA | DIA. | | | | DATE FINISHED: | May 15, | 2 017 |
| | | | | | WT. | | | | DRILLER: | Todd | |
| | | | | | FALL | | | | GEOLOGIST: | Ev a J a kı | ubowsk a |
| | | | | | | | | | REVIEWED BY: | | |
| | | | MPLE | | | | | DESCRIP | PTION | | |
| DEPTH | | "S" | "N" | BLOWS | REC% | | CONSISTENCY | | MATERIAL | USCS | REMARKS |
| FEET | STRATA | NO. | NO. | PER 6" | RQD% | COLOR | HARDNESS | | DESCRIPTION | | |
| 1 | | | | | | | | | 0-1': Fine Sand, some gravel. | | |
| | | | | | | | | | | | Cleared to 6 ftbg |
| į | | | | | 1 | Dark brown | | | | | |
| | | | | | NA | to light brown | NA | 1-6': F | ine to medium Sand, some gravel. | SW | |
| [| | | | | | | | | , , | | 0.0 ppm |
| 6 | | | | | | | | | | | Moist |
| 0 | ********** | | | | | | | | | | |
| | | | | | | | | | Find of hovings at C files | | |
| | | | | | | | | | End of borings at 6 ftbg | | |
| | | | | | | | | | | | |
| 10 | | | | | | | | | | | |
| | | | | | | | | | | | |
| | | | | | | | | | | | |
| | | | | | | | | | | | |
| | | | | | | | | | | | |
| | | | | | | | | | | | |
| 45 | | | | | | | | | | | |
| 15 | | | | | | | | | | | |
| 15 | | | | | | | | | | | |
| 15 | | | | | | | | | | | |
| 15 | | | | | | | | | | | |
| 15 | | | | | | | | | | | |
| 15 | | | | | | | | | | | |
| | | | | | | | | | | | |
| | | | | | | | | | | | |
| | | | | | | | | | | | |
| | | | | | | | | | | | |
| 20 | | | | | | | | | | | |
| | | | | | | | | | | | |
| 20 | | | | | | | | | | | |
| 20 | | | | | | | | | | | |
| 20 | | | | | | | | | | | |
| 20 | | | | | | | | | | | |
| 20 | | | | | | | | | | | |
| 20 | | | | | | | | | | | |
| 20 | | | | | | | | | | | |
| 20 | | | | | | | | | | | |
| 20 | | | | | | | | | | | |
| 20 | | | | | | | | | | | |
| 20 | | | | | | | | | | | |
| 20
25
30
35
OMMENT | | | | | | for VOCs. Com | | | PROJECT NO.: 15-008-0265 | | |
| 20 25 30 35 OMMENT | | og for re | maining | g paramete | | for VOCs. Com
is classified acc | | | PROJECT NO.: 15-008-0 2 65
BORING NO.: SB-11 | | |

| TR. | | | | LiR | o E | Engi | ineers, | Inc. | | TEST BOR | ING LO | OG |
|--------------------------|---------|---------|---------|-------------|----------|-----------|-------------------------------------|--------------------------|-----------|--|---------------------------|-------------------|
| | | | | | | | | | | BO R ING NO: | SB-1 2 | |
| P R OJEC T | : | Storm 8 | Sanita | ary Sewe | ers & V | Vater Ma | ains in Various | Locations, Quee | ns, NY | SHEET: | 1 2 of | 18 |
| CLIEN T : | | Departn | nent of | Design | and C | onstruct | ion - OEGS - S | EQNS003 | | JOB NO.: | 15-008-0 | 2 65 |
| BORING C | CONTRAC | TOR: | | Aquifer | Drilling | g & Testi | ing, Inc. | | | LOCATION: | M u rd ock | Ave. |
| GROUN D V | NATER: | NA | | | | | CAS. | SA M PLE R | TUBE | GROUND ELEVATION: | NA | |
| DATE | TIME | LEV | EL | TY P | E | TYPE | | 5' Macros | | DATE STARTED: | May 16, | 2 017 |
| | | | | NA | | DIA. | | | | DATE FINISHED: | May 19, | 2 017 |
| | | | | | | WT. | | | | DRILLER: | Todd | |
| | | | | | | FALL | | | | GEOLOGIS T : | Ev a J a kı | ubowsk a |
| | | | | | | 1 | | | | REVIEWED BY: | | |
| | | | MPLE | | | | | | DESCRIP | | | |
| DEPTH | | "S" | "N" | BLOV | _ | REC% | | CONSISTENCY | | MATERIAL | USCS | REMARKS |
| FEET | STRATA | NO. | NO. | PER (| 6" | RQD% | COLOR | HARDNESS | | DESCRIPTION | | |
| 1 | | | | | | | | | | 0-1': Fine Sand. | | |
| | | | | | | | | | | | | Cleared to 6 ftbg |
| | | | | | | | Dark brown | | | | | |
| | | | | | | NA | to light brown | NA | 1-6'· F | ine to medium Sand, some gravel. | | |
| | | | | | | | J | | 10.1 | me to medium dana, some graven | | 0.0 ppm |
| | | | | | | | | | | | | Moist |
| 6 | | | | | | | | | | | sw | |
| | | | | | | | | | | 6-7': Fine Sand and gravel. | | 0.0 ppm |
| | | | | | | 100% | Light brown | Loose | | | | FF |
| | | | | | | 10070 | Light brown | 20036 | 7-10': Me | dium to coarse Sand, trace of gravel. | | Maia |
| 10 | | | | | | | | | | | | Moist |
| | | | | | | | | | | | | 0.0 ppm |
| | | | | | | 70% | Light brown | Loose | 10 | 0-12': Medium to coarse Sand. | | Moist |
| 20 25 30 | | | | | | | | | | End of boring at 12 ftbg. | | |
| 35 COMMEN | | | | | | | ig for VOCs. Co
as classified ac | omposite sample |) | PROJECT NO.: 15-008-0 2 65
BORING NO.: SB-1 2 | | |
| Unified Soi | | | | | | | | <u>-</u> | | | | |
| | | , | , | , | | | | | | | | |

| | | | 1 | LiRe | o Eng | ineers, | TEST BORING LOG | | | | | |
|---------------------------|--------------|---------|---------|-----------|----------------|---------------------|--------------------------|------------|------------------------------------|--------------------------|-------------------|--|
| | | | | | O | , | | | BORING NO: | SB-13 | | |
| P R OJEC T | : | Storm 8 | Sanita | ary Sewe | ers & Water N | /lains in Various | Locations, Quee | ns, NY | SHEET: 13 of 18 | | | |
| CLIEN T : | | Departn | nent of | Design | and Construc | ction - OEGS - S | SEQNS003 | | JOB NO.: | 15-008-0 |) 2 65 | |
| BO R ING C | CONTRAC | TOR: | | Aquifer I | Drilling & Tes | ting, Inc. | | | LOCATION: | Colfax S | St. | |
| G R OUN D V | WATER: | NA | | | | CAS. | SA M PLE R | TUBE | GROUND ELEVATION: | NA | | |
| DATE | TIME | LEV | EL | TYPE | TYPE | | 5' Macros | | DATE STARTED: | May 16, | 2 017 | |
| | | | | NA | DIA. | | | | DATE FINISHED: | May 18, | 2 017 | |
| | | | | | WT. | | | | DRILLER: | Todd | | |
| | | | | | FALL | | | | GEOLOGIS T : | Ev a J a k | ubowsk a | |
| | | | | | | | | | REVIEWED BY: | | | |
| | | | MPLE | | | | | DESCRIP | | | | |
| DEPTH | | "S" | "N" | BLOW | - | 4 | CONSISTENCY | | MATERIAL | USCS | REMARKS | |
| FEET | STRATA | NO. | NO. | PER 6 | o" RQD% | COLOR | HARDNESS | | DESCRIPTION | | | |
| 1 | | | | | | | | (|)-1': Fine Sand, some gravel. | | | |
| | | | | | | | | | | | Cleared to 6 ftbg | |
| | | | | | NA NA | Dark brown to brown | NA | 1-6': F | ine to medium Sand, some gravel. | | | |
| 6 | | | | | | | | | | | 0.0 ppm
Moist | |
| | | | | | 100% | Very light brown to | Lanna | C 40'. M | adium to occupe Cond. come movel | SW | 0.0 ppm | |
| 10 | | | | | 100% | beige | Loose | 0-10 . IVI | edium to coarse Sand, some gravel. | | Moist | |
| | | | | | 50% | Beige | Loose | 10- | 13': Fine Sand, trace of gravel. | | 0.0 ppm
Moist | |
| | | | | | | | | | | | | |
| 15 | | | | | | | | | End of boring at 13 ftbg. | | | |
| | | | | | | | | | | | | |
| 20 | | | | | | | | | | | | |
| | | | | | | | | | | | | |
| | | | | | | | | | | | | |
| 25 | | | | | | | | | | | | |
| | | | | | | | | | | | | |
| 30 | | | | | | | | | | | | |
| | | | | | | | | | | | | |
| 35 | | | | | | | | | | | | |
| COMMEN | TS: | Grah co | mnlo o | ollectod | @ 12 E 12 H | ha for VOCs | omnocito comple | | PROJECT NO.: 15-008-0 2 65 | | | |
| | | | | | | | composite sample | 7 | BORING NO.: SB-13 | | | |
| | il Classific | | | | neters. Soll V | was classified a | cording to the | | DUNING INU 3D-13 | | | |
| 04 001 | 5.4651116 | o., Oy | (0 | . 555). | | | | | | | | |

| II. | | | 1 | LiR | o Eng | ineers, | TEST BORING LOG | | | | | | |
|------------------------|----------|-----------|----------|--------------------|-----------------|------------------|--------------------------|-----------|---|--------------------------|----------------------|-------|--|
| | | | | | | <u> </u> | | | BORING NO: | SB-1 4 | | | |
| ROJECT | : | Storm & | k Sanita | ary Sewe | ers & Water M | lains in Various | Locations, Quee | ns, NY | SHEET: | 1 4 of 18 | | | |
| .IEN T : | | Departr | nent of | Design | and Construc | tion - OEGS - S | EQNS003 | | JOB NO.: | 15-008-0 | 15-008-0 2 65 | | |
| O R ING (| CONTRAC | TOR: | | Aquifer | Drilling & Test | ting, Inc. | | | LOCATION: | 2 11 th St | 211th St. | | |
| ROUND | WATER: | NA | | | | CAS. | SA M PLE R | TUBE | GROUND ELEVATION: | NA | | | |
| DATE | TIME | LEV | 'EL | TYP | E TY PE | | 5' Macros | | DATE STARTED: | May 17, | 2 017 | | |
| | | | | NA | DIA. | | | | DATE FINISHED: | May 19, | 2 017 | | |
| | | | | ــــــ | WT. | | | | DRILLER: | Todd | | | |
| | | | | <u> </u> | FALL | | | | GEOLOGIST: | Ev a J a k | ubowsk a | | |
| | <u> </u> | | | | | • | | | REVIEWED BY: | | | | |
| | | | MPLE | | | | | DESCRI | | | | | |
| DEPTH | | "S" | "N" | BLOW | - | 1 | CONSISTENCY | | MATERIAL | USCS | REMARKS | | |
| FEET | STRATA | NO. | NO. | PER 6 | 6" RQD% | COLOR | HARDNESS | | DESCRIPTION | | | | |
| 1 | | | | | | | | C | -1': Fine Sand and red bricks. | | | | |
| | | | | | | | | | | | Cleared to 6 ftbg | | |
| | | | | | | Dark brown | | | | | | | |
| | | | | | NA | to light brown | NA | 1-6': Fi | ne to medium Sand, trace of gravel. | | | | |
| | | | | $\vdash \vdash$ | - | | | | | | 0.0 ppm | | |
| | | | | $\vdash \vdash$ | | | | | | | Moist | | |
| 6 | | | | \vdash | | | | | | _ | | | |
| | | | | $ldsymbol{\sqcup}$ | | | | | 6-8': Fine to medium Sand. | SW | 0.0 ppm | | |
| | | | | | 100% | Dark brown | | | | | |
I | |
| | | | | | 10070 | to light brown | 20000 | 8-1∩'· N/ | edium to coarse Sand, some gravel. | | Moist | | |
| 10 | | | | | | | | 0-10.W | edidili to coarse Sand, some graver. | | MOIST | | |
| | | | | | | | | | | | | | |
| | | | | \vdash | 60% | Light brown | Loose | 10-13'· N | Medium to coarse Sand, some gravel. | | 0.0 ppm | | |
| | | | | \vdash | 0070 | Light brown | 20030 | 10 10.11 | dediction to coarse dana, some graver. | | Moist | | |
| | | | | oxdot | | | | | | | | | |
| | | | | | | | | | | | | | |
| 15 | | | | | | | | | End of boring at 13 ftbg. | | | | |
| | | | | | | | | | | | | | |
| | | | | | | | | | | | | | |
| | | | | | | | | | | | | | |
| | 1 | | | | | | | | | | | | |
| 20 | • | | | | | | | | | | | | |
| 20 | | | | | | | | | | | | | |
| | - | | | | | | | | | | | | |
| | _ | | | | | | | | | | | | |
| | | | | | | | | | | | | | |
| | | | | | | | | | | | | | |
| 25 | | | | | | | | | | | | | |
| | | | | | | | | | | | | | |
| | • | | | | | | | | | | | | |
| | • | | | | | | | | | | | | |
| | ł | | | | | | | | | | | | |
| | - | | | | | | | | | | | | |
| _ | .l | | | | | | | | | | | | |
| 30 | | | | | | | | | | | | | |
| 30 | | | | | | | | | | | | | |
| 30 |] | | | | | | | | | | | | |
| 30 | | | | | | | | | | | | | |
| 30 | | | | | | | | | | | | | |
| | | | | | | | | | | | | | |
| 35 | Te | Grab ca | mple e | -ollocto-d | I @ 12 E 12 W | og for VOCa | amposito compl | | DBO IECT NO - 15 009 0265 | | | | |
| 35
D MM EN | | | | | | | omposite sample |) | PROJECT NO.: 15-008-0265 | | | | |
| 35
MMEN
lected f | | tbg for r | emainir | ng parar | | og for VOCs. C | | 9 | PROJECT NO.: 15-008-0265
BORING NO.: SB-14 | | | | |

| IR. | | | 1 | LiRe | o En | gin | eers, | Inc. | | TEST BOF | RING LO | OG | | |
|--------------------------|---------------|---------|---------|-----------|------------|------------|----------------------|-------------------------------------|--------------|---------------------------------------|----------------------------|-------------------|--|--|
| | | | | | | • | , | | | BORING NO: | SB-15 | | | |
| P R OJEC T | : | Storm & | Sanita | ary Sewe | ers & Wate | er Mains | in Various | Locations, Quee | ens, NY | SHEET: 15 of 18 | | | | |
| CLIEN T : | | Departn | nent of | Design | and Cons | truction - | - OEGS - S | SEQNS003 | | JOB NO.: | 15-008-0 2 65 | | | |
| BO R ING (| CONTRAC | TOR: | | Aquifer I | Drilling & | Testing, | Inc. | | | LOCATION: | N a s h vill | e Blv d . | | |
| GROUN D \ | WATER: | NA | | | | | CAS. | SA M PLE R | TUBE | GROUND ELEVATION: | NA | | | |
| DATE | TIME | LEV | EL | TYP | E TY | PE | | 5' Macros | | DATE STARTED: | May 17, | 2 017 | | |
| | | | | NA | DI | ۹. | | | | DATE FINISHED: | May 22, | 2 017 | | |
| | | | | | W | Γ. | | | | DRILLER: | Todd | | | |
| | | | | | FAI | _L | | | | GEOLOGIST: | Ev a J a k | ubowsk a | | |
| | | | | | | | | | | REVIEWED BY: | | | | |
| | | SAI | MPLE | | | | | | DESCRIP | TION | | | | |
| DEPTH | | "S" | "N" | BLOW | /S REC | : % | | CONSISTENCY | | MATERIAL | USCS | REMARKS | | |
| FEET | STRATA | NO. | NO. | PER 6 | o" RQI | 0% | COLOR | HARDNESS | | DESCRIPTION | | | | |
| 1 | | | | | | | | | | 0-2': Fine Sand and gravel. | | Cleared to 6 ftbg | | |
| 6 | | | | | N/ | Δ | wn to light
brown | NA | 2-6': | Fine to medium Sand, and gravel. | | 0.0 ppm
Moist | | |
| | | | | | 95 | % Lig | ght brown | Loose | | 6-9': Fine to medium Sand. | SW | 0.0 ppm | | |
| 10 | | | | | | | | | 9-10': Me | dium to coarse Sand, trace of gravel. | | Moist | | |
| | | | | | 80' | % Lig | ght brown | Loose | 10-14': N | fedium to coarse Sand, some gravel. | | 0.0 ppm
Moist | | |
| 15 | | | | | | | | | | End of boring at 14 ftbg. | | | | |
| 20 | | | | | | | | | | | _ | | | |
| 25 | | | | | | | | | | | | | | |
| | | | | | | | | | | | | | | |
| 30 | | | | | | | | | | | | | | |
| | | | | | | | | | | | | | | |
| 35 | ł | | | | | | | | | | | | | |
| 35
COMMEN | TS: | Grah co | mnlo o | ollectod | @ 12 5 1 | 4 ftha fo | r VOCs C | `omnocito compl | 9 | PROJECT NO.: 15-008-0 2 65 | | | | |
| | | | | | | | | Composite sample
ccording to the | 5 | BORING NO.: SB-15 | | | | |
| | il Classifica | | | | 1151513. J | un was C | แนงงากเซน ส | coording to trie | | DOMINO NO OD-10 | | | | |
| | | | | /- | | | | | | | | | | |

| | | | 1 | LiRo | Eng | ineers, | TEST BORING LOG | | | | | |
|--------------------------|---------------|---------|-----------|------------|---------------|-------------------|--------------------------|-----------|---------------------------------------|----------------------|---|--|
| | | | | | | | | | BORING NO: | SB-16 | | |
| P R OJEC T | : | Storm & | Sanita | ary Sewer | s & Water M | lains in Various | Locations, Quee | ns, NY | SHEET: 16 of 18 | | | |
| CLIEN T : | | Departn | nent of | Design a | nd Construc | tion - OEGS - S | EQNS003 | | JOB NO.: | 15-008-0 2 65 | | |
| BO R ING (| CONTRAC | TOR: | | Aquifer D | rilling & Tes | ting, Inc. | | | LOCATION: | Sp r ingfi | el d Blv d . | |
| GROUN D \ | WATER: | NA | | | | CAS. | SA M PLE R | TUBE | GROUND ELEVATION: | NA | | |
| DATE | TIME | LEV | EL | TYPE | TYPE | | 5' Macros | | DATE STARTED: | May 17, | 2 017 | |
| | | | | NA | DIA. | | | | DATE FINISHED: | May 19, | 2 017 | |
| | | | | | WT. | | | | DRILLER: | Todd | | |
| | | | | | FALL | | | | GEOLOGIS T : | Eva Jakı | ubowsk a | |
| | | | | | | | | | REVIEWED BY: | | | |
| | | SAM | MPLE | | | | | DESCRIF | TION | | | |
| DEPTH | | "S" | "N" | BLOWS | REC% | | CONSISTENCY | | MATERIAL | USCS | REMARKS | |
| FEET | STRATA | NO. | NO. | PER 6" | RQD% | COLOR | HARDNESS | | DESCRIPTION | | | |
| | | | | | 1 | | | 0.25 Ein | e to medium Sand and red bricks (fill | | | |
| 1 | | | | | _ | | | 0-2 : Fin | material). | FILL | Classed to C tthe | |
| | | | | | 4 | | | | a.c.i.a.j. | | Cleared to 6 hbg | |
| | | | | | NA | Dark brown | NA | | | | | |
| | | | | | _ | to light brown | | 2-6' | Fine to medium Sand, and gravel. | | 0.0 | |
| | | | | | | | | ∪. | to modium odina, and graven. | | Cleared to 6 ftbg 0.0 ppm Moist 0.0 ppm | |
| 6 | | | | | 7 | | | | | | | |
| | | | | | | | | | | 1 | | |
| | | | | - | - | | | | | SW | 0.0 ppm | |
| | | | | | 100% | Light brown | Loose | 6-10': M | edium to coarse Sand, some gravel. | SVV | | |
| | | | | | | | | | | | Moist | |
| 10 | | | | | | | | | | | | |
| | | | | | | | | | | | | |
| | | | | | 60% | Light brown | Loose | 10-13': N | ledium to coarse Sand, some gravel. | | | |
| | | | | | - | 3 | | | , | | Moist | |
| | | | | | | | | | | | | |
| | | | | | | | | | | | | |
| 15 | | | | | | | | | End of boring at 13 ftbg. | | | |
| | | | | | | | | | | | | |
| | | | | | | | | • | | | | |
| | | | | | | | | | | | | |
| | - | | | | | | | | | | | |
| | - | | | | | | | | | | | |
| 20 | | | | | | | | | | | | |
| | | | | | | | | | | | | |
| | | | | | | | | | | | | |
| | | | | | | | | | | | | |
| | 1 | | | | | | | | | | | |
| 25 | 1 | | | | | | | | | | | |
| 25 | - | | | | | | | | | | | |
| | 1 | | | | | | | | | | | |
| |] | | | | | | | | | | | |
| | | | | | | | | | | | | |
| | 1 | | | | | | | | | | | |
| 30 | 1 | | | | | | | | | | | |
| 30 | 1 | | | | | | | | | | | |
| | 1 | | | | | | | | | | | |
| | 1 | | | | | | | | | | | |
| · <u> </u> | | | | | | | | | | | | |
| | 1 | | | | | | | | | | | |
| 35 | 1 | | | | | | | | | | | |
| COMMEN | TQ: | Grah as | mnle e | ollected 6 | n 12 5 12 4 | ng for VOCa | omnocito comele | | PROJECT NO.: 15-008-0 2 65 | | | |
| | | | | | | | omposite sample | 7 | | | | |
| | rom 0-13 f | | | | eters. Soil v | vas classified ad | cording to the | | BORING NO.: SB-16 | | | |
| ספ משווויכ | ııı CıassiilC | auun Sy | sieiii (l | J3U3). | | | | | | | | |
| | | | | | | | | | | | | |

| 71- 1 | | | 1 | LiR | o En | gineers | | TEST BORING LOG | | | | | |
|----------------------|---------|---------|----------|---------|------------|-----------------------|--------------------------|-----------------|--|--------------------------|-------------------|--|--|
| | | | | | | O | | | BORING NO: | SB-17 | | | |
| ROJECT | | Storm 8 | s Sanita | ry Sew | ers & Wat | er Mains in Vario | us Locations, Que | ens, NY | SHEET: 17 of 18 | | | | |
| LIENT: | | Departn | nent of | Design | and Cons | truction - OEGS | - SEQNS003 | | JOB NO.: | 15-008-0 |) 2 65 | | |
| ORING C | CONTRAC | TOR: | , | Aquifer | Drilling & | Testing, Inc. | | | LOCATION: | 115 th A | /e. | | |
| ROUND | WATER: | NA | | | | CAS. | SA M PLE R | TUBE | GROUND ELEVATION: | NA | | | |
| DATE | TIME | LEV | 'EL | TYP | E TY | PE | 5' Macros | | DATE STARTED: | May 17, | 2 017 | | |
| | | | | NA | \ DI | ۹. | | | DATE FINISHED: | May 19, | 2 017 | | |
| | | | | | W | Γ. | | | DRILLER: | Todd | | | |
| | | | | | FA | _L | | | GEOLOGIST: | Ev a J a k | ubowsk a | | |
| | | | | | | | | | REVIEWED BY: | | | | |
| | | | MPLE | | | | _ | DESCRIF | | | | | |
| DEPTH | | "S" | "N" | BLOV | | 2% | CONSISTENCY | | MATERIAL | USCS | REMARKS | | |
| FEET | STRATA | NO. | NO. | PER | 6" RQ | 0% COLOR | HARDNESS | | DESCRIPTION | | | | |
| 1 | | | | | | Dark browi | n NA | 0 6'. | Fine to medium Sand with gravel. | | Cleared to 6 ftbg | | |
| 6 | | | | | | to brown | IVA | 0-6. | rine to medium Sand with graver. | | 0.0 ppm
Moist | | |
| | | | • | | 90 | % Light brow | n Loose | 6-10': F | ne to medium Sand, trace of gravel. | | 0.0 ppm | | |
| 10 | | | • | | | | | | | SW | Moist | | |
| 15 | | | | | 80 | % Light red-
brown | Loose | 10-15': M | edium to coarse Sand, trace of grave | l. | 0.0 ppm
Moist | | |
| 13 | | | | | 80 | % Light red-
brown | Loose | 15-18': M | edium to coarse Sand, trace of grave | I. | 0.0 ppm
Moist | | |
| 20 | | | | | | | | | End of boring at 18 ftbg | | | | |
| 25 | | | | | | | | | | _ | | | |
| |] | | | | | | | | | | | | |
| 30 | | | | | | | | | | | | | |
| 35
O MM EN | | | | | | | Composite sampl | e | PROJECT NO.: 15-008-0 2 65
BORING NO.: SB-17 | | | | |

| | | | I | LiRo | Eng | ineers, | Inc. | | TEST BOR | RING LO | OG |
|----------------------------|------------|------------|----------|--------------|-------------|------------------|--------------------------|---|--|---------------------------|---------------------------------------|
| | | | | | | | | | BORING NO: | SB-18 | |
| P R OJEC T : | : | Storm & | Sanita | ry Sewers | & Water M | lains in Various | Locations, Quee | ens, NY | SHEET: | 18 of | 18 |
| CLIEN T : | | Departm | ent of I | Design and | d Construct | tion - OEGS - S | EQNS003 | | JOB NO.: | 15-008-0 |) 2 65 |
| BORING C | CONTRAC | TOR: | P | Aquifer Dril | ling & Test | ing, Inc. | | | LOCATION: | 115 th Av | /e. |
| G R OUN D V | NATER: | NA | | | | CAS. | SA M PLE R | TUBE | GROUND ELEVATION: | NA | |
| DATE | TIME | LEV | EL | TYPE | TYPE | | 5' Macros | | DATE STARTED: | May 17, | 2 017 |
| | | | | NA | DIA. | | | | DATE FINISHED: | May 22, | 2 017 |
| | | | | | WT. | | | | DRILLER: | Todd | |
| | | | | | FALL | | | | GEOLOGIST: | Ev a J a kı | ubowsk a |
| | | | | | | | | | REVIEWED BY: | | |
| | | | MPLE . | | | | | DESCRIP | | | |
| DEPTH | | "S" | "N" | BLOWS | REC% | | CONSISTENCY | | MATERIAL | USCS | REMARKS |
| FEET | STRATA | NO. | NO. | PER 6" | RQD% | COLOR | HARDNESS | | DESCRIPTION | | |
| 6 | | | - | | NA | Dark brown | NA | 0-6': | Fine to medium Sand with gravel. | | Cleared to 6 ftbg
0.0 ppm
Moist |
| 10 | | | - | | 100% | Light brown | Loose | 6-10': F | ine to medium Sand, trace of gravel. | sw | 0.0 ppm
Moist |
| 15 | | | - | | 100% | Light brown | Loose | 10-15': Medium to coarse Sand, trace of gravel. | | | 0.0 ppm
Moist |
| | | | - | | 70% | Light brown | Loose | 15-18': M | edium to coarse Sand, trace of gravel | | 0.0 ppm
Moist |
| 20 | | | | | | | | | End of boring at 18 ftbg | | |
| 25 | | | | | | | | | | | |
| | | | | | | | | | | | |
| 35 | | | | | | | | | | | |
| 35
CO MM EN | TS: | Grab sa | mple co | ollected @ | 17.5-18 ftb | og for VOCs. C | omposite sample | e | PROJECT NO.: 15-008-0 2 65 | | |
| COMMEN | rom 0-18 f | tbg for re | emainin | ng paramet | | og for VOCs. C | | e | PROJECT NO.: 15-008-0 2 65
BORING NO.: SB-18 | | |



APPENDIX C LABORATORY ANALYTICAL RESULTS

Included on Attached CD

July 13, 2017

DDC Project No.: SEQNS003/HWQ1195 HAZ. - 61 Version Date: May 16, 2022



DATA FOR

VOLATILE ORGANICS SEMI-VOLATILE ORGANICS GC SEMI-VOLATILES METALS GENERAL CHEMISTRY

PROJECT NAME: COLFAX ST. QUEENS PHASE II

LIRO ENGINEERS, INC. 690 Delaware Ave.

Buffalo, NY - 14209

Phone No: 716-882-5476

ORDER ID: I3199

ATTENTION: Amy Hewson







Date: 05/24/2017 Dear Amy Hewson, 9 soil samples for the Colfax St. Queens Phase II project were received on 05/17/2017. The analytical fax results for those samples requested for an expedited turn around time may be seen in this report. Please contact me if you have any questions or concerns regarding this report. The invoice for this workorder is also attached to the e-mail. Regards, Loreana Davi Loreana@chemtech.net

CHAIN OF CUSTODY RECORD

284 Sheffield Street, Mountainside, NJ 07092 (908) 789-8900 Fax (908) 789-8922 www.chemtech.net

CHEMTECH PROJECT NO. $\frac{1}{2}$ QUOTE NO. $\frac{1}{2}$ COC Number 04.1307

| RELINQUISHED BY SAN POLETY DATE TIME: 1 1 1 1 RECEIVED BY: | SAMPLE CUSTODY MUST B | 10. | 9. | 8. | 7. | - - (DIM) | 27 | -08-comp | 3. 56-08-5,5-6.0 | 2. 5b-04-comp | 1. 36-04-5,5-6.0' | CHEMTECH SAMPLE ID PROJECT SAMPLE IDENTIFICATION | ₹ | /ED TAT: DE YES D NO | FAX: DAYS DAYS | DATA TURNAF | PHONE: 716 882 547 (FAX: | ATTENTION: MMY HOWSON | CITY: BIOCKLUM STATE: UT ZIP: 11: | 703 KOY | COMPANY: URO ENCH PRESENT TO: | CLIENT INFORMATION | CHAIN OF CUSTODY RECORD | |
|--|--|-----|------|-----|-----|---------------------|-----------------|--------------------|--------------------|---------------|---------------------|---|----------------------|--|--|------------------------------|--------------------------|---------------------------------------|---|-------------------------|--|----------------------------|-------------------------|-----------------------------------|
| AECEIVED BY: Conditions of bottles or coolers at receipt: Comments: Comments: | SAMPLE CUSTODY MUST BE DOCUMENTED BELOW EACH TIME SAMPLES CHANGE POSSESSION INCLUDING COURIER DELIVERY | | | | | 501 X 1 1125 3 XXXX | Soil X IIZO I X | 50il × 1305 3 ×××× | 5011 × 1300 i × | | 501 X515171015 1 X | SAMPLE SAMPLE SAMPLE SAMPLE SAMPLE TYPE COLLECTION SAMPLE | | ☐ LEVEL 3: Results (plus results raw data) + QC ☐ LEVEL 4: Results + QC (all raw data) | LEVEL 1: Results only | DATA DELIVERABLE INFORMATION | PHONE: 716 882 5476 FAX: | e-mail: NEWSONG & IND. GOW ATTENTION: | 211 PROJECT MANAGER: AWN W HOWSON CITY: | DO8-OZGSTION: QUEUNS NY | PROJECT NAME: SOLWERS STORM/ WELLOW BILL TO: | RMATION | | (908) 789-8900 Fax (908) 789-8922 |
| Non Compliant Cooler Temp. 5.063 | | NS0 | 03/H | , ; | 195 | | | X | | X | Н | 7 8 9 E-I | Y 6 7 7 8 9 COMMENTS | 3 | A STATE OF THE STA | XXXXXXX | ANALYSIS | PHONE: | STATE: ZIP: | Same | PO#: | CLIENT BILLING INFORMATION | COC Number 04.1307 | QUOTE NO. 13/99 |

Revision 8/2007

WHITE - CHEMTECH COPY FOR RETURN TO CLIENT

YELLOW - CHEMTECH COPY PINK - SAMPLER COPY

Sample Wt/Vol:

5.01

Units:

g

284 Sheffield Street, Mountainside, NJ 07092 Phone: 908 789 8900 Fax: 908 789 8922

Report of Analysis

Client: LiRo Engineers, Inc. Date Collected: 05/15/17 Project: Colfax St. Queens Phase II Date Received: 05/17/17 Client Sample ID: SB-04-5.5-6.0 SDG No.: I3199 Matrix: SOIL Lab Sample ID: I3199-01 Analytical Method: SW8260 % Moisture: 4.6

Final Vol:

5000

uL

Soil Aliquot Vol: uL Test: VOCMS Group1

GC Column: RTX-VMS ID: 0.18 Level: LOW

File ID/Qc Batch: Dilution: Prep Date Date Analyzed Prep Batch ID

VD053475.D 1 05/18/17 14:01 VD051817

| CAS Number | Parameter | Conc. | Qualifier | MDL | LOD | LOQ / CRQL | Units(Dry Weight) |
|------------|--------------------------------|-------|-----------|------|------|------------|-------------------|
| TARGETS | | | | | | | |
| 75-71-8 | Dichlorodifluoromethane | 5.2 | U | 0.52 | 0.52 | 5.2 | ug/Kg |
| 74-87-3 | Chloromethane | 5.2 | U | 0.52 | 0.52 | 5.2 | ug/Kg |
| 75-01-4 | Vinyl Chloride | 5.2 | U | 0.52 | 0.52 | 5.2 | ug/Kg |
| 74-83-9 | Bromomethane | 5.2 | U | 1 | 1 | 5.2 | ug/Kg |
| 75-00-3 | Chloroethane | 5.2 | U | 0.52 | 0.52 | 5.2 | ug/Kg |
| 75-69-4 | Trichlorofluoromethane | 5.2 | U | 0.52 | 0.52 | 5.2 | ug/Kg |
| 76-13-1 | 1,1,2-Trichlorotrifluoroethane | 5.2 | U | 0.52 | 0.52 | 5.2 | ug/Kg |
| 75-65-0 | Tert butyl alcohol | 26.2 | U | 7.8 | 26.2 | 26.2 | ug/Kg |
| 75-35-4 | 1,1-Dichloroethene | 5.2 | U | 0.52 | 0.52 | 5.2 | ug/Kg |
| 67-64-1 | Acetone | 26.2 | U | 2.6 | 2.6 | 26.2 | ug/Kg |
| 75-15-0 | Carbon Disulfide | 5.2 | U | 0.52 | 0.52 | 5.2 | ug/Kg |
| 1634-04-4 | Methyl tert-butyl Ether | 5.2 | U | 0.52 | 0.52 | 5.2 | ug/Kg |
| 79-20-9 | Methyl Acetate | 5.2 | U | 1 | 1 | 5.2 | ug/Kg |
| 75-09-2 | Methylene Chloride | 5.2 | U | 0.52 | 0.52 | 5.2 | ug/Kg |
| 156-60-5 | trans-1,2-Dichloroethene | 5.2 | U | 0.52 | 0.52 | 5.2 | ug/Kg |
| 75-34-3 | 1,1-Dichloroethane | 5.2 | U | 0.52 | 0.52 | 5.2 | ug/Kg |
| 110-82-7 | Cyclohexane | 5.2 | U | 0.52 | 0.52 | 5.2 | ug/Kg |
| 78-93-3 | 2-Butanone | 26.2 | U | 3.3 | 7.8 | 26.2 | ug/Kg |
| 56-23-5 | Carbon Tetrachloride | 5.2 | U | 0.52 | 0.52 | 5.2 | ug/Kg |
| 156-59-2 | cis-1,2-Dichloroethene | 5.2 | U | 0.52 | 0.52 | 5.2 | ug/Kg |
| 74-97-5 | Bromochloromethane | 5.2 | U | 0.52 | 0.52 | 5.2 | ug/Kg |
| 67-66-3 | Chloroform | 5.2 | U | 0.52 | 0.52 | 5.2 | ug/Kg |
| 71-55-6 | 1,1,1-Trichloroethane | 5.2 | U | 0.52 | 0.52 | 5.2 | ug/Kg |
| 108-87-2 | Methylcyclohexane | 5.2 | U | 0.52 | 0.52 | 5.2 | ug/Kg |
| 71-43-2 | Benzene | 5.2 | U | 0.4 | 0.52 | 5.2 | ug/Kg |
| 107-06-2 | 1,2-Dichloroethane | 5.2 | U | 0.52 | 0.52 | 5.2 | ug/Kg |
| 79-01-6 | Trichloroethene | 5.2 | U | 0.52 | 0.52 | 5.2 | ug/Kg |
| 78-87-5 | 1,2-Dichloropropane | 5.2 | U | 0.27 | 0.52 | 5.2 | ug/Kg |
| 75-27-4 | Bromodichloromethane | 5.2 | U | 0.52 | 0.52 | 5.2 | ug/Kg |
| 108-10-1 | 4-Methyl-2-Pentanone | 26.2 | U | 2.6 | 2.6 | 26.2 | ug/Kg |
| 108-88-3 | Toluene | 5.2 | U | 0.52 | 0.52 | 5.2 | ug/Kg |
| 10061-02-6 | t-1,3-Dichloropropene | 5.2 | U | 0.52 | 0.52 | 5.2 | ug/Kg |

DDC Project No.: SEQNS003/HWQ1195 HAZ. - 65 Version Date: May 16, 2022

Report of Analysis

Client: LiRo Engineers, Inc. Date Collected: 05/15/17

Project: Colfax St. Queens Phase II Date Received: 05/17/17

Client Sample ID: SB-04-5.5-6.0 SDG No.: I3199

Leb Sample ID: Source I3199 Of Source I319

Lab Sample ID:13199-01Matrix:SOILAnalytical Method:SW8260% Moisture:4.6

Sample Wt/Vol: 5.01 Units: g Final Vol: 5000 uL

Soil Aliquot Vol: uL Test: VOCMS Group1

GC Column: RTX-VMS ID: 0.18 Level: LOW

File ID/Qc Batch: Dilution: Prep Date Date Analyzed Prep Batch ID
VD053475.D 1 05/18/17 14:01 VD051817

| CAS Number | Parameter | Conc. | Qualifier | MDL | LOD | LOQ / CRQL | Units(Dry Weight) |
|--------------|-----------------------------|--------|-----------|----------|------|------------|-------------------|
| 10061-01-5 | cis-1,3-Dichloropropene | 5.2 | U | 0.52 | 0.52 | 5.2 | ug/Kg |
| 79-00-5 | 1,1,2-Trichloroethane | 5.2 | U | 0.94 | 1 | 5.2 | ug/Kg |
| 591-78-6 | 2-Hexanone | 26.2 | U | 2.6 | 2.6 | 26.2 | ug/Kg |
| 124-48-1 | Dibromochloromethane | 5.2 | U | 0.52 | 0.52 | 5.2 | ug/Kg |
| 106-93-4 | 1,2-Dibromoethane | 5.2 | U | 0.52 | 0.52 | 5.2 | ug/Kg |
| 127-18-4 | Tetrachloroethene | 5.2 | U | 0.52 | 0.52 | 5.2 | ug/Kg |
| 108-90-7 | Chlorobenzene | 5.2 | U | 0.52 | 0.52 | 5.2 | ug/Kg |
| 100-41-4 | Ethyl Benzene | 5.2 | U | 0.52 | 0.52 | 5.2 | ug/Kg |
| 179601-23-1 | m/p-Xylenes | 10.5 | U | 0.75 | 1 | 10.5 | ug/Kg |
| 95-47-6 | o-Xylene | 5.2 | U | 0.52 | 0.52 | 5.2 | ug/Kg |
| 100-42-5 | Styrene | 5.2 | U | 0.47 | 0.52 | 5.2 | ug/Kg |
| 75-25-2 | Bromoform | 5.2 | U | 0.77 | 1.6 | 5.2 | ug/Kg |
| 98-82-8 | Isopropylbenzene | 5.2 | U | 0.5 | 0.52 | 5.2 | ug/Kg |
| 79-34-5 | 1,1,2,2-Tetrachloroethane | 5.2 | U | 0.48 | 0.52 | 5.2 | ug/Kg |
| 541-73-1 | 1,3-Dichlorobenzene | 5.2 | U | 0.39 | 0.52 | 5.2 | ug/Kg |
| 106-46-7 | 1,4-Dichlorobenzene | 5.2 | U | 0.43 | 0.52 | 5.2 | ug/Kg |
| 95-50-1 | 1,2-Dichlorobenzene | 5.2 | U | 0.52 | 0.52 | 5.2 | ug/Kg |
| 96-12-8 | 1,2-Dibromo-3-Chloropropane | 5.2 | U | 0.91 | 5.2 | 5.2 | ug/Kg |
| 120-82-1 | 1,2,4-Trichlorobenzene | 5.2 | U | 0.52 | 0.52 | 5.2 | ug/Kg |
| 87-61-6 | 1,2,3-Trichlorobenzene | 5.2 | U | 0.52 | 1 | 5.2 | ug/Kg |
| SURROGATES | | | | | | | |
| 17060-07-0 | 1,2-Dichloroethane-d4 | 45.5 | | 56 - 120 | | 91% | SPK: 50 |
| 1868-53-7 | Dibromofluoromethane | 40.8 | | 57 - 135 | | 82% | SPK: 50 |
| 2037-26-5 | Toluene-d8 | 38.6 | | 67 - 123 | | 77% | SPK: 50 |
| 460-00-4 | 4-Bromofluorobenzene | 39.1 | | 33 - 141 | | 78% | SPK: 50 |
| INTERNAL STA | | | | | | | |
| 363-72-4 | Pentafluorobenzene | 312585 | 6.2 | | | | |
| 540-36-3 | 1,4-Difluorobenzene | 524585 | 7.31 | | | | |
| 3114-55-4 | Chlorobenzene-d5 | 493796 | 11.48 | | | | |
| 3855-82-1 | 1,4-Dichlorobenzene-d4 | 249587 | 13.83 | | | | |



Report of Analysis

Client: LiRo Engineers, Inc.

Project: Colfax St. Queens Phase II

Client Sample ID: SB-04-5.5-6.0

Lab Sample ID: I3199-01

Analytical Method: SW8260

Sample Wt/Vol: 5.01 Units: g

Soil Aliquot Vol:

GC Column: RTX-VMS ID: 0.18

Date Collected:

05/15/17

Date Received: 05/17/17

SDG No.: I3199

Matrix:

Final Vol:

SOIL E: 4.6

% Moisture:

5000

uL

Test:

VOCMS Group1

Level: LOW

File ID/Qc Batch:

VD053475.D

Dilution:

Prep Date

uL

Date Analyzed

Prep Batch ID

05/18/17 14:01

VD051817

CAS Number

Parameter

Conc.

Qualifier

MDL

LOD LOQ

LOQ / CRQL

Units

U = Not Detected

LOQ = Limit of Quantitation

MDL = Method Detection Limit

LOD = Limit of Detection

E = Value Exceeds Calibration Range

Q = indicates LCS control criteria did not meet requirements

M = MS/MSD acceptance criteria did not meet requirements

J = Estimated Value

B = Analyte Found in Associated Method Blank

N = Presumptive Evidence of a Compound

* = Values outside of QC limits

D = Dilution

() = Laboratory InHouse Limit

DDC Project No.: SEQNS003/HWQ1195 HAZ. - 67 Version Date: May 16, 2022



Report of Analysis

Client: LiRo Engineers, Inc. Date Collected:

Project: Colfax St. Queens Phase II Date Received: 05/17/17

Client Sample ID: SB-04-COMP SDG No.: I3199

Lab Sample ID: I3199-02 Matrix: SOIL

Analytical Method: 8015B DRO % Moisture: 4.3

Sample Wt/Vol: 30.06 Units: g Final Vol: 1 mL

Soil Aliquot Vol: uL Test: Diesel Range Organics

Extraction Type: Injection Volume :

GPC Factor: PH:

File ID/Qc Batch: Dilution: Prep Date Date Analyzed Prep Batch ID

FD014769.D 1 05/19/17 08:00 05/22/17 23:42 PB99096

| | CAS Number | Parameter | Conc. | Qualifier | MDL | LOD LOQ/ | CRQL | Units(Dry Weight) |
|---|--------------------------|-----------------|-------|-----------|----------|----------|------|-------------------|
| _ | TARGETS
DRO | DRO | 3372 | | 869 | 870 | 1740 | ug/kg |
| | SURROGATES
16416-32-3 | Tetracosane-d50 | 15.5 | | 37 - 130 | | 78% | SPK: 20 |

Comments:

U = Not Detected

LOQ = Limit of Quantitation

MDL = Method Detection Limit

LOD = Limit of Detection

E = Value Exceeds Calibration Range

P = Indicates >25% difference for detected concentrations between the two GC columns

Q = indicates LCS control criteria did not meet requirements

M = MS/MSD acceptance criteria did not meet requirements DDC Project No.: SEQNS003/HWQ1195

J = Estimated Value

B = Analyte Found in Associated Method Blank

N = Presumptive Evidence of a Compound

* = Values outside of QC limits

D = Dilution

S = Indicates estimated value where valid five-point calibration was not performed prior to analyte detection in sample.

05/15/17

Decanted:

() = Laboratory InHouse Limit

HAZ. - 68 Version Date: May 16, 2022



Date Collected:

05/15/17

Decanted:

Report of Analysis

Client: LiRo Engineers, Inc.

Project: Colfax St. Queens Phase II Date Received: 05/17/17

Client Sample ID: SB-04-COMP SDG No.: I3199

Lab Sample ID: I3199-02 Matrix: SOIL

Analytical Method: 8015B GRO % Moisture: 4.3

Sample Wt/Vol: 5 Units: g Final Vol: 5 mL

Soil Aliquot Vol: uL Test: Gasoline Range Organics

Extraction Type: Injection Volume :

GPC Factor: PH:

File ID/Qc Batch: Dilution: Date Analyzed Prep Batch ID

FB009148.D 1 05/22/17 23:02 FB052217

| CAS Number | Parameter | Conc. | Qualifier | MDL | LOD LOQ | / CRQL | Units(Dry Weight) |
|-----------------------|-----------------------------|---------|-----------|----------|---------|--------|-------------------|
| TARGETS
GRO | GRO | 47 | U | 13 | 23.5 | 47 | ug/kg |
| SURROGATES
98-08-8 | Alpha.Alpha.Alpha-Trifluoro | to 15.5 | | 50 - 150 | | 78% | SPK: 20 |

Comments:

U = Not Detected

LOQ = Limit of Quantitation

MDL = Method Detection Limit

LOD = Limit of Detection

E = Value Exceeds Calibration Range

P = Indicates >25% difference for detected concentrations between the two GC columns

Q = indicates LCS control criteria did not meet requirements

M = MS/MSD acceptance criteria did not meet requirements DDC Project No.: SEQNS003/HWQ1195

J = Estimated Value

B = Analyte Found in Associated Method Blank

N = Presumptive Evidence of a Compound

* = Values outside of QC limits

D = Dilution

S = Indicates estimated value where valid five-point calibration was not performed prior to analyte detection in sample.

() = Laboratory InHouse Limit

HAZ. - 69 Version Date: May 16, 2022



Report of Analysis

Client: Date Collected: LiRo Engineers, Inc. 05/15/17 10:20 Project: Colfax St. Queens Phase II Date Received: 05/17/17 SDG No.: Client Sample ID: SB-04-COMP I3199 Lab Sample ID: I3199-02 Matrix: **SOIL** % Solid: 95.7

| Parameter | Conc. | Qua. | DF MI | L LOD | LOQ / CRQL | Units | Prep Date | Date Ana. | Ana Met. |
|--------------|-------|------|-------|-------|------------|----------|-----------|----------------|----------|
| Paint Filter | 1 | IJ | 1 1 | 1 | 1 | ml/100gm | | 05/17/17 17:12 | 2 9095A |

Comments:

U = Not Detected

LOQ = Limit of Quantitation

MDL = Method Detection Limit

LOD = Limit of Detection

D = Dilution

Q = indicates LCS control criteria did not meet requirements

H = Sample Analysis Out Of Hold Time DDC Project No.: SEQNS003/HWQ1195 J = Estimated Value

B = Analyte Found in Associated Method Blank

* = indicates the duplicate analysis is not within control limits.

E = Indicates the reported value is estimated because of the presence of interference.

OR = Over Range

N =Spiked sample recovery not within control limits

HAZ. - 70 Version Date: May 16, 2022



Report of Analysis

Client: Date Collected: LiRo Engineers, Inc. 05/15/17 Project: Colfax St. Queens Phase II Date Received: 05/17/17 SDG No.: Client Sample ID: SB-04-COMP I3199 Lab Sample ID: I3199-02 **SOIL** Matrix: Analytical Method: SW8082A % Moisture: 4.3 Decanted: Sample Wt/Vol: 30.05 Units: Final Vol: 10000 иL g PCB Soil Aliquot Vol: иL Test: Extraction Type: Injection Volume 1.0 PH: GPC Factor:

 File ID/Qc Batch:
 Dilution:
 Prep Date
 Date Analyzed
 Prep Batch ID

 PQ017809.D
 1
 05/18/17 09:05
 05/18/17 18:15
 PB99067

| CAS Number | Parameter | Conc. | Qualifier | MDL | LOD | LOQ / CRQL | Units(Dry Weight) |
|------------|----------------------|-------|-----------|----------|-----|------------|-------------------|
| TARGETS | | | | | | | |
| 12674-11-2 | Aroclor-1016 | 17.7 | U | 3.5 | 3.5 | 17.7 | ug/kg |
| 11104-28-2 | Aroclor-1221 | 17.7 | U | 3.5 | 3.5 | 17.7 | ug/kg |
| 11141-16-5 | Aroclor-1232 | 17.7 | U | 3.5 | 3.5 | 17.7 | ug/kg |
| 53469-21-9 | Aroclor-1242 | 17.7 | U | 3.5 | 3.5 | 17.7 | ug/kg |
| 12672-29-6 | Aroclor-1248 | 17.7 | U | 3.5 | 3.5 | 17.7 | ug/kg |
| 11097-69-1 | Aroclor-1254 | 17.7 | U | 1.6 | 3.5 | 17.7 | ug/kg |
| 37324-23-5 | Aroclor-1262 | 17.7 | U | 3.5 | 3.5 | 17.7 | ug/kg |
| 11100-14-4 | Aroclor-1268 | 17.7 | U | 3.5 | 3.5 | 17.7 | ug/kg |
| 11096-82-5 | Aroclor-1260 | 17.7 | U | 3.5 | 3.5 | 17.7 | ug/kg |
| SURROGATES | | | | | | | |
| 877-09-8 | Tetrachloro-m-xylene | 21.5 | | 10 - 166 | | 107% | SPK: 20 |
| 2051-24-3 | Decachlorobiphenyl | 16.7 | | 60 - 125 | | 84% | SPK: 20 |

Comments:

U = Not Detected

LOQ = Limit of Quantitation

MDL = Method Detection Limit

LOD = Limit of Detection

E = Value Exceeds Calibration Range

P = Indicates >25% difference for detected concentrations between the two GC columns

Q = indicates LCS control criteria did not meet requirements

M = MS/MSD acceptance criteria did not meet requirements DDC Project No.: SEQNS003/HWQ1195

J = Estimated Value

B = Analyte Found in Associated Method Blank

N = Presumptive Evidence of a Compound

* = Values outside of QC limits

D = Dilution

S = Indicates estimated value where valid five-point calibration was not performed prior to analyte detection in sample.

() = Laboratory InHouse Limit

HAZ. - 71 Version Date: May 16, 2022



Report of Analysis

Client: LiRo Engineers, Inc. Date Collected: 05/15/17

Project: Colfax St. Queens Phase II Date Received: 05/17/17

Client Sample ID: SB-04-COMP SDG No.: I3199

Lab Sample ID: 13199-02 Matrix: SOIL

Analytical Method: SW8270 % Moisture: 4.3

Sample Wt/Vol: 30.05 Units: g Final Vol: 1000 uL

Soil Aliquot Vol: uL Test: SVOC-PAH

Extraction Type: Decanted: N Level: LOW

 $\label{eq:GPC Factor: 1.0 GPC Cleanup: N PH: PH: 1.0} GPC Cleanup: N PH:$

File ID/Qc Batch: Dilution: Prep Date Date Analyzed Prep Batch ID

BF095296.D 1 05/18/17 08:10 05/20/17 10:26 PB99069

| DI 093290.D | 1 | 03/16/17 00 | 5.10 | 03/20/17 | 10.20 | 1 1 1 2 3 0 0 3 | |
|--------------|------------------------|-------------|-----------|----------|-------|-----------------|-------------------|
| CAS Number | Parameter | Conc. | Qualifier | MDL | LOD | LOQ / CRQL | Units(Dry Weight) |
| TARGETS | | | | | | | |
| 91-20-3 | Naphthalene | 340 | U | 12 | 34.8 | 340 | ug/Kg |
| 208-96-8 | Acenaphthylene | 340 | U | 8.8 | 34.8 | 340 | ug/Kg |
| 83-32-9 | Acenaphthene | 340 | U | 9.8 | 34.8 | 340 | ug/Kg |
| 86-73-7 | Fluorene | 340 | U | 13.1 | 34.8 | 340 | ug/Kg |
| 85-01-8 | Phenanthrene | 340 | U | 9.4 | 34.8 | 340 | ug/Kg |
| 120-12-7 | Anthracene | 340 | U | 7.1 | 34.8 | 340 | ug/Kg |
| 206-44-0 | Fluoranthene | 340 | U | 7 | 34.8 | 340 | ug/Kg |
| 129-00-0 | Pyrene | 340 | U | 8.3 | 34.8 | 340 | ug/Kg |
| 56-55-3 | Benzo(a)anthracene | 340 | U | 16.6 | 34.8 | 340 | ug/Kg |
| 218-01-9 | Chrysene | 340 | U | 15.8 | 34.8 | 340 | ug/Kg |
| 205-99-2 | Benzo(b)fluoranthene | 340 | U | 11.4 | 34.8 | 340 | ug/Kg |
| 207-08-9 | Benzo(k)fluoranthene | 340 | UQ | 16.4 | 34.8 | 340 | ug/Kg |
| 50-32-8 | Benzo(a)pyrene | 340 | U | 7.5 | 34.8 | 340 | ug/Kg |
| 193-39-5 | Indeno(1,2,3-cd)pyrene | 340 | U | 11.6 | 34.8 | 340 | ug/Kg |
| 53-70-3 | Dibenzo(a,h)anthracene | 340 | U | 10 | 34.8 | 340 | ug/Kg |
| 191-24-2 | Benzo(g,h,i)perylene | 340 | U | 14.1 | 34.8 | 340 | ug/Kg |
| SURROGATES | | | | | | | |
| 4165-60-0 | Nitrobenzene-d5 | 100 | | 31 - 132 | | 105% | SPK: 100 |
| 321-60-8 | 2-Fluorobiphenyl | 100 | | 39 - 123 | | 103% | SPK: 100 |
| 1718-51-0 | Terphenyl-d14 | 78.3 | | 37 - 115 | | 78% | SPK: 100 |
| INTERNAL STA | NDARDS | | | | | | |
| 3855-82-1 | 1,4-Dichlorobenzene-d4 | 89185 | 7.76 | | | | |
| 1146-65-2 | Naphthalene-d8 | 310122 | 9.78 | | | | |
| 15067-26-2 | Acenaphthene-d10 | 148465 | 12.61 | | | | |
| 1517-22-2 | Phenanthrene-d10 | 182233 | 15.02 | | | | |
| 1719-03-5 | Chrysene-d12 | 164946 | 18.69 | | | | |
| 1520-96-3 | Perylene-d12 | 138306 | 20.36 | | | | |
| | | | | | | | |



Report of Analysis

Client: LiRo Engineers, Inc. Date Collected:

05/15/17

Project:

Colfax St. Queens Phase II

Date Received:

05/17/17

Client Sample ID:

SB-04-COMP

SDG No.:

Lab Sample ID:

I3199-02

Matrix:

I3199 SOIL

Analytical Method:

SW8270

% Moisture:

4.3

Sample Wt/Vol:

30.05

Units: g Final Vol:

1000

Soil Aliquot Vol:

uL

Test:

SVOC-PAH

Extraction Type:

Decanted:

1.0

Ν

Level: LOW

Injection Volume:

GPC Factor:

GPC Cleanup:

Ν

PH:

File ID/Qc Batch:

Dilution:

Prep Date

Date Analyzed 05/20/17 10:26 Prep Batch ID

BF095296.D

1

05/18/17 08:10

uL

CAS Number

Parameter

Conc.

Qualifier

MDL

LOD

LOQ / CRQL

PB99069

Units

U = Not Detected

LOQ = Limit of Quantitation

MDL = Method Detection Limit

LOD = Limit of Detection

E = Value Exceeds Calibration Range

Q = indicates LCS control criteria did not meet requirements

M = MS/MSD acceptance criteria did not meet requirements DDC Project No.: SEQNS003/HWQ1195

J = Estimated Value

B = Analyte Found in Associated Method Blank

N = Presumptive Evidence of a Compound

* = Values outside of QC limits

D = Dilution

() = Laboratory InHouse Limit

HAZ. - 73 Version Date: May 16, 2022

Report of Analysis

Client: LiRo Engineers, Inc. Date Collected: 05/15/17 Project: Colfax St. Queens Phase II Date Received: 05/17/17 Client Sample ID: SB-08-5.5-6.0 SDG No.: I3199 Lab Sample ID: Matrix: I3199-03 SOIL Analytical Method: SW8260 % Moisture: 5.6 Sample Wt/Vol: 4.98 Units: g Final Vol: 5000 uL

Soil Aliquot Vol: uL Test: VOCMS Group1

GC Column: RTX-VMS ID: 0.18 Level: LOW

File ID/Qc Batch: Dilution: Prep Date Date Analyzed Prep Batch ID

VD053462.D 1 05/17/17 18:51 VD051717

| CAS Number | Parameter | Conc. | Qualifier | MDL | LOD | LOQ / CRQL | Units(Dry Weight) |
|------------|--------------------------------|-------|-----------|------|------|------------|-------------------|
| TARGETS | | | | | | | |
| 75-71-8 | Dichlorodifluoromethane | 5.3 | U | 0.53 | 0.53 | 5.3 | ug/Kg |
| 74-87-3 | Chloromethane | 5.3 | U | 0.53 | 0.53 | 5.3 | ug/Kg |
| 75-01-4 | Vinyl Chloride | 5.3 | U | 0.53 | 0.53 | 5.3 | ug/Kg |
| 74-83-9 | Bromomethane | 5.3 | U | 1.1 | 1.1 | 5.3 | ug/Kg |
| 75-00-3 | Chloroethane | 5.3 | U | 0.53 | 0.53 | 5.3 | ug/Kg |
| 75-69-4 | Trichlorofluoromethane | 5.3 | U | 0.53 | 0.53 | 5.3 | ug/Kg |
| 76-13-1 | 1,1,2-Trichlorotrifluoroethane | 5.3 | U | 0.53 | 0.53 | 5.3 | ug/Kg |
| 75-65-0 | Tert butyl alcohol | 26.6 | U | 7.9 | 26.6 | 26.6 | ug/Kg |
| 75-35-4 | 1,1-Dichloroethene | 5.3 | U | 0.53 | 0.53 | 5.3 | ug/Kg |
| 67-64-1 | Acetone | 26.6 | U | 2.7 | 2.7 | 26.6 | ug/Kg |
| 75-15-0 | Carbon Disulfide | 5.3 | U | 0.53 | 0.53 | 5.3 | ug/Kg |
| 1634-04-4 | Methyl tert-butyl Ether | 5.3 | U | 0.53 | 0.53 | 5.3 | ug/Kg |
| 79-20-9 | Methyl Acetate | 5.3 | U | 1.1 | 1.1 | 5.3 | ug/Kg |
| 75-09-2 | Methylene Chloride | 5.3 | U | 0.53 | 0.53 | 5.3 | ug/Kg |
| 156-60-5 | trans-1,2-Dichloroethene | 5.3 | U | 0.53 | 0.53 | 5.3 | ug/Kg |
| 75-34-3 | 1,1-Dichloroethane | 5.3 | U | 0.53 | 0.53 | 5.3 | ug/Kg |
| 110-82-7 | Cyclohexane | 5.3 | U | 0.53 | 0.53 | 5.3 | ug/Kg |
| 78-93-3 | 2-Butanone | 26.6 | U | 3.3 | 8 | 26.6 | ug/Kg |
| 56-23-5 | Carbon Tetrachloride | 5.3 | U | 0.53 | 0.53 | 5.3 | ug/Kg |
| 156-59-2 | cis-1,2-Dichloroethene | 5.3 | U | 0.53 | 0.53 | 5.3 | ug/Kg |
| 74-97-5 | Bromochloromethane | 5.3 | U | 0.53 | 0.53 | 5.3 | ug/Kg |
| 67-66-3 | Chloroform | 5.3 | U | 0.53 | 0.53 | 5.3 | ug/Kg |
| 71-55-6 | 1,1,1-Trichloroethane | 5.3 | U | 0.53 | 0.53 | 5.3 | ug/Kg |
| 108-87-2 | Methylcyclohexane | 5.3 | U | 0.53 | 0.53 | 5.3 | ug/Kg |
| 71-43-2 | Benzene | 5.3 | U | 0.4 | 0.53 | 5.3 | ug/Kg |
| 107-06-2 | 1,2-Dichloroethane | 5.3 | U | 0.53 | 0.53 | 5.3 | ug/Kg |
| 79-01-6 | Trichloroethene | 5.3 | U | 0.53 | 0.53 | 5.3 | ug/Kg |
| 78-87-5 | 1,2-Dichloropropane | 5.3 | U | 0.28 | 0.53 | 5.3 | ug/Kg |
| 75-27-4 | Bromodichloromethane | 5.3 | U | 0.53 | 0.53 | 5.3 | ug/Kg |
| 108-10-1 | 4-Methyl-2-Pentanone | 26.6 | U | 2.7 | 2.7 | 26.6 | ug/Kg |
| 108-88-3 | Toluene | 5.3 | U | 0.53 | 0.53 | 5.3 | ug/Kg |
| 10061-02-6 | t-1,3-Dichloropropene | 5.3 | U | 0.53 | 0.53 | 5.3 | ug/Kg |

DDC Project No.: SEQNS003/HWQ1195 HAZ. - 74 Version Date: May 16, 2022

Sample Wt/Vol:

4.98

Units:

g

284 Sheffield Street, Mountainside, NJ 07092 Phone: 908 789 8900 Fax: 908 789 8922

Report of Analysis

Client: LiRo Engineers, Inc. Date Collected: 05/15/17 Project: Colfax St. Queens Phase II Date Received: 05/17/17 Client Sample ID: SB-08-5.5-6.0 SDG No.: I3199 Matrix: Lab Sample ID: I3199-03 SOIL

Analytical Method: SW8260 % Moisture: 5.6

Soil Aliquot Vol: uL Test: VOCMS Group1

Final Vol:

5000

uL

GC Column: RTX-VMS ID: 0.18 Level: LOW

File ID/Qc Batch: Dilution: Prep Date Date Analyzed Prep Batch ID

VD053462.D 1 05/17/17 18:51 VD051717

| CAS Number | Parameter | Conc. | Qualifier | MDL | LOD | LOQ / CRQL | Units(Dry Weight) |
|---------------|-----------------------------|--------|-----------|----------|------|------------|-------------------|
| 10061-01-5 | cis-1,3-Dichloropropene | 5.3 | U | 0.53 | 0.53 | 5.3 | ug/Kg |
| 79-00-5 | 1,1,2-Trichloroethane | 5.3 | U | 0.96 | 1.1 | 5.3 | ug/Kg |
| 591-78-6 | 2-Hexanone | 26.6 | U | 2.7 | 2.7 | 26.6 | ug/Kg |
| 124-48-1 | Dibromochloromethane | 5.3 | U | 0.53 | 0.53 | 5.3 | ug/Kg |
| 106-93-4 | 1,2-Dibromoethane | 5.3 | U | 0.53 | 0.53 | 5.3 | ug/Kg |
| 127-18-4 | Tetrachloroethene | 5.3 | U | 0.53 | 0.53 | 5.3 | ug/Kg |
| 108-90-7 | Chlorobenzene | 5.3 | U | 0.53 | 0.53 | 5.3 | ug/Kg |
| 100-41-4 | Ethyl Benzene | 5.3 | U | 0.53 | 0.53 | 5.3 | ug/Kg |
| 179601-23-1 | m/p-Xylenes | 10.6 | U | 0.77 | 1.1 | 10.6 | ug/Kg |
| 95-47-6 | o-Xylene | 5.3 | U | 0.53 | 0.53 | 5.3 | ug/Kg |
| 100-42-5 | Styrene | 5.3 | U | 0.48 | 0.53 | 5.3 | ug/Kg |
| 75-25-2 | Bromoform | 5.3 | U | 0.79 | 1.6 | 5.3 | ug/Kg |
| 98-82-8 | Isopropylbenzene | 5.3 | U | 0.51 | 0.53 | 5.3 | ug/Kg |
| 79-34-5 | 1,1,2,2-Tetrachloroethane | 5.3 | U | 0.49 | 0.53 | 5.3 | ug/Kg |
| 541-73-1 | 1,3-Dichlorobenzene | 5.3 | U | 0.39 | 0.53 | 5.3 | ug/Kg |
| 106-46-7 | 1,4-Dichlorobenzene | 5.3 | U | 0.44 | 0.53 | 5.3 | ug/Kg |
| 95-50-1 | 1,2-Dichlorobenzene | 5.3 | U | 0.53 | 0.53 | 5.3 | ug/Kg |
| 96-12-8 | 1,2-Dibromo-3-Chloropropane | 5.3 | U | 0.93 | 5.3 | 5.3 | ug/Kg |
| 120-82-1 | 1,2,4-Trichlorobenzene | 5.3 | U | 0.53 | 0.53 | 5.3 | ug/Kg |
| 87-61-6 | 1,2,3-Trichlorobenzene | 5.3 | U | 0.53 | 1.1 | 5.3 | ug/Kg |
| SURROGATES | | | | | | | |
| 17060-07-0 | 1,2-Dichloroethane-d4 | 40.2 | | 56 - 120 | | 80% | SPK: 50 |
| 1868-53-7 | Dibromofluoromethane | 39.2 | | 57 - 135 | | 78% | SPK: 50 |
| 2037-26-5 | Toluene-d8 | 39.1 | | 67 - 123 | | 78% | SPK: 50 |
| 460-00-4 | 4-Bromofluorobenzene | 38.9 | | 33 - 141 | | 78% | SPK: 50 |
| INTERNAL STAP | | | | | | | |
| 363-72-4 | Pentafluorobenzene | 370756 | 6.19 | | | | |
| 540-36-3 | 1,4-Difluorobenzene | 571267 | 7.31 | | | | |
| 3114-55-4 | Chlorobenzene-d5 | 527348 | 11.47 | | | | |
| 3855-82-1 | 1,4-Dichlorobenzene-d4 | 267510 | 13.83 | | | | |



Report of Analysis

Client: LiRo Engineers, Inc.

Project: Colfax St. Queens Phase II

Client Sample ID: SB-08-5.5-6.0

Lab Sample ID: I3199-03

Analytical Method: SW8260

Sample Wt/Vol: 4.98 Units: g

Soil Aliquot Vol:

GC Column: RTX-VMS ID: 0.18

Date Collected:

05/15/17

SOIL

5000

Date Received: 05/17/17

SDG No.: I3199

Matrix:

Final Vol:

Test:

% Moisture: 5.6

uL

VOCMS Group1

Level: LOW

File ID/Qc Batch:

VD053462.D

Dilution:

Prep Date

uL

Date Analyzed

Prep Batch ID

05/17/17 18:51

VD051717

CAS Number

Parameter

Conc.

Qualifier

MDL

LOD LOQ

LOQ / CRQL

Units

U = Not Detected

LOQ = Limit of Quantitation

MDL = Method Detection Limit

LOD = Limit of Detection

E = Value Exceeds Calibration Range

Q = indicates LCS control criteria did not meet requirements

M = MS/MSD acceptance criteria did not meet requirements

J = Estimated Value

B = Analyte Found in Associated Method Blank

N = Presumptive Evidence of a Compound

* = Values outside of QC limits

D = Dilution

() = Laboratory InHouse Limit

DDC Project No.: SEQNS003/HWQ1195 HAZ. - 76 Version Date: May 16, 2022



Report of Analysis

Client: Date Collected: LiRo Engineers, Inc.

Project: Colfax St. Queens Phase II Date Received: 05/17/17

SDG No.: Client Sample ID: SB-08-COMP I3199

Lab Sample ID: I3199-04 **SOIL** Matrix:

Analytical Method: Sample Wt/Vol: 30.01 Units: Final Vol: 1 mL g

Soil Aliquot Vol: иL Test: Diesel Range Organics

Extraction Type: Injection Volume:

PH: GPC Factor:

8015B DRO

Prep Batch ID File ID/Qc Batch: Dilution: Prep Date Date Analyzed

PB99096 FD014770.D 1 05/19/17 08:00 05/23/17 0:19

| CAS Number | Parameter | Conc. | Qualifier | MDL | LOD LOQ/ | CRQL | Units(Dry Weight) |
|--------------------------|-----------------|-------|-----------|----------|----------|------|-------------------|
| TARGETS
DRO | DRO | 4941 | | 988 | 990 | 1980 | ug/kg |
| SURROGATES
16416-32-3 | Tetracosane-d50 | 16.8 | | 37 - 130 | | 84% | SPK: 20 |

Comments:

U = Not Detected

LOO = Limit of Quantitation

MDL = Method Detection Limit

LOD = Limit of Detection

E = Value Exceeds Calibration Range

P = Indicates >25% difference for detected concentrations between the two GC columns

Q = indicates LCS control criteria did not meet requirements

M = MS/MSD acceptance criteria did not meet requirements DDC Project No.: SEQNS003/HWQ1195

J = Estimated Value

B = Analyte Found in Associated Method Blank

N = Presumptive Evidence of a Compound

* = Values outside of QC limits

D = Dilution

S = Indicates estimated value where valid five-point calibration was not performed prior to analyte detection in sample.

05/15/17

15.7

Decanted:

% Moisture:

() = Laboratory InHouse Limit

HAZ. - 77 Version Date: May 16, 2022



FB009149.D

Report of Analysis

Client: LiRo Engineers, Inc. Date Collected: 05/15/17

Project: Colfax St. Queens Phase II Date Received: 05/17/17

Client Sample ID: SB-08-COMP SDG No.: I3199

Lab Sample ID: I3199-04 Matrix: SOIL

Analytical Method: 8015B GRO % Moisture: 15.7 Decanted: Sample Wt/Vol: 5 Units: g Final Vol: 5 mL

Soil Aliquot Vol: uL Test: Gasoline Range Organics

Extraction Type: Injection Volume :

GPC Factor: PH:

1

File ID/Qc Batch: Dilution: Date Analyzed Prep Batch ID

CAS Number Parameter Conc. Qualifier MDL LOD LOQ / CRQL Units(Dry Weight) **TARGETS GRO GRO** 53 U 14 26.5 53 ug/kg **SURROGATES** 98-08-8 Alpha, Alpha, Alpha-Trifluoroto 13.2 50 - 150 66% SPK: 20

Comments:

U = Not Detected

LOO = Limit of Quantitation

MDL = Method Detection Limit

LOD = Limit of Detection

E = Value Exceeds Calibration Range

P = Indicates >25% difference for detected concentrations between the two GC columns

Q = indicates LCS control criteria did not meet requirements

M = MS/MSD acceptance criteria did not meet requirements DDC Project No.: SEQNS003/HWQ1195

J = Estimated Value

B = Analyte Found in Associated Method Blank

N = Presumptive Evidence of a Compound

* = Values outside of QC limits

05/22/17 23:33

FB052217

D = Dilution

S = Indicates estimated value where valid five-point calibration was not performed prior to analyte detection in sample.

() = Laboratory InHouse Limit

HAZ. - 78 Version Date: May 16, 2022



Report of Analysis

Client: LiRo Engineers, Inc. Date Collected: 05/15/17 13:05

Project: Colfax St. Queens Phase II Date Received: 05/17/17

Client Sample ID: SB-08-COMP SDG No.: I3199
Lab Sample ID: I3199-04 Matrix: SOIL

% Solid: 84.3

| Parameter | Conc. | Qua. | DF MDL | LOD | LOQ / CRQL | Units | Prep Date | Date Ana. | Ana Met. |
|--------------|-------|------|--------|-----|------------|----------|-----------|----------------|----------|
| Paint Filter | 1 | U | 1 1 | 1 | 1 | m1/100gm | | 05/17/17 17:20 | 9095A |

Comments:

U = Not Detected

LOQ = Limit of Quantitation

MDL = Method Detection Limit

LOD = Limit of Detection

D = Dilution

Q = indicates LCS control criteria did not meet requirements

H = Sample Analysis Out Of Hold Time DDC Project No.: SEQNS003/HWQ1195 J = Estimated Value

B = Analyte Found in Associated Method Blank

* = indicates the duplicate analysis is not within control limits.

E = Indicates the reported value is estimated because of the presence of interference.

OR = Over Range

N =Spiked sample recovery not within control limits

HAZ. - 79 Version Date: May 16, 2022



Report of Analysis

Client: Date Collected: LiRo Engineers, Inc. 05/15/17 Project: Colfax St. Queens Phase II Date Received: 05/17/17 SDG No.: Client Sample ID: SB-08-COMP I3199 Lab Sample ID: I3199-04 Matrix: SOIL Analytical Method: SW8082A % Moisture: 15.7 Decanted: Sample Wt/Vol: 30.08 Units: Final Vol: 10000 иL g PCB Soil Aliquot Vol: иL Test: Extraction Type: Injection Volume 1.0 PH: GPC Factor:

 File ID/Qc Batch:
 Dilution:
 Prep Date
 Date Analyzed
 Prep Batch ID

 PQ017808.D
 1
 05/18/17 09:05
 05/18/17 18:01
 PB99067

| CAS Number | Parameter | Conc. Qualifier MDL | | MDL | LOD 1 | Units(Dry Weight) | |
|------------|----------------------|---------------------|---|----------|-------|-------------------|---------|
| TARGETS | | | | | | | |
| 12674-11-2 | Aroclor-1016 | 20.1 | U | 3.9 | 3.9 | 20.1 | ug/kg |
| 11104-28-2 | Aroclor-1221 | 20.1 | U | 3.9 | 3.9 | 20.1 | ug/kg |
| 11141-16-5 | Aroclor-1232 | 20.1 | U | 3.9 | 3.9 | 20.1 | ug/kg |
| 53469-21-9 | Aroclor-1242 | 20.1 | U | 3.9 | 3.9 | 20.1 | ug/kg |
| 12672-29-6 | Aroclor-1248 | 20.1 | U | 3.9 | 3.9 | 20.1 | ug/kg |
| 11097-69-1 | Aroclor-1254 | 20.1 | U | 1.8 | 3.9 | 20.1 | ug/kg |
| 37324-23-5 | Aroclor-1262 | 20.1 | U | 3.9 | 3.9 | 20.1 | ug/kg |
| 11100-14-4 | Aroclor-1268 | 20.1 | U | 3.9 | 3.9 | 20.1 | ug/kg |
| 11096-82-5 | Aroclor-1260 | 20.1 | U | 3.9 | 3.9 | 20.1 | ug/kg |
| SURROGATES | | | | | | | |
| 877-09-8 | Tetrachloro-m-xylene | 23.7 | | 10 - 166 | | 119% | SPK: 20 |
| 2051-24-3 | Decachlorobiphenyl | 24.7 | | 60 - 125 | | 124% | SPK: 20 |

Comments:

U = Not Detected

LOO = Limit of Quantitation

MDL = Method Detection Limit

LOD = Limit of Detection

E = Value Exceeds Calibration Range

P = Indicates >25% difference for detected concentrations between the two GC columns

Q = indicates LCS control criteria did not meet requirements

M = MS/MSD acceptance criteria did not meet requirements DDC Project No.: SEQNS003/HWQ1195

J = Estimated Value

B = Analyte Found in Associated Method Blank

N = Presumptive Evidence of a Compound

* = Values outside of QC limits

D = Dilution

S = Indicates estimated value where valid five-point calibration was not performed prior to analyte detection in sample.

() = Laboratory InHouse Limit

HAZ. - 80 Version Date: May 16, 2022



Report of Analysis

Client: LiRo Engineers, Inc. Date Collected: 05/15/17

Project: Colfax St. Queens Phase II Date Received: 05/17/17

Client Sample ID: SB-08-COMP SDG No.: I3199

Client Sample ID: SB-08-COMP SDG No.: I3199

Lab Sample ID: I3199-04 Matrix: SOIL

Analytical Method: SW8270 % Moisture: 15.7

Sample Wt/Vol: 30.07 Units: g Final Vol: 1000 uL

Soil Aliquot Vol: uL Test: SVOC-PAH

Extraction Type: Decanted: N Level: LOW

Injection Volume : GPC Factor : 1.0 GPC Cleanup : N PH :

File ID/Qc Batch: Dilution: Prep Date Date Analyzed Prep Batch ID

BF095297.D 1 05/18/17 08:10 05/20/17 10:59 PB99069

| BF095297.D | 1 | 05/18/17 08 | 3:10 | 05/20/17 | 10:59 | PB99069 | |
|--------------|------------------------|-------------|-----------|----------|-------|------------|-------------------|
| CAS Number | Parameter | Conc. | Qualifier | MDL | LOD | LOQ / CRQL | Units(Dry Weight) |
| TARGETS | | | | | | | |
| 91-20-3 | Naphthalene | 390 | U | 13.6 | 39.4 | 390 | ug/Kg |
| 208-96-8 | Acenaphthylene | 390 | U | 9.9 | 39.4 | 390 | ug/Kg |
| 83-32-9 | Acenaphthene | 390 | U | 11.1 | 39.4 | 390 | ug/Kg |
| 86-73-7 | Fluorene | 390 | U | 14.9 | 39.4 | 390 | ug/Kg |
| 85-01-8 | Phenanthrene | 390 | U | 10.7 | 39.4 | 390 | ug/Kg |
| 120-12-7 | Anthracene | 390 | U | 8 | 39.4 | 390 | ug/Kg |
| 206-44-0 | Fluoranthene | 390 | U | 7.9 | 39.4 | 390 | ug/Kg |
| 129-00-0 | Pyrene | 390 | U | 9.5 | 39.4 | 390 | ug/Kg |
| 56-55-3 | Benzo(a)anthracene | 390 | U | 18.8 | 39.4 | 390 | ug/Kg |
| 218-01-9 | Chrysene | 390 | U | 17.9 | 39.4 | 390 | ug/Kg |
| 205-99-2 | Benzo(b)fluoranthene | 390 | U | 12.9 | 39.4 | 390 | ug/Kg |
| 207-08-9 | Benzo(k)fluoranthene | 390 | UQ | 18.6 | 39.4 | 390 | ug/Kg |
| 50-32-8 | Benzo(a)pyrene | 390 | U | 8.5 | 39.4 | 390 | ug/Kg |
| 193-39-5 | Indeno(1,2,3-cd)pyrene | 390 | U | 13.1 | 39.4 | 390 | ug/Kg |
| 53-70-3 | Dibenzo(a,h)anthracene | 390 | U | 11.4 | 39.4 | 390 | ug/Kg |
| 191-24-2 | Benzo(g,h,i)perylene | 390 | U | 16 | 39.4 | 390 | ug/Kg |
| SURROGATES | | | | | | | |
| 4165-60-0 | Nitrobenzene-d5 | 96.6 | | 31 - 132 | | 97% | SPK: 100 |
| 321-60-8 | 2-Fluorobiphenyl | 89.6 | | 39 - 123 | | 90% | SPK: 100 |
| 1718-51-0 | Terphenyl-d14 | 72 | | 37 - 115 | | 72% | SPK: 100 |
| INTERNAL STA | ANDARDS | | | | | | |
| 3855-82-1 | 1,4-Dichlorobenzene-d4 | 93083 | 7.76 | | | | |
| 1146-65-2 | Naphthalene-d8 | 355629 | 9.78 | | | | |
| 15067-26-2 | Acenaphthene-d10 | 152968 | 12.61 | | | | |
| 1517-22-2 | Phenanthrene-d10 | 215291 | 15.02 | | | | |
| 1719-03-5 | Chrysene-d12 | 161465 | 18.69 | | | | |
| 1520-96-3 | Perylene-d12 | 138929 | 20.37 | | | | |
| | | | | | | | |



Report of Analysis

Date Collected:

Date Received:

SDG No.:

% Moisture:

Final Vol:

Test:

Matrix:

05/15/17

05/17/17

I3199

SOIL

15.7

1000

SVOC-PAH

uL

Client: LiRo Engineers, Inc.

Project: Colfax St. Queens Phase II

Client Sample ID: SB-08-COMP

Lab Sample ID: I3199-04

Analytical Method: SW8270

Sample Wt/Vol: 30.07 Units: g

Soil Aliquot Vol: uL

Extraction Type: Decanted: N Level: LOW

Injection Volume: GPC Factor: 1.0 GPC Cleanup: N PH:

File ID/Qc Batch: Dilution: Prep Date Date Analyzed Prep Batch ID

BF095297.D 1 05/18/17 08:10 05/20/17 10:59 PB99069

CAS Number Parameter Conc. Qualifier MDL LOD LOQ/CRQL Units

U = Not Detected

LOQ = Limit of Quantitation

MDL = Method Detection Limit

LOD = Limit of Detection

E = Value Exceeds Calibration Range

Q = indicates LCS control criteria did not meet requirements

M = MS/MSD acceptance criteria did not meet requirements DDC Project No.: SEQNS003/HWQ1195

J = Estimated Value

B = Analyte Found in Associated Method Blank

N = Presumptive Evidence of a Compound

* = Values outside of QC limits

D = Dilution

() = Laboratory InHouse Limit

HAZ. - 82 Version Date: May 16, 2022

Report of Analysis

Client: LiRo Engineers, Inc. Date Collected: 05/15/17 Project: Colfax St. Queens Phase II Date Received: 05/17/17 Client Sample ID: SB-11-5.5-6.0 SDG No.: I3199 Lab Sample ID: I3199-05 Matrix: SOIL Analytical Method: SW8260 % Moisture: 5.4 Sample Wt/Vol: 5.01 Units: g Final Vol: 5000 uL

Soil Aliquot Vol: uL Test: VOCMS Group1

GC Column: RTX-VMS ID: 0.18 Level: LOW

File ID/Qc Batch: Dilution: Prep Date Date Analyzed Prep Batch ID
VD053463.D 1 05/17/17 19:19 VD051717

| CAS Number | Parameter | Conc. | Qualifier | MDL | LOD | LOQ / CRQL | Units(Dry Weight) |
|------------|--------------------------------|-------|-----------|------|------|------------|-------------------|
| TARGETS | | | | | | | |
| 75-71-8 | Dichlorodifluoromethane | 5.3 | U | 0.53 | 0.53 | 5.3 | ug/Kg |
| 74-87-3 | Chloromethane | 5.3 | U | 0.53 | 0.53 | 5.3 | ug/Kg |
| 75-01-4 | Vinyl Chloride | 5.3 | U | 0.53 | 0.53 | 5.3 | ug/Kg |
| 74-83-9 | Bromomethane | 5.3 | U | 1.1 | 1.1 | 5.3 | ug/Kg |
| 75-00-3 | Chloroethane | 5.3 | U | 0.53 | 0.53 | 5.3 | ug/Kg |
| 75-69-4 | Trichlorofluoromethane | 5.3 | U | 0.53 | 0.53 | 5.3 | ug/Kg |
| 76-13-1 | 1,1,2-Trichlorotrifluoroethane | 5.3 | U | 0.53 | 0.53 | 5.3 | ug/Kg |
| 75-65-0 | Tert butyl alcohol | 26.4 | U | 7.8 | 26.4 | 26.4 | ug/Kg |
| 75-35-4 | 1,1-Dichloroethene | 5.3 | U | 0.53 | 0.53 | 5.3 | ug/Kg |
| 67-64-1 | Acetone | 26.4 | U | 2.6 | 2.6 | 26.4 | ug/Kg |
| 75-15-0 | Carbon Disulfide | 5.3 | U | 0.53 | 0.53 | 5.3 | ug/Kg |
| 1634-04-4 | Methyl tert-butyl Ether | 5.3 | U | 0.53 | 0.53 | 5.3 | ug/Kg |
| 79-20-9 | Methyl Acetate | 5.3 | U | 1.1 | 1.1 | 5.3 | ug/Kg |
| 75-09-2 | Methylene Chloride | 5.3 | U | 0.53 | 0.53 | 5.3 | ug/Kg |
| 156-60-5 | trans-1,2-Dichloroethene | 5.3 | U | 0.53 | 0.53 | 5.3 | ug/Kg |
| 75-34-3 | 1,1-Dichloroethane | 5.3 | U | 0.53 | 0.53 | 5.3 | ug/Kg |
| 110-82-7 | Cyclohexane | 5.3 | U | 0.53 | 0.53 | 5.3 | ug/Kg |
| 78-93-3 | 2-Butanone | 26.4 | U | 3.3 | 7.9 | 26.4 | ug/Kg |
| 56-23-5 | Carbon Tetrachloride | 5.3 | U | 0.53 | 0.53 | 5.3 | ug/Kg |
| 156-59-2 | cis-1,2-Dichloroethene | 5.3 | U | 0.53 | 0.53 | 5.3 | ug/Kg |
| 74-97-5 | Bromochloromethane | 5.3 | U | 0.53 | 0.53 | 5.3 | ug/Kg |
| 67-66-3 | Chloroform | 5.3 | U | 0.53 | 0.53 | 5.3 | ug/Kg |
| 71-55-6 | 1,1,1-Trichloroethane | 5.3 | U | 0.53 | 0.53 | 5.3 | ug/Kg |
| 108-87-2 | Methylcyclohexane | 5.3 | U | 0.53 | 0.53 | 5.3 | ug/Kg |
| 71-43-2 | Benzene | 5.3 | U | 0.4 | 0.53 | 5.3 | ug/Kg |
| 107-06-2 | 1,2-Dichloroethane | 5.3 | U | 0.53 | 0.53 | 5.3 | ug/Kg |
| 79-01-6 | Trichloroethene | 5.3 | U | 0.53 | 0.53 | 5.3 | ug/Kg |
| 78-87-5 | 1,2-Dichloropropane | 5.3 | U | 0.27 | 0.53 | 5.3 | ug/Kg |
| 75-27-4 | Bromodichloromethane | 5.3 | U | 0.53 | 0.53 | 5.3 | ug/Kg |
| 108-10-1 | 4-Methyl-2-Pentanone | 26.4 | U | 2.6 | 2.6 | 26.4 | ug/Kg |
| 108-88-3 | Toluene | 5.3 | U | 0.53 | 0.53 | 5.3 | ug/Kg |
| 10061-02-6 | t-1,3-Dichloropropene | 5.3 | U | 0.53 | 0.53 | 5.3 | ug/Kg |

DDC Project No.: SEQNS003/HWQ1195 HAZ. - 83 Version Date: May 16, 2022

Report of Analysis

Client: LiRo Engineers, Inc. Date Collected: 05/15/17

Project: Colfax St. Queens Phase II Date Received: 05/17/17

Client Sample ID: SB-11-5.5-6.0 SDG No.: I3199
Lab Sample ID: I3199-05 Matrix: SOIL
Analytical Method: SW8260 % Moisture: 5.4

Sample Wt/Vol: 5.01 Units: g Final Vol: 5000 uL

Soil Aliquot Vol: uL Test: VOCMS Group1

GC Column: RTX-VMS ID: 0.18 Level: LOW

File ID/Qc Batch: Dilution: Prep Date Date Analyzed Prep Batch ID

VD053463.D 1 05/17/17 19:19 VD051717

| CAS Number | Parameter | Conc. | Qualifier | MDL | LOD | LOQ / CRQL | Units(Dry Weight) |
|--------------|-----------------------------|--------|-----------|----------|------|------------|-------------------|
| 10061-01-5 | cis-1,3-Dichloropropene | 5.3 | U | 0.53 | 0.53 | 5.3 | ug/Kg |
| 79-00-5 | 1,1,2-Trichloroethane | 5.3 | U | 0.95 | 1.1 | 5.3 | ug/Kg |
| 591-78-6 | 2-Hexanone | 26.4 | U | 2.6 | 2.6 | 26.4 | ug/Kg |
| 124-48-1 | Dibromochloromethane | 5.3 | U | 0.53 | 0.53 | 5.3 | ug/Kg |
| 106-93-4 | 1,2-Dibromoethane | 5.3 | U | 0.53 | 0.53 | 5.3 | ug/Kg |
| 127-18-4 | Tetrachloroethene | 5.3 | U | 0.53 | 0.53 | 5.3 | ug/Kg |
| 108-90-7 | Chlorobenzene | 5.3 | U | 0.53 | 0.53 | 5.3 | ug/Kg |
| 100-41-4 | Ethyl Benzene | 5.3 | U | 0.53 | 0.53 | 5.3 | ug/Kg |
| 179601-23-1 | m/p-Xylenes | 10.5 | U | 0.76 | 1.1 | 10.5 | ug/Kg |
| 95-47-6 | o-Xylene | 5.3 | U | 0.53 | 0.53 | 5.3 | ug/Kg |
| 100-42-5 | Styrene | 5.3 | U | 0.47 | 0.53 | 5.3 | ug/Kg |
| 75-25-2 | Bromoform | 5.3 | U | 0.78 | 1.6 | 5.3 | ug/Kg |
| 98-82-8 | Isopropylbenzene | 5.3 | U | 0.51 | 0.53 | 5.3 | ug/Kg |
| 79-34-5 | 1,1,2,2-Tetrachloroethane | 5.3 | U | 0.49 | 0.53 | 5.3 | ug/Kg |
| 541-73-1 | 1,3-Dichlorobenzene | 5.3 | U | 0.39 | 0.53 | 5.3 | ug/Kg |
| 106-46-7 | 1,4-Dichlorobenzene | 5.3 | U | 0.43 | 0.53 | 5.3 | ug/Kg |
| 95-50-1 | 1,2-Dichlorobenzene | 5.3 | U | 0.53 | 0.53 | 5.3 | ug/Kg |
| 96-12-8 | 1,2-Dibromo-3-Chloropropane | 5.3 | U | 0.92 | 5.3 | 5.3 | ug/Kg |
| 120-82-1 | 1,2,4-Trichlorobenzene | 5.3 | U | 0.53 | 0.53 | 5.3 | ug/Kg |
| 87-61-6 | 1,2,3-Trichlorobenzene | 5.3 | U | 0.53 | 1.1 | 5.3 | ug/Kg |
| SURROGATES | | | | | | | |
| 17060-07-0 | 1,2-Dichloroethane-d4 | 46.6 | | 56 - 120 | | 93% | SPK: 50 |
| 1868-53-7 | Dibromofluoromethane | 42.4 | | 57 - 135 | | 85% | SPK: 50 |
| 2037-26-5 | Toluene-d8 | 41.5 | | 67 - 123 | | 83% | SPK: 50 |
| 460-00-4 | 4-Bromofluorobenzene | 40.6 | | 33 - 141 | | 81% | SPK: 50 |
| INTERNAL STA | | | | | | | |
| 363-72-4 | Pentafluorobenzene | 319402 | 6.19 | | | | |
| 540-36-3 | 1,4-Difluorobenzene | 500741 | 7.3 | | | | |
| 3114-55-4 | Chlorobenzene-d5 | 475829 | 11.47 | | | | |
| 3855-82-1 | 1,4-Dichlorobenzene-d4 | 231936 | 13.83 | | | | |



Report of Analysis

Client: LiRo Engineers, Inc.

Project: Colfax St. Queens Phase II

Client Sample ID: SB-11-5.5-6.0

Lab Sample ID: I3199-05

Analytical Method: SW8260

Sample Wt/Vol: 5.01 Units: g

Soil Aliquot Vol: uL

GC Column: RTX-VMS ID: 0.18

Date Collected:

05/15/17

Date Received:

05/17/17

SDG No.:

I3199

Matrix:

Final Vol:

SOIL

% Moisture:

5.4 5000

иL

Test:

VOCMS Group1

Level:

LOW

File ID/Qc Batch:

VD053463.D

Dilution:

Prep Date

Date Analyzed

Prep Batch ID

05/17/17 19:19

VD051717

CAS Number

Parameter

Conc.

Qualifier

MDL

LOD LOQ/CRQL

Units

U = Not Detected

LOQ = Limit of Quantitation

MDL = Method Detection Limit

LOD = Limit of Detection

E = Value Exceeds Calibration Range

Q = indicates LCS control criteria did not meet requirements

M = MS/MSD acceptance criteria did not meet requirements

J = Estimated Value

B = Analyte Found in Associated Method Blank

N = Presumptive Evidence of a Compound

* = Values outside of QC limits

D = Dilution

() = Laboratory InHouse Limit

DDC Project No.: SEQNS003/HWQ1195 HAZ. - 85 Version Date: May 16, 2022



Report of Analysis

Client: LiRo Engineers, Inc. Date Collected:

Project: Colfax St. Queens Phase II Date Received: 05/17/17

Client Sample ID: SB-11-COMP SDG No.: I3199

Lab Sample ID: I3199-06 Matrix: SOIL

Analytical Method: 8015B DRO % Moisture: 11 Decanted: Sample Wt/Vol: 30.05 Units: g Final Vol: 1 mL

Soil Aliquot Vol: uL Test: Diesel Range Organics

Extraction Type: Injection Volume:

GPC Factor: PH:

File ID/Qc Batch: Dilution: Prep Date Date Analyzed Prep Batch ID

FD014778.D 1 05/19/17 08:00 05/23/17 5:13 PB99096

| CAS Number | Parameter | Conc. | Qualifier MDL | LOD LOQ | / CRQL | Units(Dry Weight) |
|--------------------------|-----------------|-------|---------------|---------|--------|-------------------|
| TARGETS
DRO | DRO | 7104 | 935 | 935 | 1870 | ug/kg |
| SURROGATES
16416-32-3 | Tetracosane-d50 | 17.3 | 37 - 130 | | 86% | SPK: 20 |

Comments:

U = Not Detected

LOO = Limit of Quantitation

MDL = Method Detection Limit

LOD = Limit of Detection

E = Value Exceeds Calibration Range

P = Indicates >25% difference for detected concentrations between the two GC columns

Q = indicates LCS control criteria did not meet requirements

M = MS/MSD acceptance criteria did not meet requirements DDC Project No.: SEQNS003/HWQ1195

J = Estimated Value

B = Analyte Found in Associated Method Blank

N = Presumptive Evidence of a Compound

* = Values outside of QC limits

D = Dilution

S = Indicates estimated value where valid five-point calibration was not performed prior to analyte detection in sample.

05/15/17

() = Laboratory InHouse Limit

HAZ. - 86 Version Date: May 16, 2022



Report of Analysis

Client: LiRo Engineers, Inc. Date Collected: 05/15/17

Project: Colfax St. Queens Phase II Date Received: 05/17/17

Client Sample ID: SB-11-COMP SDG No.: I3199

Lab Sample ID: I3199-06 Matrix: SOIL

Analytical Method: 8015B GRO % Moisture: 11 Decanted: Sample Wt/Vol: 4.98 Units: g Final Vol: 5 mL

Soil Aliquot Vol: uL Test: Gasoline Range Organics

Extraction Type: Injection Volume:

GPC Factor: PH:

File ID/Qc Batch: Dilution: Date Analyzed Prep Batch ID

FB009155.D 1 05/23/17 12:33 FB052317

| CAS Number | Parameter | Conc. | Qualifier | MDL | LOD LOQ/ | CRQL | Units(Dry Weight) |
|-----------------------|------------------------------|--------|-----------|----------|----------|------|-------------------|
| TARGETS
GRO | GRO | 51 | U | 14 | 25.5 | 51 | ug/kg |
| SURROGATES
98-08-8 | Alpha,Alpha,Alpha-Trifluorot | o 13.7 | | 50 - 150 | | 69% | SPK: 20 |

Comments:

U = Not Detected

LOQ = Limit of Quantitation

MDL = Method Detection Limit

LOD = Limit of Detection

E = Value Exceeds Calibration Range

P = Indicates >25% difference for detected concentrations between the two GC columns

Q = indicates LCS control criteria did not meet requirements

M = MS/MSD acceptance criteria did not meet requirements DDC Project No.: SEQNS003/HWQ1195

J = Estimated Value

B = Analyte Found in Associated Method Blank

N = Presumptive Evidence of a Compound

* = Values outside of QC limits

D = Dilution

S = Indicates estimated value where valid five-point calibration was not performed prior to analyte detection in sample.

() = Laboratory InHouse Limit

HAZ. - 87 Version Date: May 16, 2022



Report of Analysis

Client:LiRo Engineers, Inc.Date Collected:05/15/17 11:25Project:Colfax St. Queens Phase IIDate Received:05/17/17Client Sample ID:SB-11-COMPSDG No.:I3199

Lab Sample ID: I3199-06 Matrix: SOIL

% Solid: 89

| Parameter | Conc. | Qua. | DF MDL | LOD | LOQ / CRQL | Units | Prep Date | Date Ana. | Ana Met. |
|--------------|-------|------|--------|-----|------------|----------|-----------|----------------|----------|
| Paint Filter | 1 | U | 1 1 | 1 | 1 | m1/100gm | | 05/17/17 17:30 | 9095A |

Comments:

U = Not Detected

LOQ = Limit of Quantitation

MDL = Method Detection Limit

LOD = Limit of Detection

D = Dilution

Q = indicates LCS control criteria did not meet requirements

H = Sample Analysis Out Of Hold Time DDC Project No.: SEQNS003/HWQ1195 J = Estimated Value

B = Analyte Found in Associated Method Blank

* = indicates the duplicate analysis is not within control limits.

E = Indicates the reported value is estimated because of the presence of interference.

OR = Over Range

N =Spiked sample recovery not within control limits

HAZ. - 88 Version Date: May 16, 2022



Report of Analysis

Client: Date Collected: LiRo Engineers, Inc. 05/15/17 Project: Colfax St. Queens Phase II Date Received: 05/17/17 SDG No.: Client Sample ID: SB-11-COMP I3199 Lab Sample ID: I3199-06 **SOIL** Matrix: Analytical Method: SW8082A % Moisture: 11 Decanted: Sample Wt/Vol: 30.12 Units: Final Vol: 10000 иL g PCB Soil Aliquot Vol: иL Test: Extraction Type: Injection Volume 1.0 PH: GPC Factor:

 File ID/Qc Batch:
 Dilution:
 Prep Date
 Date Analyzed
 Prep Batch ID

 PQ017908.D
 1
 05/18/17 09:05
 05/24/17 15:05
 PB99067

| CAS Number | Parameter | Conc. Qualifier | | MDL | LOD LO | Q / CRQL | Units(Dry Weight) | |
|------------|----------------------|-----------------|---|----------|--------|----------|-------------------|--|
| TARGETS | | | | | | | | |
| 12674-11-2 | Aroclor-1016 | 19 | U | 3.7 | 3.7 | 19 | ug/kg | |
| 11104-28-2 | Aroclor-1221 | 19 | U | 3.7 | 3.7 | 19 | ug/kg | |
| 11141-16-5 | Aroclor-1232 | 19 | U | 3.7 | 3.7 | 19 | ug/kg | |
| 53469-21-9 | Aroclor-1242 | 19 | U | 3.7 | 3.7 | 19 | ug/kg | |
| 12672-29-6 | Aroclor-1248 | 19 | U | 3.7 | 3.7 | 19 | ug/kg | |
| 11097-69-1 | Aroclor-1254 | 19 | U | 1.7 | 3.7 | 19 | ug/kg | |
| 37324-23-5 | Aroclor-1262 | 19 | U | 3.7 | 3.7 | 19 | ug/kg | |
| 11100-14-4 | Aroclor-1268 | 19 | U | 3.7 | 3.7 | 19 | ug/kg | |
| 11096-82-5 | Aroclor-1260 | 19 | U | 3.7 | 3.7 | 19 | ug/kg | |
| SURROGATES | | | | | | | | |
| 877-09-8 | Tetrachloro-m-xylene | 25.9 | | 10 - 166 | | 130% | SPK: 20 | |
| 2051-24-3 | Decachlorobiphenyl | 22.4 | | 60 - 125 | | 112% | SPK: 20 | |

Comments:

U = Not Detected

LOQ = Limit of Quantitation

MDL = Method Detection Limit

LOD = Limit of Detection

E = Value Exceeds Calibration Range

P = Indicates >25% difference for detected concentrations between the two GC columns

Q = indicates LCS control criteria did not meet requirements

M = MS/MSD acceptance criteria did not meet requirements DDC Project No.: SEQNS003/HWQ1195

- J = Estimated Value
- B = Analyte Found in Associated Method Blank
- N = Presumptive Evidence of a Compound
- * = Values outside of QC limits
- D = Dilution

S = Indicates estimated value where valid five-point calibration was not performed prior to analyte detection in sample.

() = Laboratory InHouse Limit

HAZ. - 89 Version Date: May 16, 2022



Lab Sample ID:

I3199-06

Report of Analysis

Client: LiRo Engineers, Inc. Date Collected: 05/15/17

Project: Colfax St. Queens Phase II Date Received: 05/17/17

Client Sample ID: SB-11-COMP SDG No.: I3199

Analytical Method: SW8270 % Moisture: 11

Sample Wt/Vol: 30.09 Units: g Final Vol: 1000 uL

Matrix:

SOIL

Soil Aliquot Vol: uL Test: SVOC-PAH

Extraction Type: Decanted: N Level: LOW

Injection Volume : GPC Factor : 1.0 GPC Cleanup : N PH :

File ID/Qc Batch: Dilution: Prep Date Date Analyzed Prep Batch ID

BF095298.D 1 05/18/17 08:10 05/20/17 11:30 PB99069

| DI 093296.D | 1 | 03/16/17 00 | 5.10 | 03/20/17 | 11.50 | 1 1 1 2 3 0 0 3 | |
|--------------|------------------------|-------------|-----------|----------|-------|-----------------|-------------------|
| CAS Number | Parameter | Conc. | Qualifier | MDL | LOD | LOQ / CRQL | Units(Dry Weight) |
| TARGETS | | | | | | | |
| 91-20-3 | Naphthalene | 370 | U | 12.9 | 37.3 | 370 | ug/Kg |
| 208-96-8 | Acenaphthylene | 370 | U | 9.4 | 37.3 | 370 | ug/Kg |
| 83-32-9 | Acenaphthene | 370 | U | 10.5 | 37.3 | 370 | ug/Kg |
| 86-73-7 | Fluorene | 370 | U | 14.1 | 37.3 | 370 | ug/Kg |
| 85-01-8 | Phenanthrene | 370 | U | 10.1 | 37.3 | 370 | ug/Kg |
| 120-12-7 | Anthracene | 370 | U | 7.6 | 37.3 | 370 | ug/Kg |
| 206-44-0 | Fluoranthene | 370 | U | 7.5 | 37.3 | 370 | ug/Kg |
| 129-00-0 | Pyrene | 370 | U | 9 | 37.3 | 370 | ug/Kg |
| 56-55-3 | Benzo(a)anthracene | 370 | U | 17.8 | 37.3 | 370 | ug/Kg |
| 218-01-9 | Chrysene | 370 | U | 16.9 | 37.3 | 370 | ug/Kg |
| 205-99-2 | Benzo(b)fluoranthene | 370 | U | 12.2 | 37.3 | 370 | ug/Kg |
| 207-08-9 | Benzo(k)fluoranthene | 370 | UQ | 17.6 | 37.3 | 370 | ug/Kg |
| 50-32-8 | Benzo(a)pyrene | 370 | U | 8.1 | 37.3 | 370 | ug/Kg |
| 193-39-5 | Indeno(1,2,3-cd)pyrene | 370 | U | 12.4 | 37.3 | 370 | ug/Kg |
| 53-70-3 | Dibenzo(a,h)anthracene | 370 | U | 10.8 | 37.3 | 370 | ug/Kg |
| 191-24-2 | Benzo(g,h,i)perylene | 370 | U | 15.1 | 37.3 | 370 | ug/Kg |
| SURROGATES | | | | | | | |
| 4165-60-0 | Nitrobenzene-d5 | 88.2 | | 31 - 132 | | 88% | SPK: 100 |
| 321-60-8 | 2-Fluorobiphenyl | 100 | | 39 - 123 | | 104% | SPK: 100 |
| 1718-51-0 | Terphenyl-d14 | 74.2 | | 37 - 115 | | 74% | SPK: 100 |
| INTERNAL STA | NDARDS | | | | | | |
| 3855-82-1 | 1,4-Dichlorobenzene-d4 | 90128 | 7.76 | | | | |
| 1146-65-2 | Naphthalene-d8 | 369101 | 9.78 | | | | |
| 15067-26-2 | Acenaphthene-d10 | 152968 | 12.61 | | | | |
| 1517-22-2 | Phenanthrene-d10 | 185016 | 15.02 | | | | |
| 1719-03-5 | Chrysene-d12 | 168999 | 18.69 | | | | |
| 1520-96-3 | Perylene-d12 | 139999 | 20.37 | | | | |
| | | | | | | | |



Project:

Report of Analysis

Date Collected:

Date Received:

SDG No.:

% Moisture:

Final Vol:

Test:

Matrix:

05/15/17

05/17/17

I3199

SOIL

1000

SVOC-PAH

uL

11

Client: LiRo Engineers, Inc.

Colfax St. Queens Phase II

Client Sample ID: SB-11-COMP

Lab Sample ID: I3199-06

Analytical Method: SW8270

Sample Wt/Vol: 30.09 Units: g

Soil Aliquot Vol: uL

Extraction Type: Decanted: N Level: LOW

Injection Volume: GPC Factor: 1.0 GPC Cleanup: N PH:

File ID/Qc Batch: Dilution: Prep Date Date Analyzed Prep Batch ID

BF095298.D 1 05/18/17 08:10 05/20/17 11:30 PB99069

CAS Number Parameter Conc. Qualifier MDL LOD LOQ/CRQL Units

U = Not Detected

LOQ = Limit of Quantitation

MDL = Method Detection Limit

LOD = Limit of Detection

E = Value Exceeds Calibration Range

Q = indicates LCS control criteria did not meet requirements

M = MS/MSD acceptance criteria did not meet requirements DDC Project No.: SEQNS003/HWQ1195

J = Estimated Value

B = Analyte Found in Associated Method Blank

N = Presumptive Evidence of a Compound

* = Values outside of QC limits

D = Dilution

() = Laboratory InHouse Limit

HAZ. - 91 Version Date: May 16, 2022



Report of Analysis

Client: Date Collected: LiRo Engineers, Inc. 05/15/17 10:20 Project: Colfax St. Queens Phase II Date Received: 05/17/17 SDG No.: Client Sample ID: SB-04-COMP I3199 Lab Sample ID: I3199-07 Matrix: **SOIL** % Solid: 100

| Parameter | Conc. | Qua. | DF | MDL | LOD | LOQ / CRQL | Units | Prep Date | Date Ana. | Ana Met. |
|------------------|-------|------|----|-------|-------|------------|-------|----------------|----------------|----------|
| Corrosivity | 6.33 | | 1 | 0 | 0 | 0 | рН | | 05/18/17 09:32 | 9045C |
| Ignitability | NO | | 1 | 0 | 0 | 0 | оC | | 05/17/17 17:23 | 1030 |
| Reactive Cyanide | 0.05 | U | 1 | 0.025 | 0.025 | 0.05 | mg/Kg | 05/18/17 10:39 | 05/18/17 14:52 | 9012B |
| Reactive Sulfide | 11.1 | | 1 | 10 | 10 | 10 | mg/Kg | 05/18/17 14:40 | 05/18/17 17:04 | 9034 |

Comments:

U = Not Detected

LOQ = Limit of Quantitation

MDL = Method Detection Limit

LOD = Limit of Detection

D = Dilution

Q = indicates LCS control criteria did not meet requirements

H = Sample Analysis Out Of Hold Time DDC Project No.: SEQNS003/HWQ1195 J = Estimated Value

B = Analyte Found in Associated Method Blank

* = indicates the duplicate analysis is not within control limits.

E = Indicates the reported value is estimated because of the presence of interference.

OR = Over Range

N =Spiked sample recovery not within control limits

HAZ. - 92 Version Date: May 16, 2022



Report of Analysis

Client: Date Collected: LiRo Engineers, Inc. 05/15/17 Project: Colfax St. Queens Phase II Date Received: 05/17/17 Client Sample ID: SB-04-COMP SDG No.: I3199 Lab Sample ID: I3199-07 **TCLP** Matrix: % Solid: Level (low/med): low

| Cas | Parameter | Conc. | Qu | a. D | F MDL | LOD | LOQ / CRQL | Units | Prep Date | Date Ana. | Ana Met. |
|-----------|-----------|-------|----|------|-------|------|------------|-------|----------------|----------------|----------|
| 7440-38-2 | Arsenic | 100 | U | 1 | 25 | 25.0 | 100 | ug/L | 05/18/17 10:33 | 05/18/17 17:58 | SW6010 |
| 7440-39-3 | Barium | 920 | | 1 | 40 | 125 | 500 | ug/L | 05/18/17 10:33 | 05/18/17 17:58 | SW6010 |
| 7440-43-9 | Cadmium | 30 | U | 1 | 5 | 7.5 | 30 | ug/L | 05/18/17 10:33 | 05/18/17 17:58 | SW6010 |
| 7440-47-3 | Chromium | 50 | U | 1 | 11 | 12.5 | 50 | ug/L | 05/18/17 10:33 | 05/18/17 17:58 | SW6010 |
| 7439-92-1 | Lead | 60 | U | 1 | 15 | 15.0 | 60 | ug/L | 05/18/17 10:33 | 05/18/17 17:58 | SW6010 |
| 7439-97-6 | Mercury | 2 | U | 1 | 1 | 1.0 | 2 | ug/L | 05/18/17 12:19 | 05/19/17 10:28 | SW7470A |
| 7782-49-2 | Selenium | 100 | U | 1 | 48 | 50.0 | 100 | ug/L | 05/18/17 10:33 | 05/18/17 17:58 | SW6010 |
| 7440-22-4 | Silver | 50 | U | 1 | 12.5 | 12.5 | 50 | ug/L | 05/18/17 10:33 | 05/18/17 17:58 | SW6010 |

Color Before: Colorless Clarity Before: Texture: Clear Color After: Colorless Clarity After: Artifacts: Clear

TCLP METALS Comments:

U = Not Detected

LOQ = Limit of Quantitation

MDL = Method Detection Limit

LOD = Limit of Detection

D = Dilution

Q = indicates LCS control criteria did not meet requirements

J = Estimated Value

B = Analyte Found in Associated Method Blank

* = indicates the duplicate analysis is not within control limits.

E = Indicates the reported value is estimated because of the presence of interference.

OR = Over Range

\$N=\$ Spiked sample recovery not within control limits HAZ. - 93 \$ Version Date: May 16, 2022

DDC Project No.: SEQNS003/HWQ1195



Report of Analysis

Client: Date Collected: LiRo Engineers, Inc. 05/15/17 13:05 Project: Colfax St. Queens Phase II Date Received: 05/17/17 SDG No.: Client Sample ID: SB-08-COMP I3199 Lab Sample ID: I3199-08 Matrix: **SOIL** % Solid: 100

| Parameter | Conc. | Qua. | DF | MDL | LOD | LOQ / CRQL | Units | Prep Date | Date Ana. | Ana Met. |
|------------------|-------|------|----|-------|-------|------------|-------|----------------|----------------|----------|
| Corrosivity | 6.83 | | 1 | 0 | 0 | 0 | рН | | 05/18/17 09:34 | 9045C |
| Ignitability | NO | | 1 | 0 | 0 | 0 | oC | | 05/17/17 17:33 | 1030 |
| Reactive Cyanide | 0.05 | U | 1 | 0.025 | 0.025 | 0.05 | mg/Kg | 05/18/17 10:39 | 05/18/17 14:52 | 9012B |
| Reactive Sulfide | 28.6 | | 1 | 10 | 10 | 10 | mg/Kg | 05/18/17 14:40 | 05/18/17 17:10 | 9034 |

Comments:

U = Not Detected

LOQ = Limit of Quantitation

MDL = Method Detection Limit

LOD = Limit of Detection

D = Dilution

Q = indicates LCS control criteria did not meet requirements

H = Sample Analysis Out Of Hold Time DDC Project No.: SEQNS003/HWQ1195 J = Estimated Value

B = Analyte Found in Associated Method Blank

* = indicates the duplicate analysis is not within control limits.

E = Indicates the reported value is estimated because of the presence of interference.

OR = Over Range

N =Spiked sample recovery not within control limits

HAZ. - 94 Version Date: May 16, 2022



Report of Analysis

Client: Date Collected: LiRo Engineers, Inc. 05/15/17 Project: Colfax St. Queens Phase II Date Received: 05/17/17 Client Sample ID: SB-08-COMP SDG No.: I3199 Lab Sample ID: I3199-08 **TCLP** Matrix: % Solid: Level (low/med): low

| Cas | Parameter | Conc. | Qu | a. D | F MDL | LOD | LOQ / CRQL | Units | Prep Date | Date Ana. | Ana Met. |
|-----------|-----------|-------|----|------|-------|------|------------|-------|----------------|----------------|----------|
| 7440-38-2 | Arsenic | 100 | U | 1 | 25 | 25.0 | 100 | ug/L | 05/18/17 10:33 | 05/18/17 18:03 | SW6010 |
| 7440-39-3 | Barium | 935 | | 1 | 40 | 125 | 500 | ug/L | 05/18/17 10:33 | 05/18/17 18:03 | SW6010 |
| 7440-43-9 | Cadmium | 30 | U | 1 | 5 | 7.5 | 30 | ug/L | 05/18/17 10:33 | 05/18/17 18:03 | SW6010 |
| 7440-47-3 | Chromium | 50 | U | 1 | 11 | 12.5 | 50 | ug/L | 05/18/17 10:33 | 05/18/17 18:03 | SW6010 |
| 7439-92-1 | Lead | 60 | U | 1 | 15 | 15.0 | 60 | ug/L | 05/18/17 10:33 | 05/18/17 18:03 | SW6010 |
| 7439-97-6 | Mercury | 2 | U | 1 | 1 | 1.0 | 2 | ug/L | 05/18/17 12:19 | 05/19/17 10:30 | SW7470A |
| 7782-49-2 | Selenium | 100 | U | 1 | 48 | 50.0 | 100 | ug/L | 05/18/17 10:33 | 05/18/17 18:03 | SW6010 |
| 7440-22-4 | Silver | 50 | U | 1 | 12.5 | 12.5 | 50 | ug/L | 05/18/17 10:33 | 05/18/17 18:03 | SW6010 |

Color Before: Colorless Clarity Before: Texture: Clear Color After: Colorless Clarity After: Artifacts: Clear

TCLP METALS Comments:

U = Not Detected

LOQ = Limit of Quantitation

MDL = Method Detection Limit

LOD = Limit of Detection

D = Dilution

Q = indicates LCS control criteria did not meet requirements

DDC Project No.: SEQNS003/HWQ1195

J = Estimated Value

B = Analyte Found in Associated Method Blank

* = indicates the duplicate analysis is not within control limits.

E = Indicates the reported value is estimated because of the presence of interference.

OR = Over Range

N =Spiked sample recovery not within control limits HAZ. - 95 Version Date: May 16, 2022



Report of Analysis

Client: Date Collected: LiRo Engineers, Inc. 05/15/17 11:25 Project: Colfax St. Queens Phase II Date Received: 05/17/17 SDG No.: Client Sample ID: SB-11-COMP I3199 Lab Sample ID: I3199-09 Matrix: **SOIL** % Solid: 100

| Parameter | Conc. | Qua. | DF | MDL | LOD | LOQ / CRQL | Units | Prep Date | Date Ana. | Ana Met. |
|------------------|-------|------|----|-------|-------|------------|-------|----------------|----------------|----------|
| Corrosivity | 8.17 | | 1 | 0 | 0 | 0 | рН | | 05/18/17 09:35 | 9045C |
| Ignitability | NO | | 1 | 0 | 0 | 0 | oC | | 05/17/17 17:43 | 1030 |
| Reactive Cyanide | 0.049 | U | 1 | 0.025 | 0.025 | 0.049 | mg/Kg | 05/18/17 10:39 | 05/18/17 15:21 | 9012B |
| Reactive Sulfide | 41.2 | | 1 | 10 | 10 | 10 | mg/Kg | 05/18/17 14:40 | 05/18/17 17:14 | 9034 |

Comments:

U = Not Detected

LOQ = Limit of Quantitation

MDL = Method Detection Limit

LOD = Limit of Detection

D = Dilution

Q = indicates LCS control criteria did not meet requirements

H = Sample Analysis Out Of Hold Time DDC Project No.: SEQNS003/HWQ1195 J = Estimated Value

B = Analyte Found in Associated Method Blank

* = indicates the duplicate analysis is not within control limits.

E = Indicates the reported value is estimated because of the presence of interference.

OR = Over Range

N =Spiked sample recovery not within control limits

HAZ. - 96 Version Date: May 16, 2022



Report of Analysis

Client: Date Collected: LiRo Engineers, Inc. 05/15/17 Project: Colfax St. Queens Phase II Date Received: 05/17/17 Client Sample ID: SB-11-COMP SDG No.: I3199 Lab Sample ID: I3199-09 **TCLP** Matrix: % Solid: Level (low/med): low

| Cas | Parameter | Conc. | Qu | a. D | F MDL | LOD | LOQ / CRQL | Units | Prep Date | Date Ana. | Ana Met. |
|-----------|-----------|-------|----|------|-------|------|------------|-------|----------------|----------------|----------|
| 7440-38-2 | Arsenic | 100 | U | 1 | 25 | 25.0 | 100 | ug/L | 05/18/17 10:33 | 05/18/17 18:07 | SW6010 |
| 7440-39-3 | Barium | 1080 | | 1 | 40 | 125 | 500 | ug/L | 05/18/17 10:33 | 05/18/17 18:07 | SW6010 |
| 7440-43-9 | Cadmium | 30 | U | 1 | 5 | 7.5 | 30 | ug/L | 05/18/17 10:33 | 05/18/17 18:07 | SW6010 |
| 7440-47-3 | Chromium | 50 | U | 1 | 11 | 12.5 | 50 | ug/L | 05/18/17 10:33 | 05/18/17 18:07 | SW6010 |
| 7439-92-1 | Lead | 60 | U | 1 | 15 | 15.0 | 60 | ug/L | 05/18/17 10:33 | 05/18/17 18:07 | SW6010 |
| 7439-97-6 | Mercury | 2 | U | 1 | 1 | 1.0 | 2 | ug/L | 05/18/17 12:19 | 05/19/17 10:32 | SW7470A |
| 7782-49-2 | Selenium | 100 | U | 1 | 48 | 50.0 | 100 | ug/L | 05/18/17 10:33 | 05/18/17 18:07 | SW6010 |
| 7440-22-4 | Silver | 50 | U | 1 | 12.5 | 12.5 | 50 | ug/L | 05/18/17 10:33 | 05/18/17 18:07 | SW6010 |

Color Before: Colorless Clarity Before: Texture: Clear Color After: Colorless Clarity After: Artifacts: Clear

TCLP METALS Comments:

U = Not Detected

LOQ = Limit of Quantitation

MDL = Method Detection Limit

LOD = Limit of Detection

D = Dilution

Q = indicates LCS control criteria did not meet requirements

DDC Project No.: SEQNS003/HWQ1195

J = Estimated Value

B = Analyte Found in Associated Method Blank

* = indicates the duplicate analysis is not within control limits.

E = Indicates the reported value is estimated because of the presence of interference.

OR = Over Range

N =Spiked sample recovery not within control limits HAZ. - 97 $\,\,$ Version Date: May 16, 2022



DATA FOR

VOLATILE ORGANICS SEMI-VOLATILE ORGANICS GC SEMI-VOLATILES METALS GENERAL CHEMISTRY

PROJECT NAME: COLFAX ST. QUEENS PHASE II

LIRO ENGINEERS, INC. 690 Delaware Ave.

Buffalo, NY - 14209

Phone No: 716-882-5476

ORDER ID: I3269

ATTENTION: Amy Hewson







Date: 05/26/2017 Dear Amy Hewson, 30 soil samples for the Colfax St. Queens Phase II project were received on 05/19/2017. The analytical fax results for those samples requested for an expedited turn around time may be seen in this report. Please contact me if you have any questions or concerns regarding this report. The invoice for this workorder is also attached to the e-mail. Regards, Loreana Davi Loreana@chemtech.net



284 Sheffield Street, Mountainside, NJ 07092 (908) 789-8900 Fax (908) 789-8922 www.chemtech.net

| 3 |
|---|
| |
| |
| |

| | CLIENT INFORMATION | | CLIENT PROJECT INFORMATION | | | | | | | CLIENT BILLING INFORMATION | | | | | | | | |
|---|--|-------------------------------|--------------------------------------|--------------------------------------|--------------------------------|--|--------------------|---------------------|-------------|----------------------------|---|-----------------|---------------------------------------|------------------|---------------|----------|--------------------------|----------------------------|
| COMPANY: | URO ENGINEERS, INC. | | ~ | (| ofto | X STV. | W(| ater | /See | Jen | | | · · · · · · · · · · · · · · · · · · · | | | | | _ |
| - | | PROJEC | I NA
IS | ME: | 08-0 | 265 | | M. | | . 013 | BILL TO: PO#: | | | | | | | |
| ADDRESS: T | | PROJEC | TNC |).: | | LOCA | TION: | QUE | OMS | M | ADDRESS: SOML | | | | | | | |
| CITY: 1200 | | PROJEC | TMA | NAG | ER: A | | | WSC | | | CITY: STATE: ZIP: | | | IP: | | | | |
| ATTENTION: | Amy Hewson | e-mail: NUUSONA & 1100, COUY | | | | | | ATTENTION: PHONE: | | | | | | | | | | |
| PHONE: 716 | 882 3476 FAX: | PHONE: | | | (| F.A | | | - · | | . 11 1 N | | | | ANA | LYŞIŞ | | |
| DATA TURNAROUND INFORMATION | | | | DATA | DELIVE | RABLE INI | | ATION | | | | | $\overline{}$ | X | 1 | OK. | | |
| | | LEVEL LEVEL LEVEL LEVEL LEVEL | - 1: R
- 2: R
- 3: R
- 4: R | esult:
esult:
esult:
esult: | s only
s + QC
s (plus re | | others_
lata) + | | 2 | | 3) | NX
5 | 204 | 901
901
97 | | 9 | | |
| СНЕМТЕСН | PROJECT | | | IPLE
PE | | IPLE
ECTION | LES | | | | PRES | SERVA | TIVES | | I | | | DMMENTS |
| SAMPLE
ID | SAMPLE IDENTIFICATION | SAMPLE
Matrix | - | | | Γ | BOTTLES | E | | | *************************************** | | → | | | | A-HC | fy Preservatives
B-HNO₃ |
| | | | COMP | GRAB | DATE | TIME | #
PO | 1 | 2 | 3 | 4 | 5 | 6 | 7 | 8 | 9 | C−H₂S
E−ICE | O₄ D-NaOH
F-Other |
| 1. | 56-01-7,5-8,0 | Soil | | X | 51817 | 0820 | 1 | \times | | | | | | | | | 1×4 | <i>ح</i> ک |
| 2. | SB-OI-comp | | X | | | 0825 | 3 | | X | \times | X | X | × | | | | | z, 2×802 |
| 3. | 5B-02-7,5-8.0' | | | X | | 08 <i>5</i> 0 | Ì | X | | | | | | | | | , 10 | 7 2 300 |
| 4. | 5b-02-comp | | X | | | 0855 | 3 | | X | X | | _ | × | | <u> </u> | | | |
| 5. | 56-05-11,5-12.0' | | , | X | 1 | 0955 | Ī | V | | | | | | | | _ | | |
| 6. | SB-OS-COMP | | X | | | 1000 | 3 | | | V | Z | X | 1 | | | | | |
| 7. | 5B-07-9,5-10.0' | | | \mathbf{X} | | 1055 | j | $\overline{\nabla}$ | | | | | | | | | | |
| 8. | SB-07-COMP | | X | - | | 1100 | 3 | | Z. | | | <u> </u> | | | | | | |
| 9. | SB-09-9,5-10.0° | | | $\overline{\times}$ | | 1155 | i | \times | <u> </u> | <u> </u> | | | | | | | | 1 |
| 10. | SB-09-COMP | | X | | V | 1200 | 3 | | \geq | | \ | | × | | | | | |
| | SAMPLE CUSTODY MUST BE DOO | UMENTE | D BE | LOW | EACH TI | ME SAMP | LES C | HANG | POSS | SESSIC | N INCL | UDING | COUR | IER DE | LIVER | Y | | |
| RELINQUISHED BY S
1. PLINQUISHED BY:
2. | DATE/TIME: 12: O SECEIVED BY: DATE/TIME: RECEIVED BY: 2. | ナー | | | Condit
MeO | ions of bott
H extraction
ments: | les or c | oolers a | t receipt | : [| Comp | liant | П | Non Cor | | Co | oler Temp.
in Cooler? | 5.01°
: 445 |
| RELINQUISHED BY: | DATE/TIME: 1740 RECEIVED FOR JAB 5-19-17 3. | B¥: | 2 | | Page | | of_ | 2 | SH | HIPPED | VIA: CL
CH | IENT:
IEMTEC | HANE | DELIV | ERED
UP [] | □ OVERN | | hipment Complete: |



284 Sheffield Street, Mountainside, NJ 07092 (908) 789-8900 Fax (908) 789-8922 www.chemtech.net

| CLIENT INFORMATION | | | | | CLIENT PROJECT INFORMATION | | | | | | | CLIENT BILLING INFORMATION | | | | | | |
|--|-------------------------------|--------------------|--------|-----------|----------------------------|--|---------------|----------|---------------------|------------------|--------------------|----------------------------|--------|---------------------|--------------|------------|------------------|---------------------------------|
| COMPANY: L | REPORT TO BE SENT TO: | PROJEC | TNA | ME | ` | tv. sei | 10: | i | • | | Du : = | ^ | | | | | | |
| | 03 Lovinier Street | PROJEC | 15- | OC | 18-02 | 65
LOCA | ury. | 0.00 | 140 | \overline{con} | BILL TO: PO#: | | | | | | | |
| CITY: PM | * 4 | • | | | - 1/1 | | | | | M | ADDRESS: SOME | | | | | | | |
| | | | | | | | | WSC | | | CITY: STATE: ZIP: | | | | ZIP: | | | |
| ATTENTION: | | I | e | | | 3CHI | <i>v</i> O. (| Cour | <u> </u> | | ATTEN | TION: | | | | PHO | | |
| PHONE:46 | PHONE: | | | | | | | | | | | | | ana
a | LYSIS | XO | | |
| FAX: | DATA TURNAROUND INFORMATION | 7 | - | | | RABLE IN | | ATION | | | 5 | / , | // | X | 1000
1000 | D. (.) | | |
| HARD COPY: _ | | ☑ LEVEL
□ LEVEL | | | | | Others_ | | | | | /OS | D CE | 00 | NO. | | // | |
| EDD: 5 CLOU TAT DAYS PREAPPROVED TATE TO YES ONO | | | - 3: R | esults | s (plus re | esults raw o | | QC | | 1/0/1/ | X _C \ | | 10 | \times $\sqrt{2}$ | | | // | |
| * STANDARD T | □ EDD F | | | s + QC (a | ıll raw data |) | 1 | 2 | 3 | 1 | \sum_{5}^{1} | | 7 | | | | | |
| СНЕМТЕСН | | | SAN | IPLE | SA | MPLE | ES | | | | PRES | SERVA | TIVES | | | | C | OMMENTS A |
| SAMPLE | PROJECT SAMPLE IDENTIFICATION | SAMPLE
MATRIX | | PE | COLL | ECTION | OF BOTTLES | E | | | | | | | | | ← Spec
A – HC | cify Preservatives
Cl B−HNO₃ |
| ID | | MATTIA | COMP | GRAB | DATE | TIME | # OF | 1 | 2 | 3 | 4 | 5 | 6 | 7 | 8 | 9 | C−H₂
E−ICI | SO₄ D-NaOH 🚪 |
| 1. | SB-13-12.5-13.0 | Soll | | X | 5181 | 7 1230 | 1 | \times | | | | | | | | | | OZ |
| 2. | SB-13- (OMP | | X | | 1. | 1235 | 3 | | X | X | × | X | X | | | | 1×4 | 02,2×802. |
| 3. | 5B-03- 12.5- 13.0' | | | \times | 5/19/17 | 4 083C | 1 | X | | | | | | | | | | 7 |
| 4. | 58-03-Comp | | X | | 1 | 0835 | - | | X | X | X | X | X | | | | | |
| 5. | SB-06-12,5-13,0' | | | X | | 0910 | Ì | X | | ĺ · | , | | | | | † | | |
| 6. | 5B-06-COMP | | X | | | 0915 | 3 | T | $\overline{\times}$ | X | X | X | X | | | | | |
| 7. | SB-12-11,5-12.0' | | | X | | 1015 | 1 | \times | | (| <u> </u> | | | | | - | | |
| 8. | SB-12- COMP | 7 | X | | | 1020 | 3 | ľ | $\overline{}$ | | | | | | | <u> </u> | | — |
| 9. | 58-14-12.5-13.01 | V | | X | | 1040 | | \times | | | | | | | | | | |
| 10. | SB-14- COMP | | X | ` | | 1045 | | /_` | | | V | | | | | | | u |
| SAMPLE CUSTODY MUST BE DOCUMENTED BELOW EACH | | | | | | | LES C | HANG | É POSS | SESSIC | N INCL | UDING | COUF | IER DE | LIVER | l Y | | |
| RELINQUISHED BY SAMPLED: DATE TIME: A RECEIVED BY | | | | | | Conditions of bottles or coolers at receipt: Con MeOH extraction requires an additional 4 oz jar fo | | | | | Comp | liant | | Von Cor | | | oler Temp | 5.016 |
| RELINQUISHED BY: DATE/TIME: RECEIVED BY: | | | | | Con | nments: | on requ | iires an | addition | nai 4 oz | jar tor | percent | solid. | | | lce | in Cooler | ?: <u>425</u> |
| 2. 2. 2. 2. | | | | | | | - | | т- | | 7-4- | | | | | | ——— | , |
| 3. | 9 | | | | | Page of SHIPPED VIA: CLIENT: _ HAND DELIVERED _ OVERNIGHT Shipment Comple CHEMTECH: \(\text{DYPICKED UP} \) OVERNIGHT \(\text{ \te | | | | | Shipment Complete: | | | | | | | |
| D | | | | | | | | | | | | | | | -· ⊔ | L-1 (IV | | EO NO |

Soil Aliquot Vol:

284 Sheffield Street, Mountainside, NJ 07092 Phone: 908 789 8900 Fax: 908 789 8922

Report of Analysis

Client: LiRo Engineers, Inc. Date Collected: 05/18/17 Project: Colfax St. Queens Phase II Date Received: 05/19/17 Client Sample ID: SB-01-7.5-8 SDG No.: I3269 Matrix: SOIL Lab Sample ID: I3269-01 Analytical Method: SW8260 % Moisture: 5.8

Sample Wt/Vol: 5.01 Units: g Final Vol: 5000 uL

Test:

VOCMS Group1

GC Column: RTX-VMS ID: 0.18 Level: LOW

uL

File ID/Qc Batch: Dilution: Prep Date Date Analyzed Prep Batch ID
VF052721.D 1 05/23/17 16:19 VF052317

| CAS Number | Parameter | Conc. | Qualifier | MDL | LOD | LOQ / CRQL | Units(Dry Weight) |
|------------|--------------------------------|-------|-----------|------|------|------------|-------------------|
| TARGETS | | | | | | | |
| 75-71-8 | Dichlorodifluoromethane | 0.53 | U | 0.53 | 0.53 | 5.3 | ug/Kg |
| 74-87-3 | Chloromethane | 0.53 | U | 0.53 | 0.53 | 5.3 | ug/Kg |
| 75-01-4 | Vinyl Chloride | 0.53 | U | 0.53 | 0.53 | 5.3 | ug/Kg |
| 74-83-9 | Bromomethane | 1.1 | U | 1.1 | 1.1 | 5.3 | ug/Kg |
| 75-00-3 | Chloroethane | 0.53 | U | 0.53 | 0.53 | 5.3 | ug/Kg |
| 75-69-4 | Trichlorofluoromethane | 0.53 | U | 0.53 | 0.53 | 5.3 | ug/Kg |
| 76-13-1 | 1,1,2-Trichlorotrifluoroethane | 0.53 | U | 0.53 | 0.53 | 5.3 | ug/Kg |
| 75-65-0 | Tert butyl alcohol | 26.5 | U | 7.9 | 26.5 | 26.5 | ug/Kg |
| 75-35-4 | 1,1-Dichloroethene | 0.53 | U | 0.53 | 0.53 | 5.3 | ug/Kg |
| 67-64-1 | Acetone | 2.6 | U | 2.6 | 2.6 | 26.5 | ug/Kg |
| 75-15-0 | Carbon Disulfide | 0.53 | U | 0.53 | 0.53 | 5.3 | ug/Kg |
| 1634-04-4 | Methyl tert-butyl Ether | 0.53 | U | 0.53 | 0.53 | 5.3 | ug/Kg |
| 79-20-9 | Methyl Acetate | 1.1 | U | 1.1 | 1.1 | 5.3 | ug/Kg |
| 75-09-2 | Methylene Chloride | 1.1 | J | 0.53 | 0.53 | 5.3 | ug/Kg |
| 156-60-5 | trans-1,2-Dichloroethene | 0.53 | U | 0.53 | 0.53 | 5.3 | ug/Kg |
| 75-34-3 | 1,1-Dichloroethane | 0.53 | U | 0.53 | 0.53 | 5.3 | ug/Kg |
| 110-82-7 | Cyclohexane | 0.53 | U | 0.53 | 0.53 | 5.3 | ug/Kg |
| 78-93-3 | 2-Butanone | 7.9 | U | 3.3 | 7.9 | 26.5 | ug/Kg |
| 56-23-5 | Carbon Tetrachloride | 0.53 | U | 0.53 | 0.53 | 5.3 | ug/Kg |
| 156-59-2 | cis-1,2-Dichloroethene | 0.53 | U | 0.53 | 0.53 | 5.3 | ug/Kg |
| 74-97-5 | Bromochloromethane | 0.53 | U | 0.53 | 0.53 | 5.3 | ug/Kg |
| 67-66-3 | Chloroform | 0.53 | U | 0.53 | 0.53 | 5.3 | ug/Kg |
| 71-55-6 | 1,1,1-Trichloroethane | 0.53 | U | 0.53 | 0.53 | 5.3 | ug/Kg |
| 108-87-2 | Methylcyclohexane | 0.53 | U | 0.53 | 0.53 | 5.3 | ug/Kg |
| 71-43-2 | Benzene | 0.53 | U | 0.4 | 0.53 | 5.3 | ug/Kg |
| 107-06-2 | 1,2-Dichloroethane | 0.53 | U | 0.53 | 0.53 | 5.3 | ug/Kg |
| 79-01-6 | Trichloroethene | 0.53 | U | 0.53 | 0.53 | 5.3 | ug/Kg |
| 78-87-5 | 1,2-Dichloropropane | 0.53 | U | 0.28 | 0.53 | 5.3 | ug/Kg |
| 75-27-4 | Bromodichloromethane | 0.53 | U | 0.53 | 0.53 | 5.3 | ug/Kg |
| 108-10-1 | 4-Methyl-2-Pentanone | 2.6 | U | 2.6 | 2.6 | 26.5 | ug/Kg |
| 108-88-3 | Toluene | 0.53 | U | 0.53 | 0.53 | 5.3 | ug/Kg |
| 10061-02-6 | t-1,3-Dichloropropene | 0.53 | U | 0.53 | 0.53 | 5.3 | ug/Kg |

DDC Project No.: SEQNS003/HWQ1195 HAZ. - 102 Version Date: May 16, 2022

Soil Aliquot Vol:

284 Sheffield Street, Mountainside, NJ 07092 Phone: 908 789 8900 Fax: 908 789 8922

Report of Analysis

Client:LiRo Engineers, Inc.Date Collected:05/18/17Project:Colfax St. Queens Phase IIDate Received:05/19/17

Client Sample ID: SB-01-7.5-8 SDG No.: I3269
Lab Sample ID: I3269-01 Matrix: SOIL

Analytical Method: SW8260 % Moisture: 5.8

Sample Wt/Vol: 5.01 Units: g Final Vol: 5000 uL

Test:

VOCMS Group1

GC Column: RTX-VMS ID: 0.18 Level: LOW

иL

File ID/Qc Batch: Dilution: Prep Date Date Analyzed Prep Batch ID
VF052721.D 1 05/23/17 16:19 VF052317

| CAS Number | Parameter | Conc. | Qualifier | MDL | LOD | LOQ / CRQL | Units(Dry Weight) |
|--------------|-----------------------------|---------|-----------|----------|------|------------|-------------------|
| 10061-01-5 | cis-1,3-Dichloropropene | 0.53 | U | 0.53 | 0.53 | 5.3 | ug/Kg |
| 79-00-5 | 1,1,2-Trichloroethane | 1.1 | U | 0.95 | 1.1 | 5.3 | ug/Kg |
| 591-78-6 | 2-Hexanone | 2.6 | U | 2.6 | 2.6 | 26.5 | ug/Kg |
| 124-48-1 | Dibromochloromethane | 0.53 | U | 0.53 | 0.53 | 5.3 | ug/Kg |
| 106-93-4 | 1,2-Dibromoethane | 0.53 | U | 0.53 | 0.53 | 5.3 | ug/Kg |
| 127-18-4 | Tetrachloroethene | 0.53 | U | 0.53 | 0.53 | 5.3 | ug/Kg |
| 108-90-7 | Chlorobenzene | 0.53 | U | 0.53 | 0.53 | 5.3 | ug/Kg |
| 100-41-4 | Ethyl Benzene | 0.53 | U | 0.53 | 0.53 | 5.3 | ug/Kg |
| 179601-23-1 | m/p-Xylenes | 1.1 | U | 0.76 | 1.1 | 10.6 | ug/Kg |
| 95-47-6 | o-Xylene | 0.53 | U | 0.53 | 0.53 | 5.3 | ug/Kg |
| 100-42-5 | Styrene | 0.53 | U | 0.48 | 0.53 | 5.3 | ug/Kg |
| 75-25-2 | Bromoform | 1.6 | U | 0.78 | 1.6 | 5.3 | ug/Kg |
| 98-82-8 | Isopropylbenzene | 0.53 | U | 0.51 | 0.53 | 5.3 | ug/Kg |
| 79-34-5 | 1,1,2,2-Tetrachloroethane | 0.53 | U | 0.49 | 0.53 | 5.3 | ug/Kg |
| 541-73-1 | 1,3-Dichlorobenzene | 0.53 | U | 0.39 | 0.53 | 5.3 | ug/Kg |
| 106-46-7 | 1,4-Dichlorobenzene | 0.53 | U | 0.43 | 0.53 | 5.3 | ug/Kg |
| 95-50-1 | 1,2-Dichlorobenzene | 0.53 | U | 0.53 | 0.53 | 5.3 | ug/Kg |
| 96-12-8 | 1,2-Dibromo-3-Chloropropane | 5.3 | U | 0.92 | 5.3 | 5.3 | ug/Kg |
| 120-82-1 | 1,2,4-Trichlorobenzene | 0.53 | U | 0.53 | 0.53 | 5.3 | ug/Kg |
| 87-61-6 | 1,2,3-Trichlorobenzene | 1.1 | U | 0.53 | 1.1 | 5.3 | ug/Kg |
| SURROGATES | | | | | | | |
| 17060-07-0 | 1,2-Dichloroethane-d4 | 37.6 | | 56 - 120 | | 75% | SPK: 50 |
| 1868-53-7 | Dibromofluoromethane | 42.9 | | 57 - 135 | | 86% | SPK: 50 |
| 2037-26-5 | Toluene-d8 | 40 | | 67 - 123 | | 80% | SPK: 50 |
| 460-00-4 | 4-Bromofluorobenzene | 36.9 | | 33 - 141 | | 74% | SPK: 50 |
| INTERNAL STA | | | | | | | |
| 363-72-4 | Pentafluorobenzene | 608439 | 4.82 | | | | |
| 540-36-3 | 1,4-Difluorobenzene | 1103110 | 5.55 | | | | |
| 3114-55-4 | Chlorobenzene-d5 | 900540 | 9.71 | | | | |
| 3855-82-1 | 1,4-Dichlorobenzene-d4 | 425464 | 12.5 | | | | |



Report of Analysis

Client: LiRo Engineers, Inc.

Project: Colfax St. Queens Phase II

Client Sample ID: SB-01-7.5-8

Lab Sample ID: I3269-01

Analytical Method: SW8260

Sample Wt/Vol: 5.01 Units: g

Soil Aliquot Vol: uL

GC Column: RTX-VMS ID: 0.18

Date Collected:

05/18/17

Date Received: 05/19/17

SDG No.: 13269

Matrix:

Final Vol:

5.8

% Moisture:

5000

SOIL

uL

Test:

VOCMS Group1

Level: LOW

File ID/Qc Batch:

VF052721.D

Dilution:

Prep Date

Date Analyzed

Prep Batch ID

05/23/17 16:19

VF052317

CAS Number

Parameter

Conc.

Qualifier

MDL

LOD LOQ/CRQL

Units

U = Not Detected

LOQ = Limit of Quantitation

MDL = Method Detection Limit

LOD = Limit of Detection

E = Value Exceeds Calibration Range

Q = indicates LCS control criteria did not meet requirements

M = MS/MSD acceptance criteria did not meet requirements

J = Estimated Value

B = Analyte Found in Associated Method Blank

N = Presumptive Evidence of a Compound

* = Values outside of QC limits

D = Dilution

() = Laboratory InHouse Limit

DDC Project No.: SEQNS003/HWQ1195 HAZ. - 104 Version Date: May 16, 2022



FD014815.D

Report of Analysis

Date Collected: Client: LiRo Engineers, Inc. Project: Colfax St. Queens Phase II Date Received:

05/19/17 Client Sample ID: SB-01-COMP SDG No.: I3269

Lab Sample ID: I3269-02 **SOIL** Matrix:

Analytical Method: 8015B DRO % Moisture: 9.2 Decanted:

Sample Wt/Vol: 30.07 Units: Final Vol: 1 mL g

Soil Aliquot Vol: иL Test: Diesel Range Organics

Extraction Type: Injection Volume:

PH: GPC Factor:

1

Prep Batch ID File ID/Qc Batch: Dilution: Prep Date Date Analyzed 05/22/17 08:00

CAS Number Parameter Conc. Qualifier MDL LOD LOQ / CRQL Units(Dry Weight) **TARGETS** DRO DRO 5054 916 916 1830 ug/kg **SURROGATES** 16416-32-3 Tetracosane-d50 12.8 37 - 13064% SPK: 20

Comments:

U = Not Detected

LOO = Limit of Quantitation

MDL = Method Detection Limit

LOD = Limit of Detection

E = Value Exceeds Calibration Range

P = Indicates >25% difference for detected concentrations between the two GC columns

Q = indicates LCS control criteria did not meet requirements

M = MS/MSD acceptance criteria did not meet requirements DDC Project No.: SEQNS003/HWQ1195

J = Estimated Value

B = Analyte Found in Associated Method Blank

N = Presumptive Evidence of a Compound

* = Values outside of QC limits

05/24/17 5:10

D = Dilution

S = Indicates estimated value where valid five-point calibration was not performed prior to analyte detection in sample.

05/18/17

PB99174

() = Laboratory InHouse Limit

HAZ. - 105 Version Date: May 16, 2022



Report of Analysis

Client: Date Collected: LiRo Engineers, Inc. 05/18/17 08:25 Project: Colfax St. Queens Phase II Date Received: 05/19/17 SDG No.: Client Sample ID: SB-01-COMP I3269 Lab Sample ID: I3269-02 Matrix: **SOIL**

% Solid:

90.8

| Parameter | Conc. | Qua. | DF MDL | LOD | LOQ / CRQL | Units | Prep Date | Date Ana. | Ana Met. |
|--------------|-------|------|--------|-----|------------|----------|-----------|----------------|----------|
| Paint Filter | 1 | U | 1 1 | 1 | 1 | m1/100gm | | 05/24/17 16:10 | 9095A |

Comments:

U = Not Detected

LOQ = Limit of Quantitation

MDL = Method Detection Limit

LOD = Limit of Detection

D = Dilution

Q = indicates LCS control criteria did not meet requirements

H = Sample Analysis Out Of Hold Time DDC Project No.: SEQNS003/HWQ1195 J = Estimated Value

B = Analyte Found in Associated Method Blank

* = indicates the duplicate analysis is not within control limits.

E = Indicates the reported value is estimated because of the presence of interference.

OR = Over Range

N =Spiked sample recovery not within control limits

HAZ. - 106 Version Date: May 16, 2022



Report of Analysis

Client: Date Collected: LiRo Engineers, Inc. 05/18/17 Project: Colfax St. Queens Phase II Date Received: 05/19/17 SDG No.: Client Sample ID: SB-01-COMP I3269 Lab Sample ID: I3269-02 **SOIL** Matrix: Analytical Method: SW8082A % Moisture: 9.2 Decanted: Sample Wt/Vol: 30.08 Units: Final Vol: 10000 иL g PCB Soil Aliquot Vol: иL Test: Extraction Type: Injection Volume:

GPC Factor: 1.0 PH:

 File ID/Qc Batch:
 Dilution:
 Prep Date
 Date Analyzed
 Prep Batch ID

 PO034858.D
 1
 05/23/17 08:09
 05/23/17 20:41
 PB99194

| CAS Number | Parameter | Conc. | Qualifier | MDL | LOD | LOQ / CRQL | Units(Dry Weight) |
|------------|----------------------|-------|-----------|----------|-----|------------|-------------------|
| TARGETS | | | | | | | |
| 12674-11-2 | Aroclor-1016 | 3.7 | U | 3.7 | 3.7 | 18.7 | ug/kg |
| 11104-28-2 | Aroclor-1221 | 3.7 | U | 3.7 | 3.7 | 18.7 | ug/kg |
| 11141-16-5 | Aroclor-1232 | 3.7 | U | 3.7 | 3.7 | 18.7 | ug/kg |
| 53469-21-9 | Aroclor-1242 | 3.7 | U | 3.7 | 3.7 | 18.7 | ug/kg |
| 12672-29-6 | Aroclor-1248 | 3.7 | U | 3.7 | 3.7 | 18.7 | ug/kg |
| 11097-69-1 | Aroclor-1254 | 3.7 | U | 1.6 | 3.7 | 18.7 | ug/kg |
| 37324-23-5 | Aroclor-1262 | 3.7 | U | 3.7 | 3.7 | 18.7 | ug/kg |
| 11100-14-4 | Aroclor-1268 | 3.7 | U | 3.7 | 3.7 | 18.7 | ug/kg |
| 11096-82-5 | Aroclor-1260 | 3.7 | U | 3.7 | 3.7 | 18.7 | ug/kg |
| SURROGATES | | | | | | | |
| 877-09-8 | Tetrachloro-m-xylene | 16.4 | | 10 - 166 | | 82% | SPK: 20 |
| 2051-24-3 | Decachlorobiphenyl | 17.2 | | 60 - 125 | | 86% | SPK: 20 |

Comments:

U = Not Detected

LOQ = Limit of Quantitation

MDL = Method Detection Limit

LOD = Limit of Detection

E = Value Exceeds Calibration Range

P = Indicates >25% difference for detected concentrations between the two GC columns

Q = indicates LCS control criteria did not meet requirements

M = MS/MSD acceptance criteria did not meet requirements DDC Project No.: SEQNS003/HWQ1195

J = Estimated Value

B = Analyte Found in Associated Method Blank

N = Presumptive Evidence of a Compound

* = Values outside of QC limits

D = Dilution

S = Indicates estimated value where valid five-point calibration was not performed prior to analyte detection in sample.

() = Laboratory InHouse Limit

HAZ. - 107 Version Date: May 16, 2022



Client: LiRo Engineers, Inc. Date Collected: 05/18/17

Project: Colfax St. Queens Phase II Date Received: 05/19/17

Client Sample ID: SB-01-COMP SDG No.: I3269

Lab Sample ID: I3269-02 Matrix: SOIL

Analytical Method: SW8270 % Moisture: 9.2

Sample Wt/Vol: 30.02 Units: g Final Vol: 1000 uL

Soil Aliquot Vol: uL Test: SVOC-PAH

Extraction Type: Decanted: N Level: LOW

Injection Volume: GPC Factor: 1.0 GPC Cleanup: N PH:

File ID/Qc Batch: Dilution: Prep Date Date Analyzed Prep Batch ID

BF095381.D 1 05/23/17 08:55 05/24/17 09:38 PB99196

| BF095381.D | 1 | 05/23/1/ 08 | 5:55 | 05/24/1/ (| 19:38 | PB99196 | |
|--------------|------------------------|-------------|-----------|------------|-------|------------|-------------------|
| CAS Number | Parameter | Conc. | Qualifier | MDL | LOD | LOQ / CRQL | Units(Dry Weight) |
| TARGETS | | | | | | | |
| 91-20-3 | Naphthalene | 36.7 | U | 12.7 | 36.7 | 360 | ug/Kg |
| 208-96-8 | Acenaphthylene | 36.7 | U | 9.2 | 36.7 | 360 | ug/Kg |
| 83-32-9 | Acenaphthene | 36.7 | U | 10.3 | 36.7 | 360 | ug/Kg |
| 86-73-7 | Fluorene | 36.7 | U | 13.9 | 36.7 | 360 | ug/Kg |
| 85-01-8 | Phenanthrene | 36.7 | U | 9.9 | 36.7 | 360 | ug/Kg |
| 120-12-7 | Anthracene | 36.7 | U | 7.5 | 36.7 | 360 | ug/Kg |
| 206-44-0 | Fluoranthene | 36.7 | U | 7.4 | 36.7 | 360 | ug/Kg |
| 129-00-0 | Pyrene | 36.7 | U | 8.8 | 36.7 | 360 | ug/Kg |
| 56-55-3 | Benzo(a)anthracene | 36.7 | U | 17.5 | 36.7 | 360 | ug/Kg |
| 218-01-9 | Chrysene | 36.7 | U | 16.6 | 36.7 | 360 | ug/Kg |
| 205-99-2 | Benzo(b)fluoranthene | 36.7 | U | 12 | 36.7 | 360 | ug/Kg |
| 207-08-9 | Benzo(k)fluoranthene | 36.7 | U | 17.3 | 36.7 | 360 | ug/Kg |
| 50-32-8 | Benzo(a)pyrene | 36.7 | U | 7.9 | 36.7 | 360 | ug/Kg |
| 193-39-5 | Indeno(1,2,3-cd)pyrene | 36.7 | U | 12.2 | 36.7 | 360 | ug/Kg |
| 53-70-3 | Dibenzo(a,h)anthracene | 36.7 | U | 10.6 | 36.7 | 360 | ug/Kg |
| 191-24-2 | Benzo(g,h,i)perylene | 36.7 | U | 14.9 | 36.7 | 360 | ug/Kg |
| SURROGATES | | | | | | | |
| 4165-60-0 | Nitrobenzene-d5 | 73.6 | | 31 - 132 | | 74% | SPK: 100 |
| 321-60-8 | 2-Fluorobiphenyl | 73 | | 39 - 123 | | 73% | SPK: 100 |
| 1718-51-0 | Terphenyl-d14 | 71.5 | | 37 - 115 | | 71% | SPK: 100 |
| INTERNAL STA | ANDARDS | | | | | | |
| 3855-82-1 | 1,4-Dichlorobenzene-d4 | 100306 | 7.75 | | | | |
| 1146-65-2 | Naphthalene-d8 | 398367 | 9.78 | | | | |
| 15067-26-2 | Acenaphthene-d10 | 196345 | 12.61 | | | | |
| 1517-22-2 | Phenanthrene-d10 | 308312 | 15.02 | | | | |
| 1719-03-5 | Chrysene-d12 | 181580 | 18.69 | | | | |
| 1520-96-3 | Perylene-d12 | 176299 | 20.37 | | | | |
| | | | | | | | |



Project:

Report of Analysis

Date Collected:

Date Received:

SDG No.:

% Moisture:

Final Vol:

Test:

Matrix:

05/18/17

05/19/17

I3269

SOIL

9.2

1000

SVOC-PAH

uL

Client: LiRo Engineers, Inc.

Colfax St. Queens Phase II

Client Sample ID: SB-01-COMP

Lab Sample ID: I3269-02

Analytical Method: SW8270

Sample Wt/Vol: 30.02 Units: g

Soil Aliquot Vol: uL

Extraction Type: Decanted: N Level: LOW

Injection Volume: GPC Factor: 1.0 GPC Cleanup: N PH:

File ID/Qc Batch: Dilution: Prep Date Date Analyzed Prep Batch ID

BF095381.D 1 05/23/17 08:55 05/24/17 09:38 PB99196

CAS Number Parameter Conc. Qualifier MDL LOD LOQ/CRQL Units

U = Not Detected

LOQ = Limit of Quantitation

MDL = Method Detection Limit

LOD = Limit of Detection

E = Value Exceeds Calibration Range

Q = indicates LCS control criteria did not meet requirements

M = MS/MSD acceptance criteria did not meet requirements DDC Project No.: SEQNS003/HWQ1195

J = Estimated Value

B = Analyte Found in Associated Method Blank

N = Presumptive Evidence of a Compound

* = Values outside of QC limits

D = Dilution

() = Laboratory InHouse Limit

HAZ. - 109 Version Date: May 16, 2022

Analytical Method:

SW8260

284 Sheffield Street, Mountainside, NJ 07092 Phone: 908 789 8900 Fax: 908 789 8922

Report of Analysis

Client: LiRo Engineers, Inc. Date Collected: 05/18/17 Project: Colfax St. Queens Phase II Date Received: 05/19/17 Client Sample ID: SB-02-7.5-8 SDG No.: I3269 Matrix: SOIL Lab Sample ID: I3269-03

Sample Wt/Vol: 5 Units: g Final Vol: 5000 uL

% Moisture:

4.7

Soil Aliquot Vol: uL Test: VOCMS Group1

GC Column: RTX-VMS ID: 0.18 Level: LOW

File ID/Qc Batch: Dilution: Prep Date Date Analyzed Prep Batch ID
VF052739.D 1 05/24/17 12:59 VF052417

| CAS Number | Parameter | Conc. | Qualifier | MDL | LOD | LOQ / CRQL | Units(Dry Weight) |
|------------|--------------------------------|-------|-----------|------|------|------------|-------------------|
| TARGETS | | | | | | | |
| 75-71-8 | Dichlorodifluoromethane | 0.52 | U | 0.52 | 0.52 | 5.2 | ug/Kg |
| 74-87-3 | Chloromethane | 0.52 | U | 0.52 | 0.52 | 5.2 | ug/Kg |
| 75-01-4 | Vinyl Chloride | 0.52 | U | 0.52 | 0.52 | 5.2 | ug/Kg |
| 74-83-9 | Bromomethane | 1 | U | 1 | 1 | 5.2 | ug/Kg |
| 75-00-3 | Chloroethane | 0.52 | U | 0.52 | 0.52 | 5.2 | ug/Kg |
| 75-69-4 | Trichlorofluoromethane | 0.52 | U | 0.52 | 0.52 | 5.2 | ug/Kg |
| 76-13-1 | 1,1,2-Trichlorotrifluoroethane | 0.52 | U | 0.52 | 0.52 | 5.2 | ug/Kg |
| 75-65-0 | Tert butyl alcohol | 26.2 | U | 7.8 | 26.2 | 26.2 | ug/Kg |
| 75-35-4 | 1,1-Dichloroethene | 0.52 | U | 0.52 | 0.52 | 5.2 | ug/Kg |
| 67-64-1 | Acetone | 2.6 | U | 2.6 | 2.6 | 26.2 | ug/Kg |
| 75-15-0 | Carbon Disulfide | 0.52 | U | 0.52 | 0.52 | 5.2 | ug/Kg |
| 1634-04-4 | Methyl tert-butyl Ether | 0.52 | U | 0.52 | 0.52 | 5.2 | ug/Kg |
| 79-20-9 | Methyl Acetate | 1 | U | 1 | 1 | 5.2 | ug/Kg |
| 75-09-2 | Methylene Chloride | 2.5 | J | 0.52 | 0.52 | 5.2 | ug/Kg |
| 156-60-5 | trans-1,2-Dichloroethene | 0.52 | U | 0.52 | 0.52 | 5.2 | ug/Kg |
| 75-34-3 | 1,1-Dichloroethane | 0.52 | U | 0.52 | 0.52 | 5.2 | ug/Kg |
| 110-82-7 | Cyclohexane | 0.52 | U | 0.52 | 0.52 | 5.2 | ug/Kg |
| 78-93-3 | 2-Butanone | 7.9 | U | 3.3 | 7.9 | 26.2 | ug/Kg |
| 56-23-5 | Carbon Tetrachloride | 0.52 | U | 0.52 | 0.52 | 5.2 | ug/Kg |
| 156-59-2 | cis-1,2-Dichloroethene | 0.52 | U | 0.52 | 0.52 | 5.2 | ug/Kg |
| 74-97-5 | Bromochloromethane | 0.52 | U | 0.52 | 0.52 | 5.2 | ug/Kg |
| 67-66-3 | Chloroform | 0.52 | U | 0.52 | 0.52 | 5.2 | ug/Kg |
| 71-55-6 | 1,1,1-Trichloroethane | 0.52 | U | 0.52 | 0.52 | 5.2 | ug/Kg |
| 108-87-2 | Methylcyclohexane | 0.52 | U | 0.52 | 0.52 | 5.2 | ug/Kg |
| 71-43-2 | Benzene | 0.52 | U | 0.4 | 0.52 | 5.2 | ug/Kg |
| 107-06-2 | 1,2-Dichloroethane | 0.52 | U | 0.52 | 0.52 | 5.2 | ug/Kg |
| 79-01-6 | Trichloroethene | 0.52 | U | 0.52 | 0.52 | 5.2 | ug/Kg |
| 78-87-5 | 1,2-Dichloropropane | 0.52 | U | 0.27 | 0.52 | 5.2 | ug/Kg |
| 75-27-4 | Bromodichloromethane | 0.52 | U | 0.52 | 0.52 | 5.2 | ug/Kg |
| 108-10-1 | 4-Methyl-2-Pentanone | 2.6 | U | 2.6 | 2.6 | 26.2 | ug/Kg |
| 108-88-3 | Toluene | 0.52 | U | 0.52 | 0.52 | 5.2 | ug/Kg |
| 10061-02-6 | t-1,3-Dichloropropene | 0.52 | U | 0.52 | 0.52 | 5.2 | ug/Kg |

DDC Project No.: SEQNS003/HWQ1195 HAZ. - 110 Version Date: May 16, 2022

Client:LiRo Engineers, Inc.Date Collected:05/18/17Project:Colfax St. Queens Phase IIDate Received:05/19/17

Client Sample ID: SB-02-7.5-8 SDG No.: 13269
Lab Sample ID: 13269-03 Matrix: SOIL
Analytical Method: SW8260 % Moisture: 4.7

Sample Wt/Vol: 5 Units: g Final Vol: 5000 uL

Soil Aliquot Vol: uL Test: VOCMS Group1

GC Column: RTX-VMS ID: 0.18 Level: LOW

File ID/Qc Batch: Dilution: Prep Date Date Analyzed Prep Batch ID
VF052739.D 1 05/24/17 12:59 VF052417

| CAS Number | Parameter | Conc. | Qualifier | MDL | LOD | LOQ / CRQL | Units(Dry Weight) |
|--------------|-----------------------------|---------|-----------|----------|------|------------|-------------------|
| 10061-01-5 | cis-1,3-Dichloropropene | 0.52 | U | 0.52 | 0.52 | 5.2 | ug/Kg |
| 79-00-5 | 1,1,2-Trichloroethane | 1 | U | 0.94 | 1 | 5.2 | ug/Kg |
| 591-78-6 | 2-Hexanone | 2.6 | U | 2.6 | 2.6 | 26.2 | ug/Kg |
| 124-48-1 | Dibromochloromethane | 0.52 | U | 0.52 | 0.52 | 5.2 | ug/Kg |
| 106-93-4 | 1,2-Dibromoethane | 0.52 | U | 0.52 | 0.52 | 5.2 | ug/Kg |
| 127-18-4 | Tetrachloroethene | 0.52 | U | 0.52 | 0.52 | 5.2 | ug/Kg |
| 108-90-7 | Chlorobenzene | 0.52 | U | 0.52 | 0.52 | 5.2 | ug/Kg |
| 100-41-4 | Ethyl Benzene | 0.52 | U | 0.52 | 0.52 | 5.2 | ug/Kg |
| 179601-23-1 | m/p-Xylenes | 1 | U | 0.76 | 1 | 10.5 | ug/Kg |
| 95-47-6 | o-Xylene | 0.52 | U | 0.52 | 0.52 | 5.2 | ug/Kg |
| 100-42-5 | Styrene | 0.52 | U | 0.47 | 0.52 | 5.2 | ug/Kg |
| 75-25-2 | Bromoform | 1.6 | U | 0.78 | 1.6 | 5.2 | ug/Kg |
| 98-82-8 | Isopropylbenzene | 0.52 | U | 0.5 | 0.52 | 5.2 | ug/Kg |
| 79-34-5 | 1,1,2,2-Tetrachloroethane | 0.52 | U | 0.48 | 0.52 | 5.2 | ug/Kg |
| 541-73-1 | 1,3-Dichlorobenzene | 0.52 | U | 0.39 | 0.52 | 5.2 | ug/Kg |
| 106-46-7 | 1,4-Dichlorobenzene | 0.52 | U | 0.43 | 0.52 | 5.2 | ug/Kg |
| 95-50-1 | 1,2-Dichlorobenzene | 0.52 | U | 0.52 | 0.52 | 5.2 | ug/Kg |
| 96-12-8 | 1,2-Dibromo-3-Chloropropane | 5.2 | U | 0.91 | 5.2 | 5.2 | ug/Kg |
| 120-82-1 | 1,2,4-Trichlorobenzene | 0.52 | U | 0.52 | 0.52 | 5.2 | ug/Kg |
| 87-61-6 | 1,2,3-Trichlorobenzene | 1 | U | 0.52 | 1 | 5.2 | ug/Kg |
| SURROGATES | | | | | | | |
| 17060-07-0 | 1,2-Dichloroethane-d4 | 41.3 | | 56 - 120 | | 83% | SPK: 50 |
| 1868-53-7 | Dibromofluoromethane | 43.6 | | 57 - 135 | | 87% | SPK: 50 |
| 2037-26-5 | Toluene-d8 | 42 | | 67 - 123 | | 84% | SPK: 50 |
| 460-00-4 | 4-Bromofluorobenzene | 38 | | 33 - 141 | | 76% | SPK: 50 |
| INTERNAL STA | | | | | | | |
| 363-72-4 | Pentafluorobenzene | 529548 | 4.84 | | | | |
| 540-36-3 | 1,4-Difluorobenzene | 1005900 | 5.56 | | | | |
| 3114-55-4 | Chlorobenzene-d5 | 821780 | 9.72 | | | | |
| 3855-82-1 | 1,4-Dichlorobenzene-d4 | 367543 | 12.51 | | | | |



Report of Analysis

Client: LiRo Engineers, Inc.

Date Collected: Date Received:

05/18/17

Project:

Colfax St. Queens Phase II

05/19/17

Client Sample ID:

SB-02-7.5-8

SDG No.:

I3269

Lab Sample ID:

I3269-03

Matrix:

SOIL

Analytical Method:

SW8260

5

% Moisture:

4.7

Sample Wt/Vol:

Units: g

Final Vol:

5000

uL

Soil Aliquot Vol:

uL

Test:

VOCMS Group1

GC Column:

RTX-VMS

ID: 0.18

Level:

LOW

File ID/Qc Batch:

Dilution:

Prep Date

Date Analyzed

05/24/17 12:59

Prep Batch ID

VF052417

VF052739.D

LOQ / CRQL

CAS Number

Parameter

Conc.

Qualifier

MDL

LOD

Units

U = Not Detected

LOQ = Limit of Quantitation

MDL = Method Detection Limit

LOD = Limit of Detection

E = Value Exceeds Calibration Range

Q = indicates LCS control criteria did not meet requirements

M = MS/MSD acceptance criteria did not meet requirements

J = Estimated Value

B = Analyte Found in Associated Method Blank

N = Presumptive Evidence of a Compound

* = Values outside of QC limits

D = Dilution

() = Laboratory InHouse Limit

DDC Project No.: SEQNS003/HWQ1195 HAZ. - 112 Version Date: May 16, 2022



Soil Aliquot Vol:

FD014816.D

Report of Analysis

Date Collected: Client: LiRo Engineers, Inc. 05/18/17

Project: Colfax St. Queens Phase II Date Received: 05/19/17

Client Sample ID: SB-02-COMP SDG No.: I3269 Lab Sample ID: I3269-04 **SOIL** Matrix:

Analytical Method: 8015B DRO % Moisture: 4.9 Decanted:

Sample Wt/Vol: 30.02 Units: Final Vol: 1 mL g

Test:

05/24/17 5:47

Diesel Range Organics

PB99174

Extraction Type: Injection Volume:

иL

PH: GPC Factor:

1

Prep Batch ID File ID/Qc Batch: Dilution: Prep Date Date Analyzed 05/22/17 08:00

CAS Number Parameter Conc. Qualifier MDL LOD LOQ / CRQL Units(Dry Weight) **TARGETS** DRO DRO 4063 876 876 1750 ug/kg **SURROGATES** 16416-32-3 Tetracosane-d50 18 37 - 13090% SPK: 20

Comments:

U = Not Detected

LOO = Limit of Quantitation

MDL = Method Detection Limit

LOD = Limit of Detection

E = Value Exceeds Calibration Range

P = Indicates >25% difference for detected concentrations between the two GC columns

Q = indicates LCS control criteria did not meet requirements

M = MS/MSD acceptance criteria did not meet requirements DDC Project No.: SEQNS003/HWQ1195

J = Estimated Value

B = Analyte Found in Associated Method Blank

N = Presumptive Evidence of a Compound

* = Values outside of QC limits

D = Dilution

S = Indicates estimated value where valid five-point calibration was not performed prior to analyte detection in sample.

() = Laboratory InHouse Limit

HAZ. - 113 Version Date: May 16, 2022



Report of Analysis

Client: Date Collected: LiRo Engineers, Inc. 05/18/17 08:55 Project: Colfax St. Queens Phase II Date Received: 05/19/17 SDG No.: Client Sample ID: SB-02-COMP I3269 Lab Sample ID: I3269-04 Matrix: **SOIL**

% Solid:

95.1

| Parameter | Conc. | Qua. | DF | MDL | LOD | LOQ / CRQL | Units | Prep Date | Date Ana. | Ana Met. |
|--------------|-------|------|----|-----|-----|------------|----------|-----------|----------------|----------|
| Paint Filter | 1 | U | 1 | 1 | 1 | 1 | ml/100gm | | 05/24/17 16:30 | 9095A |

Comments:

U = Not Detected

LOQ = Limit of Quantitation

MDL = Method Detection Limit

LOD = Limit of Detection

D = Dilution

Q = indicates LCS control criteria did not meet requirements

H = Sample Analysis Out Of Hold Time DDC Project No.: SEQNS003/HWQ1195 J = Estimated Value

B = Analyte Found in Associated Method Blank

* = indicates the duplicate analysis is not within control limits.

E = Indicates the reported value is estimated because of the presence of interference.

OR = Over Range

N =Spiked sample recovery not within control limits

HAZ. - 114 Version Date: May 16, 2022



Client: Date Collected: LiRo Engineers, Inc. 05/18/17 Project: Colfax St. Queens Phase II Date Received: 05/19/17 SDG No.: Client Sample ID: SB-02-COMP I3269 Lab Sample ID: I3269-04 **SOIL** Matrix: Analytical Method: SW8082A % Moisture: 4.9 Decanted: Sample Wt/Vol: 30.12 Units: Final Vol: 10000 иL g PCB Soil Aliquot Vol: иL Test: Extraction Type: Injection Volume: 1.0 PH: GPC Factor:

 File ID/Qc Batch:
 Dilution:
 Prep Date
 Date Analyzed
 Prep Batch ID

 PO034861.D
 1
 05/23/17 08:09
 05/23/17 21:29
 PB99194

| CAS Number | Parameter | Conc. | Qualifier | MDL | LOD | LOQ / CRQL | Units(Dry Weight) |
|------------|----------------------|-------|-----------|----------|-----|------------|-------------------|
| TARGETS | | | | | | | |
| 12674-11-2 | Aroclor-1016 | 3.5 | U | 3.5 | 3.5 | 17.8 | ug/kg |
| 11104-28-2 | Aroclor-1221 | 3.5 | U | 3.5 | 3.5 | 17.8 | ug/kg |
| 11141-16-5 | Aroclor-1232 | 3.5 | U | 3.5 | 3.5 | 17.8 | ug/kg |
| 53469-21-9 | Aroclor-1242 | 3.5 | U | 3.5 | 3.5 | 17.8 | ug/kg |
| 12672-29-6 | Aroclor-1248 | 3.5 | U | 3.5 | 3.5 | 17.8 | ug/kg |
| 11097-69-1 | Aroclor-1254 | 3.5 | U | 1.6 | 3.5 | 17.8 | ug/kg |
| 37324-23-5 | Aroclor-1262 | 3.5 | U | 3.5 | 3.5 | 17.8 | ug/kg |
| 11100-14-4 | Aroclor-1268 | 3.5 | U | 3.5 | 3.5 | 17.8 | ug/kg |
| 11096-82-5 | Aroclor-1260 | 3.5 | U | 3.5 | 3.5 | 17.8 | ug/kg |
| SURROGATES | | | | | | | |
| 877-09-8 | Tetrachloro-m-xylene | 15.9 | | 10 - 166 | | 79% | SPK: 20 |
| 2051-24-3 | Decachlorobiphenyl | 18.6 | | 60 - 125 | | 93% | SPK: 20 |

Comments:

U = Not Detected

LOQ = Limit of Quantitation

MDL = Method Detection Limit

LOD = Limit of Detection

E = Value Exceeds Calibration Range

P = Indicates >25% difference for detected concentrations between the two GC columns

Q = indicates LCS control criteria did not meet requirements

M = MS/MSD acceptance criteria did not meet requirements DDC Project No.: SEQNS003/HWQ1195

J = Estimated Value

B = Analyte Found in Associated Method Blank

N = Presumptive Evidence of a Compound

* = Values outside of QC limits

D = Dilution

S = Indicates estimated value where valid five-point calibration was not performed prior to analyte detection in sample.

() = Laboratory InHouse Limit

HAZ. - 115 Version Date: May 16, 2022



Client: LiRo Engineers, Inc. Date Collected: 05/18/17

Project: Colfax St. Queens Phase II Date Received: 05/19/17

Client Sample ID: SB-02-COMP SDG No.: 13269
Lab Sample ID: 13269-04 Matrix: SOIL

Analytical Method: SW8270 % Moisture: 4.9

Sample Wt/Vol: 30.05 Units: g Final Vol: 1000 uL

Soil Aliquot Vol: uL Test: SVOC-PAH

Extraction Type: Decanted: N Level: LOW

Injection Volume : GPC Factor : 1.0 GPC Cleanup : N PH :

File ID/Qc Batch: Dilution: Prep Date Date Analyzed Prep Batch ID

BF095370.D 1 05/23/17 08:55 05/24/17 03:46 PB99196

| BF0953/0.D 1 | | 05/23/17 08 | 5:55 | 05/24/17 03:46 | | PB99196 | |
|--------------|------------------------|-------------|-----------|----------------|-----|------------|-------------------|
| CAS Number | Parameter | Conc. | Qualifier | MDL | LOD | LOQ / CRQL | Units(Dry Weight) |
| TARGETS | | | | | | | |
| 91-20-3 | Naphthalene | 35 | U | 12.1 | 35 | 350 | ug/Kg |
| 208-96-8 | Acenaphthylene | 35 | U | 8.8 | 35 | 350 | ug/Kg |
| 83-32-9 | Acenaphthene | 35 | U | 9.9 | 35 | 350 | ug/Kg |
| 86-73-7 | Fluorene | 35 | U | 13.2 | 35 | 350 | ug/Kg |
| 85-01-8 | Phenanthrene | 35 | U | 9.4 | 35 | 350 | ug/Kg |
| 120-12-7 | Anthracene | 35 | U | 7.1 | 35 | 350 | ug/Kg |
| 206-44-0 | Fluoranthene | 35 | U | 7 | 35 | 350 | ug/Kg |
| 129-00-0 | Pyrene | 35 | U | 8.4 | 35 | 350 | ug/Kg |
| 56-55-3 | Benzo(a)anthracene | 35 | U | 16.7 | 35 | 350 | ug/Kg |
| 218-01-9 | Chrysene | 35 | U | 15.9 | 35 | 350 | ug/Kg |
| 205-99-2 | Benzo(b)fluoranthene | 35 | U | 11.4 | 35 | 350 | ug/Kg |
| 207-08-9 | Benzo(k)fluoranthene | 35 | U | 16.5 | 35 | 350 | ug/Kg |
| 50-32-8 | Benzo(a)pyrene | 35 | U | 7.6 | 35 | 350 | ug/Kg |
| 193-39-5 | Indeno(1,2,3-cd)pyrene | 35 | U | 11.7 | 35 | 350 | ug/Kg |
| 53-70-3 | Dibenzo(a,h)anthracene | 35 | U | 10.1 | 35 | 350 | ug/Kg |
| 191-24-2 | Benzo(g,h,i)perylene | 35 | U | 14.2 | 35 | 350 | ug/Kg |
| SURROGATES | | | | | | | |
| 4165-60-0 | Nitrobenzene-d5 | 72.9 | | 31 - 132 | | 73% | SPK: 100 |
| 321-60-8 | 2-Fluorobiphenyl | 79.5 | | 39 - 123 | | 80% | SPK: 100 |
| 1718-51-0 | Terphenyl-d14 | 81.3 | | 37 - 115 | | 81% | SPK: 100 |
| INTERNAL STA | ANDARDS | | | | | | |
| 3855-82-1 | 1,4-Dichlorobenzene-d4 | 100294 | 7.75 | | | | |
| 1146-65-2 | Naphthalene-d8 | 421427 | 9.78 | | | | |
| 15067-26-2 | Acenaphthene-d10 | 176771 | 12.61 | | | | |
| 1517-22-2 | Phenanthrene-d10 | 300596 | 15.02 | | | | |
| 1719-03-5 | Chrysene-d12 | 174276 | 18.69 | | | | |
| 1520-96-3 | Perylene-d12 | 174280 | 20.37 | | | | |
| | | | | | | | |



Project:

Lab Sample ID:

Report of Analysis

Date Collected:

Date Received:

SDG No.:

% Moisture:

Final Vol:

Test:

Matrix:

05/18/17

05/19/17

I3269

SOIL

4.9

1000

SVOC-PAH

uL

Client: LiRo Engineers, Inc.

Colfax St. Queens Phase II

Client Sample ID: SB-02-COMP

Analytical Method: SW8270

Sample Wt/Vol: 30.05 Units: g

I3269-04

Soil Aliquot Vol: uL

Level: Extraction Type: Decanted: Ν LOW

GPC Factor: 1.0 GPC Cleanup: Ν PH: Injection Volume:

File ID/Qc Batch: Dilution: Prep Date Date Analyzed Prep Batch ID

05/24/17 03:46 BF095370.D 1 05/23/17 08:55 PB99196

CAS Number Parameter Conc. Qualifier **MDL** LOD LOQ / CRQL Units

U = Not Detected

LOQ = Limit of Quantitation

MDL = Method Detection Limit

LOD = Limit of Detection

E = Value Exceeds Calibration Range

Q = indicates LCS control criteria did not meet requirements

M = MS/MSD acceptance criteria did not meet requirements DDC Project No.: SEQNS003/HWQ1195

J = Estimated Value

B = Analyte Found in Associated Method Blank

N = Presumptive Evidence of a Compound

* = Values outside of QC limits

D = Dilution

() = Laboratory InHouse Limit

HAZ. - 117 Version Date: May 16, 2022 Soil Aliquot Vol:

284 Sheffield Street, Mountainside, NJ 07092 Phone: 908 789 8900 Fax: 908 789 8922

Report of Analysis

Client: LiRo Engineers, Inc. Date Collected: 05/18/17 Project: Colfax St. Queens Phase II Date Received: 05/19/17 Client Sample ID: SB-05-11.5-12.0 SDG No.: I3269 Matrix: SOIL Lab Sample ID: I3269-05 Analytical Method: SW8260 % Moisture: 4.8 Sample Wt/Vol: 4.99 Units: g Final Vol: 5000 uL

Test:

VOCMS Group1

GC Column: RTX-VMS ID: 0.18 Level: LOW

uL

File ID/Qc Batch: Dilution: Prep Date Date Analyzed Prep Batch ID
VF052723.D 1 05/23/17 17:19 VF052317

| CAS Number | Parameter | Conc. | Qualifier | MDL | LOD | LOQ / CRQL | Units(Dry Weight) |
|------------|--------------------------------|-------|-----------|------|------|------------|-------------------|
| TARGETS | | | | | | | |
| 75-71-8 | Dichlorodifluoromethane | 0.53 | U | 0.53 | 0.53 | 5.3 | ug/Kg |
| 74-87-3 | Chloromethane | 0.53 | U | 0.53 | 0.53 | 5.3 | ug/Kg |
| 75-01-4 | Vinyl Chloride | 0.53 | U | 0.53 | 0.53 | 5.3 | ug/Kg |
| 74-83-9 | Bromomethane | 1.1 | U | 1.1 | 1.1 | 5.3 | ug/Kg |
| 75-00-3 | Chloroethane | 0.53 | U | 0.53 | 0.53 | 5.3 | ug/Kg |
| 75-69-4 | Trichlorofluoromethane | 0.53 | U | 0.53 | 0.53 | 5.3 | ug/Kg |
| 76-13-1 | 1,1,2-Trichlorotrifluoroethane | 0.53 | U | 0.53 | 0.53 | 5.3 | ug/Kg |
| 75-65-0 | Tert butyl alcohol | 26.3 | U | 7.8 | 26.3 | 26.3 | ug/Kg |
| 75-35-4 | 1,1-Dichloroethene | 0.53 | U | 0.53 | 0.53 | 5.3 | ug/Kg |
| 67-64-1 | Acetone | 2.6 | U | 2.6 | 2.6 | 26.3 | ug/Kg |
| 75-15-0 | Carbon Disulfide | 0.53 | U | 0.53 | 0.53 | 5.3 | ug/Kg |
| 1634-04-4 | Methyl tert-butyl Ether | 0.53 | U | 0.53 | 0.53 | 5.3 | ug/Kg |
| 79-20-9 | Methyl Acetate | 1.1 | U | 1.1 | 1.1 | 5.3 | ug/Kg |
| 75-09-2 | Methylene Chloride | 1.5 | J | 0.53 | 0.53 | 5.3 | ug/Kg |
| 156-60-5 | trans-1,2-Dichloroethene | 0.53 | U | 0.53 | 0.53 | 5.3 | ug/Kg |
| 75-34-3 | 1,1-Dichloroethane | 0.53 | U | 0.53 | 0.53 | 5.3 | ug/Kg |
| 110-82-7 | Cyclohexane | 0.53 | U | 0.53 | 0.53 | 5.3 | ug/Kg |
| 78-93-3 | 2-Butanone | 7.9 | U | 3.3 | 7.9 | 26.3 | ug/Kg |
| 56-23-5 | Carbon Tetrachloride | 0.53 | U | 0.53 | 0.53 | 5.3 | ug/Kg |
| 156-59-2 | cis-1,2-Dichloroethene | 0.53 | U | 0.53 | 0.53 | 5.3 | ug/Kg |
| 74-97-5 | Bromochloromethane | 0.53 | U | 0.53 | 0.53 | 5.3 | ug/Kg |
| 67-66-3 | Chloroform | 0.53 | U | 0.53 | 0.53 | 5.3 | ug/Kg |
| 71-55-6 | 1,1,1-Trichloroethane | 0.53 | U | 0.53 | 0.53 | 5.3 | ug/Kg |
| 108-87-2 | Methylcyclohexane | 0.53 | U | 0.53 | 0.53 | 5.3 | ug/Kg |
| 71-43-2 | Benzene | 0.53 | U | 0.4 | 0.53 | 5.3 | ug/Kg |
| 107-06-2 | 1,2-Dichloroethane | 0.53 | U | 0.53 | 0.53 | 5.3 | ug/Kg |
| 79-01-6 | Trichloroethene | 0.53 | U | 0.53 | 0.53 | 5.3 | ug/Kg |
| 78-87-5 | 1,2-Dichloropropane | 0.53 | U | 0.27 | 0.53 | 5.3 | ug/Kg |
| 75-27-4 | Bromodichloromethane | 0.53 | U | 0.53 | 0.53 | 5.3 | ug/Kg |
| 108-10-1 | 4-Methyl-2-Pentanone | 2.6 | U | 2.6 | 2.6 | 26.3 | ug/Kg |
| 108-88-3 | Toluene | 0.53 | U | 0.53 | 0.53 | 5.3 | ug/Kg |
| 10061-02-6 | t-1,3-Dichloropropene | 0.53 | U | 0.53 | 0.53 | 5.3 | ug/Kg |

DDC Project No.: SEQNS003/HWQ1195 HAZ. - 118 Version Date: May 16, 2022

Report of Analysis

Client:LiRo Engineers, Inc.Date Collected:05/18/17Project:Colfax St. Queens Phase IIDate Received:05/19/17

Client Sample ID: SB-05-11.5-12.0 SDG No.: 13269
Lab Sample ID: 13269-05 Matrix: SOIL
Analytical Method: SW8260 % Moisture: 4.8

Sample Wt/Vol: 4.99 Units: g Final Vol: 5000 uL

Soil Aliquot Vol: uL Test: VOCMS Group1

GC Column: RTX-VMS ID: 0.18 Level: LOW

File ID/Qc Batch: Dilution: Prep Date Date Analyzed Prep Batch ID
VF052723.D 1 05/23/17 17:19 VF052317

| CAS Number | Parameter | Conc. | Qualifier | MDL | LOD | LOQ / CRQL | Units(Dry Weight) |
|--------------|-----------------------------|---------|-----------|----------|------|------------|-------------------|
| 10061-01-5 | cis-1,3-Dichloropropene | 0.53 | U | 0.53 | 0.53 | 5.3 | ug/Kg |
| 79-00-5 | 1,1,2-Trichloroethane | 1.1 | U | 0.95 | 1.1 | 5.3 | ug/Kg |
| 591-78-6 | 2-Hexanone | 2.6 | U | 2.6 | 2.6 | 26.3 | ug/Kg |
| 124-48-1 | Dibromochloromethane | 0.53 | U | 0.53 | 0.53 | 5.3 | ug/Kg |
| 106-93-4 | 1,2-Dibromoethane | 0.53 | U | 0.53 | 0.53 | 5.3 | ug/Kg |
| 127-18-4 | Tetrachloroethene | 0.53 | U | 0.53 | 0.53 | 5.3 | ug/Kg |
| 108-90-7 | Chlorobenzene | 0.53 | U | 0.53 | 0.53 | 5.3 | ug/Kg |
| 100-41-4 | Ethyl Benzene | 0.53 | U | 0.53 | 0.53 | 5.3 | ug/Kg |
| 179601-23-1 | m/p-Xylenes | 1.1 | U | 0.76 | 1.1 | 10.5 | ug/Kg |
| 95-47-6 | o-Xylene | 0.53 | U | 0.53 | 0.53 | 5.3 | ug/Kg |
| 100-42-5 | Styrene | 0.53 | U | 0.47 | 0.53 | 5.3 | ug/Kg |
| 75-25-2 | Bromoform | 1.6 | U | 0.78 | 1.6 | 5.3 | ug/Kg |
| 98-82-8 | Isopropylbenzene | 0.53 | U | 0.51 | 0.53 | 5.3 | ug/Kg |
| 79-34-5 | 1,1,2,2-Tetrachloroethane | 0.53 | U | 0.48 | 0.53 | 5.3 | ug/Kg |
| 541-73-1 | 1,3-Dichlorobenzene | 0.53 | U | 0.39 | 0.53 | 5.3 | ug/Kg |
| 106-46-7 | 1,4-Dichlorobenzene | 0.53 | U | 0.43 | 0.53 | 5.3 | ug/Kg |
| 95-50-1 | 1,2-Dichlorobenzene | 0.53 | U | 0.53 | 0.53 | 5.3 | ug/Kg |
| 96-12-8 | 1,2-Dibromo-3-Chloropropane | 5.3 | U | 0.92 | 5.3 | 5.3 | ug/Kg |
| 120-82-1 | 1,2,4-Trichlorobenzene | 0.53 | U | 0.53 | 0.53 | 5.3 | ug/Kg |
| 87-61-6 | 1,2,3-Trichlorobenzene | 1.1 | U | 0.53 | 1.1 | 5.3 | ug/Kg |
| SURROGATES | | | | | | | |
| 17060-07-0 | 1,2-Dichloroethane-d4 | 39.9 | | 56 - 120 | | 80% | SPK: 50 |
| 1868-53-7 | Dibromofluoromethane | 40.6 | | 57 - 135 | | 81% | SPK: 50 |
| 2037-26-5 | Toluene-d8 | 37.6 | | 67 - 123 | | 75% | SPK: 50 |
| 460-00-4 | 4-Bromofluorobenzene | 33.5 | | 33 - 141 | | 67% | SPK: 50 |
| INTERNAL STA | | | | | | | |
| 363-72-4 | Pentafluorobenzene | 541224 | 4.82 | | | | |
| 540-36-3 | 1,4-Difluorobenzene | 1085090 | 5.55 | | | | |
| 3114-55-4 | Chlorobenzene-d5 | 854054 | 9.71 | | | | |
| 3855-82-1 | 1,4-Dichlorobenzene-d4 | 388493 | 12.5 | | | | |



Report of Analysis

Client: LiRo Engineers, Inc.

Project: Colfax St. Queens Phase II

Client Sample ID: SB-05-11.5-12.0

I3269-05 Lab Sample ID:

Analytical Method: SW8260

Sample Wt/Vol: 4.99 Units: g

Soil Aliquot Vol: uL

GC Column: RTX-VMS ID: 0.18 Date Collected:

05/18/17

Date Received: 05/19/17

SDG No.:

Matrix:

SOIL

% Moisture:

Final Vol:

4.8

I3269

5000

uL

Test:

VOCMS Group1

Level: LOW

File ID/Qc Batch:

Dilution:

Prep Date

Date Analyzed

Prep Batch ID

VF052723.D

05/23/17 17:19

VF052317

CAS Number

Parameter

Conc.

Qualifier

MDL

LOD

LOQ / CRQL

Units

U = Not Detected

LOQ = Limit of Quantitation

MDL = Method Detection Limit

LOD = Limit of Detection

E = Value Exceeds Calibration Range

Q = indicates LCS control criteria did not meet requirements

M = MS/MSD acceptance criteria did not meet requirements

J = Estimated Value

B = Analyte Found in Associated Method Blank

N = Presumptive Evidence of a Compound

* = Values outside of QC limits

D = Dilution

() = Laboratory InHouse Limit

DDC Project No.: SEQNS003/HWQ1195 HAZ. - 120 Version Date: May 16, 2022



Report of Analysis

Client: LiRo Engineers, Inc. Date Collected: 05/18/17

Project: Colfax St. Queens Phase II Date Received: 05/19/17

Client Sample ID: SB-05-COMP SDG No.: I3269
Lab Sample ID: 13269-06 Matrix: SOIL

Analytical Method: 8015B DRO % Moisture: 9 Decanted:

Sample Wt/Vol: 30.08 Units: g Final Vol: 1 mL

Soil Aliquot Vol: uL Test: Diesel Range Organics

Extraction Type: Injection Volume :

GPC Factor: PH:

File ID/Qc Batch: Dilution: Prep Date Date Analyzed Prep Batch ID

FD014817.D 1 05/22/17 08:00 05/24/17 6:24 PB99174

| CAS Number | Parameter | Conc. | Qualifier MDL | LOD LOQ/CRQ | L Units(Dry Weight) |
|--------------------------|-----------------|-------|---------------|-------------|---------------------|
| TARGETS
DRO | DRO | 4859 | 913 | 915 183 | 0 ug/kg |
| SURROGATES
16416-32-3 | Tetracosane-d50 | 19.7 | 37 - 130 | 99% | SPK: 20 |

Comments:

U = Not Detected

LOO = Limit of Quantitation

MDL = Method Detection Limit

LOD = Limit of Detection

E = Value Exceeds Calibration Range

P = Indicates >25% difference for detected concentrations between the two GC columns

Q = indicates LCS control criteria did not meet requirements

M = MS/MSD acceptance criteria did not meet requirements DDC Project No.: SEQNS003/HWQ1195

J = Estimated Value

B = Analyte Found in Associated Method Blank

N = Presumptive Evidence of a Compound

* = Values outside of QC limits

D = Dilution

S = Indicates estimated value where valid five-point calibration was not performed prior to analyte detection in sample.

() = Laboratory InHouse Limit

HAZ. - 121 Version Date: May 16, 2022



Report of Analysis

Client: Date Collected: LiRo Engineers, Inc. 05/18/17 10:00 Project: Colfax St. Queens Phase II Date Received: 05/19/17 SDG No.: Client Sample ID: SB-05-COMP I3269 Lab Sample ID: I3269-06 Matrix: **SOIL**

% Solid:

91

| Parameter | Conc. | Qua. | DF MDL | LOD | LOQ / CRQL | Units | Prep Date | Date Ana. | Ana Met. |
|--------------|-------|------|--------|-----|------------|----------|-----------|----------------|----------|
| Paint Filter | 1 | IJ | 1 1 | 1 | 1 | m1/100gm | | 05/24/17 16:38 | 9095A |

Comments:

U = Not Detected

LOQ = Limit of Quantitation

MDL = Method Detection Limit

LOD = Limit of Detection

D = Dilution

Q = indicates LCS control criteria did not meet requirements

H = Sample Analysis Out Of Hold Time DDC Project No.: SEQNS003/HWQ1195 J = Estimated Value

B = Analyte Found in Associated Method Blank

* = indicates the duplicate analysis is not within control limits.

E = Indicates the reported value is estimated because of the presence of interference.

OR = Over Range

N =Spiked sample recovery not within control limits

HAZ. - 122 Version Date: May 16, 2022



Client: Date Collected: LiRo Engineers, Inc. 05/18/17 Project: Colfax St. Queens Phase II Date Received: 05/19/17 SDG No.: Client Sample ID: SB-05-COMP I3269 Lab Sample ID: I3269-06 **SOIL** Matrix: Analytical Method: SW8082A % Moisture: Decanted: Sample Wt/Vol: 30.1 Units: Final Vol: 10000 иL g PCB Soil Aliquot Vol: иL Test: Extraction Type: Injection Volume: 1.0 PH: GPC Factor:

 File ID/Qc Batch:
 Dilution:
 Prep Date
 Date Analyzed
 Prep Batch ID

 PO034862.D
 1
 05/23/17 08:09
 05/23/17 21:44
 PB99194

| CAS Number | Parameter | Conc. | Qualifier | MDL | LOD | LOQ / CRQL | Units(Dry Weight) |
|------------|----------------------|-------|-----------|----------|-----|------------|-------------------|
| TARGETS | | | | | | | |
| 12674-11-2 | Aroclor-1016 | 3.6 | U | 3.6 | 3.6 | 18.6 | ug/kg |
| 11104-28-2 | Aroclor-1221 | 3.6 | U | 3.6 | 3.6 | 18.6 | ug/kg |
| 11141-16-5 | Aroclor-1232 | 3.6 | U | 3.6 | 3.6 | 18.6 | ug/kg |
| 53469-21-9 | Aroclor-1242 | 3.6 | U | 3.6 | 3.6 | 18.6 | ug/kg |
| 12672-29-6 | Aroclor-1248 | 3.6 | U | 3.6 | 3.6 | 18.6 | ug/kg |
| 11097-69-1 | Aroclor-1254 | 3.6 | U | 1.6 | 3.6 | 18.6 | ug/kg |
| 37324-23-5 | Aroclor-1262 | 3.6 | U | 3.6 | 3.6 | 18.6 | ug/kg |
| 11100-14-4 | Aroclor-1268 | 3.6 | U | 3.6 | 3.6 | 18.6 | ug/kg |
| 11096-82-5 | Aroclor-1260 | 3.6 | U | 3.6 | 3.6 | 18.6 | ug/kg |
| SURROGATES | | | | | | | |
| 877-09-8 | Tetrachloro-m-xylene | 16.6 | | 10 - 166 | | 83% | SPK: 20 |
| 2051-24-3 | Decachlorobiphenyl | 16.6 | | 60 - 125 | | 83% | SPK: 20 |

Comments:

U = Not Detected

LOO = Limit of Quantitation

MDL = Method Detection Limit

LOD = Limit of Detection

E = Value Exceeds Calibration Range

P = Indicates >25% difference for detected concentrations between the two GC columns

Q = indicates LCS control criteria did not meet requirements

M = MS/MSD acceptance criteria did not meet requirements DDC Project No.: SEQNS003/HWQ1195

J = Estimated Value

B = Analyte Found in Associated Method Blank

N = Presumptive Evidence of a Compound

* = Values outside of QC limits

D = Dilution

S = Indicates estimated value where valid five-point calibration was not performed prior to analyte detection in sample.

() = Laboratory InHouse Limit

HAZ. - 123 Version Date: May 16, 2022



Client: LiRo Engineers, Inc. Date Collected: 05/18/17

Project: Colfax St. Queens Phase II Date Received: 05/19/17

Client Sample ID: SB-05-COMP SDG No.: I3269

Lab Sample ID: I3269-06 Matrix: SOIL

Analytical Method: SW8270 % Moisture: 9

Sample Wt/Vol: 30.03 Units: g Final Vol: 1000

uL

Soil Aliquot Vol: uL Test: SVOC-PAH

Extraction Type: Decanted: N Level: LOW

Injection Volume : GPC Factor : 1.0 GPC Cleanup : N PH :

File ID/Qc Batch: Dilution: Prep Date Date Analyzed Prep Batch ID

BF095373.D 1 05/23/17 08:55 05/24/17 05:22 PB99196

| BF0953/3.D | 1 | 05/23/1/ 08 | 5:55 | 05/24/17 (| 05:22 | PB99196 | |
|--------------|------------------------|-------------|-----------|------------|-------|------------|-------------------|
| CAS Number | Parameter | Conc. | Qualifier | MDL | LOD | LOQ / CRQL | Units(Dry Weight) |
| TARGETS | | | | | | | |
| 91-20-3 | Naphthalene | 36.6 | U | 12.6 | 36.6 | 360 | ug/Kg |
| 208-96-8 | Acenaphthylene | 36.6 | U | 9.2 | 36.6 | 360 | ug/Kg |
| 83-32-9 | Acenaphthene | 36.6 | U | 10.3 | 36.6 | 360 | ug/Kg |
| 86-73-7 | Fluorene | 36.6 | U | 13.8 | 36.6 | 360 | ug/Kg |
| 85-01-8 | Phenanthrene | 36.6 | U | 9.9 | 36.6 | 360 | ug/Kg |
| 120-12-7 | Anthracene | 36.6 | U | 7.5 | 36.6 | 360 | ug/Kg |
| 206-44-0 | Fluoranthene | 36.6 | U | 7.4 | 36.6 | 360 | ug/Kg |
| 129-00-0 | Pyrene | 36.6 | U | 8.8 | 36.6 | 360 | ug/Kg |
| 56-55-3 | Benzo(a)anthracene | 36.6 | U | 17.5 | 36.6 | 360 | ug/Kg |
| 218-01-9 | Chrysene | 36.6 | U | 16.6 | 36.6 | 360 | ug/Kg |
| 205-99-2 | Benzo(b)fluoranthene | 36.6 | U | 12 | 36.6 | 360 | ug/Kg |
| 207-08-9 | Benzo(k)fluoranthene | 36.6 | U | 17.2 | 36.6 | 360 | ug/Kg |
| 50-32-8 | Benzo(a)pyrene | 36.6 | U | 7.9 | 36.6 | 360 | ug/Kg |
| 193-39-5 | Indeno(1,2,3-cd)pyrene | 36.6 | U | 12.2 | 36.6 | 360 | ug/Kg |
| 53-70-3 | Dibenzo(a,h)anthracene | 36.6 | U | 10.5 | 36.6 | 360 | ug/Kg |
| 191-24-2 | Benzo(g,h,i)perylene | 36.6 | U | 14.8 | 36.6 | 360 | ug/Kg |
| SURROGATES | | | | | | | |
| 4165-60-0 | Nitrobenzene-d5 | 78.3 | | 31 - 132 | | 78% | SPK: 100 |
| 321-60-8 | 2-Fluorobiphenyl | 80.5 | | 39 - 123 | | 80% | SPK: 100 |
| 1718-51-0 | Terphenyl-d14 | 74.7 | | 37 - 115 | | 75% | SPK: 100 |
| INTERNAL STA | ANDARDS | | | | | | |
| 3855-82-1 | 1,4-Dichlorobenzene-d4 | 105707 | 7.75 | | | | |
| 1146-65-2 | Naphthalene-d8 | 428466 | 9.78 | | | | |
| 15067-26-2 | Acenaphthene-d10 | 185474 | 12.61 | | | | |
| 1517-22-2 | Phenanthrene-d10 | 310021 | 15.02 | | | | |
| 1719-03-5 | Chrysene-d12 | 164795 | 18.69 | | | | |
| 1520-96-3 | Perylene-d12 | 177150 | 20.37 | | | | |
| | | | | | | | |



Client: LiRo Engineers, Inc. Date Collected:

05/18/17

Project:

Colfax St. Queens Phase II

Date Received:

05/19/17

Client Sample ID:

SB-05-COMP

SDG No.:

Lab Sample ID:

I3269-06

Matrix:

I3269

Analytical Method:

SW8270

SOIL

Sample Wt/Vol:

30.03

Units: g Final Vol:

% Moisture:

1000

Soil Aliquot Vol:

uL

Test:

SVOC-PAH

Extraction Type:

Ν

Level:

LOW

Injection Volume:

GPC Factor:

1.0

Decanted:

GPC Cleanup:

Ν

PH:

File ID/Qc Batch:

Dilution:

Prep Date

Date Analyzed 05/24/17 05:22 Prep Batch ID

BF095373.D

1

05/23/17 08:55

CAS Number

Parameter

Conc.

Qualifier

MDL

LOD

LOQ / CRQL

PB99196

Units

uL

U = Not Detected

LOQ = Limit of Quantitation

MDL = Method Detection Limit

LOD = Limit of Detection

E = Value Exceeds Calibration Range

Q = indicates LCS control criteria did not meet requirements

M = MS/MSD acceptance criteria did not meet requirements DDC Project No.: SEQNS003/HWQ1195

J = Estimated Value

B = Analyte Found in Associated Method Blank

N = Presumptive Evidence of a Compound

* = Values outside of QC limits

D = Dilution

() = Laboratory InHouse Limit

HAZ. - 125 Version Date: May 16, 2022

Report of Analysis

Client: LiRo Engineers, Inc. Date Collected: 05/18/17

Project: Colfax St. Queens Phase II Date Received: 05/19/17

Client Sample ID: SB-07-9.5-10.0 SDG No.: I3269

Lab Sample ID: I3269-07 Matrix: SOIL

Analytical Method: SW8260 % Moisture: 11

Sample Wt/Vol: 5 Units: g Final Vol: 5000 uL

Soil Aliquot Vol: uL Test: VOCMS Group1

GC Column: RTX-VMS ID: 0.18 Level: LOW

File ID/Qc Batch: Dilution: Prep Date Date Analyzed Prep Batch ID

VF052740.D 1 05/24/17 13:29 VF052417

| CAS Number | Parameter | Conc. | Qualifier | MDL | LOD | LOQ / CRQL | Units(Dry Weight) |
|------------|--------------------------------|-------|-----------|------|------|------------|-------------------|
| TARGETS | | | | | | | |
| 75-71-8 | Dichlorodifluoromethane | 0.56 | U | 0.56 | 0.56 | 5.6 | ug/Kg |
| 74-87-3 | Chloromethane | 0.56 | U | 0.56 | 0.56 | 5.6 | ug/Kg |
| 75-01-4 | Vinyl Chloride | 0.56 | U | 0.56 | 0.56 | 5.6 | ug/Kg |
| 74-83-9 | Bromomethane | 1.1 | U | 1.1 | 1.1 | 5.6 | ug/Kg |
| 75-00-3 | Chloroethane | 0.56 | U | 0.56 | 0.56 | 5.6 | ug/Kg |
| 75-69-4 | Trichlorofluoromethane | 0.56 | U | 0.56 | 0.56 | 5.6 | ug/Kg |
| 76-13-1 | 1,1,2-Trichlorotrifluoroethane | 0.56 | U | 0.56 | 0.56 | 5.6 | ug/Kg |
| 75-65-0 | Tert butyl alcohol | 28.1 | U | 8.3 | 28.1 | 28.1 | ug/Kg |
| 75-35-4 | 1,1-Dichloroethene | 0.56 | U | 0.56 | 0.56 | 5.6 | ug/Kg |
| 67-64-1 | Acetone | 2.8 | U | 2.8 | 2.8 | 28.1 | ug/Kg |
| 75-15-0 | Carbon Disulfide | 0.56 | U | 0.56 | 0.56 | 5.6 | ug/Kg |
| 1634-04-4 | Methyl tert-butyl Ether | 0.56 | U | 0.56 | 0.56 | 5.6 | ug/Kg |
| 79-20-9 | Methyl Acetate | 1.1 | U | 1.1 | 1.1 | 5.6 | ug/Kg |
| 75-09-2 | Methylene Chloride | 3 | J | 0.56 | 0.56 | 5.6 | ug/Kg |
| 156-60-5 | trans-1,2-Dichloroethene | 0.56 | U | 0.56 | 0.56 | 5.6 | ug/Kg |
| 75-34-3 | 1,1-Dichloroethane | 0.56 | U | 0.56 | 0.56 | 5.6 | ug/Kg |
| 110-82-7 | Cyclohexane | 0.56 | U | 0.56 | 0.56 | 5.6 | ug/Kg |
| 78-93-3 | 2-Butanone | 8.4 | U | 3.5 | 8.4 | 28.1 | ug/Kg |
| 56-23-5 | Carbon Tetrachloride | 0.56 | U | 0.56 | 0.56 | 5.6 | ug/Kg |
| 156-59-2 | cis-1,2-Dichloroethene | 0.56 | U | 0.56 | 0.56 | 5.6 | ug/Kg |
| 74-97-5 | Bromochloromethane | 0.56 | U | 0.56 | 0.56 | 5.6 | ug/Kg |
| 67-66-3 | Chloroform | 0.56 | U | 0.56 | 0.56 | 5.6 | ug/Kg |
| 71-55-6 | 1,1,1-Trichloroethane | 0.56 | U | 0.56 | 0.56 | 5.6 | ug/Kg |
| 108-87-2 | Methylcyclohexane | 0.56 | U | 0.56 | 0.56 | 5.6 | ug/Kg |
| 71-43-2 | Benzene | 0.56 | U | 0.43 | 0.56 | 5.6 | ug/Kg |
| 107-06-2 | 1,2-Dichloroethane | 0.56 | U | 0.56 | 0.56 | 5.6 | ug/Kg |
| 79-01-6 | Trichloroethene | 0.56 | U | 0.56 | 0.56 | 5.6 | ug/Kg |
| 78-87-5 | 1,2-Dichloropropane | 0.56 | U | 0.29 | 0.56 | 5.6 | ug/Kg |
| 75-27-4 | Bromodichloromethane | 0.56 | U | 0.56 | 0.56 | 5.6 | ug/Kg |
| 108-10-1 | 4-Methyl-2-Pentanone | 2.8 | U | 2.8 | 2.8 | 28.1 | ug/Kg |
| 108-88-3 | Toluene | 0.56 | U | 0.56 | 0.56 | 5.6 | ug/Kg |
| 10061-02-6 | t-1,3-Dichloropropene | 0.56 | U | 0.56 | 0.56 | 5.6 | ug/Kg |

DDC Project No.: SEQNS003/HWQ1195 HAZ. - 126 Version Date: May 16, 2022

Analytical Method:

3114-55-4

3855-82-1

Chlorobenzene-d5

1,4-Dichlorobenzene-d4

SW8260

284 Sheffield Street, Mountainside, NJ 07092 Phone: 908 789 8900 Fax: 908 789 8922

Report of Analysis

Client: LiRo Engineers, Inc. Date Collected: 05/18/17

Project: Colfax St. Queens Phase II Date Received: 05/19/17

 Client Sample ID:
 SB-07-9.5-10.0
 SDG No.:
 13269

 Lab Sample ID:
 13269-07
 Matrix:
 SOIL

Sample Wt/Vol: 5 Units: g Final Vol: 5000 uL

% Moisture:

11

Soil Aliquot Vol: uL Test: VOCMS Group1

GC Column: RTX-VMS ID: 0.18 Level: LOW

File ID/Qc Batch: Dilution: Prep Date Date Analyzed Prep Batch ID VF052740.D 1 05/24/17 13:29 VF052417

CAS Number Parameter Conc. **Qualifier MDL** LOD LOO / CROL Units(Dry Weight) 10061-01-5 cis-1,3-Dichloropropene 0.56 U 0.56 0.56 5.6 ug/Kg 79-00-5 1,1,2-Trichloroethane IJ 1.1 1 1 1 5.6 ug/Kg 591-78-6 2-Hexanone 2.8 IJ 2.8 2.8 28.1 ug/Kg 124-48-1 Dibromochloromethane 0.56 U 0.56 0.56 5.6 ug/Kg 106-93-4 1,2-Dibromoethane 0.56 U 0.56 0.56 5.6 ug/Kg 127-18-4 Tetrachloroethene 0.56 U 0.56 0.56 5.6 ug/Kg 108-90-7 Chlorobenzene 0.56 U 0.56 0.56 5.6 ug/Kg 0.56 U 0.56 100-41-4 Ethyl Benzene 0.56 5.6 ug/Kg U 179601-23-1 m/p-Xylenes 1.1 0.81 1.1 11.2 ug/Kg 0.56 U 95-47-6 o-Xylene 0.56 0.56 5.6 ug/Kg 0.56 U 0.56 100-42-5 Styrene 0.51 5.6 ug/Kg U 75-25-2 Bromoform 1.7 0.83 1.7 5.6 ug/Kg U 98-82-8 0.56 0.54 0.56 Isopropylbenzene 5.6 ug/Kg 79-34-5 1,1,2,2-Tetrachloroethane 0.56 U 0.52 0.56 5.6 ug/Kg U 0.56 541-73-1 1,3-Dichlorobenzene 0.56 0.42 5.6 ug/Kg 1,4-Dichlorobenzene 0.56 U 0.46 0.56 106-46-7 5.6 ug/Kg 95-50-1 1,2-Dichlorobenzene 0.56 U 0.56 0.56 ug/Kg 5.6 U 0.98 5.6 96-12-8 1.2-Dibromo-3-Chloropropane 5.6 5.6 ug/Kg 1,2,4-Trichlorobenzene U 0.56 120-82-1 0.56 0.56 5.6 ug/Kg 87-61-6 1,2,3-Trichlorobenzene 1.1 U 0.56 1.1 5.6 ug/Kg SURROGATES 1.2-Dichloroethane-d4 38.7 56 - 12077% SPK: 50 17060-07-0 Dibromofluoromethane 57 - 135 83% 1868-53-7 41.5 SPK: 50 2037-26-5 Toluene-d8 38.7 67 - 12377% SPK: 50 4-Bromofluorobenzene 460-00-4 35.8 33 - 141 72% SPK: 50 INTERNAL STANDARDS 460998 4.84 363-72-4 Pentafluorobenzene 5.56 540-36-3 1,4-Difluorobenzene 883939

9.72

12.5

716871

331026



Project:

284 Sheffield Street, Mountainside, NJ 07092 Phone: 908 789 8900 Fax: 908 789 8922

Report of Analysis

Client: LiRo Engineers, Inc.

Colfax St. Queens Phase II

Client Sample ID: SB-07-9.5-10.0

Lab Sample ID: I3269-07

Analytical Method: SW8260

Sample Wt/Vol: 5 Units: g

Soil Aliquot Vol: uL

GC Column: RTX-VMS ID: 0.18

Date Collected:

05/18/17

Date Received: 05

05/19/17

SDG No.: I3269

Matrix:

SOIL

5000

% Moisture:

Final Vol:

11

uL

Test:

VOCMS Group1

Level:

LOW

File ID/Qc Batch:

VF052740.D

Dilution:

Prep Date

Date Analyzed

Prep Batch ID

05/24/17 13:29

VF052417

CAS Number

Parameter

Conc.

Qualifier

MDL

LOD LO

LOQ / CRQL U

Units

U = Not Detected

LOQ = Limit of Quantitation

MDL = Method Detection Limit

LOD = Limit of Detection

E = Value Exceeds Calibration Range

Q = indicates LCS control criteria did not meet requirements

M = MS/MSD acceptance criteria did not meet requirements

J = Estimated Value

B = Analyte Found in Associated Method Blank

N = Presumptive Evidence of a Compound

* = Values outside of QC limits

D = Dilution

() = Laboratory InHouse Limit

DDC Project No.: SEQNS003/HWQ1195 HAZ. - 128 Version Date: May 16, 2022



Date Collected:

% Moisture:

05/18/17

5.9

Decanted:

Report of Analysis

Client: LiRo Engineers, Inc.

8015B DRO

Project: Colfax St. Queens Phase II Date Received: 05/19/17

SDG No.: Client Sample ID: SB-07-COMP I3269

Lab Sample ID: I3269-08 **SOIL** Matrix:

Analytical Method: Sample Wt/Vol: 30.11 Units: Final Vol: 1 mL g

Soil Aliquot Vol: иL Test: Diesel Range Organics

Extraction Type: Injection Volume:

PH: GPC Factor:

Prep Batch ID File ID/Qc Batch: Dilution: Prep Date Date Analyzed

PB99174 FD014818.D 1 05/22/17 08:00 05/24/17 7:01

| CAS Number | Parameter | Conc. | Qualifier MDL | LOD LOQ/C | RQL Units(Dry Weight) |
|------------------------------|-----------------|-------|---------------|-----------|-----------------------|
| TARGETS
DRO | DRO | 4871 | 882 | 885 | 1770 ug/kg |
| SURROGATES 16416-32-3 | Tetracosane-d50 | 20.5 | 37 - 130 | | 102% SPK: 20 |

Comments:

U = Not Detected

LOO = Limit of Quantitation

MDL = Method Detection Limit

LOD = Limit of Detection

E = Value Exceeds Calibration Range

P = Indicates >25% difference for detected concentrations between the two GC columns

Q = indicates LCS control criteria did not meet requirements

M = MS/MSD acceptance criteria did not meet requirements DDC Project No.: SEQNS003/HWQ1195

J = Estimated Value

B = Analyte Found in Associated Method Blank

N = Presumptive Evidence of a Compound

* = Values outside of QC limits

D = Dilution

S = Indicates estimated value where valid five-point calibration was not performed prior to analyte detection in sample.

() = Laboratory InHouse Limit

HAZ. - 129 Version Date: May 16, 2022



Report of Analysis

Client: Date Collected: LiRo Engineers, Inc. 05/18/17 11:00 Project: Colfax St. Queens Phase II Date Received: 05/19/17 SDG No.: Client Sample ID: SB-07-COMP I3269 Lab Sample ID: I3269-08 Matrix: **SOIL** % Solid: 94.1

| Parameter | Conc. | Qua. | DF | MDL | LOD | LOQ / CRQL | Units | Prep Date | Date Ana. | Ana Met. |
|--------------|-------|------|----|-----|-----|------------|----------|-----------|----------------|----------|
| Paint Filter | 1 | U | 1 | 1 | 1 | 1 | ml/100gm | _ | 05/24/17 16:47 | 9095A |

Comments:

U = Not Detected

LOQ = Limit of Quantitation

MDL = Method Detection Limit

LOD = Limit of Detection

D = Dilution

Q = indicates LCS control criteria did not meet requirements

H = Sample Analysis Out Of Hold Time DDC Project No.: SEQNS003/HWQ1195 J = Estimated Value

B = Analyte Found in Associated Method Blank

* = indicates the duplicate analysis is not within control limits.

E = Indicates the reported value is estimated because of the presence of interference.

OR = Over Range

N =Spiked sample recovery not within control limits

HAZ. - 130 Version Date: May 16, 2022



Report of Analysis

Client: Date Collected: LiRo Engineers, Inc. 05/18/17 Project: Colfax St. Queens Phase II Date Received: 05/19/17 SDG No.: Client Sample ID: SB-07-COMP I3269 Lab Sample ID: I3269-08 **SOIL** Matrix: Analytical Method: SW8082A % Moisture: 5.9 Decanted: Sample Wt/Vol: 30.15 Units: Final Vol: 10000 иL g PCB Soil Aliquot Vol: иL Test: Extraction Type: Injection Volume: 1.0 PH: GPC Factor:

 File ID/Qc Batch:
 Dilution:
 Prep Date
 Date Analyzed
 Prep Batch ID

 PO034863.D
 1
 05/23/17 08:09
 05/23/17 22:00
 PB99194

| CAS Number | Parameter | Conc. | Qualifier | MDL | LOD I | LOQ / CRQL | Units(Dry Weight) |
|------------|----------------------|-------|-----------|----------|-------|------------|-------------------|
| TARGETS | | | | | | | |
| 12674-11-2 | Aroclor-1016 | 3.5 | U | 3.5 | 3.5 | 18 | ug/kg |
| 11104-28-2 | Aroclor-1221 | 3.5 | U | 3.5 | 3.5 | 18 | ug/kg |
| 11141-16-5 | Aroclor-1232 | 3.5 | U | 3.5 | 3.5 | 18 | ug/kg |
| 53469-21-9 | Aroclor-1242 | 3.5 | U | 3.5 | 3.5 | 18 | ug/kg |
| 12672-29-6 | Aroclor-1248 | 3.5 | U | 3.5 | 3.5 | 18 | ug/kg |
| 11097-69-1 | Aroclor-1254 | 3.5 | U | 1.6 | 3.5 | 18 | ug/kg |
| 37324-23-5 | Aroclor-1262 | 3.5 | U | 3.5 | 3.5 | 18 | ug/kg |
| 11100-14-4 | Aroclor-1268 | 3.5 | U | 3.5 | 3.5 | 18 | ug/kg |
| 11096-82-5 | Aroclor-1260 | 3.5 | U | 3.5 | 3.5 | 18 | ug/kg |
| SURROGATES | | | | | | | |
| 877-09-8 | Tetrachloro-m-xylene | 16.4 | | 10 - 166 | | 82% | SPK: 20 |
| 2051-24-3 | Decachlorobiphenyl | 18.8 | | 60 - 125 | | 94% | SPK: 20 |

Comments:

U = Not Detected

LOQ = Limit of Quantitation

MDL = Method Detection Limit

LOD = Limit of Detection

E = Value Exceeds Calibration Range

P = Indicates >25% difference for detected concentrations between the two GC columns

Q = indicates LCS control criteria did not meet requirements

M = MS/MSD acceptance criteria did not meet requirements DDC Project No.: SEQNS003/HWQ1195

J = Estimated Value

B = Analyte Found in Associated Method Blank

N = Presumptive Evidence of a Compound

* = Values outside of QC limits

D = Dilution

S = Indicates estimated value where valid five-point calibration was not performed prior to analyte detection in sample.

() = Laboratory InHouse Limit

HAZ. - 131 Version Date: May 16, 2022



Client: LiRo Engineers, Inc. Date Collected: 05/18/17

Project: Colfax St. Queens Phase II Date Received: 05/19/17

Client Sample ID: SB-07-COMP SDG No.: 13269
Lab Sample ID: 13269-08 Matrix: SOIL

Analytical Method: SW8270 % Moisture: 5.9

Sample Wt/Vol: 30.05 Units: g Final Vol: 1000 uL

Soil Aliquot Vol: uL Test: SVOC-PAH

Extraction Type: Decanted: N Level: LOW

Injection Volume : GPC Factor : 1.0 GPC Cleanup : N PH :

File ID/Qc Batch: Dilution: Prep Date Date Analyzed Prep Batch ID

BF095374.D 1 05/23/17 08:55 05/24/17 05:54 PB99196

| BF095374.D | 1 | 05/23/1/ 08 | 5:55 | 05/24/17 (|)5:54 | PB99196 | |
|--------------|------------------------|-------------|-----------|------------|-------|------------|-------------------|
| CAS Number | Parameter | Conc. | Qualifier | MDL | LOD | LOQ / CRQL | Units(Dry Weight) |
| TARGETS | | | | | | | |
| 91-20-3 | Naphthalene | 35.4 | U | 12.2 | 35.4 | 350 | ug/Kg |
| 208-96-8 | Acenaphthylene | 35.4 | U | 8.9 | 35.4 | 350 | ug/Kg |
| 83-32-9 | Acenaphthene | 35.4 | U | 10 | 35.4 | 350 | ug/Kg |
| 86-73-7 | Fluorene | 35.4 | U | 13.4 | 35.4 | 350 | ug/Kg |
| 85-01-8 | Phenanthrene | 35.4 | U | 9.5 | 35.4 | 350 | ug/Kg |
| 120-12-7 | Anthracene | 35.4 | U | 7.2 | 35.4 | 350 | ug/Kg |
| 206-44-0 | Fluoranthene | 35.4 | U | 7.1 | 35.4 | 350 | ug/Kg |
| 129-00-0 | Pyrene | 35.4 | U | 8.5 | 35.4 | 350 | ug/Kg |
| 56-55-3 | Benzo(a)anthracene | 35.4 | U | 16.9 | 35.4 | 350 | ug/Kg |
| 218-01-9 | Chrysene | 35.4 | U | 16 | 35.4 | 350 | ug/Kg |
| 205-99-2 | Benzo(b)fluoranthene | 35.4 | U | 11.6 | 35.4 | 350 | ug/Kg |
| 207-08-9 | Benzo(k)fluoranthene | 35.4 | U | 16.7 | 35.4 | 350 | ug/Kg |
| 50-32-8 | Benzo(a)pyrene | 35.4 | U | 7.6 | 35.4 | 350 | ug/Kg |
| 193-39-5 | Indeno(1,2,3-cd)pyrene | 35.4 | U | 11.8 | 35.4 | 350 | ug/Kg |
| 53-70-3 | Dibenzo(a,h)anthracene | 35.4 | U | 10.2 | 35.4 | 350 | ug/Kg |
| 191-24-2 | Benzo(g,h,i)perylene | 35.4 | U | 14.3 | 35.4 | 350 | ug/Kg |
| SURROGATES | | | | | | | |
| 4165-60-0 | Nitrobenzene-d5 | 73.5 | | 31 - 132 | | 74% | SPK: 100 |
| 321-60-8 | 2-Fluorobiphenyl | 79.3 | | 39 - 123 | | 79% | SPK: 100 |
| 1718-51-0 | Terphenyl-d14 | 81.9 | | 37 - 115 | | 82% | SPK: 100 |
| INTERNAL STA | ANDARDS | | | | | | |
| 3855-82-1 | 1,4-Dichlorobenzene-d4 | 97571 | 7.75 | | | | |
| 1146-65-2 | Naphthalene-d8 | 418388 | 9.78 | | | | |
| 15067-26-2 | Acenaphthene-d10 | 168226 | 12.61 | | | | |
| 1517-22-2 | Phenanthrene-d10 | 274049 | 15.02 | | | | |
| 1719-03-5 | Chrysene-d12 | 165647 | 18.69 | | | | |
| 1520-96-3 | Perylene-d12 | 167137 | 20.36 | | | | |
| | | | | | | | |



Client: LiRo Engineers, Inc.

G 10 G 0 DI T

Date Received:

05/18/17

Project:

Colfax St. Queens Phase II

ate received.

Date Collected:

05/19/17

Client Sample ID:

SB-07-COMP

SDG No.:

2260

Lab Sample ID:

I3269-08

Matrix:

I3269 SOIL

Analytical Method:

SW8270

mauix.

5.9

Sample Wt/Vol:

30.05

Units: g

Final Vol:

% Moisture:

1000

uL

Soil Aliquot Vol:

uL

Test: Level: SVOC-PAH LOW

Extraction Type : Injection Volume :

Decanted:

N

1.0

GPC Cleanup:

N

PH:

File ID/Qc Batch:

Dilution:

Prep Date

GPC Factor:

Date Analyzed

Prep Batch ID

PB99196

BF095374.D

1

05/23/17 08:55

05/24/17 05:54

Units

CAS Number

Parameter

Conc.

Qualifier

MDL

LOD

LOQ / CRQL

U = Not Detected

LOQ = Limit of Quantitation

MDL = Method Detection Limit

LOD = Limit of Detection

E = Value Exceeds Calibration Range

Q = indicates LCS control criteria did not meet requirements

M = MS/MSD acceptance criteria did not meet requirements DDC Project No.: SEQNS003/HWQ1195

J = Estimated Value

B = Analyte Found in Associated Method Blank

N = Presumptive Evidence of a Compound

* = Values outside of QC limits

D = Dilution

() = Laboratory InHouse Limit

HAZ. - 133 Version Date: May 16, 2022

Soil Aliquot Vol:

284 Sheffield Street, Mountainside, NJ 07092 Phone: 908 789 8900 Fax: 908 789 8922

Report of Analysis

Client: LiRo Engineers, Inc. Date Collected: 05/18/17 Project: Colfax St. Queens Phase II Date Received: 05/19/17 Client Sample ID: SBB-09-9.5-10.0 SDG No.: I3269 Matrix: SOIL Lab Sample ID: I3269-09 Analytical Method: SW8260 % Moisture: 5.2 Sample Wt/Vol: 4.98 Units: g Final Vol: 5000 uL

Test:

VOCMS Group1

GC Column: RTX-VMS ID: 0.18 Level: LOW

uL

File ID/Qc Batch: Dilution: Prep Date Date Analyzed Prep Batch ID VF052727.D 1 05/23/17 19:17 VF052317

| CAS Number | Parameter | Conc. | Qualifier | MDL | LOD | LOQ / CRQL | Units(Dry Weight) |
|------------|--------------------------------|-------|-----------|------|------|------------|-------------------|
| TARGETS | | | | | | | |
| 75-71-8 | Dichlorodifluoromethane | 0.53 | U | 0.53 | 0.53 | 5.3 | ug/Kg |
| 74-87-3 | Chloromethane | 0.53 | U | 0.53 | 0.53 | 5.3 | ug/Kg |
| 75-01-4 | Vinyl Chloride | 0.53 | U | 0.53 | 0.53 | 5.3 | ug/Kg |
| 74-83-9 | Bromomethane | 1.1 | U | 1.1 | 1.1 | 5.3 | ug/Kg |
| 75-00-3 | Chloroethane | 0.53 | U | 0.53 | 0.53 | 5.3 | ug/Kg |
| 75-69-4 | Trichlorofluoromethane | 0.53 | U | 0.53 | 0.53 | 5.3 | ug/Kg |
| 76-13-1 | 1,1,2-Trichlorotrifluoroethane | 0.53 | U | 0.53 | 0.53 | 5.3 | ug/Kg |
| 75-65-0 | Tert butyl alcohol | 26.5 | U | 7.8 | 26.5 | 26.5 | ug/Kg |
| 75-35-4 | 1,1-Dichloroethene | 0.53 | U | 0.53 | 0.53 | 5.3 | ug/Kg |
| 67-64-1 | Acetone | 2.6 | U | 2.6 | 2.6 | 26.5 | ug/Kg |
| 75-15-0 | Carbon Disulfide | 0.53 | U | 0.53 | 0.53 | 5.3 | ug/Kg |
| 1634-04-4 | Methyl tert-butyl Ether | 0.53 | U | 0.53 | 0.53 | 5.3 | ug/Kg |
| 79-20-9 | Methyl Acetate | 1.1 | U | 1.1 | 1.1 | 5.3 | ug/Kg |
| 75-09-2 | Methylene Chloride | 1.4 | J | 0.53 | 0.53 | 5.3 | ug/Kg |
| 156-60-5 | trans-1,2-Dichloroethene | 0.53 | U | 0.53 | 0.53 | 5.3 | ug/Kg |
| 75-34-3 | 1,1-Dichloroethane | 0.53 | U | 0.53 | 0.53 | 5.3 | ug/Kg |
| 110-82-7 | Cyclohexane | 0.53 | U | 0.53 | 0.53 | 5.3 | ug/Kg |
| 78-93-3 | 2-Butanone | 7.9 | U | 3.3 | 7.9 | 26.5 | ug/Kg |
| 56-23-5 | Carbon Tetrachloride | 0.53 | U | 0.53 | 0.53 | 5.3 | ug/Kg |
| 156-59-2 | cis-1,2-Dichloroethene | 0.53 | U | 0.53 | 0.53 | 5.3 | ug/Kg |
| 74-97-5 | Bromochloromethane | 0.53 | U | 0.53 | 0.53 | 5.3 | ug/Kg |
| 67-66-3 | Chloroform | 0.53 | U | 0.53 | 0.53 | 5.3 | ug/Kg |
| 71-55-6 | 1,1,1-Trichloroethane | 0.53 | U | 0.53 | 0.53 | 5.3 | ug/Kg |
| 108-87-2 | Methylcyclohexane | 0.53 | U | 0.53 | 0.53 | 5.3 | ug/Kg |
| 71-43-2 | Benzene | 0.53 | U | 0.4 | 0.53 | 5.3 | ug/Kg |
| 107-06-2 | 1,2-Dichloroethane | 0.53 | U | 0.53 | 0.53 | 5.3 | ug/Kg |
| 79-01-6 | Trichloroethene | 0.53 | U | 0.53 | 0.53 | 5.3 | ug/Kg |
| 78-87-5 | 1,2-Dichloropropane | 0.53 | U | 0.28 | 0.53 | 5.3 | ug/Kg |
| 75-27-4 | Bromodichloromethane | 0.53 | U | 0.53 | 0.53 | 5.3 | ug/Kg |
| 108-10-1 | 4-Methyl-2-Pentanone | 2.6 | U | 2.6 | 2.6 | 26.5 | ug/Kg |
| 108-88-3 | Toluene | 0.53 | U | 0.53 | 0.53 | 5.3 | ug/Kg |
| 10061-02-6 | t-1,3-Dichloropropene | 0.53 | U | 0.53 | 0.53 | 5.3 | ug/Kg |

DDC Project No.: SEQNS003/HWQ1195 HAZ. - 134 Version Date: May 16, 2022

Report of Analysis

Client: LiRo Engineers, Inc. Date Collected: 05/18/17 Project: Colfax St. Queens Phase II Date Received: 05/19/17 Client Sample ID: SBB-09-9.5-10.0 SDG No.: I3269 Matrix: SOIL Lab Sample ID: I3269-09

Analytical Method: SW8260 % Moisture: 5.2

Sample Wt/Vol: 4.98 Units: g Final Vol: 5000 uL

Soil Aliquot Vol: uL Test: VOCMS Group1

GC Column: RTX-VMS ID: 0.18 Level: LOW

File ID/Qc Batch: Dilution: Prep Date Date Analyzed Prep Batch ID
VF052727.D 1 05/23/17 19:17 VF052317

| CAS Number | Parameter | Conc. | Qualifier | MDL | LOD | LOQ / CRQL | Units(Dry Weight) |
|---------------|-----------------------------|---------|-----------|----------|------|------------|-------------------|
| 10061-01-5 | cis-1,3-Dichloropropene | 0.53 | U | 0.53 | 0.53 | 5.3 | ug/Kg |
| 79-00-5 | 1,1,2-Trichloroethane | 1.1 | U | 0.95 | 1.1 | 5.3 | ug/Kg |
| 591-78-6 | 2-Hexanone | 2.6 | U | 2.6 | 2.6 | 26.5 | ug/Kg |
| 124-48-1 | Dibromochloromethane | 0.53 | U | 0.53 | 0.53 | 5.3 | ug/Kg |
| 106-93-4 | 1,2-Dibromoethane | 0.53 | U | 0.53 | 0.53 | 5.3 | ug/Kg |
| 127-18-4 | Tetrachloroethene | 0.53 | U | 0.53 | 0.53 | 5.3 | ug/Kg |
| 108-90-7 | Chlorobenzene | 0.53 | U | 0.53 | 0.53 | 5.3 | ug/Kg |
| 100-41-4 | Ethyl Benzene | 0.53 | U | 0.53 | 0.53 | 5.3 | ug/Kg |
| 179601-23-1 | m/p-Xylenes | 1.1 | U | 0.76 | 1.1 | 10.6 | ug/Kg |
| 95-47-6 | o-Xylene | 0.53 | U | 0.53 | 0.53 | 5.3 | ug/Kg |
| 100-42-5 | Styrene | 0.53 | U | 0.48 | 0.53 | 5.3 | ug/Kg |
| 75-25-2 | Bromoform | 1.6 | U | 0.78 | 1.6 | 5.3 | ug/Kg |
| 98-82-8 | Isopropylbenzene | 0.53 | U | 0.51 | 0.53 | 5.3 | ug/Kg |
| 79-34-5 | 1,1,2,2-Tetrachloroethane | 0.53 | U | 0.49 | 0.53 | 5.3 | ug/Kg |
| 541-73-1 | 1,3-Dichlorobenzene | 0.53 | U | 0.39 | 0.53 | 5.3 | ug/Kg |
| 106-46-7 | 1,4-Dichlorobenzene | 0.53 | U | 0.43 | 0.53 | 5.3 | ug/Kg |
| 95-50-1 | 1,2-Dichlorobenzene | 0.53 | U | 0.53 | 0.53 | 5.3 | ug/Kg |
| 96-12-8 | 1,2-Dibromo-3-Chloropropane | 5.3 | U | 0.92 | 5.3 | 5.3 | ug/Kg |
| 120-82-1 | 1,2,4-Trichlorobenzene | 0.53 | U | 0.53 | 0.53 | 5.3 | ug/Kg |
| 87-61-6 | 1,2,3-Trichlorobenzene | 1.1 | U | 0.53 | 1.1 | 5.3 | ug/Kg |
| SURROGATES | | | | | | | |
| 17060-07-0 | 1,2-Dichloroethane-d4 | 34.4 | | 56 - 120 | | 69% | SPK: 50 |
| 1868-53-7 | Dibromofluoromethane | 39.4 | | 57 - 135 | | 79% | SPK: 50 |
| 2037-26-5 | Toluene-d8 | 38.3 | | 67 - 123 | | 77% | SPK: 50 |
| 460-00-4 | 4-Bromofluorobenzene | 32.8 | | 33 - 141 | | 66% | SPK: 50 |
| INTERNAL STAN | | | | | | | |
| 363-72-4 | Pentafluorobenzene | 551873 | 4.82 | | | | |
| 540-36-3 | 1,4-Difluorobenzene | 1037810 | 5.55 | | | | |
| 3114-55-4 | Chlorobenzene-d5 | 825933 | 9.71 | | | | |
| 3855-82-1 | 1,4-Dichlorobenzene-d4 | 367658 | 12.5 | | | | |



Report of Analysis

Client: LiRo Engineers, Inc.

Project: Colfax St. Queens Phase II

Client Sample ID: SBB-09-9.5-10.0

Lab Sample ID: I3269-09

Analytical Method: SW8260

Sample Wt/Vol: 4.98 Units: g

Soil Aliquot Vol:

GC Column: RTX-VMS ID: 0.18 Date Collected:

05/18/17

Date Received: 05/19/17

I3269

SDG No.: Matrix:

SOIL

% Moisture:

Final Vol:

Test:

Level:

5.2

LOW

5000

VOCMS Group1

uL

File ID/Qc Batch:

VF052727.D

Dilution:

1

Prep Date

Date Analyzed

Prep Batch ID

05/23/17 19:17

VF052317

CAS Number

Parameter

Conc.

Qualifier

MDL

LOD

LOQ / CRQL

Units

uL

U = Not Detected

LOQ = Limit of Quantitation

MDL = Method Detection Limit

LOD = Limit of Detection

E = Value Exceeds Calibration Range

Q = indicates LCS control criteria did not meet requirements

M = MS/MSD acceptance criteria did not meet requirements

J = Estimated Value

B = Analyte Found in Associated Method Blank

N = Presumptive Evidence of a Compound

* = Values outside of QC limits

D = Dilution

() = Laboratory InHouse Limit

DDC Project No.: SEQNS003/HWQ1195 HAZ. - 136 Version Date: May 16, 2022



Extraction Type:

FD014821.D

DRO

Report of Analysis

Date Collected: Client: LiRo Engineers, Inc. 05/18/17

Project: Colfax St. Queens Phase II Date Received: 05/19/17

Client Sample ID: SB-09-COMP SDG No.: I3269 Lab Sample ID: I3269-10 **SOIL** Matrix:

5512

8015B DRO Analytical Method: % Moisture: 4.9 Decanted:

Sample Wt/Vol: 30.14 Units: Final Vol: 1 mL g

Soil Aliquot Vol: иL Test: Diesel Range Organics

PH: GPC Factor:

1

DRO

Prep Batch ID File ID/Qc Batch: Dilution: Prep Date Date Analyzed 05/22/17 08:00

CAS Number Parameter Conc. Qualifier MDL LOD LOQ / CRQL Units(Dry Weight) **TARGETS**

872

SURROGATES 16416-32-3 Tetracosane-d50 14.6 37 - 13073% SPK: 20

Comments:

U = Not Detected

LOO = Limit of Quantitation

MDL = Method Detection Limit

LOD = Limit of Detection

E = Value Exceeds Calibration Range

P = Indicates >25% difference for detected concentrations between the two GC columns

Q = indicates LCS control criteria did not meet requirements

M = MS/MSD acceptance criteria did not meet requirements DDC Project No.: SEQNS003/HWQ1195

J = Estimated Value

B = Analyte Found in Associated Method Blank

N = Presumptive Evidence of a Compound

Injection Volume:

05/24/17 8:52

PB99174

1740

ug/kg

872

* = Values outside of QC limits

D = Dilution

S = Indicates estimated value where valid five-point calibration was not performed prior to analyte detection in sample.

() = Laboratory InHouse Limit

HAZ. - 137 Version Date: May 16, 2022



Report of Analysis

Client: Date Collected: LiRo Engineers, Inc. 05/18/17 12:00 Project: Colfax St. Queens Phase II Date Received: 05/19/17 SDG No.: Client Sample ID: SB-09-COMP I3269 Lab Sample ID: I3269-10 Matrix: **SOIL** % Solid: 95.1

| Parameter | Conc. | Qua. | DF | MDL | LOD | LOQ / CRQL | Units | Prep Date | Date Ana. | Ana Met. |
|--------------|-------|------|----|-----|-----|------------|----------|-----------|----------------|----------|
| Paint Filter | 1 | U | 1 | 1 | 1 | 1 | ml/100gm | _ | 05/24/17 16:57 | 9095A |

Comments:

U = Not Detected

LOQ = Limit of Quantitation

MDL = Method Detection Limit

LOD = Limit of Detection

D = Dilution

Q = indicates LCS control criteria did not meet requirements

H = Sample Analysis Out Of Hold Time DDC Project No.: SEQNS003/HWQ1195 J = Estimated Value

B = Analyte Found in Associated Method Blank

* = indicates the duplicate analysis is not within control limits.

E = Indicates the reported value is estimated because of the presence of interference.

OR = Over Range

N =Spiked sample recovery not within control limits

HAZ. - 138 Version Date: May 16, 2022



Report of Analysis

Client: Date Collected: LiRo Engineers, Inc. 05/18/17 Project: Colfax St. Queens Phase II Date Received: 05/19/17 SDG No.: Client Sample ID: SB-09-COMP I3269 Lab Sample ID: I3269-10 **SOIL** Matrix: Analytical Method: SW8082A % Moisture: 4.9 Decanted: Sample Wt/Vol: 30.02 Units: Final Vol: 10000 иL g PCB Soil Aliquot Vol: иL Test: Extraction Type: Injection Volume:

GPC Factor: 1.0 PH:

 File ID/Qc Batch:
 Dilution:
 Prep Date
 Date Analyzed
 Prep Batch ID

 PO034864.D
 1
 05/23/17 08:09
 05/23/17 22:16
 PB99194

| CAS Number | Parameter | Conc. | Qualifier | MDL | LOD | LOQ / CRQL | Units(Dry Weight) |
|------------|----------------------|-------|-----------|----------|-----|------------|-------------------|
| TARGETS | | | | | | | |
| 12674-11-2 | Aroclor-1016 | 3.5 | U | 3.5 | 3.5 | 17.9 | ug/kg |
| 11104-28-2 | Aroclor-1221 | 3.5 | U | 3.5 | 3.5 | 17.9 | ug/kg |
| 11141-16-5 | Aroclor-1232 | 3.5 | U | 3.5 | 3.5 | 17.9 | ug/kg |
| 53469-21-9 | Aroclor-1242 | 3.5 | U | 3.5 | 3.5 | 17.9 | ug/kg |
| 12672-29-6 | Aroclor-1248 | 3.5 | U | 3.5 | 3.5 | 17.9 | ug/kg |
| 11097-69-1 | Aroclor-1254 | 3.5 | U | 1.6 | 3.5 | 17.9 | ug/kg |
| 37324-23-5 | Aroclor-1262 | 3.5 | U | 3.5 | 3.5 | 17.9 | ug/kg |
| 11100-14-4 | Aroclor-1268 | 3.5 | U | 3.5 | 3.5 | 17.9 | ug/kg |
| 11096-82-5 | Aroclor-1260 | 3.5 | U | 3.5 | 3.5 | 17.9 | ug/kg |
| SURROGATES | | | | | | | |
| 877-09-8 | Tetrachloro-m-xylene | 16.6 | | 10 - 166 | | 83% | SPK: 20 |
| 2051-24-3 | Decachlorobiphenyl | 17.9 | | 60 - 125 | | 89% | SPK: 20 |

Comments:

U = Not Detected

LOQ = Limit of Quantitation

MDL = Method Detection Limit

LOD = Limit of Detection

E = Value Exceeds Calibration Range

P = Indicates >25% difference for detected concentrations between the two GC columns

Q = indicates LCS control criteria did not meet requirements

M = MS/MSD acceptance criteria did not meet requirements DDC Project No.: SEQNS003/HWQ1195

- J = Estimated Value
- B = Analyte Found in Associated Method Blank
- N = Presumptive Evidence of a Compound
- * = Values outside of QC limits
- D = Dilution

S = Indicates estimated value where valid five-point calibration was not performed prior to analyte detection in sample.

() = Laboratory InHouse Limit

HAZ. - 139 Version Date: May 16, 2022



Lab Sample ID:

I3269-10

Report of Analysis

Client: LiRo Engineers, Inc. Date Collected: 05/18/17

Project: Colfax St. Queens Phase II Date Received: 05/19/17

Client Sample ID: SB-09-COMP SDG No.: I3269

Analytical Method: SW8270 % Moisture: 4.9

Sample Wt/Vol: 30.08 Units: g Final Vol: 1000 uL

SOIL

Matrix:

Soil Aliquot Vol: uL Test: SVOC-PAH

Extraction Type: Decanted: N Level: LOW

Injection Volume : GPC Factor : 1.0 GPC Cleanup : N PH :

File ID/Qc Batch: Dilution: Prep Date Date Analyzed Prep Batch ID

BF095410.D 1 05/23/17 08:55 05/25/17 06:09 PB99196

| BF095410.D | 1 | 05/23/1/ 08 | \$:55 | 05/25/17 (| 06:09 | PB99196 | |
|--------------|------------------------|-------------|-----------|------------|-------|------------|-------------------|
| CAS Number | Parameter | Conc. | Qualifier | MDL | LOD | LOQ / CRQL | Units(Dry Weight) |
| TARGETS | | | | | | | |
| 91-20-3 | Naphthalene | 35 | U | 12.1 | 35 | 350 | ug/Kg |
| 208-96-8 | Acenaphthylene | 35 | U | 8.8 | 35 | 350 | ug/Kg |
| 83-32-9 | Acenaphthene | 35 | U | 9.9 | 35 | 350 | ug/Kg |
| 86-73-7 | Fluorene | 35 | U | 13.2 | 35 | 350 | ug/Kg |
| 85-01-8 | Phenanthrene | 35 | U | 9.4 | 35 | 350 | ug/Kg |
| 120-12-7 | Anthracene | 35 | U | 7.1 | 35 | 350 | ug/Kg |
| 206-44-0 | Fluoranthene | 35 | U | 7 | 35 | 350 | ug/Kg |
| 129-00-0 | Pyrene | 35 | U | 8.4 | 35 | 350 | ug/Kg |
| 56-55-3 | Benzo(a)anthracene | 35 | U | 16.7 | 35 | 350 | ug/Kg |
| 218-01-9 | Chrysene | 35 | U | 15.8 | 35 | 350 | ug/Kg |
| 205-99-2 | Benzo(b)fluoranthene | 35 | U | 11.4 | 35 | 350 | ug/Kg |
| 207-08-9 | Benzo(k)fluoranthene | 35 | U | 16.5 | 35 | 350 | ug/Kg |
| 50-32-8 | Benzo(a)pyrene | 35 | U | 7.6 | 35 | 350 | ug/Kg |
| 193-39-5 | Indeno(1,2,3-cd)pyrene | 35 | U | 11.6 | 35 | 350 | ug/Kg |
| 53-70-3 | Dibenzo(a,h)anthracene | 35 | U | 10.1 | 35 | 350 | ug/Kg |
| 191-24-2 | Benzo(g,h,i)perylene | 35 | U | 14.2 | 35 | 350 | ug/Kg |
| SURROGATES | | | | | | | |
| 4165-60-0 | Nitrobenzene-d5 | 64.6 | | 31 - 132 | | 65% | SPK: 100 |
| 321-60-8 | 2-Fluorobiphenyl | 78.4 | | 39 - 123 | | 78% | SPK: 100 |
| 1718-51-0 | Terphenyl-d14 | 62.1 | | 37 - 115 | | 62% | SPK: 100 |
| INTERNAL STA | ANDARDS | | | | | | |
| 3855-82-1 | 1,4-Dichlorobenzene-d4 | 87248 | 7.75 | | | | |
| 1146-65-2 | Naphthalene-d8 | 332662 | 9.77 | | | | |
| 15067-26-2 | Acenaphthene-d10 | 126749 | 12.61 | | | | |
| 1517-22-2 | Phenanthrene-d10 | 214632 | 15.02 | | | | |
| 1719-03-5 | Chrysene-d12 | 190116 | 18.68 | | | | |
| 1520-96-3 | Perylene-d12 | 126232 | 20.36 | | | | |
| | | | | | | | |



Client: LiRo Engineers, Inc.

30.08

Units:

Date Collected:

05/18/17

1000

uL

Project: Colfax St. Queens Phase II Date Received: 05/19/17

Client Sample ID: SB-09-COMP SDG No.: I3269

Lab Sample ID: I3269-10 Matrix: **SOIL**

Analytical Method: SW8270 % Moisture: 4.9

Sample Wt/Vol: g

Soil Aliquot Vol: uL Test: SVOC-PAH

Level: Extraction Type: Decanted: Ν LOW

GPC Factor: 1.0 GPC Cleanup: Ν PH: Injection Volume:

File ID/Qc Batch: Dilution: Prep Date Date Analyzed Prep Batch ID

BF095410.D 1 05/23/17 08:55 05/25/17 06:09 PB99196

CAS Number Parameter Conc. Qualifier **MDL** LOD LOQ / CRQL Units

U = Not Detected

LOQ = Limit of Quantitation

MDL = Method Detection Limit

LOD = Limit of Detection

E = Value Exceeds Calibration Range

Q = indicates LCS control criteria did not meet requirements

M = MS/MSD acceptance criteria did not meet requirements DDC Project No.: SEQNS003/HWQ1195

J = Estimated Value

B = Analyte Found in Associated Method Blank

N = Presumptive Evidence of a Compound

Final Vol:

* = Values outside of QC limits

D = Dilution

() = Laboratory InHouse Limit

HAZ. - 141 Version Date: May 16, 2022 GC Column:

284 Sheffield Street, Mountainside, NJ 07092 Phone: 908 789 8900 Fax: 908 789 8922

Report of Analysis

Client:LiRo Engineers, Inc.Date Collected:05/18/17Project:Colfax St. Queens Phase IIDate Received:05/19/17Client Sample ID:SB-13-12.5-13.0SDG No.:I3269

Lab Sample ID: I3269-11 Matrix: SOIL
Analytical Method: SW8260 % Moisture: 3.7

Sample Wt/Vol: 5 Units: g Final Vol: 5000 uL

Soil Aliquot Vol: uL Test: VOCMS Group1

ID: 0.18

RTX-VMS

File ID/Qc Batch: Dilution: Prep Date Date Analyzed Prep Batch ID
VF052728.D 1 05/23/17 19:47 VF052317

Level:

LOW

| CAS Number | Parameter | Conc. | Qualifier | MDL | LOD | LOQ / CRQL | Units(Dry Weight) |
|------------|--------------------------------|-------|-----------|------|------|------------|-------------------|
| TARGETS | | | | | | | |
| 75-71-8 | Dichlorodifluoromethane | 0.52 | U | 0.52 | 0.52 | 5.2 | ug/Kg |
| 74-87-3 | Chloromethane | 0.52 | U | 0.52 | 0.52 | 5.2 | ug/Kg |
| 75-01-4 | Vinyl Chloride | 0.52 | U | 0.52 | 0.52 | 5.2 | ug/Kg |
| 74-83-9 | Bromomethane | 1 | U | 1 | 1 | 5.2 | ug/Kg |
| 75-00-3 | Chloroethane | 0.52 | U | 0.52 | 0.52 | 5.2 | ug/Kg |
| 75-69-4 | Trichlorofluoromethane | 0.52 | U | 0.52 | 0.52 | 5.2 | ug/Kg |
| 76-13-1 | 1,1,2-Trichlorotrifluoroethane | 0.52 | U | 0.52 | 0.52 | 5.2 | ug/Kg |
| 75-65-0 | Tert butyl alcohol | 26 | U | 7.7 | 26 | 26 | ug/Kg |
| 75-35-4 | 1,1-Dichloroethene | 0.52 | U | 0.52 | 0.52 | 5.2 | ug/Kg |
| 67-64-1 | Acetone | 10.4 | J | 2.6 | 2.6 | 26 | ug/Kg |
| 75-15-0 | Carbon Disulfide | 0.52 | U | 0.52 | 0.52 | 5.2 | ug/Kg |
| 1634-04-4 | Methyl tert-butyl Ether | 0.52 | U | 0.52 | 0.52 | 5.2 | ug/Kg |
| 79-20-9 | Methyl Acetate | 1 | U | 1 | 1 | 5.2 | ug/Kg |
| 75-09-2 | Methylene Chloride | 1.2 | J | 0.52 | 0.52 | 5.2 | ug/Kg |
| 156-60-5 | trans-1,2-Dichloroethene | 0.52 | U | 0.52 | 0.52 | 5.2 | ug/Kg |
| 75-34-3 | 1,1-Dichloroethane | 0.52 | U | 0.52 | 0.52 | 5.2 | ug/Kg |
| 110-82-7 | Cyclohexane | 0.52 | U | 0.52 | 0.52 | 5.2 | ug/Kg |
| 78-93-3 | 2-Butanone | 7.8 | U | 3.2 | 7.8 | 26 | ug/Kg |
| 56-23-5 | Carbon Tetrachloride | 0.52 | U | 0.52 | 0.52 | 5.2 | ug/Kg |
| 156-59-2 | cis-1,2-Dichloroethene | 0.52 | U | 0.52 | 0.52 | 5.2 | ug/Kg |
| 74-97-5 | Bromochloromethane | 0.52 | U | 0.52 | 0.52 | 5.2 | ug/Kg |
| 67-66-3 | Chloroform | 0.52 | U | 0.52 | 0.52 | 5.2 | ug/Kg |
| 71-55-6 | 1,1,1-Trichloroethane | 0.52 | U | 0.52 | 0.52 | 5.2 | ug/Kg |
| 108-87-2 | Methylcyclohexane | 0.52 | U | 0.52 | 0.52 | 5.2 | ug/Kg |
| 71-43-2 | Benzene | 0.52 | U | 0.39 | 0.52 | 5.2 | ug/Kg |
| 107-06-2 | 1,2-Dichloroethane | 0.52 | U | 0.52 | 0.52 | 5.2 | ug/Kg |
| 79-01-6 | Trichloroethene | 0.52 | U | 0.52 | 0.52 | 5.2 | ug/Kg |
| 78-87-5 | 1,2-Dichloropropane | 0.52 | U | 0.27 | 0.52 | 5.2 | ug/Kg |
| 75-27-4 | Bromodichloromethane | 0.52 | U | 0.52 | 0.52 | 5.2 | ug/Kg |
| 108-10-1 | 4-Methyl-2-Pentanone | 2.6 | U | 2.6 | 2.6 | 26 | ug/Kg |
| 108-88-3 | Toluene | 0.52 | U | 0.52 | 0.52 | 5.2 | ug/Kg |
| 10061-02-6 | t-1,3-Dichloropropene | 0.52 | U | 0.52 | 0.52 | 5.2 | ug/Kg |

DDC Project No.: SEQNS003/HWQ1195 HAZ. - 142 Version Date: May 16, 2022

Sample Wt/Vol:

5

Units:

g

284 Sheffield Street, Mountainside, NJ 07092 Phone: 908 789 8900 Fax: 908 789 8922

Report of Analysis

Client:LiRo Engineers, Inc.Date Collected:05/18/17Project:Colfax St. Queens Phase IIDate Received:05/19/17

 Client Sample ID:
 SB-13-12.5-13.0
 SDG No.:
 I3269

 Lab Sample ID:
 I3269-11
 Matrix:
 SOIL

Analytical Method: SW8260 % Moisture: 3.7

Soil Aliquot Vol: uL Test: VOCMS Group1

GC Column: RTX-VMS ID: 0.18 Level: LOW

File ID/Qc Batch: Dilution: Prep Date Date Analyzed Prep Batch ID
VF052728.D 1 05/23/17 19:47 VF052317

Final Vol:

5000

uL

| CAS Number | Parameter | Conc. | Qualifier | MDL | LOD | LOQ / CRQL | Units(Dry Weight) |
|---------------|-----------------------------|---------|-----------|----------|------|------------|-------------------|
| 10061-01-5 | cis-1,3-Dichloropropene | 0.52 | U | 0.52 | 0.52 | 5.2 | ug/Kg |
| 79-00-5 | 1,1,2-Trichloroethane | 1 | U | 0.93 | 1 | 5.2 | ug/Kg |
| 591-78-6 | 2-Hexanone | 2.6 | U | 2.6 | 2.6 | 26 | ug/Kg |
| 124-48-1 | Dibromochloromethane | 0.52 | U | 0.52 | 0.52 | 5.2 | ug/Kg |
| 106-93-4 | 1,2-Dibromoethane | 0.52 | U | 0.52 | 0.52 | 5.2 | ug/Kg |
| 127-18-4 | Tetrachloroethene | 0.52 | U | 0.52 | 0.52 | 5.2 | ug/Kg |
| 108-90-7 | Chlorobenzene | 0.52 | U | 0.52 | 0.52 | 5.2 | ug/Kg |
| 100-41-4 | Ethyl Benzene | 0.52 | U | 0.52 | 0.52 | 5.2 | ug/Kg |
| 179601-23-1 | m/p-Xylenes | 1 | U | 0.75 | 1 | 10.4 | ug/Kg |
| 95-47-6 | o-Xylene | 0.52 | U | 0.52 | 0.52 | 5.2 | ug/Kg |
| 100-42-5 | Styrene | 0.52 | U | 0.47 | 0.52 | 5.2 | ug/Kg |
| 75-25-2 | Bromoform | 1.6 | U | 0.77 | 1.6 | 5.2 | ug/Kg |
| 98-82-8 | Isopropylbenzene | 0.52 | U | 0.5 | 0.52 | 5.2 | ug/Kg |
| 79-34-5 | 1,1,2,2-Tetrachloroethane | 0.52 | U | 0.48 | 0.52 | 5.2 | ug/Kg |
| 541-73-1 | 1,3-Dichlorobenzene | 0.52 | U | 0.38 | 0.52 | 5.2 | ug/Kg |
| 106-46-7 | 1,4-Dichlorobenzene | 0.52 | U | 0.43 | 0.52 | 5.2 | ug/Kg |
| 95-50-1 | 1,2-Dichlorobenzene | 0.52 | U | 0.52 | 0.52 | 5.2 | ug/Kg |
| 96-12-8 | 1,2-Dibromo-3-Chloropropane | 5.2 | U | 0.9 | 5.2 | 5.2 | ug/Kg |
| 120-82-1 | 1,2,4-Trichlorobenzene | 0.52 | U | 0.52 | 0.52 | 5.2 | ug/Kg |
| 87-61-6 | 1,2,3-Trichlorobenzene | 1 | U | 0.52 | 1 | 5.2 | ug/Kg |
| SURROGATES | | | | | | | |
| 17060-07-0 | 1,2-Dichloroethane-d4 | 36.5 | | 56 - 120 | | 73% | SPK: 50 |
| 1868-53-7 | Dibromofluoromethane | 42.5 | | 57 - 135 | | 85% | SPK: 50 |
| 2037-26-5 | Toluene-d8 | 39.8 | | 67 - 123 | | 80% | SPK: 50 |
| 460-00-4 | 4-Bromofluorobenzene | 35 | | 33 - 141 | | 70% | SPK: 50 |
| INTERNAL STAN | | | | | | | |
| 363-72-4 | Pentafluorobenzene | 556705 | 4.83 | | | | |
| 540-36-3 | 1,4-Difluorobenzene | 1052720 | 5.55 | | | | |
| 3114-55-4 | Chlorobenzene-d5 | 835736 | 9.72 | | | | |
| 3855-82-1 | 1,4-Dichlorobenzene-d4 | 367684 | 12.5 | | | | |



Report of Analysis

Client: LiRo Engineers, Inc.

Colfax St. Queens Phase II

05/18/17

Project:

Date Received:

Date Collected:

05/19/17

Client Sample ID:

SB-13-12.5-13.0

SDG No.:

I3269

Lab Sample ID:

I3269-11

Matrix:

SOIL

Analytical Method:

SW8260

% Moisture:

3.7 5000

LOW

Sample Wt/Vol:

5

Units: g

uL

ID: 0.18

Final Vol:

Soil Aliquot Vol:

GC Column:

Test: Level: VOCMS Group1

File ID/Qc Batch:

Dilution:

RTX-VMS

Prep Date

Date Analyzed

Prep Batch ID

VF052317

VF052728.D

05/23/17 19:47

CAS Number

Parameter

Conc.

Qualifier

MDL

LOD LOQ / CRQL Units

uL

U = Not Detected

LOQ = Limit of Quantitation

MDL = Method Detection Limit

LOD = Limit of Detection

E = Value Exceeds Calibration Range

Q = indicates LCS control criteria did not meet requirements

M = MS/MSD acceptance criteria did not meet requirements

J = Estimated Value

B = Analyte Found in Associated Method Blank

N = Presumptive Evidence of a Compound

* = Values outside of QC limits

D = Dilution

() = Laboratory InHouse Limit

DDC Project No.: SEQNS003/HWQ1195 HAZ. - 144 Version Date: May 16, 2022



% Moisture:

4.9

Report of Analysis

Date Collected: Client: LiRo Engineers, Inc. 05/18/17 Project: Colfax St. Queens Phase II Date Received: 05/19/17

Client Sample ID: SB-13-COMP SDG No.: I3269

Lab Sample ID: I3269-12 **SOIL** Matrix:

Analytical Method: 8015B DRO Decanted: Sample Wt/Vol: 30.03 Units: Final Vol: 1 mL g

Soil Aliquot Vol: иL Test: Diesel Range Organics

Extraction Type: Injection Volume:

PH: GPC Factor:

Prep Batch ID File ID/Qc Batch: Dilution: Prep Date Date Analyzed PB99174 FD014822.D 1 05/22/17 08:00 05/24/17 9:29

CAS Number Parameter Conc. Qualifier MDL LOD LOQ / CRQL Units(Dry Weight) **TARGETS** DRO DRO 4377 875 875 1750 ug/kg **SURROGATES** 16416-32-3 Tetracosane-d50 23.8 37 - 130119% SPK: 20

Comments:

U = Not Detected

LOO = Limit of Quantitation

MDL = Method Detection Limit

LOD = Limit of Detection

E = Value Exceeds Calibration Range

P = Indicates >25% difference for detected concentrations between the two GC columns

Q = indicates LCS control criteria did not meet requirements

M = MS/MSD acceptance criteria did not meet requirements DDC Project No.: SEQNS003/HWQ1195

J = Estimated Value

B = Analyte Found in Associated Method Blank

N = Presumptive Evidence of a Compound

* = Values outside of QC limits

D = Dilution

S = Indicates estimated value where valid five-point calibration was not performed prior to analyte detection in sample.

() = Laboratory InHouse Limit

HAZ. - 145 Version Date: May 16, 2022



Report of Analysis

Client: Date Collected: LiRo Engineers, Inc. 05/18/17 12:35 Project: Colfax St. Queens Phase II Date Received: 05/19/17 SDG No.: Client Sample ID: SB-13-COMP I3269 Lab Sample ID: I3269-12 Matrix: **SOIL** % Solid: 95.1

| Parameter | Conc. | Qua. | DF MD | LOD | LOQ / CRQL | Units | Prep Date | Date Ana. | Ana Met. |
|--------------|-------|------|-------|-----|------------|----------|-----------|----------------|----------|
| Paint Filter | 1 | U | 1 1 | 1 | 1 | ml/100gm | | 05/24/17 17:10 | 9095A |

Comments:

U = Not Detected

LOQ = Limit of Quantitation

MDL = Method Detection Limit

LOD = Limit of Detection

D = Dilution

Q = indicates LCS control criteria did not meet requirements

H = Sample Analysis Out Of Hold Time DDC Project No.: SEQNS003/HWQ1195 J = Estimated Value

B = Analyte Found in Associated Method Blank

* = indicates the duplicate analysis is not within control limits.

E = Indicates the reported value is estimated because of the presence of interference.

OR = Over Range

N =Spiked sample recovery not within control limits

HAZ. - 146 Version Date: May 16, 2022



Report of Analysis

Client: Date Collected: LiRo Engineers, Inc. 05/18/17 Project: Colfax St. Queens Phase II Date Received: 05/19/17 SDG No.: Client Sample ID: SB-13-COMP I3269 Lab Sample ID: I3269-12 **SOIL** Matrix: Analytical Method: SW8082A % Moisture: 4.9 Decanted: Sample Wt/Vol: 30.11 Units: Final Vol: 10000 иL PCB Soil Aliquot Vol: иL Test: Extraction Type: Injection Volume: 1.0 PH: GPC Factor:

 File ID/Qc Batch:
 Dilution:
 Prep Date
 Date Analyzed
 Prep Batch ID

 PO034865.D
 1
 05/23/17 08:09
 05/23/17 22:32
 PB99194

| CAS Number | Parameter | Conc. | Qualifier | MDL | LOD | LOQ / CRQL | Units(Dry Weight) |
|------------|----------------------|-------|-----------|----------|-----|------------|-------------------|
| TARGETS | | | | | | | |
| 12674-11-2 | Aroclor-1016 | 3.5 | U | 3.5 | 3.5 | 17.8 | ug/kg |
| 11104-28-2 | Aroclor-1221 | 3.5 | U | 3.5 | 3.5 | 17.8 | ug/kg |
| 11141-16-5 | Aroclor-1232 | 3.5 | U | 3.5 | 3.5 | 17.8 | ug/kg |
| 53469-21-9 | Aroclor-1242 | 3.5 | U | 3.5 | 3.5 | 17.8 | ug/kg |
| 12672-29-6 | Aroclor-1248 | 3.5 | U | 3.5 | 3.5 | 17.8 | ug/kg |
| 11097-69-1 | Aroclor-1254 | 3.5 | U | 1.6 | 3.5 | 17.8 | ug/kg |
| 37324-23-5 | Aroclor-1262 | 3.5 | U | 3.5 | 3.5 | 17.8 | ug/kg |
| 11100-14-4 | Aroclor-1268 | 3.5 | U | 3.5 | 3.5 | 17.8 | ug/kg |
| 11096-82-5 | Aroclor-1260 | 3.5 | U | 3.5 | 3.5 | 17.8 | ug/kg |
| SURROGATES | | | | | | | |
| 877-09-8 | Tetrachloro-m-xylene | 17.8 | | 10 - 166 | | 89% | SPK: 20 |
| 2051-24-3 | Decachlorobiphenyl | 20.7 | | 60 - 125 | | 104% | SPK: 20 |

Comments:

U = Not Detected

LOO = Limit of Quantitation

MDL = Method Detection Limit

LOD = Limit of Detection

E = Value Exceeds Calibration Range

P = Indicates >25% difference for detected concentrations between the two GC columns

Q = indicates LCS control criteria did not meet requirements

M = MS/MSD acceptance criteria did not meet requirements DDC Project No.: SEQNS003/HWQ1195

- J = Estimated Value
- B = Analyte Found in Associated Method Blank
- N = Presumptive Evidence of a Compound
- * = Values outside of QC limits
- D = Dilution

S = Indicates estimated value where valid five-point calibration was not performed prior to analyte detection in sample.

() = Laboratory InHouse Limit

HAZ. - 147 Version Date: May 16, 2022



Lab Sample ID:

I3269-12

Report of Analysis

Client: LiRo Engineers, Inc. Date Collected: 05/18/17

Project: Colfax St. Queens Phase II Date Received: 05/19/17

Client Sample ID: SB-13-COMP SDG No.: I3269

Analytical Method: SW8270 % Moisture: 4.9

Sample Wt/Vol: 30.11 Units: g Final Vol: 1000 uL

SOIL

Matrix:

Soil Aliquot Vol: uL Test: SVOC-PAH

Extraction Type: Decanted: N Level: LOW

Injection Volume: GPC Factor: 1.0 GPC Cleanup: N PH:

File ID/Qc Batch: Dilution: Prep Date Date Analyzed Prep Batch ID

BF095375.D 1 05/23/17 08:55 05/24/17 06:26 PB99196

| BF0953/5.D | 1 | 05/23/1/ 08 | 5:55 | 05/24/1/ (| J6:26 | PB99196 | |
|--------------|------------------------|-------------|-----------|------------|-------|------------|-------------------|
| CAS Number | Parameter | Conc. | Qualifier | MDL | LOD | LOQ / CRQL | Units(Dry Weight) |
| TARGETS | | | | | | | |
| 91-20-3 | Naphthalene | 34.9 | U | 12 | 34.9 | 350 | ug/Kg |
| 208-96-8 | Acenaphthylene | 34.9 | U | 8.8 | 34.9 | 350 | ug/Kg |
| 83-32-9 | Acenaphthene | 34.9 | U | 9.8 | 34.9 | 350 | ug/Kg |
| 86-73-7 | Fluorene | 34.9 | U | 13.2 | 34.9 | 350 | ug/Kg |
| 85-01-8 | Phenanthrene | 34.9 | U | 9.4 | 34.9 | 350 | ug/Kg |
| 120-12-7 | Anthracene | 34.9 | U | 7.1 | 34.9 | 350 | ug/Kg |
| 206-44-0 | Fluoranthene | 34.9 | U | 7 | 34.9 | 350 | ug/Kg |
| 129-00-0 | Pyrene | 34.9 | U | 8.4 | 34.9 | 350 | ug/Kg |
| 56-55-3 | Benzo(a)anthracene | 34.9 | U | 16.7 | 34.9 | 350 | ug/Kg |
| 218-01-9 | Chrysene | 34.9 | U | 15.8 | 34.9 | 350 | ug/Kg |
| 205-99-2 | Benzo(b)fluoranthene | 34.9 | U | 11.4 | 34.9 | 350 | ug/Kg |
| 207-08-9 | Benzo(k)fluoranthene | 34.9 | U | 16.4 | 34.9 | 350 | ug/Kg |
| 50-32-8 | Benzo(a)pyrene | 34.9 | U | 7.5 | 34.9 | 350 | ug/Kg |
| 193-39-5 | Indeno(1,2,3-cd)pyrene | 34.9 | U | 11.6 | 34.9 | 350 | ug/Kg |
| 53-70-3 | Dibenzo(a,h)anthracene | 34.9 | U | 10.1 | 34.9 | 350 | ug/Kg |
| 191-24-2 | Benzo(g,h,i)perylene | 34.9 | U | 14.1 | 34.9 | 350 | ug/Kg |
| SURROGATES | | | | | | | |
| 4165-60-0 | Nitrobenzene-d5 | 67.3 | | 31 - 132 | | 67% | SPK: 100 |
| 321-60-8 | 2-Fluorobiphenyl | 67 | | 39 - 123 | | 67% | SPK: 100 |
| 1718-51-0 | Terphenyl-d14 | 75.8 | | 37 - 115 | | 76% | SPK: 100 |
| INTERNAL STA | ANDARDS | | | | | | |
| 3855-82-1 | 1,4-Dichlorobenzene-d4 | 98752 | 7.75 | | | | |
| 1146-65-2 | Naphthalene-d8 | 373626 | 9.78 | | | | |
| 15067-26-2 | Acenaphthene-d10 | 194961 | 12.61 | | | | |
| 1517-22-2 | Phenanthrene-d10 | 303506 | 15.02 | | | | |
| 1719-03-5 | Chrysene-d12 | 157708 | 18.69 | | | | |
| 1520-96-3 | Perylene-d12 | 171197 | 20.36 | | | | |
| | | | | | | | |



Client: LiRo Engineers, Inc. Date Collected: Date Received:

05/18/17

Project:

Colfax St. Queens Phase II

05/19/17

Client Sample ID:

SB-13-COMP

SDG No.:

Lab Sample ID:

I3269-12

Matrix:

I3269 **SOIL**

Analytical Method:

SW8270

% Moisture:

4.9

Sample Wt/Vol:

30.11 Units: Final Vol:

1000

uL

Soil Aliquot Vol:

uL

g

Test: Level: SVOC-PAH LOW

Extraction Type: Injection Volume:

Decanted:

1.0

Ν

GPC Cleanup:

Ν

PH:

File ID/Qc Batch:

Dilution:

Prep Date

GPC Factor:

Date Analyzed 05/24/17 06:26 Prep Batch ID

BF095375.D

1

05/23/17 08:55

PB99196

CAS Number

Parameter

Conc.

Qualifier

MDL

LOD

LOQ / CRQL

Units

U = Not Detected

LOQ = Limit of Quantitation

MDL = Method Detection Limit

LOD = Limit of Detection

E = Value Exceeds Calibration Range

Q = indicates LCS control criteria did not meet requirements

M = MS/MSD acceptance criteria did not meet requirements DDC Project No.: SEQNS003/HWQ1195

J = Estimated Value

B = Analyte Found in Associated Method Blank

N = Presumptive Evidence of a Compound

* = Values outside of QC limits

D = Dilution

() = Laboratory InHouse Limit

HAZ. - 149 Version Date: May 16, 2022 Soil Aliquot Vol:

284 Sheffield Street, Mountainside, NJ 07092 Phone: 908 789 8900 Fax: 908 789 8922

Report of Analysis

Client: LiRo Engineers, Inc. Date Collected: 05/19/17 Project: Colfax St. Queens Phase II Date Received: 05/19/17 Client Sample ID: SB-03-12.5-13.0 SDG No.: I3269 Matrix: SOIL Lab Sample ID: I3269-13 Analytical Method: SW8260 % Moisture: 1.8 Sample Wt/Vol: 4.98 Units: g Final Vol: 5000 uL

Test:

VOCMS Group1

GC Column: RTX-VMS ID: 0.18 Level: LOW

uL

File ID/Qc Batch: Dilution: Prep Date Date Analyzed Prep Batch ID VF052729.D 1 05/23/17 20:17 VF052317

| CAS Number | Parameter | Conc. | Qualifier | MDL | LOD | LOQ / CRQL | Units(Dry Weight) |
|------------|--------------------------------|-------|-----------|------|------|------------|-------------------|
| TARGETS | | | | | | | |
| 75-71-8 | Dichlorodifluoromethane | 0.51 | U | 0.51 | 0.51 | 5.1 | ug/Kg |
| 74-87-3 | Chloromethane | 0.51 | U | 0.51 | 0.51 | 5.1 | ug/Kg |
| 75-01-4 | Vinyl Chloride | 0.51 | U | 0.51 | 0.51 | 5.1 | ug/Kg |
| 74-83-9 | Bromomethane | 1 | U | 1 | 1 | 5.1 | ug/Kg |
| 75-00-3 | Chloroethane | 0.51 | U | 0.51 | 0.51 | 5.1 | ug/Kg |
| 75-69-4 | Trichlorofluoromethane | 0.51 | U | 0.51 | 0.51 | 5.1 | ug/Kg |
| 76-13-1 | 1,1,2-Trichlorotrifluoroethane | 0.51 | U | 0.51 | 0.51 | 5.1 | ug/Kg |
| 75-65-0 | Tert butyl alcohol | 25.6 | U | 7.6 | 25.6 | 25.6 | ug/Kg |
| 75-35-4 | 1,1-Dichloroethene | 0.51 | U | 0.51 | 0.51 | 5.1 | ug/Kg |
| 67-64-1 | Acetone | 2.6 | U | 2.6 | 2.6 | 25.6 | ug/Kg |
| 75-15-0 | Carbon Disulfide | 0.51 | U | 0.51 | 0.51 | 5.1 | ug/Kg |
| 1634-04-4 | Methyl tert-butyl Ether | 0.51 | U | 0.51 | 0.51 | 5.1 | ug/Kg |
| 79-20-9 | Methyl Acetate | 1 | U | 1 | 1 | 5.1 | ug/Kg |
| 75-09-2 | Methylene Chloride | 0.51 | U | 0.51 | 0.51 | 5.1 | ug/Kg |
| 156-60-5 | trans-1,2-Dichloroethene | 0.51 | U | 0.51 | 0.51 | 5.1 | ug/Kg |
| 75-34-3 | 1,1-Dichloroethane | 0.51 | U | 0.51 | 0.51 | 5.1 | ug/Kg |
| 110-82-7 | Cyclohexane | 0.51 | U | 0.51 | 0.51 | 5.1 | ug/Kg |
| 78-93-3 | 2-Butanone | 7.7 | U | 3.2 | 7.7 | 25.6 | ug/Kg |
| 56-23-5 | Carbon Tetrachloride | 0.51 | U | 0.51 | 0.51 | 5.1 | ug/Kg |
| 156-59-2 | cis-1,2-Dichloroethene | 0.51 | U | 0.51 | 0.51 | 5.1 | ug/Kg |
| 74-97-5 | Bromochloromethane | 0.51 | U | 0.51 | 0.51 | 5.1 | ug/Kg |
| 67-66-3 | Chloroform | 0.51 | U | 0.51 | 0.51 | 5.1 | ug/Kg |
| 71-55-6 | 1,1,1-Trichloroethane | 0.51 | U | 0.51 | 0.51 | 5.1 | ug/Kg |
| 108-87-2 | Methylcyclohexane | 0.51 | U | 0.51 | 0.51 | 5.1 | ug/Kg |
| 71-43-2 | Benzene | 0.51 | U | 0.39 | 0.51 | 5.1 | ug/Kg |
| 107-06-2 | 1,2-Dichloroethane | 0.51 | U | 0.51 | 0.51 | 5.1 | ug/Kg |
| 79-01-6 | Trichloroethene | 0.51 | U | 0.51 | 0.51 | 5.1 | ug/Kg |
| 78-87-5 | 1,2-Dichloropropane | 0.51 | U | 0.27 | 0.51 | 5.1 | ug/Kg |
| 75-27-4 | Bromodichloromethane | 0.51 | U | 0.51 | 0.51 | 5.1 | ug/Kg |
| 108-10-1 | 4-Methyl-2-Pentanone | 2.6 | U | 2.6 | 2.6 | 25.6 | ug/Kg |
| 108-88-3 | Toluene | 0.51 | U | 0.51 | 0.51 | 5.1 | ug/Kg |
| 10061-02-6 | t-1,3-Dichloropropene | 0.51 | U | 0.51 | 0.51 | 5.1 | ug/Kg |

DDC Project No.: SEQNS003/HWQ1195 HAZ. - 150 Version Date: May 16, 2022

Report of Analysis

Client:LiRo Engineers, Inc.Date Collected:05/19/17Project:Colfax St. Queens Phase IIDate Received:05/19/17

Client Sample ID: SB-03-12.5-13.0 SDG No.: 13269
Lab Sample ID: 13269-13 Matrix: SOIL
Analytical Method: SW8260 % Moisture: 1.8

Sample Wt/Vol: 4.98 Units: g Final Vol: 5000 uL

Soil Aliquot Vol: uL Test: VOCMS Group1

GC Column: RTX-VMS ID: 0.18 Level: LOW

File ID/Qc Batch: Dilution: Prep Date Date Analyzed Prep Batch ID
VF052729.D 1 05/23/17 20:17 VF052317

| CAS Number | Parameter | Conc. | Qualifier | MDL | LOD | LOQ / CRQL | Units(Dry Weight) |
|---------------|-----------------------------|--------|-----------|----------|------|------------|-------------------|
| 10061-01-5 | cis-1,3-Dichloropropene | 0.51 | U | 0.51 | 0.51 | 5.1 | ug/Kg |
| 79-00-5 | 1,1,2-Trichloroethane | 1 | U | 0.92 | 1 | 5.1 | ug/Kg |
| 591-78-6 | 2-Hexanone | 2.6 | U | 2.6 | 2.6 | 25.6 | ug/Kg |
| 124-48-1 | Dibromochloromethane | 0.51 | U | 0.51 | 0.51 | 5.1 | ug/Kg |
| 106-93-4 | 1,2-Dibromoethane | 0.51 | U | 0.51 | 0.51 | 5.1 | ug/Kg |
| 127-18-4 | Tetrachloroethene | 0.51 | U | 0.51 | 0.51 | 5.1 | ug/Kg |
| 108-90-7 | Chlorobenzene | 0.51 | U | 0.51 | 0.51 | 5.1 | ug/Kg |
| 100-41-4 | Ethyl Benzene | 0.51 | U | 0.51 | 0.51 | 5.1 | ug/Kg |
| 179601-23-1 | m/p-Xylenes | 1 | U | 0.74 | 1 | 10.2 | ug/Kg |
| 95-47-6 | o-Xylene | 0.51 | U | 0.51 | 0.51 | 5.1 | ug/Kg |
| 100-42-5 | Styrene | 0.51 | U | 0.46 | 0.51 | 5.1 | ug/Kg |
| 75-25-2 | Bromoform | 1.5 | U | 0.76 | 1.5 | 5.1 | ug/Kg |
| 98-82-8 | Isopropylbenzene | 0.51 | U | 0.49 | 0.51 | 5.1 | ug/Kg |
| 79-34-5 | 1,1,2,2-Tetrachloroethane | 0.51 | U | 0.47 | 0.51 | 5.1 | ug/Kg |
| 541-73-1 | 1,3-Dichlorobenzene | 0.51 | U | 0.38 | 0.51 | 5.1 | ug/Kg |
| 106-46-7 | 1,4-Dichlorobenzene | 0.51 | U | 0.42 | 0.51 | 5.1 | ug/Kg |
| 95-50-1 | 1,2-Dichlorobenzene | 0.51 | U | 0.51 | 0.51 | 5.1 | ug/Kg |
| 96-12-8 | 1,2-Dibromo-3-Chloropropane | 5.1 | U | 0.89 | 5.1 | 5.1 | ug/Kg |
| 120-82-1 | 1,2,4-Trichlorobenzene | 0.51 | U | 0.51 | 0.51 | 5.1 | ug/Kg |
| 87-61-6 | 1,2,3-Trichlorobenzene | 1 | U | 0.51 | 1 | 5.1 | ug/Kg |
| SURROGATES | | | | | | | |
| 17060-07-0 | 1,2-Dichloroethane-d4 | 42.4 | | 56 - 120 | | 85% | SPK: 50 |
| 1868-53-7 | Dibromofluoromethane | 44.2 | | 57 - 135 | | 88% | SPK: 50 |
| 2037-26-5 | Toluene-d8 | 42.4 | | 67 - 123 | | 85% | SPK: 50 |
| 460-00-4 | 4-Bromofluorobenzene | 36.4 | | 33 - 141 | | 73% | SPK: 50 |
| INTERNAL STAN | | | | | | | |
| 363-72-4 | Pentafluorobenzene | 487277 | 4.83 | | | | |
| 540-36-3 | 1,4-Difluorobenzene | 934330 | 5.56 | | | | |
| 3114-55-4 | Chlorobenzene-d5 | 776595 | 9.72 | | | | |
| 3855-82-1 | 1,4-Dichlorobenzene-d4 | 343319 | 12.5 | | | | |



Project:

284 Sheffield Street, Mountainside, NJ 07092 Phone: 908 789 8900 Fax: 908 789 8922

Report of Analysis

Client: LiRo Engineers, Inc.

Colfax St. Queens Phase II

Client Sample ID: SB-03-12.5-13.0

Lab Sample ID: I3269-13

Analytical Method: SW8260

Sample Wt/Vol: 4.98 Units: g

Soil Aliquot Vol:

GC Column: RTX-VMS ID: 0.18

Date Collected:

05/19/17

Date Received: 05/19/17

SDG No.: I3269

Matrix:

SOIL

% Moisture:

1.8 5000

Final Vol: Test:

VOCMS Group1

Level:

LOW

File ID/Qc Batch:

VF052729.D

Dilution:

Prep Date

uL

Date Analyzed

Prep Batch ID

05/23/17 20:17

VF052317

CAS Number

Parameter

Conc.

Qualifier

MDL

LOD LOQ/CRQL

Units

uL

U = Not Detected

LOQ = Limit of Quantitation

MDL = Method Detection Limit

LOD = Limit of Detection

E = Value Exceeds Calibration Range

Q = indicates LCS control criteria did not meet requirements

M = MS/MSD acceptance criteria did not meet requirements

J = Estimated Value

B = Analyte Found in Associated Method Blank

N = Presumptive Evidence of a Compound

* = Values outside of QC limits

D = Dilution

() = Laboratory InHouse Limit

DDC Project No.: SEQNS003/HWQ1195 HAZ. - 152 Version Date: May 16, 2022



Client: LiRo Engineers, Inc. Date Collected: 05/19/17

Project: Colfax St. Queens Phase II Date Received: 05/19/17

Client Sample ID: SB-03-COMP SDG No.: I3269

Lab Sample ID: I3269-14 Matrix: SOIL

Analytical Method: 8015B DRO % Moisture: 4.7 Decanted:

Sample Wt/Vol: 30.14 Units: g Final Vol: 1 mL

Soil Aliquot Vol: uL Test: Diesel Range Organics

Extraction Type: Injection Volume :

GPC Factor: PH:

File ID/Qc Batch: Dilution: Prep Date Date Analyzed Prep Batch ID

FD014823.D 1 05/22/17 08:00 05/24/17 10:05 PB99174

| CAS Number | Parameter | Conc. | Qualifier MDL | LOD | LOQ / CRQL | Units(Dry Weight) |
|--------------------------|-----------------|-------|---------------|-----|------------|-------------------|
| TARGETS
DRO | DRO | 5640 | 870 | 870 |) 1740 | ug/kg |
| SURROGATES
16416-32-3 | Tetracosane-d50 | 25.1 | 37 - 130 |) | 125% | SPK: 20 |

Comments:

U = Not Detected

LOO = Limit of Quantitation

MDL = Method Detection Limit

LOD = Limit of Detection

E = Value Exceeds Calibration Range

P = Indicates >25% difference for detected concentrations between the two GC columns

Q = indicates LCS control criteria did not meet requirements

M = MS/MSD acceptance criteria did not meet requirements DDC Project No.: SEQNS003/HWQ1195

J = Estimated Value

B = Analyte Found in Associated Method Blank

N = Presumptive Evidence of a Compound

* = Values outside of QC limits

D = Dilution

S = Indicates estimated value where valid five-point calibration was not performed prior to analyte detection in sample.

() = Laboratory InHouse Limit

HAZ. - 153 Version Date: May 16, 2022



Report of Analysis

Client: Date Collected: LiRo Engineers, Inc. 05/19/17 08:35 Project: Colfax St. Queens Phase II Date Received: 05/19/17 SDG No.: Client Sample ID: SB-03-COMP I3269 Lab Sample ID: I3269-14 Matrix: **SOIL** % Solid: 95.3

| Parameter | Conc. | Qua. | DF | MDL | LOD | LOQ / CRQL | Units | Prep Date | Date Ana. | Ana Met. |
|--------------|-------|------|----|-----|-----|------------|----------|-----------|----------------|----------|
| Paint Filter | 1 | U | 1 | 1 | 1 | 1 | ml/100gm | | 05/24/17 17:18 | 9095A |

Comments:

U = Not Detected

LOQ = Limit of Quantitation

MDL = Method Detection Limit

LOD = Limit of Detection

D = Dilution

Q = indicates LCS control criteria did not meet requirements

H = Sample Analysis Out Of Hold Time DDC Project No.: SEQNS003/HWQ1195 J = Estimated Value

B = Analyte Found in Associated Method Blank

* = indicates the duplicate analysis is not within control limits.

E = Indicates the reported value is estimated because of the presence of interference.

OR = Over Range

N =Spiked sample recovery not within control limits

HAZ. - 154 Version Date: May 16, 2022



Report of Analysis

Client: Date Collected: LiRo Engineers, Inc. 05/19/17 Project: Colfax St. Queens Phase II Date Received: 05/19/17 SDG No.: Client Sample ID: SB-03-COMP I3269 Lab Sample ID: I3269-14 **SOIL** Matrix: Analytical Method: SW8082A % Moisture: 4.7 Decanted: Sample Wt/Vol: 30.07 Units: Final Vol: 10000 иL PCB Soil Aliquot Vol: иL Test: Extraction Type: Injection Volume: 1.0 PH: GPC Factor:

 File ID/Qc Batch:
 Dilution:
 Prep Date
 Date Analyzed
 Prep Batch ID

 PO034873.D
 1
 05/23/17 08:09
 05/24/17 00:38
 PB99194

| CAS Number | Parameter | Conc. | Qualifier | MDL | LOD | LOQ / CRQL | Units(Dry Weight) |
|------------|----------------------|-------|-----------|----------|-----|------------|-------------------|
| TARGETS | | | | | | | |
| 12674-11-2 | Aroclor-1016 | 3.5 | U | 3.5 | 3.5 | 17.8 | ug/kg |
| 11104-28-2 | Aroclor-1221 | 3.5 | U | 3.5 | 3.5 | 17.8 | ug/kg |
| 11141-16-5 | Aroclor-1232 | 3.5 | U | 3.5 | 3.5 | 17.8 | ug/kg |
| 53469-21-9 | Aroclor-1242 | 3.5 | U | 3.5 | 3.5 | 17.8 | ug/kg |
| 12672-29-6 | Aroclor-1248 | 3.5 | U | 3.5 | 3.5 | 17.8 | ug/kg |
| 11097-69-1 | Aroclor-1254 | 3.5 | U | 1.6 | 3.5 | 17.8 | ug/kg |
| 37324-23-5 | Aroclor-1262 | 3.5 | U | 3.5 | 3.5 | 17.8 | ug/kg |
| 11100-14-4 | Aroclor-1268 | 3.5 | U | 3.5 | 3.5 | 17.8 | ug/kg |
| 11096-82-5 | Aroclor-1260 | 3.5 | U | 3.5 | 3.5 | 17.8 | ug/kg |
| SURROGATES | | | | | | | |
| 877-09-8 | Tetrachloro-m-xylene | 18.1 | | 10 - 166 | | 91% | SPK: 20 |
| 2051-24-3 | Decachlorobiphenyl | 19.4 | | 60 - 125 | | 97% | SPK: 20 |

Comments:

U = Not Detected

LOO = Limit of Quantitation

MDL = Method Detection Limit

LOD = Limit of Detection

E = Value Exceeds Calibration Range

P = Indicates >25% difference for detected concentrations between the two GC columns

Q = indicates LCS control criteria did not meet requirements

M = MS/MSD acceptance criteria did not meet requirements DDC Project No.: SEQNS003/HWQ1195

J = Estimated Value

B = Analyte Found in Associated Method Blank

N = Presumptive Evidence of a Compound

* = Values outside of QC limits

D = Dilution

S = Indicates estimated value where valid five-point calibration was not performed prior to analyte detection in sample.

() = Laboratory InHouse Limit

HAZ. - 155 Version Date: May 16, 2022



Lab Sample ID:

I3269-14

Report of Analysis

Client: LiRo Engineers, Inc. Date Collected: 05/19/17

Project: Colfax St. Queens Phase II Date Received: 05/19/17

Client Sample ID: SB-03-COMP SDG No.: I3269 SOIL

Analytical Method: SW8270 % Moisture: 4.7

Sample Wt/Vol: 30.15 Units: g Final Vol: 1000 uL

Matrix:

Soil Aliquot Vol: uL Test: SVOC-PAH

Extraction Type: Decanted: N Level: LOW

GPC Factor: 1.0 GPC Cleanup: Ν PH: Injection Volume:

File ID/Qc Batch: Dilution: Prep Date Date Analyzed Prep Batch ID

BF095376.D 1 05/23/17 08:55 05/24/17 06:58 PB99196

| BF0953/6.D | 1 | 05/23/1/ 08 | 5:55 | 05/24/1/ (| 06:58 | PB99196 | |
|--------------|------------------------|-------------|-----------|------------|-------|------------|-------------------|
| CAS Number | Parameter | Conc. | Qualifier | MDL | LOD | LOQ / CRQL | Units(Dry Weight) |
| TARGETS | | | | | | | |
| 91-20-3 | Naphthalene | 34.8 | U | 12 | 34.8 | 340 | ug/Kg |
| 208-96-8 | Acenaphthylene | 34.8 | U | 8.8 | 34.8 | 340 | ug/Kg |
| 83-32-9 | Acenaphthene | 34.8 | U | 9.8 | 34.8 | 340 | ug/Kg |
| 86-73-7 | Fluorene | 34.8 | U | 13.2 | 34.8 | 340 | ug/Kg |
| 85-01-8 | Phenanthrene | 34.8 | U | 9.4 | 34.8 | 340 | ug/Kg |
| 120-12-7 | Anthracene | 34.8 | U | 7.1 | 34.8 | 340 | ug/Kg |
| 206-44-0 | Fluoranthene | 34.8 | U | 7 | 34.8 | 340 | ug/Kg |
| 129-00-0 | Pyrene | 34.8 | U | 8.4 | 34.8 | 340 | ug/Kg |
| 56-55-3 | Benzo(a)anthracene | 34.8 | U | 16.6 | 34.8 | 340 | ug/Kg |
| 218-01-9 | Chrysene | 34.8 | U | 15.8 | 34.8 | 340 | ug/Kg |
| 205-99-2 | Benzo(b)fluoranthene | 34.8 | U | 11.4 | 34.8 | 340 | ug/Kg |
| 207-08-9 | Benzo(k)fluoranthene | 34.8 | U | 16.4 | 34.8 | 340 | ug/Kg |
| 50-32-8 | Benzo(a)pyrene | 34.8 | U | 7.5 | 34.8 | 340 | ug/Kg |
| 193-39-5 | Indeno(1,2,3-cd)pyrene | 34.8 | U | 11.6 | 34.8 | 340 | ug/Kg |
| 53-70-3 | Dibenzo(a,h)anthracene | 34.8 | U | 10 | 34.8 | 340 | ug/Kg |
| 191-24-2 | Benzo(g,h,i)perylene | 34.8 | U | 14.1 | 34.8 | 340 | ug/Kg |
| SURROGATES | | | | | | | |
| 4165-60-0 | Nitrobenzene-d5 | 73.7 | | 31 - 132 | | 74% | SPK: 100 |
| 321-60-8 | 2-Fluorobiphenyl | 74.9 | | 39 - 123 | | 75% | SPK: 100 |
| 1718-51-0 | Terphenyl-d14 | 84.6 | | 37 - 115 | | 85% | SPK: 100 |
| INTERNAL STA | ANDARDS | | | | | | |
| 3855-82-1 | 1,4-Dichlorobenzene-d4 | 104987 | 7.75 | | | | |
| 1146-65-2 | Naphthalene-d8 | 409168 | 9.78 | | | | |
| 15067-26-2 | Acenaphthene-d10 | 183245 | 12.61 | | | | |
| 1517-22-2 | Phenanthrene-d10 | 256883 | 15.02 | | | | |
| 1719-03-5 | Chrysene-d12 | 162040 | 18.69 | | | | |
| 1520-96-3 | Perylene-d12 | 166578 | 20.37 | | | | |
| | | | | | | | |



Date Collected:

Date Received:

SDG No.:

% Moisture:

Final Vol:

Test:

Matrix:

05/19/17

05/19/17

I3269

SOIL

4.7

1000

SVOC-PAH

uL

Client: LiRo Engineers, Inc.

Project: Colfax St. Queens Phase II

Client Sample ID: SB-03-COMP

Lab Sample ID: I3269-14

Analytical Method: SW8270

Sample Wt/Vol: 30.15 Units: g

Soil Aliquot Vol: uL

Extraction Type: Decanted: N Level: LOW

Injection Volume: GPC Factor: 1.0 GPC Cleanup: N PH:

File ID/Qc Batch: Dilution: Prep Date Date Analyzed Prep Batch ID

BF095376.D 1 05/23/17 08:55 05/24/17 06:58 PB99196

CAS Number Parameter Conc. Qualifier MDL LOQ / CRQL Units

U = Not Detected

LOQ = Limit of Quantitation

MDL = Method Detection Limit

LOD = Limit of Detection

E = Value Exceeds Calibration Range

Q = indicates LCS control criteria did not meet requirements

M = MS/MSD acceptance criteria did not meet requirements DDC Project No.: SEQNS003/HWQ1195

J = Estimated Value

B = Analyte Found in Associated Method Blank

N = Presumptive Evidence of a Compound

* = Values outside of QC limits

D = Dilution

() = Laboratory InHouse Limit

HAZ. - 157 Version Date: May 16, 2022

Soil Aliquot Vol:

284 Sheffield Street, Mountainside, NJ 07092 Phone: 908 789 8900 Fax: 908 789 8922

Report of Analysis

Client: LiRo Engineers, Inc. Date Collected: 05/19/17 Project: Colfax St. Queens Phase II Date Received: 05/19/17 Client Sample ID: SB-06-12.5-13.0 SDG No.: I3269 Matrix: SOIL Lab Sample ID: I3269-15 Analytical Method: SW8260 % Moisture: 4.3 Sample Wt/Vol: 5.01 Units: g Final Vol: 5000 uL

Test:

VOCMS Group1

GC Column: RTX-VMS ID: 0.18 Level: LOW

uL

File ID/Qc Batch: Dilution: Prep Date Date Analyzed Prep Batch ID
VF052730.D 1 05/23/17 20:46 VF052317

| CAS Number | Parameter | Conc. | Qualifier | MDL | LOD | LOQ / CRQL | Units(Dry Weight) |
|------------|--------------------------------|-------|-----------|------|------|------------|-------------------|
| TARGETS | | | | | | | |
| 75-71-8 | Dichlorodifluoromethane | 0.52 | U | 0.52 | 0.52 | 5.2 | ug/Kg |
| 74-87-3 | Chloromethane | 0.52 | U | 0.52 | 0.52 | 5.2 | ug/Kg |
| 75-01-4 | Vinyl Chloride | 0.52 | U | 0.52 | 0.52 | 5.2 | ug/Kg |
| 74-83-9 | Bromomethane | 1 | U | 1 | 1 | 5.2 | ug/Kg |
| 75-00-3 | Chloroethane | 0.52 | U | 0.52 | 0.52 | 5.2 | ug/Kg |
| 75-69-4 | Trichlorofluoromethane | 0.52 | U | 0.52 | 0.52 | 5.2 | ug/Kg |
| 76-13-1 | 1,1,2-Trichlorotrifluoroethane | 0.52 | U | 0.52 | 0.52 | 5.2 | ug/Kg |
| 75-65-0 | Tert butyl alcohol | 26.1 | U | 7.7 | 26.1 | 26.1 | ug/Kg |
| 75-35-4 | 1,1-Dichloroethene | 0.52 | U | 0.52 | 0.52 | 5.2 | ug/Kg |
| 67-64-1 | Acetone | 2.6 | U | 2.6 | 2.6 | 26.1 | ug/Kg |
| 75-15-0 | Carbon Disulfide | 0.52 | U | 0.52 | 0.52 | 5.2 | ug/Kg |
| 1634-04-4 | Methyl tert-butyl Ether | 0.52 | U | 0.52 | 0.52 | 5.2 | ug/Kg |
| 79-20-9 | Methyl Acetate | 1 | U | 1 | 1 | 5.2 | ug/Kg |
| 75-09-2 | Methylene Chloride | 0.52 | U | 0.52 | 0.52 | 5.2 | ug/Kg |
| 156-60-5 | trans-1,2-Dichloroethene | 0.52 | U | 0.52 | 0.52 | 5.2 | ug/Kg |
| 75-34-3 | 1,1-Dichloroethane | 0.52 | U | 0.52 | 0.52 | 5.2 | ug/Kg |
| 110-82-7 | Cyclohexane | 0.52 | U | 0.52 | 0.52 | 5.2 | ug/Kg |
| 78-93-3 | 2-Butanone | 7.8 | U | 3.2 | 7.8 | 26.1 | ug/Kg |
| 56-23-5 | Carbon Tetrachloride | 0.52 | U | 0.52 | 0.52 | 5.2 | ug/Kg |
| 156-59-2 | cis-1,2-Dichloroethene | 0.52 | U | 0.52 | 0.52 | 5.2 | ug/Kg |
| 74-97-5 | Bromochloromethane | 0.52 | U | 0.52 | 0.52 | 5.2 | ug/Kg |
| 67-66-3 | Chloroform | 0.52 | U | 0.52 | 0.52 | 5.2 | ug/Kg |
| 71-55-6 | 1,1,1-Trichloroethane | 0.52 | U | 0.52 | 0.52 | 5.2 | ug/Kg |
| 108-87-2 | Methylcyclohexane | 0.52 | U | 0.52 | 0.52 | 5.2 | ug/Kg |
| 71-43-2 | Benzene | 0.52 | U | 0.4 | 0.52 | 5.2 | ug/Kg |
| 107-06-2 | 1,2-Dichloroethane | 0.52 | U | 0.52 | 0.52 | 5.2 | ug/Kg |
| 79-01-6 | Trichloroethene | 0.52 | U | 0.52 | 0.52 | 5.2 | ug/Kg |
| 78-87-5 | 1,2-Dichloropropane | 0.52 | U | 0.27 | 0.52 | 5.2 | ug/Kg |
| 75-27-4 | Bromodichloromethane | 0.52 | U | 0.52 | 0.52 | 5.2 | ug/Kg |
| 108-10-1 | 4-Methyl-2-Pentanone | 2.6 | U | 2.6 | 2.6 | 26.1 | ug/Kg |
| 108-88-3 | Toluene | 0.52 | U | 0.52 | 0.52 | 5.2 | ug/Kg |
| 10061-02-6 | t-1,3-Dichloropropene | 0.52 | U | 0.52 | 0.52 | 5.2 | ug/Kg |

DDC Project No.: SEQNS003/HWQ1195 HAZ. - 158 Version Date: May 16, 2022

Report of Analysis

Client:LiRo Engineers, Inc.Date Collected:05/19/17Project:Colfax St. Queens Phase IIDate Received:05/19/17Client Sample ID:SB-06-12.5-13.0SDG No.:13269

 Client Sample ID:
 SB-06-12.3-13.0
 SDG No.:
 13269

 Lab Sample ID:
 I3269-15
 Matrix:
 SOIL

 Analytical Method:
 SW8260
 % Moisture:
 4.3

Sample Wt/Vol: 5.01 Units: g Final Vol: 5000 uL

Soil Aliquot Vol: uL Test: VOCMS Group1

GC Column: RTX-VMS ID: 0.18 Level: LOW

File ID/Qc Batch: Dilution: Prep Date Date Analyzed Prep Batch ID
VF052730.D 1 05/23/17 20:46 VF052317

| CAS Number | Parameter | Conc. | Qualifier | MDL | LOD | LOQ / CRQL | Units(Dry Weight) |
|---------------|-----------------------------|--------|-----------|----------|------|------------|-------------------|
| 10061-01-5 | cis-1,3-Dichloropropene | 0.52 | U | 0.52 | 0.52 | 5.2 | ug/Kg |
| 79-00-5 | 1,1,2-Trichloroethane | 1 | U | 0.94 | 1 | 5.2 | ug/Kg |
| 591-78-6 | 2-Hexanone | 2.6 | U | 2.6 | 2.6 | 26.1 | ug/Kg |
| 124-48-1 | Dibromochloromethane | 0.52 | U | 0.52 | 0.52 | 5.2 | ug/Kg |
| 106-93-4 | 1,2-Dibromoethane | 0.52 | U | 0.52 | 0.52 | 5.2 | ug/Kg |
| 127-18-4 | Tetrachloroethene | 0.52 | U | 0.52 | 0.52 | 5.2 | ug/Kg |
| 108-90-7 | Chlorobenzene | 0.52 | U | 0.52 | 0.52 | 5.2 | ug/Kg |
| 100-41-4 | Ethyl Benzene | 0.52 | U | 0.52 | 0.52 | 5.2 | ug/Kg |
| 179601-23-1 | m/p-Xylenes | 1 | U | 0.75 | 1 | 10.4 | ug/Kg |
| 95-47-6 | o-Xylene | 0.52 | U | 0.52 | 0.52 | 5.2 | ug/Kg |
| 100-42-5 | Styrene | 0.52 | U | 0.47 | 0.52 | 5.2 | ug/Kg |
| 75-25-2 | Bromoform | 1.6 | U | 0.77 | 1.6 | 5.2 | ug/Kg |
| 98-82-8 | Isopropylbenzene | 0.52 | U | 0.5 | 0.52 | 5.2 | ug/Kg |
| 79-34-5 | 1,1,2,2-Tetrachloroethane | 0.52 | U | 0.48 | 0.52 | 5.2 | ug/Kg |
| 541-73-1 | 1,3-Dichlorobenzene | 0.52 | U | 0.39 | 0.52 | 5.2 | ug/Kg |
| 106-46-7 | 1,4-Dichlorobenzene | 0.52 | U | 0.43 | 0.52 | 5.2 | ug/Kg |
| 95-50-1 | 1,2-Dichlorobenzene | 0.52 | U | 0.52 | 0.52 | 5.2 | ug/Kg |
| 96-12-8 | 1,2-Dibromo-3-Chloropropane | 5.2 | U | 0.91 | 5.2 | 5.2 | ug/Kg |
| 120-82-1 | 1,2,4-Trichlorobenzene | 0.52 | U | 0.52 | 0.52 | 5.2 | ug/Kg |
| 87-61-6 | 1,2,3-Trichlorobenzene | 1 | U | 0.52 | 1 | 5.2 | ug/Kg |
| SURROGATES | | | | | | | |
| 17060-07-0 | 1,2-Dichloroethane-d4 | 42.9 | | 56 - 120 | | 86% | SPK: 50 |
| 1868-53-7 | Dibromofluoromethane | 42.5 | | 57 - 135 | | 85% | SPK: 50 |
| 2037-26-5 | Toluene-d8 | 40.3 | | 67 - 123 | | 81% | SPK: 50 |
| 460-00-4 | 4-Bromofluorobenzene | 36.5 | | 33 - 141 | | 73% | SPK: 50 |
| INTERNAL STAN | | | | | | | |
| 363-72-4 | Pentafluorobenzene | 486405 | 4.83 | | | | |
| 540-36-3 | 1,4-Difluorobenzene | 963909 | 5.56 | | | | |
| 3114-55-4 | Chlorobenzene-d5 | 796124 | 9.72 | | | | |
| 3855-82-1 | 1,4-Dichlorobenzene-d4 | 354246 | 12.5 | | | | |



Report of Analysis

Client: LiRo Engineers, Inc.

Project: Colfax St. Queens Phase II

Client Sample ID: SB-06-12.5-13.0

Lab Sample ID: I3269-15

Analytical Method: SW8260

Sample Wt/Vol: 5.01 Units: g

Soil Aliquot Vol:

GC Column: RTX-VMS ID: 0.18

Date Collected:

05/19/17

Date Received: 05/19/17

C Received. 03/13/1

SDG No.: I3269

Matrix:

% Moisture:

4.3 5000

SOIL

uL

Test:

Final Vol:

VOCMS Group1

Level:

LOW

File ID/Qc Batch:

VF052730.D

Dilution:

Prep Date

uL

Date Analyzed

Prep Batch ID

05/23/17 20:46

VF052317

CAS Number

Parameter

Conc.

Qualifier

MDL

LOD LOQ/CRQL

ROL Units

U = Not Detected

LOQ = Limit of Quantitation

MDL = Method Detection Limit

LOD = Limit of Detection

E = Value Exceeds Calibration Range

Q = indicates LCS control criteria did not meet requirements

M = MS/MSD acceptance criteria did not meet requirements

J = Estimated Value

B = Analyte Found in Associated Method Blank

N = Presumptive Evidence of a Compound

* = Values outside of QC limits

D = Dilution

() = Laboratory InHouse Limit

DDC Project No.: SEQNS003/HWQ1195 HAZ. - 160 Version Date: May 16, 2022



Client: LiRo Engineers, Inc. Date Collected:

Project: Colfax St. Queens Phase II Date Received: 05/19/17

Client Sample ID: SB-06-COMP SDG No.: 13269

Lab Sample ID: 13269-16 Matrix: SOIL

Analytical Method: 8015B DRO % Moisture: 11 Decanted:

Sample Wt/Vol: 30.06 Units: g Final Vol: 1 mL

Soil Aliquot Vol: uL Test: Diesel Range Organics

Extraction Type: Injection Volume :

GPC Factor: PH:

File ID/Qc Batch: Dilution: Prep Date Date Analyzed Prep Batch ID

FE019986.D 1 05/22/17 08:00 05/24/17 7:30 PB99174

| CAS Number | Parameter | Conc. | Qualifier | MDL | LOD LOQ | CRQL | Units(Dry Weight) |
|--------------------------|-----------------|-------|-----------|----------|---------|------|-------------------|
| TARGETS
DRO | DRO | 17157 | | 934 | 935 | 1870 | ug/kg |
| SURROGATES
16416-32-3 | Tetracosane-d50 | 18.4 | | 37 - 130 | | 92% | SPK: 20 |

Comments:

U = Not Detected

LOQ = Limit of Quantitation

MDL = Method Detection Limit

LOD = Limit of Detection

E = Value Exceeds Calibration Range

P = Indicates >25% difference for detected concentrations between the two GC columns

Q = indicates LCS control criteria did not meet requirements

M = MS/MSD acceptance criteria did not meet requirements DDC Project No.: SEQNS003/HWQ1195

J = Estimated Value

B = Analyte Found in Associated Method Blank

N = Presumptive Evidence of a Compound

* = Values outside of QC limits

D = Dilution

S = Indicates estimated value where valid five-point calibration was not performed prior to analyte detection in sample.

05/19/17

() = Laboratory InHouse Limit

HAZ. - 161 Version Date: May 16, 2022



Report of Analysis

Client: Date Collected: LiRo Engineers, Inc. 05/19/17 09:15 Project: Colfax St. Queens Phase II Date Received: 05/19/17 SDG No.: Client Sample ID: SB-06-COMP I3269 Lab Sample ID: I3269-16 Matrix: **SOIL** % Solid: 89

| Parameter | Conc. | Qua. | DF | MDL | LOD | LOQ / CRQL | Units | Prep Date | Date Ana. | Ana Met. |
|--------------|-------|------|----|-----|-----|------------|----------|-----------|----------------|----------|
| Paint Filter | 1 | U | 1 | 1 | 1 | 1 | ml/100gm | | 05/24/17 17:28 | 9095A |

Comments:

U = Not Detected

LOQ = Limit of Quantitation

MDL = Method Detection Limit

LOD = Limit of Detection

D = Dilution

Q = indicates LCS control criteria did not meet requirements

H = Sample Analysis Out Of Hold Time DDC Project No.: SEQNS003/HWQ1195 J = Estimated Value

B = Analyte Found in Associated Method Blank

* = indicates the duplicate analysis is not within control limits.

E = Indicates the reported value is estimated because of the presence of interference.

OR = Over Range

N =Spiked sample recovery not within control limits

HAZ. - 162 Version Date: May 16, 2022



Client: Date Collected: LiRo Engineers, Inc. 05/19/17 Project: Colfax St. Queens Phase II Date Received: 05/19/17 SDG No.: Client Sample ID: SB-06-COMP I3269 Lab Sample ID: I3269-16 **SOIL** Matrix: Analytical Method: SW8082A % Moisture: 11 Decanted: Sample Wt/Vol: 30.09 Units: Final Vol: 10000 иL g PCB Soil Aliquot Vol: иL Test: Extraction Type: Injection Volume: 1.0 PH: GPC Factor:

 File ID/Qc Batch:
 Dilution:
 Prep Date
 Date Analyzed
 Prep Batch ID

 PO034874.D
 1
 05/23/17 08:09
 05/24/17 00:53
 PB99194

| CAS Number | Parameter | Conc. | Qualifier | MDL | LOD | LOQ / CRQL | Units(Dry Weight) |
|------------|----------------------|-------|-----------|----------|-----|------------|-------------------|
| TARGETS | | | | | | | |
| 12674-11-2 | Aroclor-1016 | 3.7 | U | 3.7 | 3.7 | 19 | ug/kg |
| 11104-28-2 | Aroclor-1221 | 3.7 | U | 3.7 | 3.7 | 19 | ug/kg |
| 11141-16-5 | Aroclor-1232 | 3.7 | U | 3.7 | 3.7 | 19 | ug/kg |
| 53469-21-9 | Aroclor-1242 | 3.7 | U | 3.7 | 3.7 | 19 | ug/kg |
| 12672-29-6 | Aroclor-1248 | 3.7 | U | 3.7 | 3.7 | 19 | ug/kg |
| 11097-69-1 | Aroclor-1254 | 3.7 | U | 1.7 | 3.7 | 19 | ug/kg |
| 37324-23-5 | Aroclor-1262 | 3.7 | U | 3.7 | 3.7 | 19 | ug/kg |
| 11100-14-4 | Aroclor-1268 | 3.7 | U | 3.7 | 3.7 | 19 | ug/kg |
| 11096-82-5 | Aroclor-1260 | 3.7 | U | 3.7 | 3.7 | 19 | ug/kg |
| SURROGATES | | | | | | | |
| 877-09-8 | Tetrachloro-m-xylene | 16.9 | | 10 - 166 | | 85% | SPK: 20 |
| 2051-24-3 | Decachlorobiphenyl | 17.3 | | 60 - 125 | | 87% | SPK: 20 |

Comments:

U = Not Detected

LOO = Limit of Quantitation

MDL = Method Detection Limit

LOD = Limit of Detection

E = Value Exceeds Calibration Range

P = Indicates >25% difference for detected concentrations between the two GC columns

Q = indicates LCS control criteria did not meet requirements

M = MS/MSD acceptance criteria did not meet requirements DDC Project No.: SEQNS003/HWQ1195

J = Estimated Value

B = Analyte Found in Associated Method Blank

N = Presumptive Evidence of a Compound

* = Values outside of QC limits

D = Dilution

S = Indicates estimated value where valid five-point calibration was not performed prior to analyte detection in sample.

() = Laboratory InHouse Limit

HAZ. - 163 Version Date: May 16, 2022



Lab Sample ID:

I3269-16

Report of Analysis

Client: LiRo Engineers, Inc. Date Collected: 05/19/17

Project: Colfax St. Queens Phase II Date Received: 05/19/17

Client Sample ID: SB-06-COMP SDG No.: I3269

Analytical Method: SW8270 % Moisture: 11

Sample Wt/Vol: 30.08 Units: g Final Vol: 1000 uL

SOIL

Matrix:

Soil Aliquot Vol: uL Test: SVOC-PAH

Extraction Type: Decanted: N Level: LOW

Injection Volume : GPC Factor : 1.0 GPC Cleanup : N PH :

File ID/Qc Batch: Dilution: Prep Date Date Analyzed Prep Batch ID

BF095409.D 1 05/23/17 08:55 05/25/17 05:37 PB99196

| BF095409.D | I | 05/23/17 08 | , | 05/25/17 (| | PB99196 | |
|--------------|------------------------|-------------|-----------|------------|------|------------|-------------------|
| CAS Number | Parameter | Conc. | Qualifier | MDL | LOD | LOQ / CRQL | Units(Dry Weight) |
| TARGETS | | | | | | | |
| 91-20-3 | Naphthalene | 37.4 | U | 12.9 | 37.4 | 370 | ug/Kg |
| 208-96-8 | Acenaphthylene | 37.4 | U | 9.4 | 37.4 | 370 | ug/Kg |
| 83-32-9 | Acenaphthene | 37.4 | U | 10.5 | 37.4 | 370 | ug/Kg |
| 86-73-7 | Fluorene | 37.4 | U | 14.1 | 37.4 | 370 | ug/Kg |
| 85-01-8 | Phenanthrene | 230 | J | 10.1 | 37.4 | 370 | ug/Kg |
| 120-12-7 | Anthracene | 37.4 | U | 7.6 | 37.4 | 370 | ug/Kg |
| 206-44-0 | Fluoranthene | 510 | | 7.5 | 37.4 | 370 | ug/Kg |
| 129-00-0 | Pyrene | 450 | | 9 | 37.4 | 370 | ug/Kg |
| 56-55-3 | Benzo(a)anthracene | 270 | J | 17.8 | 37.4 | 370 | ug/Kg |
| 218-01-9 | Chrysene | 310 | J | 16.9 | 37.4 | 370 | ug/Kg |
| 205-99-2 | Benzo(b)fluoranthene | 390 | | 12.2 | 37.4 | 370 | ug/Kg |
| 207-08-9 | Benzo(k)fluoranthene | 150 | J | 17.6 | 37.4 | 370 | ug/Kg |
| 50-32-8 | Benzo(a)pyrene | 290 | J | 8.1 | 37.4 | 370 | ug/Kg |
| 193-39-5 | Indeno(1,2,3-cd)pyrene | 110 | J | 12.4 | 37.4 | 370 | ug/Kg |
| 53-70-3 | Dibenzo(a,h)anthracene | 37.4 | U | 10.8 | 37.4 | 370 | ug/Kg |
| 191-24-2 | Benzo(g,h,i)perylene | 180 | J | 15.1 | 37.4 | 370 | ug/Kg |
| SURROGATES | | | | | | | |
| 4165-60-0 | Nitrobenzene-d5 | 70.3 | | 31 - 132 | | 70% | SPK: 100 |
| 321-60-8 | 2-Fluorobiphenyl | 80.6 | | 39 - 123 | | 81% | SPK: 100 |
| 1718-51-0 | Terphenyl-d14 | 58.9 | | 37 - 115 | | 59% | SPK: 100 |
| INTERNAL STA | NDARDS | | | | | | |
| 3855-82-1 | 1,4-Dichlorobenzene-d4 | 85080 | 7.75 | | | | |
| 1146-65-2 | Naphthalene-d8 | 303853 | 9.77 | | | | |
| 15067-26-2 | Acenaphthene-d10 | 120001 | 12.61 | | | | |
| 1517-22-2 | Phenanthrene-d10 | 207659 | 15.01 | | | | |
| 1719-03-5 | Chrysene-d12 | 196490 | 18.68 | | | | |
| 1520-96-3 | Perylene-d12 | 124479 | 20.36 | | | | |



Project:

Report of Analysis

Date Collected:

Date Received:

SDG No.:

% Moisture:

Final Vol:

Test:

Matrix:

05/19/17

05/19/17

I3269

SOIL

1000

SVOC-PAH

uL

11

Client: LiRo Engineers, Inc.

Colfax St. Queens Phase II

Client Sample ID: SB-06-COMP

Lab Sample ID: I3269-16

Analytical Method: SW8270

Sample Wt/Vol: 30.08 Units: g

Soil Aliquot Vol: uL

Extraction Type: Decanted: N Level: LOW

Injection Volume: GPC Factor: 1.0 GPC Cleanup: N PH:

File ID/Qc Batch: Dilution: Prep Date Date Analyzed Prep Batch ID

BF095409.D 1 05/23/17 08:55 05/25/17 05:37 PB99196

CAS Number Parameter Conc. Qualifier MDL LOD LOQ/CRQL Units

U = Not Detected

LOQ = Limit of Quantitation

MDL = Method Detection Limit

LOD = Limit of Detection

E = Value Exceeds Calibration Range

Q = indicates LCS control criteria did not meet requirements

M = MS/MSD acceptance criteria did not meet requirements DDC Project No.: SEQNS003/HWQ1195

J = Estimated Value

B = Analyte Found in Associated Method Blank

N = Presumptive Evidence of a Compound

* = Values outside of QC limits

D = Dilution

() = Laboratory InHouse Limit

HAZ. - 165 Version Date: May 16, 2022

Soil Aliquot Vol:

284 Sheffield Street, Mountainside, NJ 07092 Phone: 908 789 8900 Fax: 908 789 8922

Report of Analysis

Client: LiRo Engineers, Inc. Date Collected: 05/19/17 Project: Colfax St. Queens Phase II Date Received: 05/19/17 Client Sample ID: SB-12-11.5-12.0 SDG No.: I3269 Matrix: SOIL Lab Sample ID: I3269-17 Analytical Method: SW8260 % Moisture: 2.6 Sample Wt/Vol: 4.97 Units: g Final Vol: 5000 uL

Test:

VOCMS Group1

GC Column: RTX-VMS ID: 0.18 Level: LOW

uL

File ID/Qc Batch: Dilution: Prep Date Date Analyzed Prep Batch ID VF052731.D 1 05/23/17 21:15 VF052317

| CAS Number | Parameter | Conc. | Qualifier | MDL | LOD | LOQ / CRQL | Units(Dry Weight) |
|------------|--------------------------------|-------|-----------|------|------|------------|-------------------|
| TARGETS | | | | | | | |
| 75-71-8 | Dichlorodifluoromethane | 0.52 | U | 0.52 | 0.52 | 5.2 | ug/Kg |
| 74-87-3 | Chloromethane | 0.52 | U | 0.52 | 0.52 | 5.2 | ug/Kg |
| 75-01-4 | Vinyl Chloride | 0.52 | U | 0.52 | 0.52 | 5.2 | ug/Kg |
| 74-83-9 | Bromomethane | 1 | U | 1 | 1 | 5.2 | ug/Kg |
| 75-00-3 | Chloroethane | 0.52 | U | 0.52 | 0.52 | 5.2 | ug/Kg |
| 75-69-4 | Trichlorofluoromethane | 0.52 | U | 0.52 | 0.52 | 5.2 | ug/Kg |
| 76-13-1 | 1,1,2-Trichlorotrifluoroethane | 0.52 | U | 0.52 | 0.52 | 5.2 | ug/Kg |
| 75-65-0 | Tert butyl alcohol | 25.8 | U | 7.7 | 25.8 | 25.8 | ug/Kg |
| 75-35-4 | 1,1-Dichloroethene | 0.52 | U | 0.52 | 0.52 | 5.2 | ug/Kg |
| 67-64-1 | Acetone | 2.6 | U | 2.6 | 2.6 | 25.8 | ug/Kg |
| 75-15-0 | Carbon Disulfide | 0.52 | U | 0.52 | 0.52 | 5.2 | ug/Kg |
| 1634-04-4 | Methyl tert-butyl Ether | 0.52 | U | 0.52 | 0.52 | 5.2 | ug/Kg |
| 79-20-9 | Methyl Acetate | 1 | U | 1 | 1 | 5.2 | ug/Kg |
| 75-09-2 | Methylene Chloride | 0.52 | U | 0.52 | 0.52 | 5.2 | ug/Kg |
| 156-60-5 | trans-1,2-Dichloroethene | 0.52 | U | 0.52 | 0.52 | 5.2 | ug/Kg |
| 75-34-3 | 1,1-Dichloroethane | 0.52 | U | 0.52 | 0.52 | 5.2 | ug/Kg |
| 110-82-7 | Cyclohexane | 0.52 | U | 0.52 | 0.52 | 5.2 | ug/Kg |
| 78-93-3 | 2-Butanone | 7.7 | U | 3.2 | 7.7 | 25.8 | ug/Kg |
| 56-23-5 | Carbon Tetrachloride | 0.52 | U | 0.52 | 0.52 | 5.2 | ug/Kg |
| 156-59-2 | cis-1,2-Dichloroethene | 0.52 | U | 0.52 | 0.52 | 5.2 | ug/Kg |
| 74-97-5 | Bromochloromethane | 0.52 | U | 0.52 | 0.52 | 5.2 | ug/Kg |
| 67-66-3 | Chloroform | 0.52 | U | 0.52 | 0.52 | 5.2 | ug/Kg |
| 71-55-6 | 1,1,1-Trichloroethane | 0.52 | U | 0.52 | 0.52 | 5.2 | ug/Kg |
| 108-87-2 | Methylcyclohexane | 0.52 | U | 0.52 | 0.52 | 5.2 | ug/Kg |
| 71-43-2 | Benzene | 0.52 | U | 0.39 | 0.52 | 5.2 | ug/Kg |
| 107-06-2 | 1,2-Dichloroethane | 0.52 | U | 0.52 | 0.52 | 5.2 | ug/Kg |
| 79-01-6 | Trichloroethene | 0.52 | U | 0.52 | 0.52 | 5.2 | ug/Kg |
| 78-87-5 | 1,2-Dichloropropane | 0.52 | U | 0.27 | 0.52 | 5.2 | ug/Kg |
| 75-27-4 | Bromodichloromethane | 0.52 | U | 0.52 | 0.52 | 5.2 | ug/Kg |
| 108-10-1 | 4-Methyl-2-Pentanone | 2.6 | U | 2.6 | 2.6 | 25.8 | ug/Kg |
| 108-88-3 | Toluene | 0.52 | U | 0.52 | 0.52 | 5.2 | ug/Kg |
| 10061-02-6 | t-1,3-Dichloropropene | 0.52 | U | 0.52 | 0.52 | 5.2 | ug/Kg |

DDC Project No.: SEQNS003/HWQ1195 HAZ. - 166 Version Date: May 16, 2022

Report of Analysis

Client:LiRo Engineers, Inc.Date Collected:05/19/17Project:Colfax St. Queens Phase IIDate Received:05/19/17

Client Sample ID: SB-12-11.5-12.0 SDG No.: I3269

Lab Sample ID: 13269-17 Matrix: SOIL

Analytical Method: SW8260 % Moisture: 2.6

Sample Wt/Vol: 4.97 Units: g Final Vol: 5000 uL

Soil Aliquot Vol: uL Test: VOCMS Group1

GC Column: RTX-VMS ID: 0.18 Level: LOW

File ID/Qc Batch: Dilution: Prep Date Date Analyzed Prep Batch ID
VF052731.D 1 05/23/17 21:15 VF052317

| CAS Number | Parameter | Conc. | Qualifier | MDL | LOD | LOQ / CRQL | Units(Dry Weight) |
|--------------|-----------------------------|--------|-----------|----------|------|------------|-------------------|
| 10061-01-5 | cis-1,3-Dichloropropene | 0.52 | U | 0.52 | 0.52 | 5.2 | ug/Kg |
| 79-00-5 | 1,1,2-Trichloroethane | 1 | U | 0.93 | 1 | 5.2 | ug/Kg |
| 591-78-6 | 2-Hexanone | 2.6 | U | 2.6 | 2.6 | 25.8 | ug/Kg |
| 124-48-1 | Dibromochloromethane | 0.52 | U | 0.52 | 0.52 | 5.2 | ug/Kg |
| 106-93-4 | 1,2-Dibromoethane | 0.52 | U | 0.52 | 0.52 | 5.2 | ug/Kg |
| 127-18-4 | Tetrachloroethene | 0.52 | U | 0.52 | 0.52 | 5.2 | ug/Kg |
| 108-90-7 | Chlorobenzene | 0.52 | U | 0.52 | 0.52 | 5.2 | ug/Kg |
| 100-41-4 | Ethyl Benzene | 0.52 | U | 0.52 | 0.52 | 5.2 | ug/Kg |
| 179601-23-1 | m/p-Xylenes | 1 | U | 0.74 | 1 | 10.3 | ug/Kg |
| 95-47-6 | o-Xylene | 0.52 | U | 0.52 | 0.52 | 5.2 | ug/Kg |
| 100-42-5 | Styrene | 0.52 | U | 0.46 | 0.52 | 5.2 | ug/Kg |
| 75-25-2 | Bromoform | 1.5 | U | 0.76 | 1.5 | 5.2 | ug/Kg |
| 98-82-8 | Isopropylbenzene | 0.52 | U | 0.5 | 0.52 | 5.2 | ug/Kg |
| 79-34-5 | 1,1,2,2-Tetrachloroethane | 0.52 | U | 0.48 | 0.52 | 5.2 | ug/Kg |
| 541-73-1 | 1,3-Dichlorobenzene | 0.52 | U | 0.38 | 0.52 | 5.2 | ug/Kg |
| 106-46-7 | 1,4-Dichlorobenzene | 0.52 | U | 0.42 | 0.52 | 5.2 | ug/Kg |
| 95-50-1 | 1,2-Dichlorobenzene | 0.52 | U | 0.52 | 0.52 | 5.2 | ug/Kg |
| 96-12-8 | 1,2-Dibromo-3-Chloropropane | 5.2 | U | 0.9 | 5.2 | 5.2 | ug/Kg |
| 120-82-1 | 1,2,4-Trichlorobenzene | 0.52 | U | 0.52 | 0.52 | 5.2 | ug/Kg |
| 87-61-6 | 1,2,3-Trichlorobenzene | 1 | U | 0.52 | 1 | 5.2 | ug/Kg |
| SURROGATES | | | | | | | |
| 17060-07-0 | 1,2-Dichloroethane-d4 | 38.6 | | 56 - 120 | | 77% | SPK: 50 |
| 1868-53-7 | Dibromofluoromethane | 40.9 | | 57 - 135 | | 82% | SPK: 50 |
| 2037-26-5 | Toluene-d8 | 38 | | 67 - 123 | | 76% | SPK: 50 |
| 460-00-4 | 4-Bromofluorobenzene | 37.5 | | 33 - 141 | | 75% | SPK: 50 |
| INTERNAL STA | | | | | | | |
| 363-72-4 | Pentafluorobenzene | 472050 | 4.83 | | | | |
| 540-36-3 | 1,4-Difluorobenzene | 887958 | 5.55 | | | | |
| 3114-55-4 | Chlorobenzene-d5 | 781414 | 9.71 | | | | |
| 3855-82-1 | 1,4-Dichlorobenzene-d4 | 346309 | 12.5 | | | | |



Report of Analysis

Date Collected:

Date Received:

SDG No.:

% Moisture:

Final Vol:

Test:

Level:

Matrix:

05/19/17

05/19/17

I3269

SOIL

2.6

5000

LOW

VOCMS Group1

uL

Client: LiRo Engineers, Inc.

Project: Colfax St. Queens Phase II

Client Sample ID: SB-12-11.5-12.0

Lab Sample ID: I3269-17

Analytical Method: SW8260

Sample Wt/Vol: 4.97 Units: g

Soil Aliquot Vol: uL

GC Column: RTX-VMS ID: 0.18

File ID/Qc Batch: Dilution: Prep Date Date Analyzed Prep Batch ID

VF052731.D 1 05/23/17 21:15 VF052317

CAS Number Parameter Conc. Qualifier MDL LOD LOQ/CRQL Units

U = Not Detected

LOQ = Limit of Quantitation

MDL = Method Detection Limit

LOD = Limit of Detection

E = Value Exceeds Calibration Range

Q = indicates LCS control criteria did not meet requirements

M = MS/MSD acceptance criteria did not meet requirements

J = Estimated Value

B = Analyte Found in Associated Method Blank

N = Presumptive Evidence of a Compound

* = Values outside of QC limits

D = Dilution

() = Laboratory InHouse Limit

DDC Project No.: SEQNS003/HWQ1195 HAZ. - 168 Version Date: May 16, 2022



Report of Analysis

Client: LiRo Engineers, Inc. Date Collected: 05/19/17

Project: Colfax St. Queens Phase II Date Received: 05/19/17

Client Sample ID: SB-12-COMP SDG No.: I3269

Lab Sample ID: I3269-18 Matrix: SOIL

Analytical Method: 8015B DRO % Moisture: 4.7 Decanted:

Sample Wt/Vol: 30.03 Units: g Final Vol: 1 mL

Soil Aliquot Vol: uL Test: Diesel Range Organics

Extraction Type: Injection Volume :

GPC Factor: PH:

File ID/Qc Batch: Dilution: Prep Date Date Analyzed Prep Batch ID

FD014824.D 1 05/22/17 08:00 05/24/17 10:41 PB99174

| | CAS Number | Parameter | Conc. | Qualifier | MDL | LOD LOQ | / CRQL | Units(Dry Weight) |
|---|--------------------------|-----------------|-------|-----------|----------|---------|--------|-------------------|
| - | TARGETS
DRO | DRO | 6115 | | 874 | 875 | 1750 | ug/kg |
| | SURROGATES
16416-32-3 | Tetracosane-d50 | 18.9 | | 37 - 130 | | 94% | SPK: 20 |

Comments:

U = Not Detected

LOQ = Limit of Quantitation

MDL = Method Detection Limit

LOD = Limit of Detection

E = Value Exceeds Calibration Range

P = Indicates >25% difference for detected concentrations between the two GC columns

Q = indicates LCS control criteria did not meet requirements

M = MS/MSD acceptance criteria did not meet requirements DDC Project No.: SEQNS003/HWQ1195 J = Estimated Value

B = Analyte Found in Associated Method Blank

N = Presumptive Evidence of a Compound

* = Values outside of QC limits

D = Dilution

S = Indicates estimated value where valid five-point calibration was not performed prior to analyte detection in sample.

() = Laboratory InHouse Limit

HAZ. - 169 Version Date: May 16, 2022



Report of Analysis

Client: Date Collected: LiRo Engineers, Inc. 05/19/17 10:20 Project: Colfax St. Queens Phase II Date Received: 05/19/17 SDG No.: Client Sample ID: SB-12-COMP I3269 Lab Sample ID: I3269-18 Matrix: **SOIL** % Solid: 95.3

| Parameter | Conc. | Qua. | DF M | DL LOD | LOQ / CRQL | Units | Prep Date | Date Ana. | Ana Met. |
|--------------|-------|------|------|--------|------------|----------|-----------|----------------|----------|
| Paint Filter | 1 | U | 1 1 | 1 | 1 | ml/100gm | | 05/24/17 17:38 | 9095A |

Comments:

U = Not Detected

LOQ = Limit of Quantitation

MDL = Method Detection Limit

LOD = Limit of Detection

D = Dilution

Q = indicates LCS control criteria did not meet requirements

H = Sample Analysis Out Of Hold Time DDC Project No.: SEQNS003/HWQ1195 J = Estimated Value

B = Analyte Found in Associated Method Blank

* = indicates the duplicate analysis is not within control limits.

E = Indicates the reported value is estimated because of the presence of interference.

OR = Over Range

N =Spiked sample recovery not within control limits

HAZ. - 170 Version Date: May 16, 2022



Report of Analysis

Client: Date Collected: LiRo Engineers, Inc. 05/19/17 Project: Colfax St. Queens Phase II Date Received: 05/19/17 SDG No.: Client Sample ID: SB-12-COMP I3269 Lab Sample ID: I3269-18 **SOIL** Matrix: Analytical Method: SW8082A % Moisture: 4.7 Decanted: Sample Wt/Vol: 30.11 Units: Final Vol: 10000 иL PCB Soil Aliquot Vol: иL Test: Extraction Type: Injection Volume:

GPC Factor: 1.0 PH:

 File ID/Qc Batch:
 Dilution:
 Prep Date
 Date Analyzed
 Prep Batch ID

 PO034875.D
 1
 05/23/17 08:09
 05/24/17 01:09
 PB99194

| CAS Number | Parameter | Conc. | Qualifier | MDL | LOD | LOQ / CRQL | Units(Dry Weight) |
|------------|----------------------|-------|-----------|----------|-----|------------|-------------------|
| TARGETS | | | | | | | |
| 12674-11-2 | Aroclor-1016 | 3.5 | U | 3.5 | 3.5 | 17.8 | ug/kg |
| 11104-28-2 | Aroclor-1221 | 3.5 | U | 3.5 | 3.5 | 17.8 | ug/kg |
| 11141-16-5 | Aroclor-1232 | 3.5 | U | 3.5 | 3.5 | 17.8 | ug/kg |
| 53469-21-9 | Aroclor-1242 | 3.5 | U | 3.5 | 3.5 | 17.8 | ug/kg |
| 12672-29-6 | Aroclor-1248 | 3.5 | U | 3.5 | 3.5 | 17.8 | ug/kg |
| 11097-69-1 | Aroclor-1254 | 3.5 | U | 1.6 | 3.5 | 17.8 | ug/kg |
| 37324-23-5 | Aroclor-1262 | 3.5 | U | 3.5 | 3.5 | 17.8 | ug/kg |
| 11100-14-4 | Aroclor-1268 | 3.5 | U | 3.5 | 3.5 | 17.8 | ug/kg |
| 11096-82-5 | Aroclor-1260 | 3.5 | U | 3.5 | 3.5 | 17.8 | ug/kg |
| SURROGATES | | | | | | | |
| 877-09-8 | Tetrachloro-m-xylene | 18.3 | | 10 - 166 | | 92% | SPK: 20 |
| 2051-24-3 | Decachlorobiphenyl | 20.3 | | 60 - 125 | | 101% | SPK: 20 |

Comments:

U = Not Detected

LOO = Limit of Quantitation

MDL = Method Detection Limit

LOD = Limit of Detection

E = Value Exceeds Calibration Range

P = Indicates >25% difference for detected concentrations between the two GC columns

Q = indicates LCS control criteria did not meet requirements

M = MS/MSD acceptance criteria did not meet requirements DDC Project No.: SEQNS003/HWQ1195

- J = Estimated Value
- B = Analyte Found in Associated Method Blank
- N = Presumptive Evidence of a Compound
- * = Values outside of QC limits
- D = Dilution

S = Indicates estimated value where valid five-point calibration was not performed prior to analyte detection in sample.

() = Laboratory InHouse Limit

HAZ. - 171 Version Date: May 16, 2022



Report of Analysis

Client: LiRo Engineers, Inc. Date Collected: 05/19/17

Project: Colfax St. Queens Phase II Date Received: 05/19/17

Client Sample ID: SB-12-COMP SDG No.: I3269

Lab Sample ID: I3269-18 Matrix: SOIL

Analytical Method: SW8270 % Moisture: 4.7

Sample Wt/Vol: 30.05 Units: g Final Vol: 1000 uL

Soil Aliquot Vol: uL Test: SVOC-PAH

Extraction Type: Decanted: N Level: LOW

Injection Volume: GPC Factor: 1.0 GPC Cleanup: N PH:

File ID/Qc Batch: Dilution: Prep Date Date Analyzed Prep Batch ID

BF095380.D 1 05/23/17 08:55 05/24/17 09:06 PB99196

| BF095380.D | 1 | 05/23/17 08 | 5:55 | 05/24/1/ (| 19:06 | PB99196 | |
|--------------|------------------------|-------------|-----------|------------|-------|------------|-------------------|
| CAS Number | Parameter | Conc. | Qualifier | MDL | LOD | LOQ / CRQL | Units(Dry Weight) |
| TARGETS | | | | | | | |
| 91-20-3 | Naphthalene | 34.9 | U | 12 | 34.9 | 350 | ug/Kg |
| 208-96-8 | Acenaphthylene | 34.9 | U | 8.8 | 34.9 | 350 | ug/Kg |
| 83-32-9 | Acenaphthene | 34.9 | U | 9.8 | 34.9 | 350 | ug/Kg |
| 86-73-7 | Fluorene | 34.9 | U | 13.2 | 34.9 | 350 | ug/Kg |
| 85-01-8 | Phenanthrene | 34.9 | U | 9.4 | 34.9 | 350 | ug/Kg |
| 120-12-7 | Anthracene | 34.9 | U | 7.1 | 34.9 | 350 | ug/Kg |
| 206-44-0 | Fluoranthene | 34.9 | U | 7 | 34.9 | 350 | ug/Kg |
| 129-00-0 | Pyrene | 34.9 | U | 8.4 | 34.9 | 350 | ug/Kg |
| 56-55-3 | Benzo(a)anthracene | 34.9 | U | 16.7 | 34.9 | 350 | ug/Kg |
| 218-01-9 | Chrysene | 34.9 | U | 15.8 | 34.9 | 350 | ug/Kg |
| 205-99-2 | Benzo(b)fluoranthene | 34.9 | U | 11.4 | 34.9 | 350 | ug/Kg |
| 207-08-9 | Benzo(k)fluoranthene | 34.9 | U | 16.4 | 34.9 | 350 | ug/Kg |
| 50-32-8 | Benzo(a)pyrene | 34.9 | U | 7.5 | 34.9 | 350 | ug/Kg |
| 193-39-5 | Indeno(1,2,3-cd)pyrene | 34.9 | U | 11.6 | 34.9 | 350 | ug/Kg |
| 53-70-3 | Dibenzo(a,h)anthracene | 34.9 | U | 10.1 | 34.9 | 350 | ug/Kg |
| 191-24-2 | Benzo(g,h,i)perylene | 34.9 | U | 14.1 | 34.9 | 350 | ug/Kg |
| SURROGATES | | | | | | | |
| 4165-60-0 | Nitrobenzene-d5 | 77.3 | | 31 - 132 | | 77% | SPK: 100 |
| 321-60-8 | 2-Fluorobiphenyl | 83.3 | | 39 - 123 | | 83% | SPK: 100 |
| 1718-51-0 | Terphenyl-d14 | 84 | | 37 - 115 | | 84% | SPK: 100 |
| INTERNAL STA | ANDARDS | | | | | | |
| 3855-82-1 | 1,4-Dichlorobenzene-d4 | 100050 | 7.75 | | | | |
| 1146-65-2 | Naphthalene-d8 | 411381 | 9.78 | | | | |
| 15067-26-2 | Acenaphthene-d10 | 187203 | 12.61 | | | | |
| 1517-22-2 | Phenanthrene-d10 | 290519 | 15.02 | | | | |
| 1719-03-5 | Chrysene-d12 | 173366 | 18.69 | | | | |
| 1520-96-3 | Perylene-d12 | 173659 | 20.37 | | | | |
| | | | | | | | |



Report of Analysis

Client: LiRo Engineers, Inc.

Date Collected: 05/19/17

Project: Colfax St. Queens Phase II Date Received: 05/19/17

Client Sample ID: SB-12-COMP SDG No.:

Lab Sample ID:

I3269-18

Matrix:

I3269

Analytical Method:

SOIL 4.7

1000

Sample Wt/Vol:

SW8270

30.05

% Moisture: Final Vol:

uL

Soil Aliquot Vol:

Units: g uL

Test:

SVOC-PAH

Extraction Type:

Ν

Level:

LOW

Injection Volume:

GPC Factor:

Decanted:

1.0

GPC Cleanup:

Ν

PH:

File ID/Qc Batch:

Dilution:

Prep Date

Date Analyzed 05/24/17 09:06 Prep Batch ID

BF095380.D

1

05/23/17 08:55

PB99196

CAS Number

Parameter

Conc.

Qualifier

MDL

LOD

LOQ / CRQL

Units

U = Not Detected

LOQ = Limit of Quantitation

MDL = Method Detection Limit

LOD = Limit of Detection

E = Value Exceeds Calibration Range

Q = indicates LCS control criteria did not meet requirements

M = MS/MSD acceptance criteria did not meet requirements DDC Project No.: SEQNS003/HWQ1195

J = Estimated Value

B = Analyte Found in Associated Method Blank

N = Presumptive Evidence of a Compound

* = Values outside of QC limits

D = Dilution

() = Laboratory InHouse Limit

HAZ. - 173 Version Date: May 16, 2022 Soil Aliquot Vol:

284 Sheffield Street, Mountainside, NJ 07092 Phone: 908 789 8900 Fax: 908 789 8922

Report of Analysis

Client: LiRo Engineers, Inc. Date Collected: 05/19/17 Project: Colfax St. Queens Phase II Date Received: 05/19/17 Client Sample ID: SB-14-12.5-13.0 SDG No.: I3269 Lab Sample ID: Matrix: SOIL I3269-19 Analytical Method: SW8260 % Moisture: 3.5 Sample Wt/Vol: 5.01 Units: g Final Vol: 5000 uL

Test:

VOCMS Group1

GC Column: RTX-VMS ID: 0.18 Level: LOW

uL

File ID/Qc Batch: Dilution: Prep Date Date Analyzed Prep Batch ID
VF052732.D 1 05/23/17 21:44 VF052317

| CAS Number | Parameter | Conc. | Qualifier | MDL | LOD | LOQ / CRQL | Units(Dry Weight) |
|------------|--------------------------------|-------|-----------|------|------|------------|-------------------|
| TARGETS | | | | | | | |
| 75-71-8 | Dichlorodifluoromethane | 0.52 | U | 0.52 | 0.52 | 5.2 | ug/Kg |
| 74-87-3 | Chloromethane | 0.52 | U | 0.52 | 0.52 | 5.2 | ug/Kg |
| 75-01-4 | Vinyl Chloride | 0.52 | U | 0.52 | 0.52 | 5.2 | ug/Kg |
| 74-83-9 | Bromomethane | 1 | U | 1 | 1 | 5.2 | ug/Kg |
| 75-00-3 | Chloroethane | 0.52 | U | 0.52 | 0.52 | 5.2 | ug/Kg |
| 75-69-4 | Trichlorofluoromethane | 0.52 | U | 0.52 | 0.52 | 5.2 | ug/Kg |
| 76-13-1 | 1,1,2-Trichlorotrifluoroethane | 0.52 | U | 0.52 | 0.52 | 5.2 | ug/Kg |
| 75-65-0 | Tert butyl alcohol | 25.9 | U | 7.7 | 25.9 | 25.9 | ug/Kg |
| 75-35-4 | 1,1-Dichloroethene | 0.52 | U | 0.52 | 0.52 | 5.2 | ug/Kg |
| 67-64-1 | Acetone | 2.6 | U | 2.6 | 2.6 | 25.9 | ug/Kg |
| 75-15-0 | Carbon Disulfide | 0.52 | U | 0.52 | 0.52 | 5.2 | ug/Kg |
| 1634-04-4 | Methyl tert-butyl Ether | 0.52 | U | 0.52 | 0.52 | 5.2 | ug/Kg |
| 79-20-9 | Methyl Acetate | 1 | U | 1 | 1 | 5.2 | ug/Kg |
| 75-09-2 | Methylene Chloride | 0.52 | U | 0.52 | 0.52 | 5.2 | ug/Kg |
| 156-60-5 | trans-1,2-Dichloroethene | 0.52 | U | 0.52 | 0.52 | 5.2 | ug/Kg |
| 75-34-3 | 1,1-Dichloroethane | 0.52 | U | 0.52 | 0.52 | 5.2 | ug/Kg |
| 110-82-7 | Cyclohexane | 0.52 | U | 0.52 | 0.52 | 5.2 | ug/Kg |
| 78-93-3 | 2-Butanone | 7.8 | U | 3.2 | 7.8 | 25.9 | ug/Kg |
| 56-23-5 | Carbon Tetrachloride | 0.52 | U | 0.52 | 0.52 | 5.2 | ug/Kg |
| 156-59-2 | cis-1,2-Dichloroethene | 0.52 | U | 0.52 | 0.52 | 5.2 | ug/Kg |
| 74-97-5 | Bromochloromethane | 0.52 | U | 0.52 | 0.52 | 5.2 | ug/Kg |
| 67-66-3 | Chloroform | 0.52 | U | 0.52 | 0.52 | 5.2 | ug/Kg |
| 71-55-6 | 1,1,1-Trichloroethane | 0.52 | U | 0.52 | 0.52 | 5.2 | ug/Kg |
| 108-87-2 | Methylcyclohexane | 0.52 | U | 0.52 | 0.52 | 5.2 | ug/Kg |
| 71-43-2 | Benzene | 0.52 | U | 0.39 | 0.52 | 5.2 | ug/Kg |
| 107-06-2 | 1,2-Dichloroethane | 0.52 | U | 0.52 | 0.52 | 5.2 | ug/Kg |
| 79-01-6 | Trichloroethene | 0.52 | U | 0.52 | 0.52 | 5.2 | ug/Kg |
| 78-87-5 | 1,2-Dichloropropane | 0.52 | U | 0.27 | 0.52 | 5.2 | ug/Kg |
| 75-27-4 | Bromodichloromethane | 0.52 | U | 0.52 | 0.52 | 5.2 | ug/Kg |
| 108-10-1 | 4-Methyl-2-Pentanone | 2.6 | U | 2.6 | 2.6 | 25.9 | ug/Kg |
| 108-88-3 | Toluene | 0.52 | U | 0.52 | 0.52 | 5.2 | ug/Kg |
| 10061-02-6 | t-1,3-Dichloropropene | 0.52 | U | 0.52 | 0.52 | 5.2 | ug/Kg |

DDC Project No.: SEQNS003/HWQ1195 HAZ. - 174 Version Date: May 16, 2022

SW8260

284 Sheffield Street, Mountainside, NJ 07092 Phone: 908 789 8900 Fax: 908 789 8922

Report of Analysis

Client: LiRo Engineers, Inc. Date Collected: 05/19/17 Project: Colfax St. Queens Phase II Date Received: 05/19/17

Client Sample ID: SB-14-12.5-13.0 SDG No.: I3269 Lab Sample ID: Matrix: SOIL I3269-19

Analytical Method: Sample Wt/Vol: 5.01 Units: g Final Vol: 5000

Soil Aliquot Vol: uL Test: VOCMS Group1

% Moisture:

3.5

uL

ID: 0.18 GC Column: Level: LOW RTX-VMS

File ID/Qc Batch: Dilution: Prep Batch ID Prep Date Date Analyzed VF052732.D 1 05/23/17 21:44 VF052317

| CAS Number | Parameter | Conc. | Qualifier | MDL | LOD | LOQ / CRQL | Units(Dry Weight) |
|--------------|-----------------------------|--------|-----------|----------|------|------------|-------------------|
| 10061-01-5 | cis-1,3-Dichloropropene | 0.52 | U | 0.52 | 0.52 | 5.2 | ug/Kg |
| 79-00-5 | 1,1,2-Trichloroethane | 1 | U | 0.93 | 1 | 5.2 | ug/Kg |
| 591-78-6 | 2-Hexanone | 2.6 | U | 2.6 | 2.6 | 25.9 | ug/Kg |
| 124-48-1 | Dibromochloromethane | 0.52 | U | 0.52 | 0.52 | 5.2 | ug/Kg |
| 106-93-4 | 1,2-Dibromoethane | 0.52 | U | 0.52 | 0.52 | 5.2 | ug/Kg |
| 127-18-4 | Tetrachloroethene | 0.52 | U | 0.52 | 0.52 | 5.2 | ug/Kg |
| 108-90-7 | Chlorobenzene | 0.52 | U | 0.52 | 0.52 | 5.2 | ug/Kg |
| 100-41-4 | Ethyl Benzene | 0.52 | U | 0.52 | 0.52 | 5.2 | ug/Kg |
| 179601-23-1 | m/p-Xylenes | 1 | U | 0.74 | 1 | 10.3 | ug/Kg |
| 95-47-6 | o-Xylene | 0.52 | U | 0.52 | 0.52 | 5.2 | ug/Kg |
| 100-42-5 | Styrene | 0.52 | U | 0.47 | 0.52 | 5.2 | ug/Kg |
| 75-25-2 | Bromoform | 1.6 | U | 0.77 | 1.6 | 5.2 | ug/Kg |
| 98-82-8 | Isopropylbenzene | 0.52 | U | 0.5 | 0.52 | 5.2 | ug/Kg |
| 79-34-5 | 1,1,2,2-Tetrachloroethane | 0.52 | U | 0.48 | 0.52 | 5.2 | ug/Kg |
| 541-73-1 | 1,3-Dichlorobenzene | 0.52 | U | 0.38 | 0.52 | 5.2 | ug/Kg |
| 106-46-7 | 1,4-Dichlorobenzene | 0.52 | U | 0.42 | 0.52 | 5.2 | ug/Kg |
| 95-50-1 | 1,2-Dichlorobenzene | 0.52 | U | 0.52 | 0.52 | 5.2 | ug/Kg |
| 96-12-8 | 1,2-Dibromo-3-Chloropropane | 5.2 | U | 0.9 | 5.2 | 5.2 | ug/Kg |
| 120-82-1 | 1,2,4-Trichlorobenzene | 0.52 | U | 0.52 | 0.52 | 5.2 | ug/Kg |
| 87-61-6 | 1,2,3-Trichlorobenzene | 1 | U | 0.52 | 1 | 5.2 | ug/Kg |
| SURROGATES | | | | | | | |
| 17060-07-0 | 1,2-Dichloroethane-d4 | 39.4 | | 56 - 120 | | 79% | SPK: 50 |
| 1868-53-7 | Dibromofluoromethane | 42 | | 57 - 135 | | 84% | SPK: 50 |
| 2037-26-5 | Toluene-d8 | 39.2 | | 67 - 123 | | 78% | SPK: 50 |
| 460-00-4 | 4-Bromofluorobenzene | 35.9 | | 33 - 141 | | 72% | SPK: 50 |
| INTERNAL STA | | | | | | | |
| 363-72-4 | Pentafluorobenzene | 397317 | 4.83 | | | | |
| 540-36-3 | 1,4-Difluorobenzene | 761610 | 5.56 | | | | |
| 3114-55-4 | Chlorobenzene-d5 | 634744 | 9.72 | | | | |
| 3855-82-1 | 1,4-Dichlorobenzene-d4 | 281327 | 12.5 | | | | |



Report of Analysis

Client: LiRo Engineers, Inc.

Project: Colfax St. Queens Phase II

Client Sample ID: SB-14-12.5-13.0

Lab Sample ID: I3269-19

Analytical Method: SW8260

Sample Wt/Vol: 5.01 Units: g

Soil Aliquot Vol: uL

GC Column: RTX-VMS ID: 0.18

Date Collected:

05/19/17

SOIL

LOW

00/19/1

Date Received: 05/19/17

SDG No.: I3269

Matrix:

Level:

% Moisture: 3.5

Final Vol: 5000

uL

Test: VOCMS Group1

File ID/Qc Batch: Dilution: Prep Date Date Analyzed Prep Batch ID

VF052732.D 1 05/23/17 21:44 VF052317

CAS Number Parameter Conc. Qualifier MDL LOD LOQ/CRQL Units

U = Not Detected

LOQ = Limit of Quantitation

MDL = Method Detection Limit

LOD = Limit of Detection

E = Value Exceeds Calibration Range

Q = indicates LCS control criteria did not meet requirements

M = MS/MSD acceptance criteria did not meet requirements

J = Estimated Value

B = Analyte Found in Associated Method Blank

N = Presumptive Evidence of a Compound

* = Values outside of QC limits

D = Dilution

() = Laboratory InHouse Limit

DDC Project No.: SEQNS003/HWQ1195 HAZ. - 176 Version Date: May 16, 2022



Report of Analysis

Client: LiRo Engineers, Inc. Date Collected: 05/19/17

Project: Colfax St. Queens Phase II Date Received: 05/19/17

Client Sample ID: SB-14-COMP SDG No.: I3269

Lab Sample ID: 13269-20 Matrix: SOIL

Analytical Method: 8015B DRO % Moisture: 4.4 Decanted:

Sample Wt/Vol: 30.06 Units: g Final Vol: 1 mL

Soil Aliquot Vol: uL Test: Diesel Range Organics

Extraction Type: Injection Volume :

GPC Factor: PH:

File ID/Qc Batch: Dilution: Prep Date Date Analyzed Prep Batch ID

FD014825.D 1 05/22/17 08:00 05/24/17 11:17 PB99174

| CAS Number | Parameter | Conc. | Qualifier | MDL | LOD LOQ/ | CRQL | Units(Dry Weight) |
|--------------------------|-----------------|-------|-----------|----------|----------|------|-------------------|
| TARGETS
DRO | DRO | 4976 | | 870 | 870 | 1740 | ug/kg |
| SURROGATES
16416-32-3 | Tetracosane-d50 | 17.3 | | 37 - 130 | | 87% | SPK: 20 |

Comments:

U = Not Detected

LOO = Limit of Quantitation

MDL = Method Detection Limit

LOD = Limit of Detection

E = Value Exceeds Calibration Range

P = Indicates >25% difference for detected concentrations between the two GC columns

Q = indicates LCS control criteria did not meet requirements

M = MS/MSD acceptance criteria did not meet requirements DDC Project No.: SEQNS003/HWQ1195 J = Estimated Value

B = Analyte Found in Associated Method Blank

N = Presumptive Evidence of a Compound

* = Values outside of QC limits

D = Dilution

S = Indicates estimated value where valid five-point calibration was not performed prior to analyte detection in sample.

() = Laboratory InHouse Limit

HAZ. - 177 Version Date: May 16, 2022



Report of Analysis

Client: Date Collected: LiRo Engineers, Inc. 05/19/17 10:45 Project: Colfax St. Queens Phase II Date Received: 05/19/17 SDG No.: Client Sample ID: SB-14-COMP I3269 Lab Sample ID: I3269-20 Matrix: **SOIL** % Solid: 95.6

| Parameter | Conc. | Qua. | DF MDL | LOD | LOQ / CRQL | Units | Prep Date | Date Ana. | Ana Met. |
|--------------|-------|------|--------|-----|------------|----------|-----------|----------------|----------|
| Paint Filter | 1 | U | 1 1 | 1 | 1 | m1/100gm | | 05/24/17 17:45 | 9095A |

Comments:

U = Not Detected

LOQ = Limit of Quantitation

MDL = Method Detection Limit

LOD = Limit of Detection

D = Dilution

Q = indicates LCS control criteria did not meet requirements

H = Sample Analysis Out Of Hold Time DDC Project No.: SEQNS003/HWQ1195 J = Estimated Value

B = Analyte Found in Associated Method Blank

* = indicates the duplicate analysis is not within control limits.

E = Indicates the reported value is estimated because of the presence of interference.

OR = Over Range

N =Spiked sample recovery not within control limits

HAZ. - 178 Version Date: May 16, 2022



Report of Analysis

Client: Date Collected: LiRo Engineers, Inc. 05/19/17 Project: Colfax St. Queens Phase II Date Received: 05/19/17 SDG No.: Client Sample ID: SB-14-COMP I3269 Lab Sample ID: I3269-20 **SOIL** Matrix: Analytical Method: SW8082A % Moisture: 4.4 Decanted: Sample Wt/Vol: 30.04 Units: Final Vol: 10000 иL g PCB Soil Aliquot Vol: иL Test: Extraction Type: Injection Volume:

GPC Factor: 1.0 PH:

 File ID/Qc Batch:
 Dilution:
 Prep Date
 Date Analyzed
 Prep Batch ID

 PO034876.D
 1
 05/23/17 08:09
 05/24/17 01:25
 PB99194

| CAS Number | Parameter | Conc. | Qualifier | MDL | LOD | LOQ / CRQL | Units(Dry Weight) |
|------------|----------------------|-------|-----------|----------|-----|------------|-------------------|
| TARGETS | | | | | | | |
| 12674-11-2 | Aroclor-1016 | 3.5 | U | 3.5 | 3.5 | 17.8 | ug/kg |
| 11104-28-2 | Aroclor-1221 | 3.5 | U | 3.5 | 3.5 | 17.8 | ug/kg |
| 11141-16-5 | Aroclor-1232 | 3.5 | U | 3.5 | 3.5 | 17.8 | ug/kg |
| 53469-21-9 | Aroclor-1242 | 3.5 | U | 3.5 | 3.5 | 17.8 | ug/kg |
| 12672-29-6 | Aroclor-1248 | 3.5 | U | 3.5 | 3.5 | 17.8 | ug/kg |
| 11097-69-1 | Aroclor-1254 | 3.5 | U | 1.6 | 3.5 | 17.8 | ug/kg |
| 37324-23-5 | Aroclor-1262 | 3.5 | U | 3.5 | 3.5 | 17.8 | ug/kg |
| 11100-14-4 | Aroclor-1268 | 3.5 | U | 3.5 | 3.5 | 17.8 | ug/kg |
| 11096-82-5 | Aroclor-1260 | 3.5 | U | 3.5 | 3.5 | 17.8 | ug/kg |
| SURROGATES | | | | | | | |
| 877-09-8 | Tetrachloro-m-xylene | 17.3 | | 10 - 166 | | 87% | SPK: 20 |
| 2051-24-3 | Decachlorobiphenyl | 19.8 | | 60 - 125 | | 99% | SPK: 20 |

Comments:

U = Not Detected

LOO = Limit of Quantitation

MDL = Method Detection Limit

LOD = Limit of Detection

E = Value Exceeds Calibration Range

P = Indicates >25% difference for detected concentrations between the two GC columns

Q = indicates LCS control criteria did not meet requirements

M = MS/MSD acceptance criteria did not meet requirements DDC Project No.: SEQNS003/HWQ1195 J = Estimated Value

B = Analyte Found in Associated Method Blank

N = Presumptive Evidence of a Compound

* = Values outside of QC limits

D = Dilution

S = Indicates estimated value where valid five-point calibration was not performed prior to analyte detection in sample.

() = Laboratory InHouse Limit

HAZ. - 179 Version Date: May 16, 2022



Report of Analysis

Client: LiRo Engineers, Inc. Date Collected: 05/19/17

Project: Colfax St. Queens Phase II Date Received: 05/19/17

Client Sample ID: SB-14-COMP SDG No.: 13269
Lab Sample ID: 13269-20 Matrix: SOIL

Analytical Method: SW8270 % Moisture: 4.4

Sample Wt/Vol: 30.08 Units: g Final Vol: 1000 uL

Soil Aliquot Vol: uL Test: SVOC-PAH

Extraction Type: Decanted: N Level: LOW

Injection Volume : GPC Factor : 1.0 GPC Cleanup : N PH :

File ID/Qc Batch: Dilution: Prep Date Date Analyzed Prep Batch ID

BF095377.D 1 05/23/17 08:55 05/24/17 07:30 PB99196

| BF095377.D | 1 | 05/23/1/ 08 | 5:55 | 05/24/17 (| 07:30 | PB99196 | |
|--------------|------------------------|-------------|-----------|------------|-------|------------|-------------------|
| CAS Number | Parameter | Conc. | Qualifier | MDL | LOD | LOQ / CRQL | Units(Dry Weight) |
| TARGETS | | | | | | | |
| 91-20-3 | Naphthalene | 34.8 | U | 12 | 34.8 | 340 | ug/Kg |
| 208-96-8 | Acenaphthylene | 34.8 | U | 8.8 | 34.8 | 340 | ug/Kg |
| 83-32-9 | Acenaphthene | 34.8 | U | 9.8 | 34.8 | 340 | ug/Kg |
| 86-73-7 | Fluorene | 34.8 | U | 13.1 | 34.8 | 340 | ug/Kg |
| 85-01-8 | Phenanthrene | 34.8 | U | 9.4 | 34.8 | 340 | ug/Kg |
| 120-12-7 | Anthracene | 34.8 | U | 7.1 | 34.8 | 340 | ug/Kg |
| 206-44-0 | Fluoranthene | 34.8 | U | 7 | 34.8 | 340 | ug/Kg |
| 129-00-0 | Pyrene | 34.8 | U | 8.3 | 34.8 | 340 | ug/Kg |
| 56-55-3 | Benzo(a)anthracene | 34.8 | U | 16.6 | 34.8 | 340 | ug/Kg |
| 218-01-9 | Chrysene | 34.8 | U | 15.8 | 34.8 | 340 | ug/Kg |
| 205-99-2 | Benzo(b)fluoranthene | 34.8 | U | 11.4 | 34.8 | 340 | ug/Kg |
| 207-08-9 | Benzo(k)fluoranthene | 34.8 | U | 16.4 | 34.8 | 340 | ug/Kg |
| 50-32-8 | Benzo(a)pyrene | 34.8 | U | 7.5 | 34.8 | 340 | ug/Kg |
| 193-39-5 | Indeno(1,2,3-cd)pyrene | 34.8 | U | 11.6 | 34.8 | 340 | ug/Kg |
| 53-70-3 | Dibenzo(a,h)anthracene | 34.8 | U | 10 | 34.8 | 340 | ug/Kg |
| 191-24-2 | Benzo(g,h,i)perylene | 34.8 | U | 14.1 | 34.8 | 340 | ug/Kg |
| SURROGATES | | | | | | | |
| 4165-60-0 | Nitrobenzene-d5 | 76.2 | | 31 - 132 | | 76% | SPK: 100 |
| 321-60-8 | 2-Fluorobiphenyl | 79.9 | | 39 - 123 | | 80% | SPK: 100 |
| 1718-51-0 | Terphenyl-d14 | 80.7 | | 37 - 115 | | 81% | SPK: 100 |
| INTERNAL STA | ANDARDS | | | | | | |
| 3855-82-1 | 1,4-Dichlorobenzene-d4 | 103493 | 7.75 | | | | |
| 1146-65-2 | Naphthalene-d8 | 417666 | 9.78 | | | | |
| 15067-26-2 | Acenaphthene-d10 | 195020 | 12.61 | | | | |
| 1517-22-2 | Phenanthrene-d10 | 311157 | 15.02 | | | | |
| 1719-03-5 | Chrysene-d12 | 175202 | 18.69 | | | | |
| 1520-96-3 | Perylene-d12 | 176857 | 20.37 | | | | |
| | | | | | | | |



Report of Analysis

Client: LiRo Engineers, Inc.

Colfax St. Queens Phase II

Date Collected:

Date Received:

05/19/17

Project:
Client Sample ID:

SB-14-COMP

05/19/17

Lab Sample ID:

SDG No.:

I3269

Luo Sumple 1D.

I3269-20

Matrix:

SOIL

Analytical Method:

SW8270

% Moisture:

4.4 1000

uL

Sample Wt/Vol:

30.08

Units: g

Final Vol:

SVOC-PAH

al

Soil Aliquot Vol:

uL

N

Test: Level:

LOW

Extraction Type : Injection Volume :

GPC Factor:

Decanted:

1.0

GPC Cleanup:

N

PH:

File ID/Qc Batch:

Dilution:

Prep Date

Date Analyzed

Prep Batch ID

BF095377.D

1

05/23/17 08:55

05/24/17 07:30

PB99196

CAS Number

Parameter

Conc.

Qualifier

MDL

LOD

LOQ / CRQL

Units

U = Not Detected

LOQ = Limit of Quantitation

MDL = Method Detection Limit

LOD = Limit of Detection

E = Value Exceeds Calibration Range

Q = indicates LCS control criteria did not meet requirements

M = MS/MSD acceptance criteria did not meet requirements DDC Project No.: SEQNS003/HWQ1195

J = Estimated Value

B = Analyte Found in Associated Method Blank

N = Presumptive Evidence of a Compound

* = Values outside of QC limits

D = Dilution

() = Laboratory InHouse Limit

HAZ. - 181 Version Date: May 16, 2022



Report of Analysis

Client: Date Collected: LiRo Engineers, Inc. 05/18/17 08:25 Project: Colfax St. Queens Phase II Date Received: 05/19/17 SDG No.: Client Sample ID: SB-01-COMP I3269 Lab Sample ID: I3269-21 Matrix: **SOIL** % Solid: 100

| Parameter | Conc. | Qua. | DF | MDL | LOD | LOQ / CRQL | Units | Prep Date | Date Ana. | Ana Met. |
|------------------|-------|------|----|-------|-------|------------|-------|----------------|----------------|----------|
| Corrosivity | 7.62 | | 1 | 0 | 0 | 0 | pН | | 05/22/17 13:36 | 9045C |
| Ignitability | NO | | 1 | 0 | 0 | 0 | oC | | 05/24/17 11:18 | 1030 |
| Reactive Cyanide | 0.025 | U | 1 | 0.025 | 0.025 | 0.05 | mg/Kg | 05/23/17 10:47 | 05/23/17 14:25 | 9012B |
| Reactive Sulfide | 10 | U | 1 | 10 | 10 | 10 | mg/Kg | 05/23/17 13:00 | 05/23/17 15:34 | 9034 |

Comments:

U = Not Detected

LOQ = Limit of Quantitation

MDL = Method Detection Limit

LOD = Limit of Detection

D = Dilution

Q = indicates LCS control criteria did not meet requirements

H = Sample Analysis Out Of Hold Time DDC Project No.: SEQNS003/HWQ1195 J = Estimated Value

B = Analyte Found in Associated Method Blank

* = indicates the duplicate analysis is not within control limits.

E = Indicates the reported value is estimated because of the presence of interference.

OR = Over Range

N =Spiked sample recovery not within control limits

HAZ. - 182 Version Date: May 16, 2022



Report of Analysis

Client: Date Collected: LiRo Engineers, Inc. 05/18/17 Project: Colfax St. Queens Phase II Date Received: 05/19/17 Client Sample ID: SB-01-COMP SDG No.: I3269 Lab Sample ID: I3269-21 **TCLP** Matrix: % Solid: Level (low/med): low

| Cas | Parameter | Conc. | Qua | a. D | F MDL | LOD | LOQ / CRQL | Units | Prep Date | Date Ana. | Ana Met. |
|-----------|-----------|-------|-----|------|-------|------|------------|-------|----------------|----------------|----------|
| 7440-38-2 | Arsenic | 25 | U | 1 | 25 | 25.0 | 100 | ug/L | 05/23/17 12:04 | 05/23/17 23:44 | SW6010 |
| 7440-39-3 | Barium | 869 | | 1 | 40 | 125 | 500 | ug/L | 05/23/17 12:04 | 05/23/17 23:44 | SW6010 |
| 7440-43-9 | Cadmium | 7.5 | U | 1 | 5 | 7.5 | 30 | ug/L | 05/23/17 12:04 | 05/23/17 23:44 | SW6010 |
| 7440-47-3 | Chromium | 12.5 | U | 1 | 11 | 12.5 | 50 | ug/L | 05/23/17 12:04 | 05/23/17 23:44 | SW6010 |
| 7439-92-1 | Lead | 15 | U | 1 | 15 | 15.0 | 60 | ug/L | 05/23/17 12:04 | 05/23/17 23:44 | SW6010 |
| 7439-97-6 | Mercury | 1 | U | 1 | 1 | 1.0 | 2 | ug/L | 05/23/17 14:59 | 05/24/17 09:49 | SW7470A |
| 7782-49-2 | Selenium | 50 | U | 1 | 48 | 50.0 | 100 | ug/L | 05/23/17 12:04 | 05/23/17 23:44 | SW6010 |
| 7440-22-4 | Silver | 12.5 | U | 1 | 12.5 | 12.5 | 50 | ug/L | 05/23/17 12:04 | 05/23/17 23:44 | SW6010 |

Color Before: Colorless Clarity Before: Texture: Clear Color After: Colorless Clarity After: Artifacts: Clear

TCLP METALS Comments:

U = Not Detected

LOQ = Limit of Quantitation

MDL = Method Detection Limit

LOD = Limit of Detection

D = Dilution

Q = indicates LCS control criteria did not meet requirements

J = Estimated Value

B = Analyte Found in Associated Method Blank

* = indicates the duplicate analysis is not within control limits.

E = Indicates the reported value is estimated because of the presence of interference.

OR = Over Range

N =Spiked sample recovery not within control limits HAZ. - 183 $\,$ Version Date: May 16, 2022



Report of Analysis

Client: Date Collected: LiRo Engineers, Inc. 05/18/17 08:55 Project: Colfax St. Queens Phase II Date Received: 05/19/17 SDG No.: Client Sample ID: SB-02-COMP I3269 Lab Sample ID: I3269-22 Matrix: **SOIL** % Solid: 100

| Parameter | Conc. | Qua. | DF | MDL | LOD | LOQ / CRQL | Units | Prep Date | Date Ana. | Ana Met. |
|------------------|-------|------|----|-------|-------|------------|-------|----------------|----------------|----------|
| Corrosivity | 5.92 | | 1 | 0 | 0 | 0 | pН | | 05/22/17 13:39 | 9045C |
| Ignitability | NO | | 1 | 0 | 0 | 0 | oC | | 05/24/17 11:28 | 1030 |
| Reactive Cyanide | 0.025 | U | 1 | 0.025 | 0.025 | 0.05 | mg/Kg | 05/23/17 10:47 | 05/23/17 14:33 | 9012B |
| Reactive Sulfide | 15.9 | | 1 | 10 | 10 | 10 | mg/Kg | 05/23/17 13:00 | 05/23/17 15:40 | 9034 |

Comments:

U = Not Detected

LOQ = Limit of Quantitation

MDL = Method Detection Limit

LOD = Limit of Detection

D = Dilution

Q = indicates LCS control criteria did not meet requirements

H = Sample Analysis Out Of Hold Time DDC Project No.: SEQNS003/HWQ1195 J = Estimated Value

B = Analyte Found in Associated Method Blank

* = indicates the duplicate analysis is not within control limits.

E = Indicates the reported value is estimated because of the presence of interference.

OR = Over Range

N =Spiked sample recovery not within control limits

HAZ. - 184 Version Date: May 16, 2022



Report of Analysis

Client: Date Collected: LiRo Engineers, Inc. 05/18/17 Project: Colfax St. Queens Phase II Date Received: 05/19/17 Client Sample ID: SB-02-COMP SDG No.: I3269 Lab Sample ID: I3269-22 **TCLP** Matrix: % Solid: Level (low/med): low

| Cas | Parameter | Conc. | Qu | a. D | F MDL | LOD | LOQ / CRQL | Units | Prep Date | Date Ana. | Ana Met. |
|-----------|-----------|-------|----|------|-------|------|------------|-------|----------------|----------------|----------|
| 7440-38-2 | Arsenic | 25 | U | 1 | 25 | 25.0 | 100 | ug/L | 05/23/17 12:04 | 05/23/17 23:48 | SW6010 |
| 7440-39-3 | Barium | 913 | | 1 | 40 | 125 | 500 | ug/L | 05/23/17 12:04 | 05/23/17 23:48 | SW6010 |
| 7440-43-9 | Cadmium | 7.5 | U | 1 | 5 | 7.5 | 30 | ug/L | 05/23/17 12:04 | 05/23/17 23:48 | SW6010 |
| 7440-47-3 | Chromium | 12.5 | U | 1 | 11 | 12.5 | 50 | ug/L | 05/23/17 12:04 | 05/23/17 23:48 | SW6010 |
| 7439-92-1 | Lead | 15 | U | 1 | 15 | 15.0 | 60 | ug/L | 05/23/17 12:04 | 05/23/17 23:48 | SW6010 |
| 7439-97-6 | Mercury | 1 | U | 1 | 1 | 1.0 | 2 | ug/L | 05/23/17 14:59 | 05/24/17 09:51 | SW7470A |
| 7782-49-2 | Selenium | 50 | U | 1 | 48 | 50.0 | 100 | ug/L | 05/23/17 12:04 | 05/23/17 23:48 | SW6010 |
| 7440-22-4 | Silver | 12.5 | U | 1 | 12.5 | 12.5 | 50 | ug/L | 05/23/17 12:04 | 05/23/17 23:48 | SW6010 |

Color Before: Colorless Clarity Before: Texture: Clear Color After: Colorless Clarity After: Artifacts: Clear

TCLP METALS Comments:

U = Not Detected

LOQ = Limit of Quantitation

MDL = Method Detection Limit

LOD = Limit of Detection

D = Dilution

Q = indicates LCS control criteria did not meet requirements

J = Estimated Value

B = Analyte Found in Associated Method Blank

* = indicates the duplicate analysis is not within control limits.

E = Indicates the reported value is estimated because of the presence of interference.

OR = Over Range

N =Spiked sample recovery not within control limits HAZ. - 185 $\,$ Version Date: May 16, 2022



Report of Analysis

Client: Date Collected: LiRo Engineers, Inc. 05/18/17 10:00 Project: Colfax St. Queens Phase II Date Received: 05/19/17 SDG No.: Client Sample ID: SB-05-COMP I3269 Lab Sample ID: I3269-23 Matrix: **SOIL** % Solid: 100

| Parameter | Conc. | Qua. | DF | MDL | LOD | LOQ / CRQL | Units | Prep Date | Date Ana. | Ana Met. |
|------------------|-------|------|----|-------|-------|------------|-------|----------------|----------------|----------|
| Corrosivity | 7.68 | | 1 | 0 | 0 | 0 | pН | | 05/22/17 13:40 | 9045C |
| Ignitability | NO | | 1 | 0 | 0 | 0 | oC | | 05/24/17 11:38 | 1030 |
| Reactive Cyanide | 0.025 | U | 1 | 0.025 | 0.025 | 0.05 | mg/Kg | 05/23/17 10:47 | 05/23/17 14:33 | 9012B |
| Reactive Sulfide | 10 | U | 1 | 10 | 10 | 10 | mg/Kg | 05/23/17 13:00 | 05/23/17 15:43 | 9034 |

Comments:

U = Not Detected

LOQ = Limit of Quantitation

MDL = Method Detection Limit

LOD = Limit of Detection

D = Dilution

Q = indicates LCS control criteria did not meet requirements

H = Sample Analysis Out Of Hold Time DDC Project No.: SEQNS003/HWQ1195 J = Estimated Value

B = Analyte Found in Associated Method Blank

* = indicates the duplicate analysis is not within control limits.

E = Indicates the reported value is estimated because of the presence of interference.

OR = Over Range

N =Spiked sample recovery not within control limits

HAZ. - 186 Version Date: May 16, 2022



Report of Analysis

Client: Date Collected: LiRo Engineers, Inc. 05/18/17 Project: Colfax St. Queens Phase II Date Received: 05/19/17 Client Sample ID: SB-05-COMP SDG No.: I3269 Lab Sample ID: I3269-23 **TCLP** Matrix: % Solid: Level (low/med): low

| Cas | Parameter | Conc. | Qu | a. D | F MDL | LOD | LOQ / CRQL | Units | Prep Date | Date Ana. | Ana Met. |
|-----------|-----------|-------|----|------|-------|------|------------|-------|----------------|----------------|----------|
| 7440-38-2 | Arsenic | 25 | U | 1 | 25 | 25.0 | 100 | ug/L | 05/23/17 12:04 | 05/23/17 23:52 | SW6010 |
| 7440-39-3 | Barium | 719 | | 1 | 40 | 125 | 500 | ug/L | 05/23/17 12:04 | 05/23/17 23:52 | SW6010 |
| 7440-43-9 | Cadmium | 7.5 | U | 1 | 5 | 7.5 | 30 | ug/L | 05/23/17 12:04 | 05/23/17 23:52 | SW6010 |
| 7440-47-3 | Chromium | 12.5 | U | 1 | 11 | 12.5 | 50 | ug/L | 05/23/17 12:04 | 05/23/17 23:52 | SW6010 |
| 7439-92-1 | Lead | 15 | U | 1 | 15 | 15.0 | 60 | ug/L | 05/23/17 12:04 | 05/23/17 23:52 | SW6010 |
| 7439-97-6 | Mercury | 1 | U | 1 | 1 | 1.0 | 2 | ug/L | 05/23/17 14:59 | 05/24/17 09:53 | SW7470A |
| 7782-49-2 | Selenium | 50 | U | 1 | 48 | 50.0 | 100 | ug/L | 05/23/17 12:04 | 05/23/17 23:52 | SW6010 |
| 7440-22-4 | Silver | 12.5 | U | 1 | 12.5 | 12.5 | 50 | ug/L | 05/23/17 12:04 | 05/23/17 23:52 | SW6010 |

Color Before: Colorless Clarity Before: Texture: Clear Color After: Colorless Clarity After: Artifacts: Clear

TCLP METALS Comments:

U = Not Detected

LOQ = Limit of Quantitation

MDL = Method Detection Limit

LOD = Limit of Detection

D = Dilution

Q = indicates LCS control criteria did not meet requirements

DDC Project No.: SEQNS003/HWQ1195

J = Estimated Value

B = Analyte Found in Associated Method Blank

* = indicates the duplicate analysis is not within control limits.

E = Indicates the reported value is estimated because of the presence of interference.

OR = Over Range

N =Spiked sample recovery not within control limits HAZ. - 187 $\,$ Version Date: May 16, 2022



Report of Analysis

Client: Date Collected: LiRo Engineers, Inc. 05/18/17 11:00 Project: Colfax St. Queens Phase II Date Received: 05/19/17 SDG No.: Client Sample ID: SB-07-COMP I3269 Lab Sample ID: I3269-24 Matrix: **SOIL** % Solid: 100

| Parameter | Conc. | Qua. | DF | MDL | LOD | LOQ / CRQL | Units | Prep Date | Date Ana. | Ana Met. |
|------------------|-------|------|----|-------|-------|------------|-------|----------------|----------------|----------|
| Corrosivity | 5.73 | | 1 | 0 | 0 | 0 | pН | | 05/22/17 13:41 | 9045C |
| Ignitability | NO | | 1 | 0 | 0 | 0 | oC | | 05/24/17 11:47 | 1030 |
| Reactive Cyanide | 0.025 | U | 1 | 0.025 | 0.025 | 0.05 | mg/Kg | 05/23/17 10:47 | 05/23/17 14:33 | 9012B |
| Reactive Sulfide | 23.8 | | 1 | 10 | 10 | 10 | mg/Kg | 05/23/17 13:00 | 05/23/17 15:47 | 9034 |

Comments:

U = Not Detected

LOQ = Limit of Quantitation

MDL = Method Detection Limit

LOD = Limit of Detection

D = Dilution

Q = indicates LCS control criteria did not meet requirements

H = Sample Analysis Out Of Hold Time DDC Project No.: SEQNS003/HWQ1195 J = Estimated Value

B = Analyte Found in Associated Method Blank

* = indicates the duplicate analysis is not within control limits.

E = Indicates the reported value is estimated because of the presence of interference.

OR = Over Range

N =Spiked sample recovery not within control limits

HAZ. - 188 Version Date: May 16, 2022



Report of Analysis

Client: Date Collected: LiRo Engineers, Inc. 05/18/17 Project: Colfax St. Queens Phase II Date Received: 05/19/17 Client Sample ID: SB-07-COMP SDG No.: I3269 Lab Sample ID: I3269-24 **TCLP** Matrix: % Solid: Level (low/med): low

| Cas | Parameter | Conc. | Qua | a. D | F MDL | LOD | LOQ / CRQL | Units | Prep Date | Date Ana. | Ana Met. |
|-----------|-----------|-------|-----|------|-------|------|------------|-------|----------------|----------------|----------|
| 7440-38-2 | Arsenic | 25 | U | 1 | 25 | 25.0 | 100 | ug/L | 05/23/17 12:04 | 05/23/17 23:57 | SW6010 |
| 7440-39-3 | Barium | 927 | | 1 | 40 | 125 | 500 | ug/L | 05/23/17 12:04 | 05/23/17 23:57 | SW6010 |
| 7440-43-9 | Cadmium | 7.5 | U | 1 | 5 | 7.5 | 30 | ug/L | 05/23/17 12:04 | 05/23/17 23:57 | SW6010 |
| 7440-47-3 | Chromium | 12.5 | U | 1 | 11 | 12.5 | 50 | ug/L | 05/23/17 12:04 | 05/23/17 23:57 | SW6010 |
| 7439-92-1 | Lead | 15 | U | 1 | 15 | 15.0 | 60 | ug/L | 05/23/17 12:04 | 05/23/17 23:57 | SW6010 |
| 7439-97-6 | Mercury | 1 | U | 1 | 1 | 1.0 | 2 | ug/L | 05/23/17 14:59 | 05/24/17 09:55 | SW7470A |
| 7782-49-2 | Selenium | 50 | U | 1 | 48 | 50.0 | 100 | ug/L | 05/23/17 12:04 | 05/23/17 23:57 | SW6010 |
| 7440-22-4 | Silver | 12.5 | U | 1 | 12.5 | 12.5 | 50 | ug/L | 05/23/17 12:04 | 05/23/17 23:57 | SW6010 |

Color Before: Colorless Clarity Before: Texture: Clear Color After: Colorless Clarity After: Artifacts: Clear

TCLP METALS Comments:

U = Not Detected

LOQ = Limit of Quantitation

MDL = Method Detection Limit

LOD = Limit of Detection

D = Dilution

Q = indicates LCS control criteria did not meet requirements

DDC Project No.: SEQNS003/HWQ1195

J = Estimated Value

B = Analyte Found in Associated Method Blank

* = indicates the duplicate analysis is not within control limits.

E = Indicates the reported value is estimated because of the presence of interference.

OR = Over Range

N =Spiked sample recovery not within control limits HAZ. - 189 $\,$ Version Date: May 16, 2022



Report of Analysis

Client: Date Collected: LiRo Engineers, Inc. 05/18/17 12:00 Project: Colfax St. Queens Phase II Date Received: 05/19/17 SDG No.: Client Sample ID: SB-09-COMP I3269 Lab Sample ID: I3269-25 Matrix: **SOIL** % Solid: 100

| Parameter | Conc. | Qua. | DF | MDL | LOD | LOQ / CRQL | Units | Prep Date | Date Ana. | Ana Met. |
|------------------|-------|------|----|-------|-------|------------|-------|----------------|----------------|----------|
| Corrosivity | 7.04 | | 1 | 0 | 0 | 0 | pН | | 05/22/17 13:42 | 9045C |
| Ignitability | NO | | 1 | 0 | 0 | 0 | oC | | 05/24/17 11:56 | 1030 |
| Reactive Cyanide | 0.025 | U | 1 | 0.025 | 0.025 | 0.05 | mg/Kg | 05/23/17 10:47 | 05/23/17 14:33 | 9012B |
| Reactive Sulfide | 22.3 | | 1 | 10 | 10 | 10 | mg/Kg | 05/23/17 13:00 | 05/23/17 15:50 | 9034 |

Comments:

U = Not Detected

LOQ = Limit of Quantitation

MDL = Method Detection Limit

LOD = Limit of Detection

D = Dilution

Q = indicates LCS control criteria did not meet requirements

H = Sample Analysis Out Of Hold Time DDC Project No.: SEQNS003/HWQ1195 J = Estimated Value

B = Analyte Found in Associated Method Blank

* = indicates the duplicate analysis is not within control limits.

E = Indicates the reported value is estimated because of the presence of interference.

OR = Over Range

N =Spiked sample recovery not within control limits

HAZ. - 190 Version Date: May 16, 2022



Report of Analysis

Client: Date Collected: LiRo Engineers, Inc. 05/18/17 Project: Colfax St. Queens Phase II Date Received: 05/19/17 Client Sample ID: SB-09-COMP SDG No.: I3269 Lab Sample ID: I3269-25 **TCLP** Matrix: % Solid: Level (low/med): low

| Cas | Parameter | Conc. | Qu | a. D | F MDL | LOD | LOQ / CRQL | Units | Prep Date | Date Ana. | Ana Met. |
|-----------|-----------|-------|----|------|-------|------|------------|-------|----------------|----------------|----------|
| 7440-38-2 | Arsenic | 25 | U | 1 | 25 | 25.0 | 100 | ug/L | 05/23/17 12:04 | 05/24/17 00:01 | SW6010 |
| 7440-39-3 | Barium | 802 | | 1 | 40 | 125 | 500 | ug/L | 05/23/17 12:04 | 05/24/17 00:01 | SW6010 |
| 7440-43-9 | Cadmium | 7.5 | U | 1 | 5 | 7.5 | 30 | ug/L | 05/23/17 12:04 | 05/24/17 00:01 | SW6010 |
| 7440-47-3 | Chromium | 12.5 | U | 1 | 11 | 12.5 | 50 | ug/L | 05/23/17 12:04 | 05/24/17 00:01 | SW6010 |
| 7439-92-1 | Lead | 15 | U | 1 | 15 | 15.0 | 60 | ug/L | 05/23/17 12:04 | 05/24/17 00:01 | SW6010 |
| 7439-97-6 | Mercury | 1 | U | 1 | 1 | 1.0 | 2 | ug/L | 05/23/17 14:59 | 05/24/17 10:01 | SW7470A |
| 7782-49-2 | Selenium | 50 | U | 1 | 48 | 50.0 | 100 | ug/L | 05/23/17 12:04 | 05/24/17 00:01 | SW6010 |
| 7440-22-4 | Silver | 12.5 | U | 1 | 12.5 | 12.5 | 50 | ug/L | 05/23/17 12:04 | 05/24/17 00:01 | SW6010 |

Color Before: Colorless Clarity Before: Texture: Clear Color After: Colorless Clarity After: Artifacts: Clear

TCLP METALS Comments:

U = Not Detected

LOQ = Limit of Quantitation

MDL = Method Detection Limit

LOD = Limit of Detection

D = Dilution

Q = indicates LCS control criteria did not meet requirements

B = Analyte Found in Associated Method Blank

* = indicates the duplicate analysis is not within control limits.

E = Indicates the reported value is estimated because of the presence of interference.

OR = Over Range

J = Estimated Value

N =Spiked sample recovery not within control limits HAZ. - 191 $\,$ Version Date: May 16, 2022



Report of Analysis

Client: Date Collected: LiRo Engineers, Inc. 05/18/17 12:35 Project: Colfax St. Queens Phase II Date Received: 05/19/17 SDG No.: Client Sample ID: SB-13-COMP I3269 Lab Sample ID: I3269-26 Matrix: **SOIL** % Solid: 100

| Parameter | Conc. | Qua. | DF | MDL | LOD | LOQ / CRQL | Units | Prep Date | Date Ana. | Ana Met. |
|------------------|-------|------|----|-------|-------|------------|-------|----------------|----------------|----------|
| Corrosivity | 6.95 | | 1 | 0 | 0 | 0 | pН | | 05/22/17 13:44 | 9045C |
| Ignitability | NO | | 1 | 0 | 0 | 0 | oC | | 05/24/17 12:05 | 1030 |
| Reactive Cyanide | 0.025 | U | 1 | 0.025 | 0.025 | 0.05 | mg/Kg | 05/23/17 10:47 | 05/23/17 14:33 | 9012B |
| Reactive Sulfide | 22.2 | | 1 | 10 | 10 | 10 | mg/Kg | 05/23/17 13:00 | 05/23/17 15:53 | 9034 |

Comments:

U = Not Detected

LOQ = Limit of Quantitation

MDL = Method Detection Limit

LOD = Limit of Detection

D = Dilution

Q = indicates LCS control criteria did not meet requirements

H = Sample Analysis Out Of Hold Time DDC Project No.: SEQNS003/HWQ1195 J = Estimated Value

B = Analyte Found in Associated Method Blank

* = indicates the duplicate analysis is not within control limits.

E = Indicates the reported value is estimated because of the presence of interference.

OR = Over Range

N =Spiked sample recovery not within control limits

HAZ. - 192 Version Date: May 16, 2022



Report of Analysis

Client: Date Collected: LiRo Engineers, Inc. 05/18/17 Project: Colfax St. Queens Phase II Date Received: 05/19/17 Client Sample ID: SB-13-COMP SDG No.: I3269 Lab Sample ID: I3269-26 **TCLP** Matrix: % Solid: Level (low/med): low

| Cas | Parameter | Conc. | Qua | a. D | F MDL | LOD | LOQ / CRQL | Units | Prep Date | Date Ana. | Ana Met. |
|-----------|-----------|-------|-----|------|-------|------|------------|-------|----------------|----------------|----------|
| 7440-38-2 | Arsenic | 25 | U | 1 | 25 | 25.0 | 100 | ug/L | 05/23/17 12:04 | 05/24/17 00:05 | SW6010 |
| 7440-39-3 | Barium | 919 | | 1 | 40 | 125 | 500 | ug/L | 05/23/17 12:04 | 05/24/17 00:05 | SW6010 |
| 7440-43-9 | Cadmium | 7.5 | U | 1 | 5 | 7.5 | 30 | ug/L | 05/23/17 12:04 | 05/24/17 00:05 | SW6010 |
| 7440-47-3 | Chromium | 12.5 | U | 1 | 11 | 12.5 | 50 | ug/L | 05/23/17 12:04 | 05/24/17 00:05 | SW6010 |
| 7439-92-1 | Lead | 15 | U | 1 | 15 | 15.0 | 60 | ug/L | 05/23/17 12:04 | 05/24/17 00:05 | SW6010 |
| 7439-97-6 | Mercury | 1 | U | 1 | 1 | 1.0 | 2 | ug/L | 05/23/17 14:59 | 05/24/17 10:03 | SW7470A |
| 7782-49-2 | Selenium | 50 | U | 1 | 48 | 50.0 | 100 | ug/L | 05/23/17 12:04 | 05/24/17 00:05 | SW6010 |
| 7440-22-4 | Silver | 12.5 | U | 1 | 12.5 | 12.5 | 50 | ug/L | 05/23/17 12:04 | 05/24/17 00:05 | SW6010 |

Color Before: Colorless Clarity Before: Texture: Clear Color After: Colorless Clarity After: Artifacts: Clear

TCLP METALS Comments:

U = Not Detected

LOQ = Limit of Quantitation

MDL = Method Detection Limit

LOD = Limit of Detection

D = Dilution

Q = indicates LCS control criteria did not meet requirements

J = Estimated Value

B = Analyte Found in Associated Method Blank

* = indicates the duplicate analysis is not within control limits.

E = Indicates the reported value is estimated because of the presence of interference.

OR = Over Range

N =Spiked sample recovery not within control limits HAZ. - 193 $\,$ Version Date: May 16, 2022



Report of Analysis

Client: Date Collected: LiRo Engineers, Inc. 05/19/17 08:35 Project: Colfax St. Queens Phase II Date Received: 05/19/17 SDG No.: Client Sample ID: SB-03-COMP I3269 Lab Sample ID: I3269-27 Matrix: **SOIL** % Solid: 100

| Parameter | Conc. | Qua. | DF | MDL | LOD | LOQ / CRQL | Units | Prep Date | Date Ana. | Ana Met. |
|------------------|-------|------|----|-------|-------|------------|-------|----------------|----------------|----------|
| Corrosivity | 7.05 | | 1 | 0 | 0 | 0 | pН | | 05/22/17 13:45 | 9045C |
| Ignitability | NO | | 1 | 0 | 0 | 0 | oC | | 05/24/17 12:15 | 1030 |
| Reactive Cyanide | 0.025 | U | 1 | 0.025 | 0.025 | 0.05 | mg/Kg | 05/23/17 10:47 | 05/23/17 14:33 | 9012B |
| Reactive Sulfide | 30.2 | | 1 | 10 | 10 | 10 | mg/Kg | 05/23/17 13:00 | 05/23/17 15:57 | 9034 |

Comments:

U = Not Detected

LOQ = Limit of Quantitation

MDL = Method Detection Limit

LOD = Limit of Detection

D = Dilution

Q = indicates LCS control criteria did not meet requirements

H = Sample Analysis Out Of Hold Time DDC Project No.: SEQNS003/HWQ1195 J = Estimated Value

B = Analyte Found in Associated Method Blank

* = indicates the duplicate analysis is not within control limits.

E = Indicates the reported value is estimated because of the presence of interference.

OR = Over Range

N =Spiked sample recovery not within control limits

HAZ. - 194 Version Date: May 16, 2022



Report of Analysis

Client: Date Collected: LiRo Engineers, Inc. 05/19/17 Project: Colfax St. Queens Phase II Date Received: 05/19/17 Client Sample ID: SB-03-COMP SDG No.: I3269 Lab Sample ID: I3269-27 **TCLP** Matrix: % Solid: Level (low/med): low

| Cas | Parameter | Conc. | Qu | a. D | F MDL | LOD | LOQ / CRQL | Units | Prep Date | Date Ana. | Ana Met. |
|-----------|-----------|-------|----|------|-------|------|------------|-------|----------------|----------------|----------|
| 7440-38-2 | Arsenic | 25 | U | 1 | 25 | 25.0 | 100 | ug/L | 05/23/17 12:04 | 05/24/17 00:09 | SW6010 |
| 7440-39-3 | Barium | 789 | | 1 | 40 | 125 | 500 | ug/L | 05/23/17 12:04 | 05/24/17 00:09 | SW6010 |
| 7440-43-9 | Cadmium | 7.5 | U | 1 | 5 | 7.5 | 30 | ug/L | 05/23/17 12:04 | 05/24/17 00:09 | SW6010 |
| 7440-47-3 | Chromium | 12.5 | U | 1 | 11 | 12.5 | 50 | ug/L | 05/23/17 12:04 | 05/24/17 00:09 | SW6010 |
| 7439-92-1 | Lead | 15 | U | 1 | 15 | 15.0 | 60 | ug/L | 05/23/17 12:04 | 05/24/17 00:09 | SW6010 |
| 7439-97-6 | Mercury | 1 | U | 1 | 1 | 1.0 | 2 | ug/L | 05/23/17 14:59 | 05/24/17 10:06 | SW7470A |
| 7782-49-2 | Selenium | 50 | U | 1 | 48 | 50.0 | 100 | ug/L | 05/23/17 12:04 | 05/24/17 00:09 | SW6010 |
| 7440-22-4 | Silver | 12.5 | U | 1 | 12.5 | 12.5 | 50 | ug/L | 05/23/17 12:04 | 05/24/17 00:09 | SW6010 |

Color Before: Colorless Clarity Before: Texture: Clear Color After: Colorless Clarity After: Artifacts: Clear

TCLP METALS Comments:

U = Not Detected

LOQ = Limit of Quantitation

MDL = Method Detection Limit

LOD = Limit of Detection

D = Dilution

Q = indicates LCS control criteria did not meet requirements

J = Estimated Value

B = Analyte Found in Associated Method Blank

* = indicates the duplicate analysis is not within control limits.

E = Indicates the reported value is estimated because of the presence of interference.

OR = Over Range

N =Spiked sample recovery not within control limits HAZ. - 195 $\,$ Version Date: May 16, 2022



Report of Analysis

Client: Date Collected: LiRo Engineers, Inc. 05/19/17 09:15 Project: Colfax St. Queens Phase II Date Received: 05/19/17 SDG No.: Client Sample ID: SB-06-COMP I3269 Lab Sample ID: I3269-28 Matrix: **SOIL** % Solid: 100

| Parameter | Conc. | Qua. | DF | MDL | LOD | LOQ / CRQL | Units | Prep Date | Date Ana. | Ana Met. |
|------------------|-------|------|----|-------|-------|------------|-------|----------------|----------------|----------|
| Corrosivity | 7.72 | | 1 | 0 | 0 | 0 | pН | | 05/22/17 13:47 | 9045C |
| Ignitability | NO | | 1 | 0 | 0 | 0 | oC | | 05/24/17 12:25 | 1030 |
| Reactive Cyanide | 0.025 | U | 1 | 0.025 | 0.025 | 0.05 | mg/Kg | 05/23/17 10:47 | 05/23/17 14:33 | 9012B |
| Reactive Sulfide | 34.9 | | 1 | 10 | 10 | 10 | mg/Kg | 05/23/17 13:00 | 05/23/17 16:00 | 9034 |

Comments:

U = Not Detected

LOQ = Limit of Quantitation

MDL = Method Detection Limit

LOD = Limit of Detection

D = Dilution

Q = indicates LCS control criteria did not meet requirements

H = Sample Analysis Out Of Hold Time DDC Project No.: SEQNS003/HWQ1195 J = Estimated Value

B = Analyte Found in Associated Method Blank

* = indicates the duplicate analysis is not within control limits.

E = Indicates the reported value is estimated because of the presence of interference.

OR = Over Range

N =Spiked sample recovery not within control limits

HAZ. - 196 Version Date: May 16, 2022



Report of Analysis

Client: Date Collected: LiRo Engineers, Inc. 05/19/17 Project: Colfax St. Queens Phase II Date Received: 05/19/17 Client Sample ID: SB-06-COMP SDG No.: I3269 Lab Sample ID: I3269-28 **TCLP** Matrix: % Solid: Level (low/med): low

| Cas | Parameter | Conc. | Qu | a. D | F MDL | LOD | LOQ / CRQL | Units | Prep Date | Date Ana. | Ana Met. |
|-----------|-----------|-------|----|------|-------|------|------------|-------|----------------|----------------|----------|
| 7440-38-2 | Arsenic | 25 | U | 1 | 25 | 25.0 | 100 | ug/L | 05/23/17 12:04 | 05/24/17 00:14 | SW6010 |
| 7440-39-3 | Barium | 942 | | 1 | 40 | 125 | 500 | ug/L | 05/23/17 12:04 | 05/24/17 00:14 | SW6010 |
| 7440-43-9 | Cadmium | 7.5 | U | 1 | 5 | 7.5 | 30 | ug/L | 05/23/17 12:04 | 05/24/17 00:14 | SW6010 |
| 7440-47-3 | Chromium | 12.5 | U | 1 | 11 | 12.5 | 50 | ug/L | 05/23/17 12:04 | 05/24/17 00:14 | SW6010 |
| 7439-92-1 | Lead | 51.8 | J | 1 | 15 | 15.0 | 60 | ug/L | 05/23/17 12:04 | 05/24/17 00:14 | SW6010 |
| 7439-97-6 | Mercury | 1 | U | 1 | 1 | 1.0 | 2 | ug/L | 05/23/17 14:59 | 05/24/17 10:08 | SW7470A |
| 7782-49-2 | Selenium | 50 | U | 1 | 48 | 50.0 | 100 | ug/L | 05/23/17 12:04 | 05/24/17 00:14 | SW6010 |
| 7440-22-4 | Silver | 12.5 | U | 1 | 12.5 | 12.5 | 50 | ug/L | 05/23/17 12:04 | 05/24/17 00:14 | SW6010 |

Color Before: Colorless Clarity Before: Texture: Clear Color After: Colorless Clarity After: Artifacts: Clear

TCLP METALS Comments:

U = Not Detected

LOQ = Limit of Quantitation

MDL = Method Detection Limit

LOD = Limit of Detection

D = Dilution

Q = indicates LCS control criteria did not meet requirements

J = Estimated Value

B = Analyte Found in Associated Method Blank

* = indicates the duplicate analysis is not within control limits.

E = Indicates the reported value is estimated because of the presence of interference.

OR = Over Range

N =Spiked sample recovery not within control limits HAZ. - 197 $\,$ Version Date: May 16, 2022



Report of Analysis

Client: Date Collected: LiRo Engineers, Inc. 05/19/17 10:20 Project: Colfax St. Queens Phase II Date Received: 05/19/17 SDG No.: Client Sample ID: SB-12-COMP I3269 Lab Sample ID: I3269-29 Matrix: **SOIL** % Solid: 100

| Parameter | Conc. | Qua. | DF | MDL | LOD | LOQ / CRQL | Units | Prep Date | Date Ana. | Ana Met. |
|------------------|-------|------|----|-------|-------|------------|-------|----------------|----------------|----------|
| Corrosivity | 7.58 | | 1 | 0 | 0 | 0 | pН | | 05/22/17 13:48 | 9045C |
| Ignitability | NO | | 1 | 0 | 0 | 0 | oC | | 05/24/17 12:35 | 1030 |
| Reactive Cyanide | 0.025 | U | 1 | 0.025 | 0.025 | 0.05 | mg/Kg | 05/23/17 10:47 | 05/23/17 14:33 | 9012B |
| Reactive Sulfide | 38.2 | | 1 | 10 | 10 | 10 | mg/Kg | 05/23/17 13:00 | 05/23/17 16:04 | 9034 |

Comments:

U = Not Detected

LOQ = Limit of Quantitation

MDL = Method Detection Limit

LOD = Limit of Detection

D = Dilution

Q = indicates LCS control criteria did not meet requirements

H = Sample Analysis Out Of Hold Time DDC Project No.: SEQNS003/HWQ1195 J = Estimated Value

B = Analyte Found in Associated Method Blank

* = indicates the duplicate analysis is not within control limits.

E = Indicates the reported value is estimated because of the presence of interference.

OR = Over Range

N =Spiked sample recovery not within control limits

HAZ. - 198 Version Date: May 16, 2022



Report of Analysis

Client: Date Collected: LiRo Engineers, Inc. 05/19/17 Project: Colfax St. Queens Phase II Date Received: 05/19/17 Client Sample ID: SB-12-COMP SDG No.: I3269 Lab Sample ID: I3269-29 **TCLP** Matrix: % Solid: Level (low/med): low

| Cas | Parameter | Conc. | Qua | a. D | F MDL | LOD | LOQ / CRQL | Units | Prep Date | Date Ana. | Ana Met. |
|-----------|-----------|-------|-----|------|-------|------|------------|-------|----------------|----------------|----------|
| 7440-38-2 | Arsenic | 25 | U | 1 | 25 | 25.0 | 100 | ug/L | 05/23/17 12:04 | 05/24/17 00:18 | SW6010 |
| 7440-39-3 | Barium | 1230 | | 1 | 40 | 125 | 500 | ug/L | 05/23/17 12:04 | 05/24/17 00:18 | SW6010 |
| 7440-43-9 | Cadmium | 7.5 | U | 1 | 5 | 7.5 | 30 | ug/L | 05/23/17 12:04 | 05/24/17 00:18 | SW6010 |
| 7440-47-3 | Chromium | 12.5 | U | 1 | 11 | 12.5 | 50 | ug/L | 05/23/17 12:04 | 05/24/17 00:18 | SW6010 |
| 7439-92-1 | Lead | 15 | U | 1 | 15 | 15.0 | 60 | ug/L | 05/23/17 12:04 | 05/24/17 00:18 | SW6010 |
| 7439-97-6 | Mercury | 1 | U | 1 | 1 | 1.0 | 2 | ug/L | 05/23/17 14:59 | 05/24/17 10:10 | SW7470A |
| 7782-49-2 | Selenium | 50 | U | 1 | 48 | 50.0 | 100 | ug/L | 05/23/17 12:04 | 05/24/17 00:18 | SW6010 |
| 7440-22-4 | Silver | 12.5 | U | 1 | 12.5 | 12.5 | 50 | ug/L | 05/23/17 12:04 | 05/24/17 00:18 | SW6010 |

Color Before: Colorless Clarity Before: Texture: Clear Color After: Colorless Clarity After: Artifacts: Clear

TCLP METALS Comments:

U = Not Detected

LOQ = Limit of Quantitation

MDL = Method Detection Limit

LOD = Limit of Detection

D = Dilution

Q = indicates LCS control criteria did not meet requirements

J = Estimated Value

B = Analyte Found in Associated Method Blank

* = indicates the duplicate analysis is not within control limits.

E = Indicates the reported value is estimated because of the presence of interference.

OR = Over Range

N =Spiked sample recovery not within control limits HAZ. - 199 $\,$ Version Date: May 16, 2022



Report of Analysis

Client: Date Collected: LiRo Engineers, Inc. 05/19/17 10:45 Project: Colfax St. Queens Phase II Date Received: 05/19/17 SDG No.: Client Sample ID: SB-14-COMP I3269 Lab Sample ID: I3269-30 Matrix: **SOIL** % Solid: 100

| Parameter | Conc. | Qua. | DF | MDL | LOD | LOQ / CRQL | Units | Prep Date | Date Ana. | Ana Met. |
|------------------|-------|------|----|-------|-------|------------|-------|----------------|----------------|----------|
| Corrosivity | 8.3 | | 1 | 0 | 0 | 0 | pН | | 05/22/17 13:51 | 9045C |
| Ignitability | NO | | 1 | 0 | 0 | 0 | oC | | 05/24/17 12:45 | 1030 |
| Reactive Cyanide | 0.025 | U | 1 | 0.025 | 0.025 | 0.05 | mg/Kg | 05/23/17 10:47 | 05/23/17 14:33 | 9012B |
| Reactive Sulfide | 33.3 | | 1 | 10 | 10 | 10 | mg/Kg | 05/23/17 13:00 | 05/23/17 16:08 | 9034 |

Comments:

U = Not Detected

LOQ = Limit of Quantitation

MDL = Method Detection Limit

LOD = Limit of Detection

D = Dilution

Q = indicates LCS control criteria did not meet requirements

H = Sample Analysis Out Of Hold Time DDC Project No.: SEQNS003/HWQ1195 J = Estimated Value

B = Analyte Found in Associated Method Blank

* = indicates the duplicate analysis is not within control limits.

E = Indicates the reported value is estimated because of the presence of interference.

OR = Over Range

N =Spiked sample recovery not within control limits

HAZ. - 200 Version Date: May 16, 2022



Report of Analysis

Client: Date Collected: LiRo Engineers, Inc. 05/19/17 Project: Colfax St. Queens Phase II Date Received: 05/19/17 Client Sample ID: SB-14-COMP SDG No.: I3269 Lab Sample ID: I3269-30 **TCLP** Matrix: % Solid: Level (low/med): low

| Cas | Parameter | Conc. | Qu | a. D | F MDL | LOD | LOQ / CRQL | Units | Prep Date | Date Ana. | Ana Met. |
|-----------|-----------|-------|----|------|-------|------|------------|-------|----------------|----------------|----------|
| 7440-38-2 | Arsenic | 25 | U | 1 | 25 | 25.0 | 100 | ug/L | 05/23/17 12:04 | 05/24/17 12:05 | SW6010 |
| 7440-39-3 | Barium | 906 | | 1 | 40 | 125 | 500 | ug/L | 05/23/17 12:04 | 05/24/17 12:05 | SW6010 |
| 7440-43-9 | Cadmium | 7.5 | U | 1 | 5 | 7.5 | 30 | ug/L | 05/23/17 12:04 | 05/24/17 12:05 | SW6010 |
| 7440-47-3 | Chromium | 12.5 | U | 1 | 11 | 12.5 | 50 | ug/L | 05/23/17 12:04 | 05/24/17 12:05 | SW6010 |
| 7439-92-1 | Lead | 15 | U | 1 | 15 | 15.0 | 60 | ug/L | 05/23/17 12:04 | 05/24/17 12:05 | SW6010 |
| 7439-97-6 | Mercury | 1 | U | 1 | 1 | 1.0 | 2 | ug/L | 05/23/17 14:59 | 05/24/17 10:12 | SW7470A |
| 7782-49-2 | Selenium | 50 | U | 1 | 48 | 50.0 | 100 | ug/L | 05/23/17 12:04 | 05/24/17 12:05 | SW6010 |
| 7440-22-4 | Silver | 12.5 | U | 1 | 12.5 | 12.5 | 50 | ug/L | 05/23/17 12:04 | 05/24/17 12:05 | SW6010 |

Color Before: Colorless Clarity Before: Texture: Clear Color After: Colorless Clarity After: Artifacts: Clear

TCLP METALS Comments:

U = Not Detected

LOQ = Limit of Quantitation

MDL = Method Detection Limit

LOD = Limit of Detection

D = Dilution

Q = indicates LCS control criteria did not meet requirements

J = Estimated Value

B = Analyte Found in Associated Method Blank

* = indicates the duplicate analysis is not within control limits.

E = Indicates the reported value is estimated because of the presence of interference.

OR = Over Range

\$N =\$ Spiked sample recovery not within control limits HAZ. - 201 \$ Version Date: May 16, 2022



FB009205.D

284 Sheffield Street, Mountainside, NJ 07092 Phone: 908 789 8900 Fax: 908 789 8922

Report of Analysis

Client: LiRo Engineers, Inc. Date Collected: 05/18/17

Project: Colfax St. Queens Phase II Date Received: 05/19/17

Client Sample ID: SB-01-COMP SDG No.: 13269

Lab Sample ID: 13269-02 Matrix: SOIL

Analytical Method: 8015B GRO % Moisture: 9.2

Sample Wt/Vol: 5.04 Units: g Final Vol: 5 mL

Soil Aliquot Vol: uL Test: Gasoline Range Organics

Extraction Type: Injection Volume :

GPC Factor: PH:

1

File ID/Qc Batch: Dilution: Date Analyzed Prep Batch ID

CAS Number Parameter Conc. Qualifier MDL LOD LOQ / CRQL Units(Dry Weight) **TARGETS GRO GRO** 24.5 U 13 24.5 49 ug/kg **SURROGATES** 98-08-8 Alpha, Alpha, Alpha-Trifluoroto 14.7 50 - 150 73% SPK: 20

Comments:

U = Not Detected

LOQ = Limit of Quantitation

MDL = Method Detection Limit

LOD = Limit of Detection

E = Value Exceeds Calibration Range

P = Indicates >25% difference for detected concentrations between the two GC columns

Q = indicates LCS control criteria did not meet requirements

M = MS/MSD acceptance criteria did not meet requirements DDC Project No.: SEQNS003/HWQ1195 J = Estimated Value

B = Analyte Found in Associated Method Blank

N = Presumptive Evidence of a Compound

* = Values outside of QC limits

05/25/17 22:20

D = Dilution

S = Indicates estimated value where valid five-point calibration was not performed prior to analyte detection in sample.

Decanted:

FB052517

() = Laboratory InHouse Limit

HAZ. - 202 Version Date: May 16, 2022



Report of Analysis

Client: LiRo Engineers, Inc. Date Collected: 05/18/17

Project: Colfax St. Queens Phase II Date Received: 05/19/17

Client Sample ID: SB-02-COMP SDG No.: I3269

Lab Sample ID: I3269-04 Matrix: SOIL

Analytical Method: 8015B GRO % Moisture: 4.9 Decanted: Sample Wt/Vol: 4.97 Units: g Final Vol: 5 mL

Soil Aliquot Vol: uL Test: Gasoline Range Organics

Extraction Type: Injection Volume :

GPC Factor: PH:

File ID/Qc Batch: Dilution: Date Analyzed Prep Batch ID

FB009206.D 1 05/25/17 22:51 FB052517

| CAS Number | Parameter | Conc. | Qualifier | MDL | LOD LOQ/ | CRQL 1 | Units(Dry Weight) |
|-----------------------|-------------------------------|--------|-----------|----------|----------|--------|-------------------|
| TARGETS
GRO | GRO | 24 | U | 13 | 24 | 48 | ug/kg |
| SURROGATES
98-08-8 | Alpha,Alpha,Alpha-Trifluoroto | 5 15.2 | | 50 - 150 | | 76% | SPK: 20 |

Comments:

U = Not Detected

LOQ = Limit of Quantitation

MDL = Method Detection Limit

LOD = Limit of Detection

E = Value Exceeds Calibration Range

P = Indicates >25% difference for detected concentrations between the two GC columns

Q = indicates LCS control criteria did not meet requirements

M = MS/MSD acceptance criteria did not meet requirements DDC Project No.: SEQNS003/HWQ1195 J = Estimated Value

B = Analyte Found in Associated Method Blank

N = Presumptive Evidence of a Compound

* = Values outside of QC limits

D = Dilution

S = Indicates estimated value where valid five-point calibration was not performed prior to analyte detection in sample.

() = Laboratory InHouse Limit

HAZ. - 203 Version Date: May 16, 2022



FB009207.D

284 Sheffield Street, Mountainside, NJ 07092 Phone: 908 789 8900 Fax: 908 789 8922

Report of Analysis

Client: LiRo Engineers, Inc. Date Collected:

Project: Colfax St. Queens Phase II Date Received:

Project: Colfax St. Queens Phase II Date Received: 05/19/17
Client Sample ID: SB-05-COMP SDG No.: I3269

Lab Sample ID: I3269-06 Matrix: SOIL

Analytical Method: 8015B GRO % Moisture: 9 Decanted: Sample Wt/Vol: 5.01 Units: g Final Vol: 5 mL

Soil Aliquot Vol: uL Test: Gasoline Range Organics

Extraction Type: Injection Volume:

GPC Factor: PH:

1

File ID/Qc Batch: Dilution: Date Analyzed Prep Batch ID

CAS Number Parameter Conc. Qualifier MDL LOD LOQ / CRQL Units(Dry Weight) **TARGETS GRO GRO** 24.5 U 13 24.5 49 ug/kg **SURROGATES** 98-08-8 Alpha, Alpha, Alpha-Trifluoroto 4.6 50 - 150 23% SPK: 20

Comments:

U = Not Detected

LOQ = Limit of Quantitation

MDL = Method Detection Limit

LOD = Limit of Detection

E = Value Exceeds Calibration Range

P = Indicates >25% difference for detected concentrations between the two GC columns

Q = indicates LCS control criteria did not meet requirements

M = MS/MSD acceptance criteria did not meet requirements DDC Project No.: SEQNS003/HWQ1195 J = Estimated Value

B = Analyte Found in Associated Method Blank

N = Presumptive Evidence of a Compound

* = Values outside of QC limits

05/25/17 23:22

D = Dilution

S = Indicates estimated value where valid five-point calibration was not performed prior to analyte detection in sample.

05/18/17

FB052517

() = Laboratory InHouse Limit

HAZ. - 204 Version Date: May 16, 2022



FB009208.D

284 Sheffield Street, Mountainside, NJ 07092 Phone: 908 789 8900 Fax: 908 789 8922

Report of Analysis

Client: LiRo Engineers, Inc. Date Collected: 05/18/17

Project: Colfax St. Queens Phase II Date Received: 05/19/17

Client Sample ID: SB-07-COMP SDG No.: I3269
Lab Sample ID: I3269-08 Matrix: SOIL

Analytical Method: 8015B GRO % Moisture: 5.9 Decanted:

Sample Wt/Vol: 5.03 Units: g Final Vol: 5 mL

Soil Aliquot Vol: uL Test: Gasoline Range Organics

Extraction Type: Injection Volume :

GPC Factor: PH:

1

File ID/Qc Batch: Dilution: Date Analyzed Prep Batch ID

CAS Number Parameter Conc. Qualifier MDL LOD LOQ / CRQL Units(Dry Weight) **TARGETS GRO GRO** 24 U 13 24 48 ug/kg **SURROGATES** 98-08-8 Alpha, Alpha, Alpha-Trifluoroto 15 50 - 150 75% SPK: 20

Comments:

U = Not Detected

LOQ = Limit of Quantitation

MDL = Method Detection Limit

LOD = Limit of Detection

E = Value Exceeds Calibration Range

P = Indicates >25% difference for detected concentrations between the two GC columns

Q = indicates LCS control criteria did not meet requirements

M = MS/MSD acceptance criteria did not meet requirements DDC Project No.: SEQNS003/HWQ1195 J = Estimated Value

B = Analyte Found in Associated Method Blank

N = Presumptive Evidence of a Compound

* = Values outside of QC limits

05/25/17 23:52

FB052517

D = Dilution

S = Indicates estimated value where valid five-point calibration was not performed prior to analyte detection in sample.

() = Laboratory InHouse Limit

HAZ. - 205 Version Date: May 16, 2022



FB009209.D

98-08-8

284 Sheffield Street, Mountainside, NJ 07092 Phone: 908 789 8900 Fax: 908 789 8922

Report of Analysis

Date Collected: Client: LiRo Engineers, Inc.

Project: Colfax St. Queens Phase II Date Received: 05/19/17

Client Sample ID: SB-09-COMP SDG No.: I3269

Lab Sample ID: I3269-10 **SOIL** Matrix:

Analytical Method: 8015B GRO Decanted: Sample Wt/Vol: 5.04 Units: Final Vol: 5 mL g

Soil Aliquot Vol: иL Test: Gasoline Range Organics

Extraction Type: Injection Volume:

PH: GPC Factor:

1

Alpha, Alpha, Alpha-Trifluoroto 3.83

File ID/Qc Batch: Dilution: Date Analyzed Prep Batch ID

CAS Number Parameter Conc. Qualifier MDL LOD LOQ / CRQL Units(Dry Weight) **TARGETS GRO GRO** 23.5 U 13 23.5 47 ug/kg **SURROGATES**

50 - 150

Comments:

U = Not Detected

LOO = Limit of Quantitation

MDL = Method Detection Limit

LOD = Limit of Detection

E = Value Exceeds Calibration Range

P = Indicates >25% difference for detected concentrations between the two GC columns

Q = indicates LCS control criteria did not meet requirements

M = MS/MSD acceptance criteria did not meet requirements DDC Project No.: SEQNS003/HWQ1195

J = Estimated Value

B = Analyte Found in Associated Method Blank

N = Presumptive Evidence of a Compound

* = Values outside of QC limits

D = Dilution

S = Indicates estimated value where valid five-point calibration was not performed prior to analyte detection in sample.

05/18/17

4.9

FB052517

19%

SPK: 20

% Moisture:

05/26/17 0:23

() = Laboratory InHouse Limit

HAZ. - 206 Version Date: May 16, 2022



Report of Analysis

Client: LiRo Engineers, Inc. Date Collected:

Project: Colfax St. Queens Phase II Date Received: 05/19/17

Client Sample ID: SB-13-COMP SDG No.: 13269

Lab Sample ID: 13269-12 Matrix: SOIL

Analytical Method: 8015B GRO % Moisture: 4.9

Sample Wt/Vol: 5.02 Units: g Final Vol: 5 mL

Soil Aliquot Vol: uL Test: Gasoline Range Organics

Extraction Type: Injection Volume:

GPC Factor: PH:

File ID/Qc Batch: Dilution: Date Analyzed Prep Batch ID

FB009210.D 1 05/26/17 0:54 FB052517

| CAS Number | Parameter | Conc. | Qualifier | MDL | LOD LOG | / CRQL | Units(Dry Weight) |
|-----------------------|-----------------------------|---------|-----------|----------|---------|--------|-------------------|
| TARGETS
GRO | GRO | 23.5 | U | 13 | 23.5 | 47 | ug/kg |
| SURROGATES
98-08-8 | Alpha,Alpha,Alpha-Trifluoro | to 16.2 | | 50 - 150 | | 81% | SPK: 20 |

Comments:

U = Not Detected

LOO = Limit of Quantitation

MDL = Method Detection Limit

LOD = Limit of Detection

E = Value Exceeds Calibration Range

P = Indicates >25% difference for detected concentrations between the two GC columns

Q = indicates LCS control criteria did not meet requirements

M = MS/MSD acceptance criteria did not meet requirements DDC Project No.: SEQNS003/HWQ1195 J = Estimated Value

B = Analyte Found in Associated Method Blank

N = Presumptive Evidence of a Compound

* = Values outside of QC limits

D = Dilution

S = Indicates estimated value where valid five-point calibration was not performed prior to analyte detection in sample.

05/18/17

Decanted:

() = Laboratory InHouse Limit

HAZ. - 207 Version Date: May 16, 2022



Report of Analysis

Client: LiRo Engineers, Inc. Date Collected: 05/19/17

Project: Colfax St. Queens Phase II Date Received: 05/19/17

Client Sample ID: SB-03-COMP SDG No.: I3269

Lab Sample ID: I3269-14 Matrix: SOIL

Analytical Method: 8015B GRO % Moisture: 4.7 Decanted: Sample Wt/Vol: 5.04 Units: g Final Vol: 5 mL

Soil Aliquot Vol: uL Test: Gasoline Range Organics

Extraction Type: Injection Volume:

GPC Factor: PH:

File ID/Qc Batch: Dilution: Date Analyzed Prep Batch ID

FB009211.D 1 05/26/17 1:25 FB052517

| CAS Number | Parameter | Conc. | Qualifier | MDL | LOD LOQ/ | CRQL | Units(Dry Weight) |
|-----------------------|-----------------------------|---------|-----------|----------|----------|------|-------------------|
| TARGETS
GRO | GRO | 23.5 | U | 12 | 23.5 | 47 | ug/kg |
| SURROGATES
98-08-8 | Alpha,Alpha,Alpha-Trifluoro | to 15.5 | | 50 - 150 | | 78% | SPK: 20 |

Comments:

U = Not Detected

LOQ = Limit of Quantitation

MDL = Method Detection Limit

LOD = Limit of Detection

E = Value Exceeds Calibration Range

P = Indicates >25% difference for detected concentrations between the two GC columns

Q = indicates LCS control criteria did not meet requirements

M = MS/MSD acceptance criteria did not meet requirements DDC Project No.: SEQNS003/HWQ1195 J = Estimated Value

B = Analyte Found in Associated Method Blank

N = Presumptive Evidence of a Compound

* = Values outside of QC limits

D = Dilution

S = Indicates estimated value where valid five-point calibration was not performed prior to analyte detection in sample.

() = Laboratory InHouse Limit

HAZ. - 208 Version Date: May 16, 2022



Report of Analysis

Client: LiRo Engineers, Inc. Date Collected: 05/19/17

Project: Colfax St. Queens Phase II Date Received: 05/19/17

Client Sample ID: SB-06-COMP SDG No.: 13269

Lab Sample ID: I3269-16 Matrix: SOIL

Analytical Method: 8015B GRO % Moisture: 11

Sample Wt/Vol: 5.04 Units: g Final Vol: 5 mL

Soil Aliquot Vol: uL Test: Gasoline Range Organics

Extraction Type: Injection Volume :

GPC Factor: PH:

File ID/Qc Batch: Dilution: Date Analyzed Prep Batch ID

FB009231.D 1 05/26/17 18:32 FB052617

| CAS Number | Parameter | Conc. | Qualifier | MDL | LOD LOQ | CRQL | Units(Dry Weight) |
|-----------------------|------------------------------|---------|-----------|----------|---------|------|-------------------|
| TARGETS
GRO | GRO | 16 | J | 13 | 25 | 50 | ug/kg |
| SURROGATES
98-08-8 | Alpha,Alpha,Alpha-Trifluorot | to 15.2 | | 50 - 150 | | 76% | SPK: 20 |

Comments:

U = Not Detected

LOQ = Limit of Quantitation

MDL = Method Detection Limit

LOD = Limit of Detection

E = Value Exceeds Calibration Range

P = Indicates >25% difference for detected concentrations between the two GC columns

Q = indicates LCS control criteria did not meet requirements

M = MS/MSD acceptance criteria did not meet requirements DDC Project No.: SEQNS003/HWQ1195

J = Estimated Value

B = Analyte Found in Associated Method Blank

N = Presumptive Evidence of a Compound

* = Values outside of QC limits

D = Dilution

S = Indicates estimated value where valid five-point calibration was not performed prior to analyte detection in sample.

Decanted:

() = Laboratory InHouse Limit

HAZ. - 209 Version Date: May 16, 2022



Report of Analysis

Client: LiRo Engineers, Inc. Date Collected: 05/19/17

Project: Colfax St. Oueens Phase II Date Received: 05/19/17

Project: Colfax St. Queens Phase II Date Received: 05/19/17
Client Sample ID: SB-12-COMP SDG No.: I3269

Lab Sample ID: 13269-18 Matrix: SOIL

Analytical Method: 8015B GRO % Moisture: 4.7 Decanted: Sample Wt/Vol: 5.01 Units: g Final Vol: 5 mL

Soil Aliquot Vol: uL Test: Gasoline Range Organics

Extraction Type: Injection Volume:

GPC Factor: PH:

File ID/Qc Batch: Dilution: Date Analyzed Prep Batch ID

FB009232.D 1 05/26/17 19:03 FB052617

| CAS Number | Parameter | Conc. | Qualifier | MDL | LOD LOQ/ | CRQL | Units(Dry Weight) |
|-----------------------|------------------------------|---------|-----------|----------|----------|------|-------------------|
| TARGETS
GRO | GRO | 23.5 | U | 13 | 23.5 | 47 | ug/kg |
| SURROGATES
98-08-8 | Alpha,Alpha,Alpha-Trifluorot | to 16.3 | | 50 - 150 | | 81% | SPK: 20 |

Comments:

U = Not Detected

LOQ = Limit of Quantitation

MDL = Method Detection Limit

LOD = Limit of Detection

E = Value Exceeds Calibration Range

P = Indicates >25% difference for detected concentrations between the two GC columns

Q = indicates LCS control criteria did not meet requirements

M = MS/MSD acceptance criteria did not meet requirements DDC Project No.: SEQNS003/HWQ1195

J = Estimated Value

B = Analyte Found in Associated Method Blank

N = Presumptive Evidence of a Compound

* = Values outside of QC limits

D = Dilution

S = Indicates estimated value where valid five-point calibration was not performed prior to analyte detection in sample.

() = Laboratory InHouse Limit

HAZ. - 210 Version Date: May 16, 2022



Report of Analysis

Client: LiRo Engineers, Inc. Date Collected: 05/19/17

Project: Colfax St. Queens Phase II Date Received: 05/19/17

Project: Colfax St. Queens Phase II Date Received: 05/19/17
Client Sample ID: SB-14-COMP SDG No.: 13269

Lab Sample ID: I3269-20 Matrix: SOIL

Analytical Method: 8015B GRO % Moisture: 4.4 Decanted: Sample Wt/Vol: 5.03 Units: g Final Vol: 5 mL

Soil Aliquot Vol: uL Test: Gasoline Range Organics

Extraction Type: Injection Volume:

GPC Factor: PH:

File ID/Qc Batch: Dilution: Date Analyzed Prep Batch ID

FB009233.D 1 05/26/17 19:34 FB052617

| CAS Number | Parameter | Conc. | Qualifier | MDL | LOD LOQ/ | CRQL | Units(Dry Weight) |
|-----------------------|------------------------------|--------|-----------|----------|----------|------|-------------------|
| TARGETS
GRO | GRO | 23.5 | U | 12 | 23.5 | 47 | ug/kg |
| SURROGATES
98-08-8 | Alpha,Alpha,Alpha-Trifluorot | o 15.8 | | 50 - 150 | | 79% | SPK: 20 |

Comments:

U = Not Detected

LOQ = Limit of Quantitation

MDL = Method Detection Limit

LOD = Limit of Detection

E = Value Exceeds Calibration Range

P = Indicates >25% difference for detected concentrations between the two GC columns

Q = indicates LCS control criteria did not meet requirements

M = MS/MSD acceptance criteria did not meet requirements DDC Project No.: SEQNS003/HWQ1195

J = Estimated Value

B = Analyte Found in Associated Method Blank

N = Presumptive Evidence of a Compound

* = Values outside of QC limits

D = Dilution

S = Indicates estimated value where valid five-point calibration was not performed prior to analyte detection in sample.

() = Laboratory InHouse Limit

HAZ. - 211 Version Date: May 16, 2022



DATA FOR

VOLATILE ORGANICS SEMI-VOLATILE ORGANICS GC SEMI-VOLATILES METALS GENERAL CHEMISTRY

PROJECT NAME: COLFAX ST. QUEENS PHASE II

LIRO ENGINEERS, INC. 690 Delaware Ave.

Buffalo, NY - 14209

Phone No: 716-882-5476

ORDER ID: I3271

ATTENTION: Amy Hewson







Date: 05/26/2017 Dear Amy Hewson, 3 soil samples for the Colfax St. Queens Phase II project were received on 05/19/2017. The analytical fax results for those samples requested for an expedited turn around time may be seen in this report. Please contact me if you have any questions or concerns regarding this report. The invoice for this workorder is also attached to the e-mail. Regards, Loreana Davi Loreana@chemtech.net



284 Sheffield Street, Mountainside, NJ 07092 (908) 789-8900 Fax (908) 789-8922 www.chemtech.net

| CHEMTECH PF | ROJECT NO. |
|-------------|------------|
| QUOTE NO. | 13871 |
| COC Number | 041310 |

| | CLIENT INFORMATION | | | | | | | | | - | | | | - | | | | | On the second |
|--|----------------------------------|--------------------------------------|--------------------------------------|--|--|-------------|--------------|--------------|-------|--|---|-----------------|--|--------|---|--------------|------------|--------------------------|--|
| | REPORT TO BE SENT TO: | | | | CLIENT PI | ROJECT IN | | TION
WEN | 1.0 | OVDV- | | | | CLIEN | r BILLII | NG INFO | DRMATIO | N | |
| COMPANY: | Ulo Engineers, Inc. | PROJEC | TNA | ME: | , | ∧ (C | Mi | un | 1/000 | | BILL T | O: | | Sal | ME | , | PO#: | | |
| ADDRESS: 7 | 03 Loriner street | PROJEC | 15- | - (X.
).: |)B- 02 | LOCAT | ΓΙΟΝ: | QUE | 2en | s N |)
ADDR | ESS. | | | | | | | |
| CITY: BYO | 0 Klyn STATE: (194 ZIP: 1211 | 1 | | | | mu | | | |) | CITY: | | | | *************************************** | OTAT | | 716 | |
| ATTENTION: | Amy Hewson | e-mail: | | | JSON. | /15 | 1 1 | 0. C | | | ATTEN | ITION | | | | STAT | | ZIP: | |
| PHONE: 46 | 882 5476 FAX: | PHONE: | | | - | | | _ | 000 | | ATTE | TION. | | | ANA | PHO | 4 | | |
| | DATA TURNAROUND INFORMATION | PHONE. | | DATA | DELIVE | RABLE INI | X: | TION | | | | | $\overline{}$ | X | N) | | XOY | | / / |
| FAX:
HARD COPY: _
EDD:
PREAPPROVI
* STANDARD T | LEVEL
LEVEL
LEVEL
LEVEL | _ 1: R
_ 2: R
_ 3: R
_ 4: R | lesult
lesult
lesult
lesult | s only
s + QC
s (plus re | | others_ | | 2 | 0 k | \\\\\\\\\\\\\\\\\\\\\\\\\\\\\\\\\\\\\\ | <u> </u> | 60° | | 201 | 9 | | | | |
| СНЕМТЕСН | | | | IPLE | SAN | IPLE | ES | | | | PRES | SERVA | TIVES | | 141.
141. | | | COMME | STV |
| SAMPLE | PROJECT SAMPLE IDENTIFICATION | SAMPLE | | PE | | ECTION | # OF BOTTLES | E | | | | | | | | | | | servatives |
| ID | SAMPLE IDENTIFICATION | MATRIX | сомь | GRAB | DATE | TIME | OF B | 1 | 2 | <u> </u> | | | / | | | | A-H
C-H | 1CI B
1₂SO₄ D
CE F | −HNO₃
NaOH |
| 1. | 5B-17-17.5-18.01 | soil | Ŭ | X | 51917 | 1155 | * | - | 2 | 3 | 4 | 5 | 6 | 7 | 8 | 9 | | | Company of the Compan |
| 2. | SB-17-COMP | Soil | X | , | | 1200 | 3 | | | | | | | | ļ | - | | 40z | |
| 3. | | 7011 | | | | 1/200 | | | | | | | | | | | 11×4 | OZ | (×8°02. |
| 4. | | | | | | | | | | | | | | | | | | | |
| 5. | | | | | | | | | | | | | | | | | | | |
| 6. | | | | | | | | | | 1 | *************************************** | | | | | | | | |
| 7. | | | | | | | | | | | | | | | | | | · | |
| 8. | | | | | | | | | | | | | | | | | | | |
| 9. | | | | | | | | | | | | | | | | | | | |
| 10. | | | | | | | | | | | | | | | | | | | |
| | SAMPLE CUSTODY MUST BE DO | MENTE | D BE | LOW | EACH TI | ME SAMP | LES C | HANGE | POSS | SESSIO | N INCL | UDING | COLLE | IER DI | IVER | v | | | |
| RELINQUISHED BY | (1 | _ | | Condit
MeO | ions of bott
H extraction
ments: | es or c | olers at | receipt | t: [| Comp | liant | П | Non Cor | | Co | | p
er?: | Fig. | |
| 2. RELINQUISHED BY | | | | | | | | | | | | | | | | | | 1 | |
| 3. | 5-19-17 3. | 1 | | and the same of th | Page | | of | | SI | HIPPED ' | VIA: CL
CH | IENT:
IEMTEC | HANDOELIVERED OVERNIGHT Shipment Complete: | | | | | | |

Report of Analysis

Client:LiRo Engineers, Inc.Date Collected:05/19/17Project:Colfax St. Queens Phase IIDate Received:05/19/17Client Sample ID:SB-17-17.5-18.0SDG No.:13271

Lab Sample ID: I3271-01 Matrix: SOIL
Analytical Method: SW8260 % Moisture: 4.1

Sample Wt/Vol: 5 Units: g Final Vol: 5000 uL

Soil Aliquot Vol: uL Test: VOCMS Group1

GC Column: RTX-VMS ID: 0.18 Level: LOW

File ID/Qc Batch: Dilution: Prep Date Date Analyzed Prep Batch ID
VD053535.D 1 05/22/17 20:42 VD052217

| CAS Number | Parameter | Conc. | Qualifier | MDL | LOD | LOQ / CRQL | Units(Dry Weight) |
|------------|--------------------------------|-------|-----------|------|------|------------|-------------------|
| TARGETS | | | | | | | |
| 75-71-8 | Dichlorodifluoromethane | 0.52 | U | 0.52 | 0.52 | 5.2 | ug/Kg |
| 74-87-3 | Chloromethane | 0.52 | U | 0.52 | 0.52 | 5.2 | ug/Kg |
| 75-01-4 | Vinyl Chloride | 0.52 | U | 0.52 | 0.52 | 5.2 | ug/Kg |
| 74-83-9 | Bromomethane | 1 | U | 1 | 1 | 5.2 | ug/Kg |
| 75-00-3 | Chloroethane | 0.52 | U | 0.52 | 0.52 | 5.2 | ug/Kg |
| 75-69-4 | Trichlorofluoromethane | 0.52 | U | 0.52 | 0.52 | 5.2 | ug/Kg |
| 76-13-1 | 1,1,2-Trichlorotrifluoroethane | 0.52 | U | 0.52 | 0.52 | 5.2 | ug/Kg |
| 75-65-0 | Tert butyl alcohol | 26.1 | U | 7.7 | 26.1 | 26.1 | ug/Kg |
| 75-35-4 | 1,1-Dichloroethene | 0.52 | U | 0.52 | 0.52 | 5.2 | ug/Kg |
| 67-64-1 | Acetone | 2.6 | U | 2.6 | 2.6 | 26.1 | ug/Kg |
| 75-15-0 | Carbon Disulfide | 0.52 | U | 0.52 | 0.52 | 5.2 | ug/Kg |
| 1634-04-4 | Methyl tert-butyl Ether | 0.52 | U | 0.52 | 0.52 | 5.2 | ug/Kg |
| 79-20-9 | Methyl Acetate | 1 | U | 1 | 1 | 5.2 | ug/Kg |
| 75-09-2 | Methylene Chloride | 0.52 | U | 0.52 | 0.52 | 5.2 | ug/Kg |
| 156-60-5 | trans-1,2-Dichloroethene | 0.52 | U | 0.52 | 0.52 | 5.2 | ug/Kg |
| 75-34-3 | 1,1-Dichloroethane | 0.52 | U | 0.52 | 0.52 | 5.2 | ug/Kg |
| 110-82-7 | Cyclohexane | 0.52 | U | 0.52 | 0.52 | 5.2 | ug/Kg |
| 78-93-3 | 2-Butanone | 7.8 | U | 3.2 | 7.8 | 26.1 | ug/Kg |
| 56-23-5 | Carbon Tetrachloride | 0.52 | U | 0.52 | 0.52 | 5.2 | ug/Kg |
| 156-59-2 | cis-1,2-Dichloroethene | 0.52 | U | 0.52 | 0.52 | 5.2 | ug/Kg |
| 74-97-5 | Bromochloromethane | 0.52 | U | 0.52 | 0.52 | 5.2 | ug/Kg |
| 67-66-3 | Chloroform | 0.52 | U | 0.52 | 0.52 | 5.2 | ug/Kg |
| 71-55-6 | 1,1,1-Trichloroethane | 0.52 | U | 0.52 | 0.52 | 5.2 | ug/Kg |
| 108-87-2 | Methylcyclohexane | 0.52 | U | 0.52 | 0.52 | 5.2 | ug/Kg |
| 71-43-2 | Benzene | 0.52 | U | 0.4 | 0.52 | 5.2 | ug/Kg |
| 107-06-2 | 1,2-Dichloroethane | 0.52 | U | 0.52 | 0.52 | 5.2 | ug/Kg |
| 79-01-6 | Trichloroethene | 0.52 | U | 0.52 | 0.52 | 5.2 | ug/Kg |
| 78-87-5 | 1,2-Dichloropropane | 0.52 | U | 0.27 | 0.52 | 5.2 | ug/Kg |
| 75-27-4 | Bromodichloromethane | 0.52 | U | 0.52 | 0.52 | 5.2 | ug/Kg |
| 108-10-1 | 4-Methyl-2-Pentanone | 2.6 | U | 2.6 | 2.6 | 26.1 | ug/Kg |
| 108-88-3 | Toluene | 0.52 | U | 0.52 | 0.52 | 5.2 | ug/Kg |
| 10061-02-6 | t-1,3-Dichloropropene | 0.52 | U | 0.52 | 0.52 | 5.2 | ug/Kg |

DDC Project No.: SEQNS003/HWQ1195 HAZ. - 215 Version Date: May 16, 2022

Report of Analysis

Client: LiRo Engineers, Inc. Date Collected: 05/19/17

Project: Colfax St. Queens Phase II Date Received: 05/19/17

Client Separate ID: SPC No. 12/271

Client Sample ID: SB-17-17.5-18.0 SDG No.: I3271

Lab Sample ID: I3271-01 Matrix: SOIL

Analytical Method: SW8260 % Moisture: 4.1

Sample Wt/Vol: 5 Units: g Final Vol: 5000 uL

Soil Aliquot Vol: uL Test: VOCMS Group1

GC Column: RTX-VMS ID: 0.18 Level: LOW

File ID/Qc Batch: Dilution: Prep Date Date Analyzed Prep Batch ID

VD053535.D 1 05/22/17 20:42 VD052217

| CAS Number | Parameter | Conc. | Qualifier | MDL | LOD | LOQ / CRQL | Units(Dry Weight) |
|---------------|-----------------------------|--------|-----------|----------|------|------------|-------------------|
| 10061-01-5 | cis-1,3-Dichloropropene | 0.52 | U | 0.52 | 0.52 | 5.2 | ug/Kg |
| 79-00-5 | 1,1,2-Trichloroethane | 1 | U | 0.94 | 1 | 5.2 | ug/Kg |
| 591-78-6 | 2-Hexanone | 2.6 | U | 2.6 | 2.6 | 26.1 | ug/Kg |
| 124-48-1 | Dibromochloromethane | 0.52 | U | 0.52 | 0.52 | 5.2 | ug/Kg |
| 106-93-4 | 1,2-Dibromoethane | 0.52 | U | 0.52 | 0.52 | 5.2 | ug/Kg |
| 127-18-4 | Tetrachloroethene | 0.52 | U | 0.52 | 0.52 | 5.2 | ug/Kg |
| 108-90-7 | Chlorobenzene | 0.52 | U | 0.52 | 0.52 | 5.2 | ug/Kg |
| 100-41-4 | Ethyl Benzene | 0.52 | U | 0.52 | 0.52 | 5.2 | ug/Kg |
| 179601-23-1 | m/p-Xylenes | 1 | U | 0.75 | 1 | 10.4 | ug/Kg |
| 95-47-6 | o-Xylene | 0.52 | U | 0.52 | 0.52 | 5.2 | ug/Kg |
| 100-42-5 | Styrene | 0.52 | U | 0.47 | 0.52 | 5.2 | ug/Kg |
| 75-25-2 | Bromoform | 1.6 | U | 0.77 | 1.6 | 5.2 | ug/Kg |
| 98-82-8 | Isopropylbenzene | 0.52 | U | 0.5 | 0.52 | 5.2 | ug/Kg |
| 79-34-5 | 1,1,2,2-Tetrachloroethane | 0.52 | U | 0.48 | 0.52 | 5.2 | ug/Kg |
| 541-73-1 | 1,3-Dichlorobenzene | 0.52 | U | 0.39 | 0.52 | 5.2 | ug/Kg |
| 106-46-7 | 1,4-Dichlorobenzene | 0.52 | U | 0.43 | 0.52 | 5.2 | ug/Kg |
| 95-50-1 | 1,2-Dichlorobenzene | 0.52 | U | 0.52 | 0.52 | 5.2 | ug/Kg |
| 96-12-8 | 1,2-Dibromo-3-Chloropropane | 5.2 | U | 0.91 | 5.2 | 5.2 | ug/Kg |
| 120-82-1 | 1,2,4-Trichlorobenzene | 0.52 | U | 0.52 | 0.52 | 5.2 | ug/Kg |
| 87-61-6 | 1,2,3-Trichlorobenzene | 1 | U | 0.52 | 1 | 5.2 | ug/Kg |
| SURROGATES | | | | | | | |
| 17060-07-0 | 1,2-Dichloroethane-d4 | 56.2 | | 56 - 120 | | 112% | SPK: 50 |
| 1868-53-7 | Dibromofluoromethane | 50.3 | | 57 - 135 | | 101% | SPK: 50 |
| 2037-26-5 | Toluene-d8 | 46.3 | | 67 - 123 | | 93% | SPK: 50 |
| 460-00-4 | 4-Bromofluorobenzene | 42.7 | | 33 - 141 | | 85% | SPK: 50 |
| INTERNAL STAR | | | | | | | |
| 363-72-4 | Pentafluorobenzene | 257617 | 6.18 | | | | |
| 540-36-3 | 1,4-Difluorobenzene | 416094 | 7.3 | | | | |
| 3114-55-4 | Chlorobenzene-d5 | 403391 | 11.47 | | | | |
| 3855-82-1 | 1,4-Dichlorobenzene-d4 | 203767 | 13.82 | | | | |



Project:

284 Sheffield Street, Mountainside, NJ 07092 Phone: 908 789 8900 Fax: 908 789 8922

Report of Analysis

Client: LiRo Engineers, Inc.

Colfax St. Queens Phase II

Client Sample ID: SB-17-17.5-18.0

Lab Sample ID: I3271-01

Analytical Method: SW8260

Sample Wt/Vol: 5 Units: g

Soil Aliquot Vol: uL

GC Column: RTX-VMS ID: 0.18

Date Collected:

05/19/17

Date Received:

05/19/17

Io.: I3271

SDG No.:

Matrix:

% Moisture:

Final Vol:

SOIL

4.1 5000

uL

Test:

VOCMS Group1

Level: LOW

File ID/Qc Batch:

VD053535.D

Dilution:

Prep Date

Date Analyzed

Prep Batch ID

05/22/17 20:42

VD052217

CAS Number

Parameter

Conc.

Qualifier

MDL

LOD LOQ/CRQL

OL Units

U = Not Detected

LOQ = Limit of Quantitation

MDL = Method Detection Limit

LOD = Limit of Detection

E = Value Exceeds Calibration Range

Q = indicates LCS control criteria did not meet requirements

M = MS/MSD acceptance criteria did not meet requirements

J = Estimated Value

B = Analyte Found in Associated Method Blank

N = Presumptive Evidence of a Compound

* = Values outside of QC limits

D = Dilution

() = Laboratory InHouse Limit

DDC Project No.: SEQNS003/HWQ1195 HAZ. - 217 Version Date: May 16, 2022



Report of Analysis

Client: LiRo Engineers, Inc. Date Collected: 05/19/17

Project: Colfax St. Queens Phase II Date Received: 05/19/17

Client Sample ID: SB-17-COMP SDG No.: 13271

Lab Sample ID: 13271-02 Matrix: SOIL

Analytical Method: 8015B DRO % Moisture: 7.7 Decanted:

Sample Wt/Vol: 30.1 Units: g Final Vol: 1 mL

Soil Aliquot Vol: uL Test: Diesel Range Organics

Extraction Type: Injection Volume :

GPC Factor: PH:

File ID/Qc Batch: Dilution: Prep Date Date Analyzed Prep Batch ID

FD014826.D 1 05/22/17 08:00 05/24/17 11:55 PB99174

| CAS Number | Parameter | Conc. | Qualifier | MDL | LOD LOQ/ | CRQL | Units(Dry Weight) |
|--------------------------|-----------------|-------|-----------|----------|----------|------|-------------------|
| TARGETS
DRO | DRO | 4427 | | 900 | 900 | 1800 | ug/kg |
| SURROGATES
16416-32-3 | Tetracosane-d50 | 17.4 | | 37 - 130 | | 87% | SPK: 20 |

Comments:

U = Not Detected

LOQ = Limit of Quantitation

MDL = Method Detection Limit

LOD = Limit of Detection

E = Value Exceeds Calibration Range

P = Indicates >25% difference for detected concentrations between the two GC columns

Q = indicates LCS control criteria did not meet requirements

M = MS/MSD acceptance criteria did not meet requirements DDC Project No.: SEQNS003/HWQ1195

J = Estimated Value

B = Analyte Found in Associated Method Blank

N = Presumptive Evidence of a Compound

* = Values outside of QC limits

D = Dilution

S = Indicates estimated value where valid five-point calibration was not performed prior to analyte detection in sample.

() = Laboratory InHouse Limit

HAZ. - 218 Version Date: May 16, 2022



Report of Analysis

Client: LiRo Engineers, Inc. Date Collected: 05/19/17

Project: Colfax St. Queens Phase II Date Received: 05/19/17

Client Sample ID: SB-17-COMP SDG No.: I3271

Lab Sample ID: 13271-02 Matrix: SOIL

Analytical Method: 8015B GRO % Moisture: 7.7

Sample Wt/Vol: 4.96 Units: g Final Vol: 5 mL

Soil Aliquot Vol: uL Test: Gasoline Range Organics

Extraction Type: Injection Volume:

GPC Factor: PH:

File ID/Qc Batch: Dilution: Date Analyzed Prep Batch ID FB009216.D 1 05/26/17 4:00 FB052517

| _ (| CAS Number | Parameter | Conc. | Qualifier | MDL | LOD LOQ/ | CRQL | Units(Dry Weight) |
|-----|-----------------------|-------------------------------|-------|-----------|----------|----------|------|-------------------|
| | TARGETS
GRO | GRO | 24.5 | U | 13 | 24.5 | 49 | ug/kg |
| | SURROGATES
98-08-8 | Alpha,Alpha,Alpha-Trifluoroto | o 15 | | 50 - 150 | | 75% | SPK: 20 |

Comments:

U = Not Detected

LOQ = Limit of Quantitation

MDL = Method Detection Limit

LOD = Limit of Detection

E = Value Exceeds Calibration Range

P = Indicates >25% difference for detected concentrations between the two GC columns

Q = indicates LCS control criteria did not meet requirements

M = MS/MSD acceptance criteria did not meet requirements DDC Project No.: SEQNS003/HWQ1195

J = Estimated Value

B = Analyte Found in Associated Method Blank

N = Presumptive Evidence of a Compound

* = Values outside of QC limits

D = Dilution

S = Indicates estimated value where valid five-point calibration was not performed prior to analyte detection in sample.

Decanted:

() = Laboratory InHouse Limit

HAZ. - 219 Version Date: May 16, 2022



Report of Analysis

Client: Date Collected: LiRo Engineers, Inc. 05/19/17 12:00 Project: Colfax St. Queens Phase II Date Received: 05/19/17 SDG No.: Client Sample ID: SB-17-COMP I3271 Lab Sample ID: I3271-02 Matrix: **SOIL** % Solid: 92.3

| Parameter | Conc. | Qua. | DF MDL | LOD | LOQ / CRQL | Units | Prep Date | Date Ana. | Ana Met. |
|--------------|-------|------|--------|-----|------------|----------|-----------|----------------|----------|
| Paint Filter | 1 | U | 1 1 | 1 | 1 | m1/100gm | | 05/24/17 17:55 | 1 9095 A |

Comments:

U = Not Detected

LOQ = Limit of Quantitation

MDL = Method Detection Limit

LOD = Limit of Detection

D = Dilution

Q = indicates LCS control criteria did not meet requirements

H = Sample Analysis Out Of Hold Time DDC Project No.: SEQNS003/HWQ1195 J = Estimated Value

B = Analyte Found in Associated Method Blank

* = indicates the duplicate analysis is not within control limits.

E = Indicates the reported value is estimated because of the presence of interference.

OR = Over Range

N =Spiked sample recovery not within control limits

HAZ. - 220 Version Date: May 16, 2022



Report of Analysis

Client: Date Collected: LiRo Engineers, Inc. 05/19/17 Project: Colfax St. Queens Phase II Date Received: 05/19/17 SDG No.: Client Sample ID: SB-17-COMP I3271 Lab Sample ID: I3271-02 **SOIL** Matrix: Analytical Method: SW8082A % Moisture: 7.7 Decanted: Sample Wt/Vol: 30.06 Units: Final Vol: 10000 иL g PCB Soil Aliquot Vol: иL Test: Extraction Type: Injection Volume 1.0 PH: GPC Factor:

 File ID/Qc Batch:
 Dilution:
 Prep Date
 Date Analyzed
 Prep Batch ID

 PQ017946.D
 1
 05/24/17 08:11
 05/25/17 15:50
 PB99247

| CAS Number | Parameter | Conc. | Qualifier | MDL | LOD LO | Q / CRQL | Units(Dry Weight) |
|------------|----------------------|-------|-----------|----------|--------|----------|-------------------|
| TARGETS | | | | | | | |
| 12674-11-2 | Aroclor-1016 | 3.6 | U | 3.6 | 3.6 | 18.4 | ug/kg |
| 11104-28-2 | Aroclor-1221 | 3.6 | U | 3.6 | 3.6 | 18.4 | ug/kg |
| 11141-16-5 | Aroclor-1232 | 3.6 | U | 3.6 | 3.6 | 18.4 | ug/kg |
| 53469-21-9 | Aroclor-1242 | 3.6 | U | 3.6 | 3.6 | 18.4 | ug/kg |
| 12672-29-6 | Aroclor-1248 | 3.6 | U | 3.6 | 3.6 | 18.4 | ug/kg |
| 11097-69-1 | Aroclor-1254 | 3.6 | U | 1.6 | 3.6 | 18.4 | ug/kg |
| 37324-23-5 | Aroclor-1262 | 3.6 | U | 3.6 | 3.6 | 18.4 | ug/kg |
| 11100-14-4 | Aroclor-1268 | 3.6 | U | 3.6 | 3.6 | 18.4 | ug/kg |
| 11096-82-5 | Aroclor-1260 | 3.6 | U | 3.6 | 3.6 | 18.4 | ug/kg |
| SURROGATES | | | | | | | |
| 877-09-8 | Tetrachloro-m-xylene | 23.9 | | 10 - 166 | | 119% | SPK: 20 |
| 2051-24-3 | Decachlorobiphenyl | 18.8 | | 60 - 125 | | 94% | SPK: 20 |

Comments:

U = Not Detected

LOO = Limit of Quantitation

MDL = Method Detection Limit

LOD = Limit of Detection

E = Value Exceeds Calibration Range

P = Indicates >25% difference for detected concentrations between the two GC columns

Q = indicates LCS control criteria did not meet requirements

M = MS/MSD acceptance criteria did not meet requirements DDC Project No.: SEQNS003/HWQ1195

J = Estimated Value

B = Analyte Found in Associated Method Blank

N = Presumptive Evidence of a Compound

* = Values outside of QC limits

D = Dilution

S = Indicates estimated value where valid five-point calibration was not performed prior to analyte detection in sample.

() = Laboratory InHouse Limit

HAZ. - 221 Version Date: May 16, 2022



Report of Analysis

Client: LiRo Engineers, Inc. Date Collected: 05/19/17

Project: Colfax St. Queens Phase II Date Received: 05/19/17

Client Sample ID: SB-17-COMP SDG No.: 13271
Lab Sample ID: 13271-02 Matrix: SOIL

Analytical Method: SW8270 % Moisture: 7.7

Sample Wt/Vol: 30.03 Units: g Final Vol: 1000 uL

Soil Aliquot Vol: uL Test: SVOC-PAH

Extraction Type: Decanted: N Level: LOW

Injection Volume : GPC Factor : 1.0 GPC Cleanup : N PH :

File ID/Qc Batch: Dilution: Prep Date Date Analyzed Prep Batch ID

BF095378.D 1 05/23/17 08:55 05/24/17 08:02 PB99196

| BF095378.D | 1 | 05/23/1/ 08 | 5:55 | 05/24/1/ (| 08:02 | PB99196 | |
|--------------|------------------------|-------------|-----------|------------|-------|------------|-------------------|
| CAS Number | Parameter | Conc. | Qualifier | MDL | LOD | LOQ / CRQL | Units(Dry Weight) |
| TARGETS | | | | | | | |
| 91-20-3 | Naphthalene | 36.1 | U | 12.4 | 36.1 | 360 | ug/Kg |
| 208-96-8 | Acenaphthylene | 36.1 | U | 9.1 | 36.1 | 360 | ug/Kg |
| 83-32-9 | Acenaphthene | 36.1 | U | 10.2 | 36.1 | 360 | ug/Kg |
| 86-73-7 | Fluorene | 36.1 | U | 13.6 | 36.1 | 360 | ug/Kg |
| 85-01-8 | Phenanthrene | 36.1 | U | 9.7 | 36.1 | 360 | ug/Kg |
| 120-12-7 | Anthracene | 36.1 | U | 7.4 | 36.1 | 360 | ug/Kg |
| 206-44-0 | Fluoranthene | 36.1 | U | 7.3 | 36.1 | 360 | ug/Kg |
| 129-00-0 | Pyrene | 36.1 | U | 8.7 | 36.1 | 360 | ug/Kg |
| 56-55-3 | Benzo(a)anthracene | 36.1 | U | 17.2 | 36.1 | 360 | ug/Kg |
| 218-01-9 | Chrysene | 36.1 | U | 16.3 | 36.1 | 360 | ug/Kg |
| 205-99-2 | Benzo(b)fluoranthene | 36.1 | U | 11.8 | 36.1 | 360 | ug/Kg |
| 207-08-9 | Benzo(k)fluoranthene | 36.1 | U | 17 | 36.1 | 360 | ug/Kg |
| 50-32-8 | Benzo(a)pyrene | 36.1 | U | 7.8 | 36.1 | 360 | ug/Kg |
| 193-39-5 | Indeno(1,2,3-cd)pyrene | 36.1 | U | 12 | 36.1 | 360 | ug/Kg |
| 53-70-3 | Dibenzo(a,h)anthracene | 36.1 | U | 10.4 | 36.1 | 360 | ug/Kg |
| 191-24-2 | Benzo(g,h,i)perylene | 36.1 | U | 14.6 | 36.1 | 360 | ug/Kg |
| SURROGATES | | | | | | | |
| 4165-60-0 | Nitrobenzene-d5 | 71.6 | | 31 - 132 | | 72% | SPK: 100 |
| 321-60-8 | 2-Fluorobiphenyl | 80.1 | | 39 - 123 | | 80% | SPK: 100 |
| 1718-51-0 | Terphenyl-d14 | 80.5 | | 37 - 115 | | 80% | SPK: 100 |
| INTERNAL STA | ANDARDS | | | | | | |
| 3855-82-1 | 1,4-Dichlorobenzene-d4 | 104855 | 7.75 | | | | |
| 1146-65-2 | Naphthalene-d8 | 423301 | 9.78 | | | | |
| 15067-26-2 | Acenaphthene-d10 | 189948 | 12.61 | | | | |
| 1517-22-2 | Phenanthrene-d10 | 300768 | 15.02 | | | | |
| 1719-03-5 | Chrysene-d12 | 176652 | 18.69 | | | | |
| 1520-96-3 | Perylene-d12 | 177757 | 20.37 | | | | |
| | | | | | | | |



Project:

Report of Analysis

Date Collected:

Date Received:

SDG No.:

% Moisture:

Final Vol:

Test:

Matrix:

05/19/17

05/19/17

I3271

SOIL

7.7

1000

SVOC-PAH

uL

Client: LiRo Engineers, Inc.

Colfax St. Queens Phase II

Client Sample ID: SB-17-COMP

Lab Sample ID: I3271-02

Analytical Method: SW8270

Sample Wt/Vol: 30.03 Units: g

Soil Aliquot Vol: uL

Extraction Type: Decanted: N Level: LOW

Injection Volume: GPC Factor: 1.0 GPC Cleanup: N PH:

File ID/Qc Batch: Dilution: Prep Date Date Analyzed Prep Batch ID

BF095378.D 1 05/23/17 08:55 05/24/17 08:02 PB99196

CAS Number Parameter Conc. Qualifier MDL LOD LOQ/CRQL Units

U = Not Detected

LOQ = Limit of Quantitation

MDL = Method Detection Limit

LOD = Limit of Detection

E = Value Exceeds Calibration Range

Q = indicates LCS control criteria did not meet requirements

M = MS/MSD acceptance criteria did not meet requirements DDC Project No.: SEQNS003/HWQ1195

J = Estimated Value

B = Analyte Found in Associated Method Blank

N = Presumptive Evidence of a Compound

* = Values outside of QC limits

D = Dilution

() = Laboratory InHouse Limit

HAZ. - 223 Version Date: May 16, 2022



Report of Analysis

Client: Date Collected: LiRo Engineers, Inc. 05/19/17 12:00 Project: Colfax St. Queens Phase II Date Received: 05/19/17 SDG No.: Client Sample ID: SB-17-COMP I3271 Lab Sample ID: I3271-03 Matrix: **SOIL** % Solid: 100

| Parameter | Conc. | Qua. | DF | MDL | LOD | LOQ / CRQL | Units | Prep Date | Date Ana. | Ana Met. |
|------------------|-------|------|----|-------|-------|------------|-------|----------------|----------------|----------|
| Corrosivity | 7.01 | | 1 | 0 | 0 | 0 | pН | | 05/22/17 13:52 | 9045C |
| Ignitability | NO | | 1 | 0 | 0 | 0 | oC | | 05/24/17 12:54 | 1030 |
| Reactive Cyanide | 0.025 | U | 1 | 0.025 | 0.025 | 0.05 | mg/Kg | 05/23/17 10:47 | 05/23/17 14:37 | 9012B |
| Reactive Sulfide | 42.9 | | 1 | 10 | 10 | 10 | mg/Kg | 05/23/17 13:00 | 05/23/17 16:12 | 9034 |

Comments:

U = Not Detected

LOQ = Limit of Quantitation

MDL = Method Detection Limit

LOD = Limit of Detection

D = Dilution

Q = indicates LCS control criteria did not meet requirements

H = Sample Analysis Out Of Hold Time DDC Project No.: SEQNS003/HWQ1195 J = Estimated Value

B = Analyte Found in Associated Method Blank

* = indicates the duplicate analysis is not within control limits.

E = Indicates the reported value is estimated because of the presence of interference.

OR = Over Range

N =Spiked sample recovery not within control limits

HAZ. - 224 Version Date: May 16, 2022



Report of Analysis

Client: Date Collected: LiRo Engineers, Inc. 05/19/17 Project: Colfax St. Queens Phase II Date Received: 05/19/17 Client Sample ID: SB-17-COMP SDG No.: I3271 Lab Sample ID: I3271-03 **TCLP** Matrix: % Solid: Level (low/med): low

| Cas | Parameter | Conc. | Qua | a. D | F MDL | LOD | LOQ / CRQL | Units | Prep Date | Date Ana. | Ana Met. |
|-----------|-----------|-------|-----|------|-------|------|------------|-------|----------------|----------------|----------|
| 7440-38-2 | Arsenic | 25 | U | 1 | 25 | 25.0 | 100 | ug/L | 05/23/17 12:04 | 05/24/17 12:09 | SW6010 |
| 7440-39-3 | Barium | 890 | | 1 | 40 | 125 | 500 | ug/L | 05/23/17 12:04 | 05/24/17 12:09 | SW6010 |
| 7440-43-9 | Cadmium | 7.5 | U | 1 | 5 | 7.5 | 30 | ug/L | 05/23/17 12:04 | 05/24/17 12:09 | SW6010 |
| 7440-47-3 | Chromium | 14.1 | J | 1 | 11 | 12.5 | 50 | ug/L | 05/23/17 12:04 | 05/24/17 12:09 | SW6010 |
| 7439-92-1 | Lead | 15 | U | 1 | 15 | 15.0 | 60 | ug/L | 05/23/17 12:04 | 05/24/17 12:09 | SW6010 |
| 7439-97-6 | Mercury | 1 | U | 1 | 1 | 1.0 | 2 | ug/L | 05/23/17 14:59 | 05/24/17 10:14 | SW7470A |
| 7782-49-2 | Selenium | 50 | U | 1 | 48 | 50.0 | 100 | ug/L | 05/23/17 12:04 | 05/24/17 12:09 | SW6010 |
| 7440-22-4 | Silver | 12.5 | U | 1 | 12.5 | 12.5 | 50 | ug/L | 05/23/17 12:04 | 05/24/17 12:09 | SW6010 |

Color Before: Colorless Clarity Before: Texture: Clear Color After: Colorless Clarity After: Artifacts: Clear

TCLP METALS Comments:

U = Not Detected

LOQ = Limit of Quantitation

MDL = Method Detection Limit

LOD = Limit of Detection

D = Dilution

Q = indicates LCS control criteria did not meet requirements

J = Estimated Value

B = Analyte Found in Associated Method Blank

* = indicates the duplicate analysis is not within control limits.

E = Indicates the reported value is estimated because of the presence of interference.

OR = Over Range

N =Spiked sample recovery not within control limits HAZ. - 225 $\,$ Version Date: May 16, 2022

DDC Project No.: SEQNS003/HWQ1195



DATA FOR

VOLATILE ORGANICS SEMI-VOLATILE ORGANICS GC SEMI-VOLATILES METALS GENERAL CHEMISTRY

PROJECT NAME: COLFAX ST. QUEENS PHASE II

LIRO ENGINEERS, INC. 690 Delaware Ave.

Buffalo, NY - 14209

Phone No: 716-882-5476

ORDER ID: I3308

ATTENTION: Amy Hewson







| | Date: 05/30/2017 |
|---|------------------|
| Dear Amy Hewson, | |
| 12 soil samples for the Colfax St. Queens Phase II project were received on 05/23/20 fax results for those samples requested for an expedited turn around time may be seen Please contact me if you have any questions or concerns regarding this report. | |
| | |
| The invoice for this workorder is also attached to the e-mail. | |
| | |
| | |
| Regards, | |
| Loreana Davi | |
| | |
| Loreana@chemtech.net | |
| | |

DDC Project No.: SEQNS003/HWQ1195 HAZ. - 227 Version Date: May 16, 2022



284 Sheffield Street, Mountainside, NJ 07092 (908) 789-8900 Fax (908) 789-8922 www.chemtech.net

CHEMTECH PROJECT NO QUOTE NO.

COC Number 04131

ATTENTION: ADDRESS: BILL TO: PRESERVATIVES G O CLIENT BILLING INFORMATION œ PHONE STATE 9 Ice in Cooler?: Cooler Temp. A-HCI B-HNO₃ 28
A-HCI B-HNO₃ 28
C-H₂SO₄ D-NaOH 2
E-ICE F-Other N. x 4gz. X COMMENTS ZIP 204 5×8 Version Date: May 16, 2022

Revision 8/2007 HELINQUISHED BY SAM 10 SAMPLE CUSTODY MUST BE DOCUMENTED BELOW EACH TIME SAMPLES CHANGE POSSESSION INCLUDING COURIER DELIVERY DATE/TIME: 048 WHITE - CHEMTECH COPY FOR RETURN TO CLIENT CORECEIVED BY: RECEI RECEIVED BY: Conditions of bottles or coolers at receipt: Comments: MeOH extraction requires an additional 4 oz jar for percent solid. YELLOW - CHEMTECH COPY PINK - SAMPLER COPY SHIPPED VIA: CLIENT: HAND DELIVERED DPICKED UP OVERNIGHT Shipment Complete

6 O

COMP

00

020

200

56-56-36-195 3B-56--95 585

12

4 w 12

らえて 13,5-

2

N

050 250

FAX:

PHONE:

PHONE

DATA DELIVERABLE INFORMATION

FAX:

□ Others

DATA TURNAROUND INFORMATION

ATTENTION:

RUSOU

e-mail:

STATE:

PROJECT MANAGER:

PROJECT NO.: 008-

OLGOCATION:

ENISON

CITY:

202

PROJECT NAME

CLIENT PROJECT INFORMATION

COMPANY:

CLIENT INFORMATION

REPORT TO BE SENT TO:

ADDRESS

HARD COPY:

* STANDARD TURNAROUND TIME IS 10 BUSINESS DAYS

YES

O No

I DAYS

BAYS

LEVEL 2: Results + QC LEVEL 1: Results only

LEVEL 3: Results (plus results raw data) + QC

LEVEL 4: Results + QC (all raw data)

EDD Format:

SAMPLE

SAMPLE

TYPE

GRAB

DATE

TIME

w

OF BOTTLES

M

DAYS .

PREAPPROVED TAT:

CHEMTECH

SAMPLE

PROJECT SAMPLE IDENTIFICATION

SAMPLE

215-

12

195

0830

)835

550

3

Report of Analysis

Client:LiRo Engineers, Inc.Date Collected:05/22/17Project:Colfax St. Queens Phase IIDate Received:05/23/17

Client Sample ID: SB-10-12.5-13.0 SDG No.: I3308

Lab Sample ID: I3308-01 Matrix: SOIL

Analytical Method: SW8260 % Moisture: 3.1

Sample Wt/Vol: 5 Units: g Final Vol: 5000 uL

Soil Aliquot Vol: uL Test: VOCMS Group1

GC Column: RTX-VMS ID: 0.18 Level: LOW

File ID/Qc Batch: Dilution: Prep Date Date Analyzed Prep Batch ID VD053566.D 1 05/23/17 21:17 VD052317

| CAS Number | Parameter | Conc. | Qualifier | MDL | LOD | LOQ / CRQL | Units(Dry Weight) |
|------------|--------------------------------|-------|-----------|------|------|------------|-------------------|
| TARGETS | | | | | | | |
| 75-71-8 | Dichlorodifluoromethane | 0.52 | U | 0.52 | 0.52 | 5.2 | ug/Kg |
| 74-87-3 | Chloromethane | 0.52 | U | 0.52 | 0.52 | 5.2 | ug/Kg |
| 75-01-4 | Vinyl Chloride | 0.52 | U | 0.52 | 0.52 | 5.2 | ug/Kg |
| 74-83-9 | Bromomethane | 1 | U | 1 | 1 | 5.2 | ug/Kg |
| 75-00-3 | Chloroethane | 0.52 | U | 0.52 | 0.52 | 5.2 | ug/Kg |
| 75-69-4 | Trichlorofluoromethane | 0.52 | U | 0.52 | 0.52 | 5.2 | ug/Kg |
| 76-13-1 | 1,1,2-Trichlorotrifluoroethane | 0.52 | U | 0.52 | 0.52 | 5.2 | ug/Kg |
| 75-65-0 | Tert butyl alcohol | 25.8 | U | 7.6 | 25.8 | 25.8 | ug/Kg |
| 75-35-4 | 1,1-Dichloroethene | 0.52 | U | 0.52 | 0.52 | 5.2 | ug/Kg |
| 67-64-1 | Acetone | 2.6 | U | 2.6 | 2.6 | 25.8 | ug/Kg |
| 75-15-0 | Carbon Disulfide | 0.52 | U | 0.52 | 0.52 | 5.2 | ug/Kg |
| 1634-04-4 | Methyl tert-butyl Ether | 0.52 | U | 0.52 | 0.52 | 5.2 | ug/Kg |
| 79-20-9 | Methyl Acetate | 1 | U | 1 | 1 | 5.2 | ug/Kg |
| 75-09-2 | Methylene Chloride | 0.52 | U | 0.52 | 0.52 | 5.2 | ug/Kg |
| 156-60-5 | trans-1,2-Dichloroethene | 0.52 | U | 0.52 | 0.52 | 5.2 | ug/Kg |
| 75-34-3 | 1,1-Dichloroethane | 0.52 | U | 0.52 | 0.52 | 5.2 | ug/Kg |
| 110-82-7 | Cyclohexane | 0.52 | U | 0.52 | 0.52 | 5.2 | ug/Kg |
| 78-93-3 | 2-Butanone | 7.7 | U | 3.2 | 7.7 | 25.8 | ug/Kg |
| 56-23-5 | Carbon Tetrachloride | 0.52 | U | 0.52 | 0.52 | 5.2 | ug/Kg |
| 156-59-2 | cis-1,2-Dichloroethene | 0.52 | U | 0.52 | 0.52 | 5.2 | ug/Kg |
| 74-97-5 | Bromochloromethane | 0.52 | U | 0.52 | 0.52 | 5.2 | ug/Kg |
| 67-66-3 | Chloroform | 0.52 | U | 0.52 | 0.52 | 5.2 | ug/Kg |
| 71-55-6 | 1,1,1-Trichloroethane | 0.52 | U | 0.52 | 0.52 | 5.2 | ug/Kg |
| 108-87-2 | Methylcyclohexane | 0.52 | U | 0.52 | 0.52 | 5.2 | ug/Kg |
| 71-43-2 | Benzene | 0.52 | U | 0.39 | 0.52 | 5.2 | ug/Kg |
| 107-06-2 | 1,2-Dichloroethane | 0.52 | U | 0.52 | 0.52 | 5.2 | ug/Kg |
| 79-01-6 | Trichloroethene | 0.52 | U | 0.52 | 0.52 | 5.2 | ug/Kg |
| 78-87-5 | 1,2-Dichloropropane | 0.52 | U | 0.27 | 0.52 | 5.2 | ug/Kg |
| 75-27-4 | Bromodichloromethane | 0.52 | U | 0.52 | 0.52 | 5.2 | ug/Kg |
| 108-10-1 | 4-Methyl-2-Pentanone | 2.6 | U | 2.6 | 2.6 | 25.8 | ug/Kg |
| 108-88-3 | Toluene | 0.52 | U | 0.52 | 0.52 | 5.2 | ug/Kg |
| 10061-02-6 | t-1,3-Dichloropropene | 0.52 | U | 0.52 | 0.52 | 5.2 | ug/Kg |

DDC Project No.: SEQNS003/HWQ1195 HAZ. - 229 Version Date: May 16, 2022

Report of Analysis

Client:LiRo Engineers, Inc.Date Collected:05/22/17Project:Colfax St. Queens Phase IIDate Received:05/23/17

Client Sample ID: SB-10-12.5-13.0 SDG No.: I3308

Lab Sample ID: 13308-01 Matrix: SOIL

Analytical Method: SW8260 % Moisture: 3.1

Sample Wt/Vol: 5 Units: g Final Vol: 5000 uL

Soil Aliquot Vol: uL Test: VOCMS Group1

GC Column: RTX-VMS ID: 0.18 Level: LOW

File ID/Qc Batch: Dilution: Prep Date Date Analyzed Prep Batch ID
VD053566.D 1 05/23/17 21:17 VD052317

| CAS Number | Parameter | Conc. | Qualifier | MDL | LOD | LOQ / CRQL | Units(Dry Weight) |
|--------------|-----------------------------|--------|-----------|----------|------|------------|-------------------|
| 10061-01-5 | cis-1,3-Dichloropropene | 0.52 | U | 0.52 | 0.52 | 5.2 | ug/Kg |
| 79-00-5 | 1,1,2-Trichloroethane | 1 | U | 0.93 | 1 | 5.2 | ug/Kg |
| 591-78-6 | 2-Hexanone | 2.6 | U | 2.6 | 2.6 | 25.8 | ug/Kg |
| 124-48-1 | Dibromochloromethane | 0.52 | U | 0.52 | 0.52 | 5.2 | ug/Kg |
| 106-93-4 | 1,2-Dibromoethane | 0.52 | U | 0.52 | 0.52 | 5.2 | ug/Kg |
| 127-18-4 | Tetrachloroethene | 0.52 | U | 0.52 | 0.52 | 5.2 | ug/Kg |
| 108-90-7 | Chlorobenzene | 0.52 | U | 0.52 | 0.52 | 5.2 | ug/Kg |
| 100-41-4 | Ethyl Benzene | 0.52 | U | 0.52 | 0.52 | 5.2 | ug/Kg |
| 179601-23-1 | m/p-Xylenes | 1 | U | 0.74 | 1 | 10.3 | ug/Kg |
| 95-47-6 | o-Xylene | 0.52 | U | 0.52 | 0.52 | 5.2 | ug/Kg |
| 100-42-5 | Styrene | 0.52 | U | 0.46 | 0.52 | 5.2 | ug/Kg |
| 75-25-2 | Bromoform | 1.5 | U | 0.76 | 1.5 | 5.2 | ug/Kg |
| 98-82-8 | Isopropylbenzene | 0.52 | U | 0.5 | 0.52 | 5.2 | ug/Kg |
| 79-34-5 | 1,1,2,2-Tetrachloroethane | 0.52 | U | 0.47 | 0.52 | 5.2 | ug/Kg |
| 541-73-1 | 1,3-Dichlorobenzene | 0.52 | U | 0.38 | 0.52 | 5.2 | ug/Kg |
| 106-46-7 | 1,4-Dichlorobenzene | 0.52 | U | 0.42 | 0.52 | 5.2 | ug/Kg |
| 95-50-1 | 1,2-Dichlorobenzene | 0.52 | U | 0.52 | 0.52 | 5.2 | ug/Kg |
| 96-12-8 | 1,2-Dibromo-3-Chloropropane | 5.2 | U | 0.9 | 5.2 | 5.2 | ug/Kg |
| 120-82-1 | 1,2,4-Trichlorobenzene | 0.52 | U | 0.52 | 0.52 | 5.2 | ug/Kg |
| 87-61-6 | 1,2,3-Trichlorobenzene | 1 | U | 0.52 | 1 | 5.2 | ug/Kg |
| SURROGATES | | | | | | | |
| 17060-07-0 | 1,2-Dichloroethane-d4 | 45.5 | | 56 - 120 | | 91% | SPK: 50 |
| 1868-53-7 | Dibromofluoromethane | 42.6 | | 57 - 135 | | 85% | SPK: 50 |
| 2037-26-5 | Toluene-d8 | 40.2 | | 67 - 123 | | 80% | SPK: 50 |
| 460-00-4 | 4-Bromofluorobenzene | 38.5 | | 33 - 141 | | 77% | SPK: 50 |
| INTERNAL STA | | | | | | | |
| 363-72-4 | Pentafluorobenzene | 314211 | 6.2 | | | | |
| 540-36-3 | 1,4-Difluorobenzene | 502640 | 7.32 | | | | |
| 3114-55-4 | Chlorobenzene-d5 | 479040 | 11.48 | | | | |
| 3855-82-1 | 1,4-Dichlorobenzene-d4 | 242410 | 13.83 | | | | |



Project:

284 Sheffield Street, Mountainside, NJ 07092 Phone: 908 789 8900 Fax: 908 789 8922

Report of Analysis

Client: LiRo Engineers, Inc.

Colfax St. Queens Phase II

uL

Client Sample ID: SB-10-12.5-13.0

Lab Sample ID: I3308-01

Analytical Method: SW8260

Sample Wt/Vol: 5 Units: g

Soil Aliquot Vol:

GC Column: RTX-VMS ID: 0.18

Date Collected:

05/22/17

Date Received: 05/23/17

SDG No.: I3308

Matrix:

% Moisture:

Final Vol:

Test:

SOIL 3.1

5000

VOCMS Group1

Level: LOW

File ID/Qc Batch:

Dilution:

Prep Date

Date Analyzed

Prep Batch ID

05/23/17 21:17

VD052317

VD053566.D CAS Number

Parameter

Conc.

Qualifier

MDL

LOD LOQ/CRQL

Units

uL

U = Not Detected

LOQ = Limit of Quantitation

MDL = Method Detection Limit

LOD = Limit of Detection

E = Value Exceeds Calibration Range

Q = indicates LCS control criteria did not meet requirements

M = MS/MSD acceptance criteria did not meet requirements

J = Estimated Value

B = Analyte Found in Associated Method Blank

N = Presumptive Evidence of a Compound

* = Values outside of QC limits

D = Dilution

() = Laboratory InHouse Limit

DDC Project No.: SEQNS003/HWQ1195 HAZ. - 231 Version Date: May 16, 2022



Report of Analysis

Client: LiRo Engineers, Inc. Date Collected:

Project: Colfax St. Queens Phase II Date Received: 05/23/17

Client Sample ID: SB-10-COMP SDG No.: I3308

Lab Sample ID: I3308-02 Matrix: SOIL

Analytical Method: 8015B DRO % Moisture: 4.3

Sample Wt/Vol: 30.05 Units: g Final Vol: 1 mL

Soil Aliquot Vol: uL Test: Diesel Range Organics

Extraction Type: Injection Volume:

GPC Factor: PH:

File ID/Qc Batch: Dilution: Prep Date Date Analyzed Prep Batch ID

FD014845.D 1 05/25/17 08:00 05/26/17 2:32 PB99292

| CAS Number | Parameter | Conc. | Qualifier MDL | LOD LOQ/ | CRQL | Units(Dry Weight) |
|------------------------------|-----------------|-------|---------------|----------|------|-------------------|
| TARGETS
DRO | DRO | 5320 | 869 | 870 | 1740 | ug/kg |
| SURROGATES 16416-32-3 | Tetracosane-d50 | 14.1 | 37 - 130 | | 71% | SPK: 20 |

Comments:

U = Not Detected

LOO = Limit of Quantitation

MDL = Method Detection Limit

LOD = Limit of Detection

E = Value Exceeds Calibration Range

P = Indicates >25% difference for detected concentrations between the two GC columns

Q = indicates LCS control criteria did not meet requirements

M = MS/MSD acceptance criteria did not meet requirements DDC Project No.: SEQNS003/HWQ1195 J = Estimated Value

B = Analyte Found in Associated Method Blank

N = Presumptive Evidence of a Compound

* = Values outside of QC limits

D = Dilution

S = Indicates estimated value where valid five-point calibration was not performed prior to analyte detection in sample.

05/22/17

Decanted:

() = Laboratory InHouse Limit

HAZ. - 232 Version Date: May 16, 2022



Report of Analysis

Client: Date Collected: LiRo Engineers, Inc.

Project: Colfax St. Queens Phase II Date Received: 05/23/17

SDG No.: Client Sample ID: SB-10-COMP I3308

Lab Sample ID: I3308-02 **SOIL** Matrix:

4.3 Analytical Method: Sample Wt/Vol: 5.04 Units: Final Vol: 5 mL g

Soil Aliquot Vol: иL Test: Gasoline Range Organics

Extraction Type: Injection Volume:

PH: GPC Factor:

8015B GRO

Prep Batch ID File ID/Qc Batch: Dilution: Date Analyzed

FB053017 FB009283.D 1 05/30/17 13:15

| CAS Number | Parameter | Conc. | Qualifier | MDL | LOD LOQ/ | CRQL | Units(Dry Weight) |
|-----------------------|-------------------------------|-------|-----------|----------|----------|------|-------------------|
| TARGETS
GRO | GRO | 23.5 | U | 12 | 23.5 | 47 | ug/kg |
| SURROGATES
98-08-8 | Alpha,Alpha,Alpha-Trifluoroto | o 14 | | 50 - 150 | | 70% | SPK: 20 |

Comments:

U = Not Detected

LOO = Limit of Quantitation

MDL = Method Detection Limit

LOD = Limit of Detection

E = Value Exceeds Calibration Range

P = Indicates >25% difference for detected concentrations between the two GC columns

Q = indicates LCS control criteria did not meet requirements

M = MS/MSD acceptance criteria did not meet requirements DDC Project No.: SEQNS003/HWQ1195

J = Estimated Value

B = Analyte Found in Associated Method Blank

N = Presumptive Evidence of a Compound

* = Values outside of QC limits

D = Dilution

S = Indicates estimated value where valid five-point calibration was not performed prior to analyte detection in sample.

05/22/17

Decanted:

% Moisture:

() = Laboratory InHouse Limit

HAZ. - 233 Version Date: May 16, 2022



Report of Analysis

Client: Date Collected: LiRo Engineers, Inc. 05/22/17 08:35 Project: Colfax St. Queens Phase II Date Received: 05/23/17 SDG No.: Client Sample ID: SB-10-COMP I3308 Lab Sample ID: I3308-02 Matrix: **SOIL** % Solid: 95.7

| Parameter | Conc. | Qua. | DF | MDL | LOD | LOQ / CRQL | Units | Prep Date | Date Ana. | Ana Met. |
|--------------|-------|------|----|-----|-----|------------|----------|-----------|----------------|----------|
| Paint Filter | 1 | U | 1 | 1 | 1 | 1 | ml/100gm | _ | 05/24/17 18:20 | 9095A |

Comments:

U = Not Detected

LOQ = Limit of Quantitation

MDL = Method Detection Limit

LOD = Limit of Detection

D = Dilution

Q = indicates LCS control criteria did not meet requirements

H = Sample Analysis Out Of Hold Time DDC Project No.: SEQNS003/HWQ1195 J = Estimated Value

B = Analyte Found in Associated Method Blank

* = indicates the duplicate analysis is not within control limits.

E = Indicates the reported value is estimated because of the presence of interference.

OR = Over Range

N =Spiked sample recovery not within control limits

HAZ. - 234 Version Date: May 16, 2022



Report of Analysis

Client: Date Collected: 05/22/17 LiRo Engineers, Inc. Project: Colfax St. Queens Phase II Date Received: 05/23/17 SDG No.: Client Sample ID: SB-10-COMP I3308 Lab Sample ID: I3308-02 **SOIL** Matrix: Analytical Method: SW8082A % Moisture: 4.3 Decanted: Sample Wt/Vol: 30.03 Units: Final Vol: 10000 иL g PCB Soil Aliquot Vol: иL Test: Extraction Type: Injection Volume 1.0 PH: GPC Factor:

 File ID/Qc Batch:
 Dilution:
 Prep Date
 Date Analyzed
 Prep Batch ID

 PQ017967.D
 1
 05/24/17 08:11
 05/25/17 21:01
 PB99247

| CAS Number | Parameter | Conc. | Qualifier | MDL | LOD | LOQ / CRQL | Units(Dry Weight) |
|------------|----------------------|-------|-----------|----------|-----|------------|-------------------|
| TARGETS | | | | | | | |
| 12674-11-2 | Aroclor-1016 | 3.5 | U | 3.5 | 3.5 | 17.7 | ug/kg |
| 11104-28-2 | Aroclor-1221 | 3.5 | U | 3.5 | 3.5 | 17.7 | ug/kg |
| 11141-16-5 | Aroclor-1232 | 3.5 | U | 3.5 | 3.5 | 17.7 | ug/kg |
| 53469-21-9 | Aroclor-1242 | 3.5 | U | 3.5 | 3.5 | 17.7 | ug/kg |
| 12672-29-6 | Aroclor-1248 | 3.5 | U | 3.5 | 3.5 | 17.7 | ug/kg |
| 11097-69-1 | Aroclor-1254 | 3.5 | U | 1.6 | 3.5 | 17.7 | ug/kg |
| 37324-23-5 | Aroclor-1262 | 3.5 | U | 3.5 | 3.5 | 17.7 | ug/kg |
| 11100-14-4 | Aroclor-1268 | 3.5 | U | 3.5 | 3.5 | 17.7 | ug/kg |
| 11096-82-5 | Aroclor-1260 | 3.5 | U | 3.5 | 3.5 | 17.7 | ug/kg |
| SURROGATES | | | | | | | |
| 877-09-8 | Tetrachloro-m-xylene | 25.3 | | 10 - 166 | | 126% | SPK: 20 |
| 2051-24-3 | Decachlorobiphenyl | 23.7 | | 60 - 125 | | 119% | SPK: 20 |

Comments:

U = Not Detected

LOQ = Limit of Quantitation

MDL = Method Detection Limit

LOD = Limit of Detection

E = Value Exceeds Calibration Range

P = Indicates >25% difference for detected concentrations between the two GC columns

Q = indicates LCS control criteria did not meet requirements

M = MS/MSD acceptance criteria did not meet requirements DDC Project No.: SEQNS003/HWQ1195

J = Estimated Value

B = Analyte Found in Associated Method Blank

N = Presumptive Evidence of a Compound

* = Values outside of QC limits

D = Dilution

S = Indicates estimated value where valid five-point calibration was not performed prior to analyte detection in sample.

() = Laboratory InHouse Limit

HAZ. - 235 Version Date: May 16, 2022



Report of Analysis

Client: LiRo Engineers, Inc. Date Collected: 05/22/17 Project: Colfax St. Queens Phase II Date Received: 05/23/17 Client Sample ID: SB-10-COMP SDG No.: I3308 SOIL Lab Sample ID: I3308-02 Matrix: Analytical Method: SW8270 % Moisture: 4.3

Sample Wt/Vol: 30.1 Units: g Final Vol: 1000 uL
Soil Aliquot Vol: uL Test: SVOC-PAH

Extraction Type: Decanted: N Level: LOW

Injection Volume : GPC Factor : 1.0 GPC Cleanup : N PH :

 File ID/Qc Batch:
 Dilution:
 Prep Date
 Date Analyzed
 Prep Batch ID

 BF095449.D
 1
 05/25/17 08:54
 05/26/17 06:42
 PB99275

| DI 093449.D | I | 03/23/17 00 |).J 4 | 03/20/17 | 70.42 | 1 | |
|--------------|------------------------|-------------|------------------|----------|-------|---|-------------------|
| CAS Number | Parameter | Conc. | Qualifier | MDL | LOD | LOQ / CRQL | Units(Dry Weight) |
| TARGETS | | | | | | | |
| 91-20-3 | Naphthalene | 34.7 | U | 12 | 34.7 | 340 | ug/Kg |
| 208-96-8 | Acenaphthylene | 34.7 | U | 8.7 | 34.7 | 340 | ug/Kg |
| 83-32-9 | Acenaphthene | 34.7 | U | 9.8 | 34.7 | 340 | ug/Kg |
| 86-73-7 | Fluorene | 34.7 | U | 13.1 | 34.7 | 340 | ug/Kg |
| 85-01-8 | Phenanthrene | 34.7 | U | 9.4 | 34.7 | 340 | ug/Kg |
| 120-12-7 | Anthracene | 34.7 | U | 7.1 | 34.7 | 340 | ug/Kg |
| 206-44-0 | Fluoranthene | 34.7 | U | 7 | 34.7 | 340 | ug/Kg |
| 129-00-0 | Pyrene | 34.7 | U | 8.3 | 34.7 | 340 | ug/Kg |
| 56-55-3 | Benzo(a)anthracene | 34.7 | U | 16.6 | 34.7 | 340 | ug/Kg |
| 218-01-9 | Chrysene | 34.7 | U | 15.7 | 34.7 | 340 | ug/Kg |
| 205-99-2 | Benzo(b)fluoranthene | 34.7 | U | 11.4 | 34.7 | 340 | ug/Kg |
| 207-08-9 | Benzo(k)fluoranthene | 34.7 | U | 16.4 | 34.7 | 340 | ug/Kg |
| 50-32-8 | Benzo(a)pyrene | 34.7 | U | 7.5 | 34.7 | 340 | ug/Kg |
| 193-39-5 | Indeno(1,2,3-cd)pyrene | 34.7 | UQ | 11.6 | 34.7 | 340 | ug/Kg |
| 53-70-3 | Dibenzo(a,h)anthracene | 34.7 | U | 10 | 34.7 | 340 | ug/Kg |
| 191-24-2 | Benzo(g,h,i)perylene | 34.7 | U | 14.1 | 34.7 | 340 | ug/Kg |
| SURROGATES | | | | | | | |
| 4165-60-0 | Nitrobenzene-d5 | 77.4 | | 31 - 132 | | 77% | SPK: 100 |
| 321-60-8 | 2-Fluorobiphenyl | 85.8 | | 39 - 123 | | 86% | SPK: 100 |
| 1718-51-0 | Terphenyl-d14 | 70.9 | | 37 - 115 | | 71% | SPK: 100 |
| INTERNAL STA | NDARDS | | | | | | |
| 3855-82-1 | 1,4-Dichlorobenzene-d4 | 90545 | 7.74 | | | | |
| 1146-65-2 | Naphthalene-d8 | 351251 | 9.77 | | | | |
| 15067-26-2 | Acenaphthene-d10 | 147315 | 12.61 | | | | |
| 1517-22-2 | Phenanthrene-d10 | 220768 | 15.01 | | | | |
| 1719-03-5 | Chrysene-d12 | 166039 | 18.69 | | | | |
| 1520-96-3 | Perylene-d12 | 112837 | 20.37 | | | | |
| | | | | | | | |



Report of Analysis

Client: LiRo Engineers, Inc.

Date Collected:

05/22/17

Project:

Colfax St. Queens Phase II

Date Received:

05/23/17

Client Sample ID:

SB-10-COMP

SDG No.:

Lab Sample ID:

I3308-02

Matrix:

I3308 SOIL

Analytical Method:

SW8270

% Moisture:

Final Vol:

4.3

uL

Sample Wt/Vol:

30.1

Units: g

Test:

1000

Soil Aliquot Vol:

uL

Level:

SVOC-PAH

LOW

Extraction Type : Injection Volume :

Decanted:

1.0

N

GPC Cleanup:

N

PH:

File ID/Qc Batch:

Dilution:

Prep Date

GPC Factor:

Date Analyzed 05/26/17 06:42

Prep Batch ID

BF095449.D

1

05/25/17 08:54

PB99275

CAS Number

Parameter

Conc.

Qualifier

MDL

LOD

LOQ / CRQL

Units

U = Not Detected

LOQ = Limit of Quantitation

MDL = Method Detection Limit

LOD = Limit of Detection

E = Value Exceeds Calibration Range

Q = indicates LCS control criteria did not meet requirements

M = MS/MSD acceptance criteria did not meet requirements DDC Project No.: SEQNS003/HWQ1195

J = Estimated Value

B = Analyte Found in Associated Method Blank

N = Presumptive Evidence of a Compound

* = Values outside of QC limits

D = Dilution

() = Laboratory InHouse Limit

HAZ. - 237 Version Date: May 16, 2022

Report of Analysis

Client: LiRo Engineers, Inc. Date Collected: 05/22/17 Project: Colfax St. Queens Phase II Date Received: 05/23/17 Client Sample ID: SB-15-13.5-14.0 SDG No.: I3308 Matrix: SOIL Lab Sample ID: I3308-03 Analytical Method: SW8260 % Moisture: 5.4 Sample Wt/Vol: 4.98 Units: g Final Vol: 5000 uL Soil Aliquot Vol: uL Test: VOCMS Group1

GC Column: RTX-VMS ID: 0.18 Level: LOW

File ID/Qc Batch: Dilution: Prep Date Date Analyzed Prep Batch ID VD053565.D 1 05/23/17 20:49 VD052317

| CAS Number | Parameter | Conc. | Qualifier | MDL | LOD | LOQ / CRQL | Units(Dry Weight) |
|------------|--------------------------------|-------|-----------|------|------|------------|-------------------|
| TARGETS | | | | | | | |
| 75-71-8 | Dichlorodifluoromethane | 0.53 | U | 0.53 | 0.53 | 5.3 | ug/Kg |
| 74-87-3 | Chloromethane | 0.53 | U | 0.53 | 0.53 | 5.3 | ug/Kg |
| 75-01-4 | Vinyl Chloride | 0.53 | U | 0.53 | 0.53 | 5.3 | ug/Kg |
| 74-83-9 | Bromomethane | 1.1 | U | 1.1 | 1.1 | 5.3 | ug/Kg |
| 75-00-3 | Chloroethane | 0.53 | U | 0.53 | 0.53 | 5.3 | ug/Kg |
| 75-69-4 | Trichlorofluoromethane | 0.53 | U | 0.53 | 0.53 | 5.3 | ug/Kg |
| 76-13-1 | 1,1,2-Trichlorotrifluoroethane | 0.53 | U | 0.53 | 0.53 | 5.3 | ug/Kg |
| 75-65-0 | Tert butyl alcohol | 26.5 | U | 7.9 | 26.5 | 26.5 | ug/Kg |
| 75-35-4 | 1,1-Dichloroethene | 0.53 | U | 0.53 | 0.53 | 5.3 | ug/Kg |
| 67-64-1 | Acetone | 2.7 | U | 2.7 | 2.7 | 26.5 | ug/Kg |
| 75-15-0 | Carbon Disulfide | 0.53 | U | 0.53 | 0.53 | 5.3 | ug/Kg |
| 1634-04-4 | Methyl tert-butyl Ether | 0.53 | U | 0.53 | 0.53 | 5.3 | ug/Kg |
| 79-20-9 | Methyl Acetate | 1.1 | U | 1.1 | 1.1 | 5.3 | ug/Kg |
| 75-09-2 | Methylene Chloride | 0.53 | U | 0.53 | 0.53 | 5.3 | ug/Kg |
| 156-60-5 | trans-1,2-Dichloroethene | 0.53 | U | 0.53 | 0.53 | 5.3 | ug/Kg |
| 75-34-3 | 1,1-Dichloroethane | 0.53 | U | 0.53 | 0.53 | 5.3 | ug/Kg |
| 110-82-7 | Cyclohexane | 0.53 | U | 0.53 | 0.53 | 5.3 | ug/Kg |
| 78-93-3 | 2-Butanone | 8 | U | 3.3 | 8 | 26.5 | ug/Kg |
| 56-23-5 | Carbon Tetrachloride | 0.53 | U | 0.53 | 0.53 | 5.3 | ug/Kg |
| 156-59-2 | cis-1,2-Dichloroethene | 0.53 | U | 0.53 | 0.53 | 5.3 | ug/Kg |
| 74-97-5 | Bromochloromethane | 0.53 | U | 0.53 | 0.53 | 5.3 | ug/Kg |
| 67-66-3 | Chloroform | 0.53 | U | 0.53 | 0.53 | 5.3 | ug/Kg |
| 71-55-6 | 1,1,1-Trichloroethane | 0.53 | U | 0.53 | 0.53 | 5.3 | ug/Kg |
| 108-87-2 | Methylcyclohexane | 0.53 | U | 0.53 | 0.53 | 5.3 | ug/Kg |
| 71-43-2 | Benzene | 0.53 | U | 0.4 | 0.53 | 5.3 | ug/Kg |
| 107-06-2 | 1,2-Dichloroethane | 0.53 | U | 0.53 | 0.53 | 5.3 | ug/Kg |
| 79-01-6 | Trichloroethene | 0.53 | U | 0.53 | 0.53 | 5.3 | ug/Kg |
| 78-87-5 | 1,2-Dichloropropane | 0.53 | U | 0.28 | 0.53 | 5.3 | ug/Kg |
| 75-27-4 | Bromodichloromethane | 0.53 | U | 0.53 | 0.53 | 5.3 | ug/Kg |
| 108-10-1 | 4-Methyl-2-Pentanone | 2.7 | U | 2.7 | 2.7 | 26.5 | ug/Kg |
| 108-88-3 | Toluene | 0.53 | U | 0.53 | 0.53 | 5.3 | ug/Kg |
| 10061-02-6 | t-1,3-Dichloropropene | 0.53 | U | 0.53 | 0.53 | 5.3 | ug/Kg |

DDC Project No.: SEQNS003/HWQ1195 HAZ. - 238 Version Date: May 16, 2022

Report of Analysis

Client:LiRo Engineers, Inc.Date Collected:05/22/17Project:Colfax St. Queens Phase IIDate Received:05/23/17

Client Sample ID: SB-15-13.5-14.0 SDG No.: I3308
Lab Sample ID: I3308-03 Matrix: SOIL
Analytical Method: SW8260 % Moisture: 5.4

Sample Wt/Vol: 4.98 Units: g Final Vol: 5000 uL

Soil Aliquot Vol: uL Test: VOCMS Group1

GC Column: RTX-VMS ID: 0.18 Level: LOW

File ID/Qc Batch: Dilution: Prep Date Date Analyzed Prep Batch ID

VD053565.D 1 05/23/17 20:49 VD052317

| CAS Number | Parameter | Conc. | Qualifier | MDL | LOD | LOQ / CRQL | Units(Dry Weight) |
|--------------|-----------------------------|--------|-----------|----------|------|------------|-------------------|
| 10061-01-5 | cis-1,3-Dichloropropene | 0.53 | U | 0.53 | 0.53 | 5.3 | ug/Kg |
| 79-00-5 | 1,1,2-Trichloroethane | 1.1 | U | 0.96 | 1.1 | 5.3 | ug/Kg |
| 591-78-6 | 2-Hexanone | 2.7 | U | 2.7 | 2.7 | 26.5 | ug/Kg |
| 124-48-1 | Dibromochloromethane | 0.53 | U | 0.53 | 0.53 | 5.3 | ug/Kg |
| 106-93-4 | 1,2-Dibromoethane | 0.53 | U | 0.53 | 0.53 | 5.3 | ug/Kg |
| 127-18-4 | Tetrachloroethene | 0.53 | U | 0.53 | 0.53 | 5.3 | ug/Kg |
| 108-90-7 | Chlorobenzene | 0.53 | U | 0.53 | 0.53 | 5.3 | ug/Kg |
| 100-41-4 | Ethyl Benzene | 0.53 | U | 0.53 | 0.53 | 5.3 | ug/Kg |
| 179601-23-1 | m/p-Xylenes | 1.1 | U | 0.76 | 1.1 | 10.6 | ug/Kg |
| 95-47-6 | o-Xylene | 0.53 | U | 0.53 | 0.53 | 5.3 | ug/Kg |
| 100-42-5 | Styrene | 0.53 | U | 0.48 | 0.53 | 5.3 | ug/Kg |
| 75-25-2 | Bromoform | 1.6 | U | 0.79 | 1.6 | 5.3 | ug/Kg |
| 98-82-8 | Isopropylbenzene | 0.53 | U | 0.51 | 0.53 | 5.3 | ug/Kg |
| 79-34-5 | 1,1,2,2-Tetrachloroethane | 0.53 | U | 0.49 | 0.53 | 5.3 | ug/Kg |
| 541-73-1 | 1,3-Dichlorobenzene | 0.53 | U | 0.39 | 0.53 | 5.3 | ug/Kg |
| 106-46-7 | 1,4-Dichlorobenzene | 0.53 | U | 0.44 | 0.53 | 5.3 | ug/Kg |
| 95-50-1 | 1,2-Dichlorobenzene | 0.53 | U | 0.53 | 0.53 | 5.3 | ug/Kg |
| 96-12-8 | 1,2-Dibromo-3-Chloropropane | 5.3 | U | 0.92 | 5.3 | 5.3 | ug/Kg |
| 120-82-1 | 1,2,4-Trichlorobenzene | 0.53 | U | 0.53 | 0.53 | 5.3 | ug/Kg |
| 87-61-6 | 1,2,3-Trichlorobenzene | 1.1 | U | 0.53 | 1.1 | 5.3 | ug/Kg |
| SURROGATES | | | | | | | |
| 17060-07-0 | 1,2-Dichloroethane-d4 | 43.9 | | 56 - 120 | | 88% | SPK: 50 |
| 1868-53-7 | Dibromofluoromethane | 42.3 | | 57 - 135 | | 85% | SPK: 50 |
| 2037-26-5 | Toluene-d8 | 41.3 | | 67 - 123 | | 83% | SPK: 50 |
| 460-00-4 | 4-Bromofluorobenzene | 39.4 | | 33 - 141 | | 79% | SPK: 50 |
| INTERNAL STA | | | | | | | |
| 363-72-4 | Pentafluorobenzene | 325059 | 6.2 | | | | |
| 540-36-3 | 1,4-Difluorobenzene | 509101 | 7.32 | | | | |
| 3114-55-4 | Chlorobenzene-d5 | 485356 | 11.49 | | | | |
| 3855-82-1 | 1,4-Dichlorobenzene-d4 | 242889 | 13.83 | | | | |



Report of Analysis

Client: LiRo Engineers, Inc.

Project: Colfax St. Queens Phase II

Client Sample ID: SB-15-13.5-14.0

Lab Sample ID: I3308-03

Analytical Method: SW8260

Sample Wt/Vol: 4.98 Units: g

Soil Aliquot Vol:

GC Column: RTX-VMS ID: 0.18

Date Collected:

Matrix:

Final Vol:

Test:

05/22/17

SOIL

Date Received: 05/23/17

SDG No.: I3308

% Moisture: 5.4

5000

VOCMS Group1

Level: LOW

File ID/Qc Batch:

VD053565.D

Dilution:

Prep Date

uL

Date Analyzed

Prep Batch ID

05/23/17 20:49

VD052317

CAS Number

Parameter

Conc.

Qualifier

MDL

LOD LOQ/CRQL

Units

uL

U = Not Detected

LOQ = Limit of Quantitation

MDL = Method Detection Limit

LOD = Limit of Detection

E = Value Exceeds Calibration Range

Q = indicates LCS control criteria did not meet requirements

M = MS/MSD acceptance criteria did not meet requirements

J = Estimated Value

B = Analyte Found in Associated Method Blank

N = Presumptive Evidence of a Compound

* = Values outside of QC limits

D = Dilution

() = Laboratory InHouse Limit

DDC Project No.: SEQNS003/HWQ1195 HAZ. - 240 Version Date: May 16, 2022



FD014856.D

Report of Analysis

Date Collected: Client: LiRo Engineers, Inc. 05/22/17

Project: Colfax St. Queens Phase II Date Received: 05/23/17

Client Sample ID: SB-15-COMP SDG No.: I3308 Lab Sample ID: I3308-04 **SOIL** Matrix:

Analytical Method: 8015B DRO % Moisture: 3.2 Decanted:

Sample Wt/Vol: 30.04 Units: Final Vol: 1 mL g

Soil Aliquot Vol: иL Test: Diesel Range Organics

Extraction Type: Injection Volume:

PH: GPC Factor:

1

File ID/Qc Batch: Dilution: Prep Date Date Analyzed Prep Batch ID 05/25/17 08:00

CAS Number Parameter Conc. Qualifier MDL LOD LOQ / CRQL Units(Dry Weight) **TARGETS** DRO DRO 5296 860 860 1720 ug/kg **SURROGATES** 16416-32-3 Tetracosane-d50 25.1 37 - 130125% SPK: 20

Comments:

U = Not Detected

LOO = Limit of Quantitation

MDL = Method Detection Limit

LOD = Limit of Detection

E = Value Exceeds Calibration Range

P = Indicates >25% difference for detected concentrations between the two GC columns

Q = indicates LCS control criteria did not meet requirements

M = MS/MSD acceptance criteria did not meet requirements DDC Project No.: SEQNS003/HWQ1195

J = Estimated Value

B = Analyte Found in Associated Method Blank

N = Presumptive Evidence of a Compound

* = Values outside of QC limits

05/26/17 9:08

PB99292

D = Dilution

S = Indicates estimated value where valid five-point calibration was not performed prior to analyte detection in sample.

() = Laboratory InHouse Limit

HAZ. - 241 Version Date: May 16, 2022



Report of Analysis

Client: Date Collected: LiRo Engineers, Inc. 05/22/17 Project: Colfax St. Queens Phase II Date Received: 05/23/17

SDG No.: Client Sample ID: SB-15-COMP I3308

Lab Sample ID: I3308-04 **SOIL** Matrix:

Analytical Method: 8015B GRO % Moisture: Decanted: Sample Wt/Vol: 5.03 Units: Final Vol: 5 mL g

Soil Aliquot Vol: иL Test: Gasoline Range Organics

Extraction Type: Injection Volume:

PH: GPC Factor:

Prep Batch ID File ID/Qc Batch: Dilution: Date Analyzed

FB009250.D 1 05/27/17 18:33 FB052717

| _(| CAS Number | Parameter | Conc. | Qualifier | MDL | LOD LOQ/ | CRQL | Units(Dry Weight) |
|----|-----------------------|-------------------------------|--------|-----------|----------|----------|------|-------------------|
| | TARGETS
GRO | GRO | 23 | U | 12 | 23 | 46 | ug/kg |
| | SURROGATES
98-08-8 | Alpha,Alpha,Alpha-Trifluoroto | 5 15.3 | | 50 - 150 | | 77% | SPK: 20 |

Comments:

U = Not Detected

LOO = Limit of Quantitation

MDL = Method Detection Limit

LOD = Limit of Detection

E = Value Exceeds Calibration Range

P = Indicates >25% difference for detected concentrations between the two GC columns

Q = indicates LCS control criteria did not meet requirements

M = MS/MSD acceptance criteria did not meet requirements DDC Project No.: SEQNS003/HWQ1195

J = Estimated Value

B = Analyte Found in Associated Method Blank

N = Presumptive Evidence of a Compound

* = Values outside of QC limits

D = Dilution

S = Indicates estimated value where valid five-point calibration was not performed prior to analyte detection in sample.

3.2

() = Laboratory InHouse Limit

HAZ. - 242 Version Date: May 16, 2022



Report of Analysis

Client: Date Collected: LiRo Engineers, Inc. 05/22/17 08:55 Project: Colfax St. Queens Phase II Date Received: 05/23/17 SDG No.: Client Sample ID: SB-15-COMP I3308 Lab Sample ID: I3308-04 Matrix: **SOIL** % Solid: 96.8

| Parameter | Conc. | Qua. | DF M | IDL LOD | LOQ / CRQL | Units | Prep Date | Date Ana. | Ana Met. |
|--------------|-------|------|------|---------|------------|----------|-----------|----------------|----------|
| Paint Filter | 1 | IJ | 1 1 | 1 | 1 | m1/100gm | | 05/24/17 18:28 | 9095A |

Comments:

U = Not Detected

LOQ = Limit of Quantitation

MDL = Method Detection Limit

LOD = Limit of Detection

D = Dilution

Q = indicates LCS control criteria did not meet requirements

H = Sample Analysis Out Of Hold Time DDC Project No.: SEQNS003/HWQ1195 J = Estimated Value

B = Analyte Found in Associated Method Blank

* = indicates the duplicate analysis is not within control limits.

E = Indicates the reported value is estimated because of the presence of interference.

OR = Over Range

N =Spiked sample recovery not within control limits

HAZ. - 243 Version Date: May 16, 2022



Report of Analysis

Client: Date Collected: 05/22/17 LiRo Engineers, Inc. Project: Colfax St. Queens Phase II Date Received: 05/23/17 SDG No.: Client Sample ID: SB-15-COMP I3308 Lab Sample ID: I3308-04 **SOIL** Matrix: 3.2 Analytical Method: SW8082A % Moisture: Decanted: Sample Wt/Vol: 30.06 Units: Final Vol: 10000 иL g PCB Soil Aliquot Vol: иL Test: Extraction Type: Injection Volume 1.0 PH: GPC Factor:

 File ID/Qc Batch:
 Dilution:
 Prep Date
 Date Analyzed
 Prep Batch ID

 PQ017968.D
 1
 05/24/17 08:11
 05/25/17 21:16
 PB99247

| CAS Number | Parameter | Conc. | Qualifier | MDL | LOD | LOQ / CRQL | Units(Dry Weight) |
|------------|----------------------|-------|-----------|----------|-----|------------|-------------------|
| TARGETS | | | | | | | |
| 12674-11-2 | Aroclor-1016 | 3.4 | U | 3.4 | 3.4 | 17.5 | ug/kg |
| 11104-28-2 | Aroclor-1221 | 3.4 | U | 3.4 | 3.4 | 17.5 | ug/kg |
| 11141-16-5 | Aroclor-1232 | 3.4 | U | 3.4 | 3.4 | 17.5 | ug/kg |
| 53469-21-9 | Aroclor-1242 | 3.4 | U | 3.4 | 3.4 | 17.5 | ug/kg |
| 12672-29-6 | Aroclor-1248 | 3.4 | U | 3.4 | 3.4 | 17.5 | ug/kg |
| 11097-69-1 | Aroclor-1254 | 3.4 | U | 1.5 | 3.4 | 17.5 | ug/kg |
| 37324-23-5 | Aroclor-1262 | 3.4 | U | 3.4 | 3.4 | 17.5 | ug/kg |
| 11100-14-4 | Aroclor-1268 | 3.4 | U | 3.4 | 3.4 | 17.5 | ug/kg |
| 11096-82-5 | Aroclor-1260 | 3.4 | U | 3.4 | 3.4 | 17.5 | ug/kg |
| SURROGATES | | | | | | | |
| 877-09-8 | Tetrachloro-m-xylene | 24.8 | | 10 - 166 | | 124% | SPK: 20 |
| 2051-24-3 | Decachlorobiphenyl | 22.9 | | 60 - 125 | | 115% | SPK: 20 |

Comments:

U = Not Detected

LOO = Limit of Quantitation

MDL = Method Detection Limit

LOD = Limit of Detection

E = Value Exceeds Calibration Range

P = Indicates >25% difference for detected concentrations between the two GC columns

Q = indicates LCS control criteria did not meet requirements

M = MS/MSD acceptance criteria did not meet requirements DDC Project No.: SEQNS003/HWQ1195

- J = Estimated Value
- B = Analyte Found in Associated Method Blank
- N = Presumptive Evidence of a Compound
- * = Values outside of QC limits
- D = Dilution

S = Indicates estimated value where valid five-point calibration was not performed prior to analyte detection in sample.

() = Laboratory InHouse Limit

HAZ. - 244 Version Date: May 16, 2022



Report of Analysis

Client: LiRo Engineers, Inc. Date Collected: 05/22/17

Project: Colfax St. Queens Phase II Date Received: 05/23/17

Client Sample ID: SB-15-COMP SDG No.: I3308

Lab Sample ID: 13308-04 Matrix: SOIL

Analytical Method: SW8270 % Moisture: 3.2

Sample Wt/Vol: 30.07 Units: g Final Vol: 1000 uL

Soil Aliquot Vol: uL Test: SVOC-PAH

Extraction Type: Decanted: N Level: LOW

Injection Volume : GPC Factor : 1.0 GPC Cleanup : N PH :

File ID/Qc Batch: Dilution: Prep Date Date Analyzed Prep Batch ID

BF095448.D 1 05/25/17 08:54 05/26/17 06:09 PB99275

| BF095448.D | 1 | 05/25/17 08 | 3:54 | 05/26/17 (| 06:09 | PB99275 | |
|--------------|------------------------|-------------|-----------|------------|-------|------------|-------------------|
| CAS Number | Parameter | Conc. | Qualifier | MDL | LOD | LOQ / CRQL | Units(Dry Weight) |
| TARGETS | | | | | | | |
| 91-20-3 | Naphthalene | 34.4 | U | 11.9 | 34.4 | 340 | ug/Kg |
| 208-96-8 | Acenaphthylene | 34.4 | U | 8.7 | 34.4 | 340 | ug/Kg |
| 83-32-9 | Acenaphthene | 34.4 | U | 9.7 | 34.4 | 340 | ug/Kg |
| 86-73-7 | Fluorene | 34.4 | U | 13 | 34.4 | 340 | ug/Kg |
| 85-01-8 | Phenanthrene | 34.4 | U | 9.3 | 34.4 | 340 | ug/Kg |
| 120-12-7 | Anthracene | 34.4 | U | 7 | 34.4 | 340 | ug/Kg |
| 206-44-0 | Fluoranthene | 34.4 | U | 6.9 | 34.4 | 340 | ug/Kg |
| 129-00-0 | Pyrene | 34.4 | U | 8.2 | 34.4 | 340 | ug/Kg |
| 56-55-3 | Benzo(a)anthracene | 34.4 | U | 16.4 | 34.4 | 340 | ug/Kg |
| 218-01-9 | Chrysene | 34.4 | U | 15.6 | 34.4 | 340 | ug/Kg |
| 205-99-2 | Benzo(b)fluoranthene | 34.4 | U | 11.2 | 34.4 | 340 | ug/Kg |
| 207-08-9 | Benzo(k)fluoranthene | 34.4 | U | 16.2 | 34.4 | 340 | ug/Kg |
| 50-32-8 | Benzo(a)pyrene | 34.4 | U | 7.4 | 34.4 | 340 | ug/Kg |
| 193-39-5 | Indeno(1,2,3-cd)pyrene | 34.4 | UQ | 11.4 | 34.4 | 340 | ug/Kg |
| 53-70-3 | Dibenzo(a,h)anthracene | 34.4 | U | 9.9 | 34.4 | 340 | ug/Kg |
| 191-24-2 | Benzo(g,h,i)perylene | 34.4 | U | 13.9 | 34.4 | 340 | ug/Kg |
| SURROGATES | | | | | | | |
| 4165-60-0 | Nitrobenzene-d5 | 110 | | 31 - 132 | | 106% | SPK: 100 |
| 321-60-8 | 2-Fluorobiphenyl | 110 | | 39 - 123 | | 111% | SPK: 100 |
| 1718-51-0 | Terphenyl-d14 | 100 | | 37 - 115 | | 102% | SPK: 100 |
| INTERNAL STA | ANDARDS | | | | | | |
| 3855-82-1 | 1,4-Dichlorobenzene-d4 | 100355 | 7.75 | | | | |
| 1146-65-2 | Naphthalene-d8 | 390970 | 9.77 | | | | |
| 15067-26-2 | Acenaphthene-d10 | 165858 | 12.6 | | | | |
| 1517-22-2 | Phenanthrene-d10 | 242037 | 15.01 | | | | |
| 1719-03-5 | Chrysene-d12 | 168187 | 18.68 | | | | |
| 1520-96-3 | Perylene-d12 | 125241 | 20.37 | | | | |
| | | | | | | | |



Report of Analysis

Client: LiRo Engineers, Inc. Date Collected:

05/22/17

Project:

Colfax St. Queens Phase II

Date Received: 05/23/17

Client Sample ID:

SB-15-COMP

Lab Sample ID:

SDG No.:

I3308-04

Matrix:

I3308 **SOIL**

Analytical Method:

SW8270

% Moisture:

3.2

Sample Wt/Vol:

30.07

Units: g

Final Vol:

1000

uL

Soil Aliquot Vol:

uL

Test:

SVOC-PAH

Extraction Type:

Decanted:

Ν

Level:

LOW

Injection Volume:

GPC Factor:

1.0

GPC Cleanup:

Ν

PH:

File ID/Qc Batch:

Dilution:

Prep Date

Date Analyzed 05/26/17 06:09 Prep Batch ID

BF095448.D

1

05/25/17 08:54

PB99275

CAS Number

Parameter

Conc.

Qualifier

MDL

LOD

LOQ / CRQL

Units

U = Not Detected

LOQ = Limit of Quantitation

MDL = Method Detection Limit

LOD = Limit of Detection

E = Value Exceeds Calibration Range

Q = indicates LCS control criteria did not meet requirements

M = MS/MSD acceptance criteria did not meet requirements DDC Project No.: SEQNS003/HWQ1195

J = Estimated Value

B = Analyte Found in Associated Method Blank

N = Presumptive Evidence of a Compound

* = Values outside of QC limits

D = Dilution

() = Laboratory InHouse Limit

HAZ. - 246 Version Date: May 16, 2022 GC Column:

File ID/Qc Batch:

284 Sheffield Street, Mountainside, NJ 07092 Phone: 908 789 8900 Fax: 908 789 8922

Report of Analysis

Client: LiRo Engineers, Inc. Date Collected: 05/22/17 Project: Colfax St. Queens Phase II Date Received: 05/23/17 Client Sample ID: SB-16-12.5-13.0 SDG No.: I3308 Matrix: SOIL Lab Sample ID: I3308-05 Analytical Method: SW8260 % Moisture: 5.6 Sample Wt/Vol: 5.01 Units: g Final Vol: 5000 uL

Level:

Date Analyzed

LOW

Prep Batch ID

Soil Aliquot Vol: uL Test: VOCMS Group1

ID: 0.18

RTX-VMS

Dilution:

VD053564.D 1 05/23/17 20:20 VD052317

Prep Date

| CAS Number | Parameter | Conc. | Qualifier | MDL | LOD | LOQ / CRQL | Units(Dry Weight) |
|------------|--------------------------------|-------|-----------|------|------|------------|-------------------|
| TARGETS | | | | | | | |
| 75-71-8 | Dichlorodifluoromethane | 0.53 | U | 0.53 | 0.53 | 5.3 | ug/Kg |
| 74-87-3 | Chloromethane | 0.53 | U | 0.53 | 0.53 | 5.3 | ug/Kg |
| 75-01-4 | Vinyl Chloride | 0.53 | U | 0.53 | 0.53 | 5.3 | ug/Kg |
| 74-83-9 | Bromomethane | 1.1 | U | 1.1 | 1.1 | 5.3 | ug/Kg |
| 75-00-3 | Chloroethane | 0.53 | U | 0.53 | 0.53 | 5.3 | ug/Kg |
| 75-69-4 | Trichlorofluoromethane | 0.53 | U | 0.53 | 0.53 | 5.3 | ug/Kg |
| 76-13-1 | 1,1,2-Trichlorotrifluoroethane | 0.53 | U | 0.53 | 0.53 | 5.3 | ug/Kg |
| 75-65-0 | Tert butyl alcohol | 26.4 | U | 7.8 | 26.4 | 26.4 | ug/Kg |
| 75-35-4 | 1,1-Dichloroethene | 0.53 | U | 0.53 | 0.53 | 5.3 | ug/Kg |
| 67-64-1 | Acetone | 2.6 | U | 2.6 | 2.6 | 26.4 | ug/Kg |
| 75-15-0 | Carbon Disulfide | 0.53 | U | 0.53 | 0.53 | 5.3 | ug/Kg |
| 1634-04-4 | Methyl tert-butyl Ether | 0.53 | U | 0.53 | 0.53 | 5.3 | ug/Kg |
| 79-20-9 | Methyl Acetate | 1.1 | U | 1.1 | 1.1 | 5.3 | ug/Kg |
| 75-09-2 | Methylene Chloride | 0.53 | U | 0.53 | 0.53 | 5.3 | ug/Kg |
| 156-60-5 | trans-1,2-Dichloroethene | 0.53 | U | 0.53 | 0.53 | 5.3 | ug/Kg |
| 75-34-3 | 1,1-Dichloroethane | 0.53 | U | 0.53 | 0.53 | 5.3 | ug/Kg |
| 110-82-7 | Cyclohexane | 0.53 | U | 0.53 | 0.53 | 5.3 | ug/Kg |
| 78-93-3 | 2-Butanone | 7.9 | U | 3.3 | 7.9 | 26.4 | ug/Kg |
| 56-23-5 | Carbon Tetrachloride | 0.53 | U | 0.53 | 0.53 | 5.3 | ug/Kg |
| 156-59-2 | cis-1,2-Dichloroethene | 0.53 | U | 0.53 | 0.53 | 5.3 | ug/Kg |
| 74-97-5 | Bromochloromethane | 0.53 | U | 0.53 | 0.53 | 5.3 | ug/Kg |
| 67-66-3 | Chloroform | 0.53 | U | 0.53 | 0.53 | 5.3 | ug/Kg |
| 71-55-6 | 1,1,1-Trichloroethane | 0.53 | U | 0.53 | 0.53 | 5.3 | ug/Kg |
| 108-87-2 | Methylcyclohexane | 0.53 | U | 0.53 | 0.53 | 5.3 | ug/Kg |
| 71-43-2 | Benzene | 0.53 | U | 0.4 | 0.53 | 5.3 | ug/Kg |
| 107-06-2 | 1,2-Dichloroethane | 0.53 | U | 0.53 | 0.53 | 5.3 | ug/Kg |
| 79-01-6 | Trichloroethene | 0.53 | U | 0.53 | 0.53 | 5.3 | ug/Kg |
| 78-87-5 | 1,2-Dichloropropane | 0.53 | U | 0.27 | 0.53 | 5.3 | ug/Kg |
| 75-27-4 | Bromodichloromethane | 0.53 | U | 0.53 | 0.53 | 5.3 | ug/Kg |
| 108-10-1 | 4-Methyl-2-Pentanone | 2.6 | U | 2.6 | 2.6 | 26.4 | ug/Kg |
| 108-88-3 | Toluene | 0.53 | U | 0.53 | 0.53 | 5.3 | ug/Kg |
| 10061-02-6 | t-1,3-Dichloropropene | 0.53 | U | 0.53 | 0.53 | 5.3 | ug/Kg |

DDC Project No.: SEQNS003/HWQ1195 HAZ. - 247 Version Date: May 16, 2022

Report of Analysis

Client: LiRo Engineers, Inc. Date Collected: 05/22/17

Project: Colfax St. Queens Phase II Date Received: 05/23/17

Client Sample ID: SB-16-12.5-13.0 SDG No.: I3308

Lab Sample ID:13308-05Matrix:SOILAnalytical Method:SW8260% Moisture:5.6

Sample Wt/Vol: 5.01 Units: g Final Vol: 5000 uL

Soil Aliquot Vol: uL Test: VOCMS Group1

GC Column: RTX-VMS ID: 0.18 Level: LOW

File ID/Qc Batch: Dilution: Prep Date Date Analyzed Prep Batch ID
VD053564.D 1 05/23/17 20:20 VD052317

| CAS Number | Parameter | Conc. | Qualifier | MDL | LOD | LOQ / CRQL | Units(Dry Weight) |
|---------------|-----------------------------|--------|-----------|----------|------|------------|-------------------|
| 10061-01-5 | cis-1,3-Dichloropropene | 0.53 | U | 0.53 | 0.53 | 5.3 | ug/Kg |
| 79-00-5 | 1,1,2-Trichloroethane | 1.1 | U | 0.95 | 1.1 | 5.3 | ug/Kg |
| 591-78-6 | 2-Hexanone | 2.6 | U | 2.6 | 2.6 | 26.4 | ug/Kg |
| 124-48-1 | Dibromochloromethane | 0.53 | U | 0.53 | 0.53 | 5.3 | ug/Kg |
| 106-93-4 | 1,2-Dibromoethane | 0.53 | U | 0.53 | 0.53 | 5.3 | ug/Kg |
| 127-18-4 | Tetrachloroethene | 0.53 | U | 0.53 | 0.53 | 5.3 | ug/Kg |
| 108-90-7 | Chlorobenzene | 0.53 | U | 0.53 | 0.53 | 5.3 | ug/Kg |
| 100-41-4 | Ethyl Benzene | 0.53 | U | 0.53 | 0.53 | 5.3 | ug/Kg |
| 179601-23-1 | m/p-Xylenes | 1.1 | U | 0.76 | 1.1 | 10.6 | ug/Kg |
| 95-47-6 | o-Xylene | 0.53 | U | 0.53 | 0.53 | 5.3 | ug/Kg |
| 100-42-5 | Styrene | 0.53 | U | 0.48 | 0.53 | 5.3 | ug/Kg |
| 75-25-2 | Bromoform | 1.6 | U | 0.78 | 1.6 | 5.3 | ug/Kg |
| 98-82-8 | Isopropylbenzene | 0.53 | U | 0.51 | 0.53 | 5.3 | ug/Kg |
| 79-34-5 | 1,1,2,2-Tetrachloroethane | 0.53 | U | 0.49 | 0.53 | 5.3 | ug/Kg |
| 541-73-1 | 1,3-Dichlorobenzene | 0.53 | U | 0.39 | 0.53 | 5.3 | ug/Kg |
| 106-46-7 | 1,4-Dichlorobenzene | 0.53 | U | 0.43 | 0.53 | 5.3 | ug/Kg |
| 95-50-1 | 1,2-Dichlorobenzene | 0.53 | U | 0.53 | 0.53 | 5.3 | ug/Kg |
| 96-12-8 | 1,2-Dibromo-3-Chloropropane | 5.3 | U | 0.92 | 5.3 | 5.3 | ug/Kg |
| 120-82-1 | 1,2,4-Trichlorobenzene | 0.53 | U | 0.53 | 0.53 | 5.3 | ug/Kg |
| 87-61-6 | 1,2,3-Trichlorobenzene | 1.1 | U | 0.53 | 1.1 | 5.3 | ug/Kg |
| SURROGATES | | | | | | | |
| 17060-07-0 | 1,2-Dichloroethane-d4 | 47.1 | | 56 - 120 | | 94% | SPK: 50 |
| 1868-53-7 | Dibromofluoromethane | 44.5 | | 57 - 135 | | 89% | SPK: 50 |
| 2037-26-5 | Toluene-d8 | 42.5 | | 67 - 123 | | 85% | SPK: 50 |
| 460-00-4 | 4-Bromofluorobenzene | 38.6 | | 33 - 141 | | 77% | SPK: 50 |
| INTERNAL STAP | | | | | | | |
| 363-72-4 | Pentafluorobenzene | 319520 | 6.19 | | | | |
| 540-36-3 | 1,4-Difluorobenzene | 506254 | 7.32 | | | | |
| 3114-55-4 | Chlorobenzene-d5 | 460688 | 11.49 | | | | |
| 3855-82-1 | 1,4-Dichlorobenzene-d4 | 228271 | 13.83 | | | | |



Project:

284 Sheffield Street, Mountainside, NJ 07092 Phone: 908 789 8900 Fax: 908 789 8922

Report of Analysis

Client: LiRo Engineers, Inc.

Colfax St. Queens Phase II

Client Sample ID: SB-16-12.5-13.0

Lab Sample ID: I3308-05

Analytical Method: SW8260

Sample Wt/Vol: 5.01 Units: g

Soil Aliquot Vol:

GC Column: RTX-VMS ID: 0.18

Date Collected:

05/22/17

Date Received: 05/23/17

SDG No.: I3308

Matrix:

Final Vol:

SOIL

% Moisture:

5.6 5000

LOW

uL

Test:

VOCMS Group1

Level:

File ID/Qc Batch:

VD053564.D

Dilution:

Prep Date

uL

Date Analyzed

Prep Batch ID

05/23/17 20:20

VD052317

CAS Number

Parameter

Conc.

Qualifier

MDL

LOD LOQ/CRQL

Units

U = Not Detected

LOQ = Limit of Quantitation

MDL = Method Detection Limit

LOD = Limit of Detection

E = Value Exceeds Calibration Range

Q = indicates LCS control criteria did not meet requirements

M = MS/MSD acceptance criteria did not meet requirements

J = Estimated Value

B = Analyte Found in Associated Method Blank

N = Presumptive Evidence of a Compound

* = Values outside of QC limits

D = Dilution

() = Laboratory InHouse Limit

DDC Project No.: SEQNS003/HWQ1195 HAZ. - 249 Version Date: May 16, 2022



Report of Analysis

Client: LiRo Engineers, Inc. Date Collected: 05/22/17

Project: Colfax St. Queens Phase II Date Received: 05/23/17

Client Sample ID: SB-16-COMP SDG No.: I3308
Lab Sample ID: 13308-06 Matrix: SOIL

Analytical Method: 8015B DRO % Moisture: 6.7 Decanted:

Sample Wt/Vol: 30.09 Units: g Final Vol: 1 mL

Soil Aliquot Vol: uL Test: Diesel Range Organics

Extraction Type: Injection Volume :

GPC Factor: PH:

File ID/Qc Batch: Dilution: Prep Date Date Analyzed Prep Batch ID

FD014832.D 1 05/25/17 08:00 05/25/17 18:02 PB99292

| CAS Number | Parameter | Conc. | Qualifier MDL | LOD LOQ/ | CRQL | Units(Dry Weight) |
|------------------------------|-----------------|-------|---------------|----------|------|-------------------|
| TARGETS
DRO | DRO | 8941 | 891 | 891 | 1780 | ug/kg |
| SURROGATES 16416-32-3 | Tetracosane-d50 | 18.6 | 37 - 130 | | 93% | SPK: 20 |

Comments:

U = Not Detected

LOQ = Limit of Quantitation

MDL = Method Detection Limit

LOD = Limit of Detection

E = Value Exceeds Calibration Range

P = Indicates >25% difference for detected concentrations between the two GC columns

Q = indicates LCS control criteria did not meet requirements

M = MS/MSD acceptance criteria did not meet requirements DDC Project No.: SEQNS003/HWQ1195 J = Estimated Value

B = Analyte Found in Associated Method Blank

N = Presumptive Evidence of a Compound

* = Values outside of QC limits

D = Dilution

S = Indicates estimated value where valid five-point calibration was not performed prior to analyte detection in sample.

() = Laboratory InHouse Limit

HAZ. - 250 Version Date: May 16, 2022



Analytical Method:

284 Sheffield Street, Mountainside, NJ 07092 Phone: 908 789 8900 Fax: 908 789 8922

Date Collected:

% Moisture:

05/22/17

6.7

Decanted:

Report of Analysis

Client: LiRo Engineers, Inc.

Project: Colfax St. Queens Phase II Date Received: 05/23/17

Client Sample ID: SB-16-COMP SDG No.: I3308

Lab Sample ID: I3308-06 Matrix: SOIL

Sample Wt/Vol: 5.01 Units: g Final Vol: 5 mL

Soil Aliquot Vol: uL Test: Gasoline Range Organics

Extraction Type: Injection Volume :

GPC Factor: PH:

8015B GRO

File ID/Qc Batch: Dilution: Date Analyzed Prep Batch ID

FB009251.D 1 05/27/17 19:04 FB052717

| CAS Number | Parameter | Conc. | Qualifier | MDL | LOD LOQ/ | CRQL | Units(Dry Weight) |
|-----------------------|------------------------------|--------|-----------|----------|----------|------|-------------------|
| TARGETS
GRO | GRO | 24 | U | 13 | 24 | 48 | ug/kg |
| SURROGATES
98-08-8 | Alpha,Alpha,Alpha-Trifluorot | o 15.7 | | 50 - 150 | | 79% | SPK: 20 |

Comments:

U = Not Detected

LOQ = Limit of Quantitation

MDL = Method Detection Limit

LOD = Limit of Detection

E = Value Exceeds Calibration Range

P = Indicates >25% difference for detected concentrations between the two GC columns

Q = indicates LCS control criteria did not meet requirements

M = MS/MSD acceptance criteria did not meet requirements DDC Project No.: SEQNS003/HWQ1195

J = Estimated Value

B = Analyte Found in Associated Method Blank

N = Presumptive Evidence of a Compound

* = Values outside of QC limits

D = Dilution

S = Indicates estimated value where valid five-point calibration was not performed prior to analyte detection in sample.

() = Laboratory InHouse Limit

HAZ. - 251 Version Date: May 16, 2022



Report of Analysis

Client: Date Collected: LiRo Engineers, Inc. 05/22/17 10:55 Project: Colfax St. Queens Phase II Date Received: 05/23/17 SDG No.: Client Sample ID: SB-16-COMP I3308 Lab Sample ID: I3308-06 Matrix: **SOIL** % Solid: 93.3

| Parameter | Conc. | Qua. | DF | MDL | LOD | LOQ / CRQL | Units | Prep Date | Date Ana. | Ana Met. |
|--------------|-------|------|----|-----|-----|------------|----------|-----------|----------------|----------|
| Paint Filter | 1 | IJ | 1 | 1 | 1 | 1 | m1/100gm | | 05/24/17 18:35 | 9095A |

Comments:

U = Not Detected

LOQ = Limit of Quantitation

MDL = Method Detection Limit

LOD = Limit of Detection

D = Dilution

Q = indicates LCS control criteria did not meet requirements

H = Sample Analysis Out Of Hold Time DDC Project No.: SEQNS003/HWQ1195 J = Estimated Value

B = Analyte Found in Associated Method Blank

* = indicates the duplicate analysis is not within control limits.

E = Indicates the reported value is estimated because of the presence of interference.

OR = Over Range

N =Spiked sample recovery not within control limits

HAZ. - 252 Version Date: May 16, 2022



Report of Analysis

Client: Date Collected: 05/22/17 LiRo Engineers, Inc. Project: Colfax St. Queens Phase II Date Received: 05/23/17 SDG No.: Client Sample ID: SB-16-COMP I3308 Lab Sample ID: I3308-06 **SOIL** Matrix: Analytical Method: SW8082A % Moisture: 6.7 Decanted: Sample Wt/Vol: 30.08 Units: Final Vol: 10000 иL g PCB Soil Aliquot Vol: иL Test: Extraction Type: Injection Volume 1.0 PH: GPC Factor:

 File ID/Qc Batch:
 Dilution:
 Prep Date
 Date Analyzed
 Prep Batch ID

 PQ017969.D
 1
 05/24/17 08:11
 05/25/17 21:30
 PB99247

| CAS Number | Parameter | Conc. | Qualifier | MDL | LOD | LOQ / CRQL | Units(Dry Weight) |
|------------|----------------------|-------|-----------|----------|-----|------------|-------------------|
| TARGETS | | | | | | | |
| 12674-11-2 | Aroclor-1016 | 3.6 | U | 3.6 | 3.6 | 18.2 | ug/kg |
| 11104-28-2 | Aroclor-1221 | 3.6 | U | 3.6 | 3.6 | 18.2 | ug/kg |
| 11141-16-5 | Aroclor-1232 | 3.6 | U | 3.6 | 3.6 | 18.2 | ug/kg |
| 53469-21-9 | Aroclor-1242 | 3.6 | U | 3.6 | 3.6 | 18.2 | ug/kg |
| 12672-29-6 | Aroclor-1248 | 3.6 | U | 3.6 | 3.6 | 18.2 | ug/kg |
| 11097-69-1 | Aroclor-1254 | 3.6 | U | 1.6 | 3.6 | 18.2 | ug/kg |
| 37324-23-5 | Aroclor-1262 | 3.6 | U | 3.6 | 3.6 | 18.2 | ug/kg |
| 11100-14-4 | Aroclor-1268 | 3.6 | U | 3.6 | 3.6 | 18.2 | ug/kg |
| 11096-82-5 | Aroclor-1260 | 3.6 | U | 3.6 | 3.6 | 18.2 | ug/kg |
| SURROGATES | | | | | | | |
| 877-09-8 | Tetrachloro-m-xylene | 25.2 | | 10 - 166 | | 126% | SPK: 20 |
| 2051-24-3 | Decachlorobiphenyl | 22.3 | | 60 - 125 | | 112% | SPK: 20 |

Comments:

U = Not Detected

LOO = Limit of Quantitation

MDL = Method Detection Limit

LOD = Limit of Detection

E = Value Exceeds Calibration Range

P = Indicates >25% difference for detected concentrations between the two GC columns

Q = indicates LCS control criteria did not meet requirements

M = MS/MSD acceptance criteria did not meet requirements DDC Project No.: SEQNS003/HWQ1195

J = Estimated Value

B = Analyte Found in Associated Method Blank

N = Presumptive Evidence of a Compound

* = Values outside of QC limits

D = Dilution

S = Indicates estimated value where valid five-point calibration was not performed prior to analyte detection in sample.

() = Laboratory InHouse Limit

HAZ. - 253 Version Date: May 16, 2022



Report of Analysis

Client: LiRo Engineers, Inc. Date Collected: 05/22/17

Project: Colfax St. Queens Phase II Date Received: 05/23/17

Client Sample ID: SB-16-COMP SDG No.: 13308

Lab Sample ID: 13308-06 Matrix: SOIL

Analytical Method: SW8270 % Moisture: 6.7

Sample Wt/Vol: 30.04 Units: g Final Vol: 1000 uL

Soil Aliquot Vol: uL Test: SVOC-PAH

Extraction Type: Decanted: N Level: LOW

Injection Volume : GPC Factor : 1.0 GPC Cleanup : N PH :

File ID/Qc Batch: Dilution: Prep Date Date Analyzed Prep Batch ID

BF095450.D 1 05/25/17 08:54 05/26/17 07:14 PB99275

| BF095450.D | 1 | 05/25/17 08 | 3:54 | 05/26/17 (| 07:14 | PB992/5 | |
|--------------|------------------------|-------------|-----------|------------|-------|------------|-------------------|
| CAS Number | Parameter | Conc. | Qualifier | MDL | LOD | LOQ / CRQL | Units(Dry Weight) |
| TARGETS | | | | | | | |
| 91-20-3 | Naphthalene | 35.7 | U | 12.3 | 35.7 | 350 | ug/Kg |
| 208-96-8 | Acenaphthylene | 35.7 | U | 9 | 35.7 | 350 | ug/Kg |
| 83-32-9 | Acenaphthene | 35.7 | U | 10.1 | 35.7 | 350 | ug/Kg |
| 86-73-7 | Fluorene | 35.7 | U | 13.5 | 35.7 | 350 | ug/Kg |
| 85-01-8 | Phenanthrene | 35.7 | U | 9.6 | 35.7 | 350 | ug/Kg |
| 120-12-7 | Anthracene | 35.7 | U | 7.3 | 35.7 | 350 | ug/Kg |
| 206-44-0 | Fluoranthene | 35.7 | U | 7.2 | 35.7 | 350 | ug/Kg |
| 129-00-0 | Pyrene | 74.6 | J | 8.6 | 35.7 | 350 | ug/Kg |
| 56-55-3 | Benzo(a)anthracene | 35.7 | U | 17 | 35.7 | 350 | ug/Kg |
| 218-01-9 | Chrysene | 35.7 | U | 16.2 | 35.7 | 350 | ug/Kg |
| 205-99-2 | Benzo(b)fluoranthene | 35.7 | U | 11.7 | 35.7 | 350 | ug/Kg |
| 207-08-9 | Benzo(k)fluoranthene | 35.7 | U | 16.8 | 35.7 | 350 | ug/Kg |
| 50-32-8 | Benzo(a)pyrene | 35.7 | U | 7.7 | 35.7 | 350 | ug/Kg |
| 193-39-5 | Indeno(1,2,3-cd)pyrene | 35.7 | UQ | 11.9 | 35.7 | 350 | ug/Kg |
| 53-70-3 | Dibenzo(a,h)anthracene | 35.7 | U | 10.3 | 35.7 | 350 | ug/Kg |
| 191-24-2 | Benzo(g,h,i)perylene | 35.7 | U | 14.5 | 35.7 | 350 | ug/Kg |
| SURROGATES | | | | | | | |
| 4165-60-0 | Nitrobenzene-d5 | 80.2 | | 31 - 132 | | 80% | SPK: 100 |
| 321-60-8 | 2-Fluorobiphenyl | 87.4 | | 39 - 123 | | 87% | SPK: 100 |
| 1718-51-0 | Terphenyl-d14 | 70 | | 37 - 115 | | 70% | SPK: 100 |
| INTERNAL STA | ANDARDS | | | | | | |
| 3855-82-1 | 1,4-Dichlorobenzene-d4 | 89636 | 7.74 | | | | |
| 1146-65-2 | Naphthalene-d8 | 341381 | 9.77 | | | | |
| 15067-26-2 | Acenaphthene-d10 | 147928 | 12.61 | | | | |
| 1517-22-2 | Phenanthrene-d10 | 218146 | 15.01 | | | | |
| 1719-03-5 | Chrysene-d12 | 172081 | 18.68 | | | | |
| 1520-96-3 | Perylene-d12 | 119660 | 20.37 | | | | |
| | | | | | | | |



Report of Analysis

Client: LiRo Engineers, Inc.

Client Sample ID:

Colfax St. Queens Phase II

Lab Sample ID:

Project:

SB-16-COMP I3308-06

Analytical Method:

SW8270

Units:

% Moisture: Final Vol:

Matrix:

SDG No.:

Date Collected:

Date Received:

6.7 1000

uL

Sample Wt/Vol: Soil Aliquot Vol: 30.04

g

Test:

SVOC-PAH

05/22/17

05/23/17

I3308

SOIL

Extraction Type: Injection Volume: uL

Decanted: Ν

1.0

Level:

GPC Cleanup:

LOW

Ν

PH:

File ID/Qc Batch:

Dilution:

Prep Date

GPC Factor:

Date Analyzed 05/26/17 07:14 Prep Batch ID

BF095450.D

1

05/25/17 08:54

CAS Number

Parameter

Conc.

Qualifier

MDL

LOD

LOQ / CRQL

PB99275

Units

U = Not Detected

LOQ = Limit of Quantitation

MDL = Method Detection Limit

LOD = Limit of Detection

E = Value Exceeds Calibration Range

Q = indicates LCS control criteria did not meet requirements

M = MS/MSD acceptance criteria did not meet requirements DDC Project No.: SEQNS003/HWQ1195

J = Estimated Value

B = Analyte Found in Associated Method Blank

N = Presumptive Evidence of a Compound

* = Values outside of QC limits

D = Dilution

() = Laboratory InHouse Limit

HAZ. - 255 Version Date: May 16, 2022 Soil Aliquot Vol:

284 Sheffield Street, Mountainside, NJ 07092 Phone: 908 789 8900 Fax: 908 789 8922

Report of Analysis

Client: LiRo Engineers, Inc. Date Collected: 05/22/17 Project: Colfax St. Queens Phase II Date Received: 05/23/17 Client Sample ID: SB-18-17.5-18.0 SDG No.: I3308 Matrix: SOIL Lab Sample ID: I3308-07 Analytical Method: SW8260 % Moisture:

Sample Wt/Vol: 4.99 Units: g Final Vol: 5000 uL

Test:

VOCMS Group1

GC Column: RTX-VMS ID: 0.18 Level: LOW

uL

File ID/Qc Batch: Dilution: Prep Date Date Analyzed Prep Batch ID

VD053563.D 1 05/23/17 19:52 VD052317

| CAS Number | Parameter | Conc. | Qualifier | MDL | LOD | LOQ / CRQL | Units(Dry Weight) |
|------------|--------------------------------|-------|-----------|------|------|------------|-------------------|
| TARGETS | | | | | | | |
| 75-71-8 | Dichlorodifluoromethane | 0.55 | U | 0.55 | 0.55 | 5.5 | ug/Kg |
| 74-87-3 | Chloromethane | 0.55 | U | 0.55 | 0.55 | 5.5 | ug/Kg |
| 75-01-4 | Vinyl Chloride | 0.55 | U | 0.55 | 0.55 | 5.5 | ug/Kg |
| 74-83-9 | Bromomethane | 1.1 | U | 1.1 | 1.1 | 5.5 | ug/Kg |
| 75-00-3 | Chloroethane | 0.55 | U | 0.55 | 0.55 | 5.5 | ug/Kg |
| 75-69-4 | Trichlorofluoromethane | 0.55 | U | 0.55 | 0.55 | 5.5 | ug/Kg |
| 76-13-1 | 1,1,2-Trichlorotrifluoroethane | 0.55 | U | 0.55 | 0.55 | 5.5 | ug/Kg |
| 75-65-0 | Tert butyl alcohol | 27.5 | U | 8.2 | 27.5 | 27.5 | ug/Kg |
| 75-35-4 | 1,1-Dichloroethene | 0.55 | U | 0.55 | 0.55 | 5.5 | ug/Kg |
| 67-64-1 | Acetone | 2.8 | U | 2.8 | 2.8 | 27.5 | ug/Kg |
| 75-15-0 | Carbon Disulfide | 0.55 | U | 0.55 | 0.55 | 5.5 | ug/Kg |
| 1634-04-4 | Methyl tert-butyl Ether | 0.55 | U | 0.55 | 0.55 | 5.5 | ug/Kg |
| 79-20-9 | Methyl Acetate | 1.1 | U | 1.1 | 1.1 | 5.5 | ug/Kg |
| 75-09-2 | Methylene Chloride | 0.55 | U | 0.55 | 0.55 | 5.5 | ug/Kg |
| 156-60-5 | trans-1,2-Dichloroethene | 0.55 | U | 0.55 | 0.55 | 5.5 | ug/Kg |
| 75-34-3 | 1,1-Dichloroethane | 0.55 | U | 0.55 | 0.55 | 5.5 | ug/Kg |
| 110-82-7 | Cyclohexane | 0.55 | U | 0.55 | 0.55 | 5.5 | ug/Kg |
| 78-93-3 | 2-Butanone | 8.3 | U | 3.4 | 8.3 | 27.5 | ug/Kg |
| 56-23-5 | Carbon Tetrachloride | 0.55 | U | 0.55 | 0.55 | 5.5 | ug/Kg |
| 156-59-2 | cis-1,2-Dichloroethene | 0.55 | U | 0.55 | 0.55 | 5.5 | ug/Kg |
| 74-97-5 | Bromochloromethane | 0.55 | U | 0.55 | 0.55 | 5.5 | ug/Kg |
| 67-66-3 | Chloroform | 0.55 | U | 0.55 | 0.55 | 5.5 | ug/Kg |
| 71-55-6 | 1,1,1-Trichloroethane | 0.55 | U | 0.55 | 0.55 | 5.5 | ug/Kg |
| 108-87-2 | Methylcyclohexane | 0.55 | U | 0.55 | 0.55 | 5.5 | ug/Kg |
| 71-43-2 | Benzene | 0.55 | U | 0.42 | 0.55 | 5.5 | ug/Kg |
| 107-06-2 | 1,2-Dichloroethane | 0.55 | U | 0.55 | 0.55 | 5.5 | ug/Kg |
| 79-01-6 | Trichloroethene | 0.55 | U | 0.55 | 0.55 | 5.5 | ug/Kg |
| 78-87-5 | 1,2-Dichloropropane | 0.55 | U | 0.29 | 0.55 | 5.5 | ug/Kg |
| 75-27-4 | Bromodichloromethane | 0.55 | U | 0.55 | 0.55 | 5.5 | ug/Kg |
| 108-10-1 | 4-Methyl-2-Pentanone | 2.8 | U | 2.8 | 2.8 | 27.5 | ug/Kg |
| 108-88-3 | Toluene | 0.55 | U | 0.55 | 0.55 | 5.5 | ug/Kg |
| 10061-02-6 | t-1,3-Dichloropropene | 0.55 | U | 0.55 | 0.55 | 5.5 | ug/Kg |

DDC Project No.: SEQNS003/HWQ1195 HAZ. - 256 Version Date: May 16, 2022

Report of Analysis

Client:LiRo Engineers, Inc.Date Collected:05/22/17Project:Colfax St. Queens Phase IIDate Received:05/23/17Client Sample ID:SB-18-17.5-18.0SDG No.:13308

Lab Sample ID: I3308-07 Matrix: SOIL

Analytical Method: SW8260 % Moisture: 9

Sample Wt/Vol: 4.99 Units: g Final Vol: 5000 uL

Soil Aliquot Vol: uL Test: VOCMS Group1

GC Column: RTX-VMS ID: 0.18 Level: LOW

File ID/Qc Batch: Dilution: Prep Date Date Analyzed Prep Batch ID
VD053563.D 1 05/23/17 19:52 VD052317

| CAS Number | Parameter | Conc. | Qualifier | MDL | LOD | LOQ / CRQL | Units(Dry Weight) |
|---------------|-----------------------------|--------|-----------|----------|------|------------|-------------------|
| 10061-01-5 | cis-1,3-Dichloropropene | 0.55 | U | 0.55 | 0.55 | 5.5 | ug/Kg |
| 79-00-5 | 1,1,2-Trichloroethane | 1.1 | U | 0.99 | 1.1 | 5.5 | ug/Kg |
| 591-78-6 | 2-Hexanone | 2.8 | U | 2.8 | 2.8 | 27.5 | ug/Kg |
| 124-48-1 | Dibromochloromethane | 0.55 | U | 0.55 | 0.55 | 5.5 | ug/Kg |
| 106-93-4 | 1,2-Dibromoethane | 0.55 | U | 0.55 | 0.55 | 5.5 | ug/Kg |
| 127-18-4 | Tetrachloroethene | 0.55 | U | 0.55 | 0.55 | 5.5 | ug/Kg |
| 108-90-7 | Chlorobenzene | 0.55 | U | 0.55 | 0.55 | 5.5 | ug/Kg |
| 100-41-4 | Ethyl Benzene | 0.55 | U | 0.55 | 0.55 | 5.5 | ug/Kg |
| 179601-23-1 | m/p-Xylenes | 1.1 | U | 0.79 | 1.1 | 11 | ug/Kg |
| 95-47-6 | o-Xylene | 0.55 | U | 0.55 | 0.55 | 5.5 | ug/Kg |
| 100-42-5 | Styrene | 0.55 | U | 0.5 | 0.55 | 5.5 | ug/Kg |
| 75-25-2 | Bromoform | 1.7 | U | 0.81 | 1.7 | 5.5 | ug/Kg |
| 98-82-8 | Isopropylbenzene | 0.55 | U | 0.53 | 0.55 | 5.5 | ug/Kg |
| 79-34-5 | 1,1,2,2-Tetrachloroethane | 0.55 | U | 0.51 | 0.55 | 5.5 | ug/Kg |
| 541-73-1 | 1,3-Dichlorobenzene | 0.55 | U | 0.41 | 0.55 | 5.5 | ug/Kg |
| 106-46-7 | 1,4-Dichlorobenzene | 0.55 | U | 0.45 | 0.55 | 5.5 | ug/Kg |
| 95-50-1 | 1,2-Dichlorobenzene | 0.55 | U | 0.55 | 0.55 | 5.5 | ug/Kg |
| 96-12-8 | 1,2-Dibromo-3-Chloropropane | 5.5 | U | 0.96 | 5.5 | 5.5 | ug/Kg |
| 120-82-1 | 1,2,4-Trichlorobenzene | 0.55 | U | 0.55 | 0.55 | 5.5 | ug/Kg |
| 87-61-6 | 1,2,3-Trichlorobenzene | 1.1 | U | 0.55 | 1.1 | 5.5 | ug/Kg |
| SURROGATES | | | | | | | |
| 17060-07-0 | 1,2-Dichloroethane-d4 | 47.9 | | 56 - 120 | | 96% | SPK: 50 |
| 1868-53-7 | Dibromofluoromethane | 44.5 | | 57 - 135 | | 89% | SPK: 50 |
| 2037-26-5 | Toluene-d8 | 43.2 | | 67 - 123 | | 86% | SPK: 50 |
| 460-00-4 | 4-Bromofluorobenzene | 44.4 | | 33 - 141 | | 89% | SPK: 50 |
| INTERNAL STAN | | | | | | | |
| 363-72-4 | Pentafluorobenzene | 326510 | 6.2 | | | | |
| 540-36-3 | 1,4-Difluorobenzene | 507185 | 7.32 | | | | |
| 3114-55-4 | Chlorobenzene-d5 | 504243 | 11.48 | | | | |
| 3855-82-1 | 1,4-Dichlorobenzene-d4 | 258955 | 13.84 | | | | |



Report of Analysis

Client: LiRo Engineers, Inc.

Project: Colfax St. Queens Phase II

Client Sample ID: SB-18-17.5-18.0

Lab Sample ID: I3308-07

Analytical Method: SW8260

Sample Wt/Vol: 4.99 Units: g

Soil Aliquot Vol: uL

GC Column: RTX-VMS ID: 0.18

Date Collected:

Matrix:

Final Vol:

Level:

05/22/17

SOIL

5000

LOW

63/22/1

Date Received: 05/23/17

SDG No.: I3308

% Moisture: 9

Test: VOCMS Group1

File ID/Qc Batch:

VD053563.D

Dilution:

Prep Date

Date Analyzed

Prep Batch ID

05/23/17 19:52

VD052317

CAS Number

Parameter

Conc.

Qualifier

MDL

LOD LOQ/CRQL

Units

uL

U = Not Detected

LOQ = Limit of Quantitation

MDL = Method Detection Limit

LOD = Limit of Detection

E = Value Exceeds Calibration Range

Q = indicates LCS control criteria did not meet requirements

M = MS/MSD acceptance criteria did not meet requirements

J = Estimated Value

B = Analyte Found in Associated Method Blank

N = Presumptive Evidence of a Compound

* = Values outside of QC limits

D = Dilution

() = Laboratory InHouse Limit

DDC Project No.: SEQNS003/HWQ1195 HAZ. - 258 Version Date: May 16, 2022



Analytical Method:

284 Sheffield Street, Mountainside, NJ 07092 Phone: 908 789 8900 Fax: 908 789 8922

Report of Analysis

Client: LiRo Engineers, Inc. Date Collected:

Project: Colfax St. Queens Phase II Date Received: 05/23/17

Client Sample ID: SB-18-COMP SDG No.: 13308

Lab Sample ID: I3308-08 Matrix: SOIL

Sample Wt/Vol: 30.06 Units: g Final Vol: 1 mL

Soil Aliquot Vol: uL Test: Diesel Range Organics

Extraction Type: Injection Volume:

GPC Factor: PH:

8015B DRO

File ID/Qc Batch: Dilution: Prep Date Date Analyzed Prep Batch ID

FD014847.D 1 05/25/17 08:00 05/26/17 3:44 PB99292

| CAS Number | Parameter | Conc. | Qualifier MDL | LOD LOQ/ | CRQL | Units(Dry Weight) |
|--------------------------|-----------------|-------|---------------|----------|------|-------------------|
| TARGETS
DRO | DRO | 6180 | 883 | 885 | 1770 | ug/kg |
| SURROGATES
16416-32-3 | Tetracosane-d50 | 25.8 | 37 - 130 | | 129% | SPK: 20 |

Comments:

U = Not Detected

LOO = Limit of Quantitation

MDL = Method Detection Limit

LOD = Limit of Detection

E = Value Exceeds Calibration Range

P = Indicates >25% difference for detected concentrations between the two GC columns

Q = indicates LCS control criteria did not meet requirements

M = MS/MSD acceptance criteria did not meet requirements DDC Project No.: SEQNS003/HWQ1195

J = Estimated Value

B = Analyte Found in Associated Method Blank

N = Presumptive Evidence of a Compound

* = Values outside of QC limits

D = Dilution

S = Indicates estimated value where valid five-point calibration was not performed prior to analyte detection in sample.

05/22/17

5.8

Decanted:

% Moisture:

() = Laboratory InHouse Limit

HAZ. - 259 Version Date: May 16, 2022



Analytical Method:

284 Sheffield Street, Mountainside, NJ 07092 Phone: 908 789 8900 Fax: 908 789 8922

Date Collected:

% Moisture:

05/22/17

5.8

Decanted:

Report of Analysis

Client: LiRo Engineers, Inc.

8015B GRO

Project: Colfax St. Queens Phase II Date Received: 05/23/17

Client Sample ID: SB-18-COMP SDG No.: 13308

Lab Sample ID: I3308-08 Matrix: SOIL

Sample Wt/Vol: 5.04 Units: g Final Vol: 5 mL

Soil Aliquot Vol: uL Test: Gasoline Range Organics

Extraction Type: Injection Volume:

GPC Factor: PH:

File ID/Qc Batch: Dilution: Date Analyzed Prep Batch ID

FB009256.D 1 05/27/17 22:15 FB052717

| CAS Number | Parameter | Conc. | Qualifier | MDL | LOD LOG | Q / CRQL | Units(Dry Weight) |
|-----------------------|-----------------------------|---------|-----------|----------|---------|----------|-------------------|
| TARGETS
GRO | GRO | 14 | J | 13 | 23.5 | 47 | ug/kg |
| SURROGATES
98-08-8 | Alpha.Alpha.Alpha-Trifluoro | to 15.1 | | 50 - 150 | | 76% | SPK: 20 |

Comments:

U = Not Detected

LOQ = Limit of Quantitation

MDL = Method Detection Limit

LOD = Limit of Detection

E = Value Exceeds Calibration Range

P = Indicates >25% difference for detected concentrations between the two GC columns

Q = indicates LCS control criteria did not meet requirements

M = MS/MSD acceptance criteria did not meet requirements DDC Project No.: SEQNS003/HWQ1195

J = Estimated Value

B = Analyte Found in Associated Method Blank

N = Presumptive Evidence of a Compound

* = Values outside of QC limits

D = Dilution

S = Indicates estimated value where valid five-point calibration was not performed prior to analyte detection in sample.

() = Laboratory InHouse Limit

HAZ. - 260 Version Date: May 16, 2022



Report of Analysis

Client: Date Collected: LiRo Engineers, Inc. 05/22/17 10:20 Project: Colfax St. Queens Phase II Date Received: 05/23/17 SDG No.: Client Sample ID: SB-18-COMP I3308 Lab Sample ID: I3308-08 Matrix: **SOIL** % Solid: 94.2

| Parameter | Conc. | Qua. | DF MDI | LOD | LOQ / CRQL | Units | Prep Date | Date Ana. | Ana Met. |
|--------------|-------|------|--------|-----|------------|----------|-----------|----------------|----------|
| Paint Filter | 1 | U | 1 1 | 1 | 1 | m1/100gm | | 05/24/17 18:43 | 9095A |

Comments:

U = Not Detected

LOQ = Limit of Quantitation

MDL = Method Detection Limit

LOD = Limit of Detection

D = Dilution

Q = indicates LCS control criteria did not meet requirements

H = Sample Analysis Out Of Hold Time DDC Project No.: SEQNS003/HWQ1195 J = Estimated Value

B = Analyte Found in Associated Method Blank

* = indicates the duplicate analysis is not within control limits.

E = Indicates the reported value is estimated because of the presence of interference.

OR = Over Range

N =Spiked sample recovery not within control limits

HAZ. - 261 Version Date: May 16, 2022



Report of Analysis

Client: Date Collected: 05/22/17 LiRo Engineers, Inc. Project: Colfax St. Queens Phase II Date Received: 05/23/17 SDG No.: Client Sample ID: SB-18-COMP I3308 Lab Sample ID: I3308-08 **SOIL** Matrix: 5.8 Analytical Method: SW8082A % Moisture: Decanted: Sample Wt/Vol: 30.13 Units: Final Vol: 10000 иL g PCB Soil Aliquot Vol: иL Test: Extraction Type: Injection Volume 1.0 PH: GPC Factor:

 File ID/Qc Batch:
 Dilution:
 Prep Date
 Date Analyzed
 Prep Batch ID

 PQ017970.D
 1
 05/24/17 08:11
 05/25/17 21:45
 PB99247

| CAS Number | Parameter | Conc. | Qualifier | MDL | LOD | LOQ / CRQL | Units(Dry Weight) |
|------------|----------------------|-------|-----------|----------|-----|------------|-------------------|
| TARGETS | | | | | | | |
| 12674-11-2 | Aroclor-1016 | 3.5 | U | 3.5 | 3.5 | 18 | ug/kg |
| 11104-28-2 | Aroclor-1221 | 3.5 | U | 3.5 | 3.5 | 18 | ug/kg |
| 11141-16-5 | Aroclor-1232 | 3.5 | U | 3.5 | 3.5 | 18 | ug/kg |
| 53469-21-9 | Aroclor-1242 | 3.5 | U | 3.5 | 3.5 | 18 | ug/kg |
| 12672-29-6 | Aroclor-1248 | 3.5 | U | 3.5 | 3.5 | 18 | ug/kg |
| 11097-69-1 | Aroclor-1254 | 3.5 | U | 1.6 | 3.5 | 18 | ug/kg |
| 37324-23-5 | Aroclor-1262 | 3.5 | U | 3.5 | 3.5 | 18 | ug/kg |
| 11100-14-4 | Aroclor-1268 | 3.5 | U | 3.5 | 3.5 | 18 | ug/kg |
| 11096-82-5 | Aroclor-1260 | 3.5 | U | 3.5 | 3.5 | 18 | ug/kg |
| SURROGATES | | | | | | | |
| 877-09-8 | Tetrachloro-m-xylene | 24.3 | | 10 - 166 | | 121% | SPK: 20 |
| 2051-24-3 | Decachlorobiphenyl | 23.7 | | 60 - 125 | | 119% | SPK: 20 |

Comments:

U = Not Detected

LOQ = Limit of Quantitation

MDL = Method Detection Limit

LOD = Limit of Detection

E = Value Exceeds Calibration Range

P = Indicates >25% difference for detected concentrations between the two GC columns

Q = indicates LCS control criteria did not meet requirements

M = MS/MSD acceptance criteria did not meet requirements DDC Project No.: SEQNS003/HWQ1195

J = Estimated Value

B = Analyte Found in Associated Method Blank

N = Presumptive Evidence of a Compound

* = Values outside of QC limits

D = Dilution

S = Indicates estimated value where valid five-point calibration was not performed prior to analyte detection in sample.

() = Laboratory InHouse Limit

HAZ. - 262 Version Date: May 16, 2022



Report of Analysis

Client: LiRo Engineers, Inc. Date Collected: 05/22/17

Project: Colfax St. Queens Phase II Date Received: 05/23/17

Client Sample ID: SB-18-COMP SDG No.: 13308

Lab Sample ID: 13308-08 Matrix: SOIL

Analytical Method: SW8270 % Moisture: 5.8

Sample Wt/Vol: 30.15 Units: g Final Vol: 1000 uL

Soil Aliquot Vol: uL Test: SVOC-PAH

Extraction Type: Decanted: N Level: LOW

Injection Volume : GPC Factor : 1.0 GPC Cleanup : N PH :

File ID/Qc Batch: Dilution: Prep Date Date Analyzed Prep Batch ID

BM010245.D 1 05/25/17 08:54 05/26/17 07:58 PB99275

| BM010245.D | 1 | 05/25/17 08: | :54 | 05/26/17 (| 07:58 | PB99275 | |
|--------------|------------------------|--------------|-----------|------------|-------|------------|-------------------|
| CAS Number | Parameter | Conc. | Qualifier | MDL | LOD | LOQ / CRQL | Units(Dry Weight) |
| TARGETS | | | | | | | |
| 91-20-3 | Naphthalene | 35.2 | U | 12.1 | 35.2 | 350 | ug/Kg |
| 208-96-8 | Acenaphthylene | 35.2 | U | 8.9 | 35.2 | 350 | ug/Kg |
| 83-32-9 | Acenaphthene | 35.2 | U | 9.9 | 35.2 | 350 | ug/Kg |
| 86-73-7 | Fluorene | 35.2 | U | 13.3 | 35.2 | 350 | ug/Kg |
| 85-01-8 | Phenanthrene | 35.2 | U | 9.5 | 35.2 | 350 | ug/Kg |
| 120-12-7 | Anthracene | 35.2 | U | 7.2 | 35.2 | 350 | ug/Kg |
| 206-44-0 | Fluoranthene | 35.2 | U | 7.1 | 35.2 | 350 | ug/Kg |
| 129-00-0 | Pyrene | 35.2 | U | 8.5 | 35.2 | 350 | ug/Kg |
| 56-55-3 | Benzo(a)anthracene | 35.2 | U | 16.8 | 35.2 | 350 | ug/Kg |
| 218-01-9 | Chrysene | 35.2 | U | 16 | 35.2 | 350 | ug/Kg |
| 205-99-2 | Benzo(b)fluoranthene | 35.2 | U | 11.5 | 35.2 | 350 | ug/Kg |
| 207-08-9 | Benzo(k)fluoranthene | 35.2 | U | 16.6 | 35.2 | 350 | ug/Kg |
| 50-32-8 | Benzo(a)pyrene | 35.2 | U | 7.6 | 35.2 | 350 | ug/Kg |
| 193-39-5 | Indeno(1,2,3-cd)pyrene | 35.2 | UQ | 11.7 | 35.2 | 350 | ug/Kg |
| 53-70-3 | Dibenzo(a,h)anthracene | 35.2 | U | 10.1 | 35.2 | 350 | ug/Kg |
| 191-24-2 | Benzo(g,h,i)perylene | 35.2 | U | 14.3 | 35.2 | 350 | ug/Kg |
| SURROGATES | | | | | | | |
| 4165-60-0 | Nitrobenzene-d5 | 100 | | 31 - 132 | | 102% | SPK: 100 |
| 321-60-8 | 2-Fluorobiphenyl | 92.1 | | 39 - 123 | | 92% | SPK: 100 |
| 1718-51-0 | Terphenyl-d14 | 82.5 | | 37 - 115 | | 83% | SPK: 100 |
| INTERNAL STA | ANDARDS | | | | | | |
| 3855-82-1 | 1,4-Dichlorobenzene-d4 | 107759 | 7.94 | | | | |
| 1146-65-2 | Naphthalene-d8 | 364344 | 10.75 | | | | |
| 15067-26-2 | Acenaphthene-d10 | 244819 | 14.57 | | | | |
| 1517-22-2 | Phenanthrene-d10 | 653674 | 17.32 | | | | |
| 1719-03-5 | Chrysene-d12 | 947006 | 21.48 | | | | |
| 1520-96-3 | Perylene-d12 | 1025920 | 23.83 | | | | |
| | | | | | | | |



Report of Analysis

Client: LiRo Engineers, Inc.

Colfax St. Queens Phase II

Date Received:

05/22/17

Client Sample ID:

Project:

SB-18-COMP

Date Collected:

05/23/17

Lab Sample ID:

SDG No.:

I3308

Lao Sample ID.

I3308-08

Matrix:

SOIL

Analytical Method:

SW8270

% Moisture:

5.8

Sample Wt/Vol:

30.15

Units: g

Final Vol:

1000 SVOC-PAH uL

Soil Aliquot Vol:

uL

Test: Level:

LOW

Extraction Type : Injection Volume :

GPC Factor:

Decanted:

1.0

N

GPC Cleanup:

N

PH:

File ID/Qc Batch:

Dilution:

Prep Date

Date Analyzed

Prep Batch ID

PB99275

BM010245.D

1

05/25/17 08:54

05/26/17 07:58

CAS Number

Parameter

Conc.

Qualifier

MDL

LOD LOQ / CRQL

Units

U = Not Detected

LOQ = Limit of Quantitation

MDL = Method Detection Limit

LOD = Limit of Detection

E = Value Exceeds Calibration Range

Q = indicates LCS control criteria did not meet requirements

M = MS/MSD acceptance criteria did not meet requirements DDC Project No.: SEQNS003/HWQ1195 J = Estimated Value

B = Analyte Found in Associated Method Blank

N = Presumptive Evidence of a Compound

* = Values outside of QC limits

D = Dilution

() = Laboratory InHouse Limit

HAZ. - 264 Version Date: May 16, 2022



Report of Analysis

Client: Date Collected: LiRo Engineers, Inc. 05/22/17 08:35 Project: Colfax St. Queens Phase II Date Received: 05/23/17 SDG No.: Client Sample ID: SB-10-COMP I3308 Lab Sample ID: I3308-09 Matrix: **SOIL** % Solid: 100

| Parameter | Conc. | Qua. | DF | MDL | LOD | LOQ / CRQL | Units | Prep Date | Date Ana. | Ana Met. |
|------------------|-------|------|----|-------|-------|------------|-------|----------------|----------------|----------|
| Corrosivity | 7.24 | | 1 | 0 | 0 | 0 | pН | | 05/23/17 15:31 | 9045C |
| Ignitability | NO | | 1 | 0 | 0 | 0 | oC | | 05/24/17 13:35 | 1030 |
| Reactive Cyanide | 0.025 | U | 1 | 0.025 | 0.025 | 0.05 | mg/Kg | 05/24/17 10:08 | 05/25/17 14:27 | 9012B |
| Reactive Sulfide | 10 | U | 1 | 10 | 10 | 10 | mg/Kg | 05/24/17 10:09 | 05/24/17 12:34 | 9034 |

Comments:

U = Not Detected

LOQ = Limit of Quantitation

MDL = Method Detection Limit

LOD = Limit of Detection

D = Dilution

Q = indicates LCS control criteria did not meet requirements

H = Sample Analysis Out Of Hold Time DDC Project No.: SEQNS003/HWQ1195 J = Estimated Value

B = Analyte Found in Associated Method Blank

* = indicates the duplicate analysis is not within control limits.

E = Indicates the reported value is estimated because of the presence of interference.

OR = Over Range

N =Spiked sample recovery not within control limits

HAZ. - 265 Version Date: May 16, 2022



Report of Analysis

Client: Date Collected: LiRo Engineers, Inc. 05/22/17 Project: Colfax St. Queens Phase II Date Received: 05/23/17 Client Sample ID: SB-10-COMP SDG No.: I3308 Lab Sample ID: I3308-09 **TCLP** Matrix: % Solid: Level (low/med): low

| Cas | Parameter | Conc. | Qua | a. D | F MDL | LOD | LOQ / CRQL | Units | Prep Date | Date Ana. | Ana Met. |
|-----------|-----------|-------|-----|------|-------|------|------------|-------|----------------|----------------|----------|
| 7440-38-2 | Arsenic | 25 | U | 1 | 25 | 25.0 | 100 | ug/L | 05/24/17 11:37 | 05/25/17 12:19 | SW6010 |
| 7440-39-3 | Barium | 928 | | 1 | 40 | 125 | 500 | ug/L | 05/24/17 11:37 | 05/25/17 12:19 | SW6010 |
| 7440-43-9 | Cadmium | 7.5 | U | 1 | 5 | 7.5 | 30 | ug/L | 05/24/17 11:37 | 05/25/17 12:19 | SW6010 |
| 7440-47-3 | Chromium | 12.5 | U | 1 | 11 | 12.5 | 50 | ug/L | 05/24/17 11:37 | 05/25/17 12:19 | SW6010 |
| 7439-92-1 | Lead | 15 | U | 1 | 15 | 15.0 | 60 | ug/L | 05/24/17 11:37 | 05/25/17 12:19 | SW6010 |
| 7439-97-6 | Mercury | 1 | U | 1 | 1 | 1.0 | 2 | ug/L | 05/24/17 15:39 | 05/25/17 09:47 | SW7470A |
| 7782-49-2 | Selenium | 50 | U | 1 | 48 | 50.0 | 100 | ug/L | 05/24/17 11:37 | 05/25/17 12:19 | SW6010 |
| 7440-22-4 | Silver | 12.5 | U | 1 | 12.5 | 12.5 | 50 | ug/L | 05/24/17 11:37 | 05/25/17 12:19 | SW6010 |

Color Before: Colorless Clarity Before: Texture: Clear Color After: Colorless Clarity After: Artifacts: Clear

TCLP METALS Comments:

U = Not Detected

LOQ = Limit of Quantitation

MDL = Method Detection Limit

LOD = Limit of Detection

D = Dilution

Q = indicates LCS control criteria did not meet requirements

DDC Project No.: SEQNS003/HWQ1195

J = Estimated Value

B = Analyte Found in Associated Method Blank

* = indicates the duplicate analysis is not within control limits.

E = Indicates the reported value is estimated because of the presence of interference.

OR = Over Range

N =Spiked sample recovery not within control limits HAZ. - 266 $\,$ Version Date: May 16, 2022



Report of Analysis

Client: Date Collected: 05/22/17 08:55 LiRo Engineers, Inc. Project: Colfax St. Queens Phase II Date Received: 05/23/17 SDG No.: Client Sample ID: SB-15-COMP I3308 Lab Sample ID: I3308-10 Matrix: **SOIL** % Solid: 100

| Parameter | Conc. | Qua. | DF | MDL | LOD | LOQ / CRQL | Units | Prep Date | Date Ana. | Ana Met. |
|------------------|-------|------|----|-------|-------|------------|-------|----------------|----------------|----------|
| Corrosivity | 7.27 | | 1 | 0 | 0 | 0 | pН | | 05/23/17 15:33 | 9045C |
| Ignitability | NO | | 1 | 0 | 0 | 0 | oC | | 05/24/17 13:44 | 1030 |
| Reactive Cyanide | 0.025 | U | 1 | 0.025 | 0.025 | 0.05 | mg/Kg | 05/24/17 10:08 | 05/25/17 14:27 | 9012B |
| Reactive Sulfide | 10 | U | 1 | 10 | 10 | 10 | mg/Kg | 05/24/17 10:09 | 05/24/17 12:40 | 9034 |

Comments:

U = Not Detected

LOQ = Limit of Quantitation

MDL = Method Detection Limit

LOD = Limit of Detection

D = Dilution

Q = indicates LCS control criteria did not meet requirements

H = Sample Analysis Out Of Hold Time DDC Project No.: SEQNS003/HWQ1195 J = Estimated Value

B = Analyte Found in Associated Method Blank

* = indicates the duplicate analysis is not within control limits.

E = Indicates the reported value is estimated because of the presence of interference.

OR = Over Range

N =Spiked sample recovery not within control limits

HAZ. - 267 Version Date: May 16, 2022



Report of Analysis

Client: Date Collected: LiRo Engineers, Inc. 05/22/17 Project: Colfax St. Queens Phase II Date Received: 05/23/17 Client Sample ID: SB-15-COMP SDG No.: I3308 Lab Sample ID: I3308-10 **TCLP** Matrix: % Solid: Level (low/med): low

| Cas | Parameter | Conc. | Qua | a. D | F MDL | LOD | LOQ / CRQL | Units | Prep Date | Date Ana. | Ana Met. |
|-----------|-----------|-------|-----|------|-------|------|------------|-------|----------------|----------------|----------|
| 7440-38-2 | Arsenic | 25 | U | 1 | 25 | 25.0 | 100 | ug/L | 05/24/17 11:37 | 05/25/17 12:22 | SW6010 |
| 7440-39-3 | Barium | 861 | | 1 | 40 | 125 | 500 | ug/L | 05/24/17 11:37 | 05/25/17 12:22 | SW6010 |
| 7440-43-9 | Cadmium | 7.5 | U | 1 | 5 | 7.5 | 30 | ug/L | 05/24/17 11:37 | 05/25/17 12:22 | SW6010 |
| 7440-47-3 | Chromium | 12.5 | U | 1 | 11 | 12.5 | 50 | ug/L | 05/24/17 11:37 | 05/25/17 12:22 | SW6010 |
| 7439-92-1 | Lead | 15 | U | 1 | 15 | 15.0 | 60 | ug/L | 05/24/17 11:37 | 05/25/17 12:22 | SW6010 |
| 7439-97-6 | Mercury | 1 | U | 1 | 1 | 1.0 | 2 | ug/L | 05/24/17 15:39 | 05/25/17 09:49 | SW7470A |
| 7782-49-2 | Selenium | 50 | U | 1 | 48 | 50.0 | 100 | ug/L | 05/24/17 11:37 | 05/25/17 12:22 | SW6010 |
| 7440-22-4 | Silver | 12.5 | U | 1 | 12.5 | 12.5 | 50 | ug/L | 05/24/17 11:37 | 05/25/17 12:22 | SW6010 |

Color Before: Colorless Clarity Before: Texture: Clear Color After: Colorless Clarity After: Artifacts: Clear

TCLP METALS Comments:

U = Not Detected

LOQ = Limit of Quantitation

MDL = Method Detection Limit

LOD = Limit of Detection

D = Dilution

Q = indicates LCS control criteria did not meet requirements

J = Estimated Value

B = Analyte Found in Associated Method Blank

* = indicates the duplicate analysis is not within control limits.

E = Indicates the reported value is estimated because of the presence of interference.

OR = Over Range

N =Spiked sample recovery not within control limits HAZ. - 268 $\,$ Version Date: May 16, 2022

DDC Project No.: SEQNS003/HWQ1195



Report of Analysis

Client: Date Collected: LiRo Engineers, Inc. 05/22/17 10:55 Project: Colfax St. Queens Phase II Date Received: 05/23/17 SDG No.: Client Sample ID: SB-16-COMP I3308 Lab Sample ID: I3308-11 Matrix: **SOIL** % Solid: 100

| Parameter | Conc. | Qua. | DF | MDL | LOD | LOQ / CRQL | Units | Prep Date | Date Ana. | Ana Met. |
|------------------|-------|------|----|-------|-------|------------|-------|----------------|----------------|----------|
| Corrosivity | 6.67 | | 1 | 0 | 0 | 0 | pН | | 05/23/17 15:36 | 9045C |
| Ignitability | NO | | 1 | 0 | 0 | 0 | oC | | 05/24/17 13:52 | 1030 |
| Reactive Cyanide | 0.025 | U | 1 | 0.025 | 0.025 | 0.05 | mg/Kg | 05/24/17 10:08 | 05/25/17 14:27 | 9012B |
| Reactive Sulfide | 17.4 | | 1 | 10 | 10 | 10 | mg/Kg | 05/24/17 10:09 | 05/24/17 12:44 | 9034 |

Comments:

U = Not Detected

LOQ = Limit of Quantitation

MDL = Method Detection Limit

LOD = Limit of Detection

D = Dilution

Q = indicates LCS control criteria did not meet requirements

H = Sample Analysis Out Of Hold Time DDC Project No.: SEQNS003/HWQ1195 J = Estimated Value

B = Analyte Found in Associated Method Blank

* = indicates the duplicate analysis is not within control limits.

E = Indicates the reported value is estimated because of the presence of interference.

OR = Over Range

N =Spiked sample recovery not within control limits

HAZ. - 269 Version Date: May 16, 2022



Report of Analysis

Client: Date Collected: LiRo Engineers, Inc. 05/22/17 Project: Colfax St. Queens Phase II Date Received: 05/23/17 SDG No.: Client Sample ID: SB-16-COMP I3308 Lab Sample ID: I3308-11 Matrix: **TCLP** % Solid: Level (low/med): low

| Cas | Parameter | Conc. | Qua | a. D | F MDL | LOD | LOQ / CRQL | Units | Prep Date | Date Ana. | Ana Met. |
|-----------|-----------|-------|-----|------|-------|------|------------|-------|----------------|----------------|----------|
| 7440-38-2 | Arsenic | 25 | U | 1 | 25 | 25.0 | 100 | ug/L | 05/24/17 11:37 | 05/25/17 12:25 | SW6010 |
| 7440-39-3 | Barium | 838 | | 1 | 40 | 125 | 500 | ug/L | 05/24/17 11:37 | 05/25/17 12:25 | SW6010 |
| 7440-43-9 | Cadmium | 7.5 | U | 1 | 5 | 7.5 | 30 | ug/L | 05/24/17 11:37 | 05/25/17 12:25 | SW6010 |
| 7440-47-3 | Chromium | 12.5 | U | 1 | 11 | 12.5 | 50 | ug/L | 05/24/17 11:37 | 05/25/17 12:25 | SW6010 |
| 7439-92-1 | Lead | 15 | U | 1 | 15 | 15.0 | 60 | ug/L | 05/24/17 11:37 | 05/25/17 12:25 | SW6010 |
| 7439-97-6 | Mercury | 1 | U | 1 | 1 | 1.0 | 2 | ug/L | 05/24/17 15:39 | 05/25/17 09:51 | SW7470A |
| 7782-49-2 | Selenium | 50 | U | 1 | 48 | 50.0 | 100 | ug/L | 05/24/17 11:37 | 05/25/17 12:25 | SW6010 |
| 7440-22-4 | Silver | 12.5 | U | 1 | 12.5 | 12.5 | 50 | ug/L | 05/24/17 11:37 | 05/25/17 12:25 | SW6010 |

Color Before: Colorless Clarity Before: Texture: Clear Color After: Colorless Clarity After: Artifacts: Clear

TCLP METALS Comments:

U = Not Detected

LOQ = Limit of Quantitation

MDL = Method Detection Limit

LOD = Limit of Detection

D = Dilution

Q = indicates LCS control criteria did not meet requirements

J = Estimated Value

B = Analyte Found in Associated Method Blank

* = indicates the duplicate analysis is not within control limits.

E = Indicates the reported value is estimated because of the presence of interference.

OR = Over Range

N =Spiked sample recovery not within control limits HAZ. - 270 Version Date: May 16, 2022

DDC Project No.: SEQNS003/HWQ1195



Report of Analysis

Client: Date Collected: LiRo Engineers, Inc. 05/22/17 10:20 Project: Colfax St. Queens Phase II Date Received: 05/23/17 SDG No.: Client Sample ID: SB-18-COMP I3308 Lab Sample ID: I3308-12 Matrix: **SOIL**

% Solid: 100

| Parameter | Conc. | Qua. | DF | MDL | LOD | LOQ / CRQL | Units | Prep Date | Date Ana. | Ana Met. |
|------------------|-------|------|----|-------|-------|------------|-------|----------------|----------------|----------|
| Corrosivity | 7.03 | | 1 | 0 | 0 | 0 | pН | | 05/23/17 15:37 | 9045C |
| Ignitability | NO | | 1 | 0 | 0 | 0 | oC | | 05/24/17 14:02 | 1030 |
| Reactive Cyanide | 0.025 | U | 1 | 0.025 | 0.025 | 0.05 | mg/Kg | 05/24/17 10:08 | 05/25/17 14:27 | 9012B |
| Reactive Sulfide | 12.7 | | 1 | 10 | 10 | 10 | mg/Kg | 05/24/17 10:09 | 05/24/17 12:48 | 9034 |

Comments:

U = Not Detected

LOQ = Limit of Quantitation

MDL = Method Detection Limit

LOD = Limit of Detection

D = Dilution

Q = indicates LCS control criteria did not meet requirements

H = Sample Analysis Out Of Hold Time DDC Project No.: SEQNS003/HWQ1195 J = Estimated Value

B = Analyte Found in Associated Method Blank

* = indicates the duplicate analysis is not within control limits.

E = Indicates the reported value is estimated because of the presence of interference.

OR = Over Range

N =Spiked sample recovery not within control limits

HAZ. - 271 Version Date: May 16, 2022



Report of Analysis

Client: Date Collected: LiRo Engineers, Inc. 05/22/17 Project: Colfax St. Queens Phase II Date Received: 05/23/17 SDG No.: Client Sample ID: SB-18-COMP I3308 Lab Sample ID: I3308-12 Matrix: **TCLP** % Solid: Level (low/med): low

| Cas | Parameter | Conc. | Qua | a. D | F MDL | LOD | LOQ / CRQL | Units | Prep Date | Date Ana. | Ana Met. |
|-----------|-----------|-------|-----|------|-------|------|------------|-------|----------------|----------------|----------|
| 7440-38-2 | Arsenic | 25 | U | 1 | 25 | 25.0 | 100 | ug/L | 05/24/17 11:37 | 05/25/17 12:29 | SW6010 |
| 7440-39-3 | Barium | 1160 | | 1 | 40 | 125 | 500 | ug/L | 05/24/17 11:37 | 05/25/17 12:29 | SW6010 |
| 7440-43-9 | Cadmium | 7.5 | U | 1 | 5 | 7.5 | 30 | ug/L | 05/24/17 11:37 | 05/25/17 12:29 | SW6010 |
| 7440-47-3 | Chromium | 12.5 | U | 1 | 11 | 12.5 | 50 | ug/L | 05/24/17 11:37 | 05/25/17 12:29 | SW6010 |
| 7439-92-1 | Lead | 15 | U | 1 | 15 | 15.0 | 60 | ug/L | 05/24/17 11:37 | 05/25/17 12:29 | SW6010 |
| 7439-97-6 | Mercury | 1 | U | 1 | 1 | 1.0 | 2 | ug/L | 05/24/17 15:39 | 05/25/17 09:53 | SW7470A |
| 7782-49-2 | Selenium | 50 | U | 1 | 48 | 50.0 | 100 | ug/L | 05/24/17 11:37 | 05/25/17 12:29 | SW6010 |
| 7440-22-4 | Silver | 12.5 | U | 1 | 12.5 | 12.5 | 50 | ug/L | 05/24/17 11:37 | 05/25/17 12:29 | SW6010 |

Color Before: Colorless Clarity Before: Texture: Clear Color After: Colorless Clarity After: Artifacts: Clear

TCLP METALS Comments:

U = Not Detected

LOQ = Limit of Quantitation

MDL = Method Detection Limit

LOD = Limit of Detection

D = Dilution

Q = indicates LCS control criteria did not meet requirements

J = Estimated Value

B = Analyte Found in Associated Method Blank

* = indicates the duplicate analysis is not within control limits.

E = Indicates the reported value is estimated because of the presence of interference.

OR = Over Range

N =Spiked sample recovery not within control limits HAZ. - 272 Version Date: May 16, 2022

DDC Project No.: SEQNS003/HWQ1195

JB-PAGES (4.0)

JOINT BID

NOTICE

THE PAGES CONTAINED IN THIS JOINT BID (JB-PAGES) REPRESENT ADDITIONAL CONTRACT REQUIREMENTS APPLYING TO WORK PERFORMED IN THE PRESENCE OF PRIVATELY OWNED UTILITY FACILITIES.

(NO TEXT ON THIS PAGE)

JB-PAGES TABLE OF CONTENTS

SECTION A. JOINT BID CONTRACT REQUIREMENTS AND STANDARD SPECIFICATIONS

SECTION B. NYCDDC INFRASTRUCTURE DIVISION JOINT BID UTILITY PRICE LIST

SECTION C. JOINT BID SPECIAL SPECIFICATIONS

SECTION D. PRIVATE UTILITIES PARTICIPATING LIST

SECTION E. PRIVATE UTILITIES SCOPE OF WORK

SECTION F. PRIVATE UTILITIES TEST PITS AND SKETCHES

SECTION G. PRIVATE UTILITY DRAWING LIST

SECTION A. JOINT BID CONTRACT REQUIREMENTS AND STANDARD SPECIFICATIONS

SECTION A.1 - Requirements for Joint Bid Work

- A. Definitions. Additional terms are defined in Standard Construction Contract.
 - 1. "Business Days" will mean Monday through Friday, excluding holidays.
 - 2. "City Facility(ies)" will mean any facility owned by the City, including, but not limited to, roadways, streets, highways, parkways and other thoroughfares, bridges, sewers, culverts, catch basins, chutes and water mains.
 - 3. "Joint Bid Project(s)" will mean a construction project that the City and Utilities agree will be awarded in accordance with applicable law and will include both City Facilities and Utility Facilities.
 - 4. "Pre-engineer" or "Pre-engineering" will mean a process undertaken by the Utilities on all Joint Bid Projects whereby the Utilities will determine and mark-out current Utility Facilities, and design the location and/or re-location of Utility Facilities in a manner that is to the extent practicable, efficient and cost-effective for both the City and the Utilities to avoid or ameliorate disturbances to the City Facilities and the Utilities Facilities, and in which the City and Utility participate in prior to the award of a Joint Bid Project contract.
 - 5. "Public Work" will mean the following: (a) construction, reconstruction, installation, alteration, maintenance, repair, grading, re-grading, regulating and improvement of roadways, highways, streets, parkways and other thoroughfares, and bridges and (b) similarly for sewers, culverts, catch basins, chutes and water mains.
 - 6. "Shared Items" will mean the bid items in the City's construction contract in which the total cost will be paid for by the City and the Utilities in accordance with their share as mutually agreed upon.
 - 7. "Specialty Contractor" will mean a contractor provided and paid for by the Utility, and includes the Utilities' in-house field forces.
 - 8. "Specific Public Work Items" will mean a detailed set of specifications prepared by the City based on the City's engineering, design and plans that will represent the Public Work portion of the Joint Bid Project and it is these unit price items and quantities related to the Public Work that will be bid upon and evaluated by the City for the Public Work portion of the City's construction contract.
 - 9. "Specific Shared Items" will mean a detailed set of specifications prepared by the City based on the City's engineering, design and plans that will represent the Shared Items portion of the Joint Bid Project and it is these unit prices and quantities related to Shared Items that will be bid upon and evaluated by the City for the Shared Items portion of the City's construction contract.
 - 10. "Specific Utility Work Items" will mean a detailed set of specifications prepared by the Utilities based on the Utility's Pre-engineering that will represent the Utility Work portion of the Joint Bid Project. The Specific Utility Work Items are composed of the Joint Bid Fixed Sum Items and Joint Bid Specialty Items, as described in Section A.2 below.

- 11. "Utility Facility(ies)" will mean the property owned by the Utilities, including, but not limited to, pipes, poles, conduits, wires, lines and other facilities, structures or property of the Utilities that may be below ground, at ground-level or above ground, that could disturb or interfere with the Public Work.
- 12. "Utility" or "Utilities" will mean the utility entities participating in this Joint Bid Project.
- 13. "Utility Work" will mean such work as is required to be performed by the Contractor during the performance of Public Work, as defined herein, in order to maintain, protect, support, shift, alter, relocate, remove, construct, and/or replace Utility Facilities at the Utilities' expense.
- B. The City is bidding jointly this Contract. The City has combined its Public Work and Utility Work into one bid contract package. All prospective bidders should be alerted to the fact that the City prepared all specifications, drawings, and all other necessary contract documents for the Public Work and Utility Work.
- C. The City has prepared contract documents which include specifications, drawings and all other necessary contract documents for the Public Work and Utility Work. The bid items, specifications, and estimated quantities have been designed to fully compensate the Contractor for its costs to perform the Public Work and Utility Work.
- D. The Contractor agrees that its bid prices and the NYC Utility Price List prices for the Public Work and Utility Work will include all incremental costs and/ or additional compensation for performing Public Work and Utility Work including: coordination of its work with the Utilities, loss of productivity and efficiency, idle time, delays (including any delays occasioned by negotiation of a contract change), change in operations, mobilization, demobilization, remobilization, added cost or expense, loss of profit, other damages or impact costs that may be suffered by the Contractor because of direct or indirect obstructions due to the presence of Utility Facilities, such as conduits, ducts or duct banks containing conductors for live and/or abandoned electric, telephone, cable TV, any type of communication cables, "Non Cost Sharing" gas mains and services, steam mains, and various non-hazardous encasement materials or utility structures located within the Public Work project area.
- E. In the bid solicitation documents, the City has provided estimated quantities for both Specific Public Work Items, Specific Utility Work Items, and Specific Shared Items. Bidders are required to bid a unit price on all Work in the Bid Schedules. For the purposes of identifying the lowest responsive and responsible bidder, a bidder's unit prices bid must be calculated based on all Work, which includes the combined Specific Public Work Items, the Specific Utility Work Items, and the Specific Shared Items.
- F. If the Utility determines that the Contractor is not qualified or best suited to perform a specific scope of Utility Work, the Utility has the right to utilize their Specialty Contractors. If the Contractor claims that delays were caused by a Utility for failure to supply and/or provide Specialty Contractors in a timely manner, then the Contractor may bring a claim against the Utility. To the extent the Contractor claims that a delay was caused by a Utility, the Contractor will be limited to bringing such legal action in a court of law and may not seek arbitration over any delay claims or delay-related claims. If the Contractor and Utility initiate a legal action against each other, this legal action will be outside the jurisdiction of the City's Contract Dispute Resolution Board process and the City will not be a party in the litigation process. Neither the Contractor nor the Utility may bring a delay claim against the City through either a

court of law or the City's Contract Dispute Resolution Board process. Refer to the Standard Construction Contract for additional details. The Contractor must allow the Utility's Specialty Contractors to have reasonable access to the work area with prior notice and may, with the exception of the Utilities' in-house field forces, condition such access on proof of insurance acceptable to the Engineer.

G. The Lower Manhattan Joint Bid Agreement, dated June 6, 2006, shall not apply to this project. The Contractor agrees that the Utilities are third-party beneficiaries of the contract for a Joint Bid Project, and that the Utilities shall be entitled to rely upon and enforce any and all terms and conditions of the Contract for a Joint Bid Project as it pertains to the Contractor and the performance of the Public Work, Shared Items, and Utility Work.

SECTION A.2 - Price List Method

- A. This Contract has been prepared using the Price List Method. The Price List Method consists of all of the following.
 - 1. The Contractor bids on the items listed in the Bid Schedule ("Bid Items")
 - The Contractor agrees that the prices listed for items in the Price List ("PL Items")
 represent full and complete compensation for the Specific Utility Work Items listed in
 the NYC Utility Price List. The NYC Utility Price List prices are fixed for the duration of
 the Contract, regardless of any time extensions.
 - 3. The Bid Schedule contains Joint Bid Fixed Sum Items ("JB FS Items") that will be used for payment of Utility Work. These items may include:

| Item No. | Description | Unit |
|----------|----------------------------------|------|
| JB-FS-AL | ALTICE JB FIXED SUM | F.S. |
| JB-FS-CC | CROWN CASTLE JB FIXED SUM | F.S. |
| JB-FS-CE | CON EDISON JB FIXED SUM | F.S. |
| JB-FS-EX | EXTNET JB FIXED SUM | F.S. |
| JB-FS-NG | NATIONAL GRID JB FIXED SUM | F.S. |
| JB-FS-LI | LIPA-PSEG JB FIXED SUM | F.S. |
| JB-FS-RC | RCN JB FIXED SUM | F.S. |
| JB-FS-SP | CHARTER-SPECTRUM-TW JB FIXED SUM | F.S. |
| JB-FS-VZ | ECS-VERIZON JB FIXED SUM | F.S. |

- 4. If this Contract contains Specialty JB items that are not covered by the NYC Utility Price List ("JB Specialty Items"), the Contractor will bid on the JB Special items listed in the separate JB Specialty Item Bid Schedule. For clarity, standard City items that are not used in the Bid Schedule may be used as JB Specialty Items.
- B. Any costs that are to be paid for by the Utility will be paid according to the JB FS Items, whether the work is a Bid Item, PL Item, or JB Specialty Item.
- C. There is no restriction as to which items may be used to pay for Utility Work any Bid Item, PL Item (regardless of the utility), or JB Specialty Item (regardless of the utility) may be used. Utility may use any applicable item from the Bid Items, the PL Items, or the JB Specialty Items, whether for anticipated or unanticipated Utility work, regardless of whether the item is considered or defined as a City item, such Utility's item, or another Utility's item. In consultation with the Utilities, the Engineer is responsible for verifying the applicability of items proposed for use by the Utilities in accordance with any agreement in effect between the City and the Utilities. The arbitrator(s) under Section A.4 shall have the sole and exclusive authority to determine which items are applicable should there be a dispute between any Utility and the Contractor on such issue.
- D. Quantities of work to be paid for under the JB FS Items must be tracked separately from the quantities of work paid for under the Bid Items. The method and format of separate tracking must be submitted to the Engineer for review and processing.
- E. Overruns:
 - Bid Items: Quantities of Bid Items paid for according to the JB FS Items are not overruns for the purpose of Standard Construction Contract Article 26.1. However, if the City negotiates a new unit price for an item per Article 26.1, that new unit price will also be used for payment under the JB FS Items.

2. JB FS Items: The City will not pay the Contractor directly when there is an overrun of the JB FS Items, except when the City's RE determines that such overruns are caused by field conditions impacting planned City work, or scope of work changes. Overruns not paid by City will be paid directly to Contractor by the Utility at the established unit rate for the Bid Items, the PL Items, or the JB Specialty Items and according to the same retainage requirements as applicable between the City and the Contractor. In order to facilitate the shared cost reconciliation between the City and the Utilities, the Contractor must provide details of all payments from the Utilities. These details must include the items, quantities, and amounts that are covered by the payment.

In the event that funds are insufficient in the Utility budget code to continue payments under the JB FS Item, the Engineer may determine that all future payments under the JB FS Item are overruns, and will be paid directly to the Contractor by the Utility as specified in the paragraph above.

F. Extra Work:

- If during construction the Contractor encounters utility facilities interferences or utility scope of work that it believes is not covered by the Contract, then the Contractor must immediately notify the City and the Utility in writing, describing the nature and location of the extra work in question. The Utility then has five (5) business days to investigate the conditions and then either:
 - Advise the Contractor and the City in writing that no interference with its facilities exists at the location in question, and hence that the Contractor may proceed with City work without providing for any impact from Company facilities;
 - ii. Advise the Contractor and the City in writing that the Contract items provide for the scope of work encountered, specifying the exact unit items that cover the work;
 - iii. Advise the Contractor and the City in writing that it intends to perform the necessary utility work with Utility forces or with Specialty Contractors, but not limited to, relocating its facility out of the way of the proposed City work. In this case, the Utility must provide a written schedule for the performance of the utility work it proposes to perform, which shall be subject to approval by the City based on its impact to the Contractor's currently approved progress schedule. Upon approval of the Utility's schedule by the City, the Contractor must provide access to the worksite to the Utility and/or any Specialty Contractors hired by it to perform this utility work. If necessary, the City may grant a contract time extension for delays caused by the performance of such utility work by the Utility.
 - iv. Reasonably specify in writing the scope of work to be performed by the Contractor on behalf of the Company that is not covered under the Contract, including, but not limited to, relocating, supporting, and/or protecting the Utility's facilities, and/or shifting the City facility if approved by the Engineer, and/or otherwise changing its operations to work in the presence of the Utility's facilities. Should the Utility elect this option, it must adequately define and provide an initial price offer for the work required to be performed.
- 2. For items not included in the Bid Items, PL Items, or JB Specialty Items ("Utility Extra Work"), the Utility and the Contractor will directly negotiate unit rates, lump sum amounts, or agree to payment on a Time and Material Basis. In this case, the

requirements above for overruns apply for payment. The Utility may select whether the Extra Work will be paid under the appropriate JB FS Item or paid directly from the Utility, unless such payment would cause an overrun of the JB FS Item and the Extra Work will be paid directly from the Utility. In this case, the requirements above for overruns apply for payment. If Extra Work agreed to on a Time and Material Basis is not calculated in accordance with Article 26 of the Standard Construction Contract, this Extra Work must be paid directly to the Contractor by the Utility.

In order to facilitate the shared cost reconciliation between the City and the Utilities, the Contractor must provide details of all payments from the Utilities. These details must include the items, quantities, and amounts that are covered by the payment.

G. Overtime on Utility Work:

The Contractor will be paid under this article for Utility Work deemed necessary by the Commissioner (in consultation with the Utility) to accelerate Specific Utility Work Items during critical periods. Such accelerated Utility Work includes:

- A. 100% of the premium portions of overtime pay for working during non-scheduled work hours which must be defined as those hours of work outside the permissible hours stated in the original contract OCMC Traffic Stipulations; or,
- B. The premium portion of overtime pay for overtime actually worked beyond the 40-hour work week but within the permissible hours of work stated in the original contract OCMC Traffic Stipulations; or,
- C. All other incidental expenditures caused by modifications of project site regulations or administrative requirements ordered by the Commissioner (in consultation with the Utility) that result in additional costs to perform Contract Work as specified.

Such accelerated Utility Work must be paid for under the appropriate JB FS Item in accordance with the requirements of Articles 25 and 26 of the Standard Construction Contract.

Payment made under this article must cover the cost of all labor, materials, plant, equipment, insurance, and incidentals necessary to accelerate the work as ordered by the Commissioner (in consultation with the Utility).

This article may only be applied to Utility Work performed prior to Substantial Completion of the Project.

SECTION A.3 - Standard Specifications for Joint Bid Work

- A. The Contractor is be responsible for performing work in accordance with the Private Utilities reference document called "JOINT-BIDDING SPECIFICATIONS AND SKETCHES FOR LOWER MANHATTAN", dated August 1, 2005, as amended below and in Section C.
- B. <u>Refer</u> to the Private Utility reference document called "JOINT-BIDDING SPECIFICATIONS AND SKETCHES FOR LOWER MANHATTAN", Specification for JB 450, pages 56, 57, and 58:

Note: Items under JB 450 are task driven operation items and are not based on crew size. These items are divided into three unique types, each of which provides a description of applicability and typical use. The "Method of Measurement", on page 57, states that "The actual crew performing the operation will not be considered by the facility operator, in consultation with the Resident Engineer, when determining the applicable Unit Item Type, which will be only as per the task performed."

C. <u>Refer</u> to the Private Utility reference document called "JOINT-BIDDING SPECIFICATIONS AND SKETCHES FOR LOWER MANHATTAN", Specification for JB 225, page 10, Article A. Description:

<u>Delete</u> the last four lines of text in their entirety, beginning with the words: "accordance with Specification under Addendum #1, . . .";

<u>Substitute</u> the following revised text: "accordance with Specification Section 7.18 – Controlled Low Strength Material (CLSM), in the Standard Highway Specification. All backfill within the maximum excavation limits shown in Sketch No. JB 225 will be of controlled low strength material (CLSM) in compliance with requirements of Section 7.18, and its cost will be deemed included in this item."

D. Refer to the Private Utility reference document called "JOINT-BIDDING SPECIFICATIONS AND SKETCHES FOR LOWER MANHATTAN", Specification for JB 225, page 10, Article B. Materials;

<u>Delete</u> the first sentence in its entirety, beginning with the words: "Furnish Controlled Low Strength Material fill or backfill . . ."; <u>Substitute</u> the following revised sentence: "Furnish Controlled Low Strength Material fill or backfill as required and specified in Section 7.18 – Controlled Low Strength Material (CLSM), of the Standard Highway Specification."

E. <u>Refer</u> to the Private Utility reference document called "JOINT-BIDDING SPECIFICATIONS AND SKETCHES FOR LOWER MANHATTAN", Specification for JB 226, page 12, Article A. Description:

<u>Delete</u> the last five lines of text in their entirety, beginning with the words: "accordance with Specification under Addendum #1, . . . ";

<u>Substitute</u> the following revised text: "accordance with Specification Section 7.18 – Controlled Low Strength Material (CLSM), in the Standard Highway Specification. All backfill within the maximum excavation limits shown in Sketch No. JB 225 will be of controlled low strength material (CLSM) backfill in compliance with Section 7.18 in the Standard Highway Specifications, and its cost will be deemed included in this item."

F. <u>Refer</u> to the Private Utility reference document called "JOINT-BIDDING SPECIFICATIONS AND SKETCHES FOR LOWER MANHATTAN", Specification for JB 226, page 12, Article B. Materials:

<u>Delete</u> the first sentence in its entirety, beginning with the words: "Furnish controlled low strength material fill or backfill . . .";

<u>Substitute</u> the following revised sentence: "Furnish controlled low strength material fill or backfill as required and specified in Section 7.18 – Controlled Low Strength Material (CLSM), of the Standard Highway Specification."

- G. Section JB 350 is not applicable and deemed deleted. The Contractor will not be paid separately to modify means and methods around overhead utilities; those costs must be included in the prices bid for all work.
- H. Section JB 900 is not applicable and deemed deleted.

SECTION A.4 – Resolution of Certain Disputes Arising Between the Contractor and the Utilities (Appendix "JB-A")

- A.1.0 <u>Applicability</u>. In recognition of the usefulness of a process of alternative dispute resolution for its efficiency, speed and cost-effectiveness in managing conflict and settling disputes that may arise under, or by virtue of, these special provisions of Joint Bidding, the City and Utilities have agreed to the procedures set forth in this **Appendix "JB-A."** Accordingly, this **Appendix "JB-A"** will apply to disputes between the Contractor and the Utilities that arise in relation to this Contract, except for those disputes between the Contractor and the Utilities relating to delay claims, as described in Section A.1, Article F of these JB-Pages.
 - A.1.1 <u>The Utilities' Responsibilities</u>. If the Utility identifies an issue in the payment requisition for the Utility Work, the Utility will immediately notify the City and the Contractor by a written notice. After sending such written notice, the Utility agrees to meet with the Contractor to resolve the issue. If the issue cannot be resolved, then the Utility or the Contractor will seek to resolve the issue through the arbitration process as set forth herein.
 - A.1.2 No Extra Or Disputed Work. If the Utility determines that the alleged extra Utility Work or the disputed Utility Work is part of the City's Contract Documents and denies the Contractor's claim or request for a change order, then after receiving the Utility's written response, the Contractor will either accept the Utility's determination or immediately seek to have the issue resolved through the arbitration process as set forth herein.
 - A.1.3 Extra Work. If the Utility determines that there is extra Utility Work, the extra Utility Work will be paid for based on the contract rates as set forth in A.2 of these JB-Pages. If all or a portion of the agreed upon extra Utility Work items are not in the contract rates, then the Utility and the Contractor will negotiate the cost of the extra Utility Work with each other with the understanding that the performance of Public and Utility Work will continue during all negotiations and discussions. If the parties reach an agreement on cost for the extra Utility Work, then the Contractor and the Utility will submit to the City's RE a copy of the agreed upon prices together with supporting documentation. If the parties do not reach an agreement on cost for the extra Utility Work, then the parties will immediately arbitrate the issue as set forth herein.
- A.2.0 <u>Joint Bid Projects</u>. Disputes that arise under this Appendix, as described above in paragraph A.1.0, will be resolved in accordance with the provisions of this **Appendix "JB-A"**. **Appendix "JB-A"** will NOT apply to any disputes between the City and the Contractor, or any disputes between the City and the Utilities. Since the arbitration of Utility interference disputes, as described in Article A.1.0 above, is a matter solely between the Utilities and the Contractor, and since the parties agree to reduce or eliminate any costs to the City relating to any arbitration pursuant to this **Appendix "JB-A"**, the parties hereby agree that:
 - A.2.1 The City will not be a party in the arbitration process;
 - A.2.2 Neither the Contractor nor the Utilities will call as a witness in the arbitration process any City employee, agent or consultant, including the City's RE, his staff or City inspection personnel;
 - A.2.3 The City will not be responsible for any costs, fees or monetary awards or price adjustments associated in any way with the arbitration process described in this **Appendix "JB-A"**; and
 - A.2.4 Notwithstanding Articles A.2.1 and A.2.2, the City's obligation to furnish information to the parties will be limited to those requests as set forth under the New York State Freedom of Information Law, as amended.

A.3.0 Pre-Arbitration Procedures.

- A.3.1 Should a dispute arise between any Utility and the Contractor pursuant to Article A.1.0 of this Appendix, the disputing party will notify the City and the other party in writing within two (2) Business Days of the dispute that a dispute exists, and briefly describe; (i) the nature of the dispute; and (ii) the proposed resolution and rationale supporting its proposal.
- A.3.2 After notifying the City of the dispute, the disputing parties will have fifteen

- (15) Business Days to meet, discuss the issues, exchange documents and/or exchange offers with due diligence and in good faith in order to reach an agreement and resolve the dispute.
- A.3.3. If the disputing parties reach an agreement, they will immediately notify the City in writing that the dispute has been resolved and describe the terms of the resolution.
- A.3.4 If the disputing parties have not reached an agreement within fifteen (15) Business Days of the date the City was first notified of the dispute, the Contractor will, within five (5) Business Days thereafter, submit to the Utility a written Final Offer, which will consist of: (i) a description (e.g., units and quantities) of all reasonable and necessary disputed work or extra work which the Contractor contends are not covered by application of the contract rates; and (ii) a detailed breakdown of the Contractor's proposed prices (e.g., unit prices and quantities) for such work.
- A.3.5 Upon receipt of the Contractor's Final Offer, the Utility will, within five (5) Business Days, either accept the Contractor's Final Offer or submit to the Contractor a written Final Offer which will consist of: (i) a description (e.g., units and quantities) of all reasonable and necessary disputed work or extra work, if any; and (ii) a detailed breakdown of the Utility's proposed prices (e.g., unit prices and quantities) for such work, if applicable.
- A.3.6 Once Final Offers have been exchanged by the parties, they may not be modified or withdrawn by either party except by mutual agreement or final settlement of the dispute.
- A.3.7 Upon exchange of Final Offers, the Contractor will have three (3) Business Days, to either accept or reject the Utility's Final Offer. If the Contractor rejects the Utility's Final Offer, then either the Contractor or the Utility will submit the dispute to the American Arbitration Association ("AAA") to be resolved in accordance with the Construction Industry Arbitration Rules ("Rules") in effect on the date the arbitration is initiated, except as such Rules are modified herein.
- A.3.8 Each of the steps described above will be a condition precedent to the obligations of the parties in succeeding steps. Since **Time is of the Essence**, should either party fail to comply with any of the pre-arbitration procedures described above, that party will be deemed to be in default. If, upon receipt of written notice of default by the other party, the defaulting party has not cured the default within three (3) Business Days, the other party may proceed to arbitration solely on the issue of whether the defaulting party was in default of these pre-arbitration procedures. If, after hearing evidence, the arbitrator(s) determine that the defaulting party was in default of these pre-arbitration procedures, then the arbitrator(s) will enter a final decision in favor of the other party in accordance with the Final Offer submitted by the other party or, if no Final Offer has been submitted prior to the default, according to the last written proposal submitted by the other party.

A.4.0 General Provisions.

- A.4.1 The Utility agrees to pay for any disputed or extra Utility Work while the arbitration proceeding is pending based on the Utility's Final Offer.
- A.4.2 All determinations by the parties required by this **Appendix "JB-A"** will be clearly stated, with a reasoned explanation for the determination based on the information and evidence presented to the party making the determination.
- A.4.3 The Utility agrees to copy the City on all communications involving the arbitration process and to notify the City of the final determination.
- A.4.4 The Utility agrees to pay the Contractor directly for any final settlement for extra Utility Work that may be agreed to by the Utilities and the Contractor or any final award for extra Utility Work issued by the arbitrator(s), less credits for any payments previously made by the Utility to the Contractor.
- A.4.5 All of the contract defined terms will apply here, as if they were re-stated herein.

- A.4.6 Since **Time Is Of The Essence** on all Joint Bid Projects, whenever there is a dispute pursuant to this **Appendix "JB-A"**, the terms of the City's Construction Contract will remain in full force and effect, and the Contractor will continue performing all of the Contract Work and the Utility Work as directed by the City.
- A.4.7 The timeframes set forth herein have been established to ensure that the Joint Bid Project does not stop for any disputes between the Contractor and the Utility.
- A.4.8 All of the timeframes are measured in Business Days, which include Monday, Tuesday, Wednesday, Thursday and Friday, but exclude holidays.
- A.4.9 For all disputes that arise under **Appendix "JB-A"**, the City's role will be limited to receiving copies of all written communications.
- A.4.10 The Contractor and all subcontractors hired by it agree to waive any rights they may have, if any, under law, equity, contract or otherwise to compel the City to assert any right the City may have, including the issuance of any directives or so-called "order outs" under the New York City Administrative Code, to require any or all of the Utilities to maintain, repair, replace, protect, support, shift, alter, relocate, and/or remove Utility facilities in connection with work to be performed under this contract. However, nothing in this Agreement will preclude the City from exercising its rights under the law, including the right to issue such a directive to a Utility.
- A.4.11 Each Utility will be named as an additional insured on all insurance policies required to be maintained by the Contractor in connection with the Joint Bid Project. The actual incremental cost, if any, to the Contractor of providing such insurance coverage will be borne by the Contractor. The Contractor will provide a written statement from its insurance provider documenting this added coverage to the Utility. Under no circumstances will the cost of insurance coverage on behalf of the Utility be borne by the City. Nothing in this paragraph will be interpreted to imply the City's acceptance of any additional responsibility or liability for any matter related to the performance of Utility Work. In particular, with regard to any Utility Work performed in accordance with or through this Appendix "JB-A", the Utility and the Contractor bear joint and full responsibility to ensure that any Utility Work performed by the Contractor is in compliance with all applicable government and Utility regulations.

A.5.0 The Arbitration Procedures.

- A.5.1 Once the AAA has appointed an arbitrator(s), the arbitration will be scheduled as promptly as possible given the arbitrator(s) and the parties' schedules.
- A.5.2 No later than fourteen (14) calendar days prior to the first day of arbitration, the Utility and Contractor will submit to the arbitrator(s), and to each other, a summary of each party's respective position, all documentary, photographic or physical evidence on which the party intends to rely, and such other information as is deemed appropriate, along with a copy of each party's "Final Offer" as described above.
- A.5.3 The arbitration will be conducted and concluded in two (2) days.
- A.5.4 On the morning of the first (1st) day of the arbitration, Contractor and/or representatives will have 3½ hours to make a presentation of its claim to the arbitrator(s). During its presentation, Contractor will not be permitted to produce any evidence that has not already been provided to the Utility and the arbitrator(s) pursuant to Paragraph A.5.2, above. Contractor will be permitted to produce any analysis or description of its claim that has been prepared for the purpose of its presentation.
- A.5.5 After the Contractor's presentation, Utility and/or its representatives will have 2 hours to ask the Contractor questions about its claim and its presentation. Thereafter, the arbitrator(s) will have 2 hours to ask the Contractor questions about its claim and its presentation.

- A.5.6 On the morning of the second (2nd) day of the arbitration, Utility and/or its representatives will have 3½ hours to make a presentation of its claim to the arbitrator(s). During its presentation, the Utilities will not be permitted to produce any evidence that has not already been provided to the Contractor and the arbitrator(s) pursuant to Paragraph A.5.2, above. The Utility will be permitted to produce any analysis or description of its claim that has been prepared for the purpose of its presentation.
- A.5.7 After the Utility's presentation, the Contractor and/or its representatives will have 2 hours to ask the Utility questions about its claim and its presentation. Thereafter, the arbitrator(s) will have 2 hours to ask the Utility questions about its claim and its presentation.
- A.5.8 Subject to the above maximum time limitations set forth above, the arbitrator(s) may conduct the arbitration in such manner as the arbitrator(s) deems reasonable.
- A.5.9 The arbitrator(s) will then have one (1) week to select in writing, as the arbitrators' award, that party's Final Offer that appears to be more reasonable, based on the presentations at the arbitration hearings.
- A.5.10 The arbitrator(s) will have no discretion to grant an award other than one of the two (2) Final Offers submitted by the parties.
- A.5.11 The arbitration award will be final and binding upon the parties to the arbitration and judgment upon the award may be entered in a court having jurisdiction.
- A.5.12 Any award for work that has already been performed will be paid on the 7th day after receipt of the arbitrator's decision, or on the 30th day after completion of the work, whichever is later. Payment for work not yet completed at the time of the arbitrator's decision will be paid within thirty
 - (30) calendar days of completion of work. Interest will accrue from the date payment is due at the rate of nine (9%) percent per annum. Either party may cause judgment to be entered in accordance with the decision of the arbitrator(s) in a court in the State of New York, County of New York.
- A.5.13 The Utility and the Contractor initially will share the arbitrator's(s') fees and any other costs of the arbitration equally. The non-prevailing party will then pay all arbitrator's(s') fees and costs of the arbitration and will reimburse the prevailing party for its share of such fees and costs theretofore paid.
- A.5.14 The parties may, at any time, settle any matter submitted to arbitration.
- A.5.15 Since **Time is of the Essence**, should any party, at any time after the dispute has been submitted for arbitration, materially fail to comply with: (i) the Rules, (ii) any of these arbitration procedures, or (iii) any procedural decisions by the arbitrator(s), then the arbitrator(s) will enter an order directing the party to cure its non-compliance within five (5) Business Days. If the party fails to comply with the order of the arbitrator(s) order within the five (5) Business Days, upon receipt of evidence that the non-complying party has failed to comply with the arbitrator's(s') order, the arbitrator(s) will enter a final decision in favor of the other party in accordance with the other party's Final Offer.

END OF JB-PAGES SECTION A (NO FURTHER TEXT ON THIS PAGE)

SECTION B. NYCDDC INFRASTRUCTURE DIVISION JOINT BID UTILITY PRICE LIST

Fiscal Year 2023

| Item No. | Item Description | Unit | |
|--------------|---|------|----------|
| JB 100,1 | UTILITIES CROSSING TRENCH FOR CATCH BASIN CHUTE CONNECTION (TYPE.1) | EACH | \$ 573 |
| JB 100.2 | UTILITIES CROSSING TRENCH FOR CATCH BASIN CHUTE CONNECTION (TYPE.2) | EACH | \$ 858 |
| JB 100.3 | UTILITIES CROSSING TRENCH FOR CATCH BASIN CHUTE CONNECTION (TYPE.3) | EACH | \$ 1,125 |
| JB 100.4 | UTILITIES CROSSING TRENCH FOR CATCH BASIN CHUTE CONNECTION (TYPE.4) | EACH | \$ 1,368 |
| JB 100.5 | UTILITIES CROSSING TRENCH FOR CATCH BASIN CHUTE CONNECTION (TYPE .5) | EACH | \$ 1,883 |
| JB 100.6 | UTILITIES CROSSING TRENCH FOR CATCH BASIN CHUTE CONNECTION (TYPE .6) | EACH | \$ 2,012 |
| JB 100.7 | UTILITIES CROSSING TRENCH FOR CATCH BASIN CHUTE CONNECTION (TYPE.7) | EACH | \$ 2,182 |
| JB 101.1 | UTILITIES CROSSING TRENCH FOR SEWERS OVER 12" TO 24" DIAMETER (TYPE .1) | EACH | \$ 2,862 |
| JB 101.2 | UTILITIES CROSSING TRENCH FOR SEWERS OVER 12" TO 24" DIAMETER (TYPE.2) | EACH | \$ 3,284 |
| JB 101.3 | UTILITIES CROSSING TRENCH FOR SEWERS OVER 12" TO 24" DIAMETER (TYPE .3) | EACH | 5 4,428 |
| JB 101.4 | UTILITIES CROSSING TRENCH FOR SEWERS OVER 12" TO 24" DIAMETER (TYPE .4) | EACH | \$ 4,686 |
| JB 101.5 | UTILITIES GROSSING TRENCH FOR SEWERS OVER 12" TO 24" DIAMETER (TYPE.5) | EACH | \$ 5,673 |
| 9,101.8
B | UTILITIES CROSSING TRENCH FOR SEWERS OVER 12" TO 24" DIAMETER (TYPE .6) | EACH | \$ 6,208 |
| JB 101.7 | UTILITIES CROSSING TRENCH FOR SEWERS OVER 12" TO 24" DIAMETER (TYPE .7) | EACH | \$ 6,284 |
| JB 102.1 | UTILITIES CROSSING TRENCH FOR SEWERS OVER 24" TO 36" DIAMETER (TYPE .1) | EACH | 3,565 |
| JB 102.2 | UTILITIES CROSSING TRENCH FOR SEWERS OVER 24" TO 36" DIAMETER (TYPE.2) | EAGH | \$ 4,006 |
| JB 102.3 | UTILITIES CROSSING TRENCH FOR SEWERS OVER 24" TO 36" DIAMETER (TYPE .3) | EACH | \$ 4,780 |
| JB 102.4 | UTILITIES CROSSING TRENCH FOR SEWERS OVER 24" TO 36" DIAMETER (TYPE .4) | EACH | 5,465 |
| JB 102.5 | UTILITIES CROSSING TRENCH FOR SEWERS OVER 24" TO 36" DIAMETER (TYPE .5) | EACH | \$ 6,056 |
| JB 102.6 | UTILITIES CROSSING TRENCH FOR SEWERS OVER 24" TO 36" DIAMETER (TYPE .6) | EAGH | \$ 6,413 |
| JB 102.7 | UTILITIES CROSSING TRENCH FOR SEWERS OVER 24" TO 36" DIAMETER (TYPE.7) | EACH | \$ 7,526 |
| JB 103.1 | UTILITIES CROSSING TRENCH FOR SEWERS OVER 36" TO 48" DIAMETER (TYPE .1) | EACH | \$ 4,178 |
| JB 103.2 | UTILITIES CROSSING TRENCH FOR SEWERS OVER 36" TO 48" DIAMETER (TYPE.2) | EACH | \$ 4,910 |
| JB 103,3 | UTILITIES GROSSING TRENCH FOR SEWERS OVER 36" TO 48" DIAMETER (TYPE3) | ЕДСН | \$ 6,109 |
| JB 103.4 | UTILITIES CROSSING TRENCH FOR SEWERS OVER 36" TO 48" DIAMATER (TYPE .4) | EACH | \$ 7,183 |
| JB 103,5 | UTILITIES CROSSING TRENCH FOR SEWERS OVER 36" TO 48" DIAMATER (TYPE .5) | EACH | \$ 8,594 |

| Item No. | Item Description | ij | Price |
|----------|---|------|-----------|
| JB 103.6 | UTILITIES CROSSING TRENCH FOR SEWERS OVER 36" TO 48" DIAMATER (TYPE .6) | EACH | \$ 9,213 |
| JB 103.7 | UTILITIES CROSSING TRENCH FOR SEWERS OVER 36" TO 48" DIAMATER (TYPE.7) | EACH | \$ 9,832 |
| JB 104.1 | UTILITIES CROSSING TRENCH FOR SEWERS OVER 48" TO 54" DIAMETER (TYPE.1) | EACH | \$ 4,601 |
| JB 104.2 | UTILITIES CROSSING TRENCH FOR SEWERS OVER 48" TO 54" DIAMETER (TYPE .2) | EACH | \$ 5,088 |
| JB 104.3 | UTILITIES CROSSING TRENCH FOR SEWERS OVER 48" TO 54" DIAMETER (TYPE .3) | EACH | \$ 6,071 |
| JB 104.4 | UTILITIES CROSSING TRENCH FOR SEWERS OVER 48" TO 54" DIAMETER (TYPE.4) | EACH | \$ 6,827 |
| JB 104.5 | UTILITIES CROSSING TRENCH FOR SEWERS OVER 48" TO 54" DIAMETER (TYPE .5) | EACH | \$ 7,943 |
| JB 104.6 | UTILITIES CROSSING TRENCH FOR SEWERS OVER 48" TO 54" DIAMETER (TYPE.6) | EACH | \$ 8,311 |
| JB 104.7 | UTILITIES CROSSING TRENCH FOR SEWERS OVER 48" TO 54" DIAMETER (TYPE.7) | EACH | \$ 8,835 |
| JB 105.1 | UTILITIES CROSSING TRENCH FOR SEWERS OVER 54" TO 60" DIAMETER (TYPE.1) | EACH | \$ 4,933 |
| JB 105.2 | UTILITIES CROSSING TRENCH FOR SEWERS OVER 54" TO 60" DIAMETER (TYPE .2) | EACH | \$ 5,460 |
| JB 105.3 | UTILITIES CROSSING TRENCH FOR SEWERS OVER 54" TO 60" DIAMETER (TYPE .3) | EACH | \$ 6,744 |
| JB 105.4 | UTILITIES CROSSING TRENCH FOR SEWERS OVER 54" TO 60" DIAMETER (TYPE ,4) | EACH | \$ 7,854 |
| JB 105.5 | UTILITIES CROSSING TRENCH FOR SEWERS OVER 54" TO 60" DIAMETER (TYPE .5) | EACH | 5 9,426 |
| JB 105.6 | UTILITIES CROSSING TRENCH FOR SEWERS OVER 54" TO 60" DIAMETER (TYPE.6) | EACH | 10,001 |
| JB 105.7 | UTILITIES CROSSING TRENCH FOR SEWERS OVER 54" TO 60" DIAMETER (TYPE .7) | EACH | \$ 9,372 |
| JB 106.1 | UTILITIES CROSSING TRENCH FOR SEWERS OVER 60" TO 72" DIAMETER (TYPE.1) | EACH | \$ 5,156 |
| JB 106.2 | UTILITIES CROSSING TRENCH FOR SEWERS OVER 60" TO 72" DIAMETER (TYPE .2) | EACH | \$ 5,689 |
| JB 106.3 | UTILITIES CROSSING TRENCH FOR SEWERS OVER 60" TO 72" DIAMETER (TYPE.3) | EACH | \$ 7,013 |
| JB 106,4 | UTILITIES CROSSING TRENCH FOR SEWERS OVER 60" TO 72" DIAMETER (TYPE .4) | EAGH | \$ 8,152 |
| JB 106.5 | UTILITIES CROSSING TRENCH FOR SEWERS OVER 60" TO 72" DIAMETER (TYPE .5) | EACH | \$ 9,659 |
| JB 106.6 | UTILITIES CROSSING TRENCH FOR SEWERS OVER 60" TO 72" DIAMETER (TYPE.6) | EACH | \$ 10,240 |
| JB 106,7 | UTILITIES CROSSING TRENCH FOR SEWERS OVER 60" TO 72" DIAMETER (TYPE.7) | EACH | \$ 10,821 |
| JB 107.1 | UTILITIES CROSSING TRENCH FOR SEWERS OVER 72" TO 84" DIAMETER (TYPE .1) | EACH | \$ 5,442 |
| JB 107.2 | UTILITIES CROSSING TRENCH FOR SEWERS OVER 72" TO 84" DIAMETER (TYPE .2) | EACH | \$ 6,079 |
| JB 107.3 | UTILITIES CROSSING TRENCH FOR SEWERS OVER 72" TO 84" DIAMETER (TYPE 3) | EACH | \$ 7,402 |

Fiscal Year 2023

3 of 11

| 18 107.7 UTILITIES CROSSING TRENCH FOR SEWERS OVER 72" TO 84" DIAMETER (TYPE 5) 19 107.5 UTILITIES CROSSING TRENCH FOR SEWERS OVER 72" TO 84" DIAMETER (TYPE 5) 19 107.5 UTILITIES CROSSING TRENCH FOR SEWERS OVER 72" TO 84" DIAMETER (TYPE 7) 19 108.1 UTILITIES CROSSING TRENCH FOR WATER MAIN UP TO AND INCLUDING 12" DIAMETER (TYPE 7) 19 108.2 UTILITIES CROSSING TRENCH FOR WATER MAIN UP TO AND INCLUDING 12" DIAMETER (TYPE 7) 19 108.3 UTILITIES CROSSING TRENCH FOR WATER MAIN UP TO AND INCLUDING 12" DIAMETER (TYPE 7) 19 108.5 UTILITIES CROSSING TRENCH FOR WATER MAIN UP TO AND INCLUDING 12" DIAMETER (TYPE 7) 19 108.5 UTILITIES CROSSING TRENCH FOR WATER MAIN UP TO AND INCLUDING 12" DIAMETER (TYPE 7) 19 108.5 UTILITIES CROSSING TRENCH FOR WATER MAIN UP TO AND INCLUDING 12" DIAMETER (TYPE 7) 19 108.5 UTILITIES CROSSING TRENCH FOR WATER MAIN UP TO AND INCLUDING 12" DIAMETER (TYPE 7) 19 108.5 UTILITIES CROSSING TRENCH FOR WATER MAIN UP TO AND INCLUDING 12" DIAMETER (TYPE 7) 19 108.5 UTILITIES CROSSING TRENCH FOR WATER MAIN OVER 12" AND UP TO 24" DIAMETER (TYPE 7) 19 108.5 UTILITIES CROSSING TRENCH FOR WATER MAIN OVER 12" AND UP TO 24" DIAMETER (TYPE 7) 19 108.5 UTILITIES CROSSING TRENCH FOR WATER MAIN OVER 12" AND UP TO 24" DIAMETER (TYPE 7) 19 108.5 UTILITIES CROSSING TRENCH FOR WATER MAIN OVER 12" AND UP TO 24" DIAMETER (TYPE 7) 19 109.1 UTILITIES CROSSING TRENCH FOR WATER MAIN OVER 12" AND UP TO 24" DIAMETER (TYPE 7) 19 109.1 UTILITIES CROSSING TRENCH FOR WATER MAIN OVER 12" AND UP TO 24" DIAMETER (TYPE 7) 19 109.1 UTILITIES CROSSING TRENCH FOR WATER MAIN OVER 12" AND UP TO 35" DIAMETER (TYPE 7) 19 109.1 UTILITIES CROSSING TRENCH FOR WATER MAIN OVER 24" AND UP TO 35" DIAMETER (TYPE 7) 19 109.1 UTILITIES CROSSING TRENCH FOR WATER MAIN OVER 24" AND UP TO 35" DIAMETER (TYPE 7) 19 109.2 UTILITIES CROSSING TRENCH FOR WATER MAIN OVER 24" AND UP TO 35" DIAMETER (TYPE 7) 19 109.2 UTILITIES CROSSING TRENCH FOR WATER MAIN OVER 24" AND UP TO 35" DIAMETER (TYPE 7) 19 109.2 UTILITIES CROSSING TRENCH FOR WATER MA | Item No. | Item Description | Unit | Price |
|--|---------------------------|--|------|-----------|
| RS OVER 72" TO 84" DIAMETER (TYPE .5) RS OVER 72" TO 84" DIAMETER (TYPE .6) RS OVER 72" TO 84" DIAMETER (TYPE .7) E ACH R MAIN UP TO AND INCLUDING 12" DIAMETER (TYPE .3) E ACH R MAIN UP TO AND INCLUDING 12" DIAMETER (TYPE .4) E ACH R MAIN UP TO AND INCLUDING 12" DIAMETER (TYPE .4) E ACH R MAIN UP TO AND INCLUDING 12" DIAMETER (TYPE .5) E ACH R MAIN UP TO AND INCLUDING 12" DIAMETER (TYPE .5) E ACH R MAIN UP TO AND INCLUDING 12" DIAMETER (TYPE .5) E ACH R MAIN UP TO AND INCLUDING 12" DIAMETER (TYPE .5) E ACH R MAIN OVER 12" AND UP TO 24" DIAMETER (TYPE .5) E ACH R MAIN OVER 12" AND UP TO 24" DIAMETER (TYPE .5) E ACH R MAIN OVER 12" AND UP TO 24" DIAMETER (TYPE .5) E ACH R MAIN OVER 12" AND UP TO 24" DIAMETER (TYPE .5) E ACH R MAIN OVER 12" AND UP TO 35" DIAMETER (TYPE .2) E ACH R MAIN OVER 24" AND UP TO 35" DIAMETER (TYPE .2) E ACH R MAIN OVER 24" AND UP TO 35" DIAMETER (TYPE .2) E ACH R MAIN OVER 24" AND UP TO 35" DIAMETER (TYPE .2) E ACH R MAIN OVER 24" AND UP TO 35" DIAMETER (TYPE .3) E ACH R MAIN OVER 24" AND UP TO 35" DIAMETER (TYPE .3) E ACH R MAIN OVER 24" AND UP TO 35" DIAMETER (TYPE .3) E ACH R MAIN OVER 24" AND UP TO 35" DIAMETER (TYPE .3) E ACH R MAIN OVER 24" AND UP TO 35" DIAMETER (TYPE .3) E ACH R MAIN OVER 24" AND UP TO 35" DIAMETER (TYPE .3) E ACH R MAIN OVER 24" AND UP TO 35" DIAMETER (TYPE .3) E ACH R MAIN OVER 24" AND UP TO 35" DIAMETER (TYPE .3) E ACH R MAIN OVER 24" AND UP TO 35" DIAMETER (TYPE .3) E ACH R MAIN OVER 24" AND UP TO 35" DIAMETER (TYPE .3) E ACH R MAIN OVER 24" AND UP TO 35" DIAMETER (TYPE .3) E ACH R MAIN OVER 24" AND UP TO 35" DIAMETER (TYPE .3) E ACH R MAIN OVER 24" AND UP TO 35" DIAMETER (TYPE .3) E ACH R MAIN OVER 24" AND UP TO 35" DIAMETER (TYPE .3) E ACH R MAIN OVER 24" AND UP TO 35" DIAMETER (TYPE .3) E ACH R MAIN OVER 24" AND UP TO 35" DIAMETER (TYPE .3) E ACH R MAIN OVER 24" AND UP TO 35" DIAMETER (TYPE .3) E ACH R MAIN OVER 24" AND UP TO 35" DIAMETER (TYPE .3) E ACH R MAIN OVER 24" AND UP TO 35" DIAM | DESCRIPTION OF THE PARTY. | | EACH | \$ 8,592 |
| RS OVER 72" TO 84" DIAMETER (TYPE.6) RS OVER 72" TO 84" DIAMETER (TYPE.7) E ACH R MAIN UP TO AND INCLUDING 12" DIAMETER (TYPE.3) E ACH R MAIN UP TO AND INCLUDING 12" DIAMETER (TYPE.3) E ACH R MAIN UP TO AND INCLUDING 12" DIAMETER (TYPE.3) E ACH R MAIN UP TO AND INCLUDING 12" DIAMETER (TYPE.5) E ACH R MAIN UP TO AND INCLUDING 12" DIAMETER (TYPE.6) E ACH R MAIN UP TO AND INCLUDING 12" DIAMETER (TYPE.7) E ACH R MAIN UP TO AND INCLUDING 12" DIAMETER (TYPE.7) E ACH R MAIN UP TO AND INCLUDING 12" DIAMETER (TYPE.7) E ACH R MAIN OVER 12" AND UP TO 24" DIAMETER (TYPE.5) E ACH R MAIN OVER 12" AND UP TO 24" DIAMETER (TYPE.5) E ACH R MAIN OVER 12" AND UP TO 24" DIAMETER (TYPE.7) E ACH R MAIN OVER 12" AND UP TO 24" DIAMETER (TYPE.7) E ACH R MAIN OVER 12" AND UP TO 34" DIAMETER (TYPE.7) E ACH R MAIN OVER 24" AND UP TO 36" DIAMETER (TYPE.7) E ACH R MAIN OVER 24" AND UP TO 36" DIAMETER (TYPE.5) E ACH R MAIN OVER 24" AND UP TO 36" DIAMETER (TYPE.5) E ACH R MAIN OVER 24" AND UP TO 36" DIAMETER (TYPE.5) E ACH R MAIN OVER 24" AND UP TO 36" DIAMETER (TYPE.5) E ACH R MAIN OVER 24" AND UP TO 36" DIAMETER (TYPE.5) E ACH R MAIN OVER 24" AND UP TO 36" DIAMETER (TYPE.5) E ACH R MAIN OVER 24" AND UP TO 36" DIAMETER (TYPE.5) E ACH R MAIN OVER 24" AND UP TO 36" DIAMETER (TYPE.5) E ACH R MAIN OVER 24" AND UP TO 36" DIAMETER (TYPE.5) E ACH R MAIN OVER 24" AND UP TO 36" DIAMETER (TYPE.7) E ACH R MAIN OVER 24" AND UP TO 36" DIAMETER (TYPE.7) E ACH R MAIN OVER 24" AND UP TO 36" DIAMETER (TYPE.7) E ACH R MAIN OVER 24" AND UP TO 36" DIAMETER (TYPE.7) E ACH R MAIN OVER 24" AND UP TO 36" DIAMETER (TYPE.7) E ACH R MAIN OVER 24" AND UP TO 36" DIAMETER (TYPE.7) E ACH R MAIN OVER 24" AND UP TO 36" DIAMETER (TYPE.7) E ACH R MAIN OVER 24" AND UP TO 36" DIAMETER (TYPE.7) E ACH R MAIN OVER 24" AND UP TO 36" DIAMETER (TYPE.7) E ACH R MAIN OVER 24" AND UP TO 36" DIAMETER (TYPE.7) E ACH R MAIN OVER 24" AND UP TO 36" DIAMETER (TYPE.7) E ACH R MAIN OVER 24" AND UP TO 36" DIAMETER (TYPE.7) E | | UTILITIES CROSSING TRENCH FOR SEWERS OVER 72" TO 84" DIAMETER (TYPE .5) | EACH | \$ 10,314 |
| RS OVER 72" TO 84" DIAMETER (TYPE.7) R MAIN UP TO AND INCLUDING 12" DIAMETER (TYPE.2) E ACH R MAIN UP TO AND INCLUDING 12" DIAMETER (TYPE.3) E ACH R MAIN UP TO AND INCLUDING 12" DIAMETER (TYPE.3) E ACH R MAIN UP TO AND INCLUDING 12" DIAMETER (TYPE.5) E ACH R MAIN UP TO AND INCLUDING 12" DIAMETER (TYPE.5) E ACH R MAIN UP TO AND INCLUDING 12" DIAMETER (TYPE.7) E ACH R MAIN UP TO AND INCLUDING 12" DIAMETER (TYPE.7) E ACH R MAIN OVER 12" AND UP TO 24" DIAMETER (TYPE.5) E ACH R MAIN OVER 12" AND UP TO 24" DIAMETER (TYPE.5) E ACH R MAIN OVER 12" AND UP TO 24" DIAMETER (TYPE.5) E ACH R MAIN OVER 12" AND UP TO 24" DIAMETER (TYPE.5) E ACH R MAIN OVER 12" AND UP TO 24" DIAMETER (TYPE.5) E ACH R MAIN OVER 24" AND UP TO 36" DIAMETER (TYPE.2) E ACH R MAIN OVER 24" AND UP TO 36" DIAMETER (TYPE.5) E ACH R MAIN OVER 24" AND UP TO 36" DIAMETER (TYPE.5) E ACH R MAIN OVER 24" AND UP TO 36" DIAMETER (TYPE.5) E ACH R MAIN OVER 24" AND UP TO 36" DIAMETER (TYPE.5) E ACH R MAIN OVER 24" AND UP TO 36" DIAMETER (TYPE.5) E ACH R MAIN OVER 24" AND UP TO 36" DIAMETER (TYPE.5) E ACH R MAIN OVER 24" AND UP TO 36" DIAMETER (TYPE.5) E ACH R MAIN OVER 24" AND UP TO 36" DIAMETER (TYPE.5) E ACH R MAIN OVER 24" AND UP TO 36" DIAMETER (TYPE.5) E ACH R MAIN OVER 24" AND UP TO 36" DIAMETER (TYPE.7) E ACH R MAIN OVER 24" AND UP TO 36" DIAMETER (TYPE.7) E ACH R MAIN OVER 24" AND UP TO 36" DIAMETER (TYPE.7) E ACH R MAIN OVER 24" AND UP TO 36" DIAMETER (TYPE.7) E ACH R MAIN OVER 24" AND UP TO 36" DIAMETER (TYPE.7) E ACH R MAIN OVER 24" AND UP TO 36" DIAMETER (TYPE.7) E ACH R MAIN OVER 24" AND UP TO 36" DIAMETER (TYPE.7) E ACH R MAIN OVER 24" AND UP TO 36" DIAMETER (TYPE.7) E ACH R MAIN OVER 24" AND UP TO 36" DIAMETER (TYPE.7) E ACH R MAIN OVER 24" AND UP TO 36" DIAMETER (TYPE.7) E ACH R MAIN OVER 24" AND UP TO 36" DIAMETER (TYPE.7) E ACH R MAIN OVER 24" AND UP TO 36" DIAMETER (TYPE.7) E ACH R MAIN OVER 24" AND UP TO 36" DIAMETER (TYPE.7) E ACH R MAIN OVER 24" AND UP TO 36" DIAMETER (T | | UTILITIES CROSSING TRENCH FOR SEWERS OVER 72" TO 84" DIAMETER (TYPE .6) | EACH | \$ 10,709 |
| R MAIN UP TO AND INCLUDING 12" DIAMETER (TYPE .3) E ACH R MAIN UP TO AND INCLUDING 12" DIAMETER (TYPE .3) E ACH R MAIN UP TO AND INCLUDING 12" DIAMETER (TYPE .5) E ACH R MAIN UP TO AND INCLUDING 12" DIAMETER (TYPE .5) E ACH R MAIN UP TO AND INCLUDING 12" DIAMETER (TYPE .5) E ACH R MAIN UP TO AND INCLUDING 12" DIAMETER (TYPE .1) E ACH R MAIN UP TO AND INCLUDING 12" DIAMETER (TYPE .1) E ACH R MAIN OVER 12" AND UP TO 24" DIAMETER (TYPE .3) E ACH R MAIN OVER 12" AND UP TO 24" DIAMETER (TYPE .5) E ACH R MAIN OVER 12" AND UP TO 24" DIAMETER (TYPE .5) E ACH R MAIN OVER 12" AND UP TO 24" DIAMETER (TYPE .5) E ACH R MAIN OVER 12" AND UP TO 34" DIAMETER (TYPE .5) E ACH R MAIN OVER 24" AND UP TO 36" DIAMETER (TYPE .5) E ACH R MAIN OVER 24" AND UP TO 36" DIAMETER (TYPE .5) E ACH R MAIN OVER 24" AND UP TO 36" DIAMETER (TYPE .5) E ACH R MAIN OVER 24" AND UP TO 36" DIAMETER (TYPE .5) E ACH R MAIN OVER 24" AND UP TO 36" DIAMETER (TYPE .5) E ACH R MAIN OVER 24" AND UP TO 36" DIAMETER (TYPE .5) E ACH R MAIN OVER 24" AND UP TO 36" DIAMETER (TYPE .5) E ACH R MAIN OVER 24" AND UP TO 36" DIAMETER (TYPE .5) E ACH R MAIN OVER 24" AND UP TO 36" DIAMETER (TYPE .5) E ACH R MAIN OVER 24" AND UP TO 36" DIAMETER (TYPE .5) E ACH R MAIN OVER 24" AND UP TO 36" DIAMETER (TYPE .5) E ACH R MAIN OVER 24" AND UP TO 36" DIAMETER (TYPE .7) E ACH R MAIN OVER 24" AND UP TO 36" DIAMETER (TYPE .7) E ACH R MAIN OVER 24" AND UP TO 36" DIAMETER (TYPE .7) E ACH R MAIN OVER 24" AND UP TO 36" DIAMETER (TYPE .7) E ACH R MAIN OVER 24" AND UP TO 36" DIAMETER (TYPE .7) E ACH R MAIN OVER 24" AND UP TO 36" DIAMETER (TYPE .7) E ACH R MAIN OVER 24" AND UP TO 36" DIAMETER (TYPE .7) E ACH R MAIN OVER 24" AND UP TO 36" DIAMETER (TYPE .7) E ACH R MAIN OVER 24" AND UP TO 36" DIAMETER (TYPE .7) E ACH R MAIN OVER 24" AND UP TO 36" DIAMETER (TYPE .7) E ACH R MAIN OVER 24" AND UP TO 36" DIAMETER (TYPE .7) E ACH R MAIN OVER 24" AND UP TO 36" DIAMETER (TYPE .7) E ACH R MAIN OVER 24" AND UP TO 36" DIAMETER (TYPE | | UTILITIES CROSSING TRENCH FOR SEWERS OVER 72" TO 84" DIAMETER (TYPE7) | EACH | \$ 11,104 |
| R MAIN UP TO AND INCLUDING 12" DIAMETER (TYPE .2) E ACH R MAIN UP TO AND INCLUDING 12" DIAMETER (TYPE .3) E ACH R MAIN UP TO AND INCLUDING 12" DIAMETER (TYPE .5) E ACH R MAIN UP TO AND INCLUDING 12" DIAMETER (TYPE .5) E ACH R MAIN UP TO AND INCLUDING 12" DIAMETER (TYPE .7) E ACH R MAIN UP TO AND INCLUDING 12" DIAMETER (TYPE .2) E ACH R MAIN OVER 12" AND UP TO 24" DIAMETER (TYPE .3) E ACH R MAIN OVER 12" AND UP TO 24" DIAMETER (TYPE .5) E ACH R MAIN OVER 12" AND UP TO 24" DIAMETER (TYPE .5) E ACH R MAIN OVER 12" AND UP TO 24" DIAMETER (TYPE .5) E ACH R MAIN OVER 12" AND UP TO 36" DIAMETER (TYPE .3) E ACH R MAIN OVER 24" AND UP TO 36" DIAMETER (TYPE .3) E ACH R MAIN OVER 24" AND UP TO 36" DIAMETER (TYPE .3) E ACH R MAIN OVER 24" AND UP TO 36" DIAMETER (TYPE .3) E ACH R MAIN OVER 24" AND UP TO 36" DIAMETER (TYPE .5) E ACH R MAIN OVER 24" AND UP TO 36" DIAMETER (TYPE .5) E ACH R MAIN OVER 24" AND UP TO 36" DIAMETER (TYPE .5) E ACH R MAIN OVER 24" AND UP TO 36" DIAMETER (TYPE .5) E ACH R MAIN OVER 24" AND UP TO 36" DIAMETER (TYPE .5) E ACH R MAIN OVER 24" AND UP TO 36" DIAMETER (TYPE .5) E ACH R MAIN OVER 24" AND UP TO 36" DIAMETER (TYPE .5) E ACH R MAIN OVER 24" AND UP TO 36" DIAMETER (TYPE .5) E ACH R MAIN OVER 24" AND UP TO 36" DIAMETER (TYPE .5) E ACH R MAIN OVER 24" AND UP TO 36" DIAMETER (TYPE .5) E ACH R MAIN OVER 24" AND UP TO 36" DIAMETER (TYPE .5) E ACH R MAIN OVER 24" AND UP TO 36" DIAMETER (TYPE .7) E ACH R MAIN OVER 24" AND UP TO 36" DIAMETER (TYPE .7) E ACH R MAIN OVER 24" AND UP TO 36" DIAMETER (TYPE .7) E ACH R MAIN OVER 24" AND UP TO 36" DIAMETER (TYPE .7) E ACH R MAIN OVER 24" AND UP TO 36" DIAMETER (TYPE .7) E ACH R MAIN OVER 24" AND UP TO 36" DIAMETER (TYPE .7) E ACH | | UTILITIES CROSSING TRENCH FOR WATER MAIN UP TO AND INCLUDING 12" DIAMETER (TYPE.1) | EACH | \$ 873 |
| UTILITIES CROSSING TRENCH FOR WATER MAIN UP TO AND INCLUDING 12" DIAMETER (TYPE.3) EACH UTILITIES CROSSING TRENCH FOR WATER MAIN UP TO AND INCLUDING 12" DIAMETER (TYPE.3) EACH UTILITIES CROSSING TRENCH FOR WATER MAIN UP TO AND INCLUDING 12" DIAMETER (TYPE.5) EACH UTILITIES CROSSING TRENCH FOR WATER MAIN UP TO AND INCLUDING 12" DIAMETER (TYPE.7) EACH UTILITIES CROSSING TRENCH FOR WATER MAIN UP TO AND INCLUDING 12" DIAMETER (TYPE.7) EACH UTILITIES CROSSING TRENCH FOR WATER MAIN OVER 12" AND UP TO 24" DIAMETER (TYPE.3) EACH UTILITIES CROSSING TRENCH FOR WATER MAIN OVER 12" AND UP TO 24" DIAMETER (TYPE.5) EACH UTILITIES CROSSING TRENCH FOR WATER MAIN OVER 12" AND UP TO 24" DIAMETER (TYPE.5) EACH UTILITIES CROSSING TRENCH FOR WATER MAIN OVER 12" AND UP TO 24" DIAMETER (TYPE.5) EACH UTILITIES CROSSING TRENCH FOR WATER MAIN OVER 24" AND UP TO 24" DIAMETER (TYPE.5) EACH UTILITIES CROSSING TRENCH FOR WATER MAIN OVER 24" AND UP TO 36" DIAMETER (TYPE.3) EACH UTILITIES CROSSING TRENCH FOR WATER MAIN OVER 24" AND UP TO 36" DIAMETER (TYPE.3) EACH UTILITIES CROSSING TRENCH FOR WATER MAIN OVER 24" AND UP TO 36" DIAMETER (TYPE.3) EACH UTILITIES CROSSING TRENCH FOR WATER MAIN OVER 24" AND UP TO 36" DIAMETER (TYPE.3) EACH UTILITIES CROSSING TRENCH FOR WATER MAIN OVER 24" AND UP TO 36" DIAMETER (TYPE.3) EACH UTILITIES CROSSING TRENCH FOR WATER MAIN OVER 24" AND UP TO 36" DIAMETER (TYPE.5) EACH UTILITIES CROSSING TRENCH FOR WATER MAIN OVER 24" AND UP TO 36" DIAMETER (TYPE.5) EACH UTILITIES CROSSING TRENCH FOR WATER MAIN OVER 24" AND UP TO 36" DIAMETER (TYPE.7) EACH UTILITIES CROSSING TRENCH FOR WATER MAIN OVER 24" AND UP TO 36" DIAMETER (TYPE.7) EACH UTILITIES CROSSING TRENCH FOR WATER MAIN OVER 24" AND UP TO 36" DIAMETER (TYPE.7) EACH UTILITIES CROSSING TRENCH FOR WATER MAIN OVER 24" AND UP TO 36" DIAMETER (TYPE.7) EACH | | UTILITIES CROSSING TRENCH FOR WATER MAIN UP TO AND INCLUDING 12" DIAMETER (TYPE.2) | EACH | \$ 1,503 |
| UTILITIES CROSSING TRENCH FOR WATER MAIN UP TO AND INCLUDING 12" DIAMETER (TYPE.4) EACH UTILITIES CROSSING TRENCH FOR WATER MAIN UP TO AND INCLUDING 12" DIAMETER (TYPE.5) EACH UTILITIES CROSSING TRENCH FOR WATER MAIN UP TO AND INCLUDING 12" DIAMETER (TYPE.7) EACH UTILITIES CROSSING TRENCH FOR WATER MAIN OVER 12" AND UP TO 24" DIAMETER (TYPE.7) EACH UTILITIES CROSSING TRENCH FOR WATER MAIN OVER 12" AND UP TO 24" DIAMETER (TYPE.3) EACH UTILITIES CROSSING TRENCH FOR WATER MAIN OVER 12" AND UP TO 24" DIAMETER (TYPE.5) EACH UTILITIES CROSSING TRENCH FOR WATER MAIN OVER 12" AND UP TO 24" DIAMETER (TYPE.5) EACH UTILITIES CROSSING TRENCH FOR WATER MAIN OVER 12" AND UP TO 24" DIAMETER (TYPE.5) EACH UTILITIES CROSSING TRENCH FOR WATER MAIN OVER 12" AND UP TO 24" DIAMETER (TYPE.5) EACH UTILITIES CROSSING TRENCH FOR WATER MAIN OVER 12" AND UP TO 24" DIAMETER (TYPE.5) EACH UTILITIES CROSSING TRENCH FOR WATER MAIN OVER 24" AND UP TO 35" DIAMETER (TYPE.7) EACH UTILITIES CROSSING TRENCH FOR WATER MAIN OVER 24" AND UP TO 35" DIAMETER (TYPE.5) EACH UTILITIES CROSSING TRENCH FOR WATER MAIN OVER 24" AND UP TO 35" DIAMETER (TYPE.5) EACH UTILITIES CROSSING TRENCH FOR WATER MAIN OVER 24" AND UP TO 35" DIAMETER (TYPE.5) EACH UTILITIES CROSSING TRENCH FOR WATER MAIN OVER 24" AND UP TO 35" DIAMETER (TYPE.5) EACH UTILITIES CROSSING TRENCH FOR WATER MAIN OVER 24" AND UP TO 35" DIAMETER (TYPE.5) EACH UTILITIES CROSSING TRENCH FOR WATER MAIN OVER 24" AND UP TO 35" DIAMETER (TYPE.5) EACH UTILITIES CROSSING TRENCH FOR WATER MAIN OVER 24" AND UP TO 35" DIAMETER (TYPE.5) EACH UTILITIES CROSSING TRENCH FOR WATER MAIN OVER 24" AND UP TO 35" DIAMETER (TYPE.5) EACH UTILITIES CROSSING TRENCH FOR WATER MAIN OVER 24" AND UP TO 35" DIAMETER (TYPE.5) EACH UTILITIES CROSSING TRENCH FOR WATER MAIN OVER 24" AND UP TO 35" DIAMETER (TYPE.7) EACH UTILITIES CROSSING TRENCH FOR WATER MAIN OVER 24" AND UP TO 35" DIAMETER (TYPE.7) EACH | | | EACH | \$ 2,139 |
| UTILITIES CROSSING TRENCH FOR WATER MAIN UP TO AND INCLUDING 12" DIAMETER (TYPE.5) EACH UTILITIES CROSSING TRENCH FOR WATER MAIN UP TO AND INCLUDING 12" DIAMETER (TYPE.7) EACH UTILITIES CROSSING TRENCH FOR WATER MAIN OVER 12" AND UP TO 24" DIAMETER (TYPE.7) EACH UTILITIES CROSSING TRENCH FOR WATER MAIN OVER 12" AND UP TO 24" DIAMETER (TYPE.3) EACH UTILITIES CROSSING TRENCH FOR WATER MAIN OVER 12" AND UP TO 24" DIAMETER (TYPE.3) EACH UTILITIES CROSSING TRENCH FOR WATER MAIN OVER 12" AND UP TO 24" DIAMETER (TYPE.5) EACH UTILITIES CROSSING TRENCH FOR WATER MAIN OVER 12" AND UP TO 24" DIAMETER (TYPE.5) EACH UTILITIES CROSSING TRENCH FOR WATER MAIN OVER 12" AND UP TO 24" DIAMETER (TYPE.5) EACH UTILITIES CROSSING TRENCH FOR WATER MAIN OVER 12" AND UP TO 24" DIAMETER (TYPE.5) EACH UTILITIES CROSSING TRENCH FOR WATER MAIN OVER 12" AND UP TO 24" DIAMETER (TYPE.5) EACH UTILITIES CROSSING TRENCH FOR WATER MAIN OVER 24" AND UP TO 36" DIAMETER (TYPE.5) EACH UTILITIES CROSSING TRENCH FOR WATER MAIN OVER 24" AND UP TO 36" DIAMETER (TYPE.5) EACH UTILITIES CROSSING TRENCH FOR WATER MAIN OVER 24" AND UP TO 36" DIAMETER (TYPE.5) EACH UTILITIES CROSSING TRENCH FOR WATER MAIN OVER 24" AND UP TO 36" DIAMETER (TYPE.5) EACH UTILITIES CROSSING TRENCH FOR WATER MAIN OVER 24" AND UP TO 36" DIAMETER (TYPE.5) EACH UTILITIES CROSSING TRENCH FOR WATER MAIN OVER 24" AND UP TO 36" DIAMETER (TYPE.5) EACH UTILITIES CROSSING TRENCH FOR WATER MAIN OVER 24" AND UP TO 36" DIAMETER (TYPE.7) EACH UTILITIES CROSSING TRENCH FOR WATER MAIN OVER 24" AND UP TO 36" DIAMETER (TYPE.7) EACH UTILITIES CROSSING TRENCH FOR WATER MAIN OVER 24" AND UP TO 36" DIAMETER (TYPE.7) EACH UTILITIES CROSSING TRENCH FOR WATER MAIN OVER 24" AND UP TO 36" DIAMETER (TYPE.7) EACH | | | EAGH | \$ 2,733 |
| UTILITIES CROSSING TRENCH FOR WATER MAIN UP TO AND INCLUDING 12" DIAMETER (TYPE 5) UTILITIES CROSSING TRENCH FOR WATER MAIN OVER 12" AND UP TO 24" DIAMETER (TYPE 7) UTILITIES CROSSING TRENCH FOR WATER MAIN OVER 12" AND UP TO 24" DIAMETER (TYPE 4) UTILITIES CROSSING TRENCH FOR WATER MAIN OVER 12" AND UP TO 24" DIAMETER (TYPE 4) UTILITIES CROSSING TRENCH FOR WATER MAIN OVER 12" AND UP TO 24" DIAMETER (TYPE 5) UTILITIES CROSSING TRENCH FOR WATER MAIN OVER 12" AND UP TO 24" DIAMETER (TYPE 5) UTILITIES CROSSING TRENCH FOR WATER MAIN OVER 12" AND UP TO 24" DIAMETER (TYPE 7) UTILITIES CROSSING TRENCH FOR WATER MAIN OVER 24" AND UP TO 34" DIAMETER (TYPE 7) UTILITIES CROSSING TRENCH FOR WATER MAIN OVER 24" AND UP TO 36" DIAMETER (TYPE 7) UTILITIES CROSSING TRENCH FOR WATER MAIN OVER 24" AND UP TO 36" DIAMETER (TYPE 2) UTILITIES CROSSING TRENCH FOR WATER MAIN OVER 24" AND UP TO 36" DIAMETER (TYPE 2) UTILITIES CROSSING TRENCH FOR WATER MAIN OVER 24" AND UP TO 36" DIAMETER (TYPE 2) UTILITIES CROSSING TRENCH FOR WATER MAIN OVER 24" AND UP TO 36" DIAMETER (TYPE 3) EACH UTILITIES CROSSING TRENCH FOR WATER MAIN OVER 24" AND UP TO 36" DIAMETER (TYPE 5) UTILITIES CROSSING TRENCH FOR WATER MAIN OVER 24" AND UP TO 36" DIAMETER (TYPE 5) UTILITIES CROSSING TRENCH FOR WATER MAIN OVER 24" AND UP TO 36" DIAMETER (TYPE 5) UTILITIES CROSSING TRENCH FOR WATER MAIN OVER 24" AND UP TO 36" DIAMETER (TYPE 6) UTILITIES CROSSING TRENCH FOR WATER MAIN OVER 24" AND UP TO 36" DIAMETER (TYPE 6) UTILITIES CROSSING TRENCH FOR WATER MAIN OVER 24" AND UP TO 36" DIAMETER (TYPE 6) UTILITIES CROSSING TRENCH FOR WATER MAIN OVER 24" AND UP TO 36" DIAMETER (TYPE 7) EACH UTILITIES CROSSING TRENCH FOR WATER MAIN OVER 24" AND UP TO 36" DIAMETER (TYPE 6) UTILITIES CROSSING TRENCH FOR WATER MAIN OVER 24" AND UP TO 36" DIAMETER (TYPE 7) EACH UTILITIES CROSSING TRENCH FOR WATER MAIN OVER 24" AND UP TO 36" DIAMETER (TYPE 7) EACH UTILITIES CROSSING TRENCH FOR WATER MAIN OVER 24" AND UP TO 36" DIAMETER (TYPE 7) EACH UTILITIES CROSSING TREN | 125-1 | UTILITIES CROSSING TRENCH FOR WATER MAIN UP TO AND INCLUDING 12" DIAMETER (TYPE.5) | EACH | \$ 3,186 |
| UTILITIES CROSSING TRENCH FOR WATER MAIN UP TO AND INCLUDING 12" DIAMETER (TYPE.7) UTILITIES CROSSING TRENCH FOR WATER MAIN OVER 12" AND UP TO 24" DIAMETER (TYPE.3) UTILITIES CROSSING TRENCH FOR WATER MAIN OVER 12" AND UP TO 24" DIAMETER (TYPE.3) UTILITIES CROSSING TRENCH FOR WATER MAIN OVER 12" AND UP TO 24" DIAMETER (TYPE.3) UTILITIES CROSSING TRENCH FOR WATER MAIN OVER 12" AND UP TO 24" DIAMETER (TYPE.5) UTILITIES CROSSING TRENCH FOR WATER MAIN OVER 12" AND UP TO 24" DIAMETER (TYPE.5) UTILITIES CROSSING TRENCH FOR WATER MAIN OVER 24" AND UP TO 36" DIAMETER (TYPE.5) UTILITIES CROSSING TRENCH FOR WATER MAIN OVER 24" AND UP TO 36" DIAMETER (TYPE.7) UTILITIES CROSSING TRENCH FOR WATER MAIN OVER 24" AND UP TO 36" DIAMETER (TYPE.2) UTILITIES CROSSING TRENCH FOR WATER MAIN OVER 24" AND UP TO 36" DIAMETER (TYPE.3) UTILITIES CROSSING TRENCH FOR WATER MAIN OVER 24" AND UP TO 36" DIAMETER (TYPE.3) UTILITIES CROSSING TRENCH FOR WATER MAIN OVER 24" AND UP TO 36" DIAMETER (TYPE.3) UTILITIES CROSSING TRENCH FOR WATER MAIN OVER 24" AND UP TO 36" DIAMETER (TYPE.5) UTILITIES CROSSING TRENCH FOR WATER MAIN OVER 24" AND UP TO 36" DIAMETER (TYPE.5) UTILITIES CROSSING TRENCH FOR WATER MAIN OVER 24" AND UP TO 36" DIAMETER (TYPE.5) UTILITIES CROSSING TRENCH FOR WATER MAIN OVER 24" AND UP TO 36" DIAMETER (TYPE.5) UTILITIES CROSSING TRENCH FOR WATER MAIN OVER 24" AND UP TO 36" DIAMETER (TYPE.5) UTILITIES CROSSING TRENCH FOR WATER MAIN OVER 24" AND UP TO 36" DIAMETER (TYPE.5) UTILITIES CROSSING TRENCH FOR WATER MAIN OVER 24" AND UP TO 36" DIAMETER (TYPE.7) EACH UTILITIES CROSSING TRENCH FOR WATER MAIN OVER 24" AND UP TO 36" DIAMETER (TYPE.7) EACH UTILITIES CROSSING TRENCH FOR WATER MAIN OVER 24" AND UP TO 36" DIAMETER (TYPE.7) EACH UTILITIES CROSSING TRENCH FOR WATER MAIN OVER 24" AND UP TO 36" DIAMETER (TYPE.7) EACH UTILITIES CROSSING TRENCH FOR WATER MAIN OVER 24" AND UP TO 36" DIAMETER (TYPE.7) EACH UTILITIES CROSSING TRENCH FOR WATER MAIN OVER 24" AND UP TO 36" DIAMETER (TYPE.7) EACH UTILITIES CROSSIN | | UTILITIES CROSSING TRENCH FOR WATER MAIN UP TO AND INCLUDING 12" DIAMETER (TYPE.6) | EACH | \$ 3,568 |
| UTILITIES CROSSING TRENCH FOR WATER MAIN OVER 12" AND UP TO 24" DIAMETER (TYPE .1) UTILITIES CROSSING TRENCH FOR WATER MAIN OVER 12" AND UP TO 24" DIAMETER (TYPE .3) UTILITIES CROSSING TRENCH FOR WATER MAIN OVER 12" AND UP TO 24" DIAMETER (TYPE .4) UTILITIES CROSSING TRENCH FOR WATER MAIN OVER 12" AND UP TO 24" DIAMETER (TYPE .5) UTILITIES CROSSING TRENCH FOR WATER MAIN OVER 12" AND UP TO 24" DIAMETER (TYPE .7) UTILITIES CROSSING TRENCH FOR WATER MAIN OVER 24" AND UP TO 24" DIAMETER (TYPE .7) UTILITIES CROSSING TRENCH FOR WATER MAIN OVER 24" AND UP TO 36" DIAMETER (TYPE .7) UTILITIES CROSSING TRENCH FOR WATER MAIN OVER 24" AND UP TO 36" DIAMETER (TYPE .2) UTILITIES CROSSING TRENCH FOR WATER MAIN OVER 24" AND UP TO 36" DIAMETER (TYPE .5) UTILITIES CROSSING TRENCH FOR WATER MAIN OVER 24" AND UP TO 36" DIAMETER (TYPE .5) UTILITIES CROSSING TRENCH FOR WATER MAIN OVER 24" AND UP TO 36" DIAMETER (TYPE .5) UTILITIES CROSSING TRENCH FOR WATER MAIN OVER 24" AND UP TO 36" DIAMETER (TYPE .5) UTILITIES CROSSING TRENCH FOR WATER MAIN OVER 24" AND UP TO 36" DIAMETER (TYPE .5) UTILITIES CROSSING TRENCH FOR WATER MAIN OVER 24" AND UP TO 36" DIAMETER (TYPE .7) UTILITIES CROSSING TRENCH FOR WATER MAIN OVER 24" AND UP TO 36" DIAMETER (TYPE .7) UTILITIES CROSSING TRENCH FOR WATER MAIN OVER 24" AND UP TO 36" DIAMETER (TYPE .7) UTILITIES CROSSING TRENCH FOR WATER MAIN OVER 24" AND UP TO 36" DIAMETER (TYPE .7) UTILITIES CROSSING TRENCH FOR WATER MAIN OVER 24" AND UP TO 36" DIAMETER (TYPE .7) UTILITIES CROSSING TRENCH FOR WATER MAIN OVER 24" AND UP TO 36" DIAMETER (TYPE .7) UTILITIES CROSSING TRENCH FOR WATER MAIN OVER 24" AND UP TO 36" DIAMETER (TYPE .7) UTILITIES CROSSING TRENCH FOR WATER MAIN OVER 24" AND UP TO 36" DIAMETER (TYPE .7) UTILITIES CROSSING TRENCH FOR WATER MAIN OVER 24" AND UP TO 36" DIAMETER (TYPE .7) UTILITIES CROSSING TRENCH FOR WATER MAIN OVER 24" AND UP TO 36" DIAMETER (TYPE .7) UTILITIES CROSSING TRENCH FOR WATER MAIN OVER 24" AND UP TO 36" DIAMETER (TYPE .7) UTILITIES CROSSING TRENCH FOR | | R MAIN UP TO AND INCLUDING 12" DIAMETER (TYPE | EACH | \$ 4,373 |
| UTILITIES CROSSING TRENCH FOR WATER MAIN OVER 12" AND UP TO 24" DIAMETER (TYPE .3) EACH UTILITIES CROSSING TRENCH FOR WATER MAIN OVER 12" AND UP TO 24" DIAMETER (TYPE .3) EACH UTILITIES CROSSING TRENCH FOR WATER MAIN OVER 12" AND UP TO 24" DIAMETER (TYPE .5) EACH UTILITIES CROSSING TRENCH FOR WATER MAIN OVER 12" AND UP TO 24" DIAMETER (TYPE .7) EACH UTILITIES CROSSING TRENCH FOR WATER MAIN OVER 24" AND UP TO 36" DIAMETER (TYPE .7) EACH UTILITIES CROSSING TRENCH FOR WATER MAIN OVER 24" AND UP TO 36" DIAMETER (TYPE .3) EACH UTILITIES CROSSING TRENCH FOR WATER MAIN OVER 24" AND UP TO 36" DIAMETER (TYPE .3) EACH UTILITIES CROSSING TRENCH FOR WATER MAIN OVER 24" AND UP TO 36" DIAMETER (TYPE .5) EACH UTILITIES CROSSING TRENCH FOR WATER MAIN OVER 24" AND UP TO 36" DIAMETER (TYPE .5) EACH UTILITIES CROSSING TRENCH FOR WATER MAIN OVER 24" AND UP TO 36" DIAMETER (TYPE .5) EACH UTILITIES CROSSING TRENCH FOR WATER MAIN OVER 24" AND UP TO 36" DIAMETER (TYPE .5) EACH UTILITIES CROSSING TRENCH FOR WATER MAIN OVER 24" AND UP TO 36" DIAMETER (TYPE .5) EACH UTILITIES CROSSING TRENCH FOR WATER MAIN OVER 24" AND UP TO 36" DIAMETER (TYPE .7) EACH UTILITIES CROSSING TRENCH FOR WATER MAIN OVER 24" AND UP TO 36" DIAMETER (TYPE .7) EACH UTILITIES CROSSING TRENCH FOR WATER MAIN OVER 24" AND UP TO 36" DIAMETER (TYPE .7) EACH UTILITIES CROSSING TRENCH FOR WATER MAIN OVER 24" AND UP TO 36" DIAMETER (TYPE .7) EACH UTILITIES CROSSING TRENCH FOR WATER MAIN OVER 24" AND UP TO 36" DIAMETER (TYPE .7) EACH UTILITIES CROSSING TRENCH FOR WATER MAIN OVER 24" AND UP TO 36" DIAMETER (TYPE .7) EACH UTILITIES CROSSING TRENCH FOR WATER MAIN OVER 24" AND UP TO 36" DIAMETER (TYPE .7) EACH UTILITIES CROSSING TRENCH FOR WATER MAIN OVER 24" AND UP TO 36" DIAMETER (TYPE .7) EACH UTILITIES CROSSING TRENCH FOR WATER MAIN OVER 24" AND UP TO 36" DIAMETER (TYPE .7) EACH UTILITIES CROSSING TRENCH FOR WATER MAIN OVER 24" AND UP TO 36" DIAMETER (TYPE .7) EACH UTILITIES CROSSING TRENCH FOR WATER MAIN OVER 24" AND UP TO 36" DIAMETER (TYPE .7) EACH | | UTILITIES CROSSING TRENCH FOR WATER MAIN OVER 12" AND UP TO 24" DIAMETER (TYPE.1) | EACH | \$ 1,265 |
| UTILITIES CROSSING TRENCH FOR WATER MAIN OVER 12" AND UP TO 24" DIAMETER (TYPE .4) EACH UTILITIES CROSSING TRENCH FOR WATER MAIN OVER 12" AND UP TO 24" DIAMETER (TYPE .5) EACH UTILITIES CROSSING TRENCH FOR WATER MAIN OVER 12" AND UP TO 24" DIAMETER (TYPE .5) EACH UTILITIES CROSSING TRENCH FOR WATER MAIN OVER 24" AND UP TO 34" DIAMETER (TYPE .7) EACH UTILITIES CROSSING TRENCH FOR WATER MAIN OVER 24" AND UP TO 36" DIAMETER (TYPE .7) EACH UTILITIES CROSSING TRENCH FOR WATER MAIN OVER 24" AND UP TO 36" DIAMETER (TYPE .2) EACH UTILITIES CROSSING TRENCH FOR WATER MAIN OVER 24" AND UP TO 36" DIAMETER (TYPE .3) EACH UTILITIES CROSSING TRENCH FOR WATER MAIN OVER 24" AND UP TO 36" DIAMETER (TYPE .5) EACH UTILITIES CROSSING TRENCH FOR WATER MAIN OVER 24" AND UP TO 36" DIAMETER (TYPE .5) EACH UTILITIES CROSSING TRENCH FOR WATER MAIN OVER 24" AND UP TO 36" DIAMETER (TYPE .5) EACH UTILITIES CROSSING TRENCH FOR WATER MAIN OVER 24" AND UP TO 36" DIAMETER (TYPE .6) EACH UTILITIES CROSSING TRENCH FOR WATER MAIN OVER 24" AND UP TO 36" DIAMETER (TYPE .7) EACH UTILITIES CROSSING TRENCH FOR WATER MAIN OVER 24" AND UP TO 36" DIAMETER (TYPE .7) EACH UTILITIES CROSSING TRENCH FOR WATER MAIN OVER 24" AND UP TO 36" DIAMETER (TYPE .7) EACH UTILITIES CROSSING TRENCH FOR WATER MAIN OVER 24" AND UP TO 36" DIAMETER (TYPE .7) EACH UTILITIES CROSSING TRENCH FOR WATER MAIN OVER 24" AND UP TO 36" DIAMETER (TYPE .7) EACH UTILITIES CROSSING TRENCH FOR WATER MAIN OVER 24" AND UP TO 36" DIAMETER (TYPE .7) EACH UTILITIES CROSSING TRENCH FOR WATER MAIN OVER 24" AND UP TO 36" DIAMETER (TYPE .7) EACH | | UTILITIES CROSSING TRENCH FOR WATER MAIN OVER 12" AND UP TO 24" DIAMETER (TYPE.2) | EACH | \$ 1,758 |
| R MAIN OVER 12" AND UP TO 24" DIAMETER (TYPE .4) EACH R MAIN OVER 12" AND UP TO 24" DIAMETER (TYPE .6) EACH R MAIN OVER 12" AND UP TO 24" DIAMETER (TYPE .7) EACH R MAIN OVER 24" AND UP TO 36" DIAMETER (TYPE .1) EACH R MAIN OVER 24" AND UP TO 36" DIAMETER (TYPE .2) EACH R MAIN OVER 24" AND UP TO 36" DIAMETER (TYPE .4) EACH R MAIN OVER 24" AND UP TO 36" DIAMETER (TYPE .5) EACH R MAIN OVER 24" AND UP TO 36" DIAMETER (TYPE .5) EACH R MAIN OVER 24" AND UP TO 36" DIAMETER (TYPE .5) EACH R MAIN OVER 24" AND UP TO 36" DIAMETER (TYPE .7) EACH R MAIN OVER 24" AND UP TO 36" DIAMETER (TYPE .7) EACH | | UTILITIES CROSSING TRENCH FOR WATER MAIN OVER 12" AND UP TO 24" DIAMETER (TYPE 3) | EACH | \$ 2,378 |
| R MAIN OVER 12" AND UP TO 24" DIAMETER (TYPE .5) EACH R MAIN OVER 12" AND UP TO 24" DIAMETER (TYPE .7) EACH R MAIN OVER 24" AND UP TO 36" DIAMETER (TYPE .2) EACH R MAIN OVER 24" AND UP TO 36" DIAMETER (TYPE .3) EACH R MAIN OVER 24" AND UP TO 36" DIAMETER (TYPE .3) EACH R MAIN OVER 24" AND UP TO 36" DIAMETER (TYPE .5) EACH R MAIN OVER 24" AND UP TO 36" DIAMETER (TYPE .5) EACH R MAIN OVER 24" AND UP TO 36" DIAMETER (TYPE .5) EACH R MAIN OVER 24" AND UP TO 36" DIAMETER (TYPE .5) EACH R MAIN OVER 24" AND UP TO 36" DIAMETER (TYPE .7) EACH R MAIN OVER 24" AND UP TO 36" DIAMETER (TYPE .7) EACH | | UTILITIES CROSSING TRENCH FOR WATER MAIN OVER 12" AND UP TO 24" DIAMETER (TYPE .4) | EACH | \$ 3,045 |
| R MAIN OVER 12" AND UP TO 24" DIAMETER (TYPE.5) EACH R MAIN OVER 24" AND UP TO 36" DIAMETER (TYPE.7) EACH R MAIN OVER 24" AND UP TO 36" DIAMETER (TYPE.2) EACH R MAIN OVER 24" AND UP TO 36" DIAMETER (TYPE.3) EACH R MAIN OVER 24" AND UP TO 36" DIAMETER (TYPE.5) EACH R MAIN OVER 24" AND UP TO 36" DIAMETER (TYPE.5) EACH R MAIN OVER 24" AND UP TO 36" DIAMETER (TYPE.5) EACH R MAIN OVER 24" AND UP TO 36" DIAMETER (TYPE.7) EACH R MAIN OVER 24" AND UP TO 36" DIAMETER (TYPE.7) EACH R MAIN OVER 24" AND UP TO 36" DIAMETER (TYPE.7) EACH | | UTILITIES CROSSING TRENCH FOR WATER MAIN OVER 12" AND UP TO 24" DIAMETER (TYPE.5) | EACH | \$ 3,530 |
| R MAIN OVER 24" AND UP TO 36" DIAMETER (TYPE .7) R MAIN OVER 24" AND UP TO 36" DIAMETER (TYPE .2) R MAIN OVER 24" AND UP TO 36" DIAMETER (TYPE .3) R MAIN OVER 24" AND UP TO 36" DIAMETER (TYPE .4) R MAIN OVER 24" AND UP TO 36" DIAMETER (TYPE .5) R MAIN OVER 24" AND UP TO 36" DIAMETER (TYPE .5) R MAIN OVER 24" AND UP TO 36" DIAMETER (TYPE .6) R MAIN OVER 24" AND UP TO 36" DIAMETER (TYPE .7) EACH R MAIN OVER 24" AND UP TO 36" DIAMETER (TYPE .7) EACH | | UTILITIES CROSSING TRENCH FOR WATER MAIN OVER 12" AND UP TO 24" DIAMETER (TYPE .6) | ЕАСН | 3,956 |
| UTILITIES CROSSING TRENCH FOR WATER MAIN OVER 24" AND UP TO 36" DIAMETER (TYPE .1) EACH UTILITIES CROSSING TRENCH FOR WATER MAIN OVER 24" AND UP TO 36" DIAMETER (TYPE .3) EACH UTILITIES CROSSING TRENCH FOR WATER MAIN OVER 24" AND UP TO 36" DIAMETER (TYPE .4) EACH UTILITIES CROSSING TRENCH FOR WATER MAIN OVER 24" AND UP TO 36" DIAMETER (TYPE .5) EACH UTILITIES CROSSING TRENCH FOR WATER MAIN OVER 24" AND UP TO 36" DIAMETER (TYPE .5) EACH UTILITIES CROSSING TRENCH FOR WATER MAIN OVER 24" AND UP TO 36" DIAMETER (TYPE .7) EACH UTILITIES CROSSING TRENCH FOR WATER MAIN OVER 24" AND UP TO 36" DIAMETER (TYPE .7) EACH UTILITIES CROSSING TRENCH FOR WATER MAIN OVER 24" AND UP TO 48" DIAMETER (TYPE .7) EACH | | UTILITIES CROSSING TRENCH FOR WATER MAIN OVER 12" AND UP TO 24" DIAMETER (TYPE .7) | EACH | \$ 4,100 |
| UTILITIES CROSSING TRENCH FOR WATER MAIN OVER 24" AND UP TO 36" DIAMETER (TYPE.2) EACH UTILITIES CROSSING TRENCH FOR WATER MAIN OVER 24" AND UP TO 36" DIAMETER (TYPE.4) EACH UTILITIES CROSSING TRENCH FOR WATER MAIN OVER 24" AND UP TO 36" DIAMETER (TYPE.5) EACH UTILITIES CROSSING TRENCH FOR WATER MAIN OVER 24" AND UP TO 36" DIAMETER (TYPE.5) EACH UTILITIES CROSSING TRENCH FOR WATER MAIN OVER 24" AND UP TO 36" DIAMETER (TYPE.7) EACH UTILITIES CROSSING TRENCH FOR WATER MAIN OVER 24" AND UP TO 48" DIAMETER (TYPE.7) EACH UTILITIES CROSSING TRENCH FOR WATER MAIN OVER 36" AND UP TO 48" DIAMETER (TYPE.7) EACH | | UTILITIES CROSSING TRENCH FOR WATER MAIN OVER 24" AND UP TO 36" DIAMETER (TYPE.1) | EACH | \$ 1,649 |
| UTILITIES CROSSING TRENCH FOR WATER MAIN OVER 24" AND UP TO 36" DIAMETER (TYPE .3) EACH UTILITIES CROSSING TRENCH FOR WATER MAIN OVER 24" AND UP TO 36" DIAMETER (TYPE .5) EACH UTILITIES CROSSING TRENCH FOR WATER MAIN OVER 24" AND UP TO 36" DIAMETER (TYPE .6) EACH UTILITIES CROSSING TRENCH FOR WATER MAIN OVER 24" AND UP TO 36" DIAMETER (TYPE .7) EACH UTILITIES CROSSING TRENCH FOR WATER MAIN OVER 24" AND UP TO 48" DIAMETER (TYPE .7) EACH UTILITIES CROSSING TRENCH FOR WATER MAIN OVER 36" AND UP TO 48" DIAMETER (TYPE .1) EACH | | UTILITIES CROSSING TRENCH FOR WATER MAIN OVER 24" AND UP TO 36" DIAMETER (TYPE.2) | ЕАСН | \$ 2,126 |
| R MAIN OVER 24" AND UP TO 36" DIAMETER (TYPE .4) EACH R MAIN OVER 24" AND UP TO 36" DIAMETER (TYPE .6) EACH R MAIN OVER 24" AND UP TO 36" DIAMETER (TYPE .7) EACH R MAIN OVER 24" AND UP TO 36" DIAMETER (TYPE .7) EACH R MAIN OVER 36" AND UP TO 48" DIAMETER (TYPE .1) EACH | | UTILITIES CROSSING TRENCH FOR WATER MAIN OVER 24" AND UP TO 36" DIAMETER (TYPE.3) | EACH | \$ 2,744 |
| UTILITIES CROSSING TRENCH FOR WATER MAIN OVER 24" AND UP TO 36" DIAMETER (TYPE .5) EACH UTILITIES CROSSING TRENCH FOR WATER MAIN OVER 24" AND UP TO 36" DIAMETER (TYPE .7) EACH UTILITIES CROSSING TRENCH FOR WATER MAIN OVER 36" AND UP TO 48" DIAMETER (TYPE .1) EACH UTILITIES CROSSING TRENCH FOR WATER MAIN OVER 36" AND UP TO 48" DIAMETER (TYPE .1) EACH | | UTILITIES CROSSING TRENCH FOR WATER MAIN OVER 24" AND UP TO 36" DIAMETER (TYPE 4) | EACH | \$ 3,466 |
| R MAIN OVER 24" AND UP TO 36" DIAMETER (TYPE.6) EACH R MAIN OVER 24" AND UP TO 36" DIAMETER (TYPE.7) EACH R MAIN OVER 36" AND UP TO 48" DIAMETER (TYPE.1) EACH | | UTILITIES CROSSING TRENCH FOR WATER MAIN OVER 24" AND UP TO 36" DIAMETER (TYPE .5) | EACH | \$ 4,055 |
| R MAIN OVER 24" AND UP TO 36" DIAMETER (TYPE.7) EACH R MAIN OVER 36" AND UP TO 48" DIAMETER (TYPE.1) EACH | | UTILITIES CROSSING TRENCH FOR WATER MAIN OVER 24" AND UP TO 36" DIAMETER (TYPE .6) | EACH | \$ 4,663 |
| R MAIN OVER 36" AND UP TO 48" DIAMETER (TYPE.1) | | UTILITIES CROSSING TRENCH FOR WATER MAIN OVER 24" AND UP TO 36" DIAMETER (TYPE.7) | EACH | \$ 5,453 |
| | | UTILITIES CROSSING TRENCH FOR WATER MAIN OVER 36" AND UP TO 48" DIAMETER (TYPE.1) | EACH | \$ 2,054 |

| Item No. | Item Description | Ė | Price |
|-------------------|--|------|----------|
| JB 111.2 | UTILITIES CROSSING TRENCH FOR WATER MAIN OVER 36" AND UP TO 48" DIAMETER (TYPE .2) | EACH | \$ 2,748 |
| JB 111.3 | UTILITIES CROSSING TRENCH FOR WATER MAIN OVER 36" AND UP TO 48" DIAMETER (TYPE.3) | EACH | 3,656 |
| JB 111.4 | UTILITIES CROSSING TRENCH FOR WATER MAIN OVER 36" AND UP TO 48" DIAMETER (TYPE.4) | EACH | \$ 4,652 |
| JB 111.5 | UTILITIES CROSSING TRENCH FOR WATER MAIN OVER 36" AND UP TO 48" DIAMETER (TYPE.5) | EACH | \$ 5,491 |
| JB 111.6 | UTILITIES CROSSING TRENCH FOR WATER MAIN OVER 36" AND UP TO 48" DIAMETER (TYPE.6) | EACH | \$ 6,228 |
| JB 111,7 | UTILITIES CROSSING TRENCH FOR WATER MAIN OVER 36" AND UP TO 48" DIAMETER (TYPE.7) | ЕАСН | \$ 7,781 |
| JB 112.1 | UTILITIES CROSSING TRENCH FOR WATER MAIN OVER 48" AND UP TO 54" DIAMETER (TYPE.1) | EACH | \$ 2,050 |
| JB 112.2 | UTILITIES CROSSING TRENCH FOR WATER MAIN OVER 48" AND UP TO 54" DIAMETER (TYPE .2) | EACH | \$ 2,657 |
| JB 112.3 | UTILITIES CROSSING TRENCH FOR WATER MAIN OVER 48" AND UP TO 54" DIAMETER (TYPE .3) | EACH | \$ 3,687 |
| JB 112.4 | UTILITIES CROSSING TRENCH FOR WATER MAIN OVER 48" AND UP TO 54" DIAMETER (TYPE.4) | EACH | \$ 4,753 |
| JB 112.5 | UTILITIES CROSSING TRENCH FOR WATER MAIN OVER 48" AND UP TO 54" DIAMETER (TYPE.5) | EACH | \$ 5,574 |
| ∏ JB 112.6 | UTILITIES CROSSING TRENCH FOR WATER MAIN OVER 48" AND UP TO 54" DIAMETER (TYPE .6) | EACH | \$ 6,273 |
| JB 112.7 | UTILITIES CROSSING TRENCH FOR WATER MAIN OVER 48" AND UP TO 54" DIAMETER (TYPE.7) | EACH | \$ 7,413 |
| JB 113.1 | UTILITIES CROSSING TRENCH FOR WATER MAIN OVER 54" AND UP TO 60" DIAMETER (TYPE .1) | EACH | \$ 2,361 |
| JB 113.2 | UTILITIES CROSSING TRENCH FOR WATER MAIN OVER 54" AND UP TO 60" DIAMETER (TYPE .2) | EACH | \$ 3,198 |
| JB 113.3 | UTILITIES CROSSING TRENCH FOR WATER MAIN OVER 54" AND UP TO 60" DIAMETER (TYPE.3) | EACH | \$ 4,249 |
| JB 113,4 | UTILITIES CROSSING TRENCH FOR WATER MAIN OVER 54" AND UP TO 60" DIAMETER (TYPE .4) | EACH | \$ 5,340 |
| JB 113.5 | UTILITIES CROSSING TRENCH FOR WATER MAIN OVER 54" AND UP TO 60" DIAMETER (TYPE.5) | EACH | \$ 6,135 |
| JB 113.6 | UTILITIES CROSSING TRENCH FOR WATER MAIN OVER 54" AND UP TO 60" DIAMETER (TYPE.,6) | EACH | \$ 6,914 |
| JB 113.7 | UTILITIES CROSSING TRENCH FOR WATER MAIN OVER 54" AND UP TO 60" DIAMETER (TYPE.7) | EACH | \$ 8,046 |
| JB 114.1 | UTILITIES CROSSING TRENCH FOR WATER MAIN OVER 60" AND UP TO 72" DIAMETER (TYPE .1) | EACH | \$ 2,492 |
| JB 114 <u>.</u> 2 | UTILITIES CROSSING TRENCH FOR WATER MAIN OVER 60" AND UP TO 72" DIAMETER (TYPE .2) | EACH | \$ 3,599 |
| JB 114,3 | UTILITIES CROSSING TRENCH FOR WATER MAIN OVER 60" AND UP TO 72" DIAMETER (TYPE.3) | EACH | \$ 5,401 |
| JB 114.4 | UTILITIES CROSSING TRENCH FOR WATER MAIN OVER 60" AND UP TO 72" DIAMETER (TYPE .4) | EACH | \$ 7,013 |
| JB 114.5 | UTILITIES CROSSING TRENCH FOR WATER MAIN OVER 60" AND UP TO 72" DIAMETER (TYPE .5) | EACH | \$ 8,301 |
| JB 114.6 | UTILITIES CROSSING TRENCH FOR WATER MAIN OVER 60" AND UP TO 72" DIAMETER (TYPE.6) | EACH | \$ 9,188 |

Fiscal Year 2023

| Item No. | Item Description | H | e e e e e e e e e e e e e e e e e e e | o. |
|------------|---|------|---------------------------------------|--------|
| JB 114.7 | UTILITIES CROSSING TRENCH FOR WATER MAIN OVER 60" AND UP TO 72" DIAMETER (TYPE.7) | EACH | 8 | 9,474 |
| JB 115.1 | UTILITIES CROSSING TRENCH FOR WATER MAIN OVER 72" AND UP TO 84" DIAMETER (TYPE.1) | EACH | \$ 2 | 2,874 |
| JB 115.2 | UTILITIES CROSSING TRENCH FOR WATER MAIN OVER 72" AND UP TO 84" DIAMETER (TYPE.2) | EACH | \$ | 4,116 |
| JB 115.3 | UTILITIES CROSSING TRENCH FOR WATER MAIN OVER 72" AND UP TO 84" DIAMETER (TYPE .3) | EACH | 9 \$ | 6,065 |
| JB 115.4 | UTILITIES CROSSING TRENCH FOR WATER MAIN OVER 72" AND UP TO 84" DIAMETER (TYPE .4) | EACH | 2 \$ | 7,994 |
| JB 115,5 | UTILITIES CROSSING TRENCH FOR WATER MAIN OVER 72" AND UP TO 84" DIAMETER (TYPE .5) | EACH | 6 \$ | 9,455 |
| JB 115.6 | UTILITIES CROSSING TRENCH FOR WATER MAIN OVER 72" AND UP TO 84" DIAMETER (TYPE .6) | EACH | \$ 10 | 10,379 |
| JB 115,7 | UTILITIES CROSSING TRENCH FOR WATER MAIN OVER 72" AND UP TO 84" DIAMETER (TYPE .7) | ЕАСН | 0) S | 10,742 |
| JB 116.1 | UTILITIES CROSSING TRENCH FOR WATER MAIN OVER 84" (TYPE .1) | EACH | 8 | 3,118 |
| JB 116,2 | UTILITIES CROSSING TRENCH FOR WATER MAIN OVER 84" (TYPE .2) | EACH | \$ | 4,480 |
| JB 116.3 | UTILITIES CROSSING TRENCH FOR WATER MAIN OVER 84" (TYPE .3) | EACH | 9 \$ | 6,478 |
| JB 116.4 | UTILITIES CROSSING TRENCH FOR WATER MAIN OVER 84" (TYPE .4) | EACH | \$ | 8,628 |
| J JB 116.5 | UTILITIES CROSSING TRENCH FOR WATER MAIN OVER 84" (TYPE .5) | EACH | \$ 10 | 10,236 |
| JB 116.6 | UTILITIES CROSSING TRENCH FOR WATER MAIN OVER 84" (TYPE .6) | EACH | \$ | 11,263 |
| JB 116.7 | UTILITIES CROSSING TRENCH FOR WATER MAIN OVER 84" (TYPE ,7) | EACH | \$ 11 | 11,627 |
| JB 200 | EXTRA DEPTH EXCAVATION OF CATCH BASIN CHUTE CONNECTION PIPES | L.F. | \$ | 190 |
| JB 225.1A | INSTALLATION AND REMOVAL OF CATCH BASINS WITH UTILITY INTERFERENCES | EACH | \$ 4 | 4,018 |
| JB 225.1B | INSTALLATION AND REMOVAL OF CATCH BASINS WITH UTILITY INTERFERENCES AT AN ADDITIONAL DEPTH OF UP TO 3 FEET | EACH | | 4,548 |
| JB 225.2A | INSTALLATION OF CATCH BASINS WITH UTILITY INTERFERENCES | EACH | \$ 2 | 2,009 |
| JB 225.2B | INSTALLATION OF CATCH BASINS WITH UTILITY INTERFERENCES AT AN ADDITIONAL DEPTH OF UP TO 3 FEET | EACH | | 2,539 |
| JB 225.3A | REMOVAL OF CATCH BASINS WITH UTILITY INTERFERENCES | EACH | 8 | 1,845 |
| JB 300A | SPECIAL CARE EXCAVATION AND BACKFILLING FOR TRANSMISSION MAINS (TRANSMISSION MAIN IS DESCRIBED AS ANY GAS MAIN WITH A MAOP GREATER THAN 124-PSIG) | Ċ.Y. | \$ | 312 |
| JB 300,1 | SPECIAL CARE EXCAVATION AND BACKFILLING IN TRENCH LESS THAN 5' DEEP | C.Y. | \$ | 229 |

| Item No. | Item Description | j | 9
0
0 |
|------------|--|----------|-------------|
| JB 300.2 | SPECIAL CARE EXCAVATION AND BACKFILLING IN TRENCH GREATER THAN 5' DEEP | C.Y. | \$ 265 |
| JB 301 | SPECIAL CARE EXCAVATION AND BACKFILLING FOR OIL-O-STATIC PIPE | C.Y. | \$ 316 |
| JB 303 | FURNISH, DELIVER AND INSTALL TYPE 3/8 CLEAN SAND BACKFILL | C.Y. | \$ 52 |
| JB 306 | SPECIAL CARE EXCAVATION AND BACKFILLING WITHIN A CITY TRENCH | C.Y. | \$ 272 |
| JB 330E | SUPPORT AND PROTECTION OF UTILITY FACILITIES DURING EXCAVATION | L.F. | \$ 232 |
| JB 330G | SUPPORTS FOR PARALLEL FULLY EXPOSED GAS MAINS IN TRENCH | EACH | \$ 1,629 |
| JB 330T4 | SUPPORT AND PROTECTION OF COMMUNICATION UTILITY FACILITIES DURING EXCAVATION OF CITY TRENCH WHEN PARALLELING COMMUNICATION FACILITIES LIE COMPLETELY IN THE PROPOSED CITY TRENCH | 4 | S 157 |
| JB 33072.1 | COMMUNICATIONS FACILITY OPERATOR(S) REQUESTS THE TRENCH BE WIDENED | L.F. | \$ 319 |
| JB 330T2,2 | COMMUNICATION FACILITY OPERATOR(S) REQUESTS THE TRENCH / SHEETING BE MODIFIED | C.F. | \$ 448 |
| JB 351 | INSTALL AND REMOVE "A" FRAME ON UTILITY POLES | EACH | \$ 1,416 |
| JB 400 | TEST PITS FOR UTILITY FAGILITIES | 'X'0 | \$ 242 |
| 7B 401 | TRENCH EXCAVATION FOR ADJUSTMENT OF UTILITY FACILITIES | C,Y, | \$ 284 |
| JB 401A | SPECIAL CARE PAVEMENT EXCAVATION FOR ADJUSTMENT OF UTILITY FACILITIES CONNECTED TO THE BASE PAVEMENT | Ċ.
K. | \$ 349 |
| JB 401AC | SPECIAL CARE PAVEMENT EXCAVATION FOR ADJUSTMENT OF CABLE TV FACILITIES CONNCETED TO THE BASE PAVEMENT | טא | 96 |
| JB 401AT | SPECIAL CARE PAVEMENT EXCAVATION FOR ADJUSTMENT OF TELECOMMUNICATION FACILITIES CONNECTED TO OR NEAR THE BASE PAVEMENT | G.Y. | \$ 105 |
| JB 402.1 | EXISTING CONCRETE ENCASED CONDUITS PLACED IN FINAL POSITION WITHOUT CONCRETE ENCASEMENT | 2 E.F. | \$ |
| JB 402,1A | EXISTING CONCRETE ENCASED CONDUITS PLACED IN FINAL POSITION WITH CONCRETE ENCASEMENT | L | 2 |
| JB 402:2 | EXISTING NON-CONCRETE ENCASED CONDUITS PLACED IN FINAL POSITION WITHOUT CONCRETE ENCASEMENT | | \$ 42 |

| Item No. | Item Description | Ē | Price |
|---------------|--|---------|-----------|
| JB 402.2A | EXISTING NON-CONCRETE ENCASED CONDUITS PLACED IN FINAL POSITION WITH CONCRETE ENCASEMENT | u.
L | 25 |
| JB 402T.1 | EXISTING CONCRETE ENCASED TELECOMMUNICATION CONDUITS PLACED IN FINAL POSITION WITHOUT CONCRETE ENCASEMENT | LF. | 3 |
| JB 402T.1A | EXISTING CONCRETE ENCASED TELECOMMUNICATION CONDUITS PLACED IN FINAL POSITION WITH CONCRETE ENCASEMENT | 4 | 69 |
| JB 402T.2 | EXISTING NON-CONCRETE ENCASED TELECOMMUNICATION CONDUITS PLACED IN FINAL POSITION WITHOUT CONCRETE ENCASEMENT | L.F. | \$ |
| JB 402T.2A | EXISTING NON-CONCRETE ENCASED TELECOMMUNICATION CONDUITS PLACED IN FINAL POSITION WITH CONCRETE ENCASEMENT | 3 | 09 |
| JB 402T.3 | ACM REMOVAL AND DISPOSAL OF VERIZON/ECS CONDUITS WITH ASBESTOS CONTAINING MATERIAL TRANSITE PIPES (ACM-TP) UP TO AND INCLUDING 4" DIAMETER | L.F. | 06 \$ |
| JB-B | EXISTING CONCRETE ENCASED CONDUITS PLACED IN FINAL POSITION WITHOUT CONCRETE ENCASEMENT - JOINTS BROKEN OUT AND CONDUITS REMAIN INTACT | LF | \$ |
| ₩ JB 402T.J1A | EXISTING CONCRETE ENCASED CONDUITS PLACED IN FINAL POSITION WITH CONCRETE ENCASEMENT - JOINTS BROKEN OUT AND CONDUITS REMAIN INTACT | LF | \$ 72 |
| JB 402T.J2 | EXISTING NON-CONCRETE ENCASED CONDUITS PLACED IN FINAL POSITION WITHOUT CONCRETE ENCASEMENT - JOINTS BROKEN OUT AND CONDUITS REMAIN INTACT | LF. | 25 |
| JB 402T.J2A | EXISTING NON-CONCRETE ENCASED CONDUITS PLACED IN FINAL POSITION WITH CONCRETE ENCASEMENT - JOINTS BROKEN OUT AND CONDUITS REMAIN INTACT | L.F. | 09 \$ |
| JB 402T.R1A | EXISTING CONCRETE ENGASED STEEL/IRON CONDUITS PLACED IN FINAL POSITION WITH CONCRETE ENGASEMENT | Ë | \$ |
| JB 402T.R2A | EXISTING NON - CONCRETE ENCASED STEEL/IRON CONDUITS PLACED IN FINAL POSITION WITH CONCRETE ENCASEMENT | L.F. | \$ |
| JB 4027.V1 | EXISTING VACANT CONCRETE ENCASED CONDUITS PLACED IN FINAL POSITION WITHOUT CONCRETE ENCASEMENT | LF. | \$9 |
| JB 402T.V1A | EXISTING VACANT CONCRETE ENCASED TELECOMMUNICATION CONDUITS PLACED IN FINAL POSITION WITH CONCRETE ENCASEMENT | LE. | \$ |

| Item No. | Item Description | | Price |
|-------------|--|---|------------|
| JB 4021,V2 | EXISTING VACANT NON-CONCRETE ENCASED CONDUITS PLACED IN FINAL POSITION WITHOUT CONCRETE ENCASEMENT | LE | \$ |
| JB 402T.V2A | EXISTING VACANT NON-CONCRETE ENCASED TELECOMMUNICATION CONDUITS PLACED IN FINAL POSITION WITH CONCRETE ENCASEMENT | LF. | \$ 61 |
| JB 403 | PLACING STEEL PROTECTION PLATES FOR UTILITY FACILITIES | SE | • |
| JB 403T.1 | FURNISH AND INSTALL STEEL PROTECTION PLATES FOR UTILITY FACILITIES (114" THICK) | S.F. | \$ 16 |
| JB 403T.2 | FURNISH AND INSTALL STEEL PROTECTION PLATES FOR UTILITES FACILITES (3/8" THICK) | S.E. | \$ 20 |
| JB 404 | PIER & PLATE METHOD OF PROTECTION FOR DUCTILE IRON WATER MAINS AND OTHER SHALLOW FACILITIES | S.F. | \$ 664 |
| JB 405.1 | TRENCH EXCAVATION FOR INSTALLATION OF UTILITY FACILITIES WITH TOTAL DEPTHS LESS THAN FIVE FEET | ; | 368 |
| -
 | TRENCH EXCAVATION FOR INSTALLATION OF UTILITY FACILITIES WITH TOTAL DEPTHS EQUAL TO OR GREATER THAN FIVE FEET, REQUIRING SHEETING | C:Y. | \$ 445 |
| JB 406 | EXCAVATION FOR UTILITY STRUCTURE | C.Y. | \$ 307 |
| JB410.1 | MASS TRENCH EXCAVATION FOR UTILITY FACILITIES UP TO AND INCLUDING 20% (TYPE.1) | C.Y. | \$ 367 |
| JB 410.2 | MASS TRENCH EXCAVATION FOR UTILITY FACILITIES OVER 20% AND UP TO AND INCLUDING 40% (TYPE2) | 53 | \$ 437 |
| JB 410.3 | MASS TRENCH EXCAVATION FOR UTILITY FACILITIES OVER 40% AND UP TO AND INCLUDING 60% (TYPE .3) | C.Y. | \$ 510 |
| JB 410.4 | MASS TRENCH EXCAVATION FOR UTILITY FACILITIES OVER 60% AND UP TO AND INCLUDING 80% (TYPE .4) | >
30
30
40
40
40
40
40
40
40
40
40
40
40
40
40 | 630 |
| JB 410.5 | MASS TRENCH EXCAVATION FOR UTILITY FACILITIES UP TO AND INCLUDING 20% WITH TRENCH DEPTH EQUAL TO OR GREATER THAN FIVE FEET (TYPE .5) | C.Y. | \$ 713 |
| JB 410,6 | MASS TRENCH EXCAVATION FOR UTILITY FACILITIES OVER 20% AND UP TO AND
INCLUDING 40% WITH TRENCH DEPTH EQUAL TO OR GREATER THAN FIVE FEET (TYPE .6) | 7. 7. 7. 7. 1. 1. 1. 1. 1. 1. 1. 1 | \$ 747 |

| Item No. | Item Description | Ē | <u>.</u> |
|--------------|---|---------------|----------|
| JB 410.7 | MASS TRENCH EXCAVATION FOR UTILITY FACILITIES OVER 40% AND UP TO AND INCLUDING 60% WITH TRENCH DEPTH EQUAL TO OR GREATER THAN FIVE FEET (TYPE .7) | C.Y. | \$ 828 |
| JB 410.8 | MASS TRENCH EXCAVATION FOR UTILITY FACILITIES OVER 60% AND UP TO AND INCLUDING 80% WITH TRENCH DEPTH EQUAL TO OR GREATER THAN FIVE FEET (TYPE .8) | ⅓
6 | \$ 910 |
| JB 450.1 | CONSTRUCTION FIELD SUPPORT - SURVEY CREW (TYPE.1) | CREW/HR | \$ 353 |
| JB 450.2 | CONSTRUCTION FIELD SUPPORT - SMALL SIZE CREW (TYPE.2) | CREWIHR | \$ 388 |
| JB 450,3 | CONSTRUCTION FIELD SUPPORT - MEDIUM SIZE CREW (TYPE .3) | CREWIHR | \$ 998 |
| JB 450.4 | CONSTRUCTION FIELD SUPPORT - LARGE SIZE CREW (TYPE .4) | CREWIHR | \$ 7,363 |
| JB 450.5 | CONSTRUCTION FIELD SUPPORT - MEDIUM SIZE CREW (TYPE .5) PIPE-RIPPING SUPPORT | CREWIHR | \$ 835 |
| JB 500 | REMOVAL OF ABANDONED UTILITY CONDUITS (NON-CONCRETE ENCASED) | LF. | 9 |
| JB 501 | REMOVAL OF ABANDONED MASONRY FOR UTILITY FACILITIES | C.Y. | \$ 308 |
| C_ JB 603E,1 | INSTALL UTILITY CONDUITS PLACED IN FINAL POSITION WITHOUT CONCRETE ENCASEMENT | 7.5 | \$ |
| JB 603E.2 | INSTALL UTILITY CONDUITS PLACED IN FINAL POSITION WITH CONCRETE ENCASEMENT | LF. | \$ |
| JB 603T,1 | INSTALL 1 EACH 2", 4" OR 1-1/4" QUAD CONDUITS (PVC OR STEEL) IN ANY COMBINATION | L.F. | 2 |
| JB 603T.2 | INSTALL 2 EACH 2", 4" OR 1-1/4" QUAD CONDUITS (PVC OR STEEL) IN ANY COMBINATION | L.F. | \$ 14 |
| JB 603T.3 | INSTALL 4 EACH 4" OR 1-1/4" QUAD CONDUITS (PVC OR STEEL) IN ANY COMBINATION | LF | \$ 23 |
| JB 603T,4 | INSTALL 6 EACH 4" OR 1-1/4" QUAD CONDUITS (PVC OR STEEL) IN ANY COMBINATION | L.F. | \$ 45 |
| JB 603T.5 | INSTALL 8 EACH 4" OR 1-1/4" QUAD CONDUITS (PVC OR STEEL) IN ANY COMBINATION | L.F. | 5 |
| JB 603T.6 | INSTALL 12 EACH 4" OR 1-1/4" QUAD CONDUITS (PVC OR STEEL) IN ANY COMBINATION | L.E. | \$ 91 |
| JB 603T.7 | INSTALL 15 EACH 4" OR 1-1/4" QUAD CONDUITS (PVC OR STEEL) IN ANY COMBINATION | L.F. | \$ 113 |
| JB 603T.8 | INSTALL 24 EACH 4" OR 1-1/4" QUAD CONDUITS (PVC OR STEEL) IN ANY COMBINATION | L.F. | \$ 182 |
| JB.603T.9 | INSTALL 30 EACH 4" OR 1-1/4" QUAD CONDUITS (PVC OR STEEL) IN ANY COMBINATION | L.F. | \$ 212 |
| JB 636 EA | ADJUSTMENT OF UTILITY HARDWARE (UNDER 7" WIDTH) | EACH | \$ 212 |
| JB 636 EB | ADJUSTMENT OF UTILITY HARDWARE (7" TO UNDER 14" WIDTH) | EACH | \$ 356 |
| JB 636 EC | ADJUSTMENT OF UTILITY HARDWARE (14" TO UNDER 30" WIDTH) | ЕАСН | \$ 905 |
| JB 636 ED | ADJUSTMENT OF UTILITY HARDWARE (30" TO UNDER 34" WIDTH) | EACH | \$ 950 |

| Item No. | ltem Description | | P. | |
|-----------|---|--------|----------|-------|
| JB 636 EE | ADJUSTMENT OF UTILITY HARDWARE (34" TO UNDER 41" WIDTH) | EACH | \$ 1,0 | 1,086 |
| JB 636 EG | ADJUSTMENT OF UTILITY HARDWARE (41" TO UNDER 75" WIDTH) | EACH | \$ 1,2 | 1,222 |
| JB 636 EH | ADJUSTMENT OF UTILITY HARDWARE (75" TO UNDER 125" WIDTH) | ЕАСН | 5. 1,3 | 1,371 |
| JB 636 EI | ADJUSTMENT OF UTILITY HARDWARE (125" TO UNDER 170" WIDTH) | EACH | \$,1,5 | 1,512 |
| JB 636 MA | ADJUSTMENT OF UTILITY HARDWARE 7" to 30" MILLING / RESURFACING | EACH | \$ | 129 |
| JB 636 MB | MODIFICATION OF WORK METHODS TO ACCOMMODATE UTILITY HARDWARE (7" TO UNDER 14" WIDTH) | EACH | 9 | 156 |
| JB 636 MC | MODIFICATION OF WORK METHODS TO ACCOMMODATE UTILITY HARDWARE (14" TO UNDER 30" WIDTH) | EACH | \$ | 13 |
| JB 636 MD | MODIFICATION OF WORK METHODS TO ACCOMMODATE UTILITY HARDWARE (30" TO UNDER 34" WIDTH) | EACH | G | 183 |
| JB 636 ME | MODIFICATION OF WORK METHODS TO ACCOMMODATE UTILITY HARDWARE (34" TO UNDER 41" WIDTH) | EACH | 2 | 206 |
| JB 636 MG | MODIFICATION OF WORK METHODS TO ACCOMMODATE UTILITY HARDWARE (41" TO UNDER 75" WIDTH) | EACH | | 233 |
| JB 636 MH | MODIFICATION OF WORK METHODS TO ACCOMMODATE UTILITY HARDWARE (75" TO UNDER 125" WIDTH) | EACH | \$ | 265 |
| JB 636 MI | MODIFICATION OF WORK METHODS TO ACCOMMODATE UTILITY HARDWARE (125" TO UNDER 170" WIDTH) | EACH | 2 | 299 |
| JB 636 R | REPAIR TO UTILITY STRUCTURES | , Y.S. | \$ | 267 |
| JB 636 SA | CONCRETE COLLAR AROUND STEAM CASTINGS | S.F. | S | 15 |
| JB 636 SB | ADJUSTMENT TO UTILITY STEAM CASTINGS (UNDER AND INCLUDING 8" WIDTH) | EACH | \$ | 243 |
| JB 636 SC | ADJUSTMENT OF UTILITY STEAM CASTINGS (ABOVE 8" TO 34" WIDTH) | EACH | 2 \$ | 718 |
| JB 638 N | INSTALLATION OF FIELD CONSTRUCTED UTILITIES STRUCTURES. | C.Y. | \$ 1,2 | 1,256 |
| JB 638 NT | INSTALLATION OF FIELD CONSTRUCTED TELEPHONE/COMMUNICATIONS UTILITY STRUCTURE | c.Y. | 3,5 | 3,539 |
| JB 638 R | BREAK OUT AND REMOVE UTILITY STRUCTURE | C,Y, | \$ | 989 |

1 of 11

| Item No. | Item Description | H | |
|-----------|--|----------|---------------|
| JB 638 RT | BREAK OUT AND REMOVE TELEPHONE/COMMUNICATIONSUTILITY STRUCTURE CONTAINING ACTIVE CABLES | Ç;Y, | \$ 6,991 |
| JB 700 | SPECIAL MODIFICATION OF WORK METHODS TO ACCOMMODATE/PROTECT UNDERGROUND FACILITIES WITH LIMITED COVER | C.Y. | \$6 \$ |
| JB 710.1 | REMOVAL OF ABANDONED UTILITY STEEL/GAST IRON/ PLASTIC PIPES, UP TO AND INCLUDING
12" DIAMETER PIPE | ij | 3
16 |
| JB 710.2 | REMOVAL OF ABANDONED UTILITY STEEL/CAST IRON/ PLASTIC PIPES, OVER 12" AND UP TO AND INCLUDING 20" DIAMETER PIPE | LF. | \$ 18 |
| JB 740.3 | REMOVAL OF ABANDONED UTILITY STEEL/CAST IRON PIPE, STRUCTURE OPENINGS GREATER THAN 20" | uj
J | \$ 45 |
| JB 711 | USE SHEETING LINE AS FORM | LE | 2 \$ |
| JB 781 | REMOVABLE CURB SIDEWALK PANEL FOR ACCESS TO UTILITY STRUCTURE OPENINGS | EACH | \$ 1,609 |
| JB 798 | MODIFICATION OF NON-CONCRETE YOKE TROLLEY STRUCTURES REMOVAL WHEN CROSSING UTILITY FACILITIES | LE. | 331 |
| JB 799 | MODIFICATION OF NON-CONCRETE YOKE TROLLEY STRUCTURES REMOVAL PARALLEL TO UTILITY FACILITIES | j. | \$ 105 |
| JB 800 | MODIFICATION OF CONCRETE YOKE TROLLEY STRUCTURE REMOVAL WHEN CROSSING UTILITY FACILITIES | L.F. | \$ 248 |
| JB 801 | MODIFICATION OF CONCRETE YOKE TROLLEY STRUCTURE REMOVAL PARALLEL TO UTILITY FACILITIES | j. | \$ 126 |
| JB 802A | SPECIAL CARE EXCAVATION AND RESTORATION FOR SIDEWALK WORK | S.F. | \$ |
| JB 802B | SPECIAL CARE EXCAVATION AND RESOTRATION FOR CURB WORK | L.F. | 12 |
| JB 803.1 | LINE CUT BY PNEUMATIC TOOLS IN LIEU OF SAW CUT ASSOCIATED WITH RDWY REMOVAL (LINE CUT ASPHALT) | | \$ 41 |
| JB 803.2 | LINE CUT BY PNEUMATIC TOOLS IN LIEU OF SAW CUT ASSOCIATED WITH ROADWAY REMOVAL OPERATIONS (LINE CUT ANY COMBINATION OF ASPHALT AND CONCRETE ROADWAY) | 1 | \$ |
| JB 803.3 | LINE CUT BY PNEUMATIC TOOLS IN LIEU OF SAW CUT ASSOCIATED WITH ASPHALT, CONCRETE AND BELGIAN BLOCK ROADWAY REMOVAL OPERATIONS | L.F. | \$ 31 |

END OF JB-PAGES SECTION B (NO FURTHER TEXT ON THIS PAGE)

SECTION C. JOINT BID SPECIAL SPECIFICATIONS

SPECIALTY ITEMS AND SPECIFICATIONS

The specialty items and specifications listed below are special specifications which are provided within Section C of the Joint Bid Package that are not found within in the "JOINT-BIDDING SPECIFICATIONS AND SKETCHES FOR MANHATTAN", (Issued on August 1. 2005) and the "NYCDDC Joint Bid Utility Price List", (Updated on 10-25-2022)

Con Edison:

| Specification No. | Description | Units | Quantity |
|-------------------|--|-------|----------|
| 51.42S1SO | INCREMENTAL COST OF STANDARD CATCH BASIN TYPE 3 WITH CURB PIECE IN LIEU OF STANDARD CATCH BASIN TYPE 1 | EA | 2 |

Con Edison-Modified Spec.

| JB 802 | SPECIAL MODIFICATION OF WORK FOR INSTALLATION OF NEW CURBS AND SIDEWALKS | |
|---------|---|--|
| JB 636M | MODIFICATION of WORK METHODS to ACCOMMODATE UTILITY HARDWARE DURING PAVEMENT MILLING AND RESURFACING OPERATIONS | |

JB 636M – MODIFICATION OF WORK METHODS TO ACCOMMODATE UTILITY HARDWAREDURING PAVEMENT MILLING AND RESURFACING OPERATIONS

A. Description

Under this section, the Contractor shall provide all labor, materials, equipment, insurance, and incidentals required to maintain, protect, and accommodate the integrity of utility hardware during pavement milling and resurfacing operations. Hardware includes castings, frames, and covers on utility structures, valve box cover castings, concrete collars around steam castings, and all other hardware protecting utility facilities.

B. Materials - N/A

C. Method of Construction

Removal of existing pavement around utility hardware shall be performed by the Contractor with extreme caution by utilizing appropriate methods of operation, by employing specialized construction equipment, and by special operations and sequencing.

The Contractor shall not mill existing pavement within 12" of the perimeter of utility hardware. Removal of pavement within 12" of the perimeter of utility hardware shall be by cutting with pavement breakers or other methods as proposed by the Contractor. All methods shall be presented to the facility operator by the Contractor prior to the start of construction and shall be approved by the facility operator.

During removal of existing pavement and for the duration of project, the Contractor shall protect utility hardware from damage by the Contractor's operations and traffic. Contractor shall also provide all necessary protection to pedestrians to prevent injury to pedestrians when crossing utility hardware during the project. Utility street hardware damaged by the Contractor or others during the project shall be replaced by the Contractor at Contractor's expense.

The Contractor shall not place any paving materials over utility hardware during the project and shall maintain free and unobstructed access to all structures at all times. The Contractor shall maintain all covers free of debris and protect the covers, if necessary, from residue that results from the paving operation.

D. Method of Measurement

The quantity to be measured for payment shall be the number of utility hardware units (EA.) in each size group actually adjusted as specified under each item. The size of each utility hardware unit, measured in width, shall be defined as either, the diameter of the exposed edge of the casting, the exposed edge of elliptical castings measured along the major axis or the exposed edge of the longest side of rectangular frames as indicated in sketch JB 636E.

- JB 636 MA Modification of Work Methods to Accommodate Utility Hardware (Under 7" Width)
- JB 636 MB Modification of Work Methods to Accommodate Utility Hardware (7" to under 14" Width)
- JB 636 MC Modification of Work Methods to Accommodate Utility Hardware (14" to under 30" Width)

- JB 636 MD Modification of Work Methods to Accommodate Utility Hardware (30" to under 34" Width)
- JB 636 ME Modification of Work Methods to Accommodate Utility Hardware (34" to under 41" Width)
- JB 636 MG Modification of Work Methods to Accommodate Utility Hardware (41" to under 75" Width)
- JB 636 MH Modification of Work Methods to Accommodate Utility Hardware (75" to under 125" Width)
- JB 636 MI Modification of Work Methods to Accommodate Utility Hardware (125" to under 170" Width)
- JB 636 SMB Modification of Work Methods to Accommodate Utility Steam Hardware (Under and including 8" Width)
- JB 636 SMC Modification of Work Methods to Accommodate Utility Steam Hardware (Above 8" to 34" Width)

E. Price to Cover

The price to modify work methods to accommodate Utility Hardware during pavement milling and resurfacing operations shall include the cost of all incremental labor, materials, time. equipment, insurance and incidentals required for removal and disposal of existing pavement, installation and compaction of base and wearing course materials, installation and compaction and removal of temporary asphalt concrete mixture, tack coating; in accordance with the plans, the specifications and the directions of the facility operator. The price to cover shall further include the cost of maintaining, protecting, and accommodating the integrity of utility street hardware during the project and during the performance of milling and resurfacing and the incremental additional work and effort made necessary to protect pedestrians from injury when crossing utility hardware during the project. The price to cover shall further include additional areas of modification of work methods beyond 12" of the perimeter of the utility street hardware due to the milling equipment and the location of other utility hardware, city street hardware. utility poles, street lights, traffic signals, curbs, sidewalks, medians, guide rails, pavement stops, cobblestones, and pavers. The price to cover for Items JB 636 SMB and JB 636 SMC shall also include modification of work methods due to existing concrete collars surrounding these castings.

Payment for all work herein specified shall be made on a one-time basis only; no payment for work herein specified shall be made for the same area more than one time. Adjustment to utility hardware shall be paid for under the appropriate JB 636E item.

F. References

- 1. Sketch JB 636E
- 2. JB Item 636E

JB 802 - SPECIAL MODIFICATION OF WORK FOR INSTALLATION OF NEW CURBS AND SIDEWALKS

A. Description

Under this Section, the Contractor shall be required to modify work methods of installing new curb and sidewalk in order to maintain, protect and accommodate the integrity of private Utility Facilities located within a zone of protection immediately beneath existing sidewalk and curb designated to be replaced under other Contract items. The zone of protection shall define an area of curb and sidewalk where: work is within the vicinity of private Utility Facilities as shown on the Special Care Excavation Plan or where utilities are encountered during construction that are within 18 inches of either face of curb and/or 12 inches of the base material of proposed curb and/or sidewalk.

B. Materials - N/A

C. Method of Operation/Construction

Once clearances have been verified by available records to the satisfaction of the facility operator, the Contractor shall exercise extreme caution to install new curb and sidewalks within zoned areas of protection. Exercising extreme caution shall mean utilizing appropriate methods of operation/construction, special operations and sequencing, and by employing hand labor, using hand held tools only, under the personal direction of the appropriate facility operator. The work shall incorporate, but not be limited by, the following restrictions:

1. Removal of Existing Curb and Sidewalk

Removal of existing curb and sidewalk material shall be performed by saw cutting the curb and sidewalk, for a depth of not less than 2", to assist the Contractor in breaking up the concrete curb and sidewalk for removal by hand. Curb and sidewalk removal shall be done with hand labor, using hand held tools only while working from adjacent undisturbed sidewalk and/or pavement. Furthermore, it shall be understood to mean that digging and/or excavating directly with power-mechanized earth moving equipment will not be permitted. Power mechanized earth moving equipment may only be used as a depository of material removed from the excavation by hand as described above. All equipment, methods, and maintenance and protection provisions shall require full authorization by the facility operator.

2. Preparation and Installation of New Curb and Temporary and New Sidewalk

Backfilling, filling, grading of sub base, and installation of new curb and both temporary and new sidewalk, as required under other Contract Items, shall be performed utilizing materials, equipment and methods of construction that will insure the integrity of the private utility facilities and at the same time meet all requirements for this work as specified in other sections of this contract.

3. Compaction

The Contractor shall compact all sub-grade and new sub-base materials by utilizing native and/or blended fill material, equipment and methods of construction that will ensure integrity of private Utility Facilities and at the same time meet all requirements for compaction as specified in Section 4.11 of the Standard Highway Specifications.

4. Powered Excavating Equipment Limitations

The Contractor shall not employ powered or mechanical excavating equipment within the zone of protection. Powered or mechanical excavating equipment may only be used as a depository for material removed from the excavation by hand as described above.

The Contractor shall not be permitted to store, stand and/or travel equipment/vehicles on specified unpaved zoned protection areas.

D. Method of Measurement

1. JB 802A

The quantity of "Special Care Excavation and Restoration for Sidewalk Work" to be measured for payment shall be the number of square feet (S.F.) of new sidewalk actually installed under other contract items within the zone of protection areas requested by the facility operator. For payment purposes, the horizontal limits for a zone of protection area shall be defined as the area designated on the plans or an area equal to the length of the designated facility multiplied by its width plus 18 inches on each side. Where overlapping of zones occur due to multiple facilities, the area will be modified to one zone measured from the outside limits. Where the 18-inch area falls beyond the curb line the outside boundary shall be the curb line.

2. JB 802B

The quantity of "Special Care Excavation and Restoration for Curb Work" to be measured for payment shall be equal to the number of linear feet (L.F.) of new curb actually installed under other contract items within the zone of protection areas requested by the facility operator.

E. Price to Cover

1. JB 802A

The contract price per square foot for "Special Care Excavation and Restoration for Sidewalk Work" shall be the incremental cost difference of all labor, materials, equipment, insurance and incidentals required for excavation and disposal of pavement, base and all other material to new sub-grade within and adjacent to zone of protection areas; saw cutting, grading, preparation of sub-grades, backfilling and compaction within zone of protection areas; all in accordance with the plans, the specifications and the directions of the facility operator. The price shall further include the cost of maintaining, protecting and accommodating the integrity of private Utility Facilities during the performance of sidewalk reconstruction (under other Contract Items) within zone of protection areas designated on the plans or as directed by the facility operator.

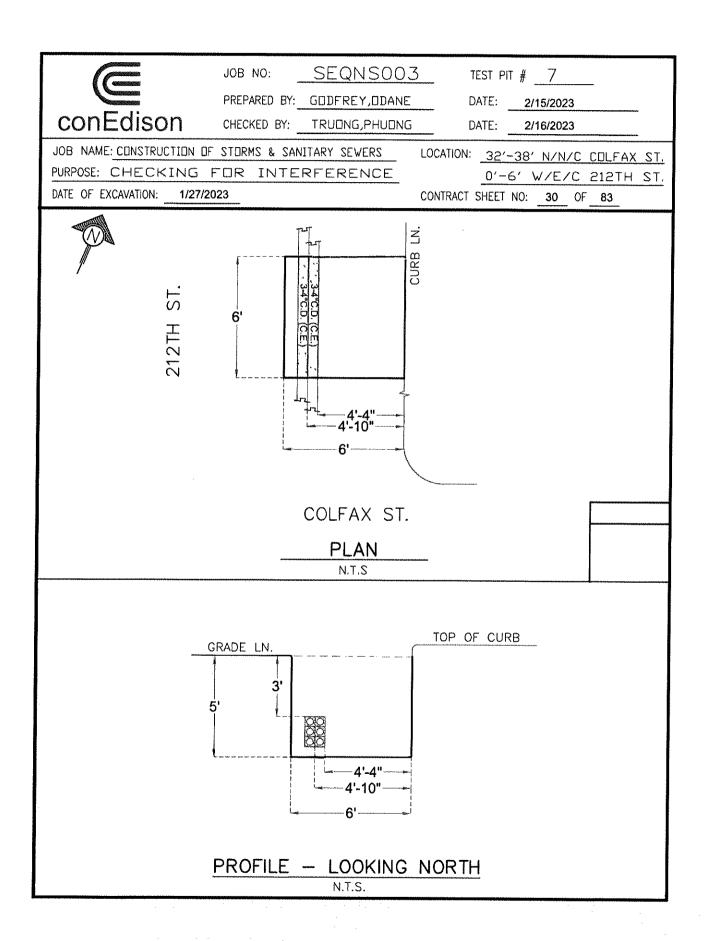
2. JB 802B

The contract price per linear foot for "Special Care Excavation and Restoration for Curb Work" shall be the incremental cost difference of all labor, materials, equipment, insurance and incidentals required to install new curbs and temporary restoration material under other Contract items, within and adjacent to zone of protection areas; all in accordance with the plans, the specifications and the directions of the facility operator. The price shall further include the cost of maintaining, protecting, and accommodating the integrity of private Utility Facilities during the performance of curb reconstruction (under other Contract Items) within zone of protection areas designated on the plans or as directed by the facility operator.

Payment for all work specified herein shall be made on a one-time basis only; no payment will be made for the same area of sidewalk or length of curb more than one time. When the installation of curb and sidewalk are performed as separate operations on the same location, payment shall be made separately for each operation. In addition, work under these items shall not be paid in combination with other utility items.

F. References

1. Section 4.11 Standard Highway Specification

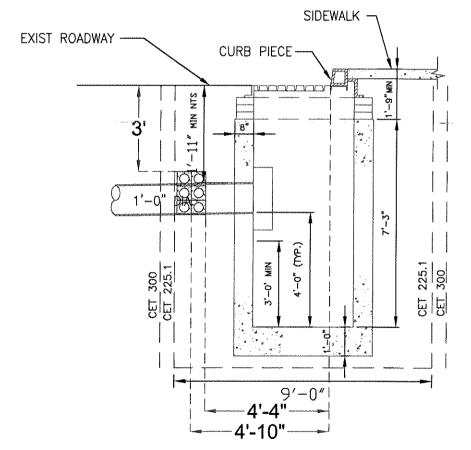




TYPE 1 CATCH BASIN

REQD. FOR CONTRACT NO. SEQNS003 LOCATION 32'-38' N/N/C COLFAX ST. & 0'-6' W/E/C 212TH ST.

TEST PIT NO. 7



PROFILE - LOOKING NORTH

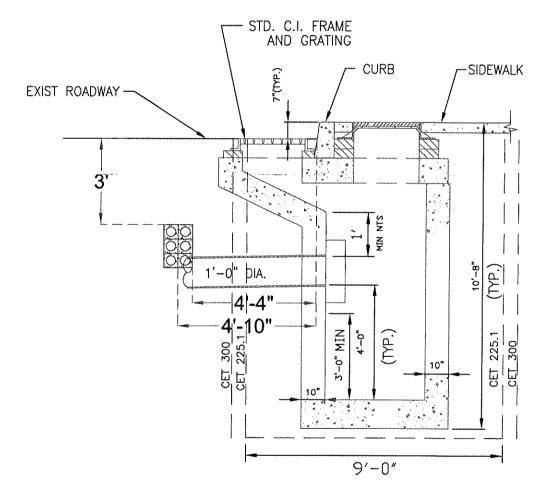


TYPE 3 CATCH BASIN

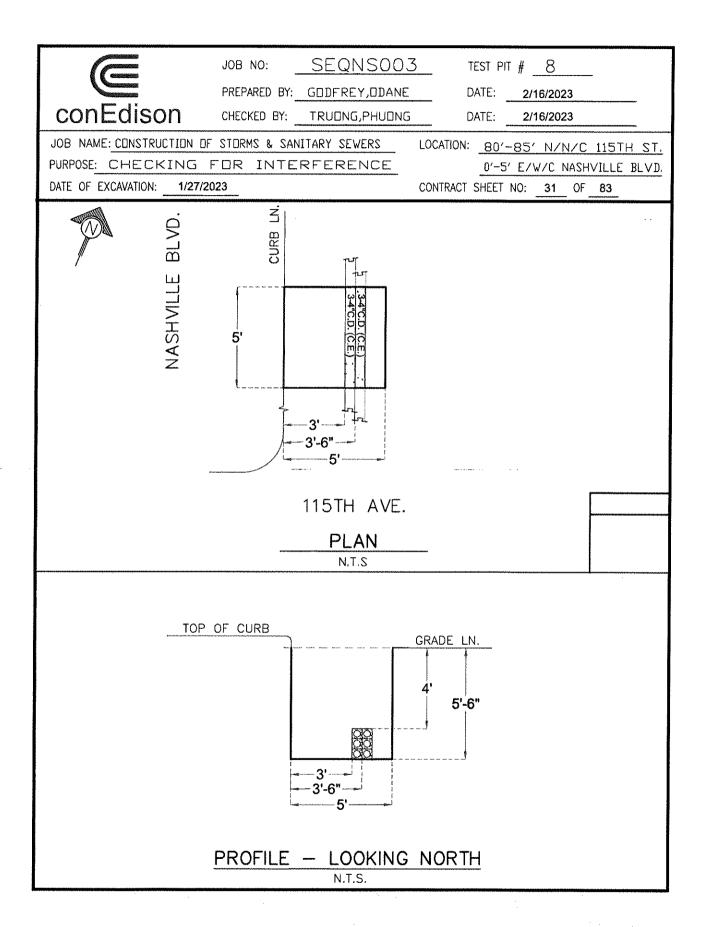
REQD. FOR CONTRACT NO. SEQNS003

LOCATION 32'-38' N/N/C COLFAX ST. & 0'-6' W/E/C 212TH ST.

TEST PIT NO. 7



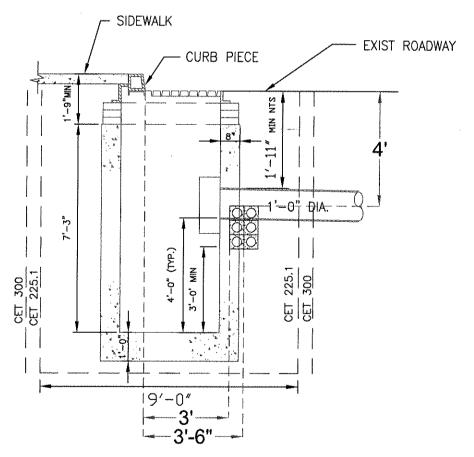
PROFILE - LOOKING NORTH





TYPE 1 CATCH BASIN

REQD. FOR CONTRACT NO. <u>SEQNS003</u>
LOCATION <u>80'-85' N/N/C 115TH ST & 0'-5' E/W/C NASHVILLE BLVD</u>
TEST PIT NO. <u>8</u>



PROFILE - LOOKING NORTH

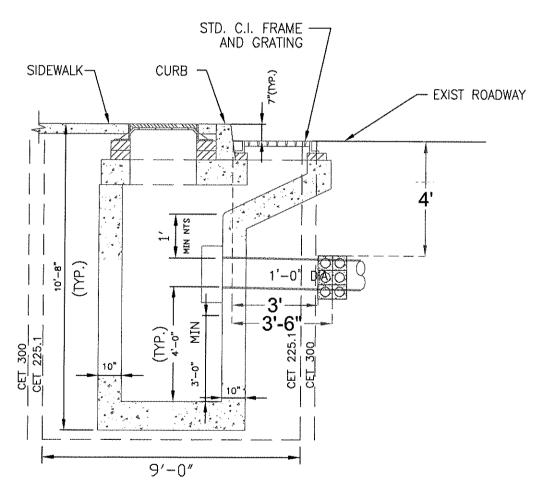


TYPE 3 CATCH BASIN

REQD. FOR CONTRACT NO. SEQNS003

LOCATION 80'-85' N/N/C 115TH ST & 0'-5' E/W/C NASHVILLE BLVD.

TEST PIT NO. 8



PROFILE - LOOKING NORTH



Guideline Document for Public Improvement

CONST-029 Revision Number 4

Purpose:

To update the Public Improvement Contractor Guideline document

for safe entry into Sub-Surface Structures and moving energized

underground cables.

Revision Date:

7-30-2020

Next Revision Due

7-30-2022

Date:

Supersedes Date:

6-30-2018

Revision Cycle

Period:

Once every 2 years

| TYPE | NAME | DATE | |
|-----------|---|-----------|--|
| EH&S | Glenn D. Newell | 7/30/2020 | |
| Technical | Joseph Bedell, Joseph Bedell Jr.
John Stefandi & Marion Kalloo | 7/30/2020 | |
| Legal | Inna Rozenberg | 7/30/2020 | |

Summary of Changes:

- 1. Updated Reference Section to Include OSHA 1926 Subpart V
- Removed Section on Moving Energized U.G. Cables Located Inside Sub-Surface Structures. (Previously Section 4.0 in Revision 3)
- 3. Updated/Revised Sections 1.4, 2.1, 2.2.2, 3.4, 3.6, 3.8, 3.9, 4.5.5, 4.7 & 4.7.1
- 4. Added New Section 4.5.4 HDPE Conduit
- 5. Added New Chapter 5.0 Breaking Out a Point of Entry (POE)

Training Requirements

- N/A

DOJT/Course #, etc. Associated with this Operating Document:

None

Subject Matter Expert:

Marion Kalloo

Approved Date:

7/30/2020 M. Kallas

Approver Name:

Theresa Kong

Approved Date:

7/30/2020

Page 1 of 1

CONST-029

Revision Date: 7-30-2020

Paper copies of Operating Documents are uncontrolled and therefore may be outdated. Verify current version prior to use.

Consolidated Edison Company of New York, Inc.

Guideline

For

Safe Entry into Sub-Surface Structures (Electrical Enclosed Space),

Moving Energized Underground Cables

Removal of Conduit from Cables, and

Breaking Point of Entry (POE's) Into Sub-Surface Structures

Performed by

Municipal Contractors

TABLE OF CONTENTS:

1.0 - Definitions

- 1.1 Competent Person
- 1.2 Attendant
- 1.3 Electrical Enclosed Space
- 1.4 CET Specification
- 1.5 JB Specification
- 1.6 Public Improvement Representative
- 1.7 Municipal Contractor
- 1.8 Electrically Competent Qualified Municipal Contractor

2.0 - References

- 2.1 OSHA Sections 1910.269 & 1926 Subpart V
- 2.2 Training
 - 2.2.1 Electrically Competent Qualified Municipal Contractor
 - 2.2.2- Municipal Contractor Employee

3.0 - Safe Entry into Sub-Surface Structures, (Electrical Enclosed Space)

- 3.1 Purpose
- 3.2 Application
- 3.3 Guideline
- 3.4 Inspection / Testing
- 3.5 Job Briefing
- 3.6 Attendants
- 3.7 Hazardous Atmosphere
- 3.8 Personal Protective Equipment
- 3.9 Con Edison's Personal Protective Equipment Guideline
- 3.10 Access

4.0 - Removal of Conduit from Cables and Moving Energized Underground Cables Located Outside of Subsurface Structures

- 4.1 Purpose
- 4.2 Application
- 4.3 Guideline
- 4.4 Job Briefing
- 4.5 Removal of Conduit from Cables
 - 4.5.1 Pre-cast Concrete Conduit
 - 4.5.2 Concrete Encased Conduit
 - 4.5.3 Wooden Conduit
 - 4.5.4 HDPE Conduit
 - 4.5.5 Metal Conduit
- 4.6 Visual Inspection
- 4.7 Cable Moving Operations
- 4.7.1 Personal Protective Equipment

5.0 - Breaking Out a Point of Entry (POE's) in an Electrical Enclose Space

- 5.1 Activities Prior to creating POE's
- 5.2 Creation of POE Operations

1.0 Definitions

- 1.1 Competent Person- As a general rule, a Competent Person is an individual who, by way of training and/or experience, is knowledgeable of OSHA and other applicable standards, is capable of identifying workplace hazards relating to the specific operation, and is designated by the employer with the authority to take all appropriate actions necessary to comply with all applicable standards and properly address hazards. Some OSHA standards add additional specific requirements that must be met by the Competent Person.
- **1.2** Attendant An authorized individual who is stationed outside a sub-surface structure or an Electrical Enclosed Space to monitor the authorized entrants and to perform duties assigned including providing assistance to individual inside the sub-surface structure or Electrical Enclosed Space.
- 1.3 Electrical Enclosed Space OSHA defines an Electrical Enclosed Space as a working space, such as a manhole, vault, tunnel, service box, or shaft, used for the operation and maintenance of electric power generation, transmission, and distribution lines and equipment. An Electrical Enclosed Space has a limited means of egress or entry, and is designed for periodic entry under normal operating conditions. Under normal conditions, an Electrical Enclosed Space does not contain a hazardous atmosphere, but may contain a hazardous atmosphere under abnormal conditions.
- **1.4 CET Specification** CET Specification defining private utility work within Municipal Construction Contracts.
- **1.5 JB Specification** Joint Bid specification defining private utility work within a NYC DDC Capital contract.
- **1.6** Public Improvement Representative Con Edison employee, (Inspector, Construction Representative, Chief Construction Inspector, Project Specialist, or Manager) assigned to the Public Improvement section.
- **1.7 Municipal Contractor** Construction municipal contractor performing work for Municipal, State or other Public Agencies or Authorities.
- 1.8 Electrically Competent Qualified Municipal Contractor - is a Municipal Contractor employee designated and documented by the Municipal Contractor employer, in writing, as the electrically competent and qualified person who, by way of training and/or experience has the skills and techniques necessary to distinguish exposed live parts from other parts of electrical equipment, can identify non-insulated conductors from insulated conductors and/or cables and has the knowledge of the precautionary techniques, personal protective equipment, insulating and shielding materials, and insulated tools that are required for working on or near exposed energized electrical equipment. The Electrically Competent Qualified Municipal Contractor employee is capable of identifying varying workplace electrical hazards relating to the specific operation and has the authority to take appropriate actions, as required. In order to meet the task specific qualifications of this guideline, the Electrically Competent Qualified Municipal Contractor employee must be familiar with this document and be able to demonstrate adherence.

2.0 References

- 2.1 OSHA Section 1910.269 Electric Power Generation, Transmission & Distribution & 1926 Subpart V –Electric Power Transmission and Distribution
- 2.2 Training- The OSHA Office of Training and Education (OTE) develops, directs, oversees, manages and ensures implementation of OSHA's national training and education policies and programs in support of OSHA's strategic goals with the objective of reducing occupational hazards through direct intervention, promoting a safety and health culture through compliance assistance, cooperative programs and strong leadership and maximizing OSHA effectiveness and efficiency by strengthening capabilities and infrastructure.

All Municipal Contractor employees shall be trained in and familiar with the safety-related work practices, safety procedures, and other safety requirements in section 1910.269(a)(2) and 1926 Subpart V that pertains to the Municipal Contractor employees' respective job assignments. Municipal Contractor employees' shall also be trained in and familiar with any other safety practices, including emergency procedures, such as manhole rescue, that are not specifically addressed by this referenced section but that is related to their work and is necessary for their safety.

Con Edison manhole inspection and underground awareness training can be scheduled through the Con Edison TLC upon request of the municipal contractor. OSHA 10 certification cards and CPR / First Aid training are prerequisites.

- **2.2.1** Electrically Competent Qualified municipal contractors shall also be trained and competent in:
 - a- The skills and techniques necessary to distinguish exposed live parts from other parts of electrical equipment
 - b- The skills and techniques necessary to determine exposed live parts from other parts, (determination of non-insulated conductors from insulated conductors / cables).
 - c- The knowledge of the precautionary techniques, personal protective equipment, insulating and shielding materials, and insulated tools that are required for working on or near exposed energized parts of electrical equipment. Generally, the Municipal Contractor will not be required to work on or near exposed/non-insulated energized parts of electrical equipment or cables. In the event special conditions exist requiring working near exposed/non insulated energized parts of electrical equipment or cables, the Municipal Contractor shall cease working and immediately contact the authorized Con Edison Inspector so that a further assessment of the condition can be evaluated, and appropriate guidance provided.
 - d- The Electrically Competent Qualified Municipal Contractor employee shall determine, through regular supervision and through inspections conducted on at least an annual basis that each Municipal Contractor employee is complying with the safety-related work practices outlined in this guidance document.

- 2.2.2 A Municipal Contractor employee shall receive additional training (or retraining) by the Electrically Competent Municipal Contractor under any of the following conditions:
 - a- If the Electrically Competent Qualified Municipal Contractor employee indicates that the Municipal Contractor employee is not complying with safety-related work practices
 - b- If new technology, new types of equipment, or changes in procedures necessitate the use of safety-related work practices that are different from those which the Municipal Contractor employee would normally use
 - c- If the Municipal Contractor employee must employ other safety-related work practices that are not normally used or that require modification from those stated in this guidance document

Note: OSHA requires retraining before commencing with a task that has not been performed within one year.

The required training shall be of the classroom and/or on-the-job type. The training shall establish Municipal Contractor proficiency in the work practices required and shall introduce the procedures necessary for compliance. The Electrically Competent Qualified Municipal Contractor shall certify that each Municipal Contractor employee has received the training required and retains records of this training to be supplied upon request by Con Edison.

3.0 Safe Entry into Sub-Surface Structures, (Electrical Enclosed Space)

- **3.1 Purpose:** To establish a guideline that shall be employed for safe entry into Con Edison sub-surface structures by Municipal Contractors.
- 3.2 Application: Municipal Contractor personnel
- **Guideline:** This guideline provides the requirements for practices that shall be employed for safe entry into Con Edison sub-surface structures. Municipal Contractor personnel requiring entry into Con Edison sub-surface structures shall adhere to this guideline.

3.4 Inspection/Testing

Prior to entry into a Con Edison sub-surface structure, properly trained and qualified Con Edison electrical personnel must conduct an inspection. The assessment will determine if the condition of the electrical facilities contained therein is sufficient to allow need based unrestricted access. Con Edison electrical personnel shall validate that the Con Edison sub-surface structure inspected is approved for need based unrestricted access. The Con Edison Inspector shall communicate and document to an Electrically Competent Municipal Contractor personnel any safety precautions to be taken and that the subsurface structure is safe for entry. Any condition deemed to be un-safe through this formal inspection process would preclude granting access.

An inspection must take place daily prior to Municipal Contractor entry. Once the cover is placed on the electric subsurface structure another inspection must occur prior to Municipal Contractor entry. Inspections include but are not limited to:

- 1) Testing for stray voltage by a qualified Con Edison employee or qualified Municipal Contractor employee.
- 2) Completion of atmospheric testing.
- 3) Determination that it is safe to enter the space.
- 4) A visual inspection for any abnormalities previously defined.
- 5) Communication of inspection results and hazards to the Con Edison inspectors and the municipal contractor supervisor.

3.5 Job Briefing

The Electrically Competent Qualified Municipal Contractor in charge shall conduct a job briefing with the municipal contractor's employees involved before they start the job. The briefing shall cover: the hazards associated with the job; work procedures involved; special precautions; and personal protective equipment requirements. The Electrically Competent Qualified Municipal Contractor shall instruct that all cables are to be treated as energized. Additional briefings shall be held if significant changes, which might affect the safety of the municipal contractor's employees, occur during the course of the work. The Electrically Competent Qualified Municipal Contractor shall document completion of the job briefing. A copy of the documented job briefing should be available upon request by Con Edison.

3.6 Attendants

While work is performed in a Con Edison sub-surface structure, a Municipal Contractor Attendant shall be available in the immediate vicinity to render emergency assistance. Sub-surface structure Attendants shall comply with applicable OSHA requirements.

3.7 Hazardous Atmosphere

Municipal Contractor personnel shall perform a hazardous atmosphere test before entry into any Con Edison sub-surface structure and perform continuous air monitoring in compliance with applicable OSHA requirements. Any atmospheric reading deemed to be un-safe would prohibit access to the structure. The Municipal Contractor shall immediately notify the authorized Con Edison Inspector.

3.8 Personal Protective Equipment

Municipal Contractor personnel requiring entry into Con Edison sub-surface structures shall refer to and comply with applicable OSHA requirements regarding the use of Personal Protective Equipment when performing this work. In addition, Con Edison is requiring that Municipal Contractor personnel assigned to work inside Con Edison sub-surface structures shall at all times wear Flame Resistant (FR) Clothing with a rating of 8 cal/cm^2 or HR2, a retrieval harness and that a retrieval device be on location. In addition, an atmospheric tester

must be in use continuously anytime a structure is occupied. See section 3.9 for Matrix on Con Edison's Personal Protective Equipment Guideline.

3.9 Con Edison Personal Protective Equipment Guideline

| | Task | Class 0 | FR | FR | Blast | Face | Safety |
|----|---|---------|----------|------|---|--------|---------|
| | | Gloves | Clothing | Hood | Goggles | Shield | Glasses |
| 1 | Pavement breaking | N | N | | | | Υ |
| 2 | Breaking out concrete encased duct | Y | Y | | | | Y |
| 3 | Moving energized primary cables that are located outside a structure while in proximity to joints | Y | Y | Y | Y | | |
| 4 | Moving primary cables outside a structure (no joints involved) | Y | Y | | | | Y |
| 5 | Moving energized secondary cables | Y | Y | | | | Y |
| 6 | Hand excavate to locate precast ducts | N | N | | | | Y |
| 7 | Hand excavate to locate direct buried cables | Υ | Y | | | | Y |
| 8 | Removing cable from conduit | Y | Y | | | | Y |
| 9 | Breaking structure for POE from outside/inside | Y | Y | | | Υ | Y |
| 10 | Breaking sub-structure walls | Y | Y | | | | Y |
| 11 | Pulling rope within structure with energized cable | Y | Y | | | | Y |
| 12 | Pulling rope in enclosed spaces | Y | Y | | | | Y |
| 13 | Building a bench or platform within a subsurface structure to support or protect cables. | Y | Y | | | | Υ |
| 14 | Breaking out unknown precast electric duct | Y | Y | | | | Υ |
| 15 | Using digging bar over electric facility | Υ | Ν | | | | Υ |
| 16 | Using digging bar over direct buried cables | Y | Y | | | | Y |
| 17 | Using Pneumatic clay digger in vicinity of electric facility | Y | Y | | | | Y |
| 18 | Installing forms for field-constructed sub-
surface structures from inside the designed
footprint when connected cables are present | Y | Y | | | | Y |
| 19 | Installing forms for field-constructed subsurface structures from outside the designed footprint when connected cables are present | N | N | | | | Y |
| 20 | Installing forms for field-constructed subsurface structure prior to first energization of new cables | N | N | | | | Y |
| 21 | Saw cutting operation | Y | N | | | | Y |
| 22 | Hand excavate to locate cable fault | Y | Υ | | *************************************** | | Y |
| 23 | Hand excavating to find service dead leg | Y | Υ | | | | Y |
| 24 | Removing underground silo | Y | Υ | | | | Y |
| 25 | Regrade | Y | N | | | | Y |
| 26 | Build/remove shunt box w/ energized cable inside | Y | Y | | | | Y |

3.10 Access

Municipal Contractor personnel shall not climb into or out of Con Edison subsurface structures by stepping on cables or hangers.

4.0 Removal of Conduit from Cables and Moving Energized Underground Cables Located Outside of Subsurface Structures

- **4.1 Purpose:** Establish a guideline that shall be employed by Electrically Competent Qualified Municipal Contractor personnel, meeting OSHA training requirements, when removing conduit from cables and moving Con Edison energized underground cables located outside structures.
- 4.2 Application: Municipal Contractor personnel
- 4.3 Guideline: This guideline details the requirements for practices that shall be employed when moving Con Edison energized underground cables located outside of Con Edison structures. Movement of energized cables on the Con Edison system shall be performed in accordance with the following directions. Only Electrically Competent Qualified Municipal Contractor personnel who been trained and meet necessary OSHA requirements for moving energized underground cables and in accordance with the following directions shall perform movement of energized cables on the Con Edison system.

4.4 Job Briefing

The Electrically Competent Qualified Municipal Contractor in charge shall conduct a job briefing with the Municipal Contractor's employees involved before they start the job. The briefing shall cover: the hazards associated with the job; work procedures involved; special precautions; and personal protective equipment requirements. The Electrically Competent Qualified Municipal Contractor shall instruct that all cables are to be treated as energized. Additional briefings shall be held if significant changes, which might affect the safety of the Municipal Contractor's employees, occur during the course of the work. The Electrically Competent Qualified Municipal Contractor shall document completion of the job briefing.

4.5 Removal of Conduit from Cables

All subsurface electric cable systems and related components shall be considered energized. Caution shall always be employed whenever conduits are opened to expose the interior cable.

4.5.1- Pre-cast Concrete Conduit

- a- The conduit shall be fractured by striking the top end corner of the conduit with a 3 lb. hammer equipped with a non-conductive handle. When fracturing the conduit, all impact/chipping action shall be performed in such a manner so as to be directed across the top of the conduit away from any cable that may be inside of the conduit.
- b- A small piece of the concrete conduit shall be chipped away so that a visual examination of the interior of the conduit can be made to verify the presence of cable. All impact/chipping actions shall be performed in such a manner so as to be directed across the top of the duct, away from the cable.

- c- If cable is present, concrete-chipping operations shall continue until enough material has been removed to permit insertion of a non-conductive protective shield barrier between the conduit and cable or as directed by the authorized Con Edison Inspector based on existing field conditions. Material such as exterior grade plywood or lumber (min. thickness ¾") or suitably reinforced plastic sheet material (min. thickness 0.060" e.g. Norplex Micarta RT504 NEMA Grade G-3) shall be used for this purpose. This shield material shall provide protection for the cable during the remaining conduit removal operations. The remainder of the conduit shall be fractured using the 3 lb. hammer equipped with a non-conductive handle. Care shall be taken so as to avoid any impact upon the cable, either by direct or indirect hammer blows.
- d- During and after conduit removal operations, cable/conduit shall be properly supported as indicated in Section 5.7, below.

4.5.2 - Concrete Encased Conduit

- a- The concrete encased conduit (including but not limited to precast, fiber, tile, clay), shall be fractured by striking the top end corner of the conduit with a 3 lb. hammer equipped with a non-conductive handle. When fracturing the conduit, all impact/chipping action shall be performed in such a manner so as to be directed across the top of the conduit away from any cable that may be inside of the conduit.
- b- For concrete encased conduit, it may be necessary to employ a handheld cold chisel (in conjunction with the 3 lb. hammer) to remove concrete encasement. If a chisel is utilized, all impact/chipping actions shall be performed in such a manner so as to be directed across the top of the duct, away from the cable.
- c- If the concrete encasement is so dense as to render the use of a hammer and handheld chisel non-effective, an 8-pound sledgehammer may be employed. If neither of these devices proves effective, the use of a pneumatic chipping hammer will be permitted. The weight/size of the pneumatic chipping hammer shall not exceed 20 lbs. When utilizing a pneumatic chipping hammer, the device shall be securely positioned and be under close operator control at all times. The tool bit used for these operations shall be chisel shaped with a minimum width of two (2") inches. All impact/chipping actions shall be performed in such a manner so as to be directed across the top of the duct, away from the cable.
- d- A small piece of the concrete conduit shall be chipped away so as to permit verification of the presence of cable inside the conduit.
- e- If cable is present, concrete-chipping operations shall continue until enough material has been removed to permit insertion of a non-conductive protective shield barrier between the conduit and cable or as directed by the authorized Con Edison Inspector

based on existing field conditions. Material such as exterior grade plywood or lumber (min. thickness ¾") or suitably reinforced plastic sheet material (min. thickness 0.060" – e.g. Norplex Micarta RT504 NEMA Grade G-3) shall be used for this purpose. This shield material shall provide protection for the cable during the remaining conduit removal operation.

- f- After installation of the shield material has been completed, continue removal of remaining conduit and encasement, using handheld and power tools.
- g- During and after conduit removal operations, cable/conduit shall be properly supported as indicated in Section 5.7, below.

4.5.3 - Wood Conduit

- a- Wooden conduit shall be split using a handheld cold chisel and a 3 lb. hammer equipped with a non-conductive handle. All impact/chipping action shall be performed in such a manner so as to be directed across the top of the conduit away from the cable.
- b- The chisel shall use to create a small window in the conduit that will permit a visual inspection of the conduit interior for the presence of cable.
- c- If cable is present, wood conduit material shall continue to be removed until enough material has been removed to permit insertion of a non-conductive protective shield barrier between the conduit and cable or as directed by the authorized Con Edison Inspector based on existing field conditions. Material such as exterior grade plywood or lumber (min. thickness ¾") or suitably reinforced plastic sheet material (min. thickness 0.060" e.g. Norplex Micarta RT504 NEMA Grade G-3) shall be used for this purpose. This shield material shall provide protection for the cable during the remaining conduit removal operation.
- d- After installation of the shield material has been completed, continue removal of remaining conduit
- e- During and after conduit removal operations, cable/conduit shall be properly supported as indicated in Section 5.7, below.

4.5.4 - HDPE Conduit

- a- HDPE conduit shall be split using hand tools or a handheld pneumatic rotary cutting tool. All splitting/cutting actions shall be performed in such a manner so as to be directed across the top of the duct, away from the cable.
- b- Pneumatic Rotary Cutting Tool A pneumatic rotary cutting tool shall be used to score an access area in the surface of the conduit., Prior to application of the cutting tool to the surface of the

conduit, the depth collar on the pneumatic rotary cutting tool shall be set so that the cutting bit will penetrate approximately ¾ of the wall thickness of the conduit. After the conduit has been cut to the maximum depth allowable (such that the bit does not fully penetrate the thickness of the conduit), a 3 lb hammer shall be used to knock out the access area (window) outlined by the cutting tool. This will permit visual inspection of the conduit interior for the presence of cable.

- c- If inspection of the interior of the conduit reveals that cable is present, a non-conductive protective shield barrier shall be inserted into the conduit between the conduit and cable. This shield material shall provide protection for the cable during the remaining conduit removal operations. Material such as exterior grade plywood or lumber (min. thickness ¾") or suitably reinforced plastic sheet material (min. thickness 0.060" e.g. Norplex Micarta RT504 NEMA Grade G-3) shall be used for this purpose. This shield material shall provide protection for the cable during the remaining conduit removal operations.
- d- If inspection of the conduit interior does not reveal the presence of cable, the remaining conduit may be removed using the tool choices mentioned in 4.5.4.a.

4.5.5 - Metal Conduit

- a. When removing metal conduit, the Municipal Contractor should first excavate and expose a collar connecting two sections of conduit. Once the collar is accessible, split and/or cut the collar off to inspect the conduit interior for the presence of cable. If a metal conduit collar is NOT easily accessible, or found within 20 to 40 feet of open excavation, proceed to section 4.5.5.b. Note: If the work to be performed is in response to a suspected natural gas leak or in the presence of natural gas, only the use of non-powered hand tools is allowed. Further guidance will be provided by Gas Engineering.
- b. If a collar connecting two sections of conduit cannot be found, metal conduit will be split using hand tools and/or a handheld rotary cutting tool. All splitting actions will be directed across the top of the conduit, away from the cable. Note: If the work to be performed is in response to a suspected natural gas leak or in the presence of natural gas, only the use of non-powered hand tools is allowed. Further guidance will be provided by Gas Engineering.
- c. Score the outline of an access area onto the surface of the conduit. Do not fully penetrate the conduit with the tool while making this outline.
- d. Use this outline as a guide for further splitting and cutting operations that will eventually create a viewing window into the conduit.

- e. If inspection of the conduit interior reveals the presence of cable, insert a non-conductive protective barrier between the cable and conduit wall. The barrier will provide physical protection for the cable during remaining conduit removal operations. Materials including, but not limited to, exterior grade plywood, lumber, and Norplex Micarta are acceptable. After the installation of the non-conductive protective barrier, the removal of the remaining conduit may proceed using the tool choices mentioned in section 5.5.4b.
- f. If inspection of the conduit interior does not reveal the presence of cable, the remaining conduit may be removed using the tool choices mentioned in section 4.5.5b.

4.6 Visual Inspection

- a- A visual inspection of cables located outside Con Edison structures that will be moved, shall be performed by Electrically Competent Qualified Municipal Contractor personnel or the authorized Con Edison Inspector.
- b- After the conduits have been broken out (removed from the cables), the exposed cable(s) shall be inspected by the Electrically Competent Qualified Municipal Contractor personnel.
- c- The cables shall be visually inspected by the Electrically Competent Qualified Municipal Contractor personnel, and determined to be free from any of the defects that would prevent relocation. Cable(s) shall be free of cracks, tears, and evidence of oil stains, swelling, or melting of the insulation. Cables shall not have any exposed conductor.

4.7 Cable Moving Operations – Outside Structures

- a- Prior to moving any cables outside of a subsurface structure, the cables located within the associated connecting subsurface structures shall be inspected in accordance with the guideline requirements for moving cables within Con Edison sub-structures.
- b- Municipal Contractor personnel experienced in moving Con Edison cables only shall move cables.
- c- Cables shall not be moved until plastic "fair-leaders" are positioned at the duct edges to prevent chaffing damage.
- d- Synthetic web slings having a minimum width of two (2) inches shall support cables that have been removed from conduit. Slings shall be used in a basket hitch configuration.
- e- Conduits housing cables shall be supported using slings, cable, or rope. Conduits shall be supported in such manner as to maintain alignment with one another.
- f- Maximum distance between support points shall be four (4) feet.

- g- To prevent inadvertent over bending of the cables, the maximum vertical or horizontal offset between supports shall be one foot (1') for cable that is supported outside of conduit. For cable that is being moved while still installed in conduit, the conduit shall not be offset more than one foot per four-foot section of conduit.
- h- Each set of cables (cables from one duct/conduit) shall be moved individually. Cables from multiple ducts/conduits shall not be moved as a bundle.
- i- Relocation of cables shall be performed in a careful manner with the movement of cable under complete control at all times. There shall be no sudden movements of the cable or the conduit that contains cable.
- j- An observer shall be positioned so as to determine proper slack in structures and to ensure that joints remain properly supported on rack arms and specified offsets are maintained. This observation shall be performed from outside of the structure while the cable is being moved.
- k- Allowable horizontal and vertical offsets shall be determined based on applicable CET or JB item sketches and/or as directed by the authorized Con Edison Inspector.
- I- Cables shall not be permitted to fall freely from temporary supports.
- m- All cables supported by slings shall be visually inspected at the beginning and end of each work shift to ensure that no cracks, leaks, or other defects have developed.
- n- Cables shall be repositioned with care when being moved into their final position for the installation of split conduit.

4.7.1 Personal Protective Equipment

Municipal Contractor personnel moving Con Edison energized cables shall refer to and comply with applicable OSHA requirements regarding the use of Personal Protective Equipment when performing this work. See Section 3.9 for Matrix on Con Edison's Personal Protective Equipment Guideline.

5.0 Breaking Out a Point of Entry (POE's) in an Electrical Enclosed Space

5.1 Activities Prior to creating POE's

- **5.1.1** Prior to creating POE's, the location of all conduit and cable passing through the section of the wall shall be visually identified and protected inside structure.
- **5.1.2** If any cables are required to be moved prior to creation of a POE, they shall be moved by properly trained and qualified Con Edison electrical personnel.

5.2 Creation of POE Operations

- **5.2.1** Using caution, expose the exterior section of the wall that you intend to create the POE (typically done in 2' deep vertical sections) by carefully excavating on the outside of the structure.
- 5.2.2 When there is a potential for contact between the existing cables that have been visually identified and the tool being used to break out the POE, protect the cables using fire rated wood, phenolic board, cable shields or other acceptable non-conductive materials. Along with protecting the cable from coming in contact with the implement being used for breaking, cables on the walls in the POE area shall also be protected from falling debris using FR wood even if there is no potential for contact with said cables.
- 5.2.3 Once the following conditions have been satisfied:
 - **5.2.3.1** Location of cables inside the structure and the associated conduit outside have been verified.
 - **5.2.3.2** Protection of cable on both the inside and the outside of the structure walls
 - **5.2.3.3** Structural integrity of the proposed POE area has been confirmed using hand tools

Then use the appropriate tool (up to and including a 90 lb. jackhammer) to create the POE on the section of structure wall that was previously prepared.

- **5.2.4** If a jackhammer is being used for the POE breakout operation, where feasible, support the tool from underneath to prevent slippage.
- 5.2.5 Where possible, the use of a 90 lb. jackhammer shall be avoided within 8" of a live conduit. If the competent person determines that the breakout can only be made using a jackhammer within 8" of live conduit, a physical barrier must be placed between the jackhammer and all facilities that could possibly come in contact with the jackhammer. The Municipal Contractor may then begin utilizing the 90 lb. jackhammer using a 3" bit or wider.

MODIFIED SPECIFICATIONS

The specifications listed below supersede the specifications found in the "JOINT-BIDDING SPECIFICATIONS AND SKETCHES FOR MANHATTAN", (Issued on August 1, 2005)

VERIZON:

| Specification | Superseded Specifications |
|---------------|---|
| JB 225 | JB 225.1A, JB 225.1B, JB 225.2A, JB 225.2B, & JB 225.3A |
| JB 300 | JB 300.1 & JB 300.2 |
| JB 401 | JB 401 |
| JB 402T | JB 402T.1, JB 402T.1A, JB 402T.2, JB 402T.2A, JB 402T.J1,
JB 402T.J1A, JB 402T.J2, JB 402T.J2A, JB 402T.R1A, JB
402T.R2A, JB 402T.V1, JB 402T.V1A, JB 402T.V2, & JB
402T.V2A |
| JB 403T | JB 403T.1 & JB 403T.2 |
| JB 450 | JB 450.1, JB 450.2, JB 450.3, JB 450.4, & JB 450.5 |
| JB 636 E | JB 636 EA, JB 636 EB, JB 636 EC, JB 636 ED, JB 636 EE,
JB 636 EG, JB 636 EH, & JB 636 EI |
| JB 638 NT | JB 638 NT |
| JB 638 RT | JB 638 RT |
| JB 802 | JB 802A & JB 802B |
| JB 803 | JB 803.1, JB 803.2, & JB 803.3 |
| | |
| JB 351T | N/A |
| JB 402T.3 | JB 402T.3 |
| JB 405 | JB 405.1 & JB 405.2 |
| JB 603T | JB 603T.1, JB 603T.2, JB 603T.3, JB 603T.4, JB 603T.5, JB 603T.6, JB 603T.7, JB 603T.8, & JB 603T.9 |
| JB 636 M | JB 636 MA, JB 636 MB, JB 636 MC, JB 636 MD, JB 636 ME, JB 636 MG, JB 636 MH, & JB 636 MI |
| JB 798 | JB 798 |
| JB 799 | JB 799 |
| JB 800 | JB 800 |
| JB 801 | JB 801 |

JB 225 - INSTALLATION AND REMOVAL OF CATCH BASINS WITH UTILITY INTERFERENCES

A. <u>Description</u>

Under this section, the Contractor shall provide all incremental labor, materials, equipment, insurance and incidentals required to support and/or protect the integrity of utility facilities required during the excavation, installation and removal of catch basins within maximum excavation limits shown on sketch JB 225. This shall include but not be limited to the following types of utility facilities:

- 1. Conduits
- 2. Cables
- 3. Concrete encased conduit duct banks
- 4. Steel pipes
- 5. Steam facilities
- 6. Oil-o-static facilities, and
- 7. Non-Cost sharing gas facilities

encroaching the catch basin excavation and sheeting lines as described further in this section and attached sketch JB 225.

B. Materials

Furnish slurry fill or backfill as required. All materials used to support and protect utility facilities shall be as indicated on standard Sketches JB 100A, JB 100B, JB 100C, JB 100C-1, JB 100D, JB 100E and JB 100F, contained elsewhere in these specifications, shall be supplied by the Contractor and approved by the facility operator(s).

C. Methods of Construction

The Contractor shall use sheeting methods that permit maintenance, support and protection of all utility facilities covered by this section. It is the intent of this item to support, maintain and protect any and all combinations and configurations of utility facilities located within limits indicated on sketch JB 225. For the construction of Type III catch basins, the spillway shall be constructed in a separate stage where the excavation limits may be waived after the basin structure has been installed and backfilled. Excavation for the spillway shall not exceed 3' beyond the exterior finished surface of the proposed spillway. Excavation method for spillway construction shall be done by hand. Utility facilities located within the catch basin footprint, are not covered by this section and shall be removed or adjusted by the Contractor under other JB items or by facility operator at their own expense. This section shall then cover the adjusted facilities.

Utility facilities located beyond the established maximum payment limits are not affected by work specified and shall not be disturbed during any type of catch basin installation and/or removal. Contractor shall be solely and totally responsible for support, maintain and protect, any disturbances and/or any damages to such facilities at his expense. The facility operator(s) shall identify the locations of all utilities within the contract area as required by New York State Industrial Code Rule 753. As provided by the Rule, the Contractor shall use hand excavation methods (pick

and shovel and/or hand held power tools) directly below the pavement base to expose the facilities and to ascertain the spatial relationships and/or dimensions of these utilities with respect to the proposed excavation. Upon exposing the affected utilities as determined solely by the facility operator(s), the Contractor shall be permitted to proceed with a combination of hand and machine excavation, as appropriate, within a zone of protection whose limit shall be defined as a perimeter located one foot from the outside face of each utility interference.

D. Method of Measurement

The quantity to be measured for payment shall be each basin where utility facilities are located within the limits indicated on sketch JB 225. Utility facilities located within the catch basin footprint shall be removed or adjusted by the contractor under other JB items. This section shall then cover the adjusted facilities. Payment will be made only one time at locations where a new catch basin is to be installed at the same location as a preexisting catch basin as specified on contract drawings. For the purpose of this item, "same location" shall mean within 10ft of the preexisting basin location.

- JB 225.1A Installation and removal of catch basins with utility interferences (EA)
- JB 225.1B Installation and removal of catch basin with utility interference at an additional depth of up to 3 feet (EA)
- JB 225.2A Installation of catch basins with utility interferences (EA)
- JB 225.2B Installation of catch basins with utility interferences at an additional depth of up to 3 feet (EA)
- JB 225.3A Removal of catch basins with utility interferences. This item shall be applied only in situations where the catch basin is being removed and not replaced. This item requires complete removal of the catch basin including the floor. (EA)

E. Price to Cover

For JB items 225.1A & 225.2A - The price shall cover the cost of all labor, material, equipment, insurance and incidentals necessary to completely support and protect and maintain the integrity of the utilities without disruption of service to the customers and in accordance with other types of utility items. The price shall also include the cost of: supports, slings and beams installed for utility support; changes of sheeting method and configuration where necessary to accommodate the utility; a combination of hand and machine excavation within the payment limits specified; the disposal of excess backfill material; the placing of backfill material adjacent to catch basins within the maximum payment limits shown on sketch JB 225; backfilling and compacting around over, under and in between utility facilities; installation and removal of sheeting around facilities; support and protection of utility facilities encountered during construction of the spillway. The price shall also cover any additional excavations including hand and hand and machine excavations under and in between single and multiple facilities; and/or in between utility facilities and other existing structures. The unit price shall be deemed to cover all incremental cost for all labor, material, equipment, and incidentals necessary to excavate, install and/or remove specified catch basins while completely supporting, protecting, maintaining and/or adjusting the catch basin to accommodate the integrity of the encroaching utility facilities without disruption of service to the customers in accordance with the contract documents. All cost to support maintain, protect, and accommodate the integrity of utility facilities shall be deemed included in the price for this item. The price shall also cover all additional restricted excavating, sheeting, backfilling, and

compaction around, over, under, and between utility facilities and all other existing structures and/or newly installed and/or removed catch basin.

For JB items 225.1B and .2B – The price to cover shall include all work as described in price to cover for JB 225.1A and .2A plus installation of the catch basin at an additional depth of up to three feet. Payment for all work herein specified shall be made on a one-time basis only; no payment for work herein specified shall be made for the same area more than one time. Payment will be made only one time if the Contractor elects to install new basins next to existing basins to accommodate their operations. No payment will be made for the removal of the existing basins if performed at a later sequence.

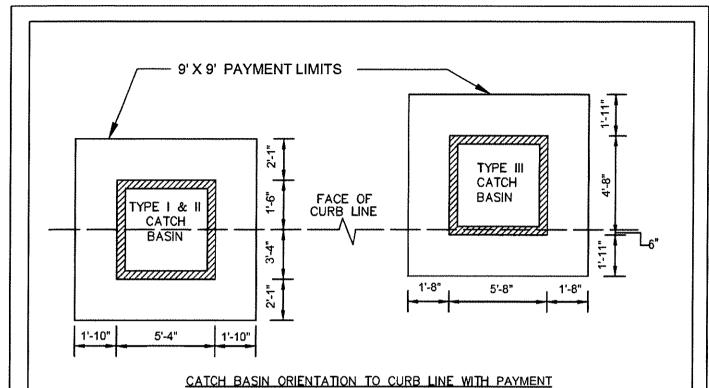
For JB items 225.1A, .1B, .2A, and .2B - if tight sheeting is not utilized for the installation of the catch basin this JB pay item shall be reduced by 60%.

<u>For JB item 225.3A</u> – The price to cover shall include all work as described in price to cover for JB 225.1A and .2A plus the modification of means and methods for the removal of catch basins using hand tools including but not limited to chipping guns and jack hammers when work is performed in the presence of utility facilities within the excavation limits as outlined in sketch JB 225.

Payment for all work herein specified shall be made on a one-time basis only; no payment for work herein specified shall be made for the same area more than one time. Payment will be made only one time if the Contractor elects to install new basins next to existing basins to accommodate their operations. No payment will be made for the removal of the existing basins if performed at a later sequence.

F. References

- Sketches JB 225, JB 100A, JB 100B, JB 100C, JB 100C-1, JB 100D, JB 100E and JB 100F
- 2. NYS Industrial Code Rule 753



JB 225 PAY LIMITS

LIMITS CONCENTRIC TO BASINS N.T.S.

| CATCH BASIN
TYPE | DIMENSION TO UTILITY
FACILITY PARALLEL
FROM FACE OF CURB
INTO STREET | DIMENSION TO UTILITY
FACILITY PARALLEL
FROM FACE OF CURB
INTO SIDEWALK | DIMENSION TO UTILITY FACILITY PERPENDICULAR TO CURB FROM FACE OF CATCH BASIN |
|---------------------|---|---|--|
| TYPE I & II | 3'-6" TO 5'-5" | 1'-8" TO 3'-7" | 0'-2" TO 1'-10" |
| TYPE III | 0'-8" TO 2'-5" | 4'-10" TO 6'-7" | 0'-2" TO 1'-8" |

NOTES:

FOR EXCAVATIONS GREATER THAN 9'X9', THE CONTRACTOR SHALL SUPPORT ALL UTILITIES AS SPECIFIED UNDER THE VARIOUS ITEMS WITH NO ADDITIONAL COMPENSATION FROM THE IMPACTED UTILITIES. PAYMENT UNDER THIS ITEM SHALL INCLUDE MODIFICATION OF SHEETING METHODS TO SUPPORT UTILITY FACILITIES PARTIALLY WITHIN THE PAYMENT LIMITS SPECIFIED.

ACCOMODATION OF UTILITY FACILITIES DURING CATCH BASIN INSTALLATIONS

LAST REVISION SKETCH NO. 2/27/2016 JB 225

JB 300 - SPECIAL CARE EXCAVATION AND BACKFILLING

A. Description

Under this section, the Contractor shall provide all incremental labor, materials, equipment, insurance and incidentals required for trench excavation when protecting and maintaining and accommodating the integrity of utility facilities, including but not limited to:

- 1. Conduits
- 2. Cables
- 3. Structures
- 4. Concrete encased conduit ductbanks
- 5. Steel pipes
- 6. Steam facilities
- 7. Non-cost sharing gas facilities

of various sizes and configurations, encroaching (partially exposed) or paralleling (not exposed) within 6 inches of the approved city trench lines for all phases of contract excavation as shown on contract drawings and/or as encountered during construction, except excavations to the ultimate depth for curbs, sidewalks and roadway/base/sub-base removal which are covered under other JB items. This item shall also apply to facilities that cross excavations for water service installation and extensions or excavations for water tap searches. The items specified under this section shall not be measured for payment in conjunction with any other types of utility items. All work shall be performed in accordance with contract plans, specifications, sketches JB 300A and JB 300B and at the direction of the facility operator(s).

B. Materials - N/A

C. Method of Construction

The Contractor shall maintain and protect and accommodate the integrity of all utility facilities encroaching/paralleling within excavations as schematically shown on sketches JB 300A and JB 300B. The facility operator(s) shall identify the locations of all utilities within the contract area as required by New York State Industrial Code Rule 753. As provided by the Rule, the Contractor shall use hand excavation methods (i.e. pick and shovel or hand held power tools) directly below the pavement base to expose the facilities and ascertain the spatial relationships and/or dimensions of these utilities with respect to the proposed excavation. Upon exposing the affected utilities sufficiently as determined solely by the facility operator(s), the Contractor shall be permitted to proceed with a combination of hand and machine excavation, as appropriate, within a zone of protection whose limit shall be defined as a perimeter located one foot from the outside face of each utility encroaching.

D. Method of Measurement

The unit price for this work item shall be based on the volume (C.Y.) of special care excavation calculated as follows:

 For paralleling facilities (not exposed) within six inches of city trench line: The area for payment shall be measured horizontally from the face of the excavation plus one foot towards the center of trench and vertically from bottom of the roadway to the bottom of the trench, multiplied by the length of the paralleling utility facility as indicated in sketches JB 300A and JB 300B.

- For encroaching facilities: The area for payment shall be measured horizontally as the width of the encroaching facility plus one foot towards the center of the trench and vertically from the bottom of the roadway to the bottom of the trench, multiplied by the length of the encroaching utility facility as indicated in sketches JB 300A and JB 300B.
- <u>For facilities crossing water service excavations</u>: Depth as defined above multiplied by the width taken as the outside diameter width of structure plus one foot on either side, multiplied by the length of the exposed facility inside the trench.

The volume calculation shall in all cases include, the volume occupied by the utility proper within the payment area described above. Overlapping volume dimensions measured as described above may occur when multiple utilities are encroaching trench excavations. In such cases, all such utilities shall be counted as one utility limited by the maximum encroachment of pipes, conduit(s), and conduit banks faces. The volume shall then be calculated as described above and shown on sketches JB 100E, JB 300A and JB 300B. Utilities identified as abandoned by the facility operator prior to be beginning of excavation, are not included for payment under this item.

- JB 300.1 Special care excavation and backfilling for utility facilities in city trenches less than 5' in depth
- JB 300.2 Special care excavation and backfilling for utility facilities in city trenches 5' or greater in depth

E. Price to Cover

The price shall cover the cost of all labor, material, equipment, insurance and incidentals necessary to completely protect and maintain and accommodate the integrity of the facilities without disruption of service to the customers and in accordance with contract documents. The price shall also include the cost of modifications to typical work methods, including water tap search excavations and the use of such methods as hand excavation around existing single and multiple facilities; backfilling and compaction around, over and under the utilities including the use of special methods, installation and removal of sheeting from around the facilities, and traffic plates that may be required to temporarily close and/or complete the work.

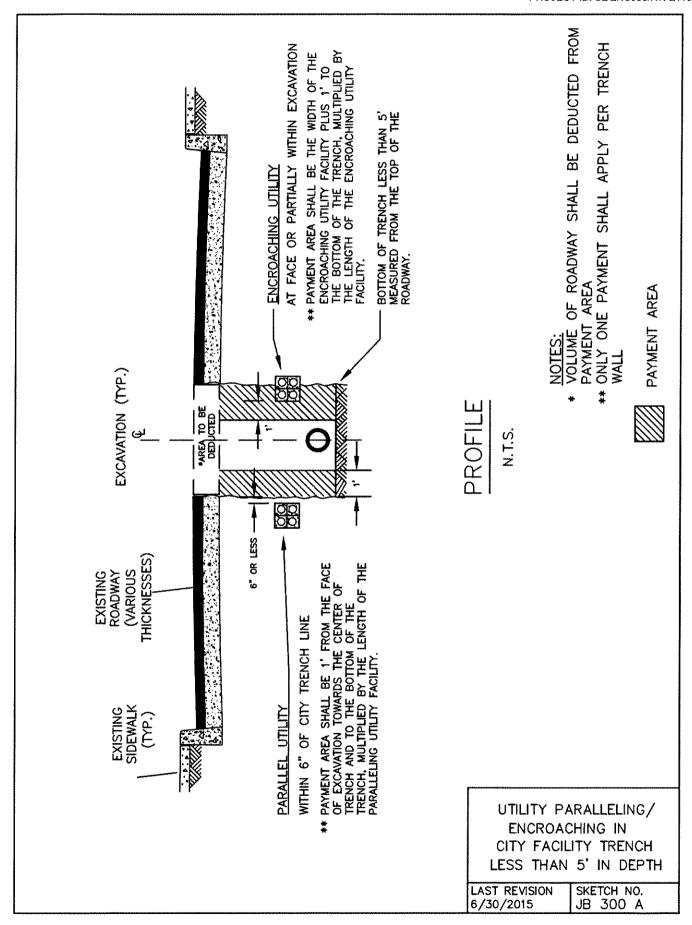
For item JB 300.1 – Depth shall be measured from the bottom of the existing roadway to the bottom of the trench up to a total trench depth of less than 5' measured from top of roadway.

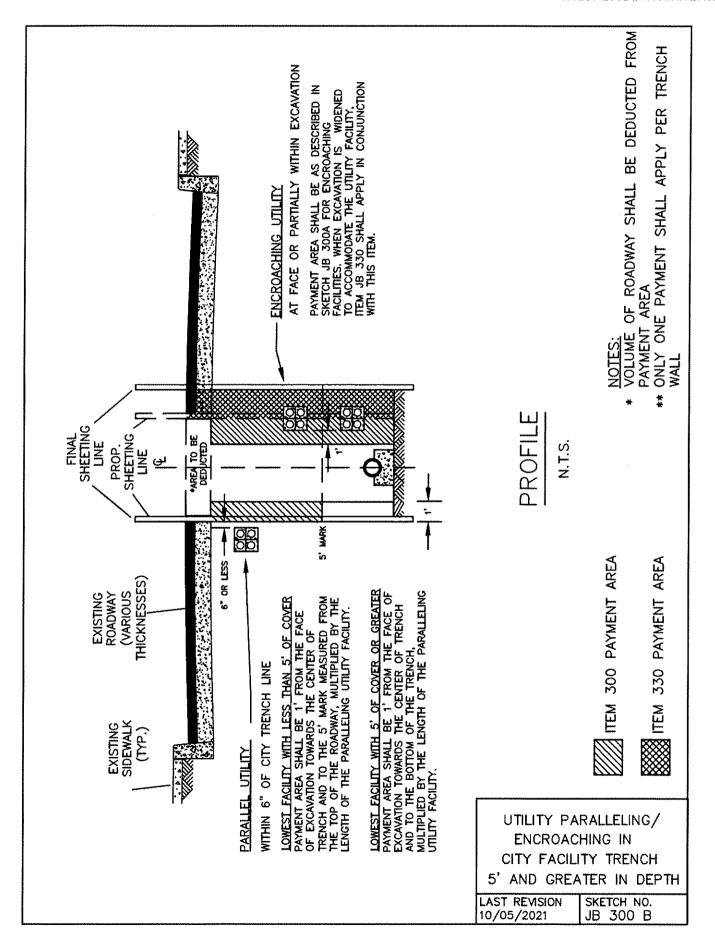
For item JB 300.2 – Depth shall be measured from the bottom of the existing roadway to the bottom of the trench.

If the lowest utility facility is located at a depth less than 5' in a trench greater than 5' deep, then only item 300.1 shall apply. Only one payment for either 300.1 or 300.2 shall apply per trench wall.

F. References

- 1. Sketches JB 100E, 300A, JB 300B
- 2. NYS Industrial Code Rule 753





JB 401 - TRENCH EXCAVATION FOR ADJUSTMENT OF UTILITY FACILITIES

A. Description

Under this section, the Contractor shall provide all labor, materials, equipment, insurance and incidentals required to excavate by hand to locate and expose subsurface utilities encountered during construction in preparation for horizontal and vertical movement (covered by other Sections), and to support and maintain and protect the integrity of utility facilities including but not limited to:

- 1. Conduits;
- Conductor(s) and/or cable(s);
- 3. Concrete Encased Conduit Bank(s);
- 4. Steel Pipe(s)

The trench to be excavated shall be determined by the size of the utility and the extent of adjustment required to avoid interferences as detailed on Sketch JB 402 A during all phases of contract work. The work shall be performed in accordance with the specifications, and at the directions of the facility operator in consultation with the Resident Engineer.

B. Materials

All materials used to support and maintain and protect shall be similar to those indicated on Sketches JB 100 A and 100 A-1 and shall be supplied by Contractor and be approved by the facility operator in consultation with the Resident Engineer.

C. Methods of Construction

The Contractor shall cut, break and remove various thickness of surface and base pavement, excavate by hand to expose, support and protect all utility facilities within the trench and then furnish and tamp backfill after work has been completed by the parties indicated under other Sections. The facility operator(s) shall identify the locations of all utilities within the contract area as required by New York State Industrial Code Rule 753. As provided by the Rule the Contractor shall use hand excavation methods (pick and shovel or hand held power tools) directly below the pavement base to expose the utility. Upon exposing the affected utilities sufficiently to determine relationships and/or clearances at the sole discretion of the facility operator in consultation with the Resident Engineer, the Contractor shall be permitted to proceed with a combination of hand and machine excavation sufficiently to wingback all interferences of cable and conduit. The trench shall be adjusted so as to provide a nominal cover of 24" over the highest conduit. The width of the trench shall be as directed by the facility operator in consultation with the Resident Engineer. The bottom of the trench shall be graded smooth and tamped to minimize initial settlement and to avoid "point" support of conduits. All stones projecting into the trench bottom shall be removed, and the voids backfilled before conduits are placed. Where streets are not to final grade, the cover shall be measured from the final grade, or the existing grade, whichever provides the deeper trench.

D. Method of Measurement

The Contractor shall be paid per cubic yard (C.Y.) of trench actually excavated to the limits directed as detailed in Sketch JB 402 A and to the satisfaction of the facility operator in consultation with the Resident Engineer. When two or more utility facilities requiring horizontal or vertical adjustment with different owners are in the same trench, the facility operators shall jointly determine the percentage of ownership of the trench.

E. Price to Cover

The price for excavation shall include the cost of all labor, materials, equipment, insurance, and incidentals necessary to completely expose, support and protect and maintain the integrity of the facilities without disruption of service to the customers and in accordance with the Contract Documents, associated maintenance of traffic, and traffic plates and sheeting that may be required, cut, break and remove various thickness of surface and base pavement, excavate by hand to expose existing structures, furnish, place and tamp backfill after required vertical and/or horizontal adjustments have been completed under other Sections. Any required removing, trucking, storing, and disposing of material shall be deemed included in the unit price. The price shall also include the cost of providing temporary pavement restoration. Permanent pavement restoration shall be paid under other items. The price shall also include the cost of locating and supporting and protecting all utilities encountered including slings and beams installed for utility support when required. The price shall include maintaining the sheeting for the duration of the relocation and work required by the facility operator including but not limited to pipe-ripping covered under JB 402T.

F. References

- 1.NYS Industrial Code Rule 753
- 2. Sketch JB 100 A and A-1
- 3. Sketch JB 402 A

JB 402T - HORIZONTAL AND VERTICAL ADJUSTMENT OF TELECOMMUNICATIONS FACILITIES

A. Description

Under this section, the Contractor shall provide all labor, materials, equipment, insurance and incidentals required to adjust and support and protect and maintain and accommodate the integrity of telecommunication facilities including but not limited to:

- 1. Conduit(s):
- 2. Cables and Air Pipe
- 3. Concrete Encased/Capped Conduit Banks

The work shall be performed in accordance with specifications and at the direction of the facility operator in consultation with the Resident Engineer.

B. Materials

All materials used to adjust and support and protect and maintain and accommodate the integrity of utility facilities shall be similar to those indicated on the standard Sketches JB 100 A & 100 A-1 and shall be supplied by the Contractor and be approved by the facility operator in consultation with the Resident Engineer.

Materials used for replacing conduit(s) removed under this item shall be supplied by and installed by the Contractor and shall include but not be limited to the following:

- 1. Bends
- Split and Solid Conduit(s) PVC and Steel
- 3. Couplings and Adapters PVC, Tile and Steel
- 4. Straps or plastic ties

PVC conduit and fittings shall be as supplied by American Pipe and Plastics, Type "C" or approved equal.

Steel Pipe and fittings shall conform to ASTM A53 Schedule 40

Tile to PVC adaptors shall be as supplied American U-Tel or approved equal.

C. Methods of Construction

Lengths of "wing-back" shall be determined by the facility operator in consultation with the Resident Engineer. All work performed prior to that approval shall be at the contractors risk.

Methods of construction shall include but not be limited to the following:

1 Removal and Support

a. Break with hand held power tools, remove and dispose of plain or reinforced concrete encasement.

Page 1 of 4

10/05/2021

- b. Break with hand held power tools, remove and dispose of conduit(s) enclosures and conduit that contain conductor(s) and/or cable(s) except steel/Iron conduits, inner ducts and 1 ½" to 1 ½" PVC "quad ducts. Breaking "ringing and ripping" of steel/iron conduits belonging to ECS shall be performed by ECS forces only. Contractor shall make safe the work area to accommodate the ECS forces.
- c. Support and protect exposed conduits, cables, innerduct and airpipe as shown in Sketch JB 100A-1 and approved by the facility operator in consultation with the Resident Engineer.
- d. ECS tenants cables may require inspection, testing and encapsulation before they can be shifted. Contractor shall make safe the work area to accommodate these forces. Contractor shall be notified by the facility operator of the ECS tenant requirements before the conduits are broken-out.

2 Adjust or Move Conductor(s) and/or cable(s) and support

- a. Cable shall be relocated horizontally and/or vertically as directed by the facility operator in consultation with the Resident Engineer
- b. Support and protect conductors and/or cables as shown on Sketch # JB 100 A-1 and/or as directed by the facility operator.

3. Replacement, Encasement, Protection and Support

- a. Replace vacant and loaded conduit(s) with solid and/or split conduit(s) and adapters.
 - Vacant Conduit Repairs to conduits shall not be permitted. All damaged or impaired lengths of conduit(s) shall be removed and replaced with new conduit(s). The number of vacant conduits replaced shall be confirmed by the facility operator.
 - 2) <u>Loaded Conduit</u> Replacement of conduits that are removed from around existing cable(s) or innerduct shall be accomplished with split plastic (PVC) or split steel conduits as directed by the facility operator. Where split and solid plastic or steel conduit is used, the conduit(s) shall be spaced 1½ inches from each other. All split PVC shall be secured with plastic straps spaced at a maximum distance of eighteen (18") inches. Plastic conduit shall be joined with plastic couplings.
 - 3) <u>Adapting</u> Joining plastic conduit to existing conduits of other diameters or material shall be done using single or multiple adapters, (supplied by contractor).
- b. If due to subsurface conditions, the cover is less than 20" from finished grade, the duct shall be protected with steel plates furnished by the contractor and measured for payment under Item JB 403T.
- c. Support and protect cable(s) and/or conductor(s) and conduit(s).
- d. Verify vacant conduits and provide pull ropes.

e. Encase all exposed conduit with concrete (fc = 1200 to 1500 psi maximum) with slump commensurate to completely fill voids around conduits. Concrete encasement shall extend to two (2") inches beyond the limits of the duct bank vertically and horizontally.

D. Method of Measurement

The quantity to be measured for breaking out conduits, removing concrete, moving, protecting and supporting conductors and replacing conduits with split and solid conduit, shall be paid for by the linear foot (L.F.) of each conduit replaced. A linear foot of conduit shall be defined as one (1) single conduit measured along its longitudinal axis that has been broken out or moved from its original location either horizontally and/or vertically and measured in its final location. Quad PVC ducts produced as one unit shall be consider one duct for each quad unit. All conduits removed under this section and not restored shall be paid at 60% of the appropriate item in this section.

Multiple tile duct bank with concrete protection cover is not considered concrete encasement.

Each type of utility adjustment shall be paid for separately, the types of utility adjustments are defined as follows:

- JB-402T.1 Existing Concrete Encased Non-Steel/Iron Conduits Placed in Final Position without Concrete Encasement. (L.F.)
- JB-402T.1A Existing Concrete Encased Non-Steel/Iron Conduits Placed in Final Position with Concrete Encasement. (L.F.)
- JB-402T.2 Existing Non-Concrete Encased Non-Steel/Iron Conduits Placed in Final Position without Concrete Encasement. (L.F.)
- JB-402T.2A Existing Non-Concrete Encased Non-Steel/Iron Conduits Placed in Final Position with Concrete Encasement. (L.F.)
- JB-402T.R1A Existing Concrete Encased Steel/Iron Conduits Placed in Final Position with Concrete Encasement. (L.F.)
- JB-402T.R2A Existing Non-Concrete Encased Steel/Iron Conduits Placed in Final Position with Concrete Encasement. (L.F.)
- JB-402T.V1 Existing Vacant Concrete Encased Conduits Placed in Final Position without Concrete Encasement. (L.F.)
- JB-402T.V1A Existing Vacant Concrete Encased Conduits Placed in Final Position with Concrete Encasement. (L.F.)
- JB-402T.V2 Existing Vacant Non-Concrete Encased Conduits Placed in Final Position without Concrete Encasement. (L.F.)
- JB-402T.V2A Existing Vacant Non-Concrete Encased Conduits Placed in Final Position with Concrete Encasement. (L.F.)

JB-402T.J1 Existing Concrete Encased Conduits Placed in Final Position without Concrete Encasement. (L.F.) in Which Only Conduit Joints are Broken Out and Conduits Remain Intact.

JB-402T.J1A Existing Concrete Encased Conduits Placed in Final Position with Concrete Encasement. (L.F.) in Which Only Conduit Joints are Broken Out and Conduits Remain Intact.

JB-402T.J2 Existing Non-Concrete Encased Conduits Placed in Final Position without Concrete Encasement. (L.F.) in Which Only Conduit Joints are Broken Out and Conduits Remain Intact.

JB-402T.J2A Existing Non-Concrete Encased Conduits Placed in Final Position with Concrete Encasement. (L.F.) in Which Only Conduit Joints are Broken Out and Conduits Remain Intact.

E. Price to Cover

The unit price bid per linear foot (L.F.) of conduit shall cover the cost of all labor, material, equipment, insurance, and incidentals necessary to shift, adjust, support, protect, maintain and accommodate the integrity of utilities without disruption of service to the facility operator's customers and in accordance with contract documents. The price bid shall also include the cost of: breaking out, removal and disposal of plain or reinforced concrete encasements, conduits (except iron/steel), support of cables/conduits, replacement with field split, split and solid conduits, adapters, clamps, straps and couplings; verify vacant conduits and provide pull ropes; furnish and install concrete encasement, supports, slings and beams for utility support; changes of sheeting method and/or configuration when required and where necessary to accommodate the utilities during all phases of contract work; and removal of sheeting around the utilities, and all else necessary and required to complete the work.

The unit price shall include providing access to the facility operator pipe-ripping crews and tenants to verify and test cables before, during and after the pipe ripping operation completed by the facility operator or specialized contractor hired by the facility operator and after conduit removal by the Contractor The unit price shall include, but not limited to, opening and closing of fences; removal and replacement of temporary timber curb and opening and closing of traffic plates. Access to adjacent manholes impacted by the run is included in this item. JB 450 shall not be used in conjunction with JB-402T as JB-402T covers access to the work site at all times for work required under this item.

F. References

- 1. Sketches JB 100A and 100A-1
- 2. JB 403T
- 3. American Pipe and Plastics, P.O. Box 577, Binghamton, N.Y. 13902
- 4. American U-Tel, 9760 Smith Rd., Willoughby, Ohio 44094

JB 403T - FURNISH AND INSTALL STEEL PROTECTION PLATES FOR TELECOMMUNICATIONS FACILITIES

A. Description

Under this section, the Contractor shall furnish and install as required permanent steel protection plates over telecommunications facilities where directed by the facility operator(s).

B. Materials

Material shall be:

1/4" thick ASTM A-36 plates. Maximum size 24" by 48".

3/8" thick ASTM A-36 plates. Maximum size 12" by 18".

Thickness to be determined by the facility operator(s)

C. Method of Construction

Steel protection plates shall be placed in accordance with the attached facility operator(s) standard sketch JB 403T. All protective plates shall overlap a minimum of 3".

D. Method of Measurement

The quantity for payment shall be the area of permanent steel plating protection furnished and installed (excluding overlap) and measured in place in Square Feet (S.F.).

JB 403T.1 - Furnish and Install 1/4" thick steel plate (S.F.)

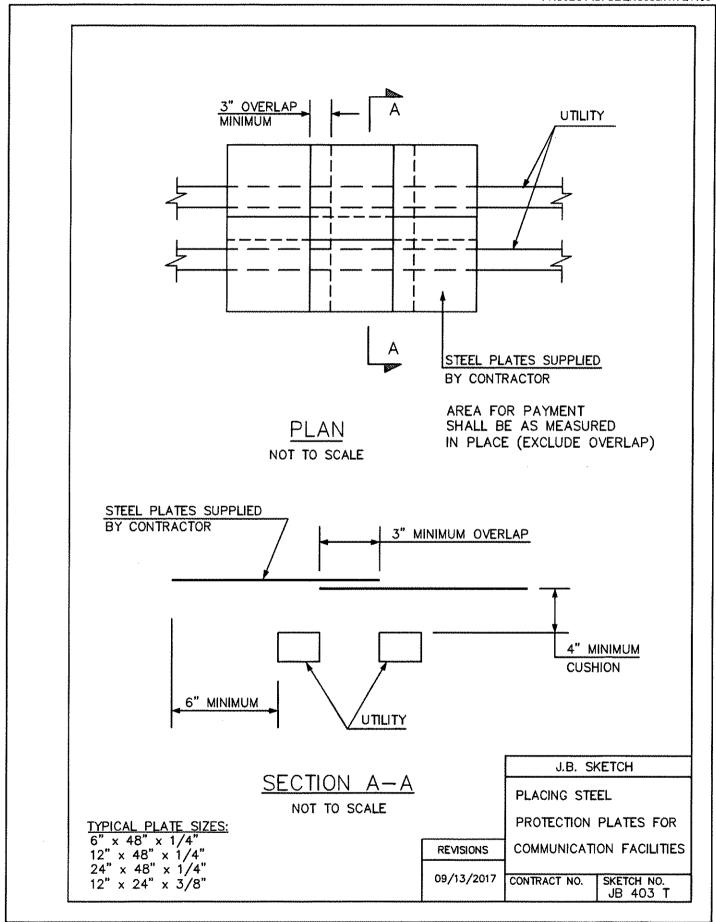
JB 403T.2 - Furnish and Install 3/8" thick steel plate (S.F.)

E. Price to Cover

The price shall cover the cost of all labor, material, equipment, insurance, and incidentals necessary to complete the work.

F. References

Sketch JB 403T



JB 450 - CONSTRUCTION FIELD SUPPORT

A. Description

Under this section, the Contractor shall provide all labor, materials, equipment, insurance and incidentals necessary to provide construction field support, while maintaining and protecting surface and subsurface facilities, at various locations approved solely by the facility operator. The Contractor shall encounter various surface and subsurface utility facilities while performing various construction field support operations, which may include but are not limited to working over, under, adjacent to, around, in between and in close proximity of:

- 1. Conduits
- 2. Conductors
- 3. Concrete encased conduit banks
- 4. Steel pipes
- 5. Gas mains
- 6. Steam mains
- 7. Oil-o-static facilities
- 8. Utility structures and covers

The actual construction field support operation to be performed by the Contractor shall be performed in accordance with the contract plans, specifications or as determined based on actual field conditions and at the sole discretion and direction of the facility operator. This item shall apply to various field support operation tasks for which there are no other applicable JB Items to cover the required work. This item will not apply and will not be paid when there are other applicable JB items available either partly or completely covering tasks described below as determined solely by the facility operator.

B. Materials

All materials used to provide construction field support shall be supplied by the Contractor and be approved by the facility operator in consultation with the Resident Engineer.

C. Methods of Construction

It is the intent of this item that the Contractor provides field support construction crews suffice to perform various item type tasks required as described. For the purpose of this item a crew consists of more than one non-management individual. The Contractor shall provide all labor and equipment necessary to perform the required task as described below under existing field conditions at various locations and at the sole discretion and direction of the facility operator in consultation with the Resident Engineer. The Contractor shall perform the necessary construction field support, while maintaining and protecting surface and subsurface facilities. The Contractor shall employ approved methods of operation, including the use of appropriate equipment and tools that will enable him to complete the field support operation work as described in the Item Type description below. Existing facilities that are encountered during the construction field support operation shall be supported and protected similar to those indicated on sketches JB 100A and 100B and in a manner suitable to the facility operator in consultation with the Resident Engineer and are deemed included in this item except as included under JB-402T. The Contractor shall properly dispose of all materials excavated away from site, which may require the use of hand held tools and equipment in order to ensure that the integrity of the underground utility facilities are not jeopardized. Care should be taken to avoid damage to existing utility facilities and

structures, and to adjacent curbs, sidewalks, pavements and their foundations, and to avoid caving or sliding banks within excavations.

D. Method of Measurement

- 1 Quantity The quantity to be measured for payment shall be the number of actual crew hours (CRHRS.) provided by the Contractor for performing the various types of construction field support operation as directed by the facility operator in consultation with the Resident Engineer.
- 2 Type The unit type to be measured for payment shall be based on the actual task performed by the contractor and covered by the applicable Item Type. The tasks described within the Bid Item Type below are provided as a guide only as to the general nature of the various functions included, but these examples in no way limit the use of the item to these functions only. The contractor should use this information in order to approximate the various required crew sizes necessary to perform the work covered by this item in a productive, safe and efficient manner. The actual construction crew size required to perform the field support operation shall be determined solely by the contractor in order to perform the required construction field support operation. It is the responsibility of the contractor to provide appropriate field support crews capable of performing required tasks in a productive, safe and efficient manner. The actual crew performing the operation will not be considered, by the facility operator in consultation with the Resident Engineer, when determining the applicable item type, which shall be only as per the task performed.

Note: Only one measurement type will be used for each defined construction field support area.

- Type .1 = Construction Field Support requiring an average size survey crew that will perform typical field survey functions and provide quality data analysis reports.
- Type .2 = Construction Field Support requiring an average small size crew capable of performing various tasks not requiring the use of a machine or operator, which may include but are not limited to: opening/closing subsurface structure cover(s), setting/resetting MPT setup(s), assisting Utility Facility/Specialty crew(s) not included in JB 402T or JB 450.5, performing conduit occupancy identification, clean-up storage work-site area, etc.
- Type .3 = Construction Field Support requiring an average medium size crew capable of performing various tasks which include the use of a machine and operator, which may include but are not limited to: excavations due to cable failures, including emergency type excavations, construct manhole enclosures, installing support system for utility facilities, dewatering utility structures and excavations, opening/closing traffic and/or pedestrian plates, etc not included in JB 402T or JB 450.5.

- Type .4 = Construction Field Support requiring an average large size crew capable of performing various tasks that requires the use of multiple machine(s) and operator(s), which may include but are not limited to: assistance during heat contingency, welding, repositioning and placing large diameter pipe, etc.
- Type .5 = Construction Field Support requiring an average small size crew when requested by the facility operator to assist the facility operator or speciality contractor hired by the facility operator in shifting and supporting the conduits during pipe-ripping operations and all else necessary as required to complete the work including but not limited to constructing temporary work platform, temporary weather protection

E. Price to Cover

The unit price bid for the various construction field support items shall include the cost of all labor. materials, equipment, insurance, and incidentals necessary to provide construction field support. which may include but is not limited to working over, under, adjacent to, around, in between and in close proximity of surface and subsurface utility facilities and exposing, supporting, protecting and maintaining the integrity of the facilities without disruption of service to the general public, utility customers and in accordance with the Contract Documents at various locations approved by the Facility Operator in consultation with the Resident Engineer. The unit price shall also include openings and closings of plates, and cones, barrels, arrow-boards, etc. and installing, shifting, moving and relocating cones, barrels, arrow-boards, etc. as may be required in order to provide access to excavations and during specialty work being performed by others excluding work operations covered under JB402T. The unit price shall also include excavating by hand to expose existing structures. Any required removing, trucking, storing, and disposing of material shall be deemed included in the unit price bid. The unit price shall also include the cost of supporting and protecting all utilities encountered during the construction field support operation, as required except work operations covered under JB 402T. The unit price bid shall also include alternate methods for construction field support, which may include changes in equipment and special operations, and sequencing and the use of only all hand-held tools due to existing field conditions, including potential delays and extended performance. Any and all Contractor method changes and operation modifications employed for construction field support are deemed to be included in the price bid for this item. Work under this item may be paid in combination with other City, utility or facility accommodation Items bid under other contract items except where expressedly excluded from that item.

F. References

1. Sketches JB 100A, JB 100B

JB 636E - ADJUSTMENT OF UTILITY HARDWARE

Under this section the Contractor shall adjust existing utility street hardware including vault grates, valve boxes, etc., to the proposed grade by either building up or lowering the installation and resetting the castings, as and where directed by the facility operator.

A. Description

Building up or lowering the installation and resetting the castings shall consist of removing the existing frame and cover, building up or decreasing the existing installation, replacing the frame and/or cover if damaged, as determined by the facility operator, with a new frame and/or cover furnished by the facility operator, and setting the frame and cover to the new elevation.

B. Materials

Materials used shall comply with the Standards and specifications of the facility operator having jurisdiction over the installations. Where high-early strength concrete is required by the Resident Engineer to be placed adjacent to utility installations then the requirement for mortar shall be quick setting mortar capable of obtaining a minimum compressive strength of 1,500 psi in two (2) hours, and the requirement for concrete shall be high-early strength complying with current N.Y. State Department of Transportation, Standard Specifications for Class F concrete.

When castings and/or covers are deemed inadequate at a location as determined by the facility operator, the facility operators shall furnish new castings and/or covers to the Contractor for installation. The Contractor is required to inform the utility operator in advance of the need for the castings. Materials supplied by the facility operator shall be delivered to the contractor's designated storage area.

C. Methods of Construction

The Contractor shall breakout and dispose of sidewalk, curb, pavement and/or pavement base around existing casting, excavate as required to remove casting and install existing or replacement casting, remove casting, protect opening, reinstall existing casting or install new casting to the proposed grades, backfill, grade and compact fill around casting, install base concrete and or sidewalk pavement and curb, tack coat around frame, install and remove temporary pavement around casting where directed by the facility operator; and install and compact asphalt binder and wearing course or other permanent pavement around casting and perform all work in accordance with the contract plans and the specifications.

Setting or resetting the castings shall be done with bricks plus mortar and/or by raising or lowering adjustable castings according to the standards of the utility owner having jurisdiction over the installation. Work shall be done in a workmanlike manner. Any damage resulting from the Contractor's operations to the existing installation which is to remain shall be satisfactorily corrected at the Contractor's own expense, as directed by the facility operator. Castings, which are deemed unacceptable for resetting, shall become the property of the Contractor and shall be removed and disposed of by him away from the site.

No traffic shall be allowed on adjusted utility hardware until permitted by the facility operator.

D. Method of Measurement

The quantity to be measured for payment shall be the number of utility hardware units (EA) in each size group actually adjusted as specified under each item. The size of each utility hardware unit, measured in width, shall be defined as either, the diameter of the exposed edge of the casting, or the exposed edge of the longest side of rectangular frames as indicated in sketch JB 636.

```
JB 636 EA - Adjustment of Utility Hardware (Under 7" Width)
```

JB 636 EB - Adjustment of Utility Hardware (7" to under 14" Width)

JB 636 EC - Adjustment of Utility Hardware (14" to under 30" Width)

JB 636 ED - Adjustment of Utility Hardware (30" to under 34" Width)

JB 636 EE - Adjustment of Utility Hardware (34" to under 41" Width)

JB 636 EG - Adjustment of Utility Hardware (41" to under 75" Width)

JB 636 EH - Adjustment of Utility Hardware (75" to under 125" Width)

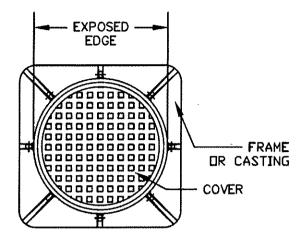
JB 636 El - Adjustment of Utility Hardware (125" to under 170" Width)

E. Price to Cover

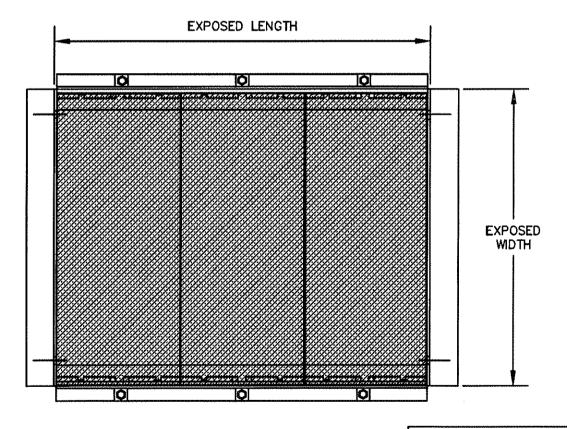
The price for re-grading utility hardware shall be the unit price per each (EA.) and shall cover the cost of furnishing all labor, materials, plant, equipment, and incidentals required to remove existing frames and covers; build up the existing installations with brick and mortar, or lower the existing installations by removing bricks and mortar; replace damaged frames and/or covers with frames and/or covers furnished by others; break out pavement and/or pavement base; protect existing opening and installation; set the frames and covers to new elevations; grade and compact fill; install base concrete; tack coat frame; install, remove, and dispose temporary pavement; install and compact asphalt binder and wearing course or other permanent pavement; repair minor structural damage to existing installations prior to resetting frames; unloading of furnished castings at the Contractor's yard and transporting castings from the Contractor's yard to the job site as required; and complete the work in accordance with the plans, the specifications, and the directions of the facility operator.

- NYS DOT Standard Specs for Class F Concrete
- Con Edison Specifications, latest revisions. EO-10321-B, latest revision Chimneys, collars & grading blocks for manholes & vaults construction and installation
- 3. Sketch JB 636E

ROUND COVERS



RECTANGULAR COVERS/FRAMES



PLAN VIEW N.T.S.

ADJUSTMENT OF UTILITY HARDWARE

LAST REVISION 6/30/2015 SKETCH NO. JB 636E

JB 638NT -- FIELD CONSTRUCTED TELECOMMUNICATIONS MANHOLE STRUCTURES

Under this item the Contractor shall perform the complete installation of field constructed utility structures approved by the facility operator in consultation with the Resident Engineer. The utility structure shall be field constructed and installed in compliance with standard utility specifications and/or methods approved by the facility operator in consultation with the Resident Engineer.

A. Description

Installation of field constructed utility structure shall comply with utility standard specifications and/or as directed by the facility operator in consultation with the Resident Engineer and shall include:

- Service Boxes (various sizes)
- Manholes (various sizes)

Where approved by the facility operator, telephone structures may as an alternate be constructed of precast reinforced concrete.

B. Materials

The facility operator will furnish cable racks, pulling-in irons, sump castings, hardware, manhole steps/ladder supports and cast iron frames and covers. All other materials required for a complete manhole installation including concrete, reinforcing steel and structural steel shall be supplied by the Contractor and shall comply with the standards of the facility operator.

The Contractor shall notify the facility operator a minimum of 30 days prior to manhole construction for scheduling materials to be furnished by the utility company. The Contractor shall pick up said materials at the facility operator's yard.

All concrete shall have a minimum compressive strength of 4,000 psi at 28 days.

Reinforcing steel shall be deformed bars conforming to ASTM, Grade 60.

Structural steel shall conform to the requirements of ASTM A-36. Bolts shall conform with the requirements of ASTM A-325.

The Contractor shall supply all necessary materials (mortar, concrete, brick, etc.) for sealing duct entrance windows in manholes and for constructing chimneys and bricking up castings to grade.

C. Method of Construction

All work shall comply with the utility specifications, plans, and standards of the facility operator.

Refer to specification JB 406 for excavation and sheeting requirements associated with telephone manhole construction. Where replacement manholes are indicated on the plans, the demolition

JB 638NT

Page 1 of 4

06/20/2019

and removal of the existing manhole structure and the protection of existing cables and splices will be paid separately under JB 638R.

The Contractor shall perform the necessary field construction of the floor, walls, and roof of the utility structure as shown on the Plans and as directed by the facility operator in consultation with the Resident Engineer. No traffic shall be allowed on the structure until permitted by the facility operator in consultation with the Resident Engineer.

Field conditions may require the contractor to modify the design of the manhole structure, as directed by the facility operator in consultation with the Resident Engineer.

Refer to specification JB 636E for guidelines relating to the installation of new frames and covers.

All structural steel roof beams shall be ground free of burrs and painted with one shop coat and two field coats of finish paint. The Contractor shall make provisions for and incorporate into the manhole all required materials as shown on the Plans, standard utility details or as directed by the facility operator in consultation with the Resident Engineer.

The Contractor shall provide duct entry windows in the new manhole as shown on the Plans and as directed by the facility operator. All windows shall be properly sealed around new ducts per utility company requirements.

All cable racks and wall brackets shall be supported on walls with ½" dia. X 2-½" long galvanized steel machine bolts using ½" concrete inserts or expansion bolts. Vertical spacing of inserts shall not exceed 18" o.c. (typ).

The Contractor shall confirm placement of concrete inserts for cable rack supports, pulling-in irons, and other embedments shown on the Plans with the facility operator, in consultation with the Resident Engineer, prior to manhole construction.

All work shall be done in a workmanlike manner and any damage resulting from the Contractor's operations shall be satisfactorily corrected as directed by the facility operator in consultation with the Resident Engineer and at the Contractor's expense. The contractor shall perform the installation of the utility structure while maintaining, supporting, and protecting and accommodating the integrity of all utility facilities (without disruption of service) located within the areas of the excavation and the field constructed structure.

This item shall also apply when partially or totally rebuilding or modifying an existing utility structure.

The Contractor is advised that in lieu of poured-in-place structures the substitution of Precast Reinforced Concrete Structures that comply with Utility Specifications, will be permitted only when approved by the facility operator in consultation with the Resident Engineer, along with the following provisions:

1. Precast telephone manholes shall be constructed to the interior manhole dimensions and details shown on the Plans.

JB 638NT Page 2 of 4 06/20/2019

06/20/2019

- 2. The Contractor shall submit shop drawings and design calculations for each precast manhole structure for review and approval by the facility operator and the Resident Engineer prior to fabrication. Shop drawings shall show the overall structure dimensions, roof openings, window sizes and locations, sump locations, reinforcing steel and details, construction joint types and locations including sealant material proposed. The inside face of all windows (4 sides) shall be beveled and provisions made for all inserts and hardware for a complete manhole installation, including cable pulling iron embedments and cable rack insert embedments in accordance with the standards and requirements of the facility operator.
- 3. Precast manhole design criteria shall be as follows:
 - Concrete Minimum Compressive Strength: 4,000 psi or greater at 28 days.
 - Steel Reinforcement: ASTM A-615, Grade 60.
 - Design Loading: AASHTO HS20-44
 - Shop drawings and calculations shall state design methodology used and all design assumptions including soil pressures and ground water levels used in the design.
- 4. A 9-inch thick compacted stone ballast leveling pad shall be provided as a foundation for all precast manholes.

D. Method of Measurement

The quantity to be measured for payment shall be the number of cubic yards (CY) of concrete, cast on site or pre-cast, as specified, concrete, brick, and mortar in place to the nearest hundredth of a cubic yard. No deductions will be made for the spaces occupied by steel reinforcement.

E. Price to Cover

The unit price under this item shall be a unit price per cubic yard (CY) of concrete, cast on site or pre-cast, as specified, concrete, brick, and mortar placed in the field constructed utility structure. The unit price shall cover the cost of all labor, materials, plant, equipment, insurance and incidentals required to field construct partially or totally, rebuild or modify, a utility structure. The unit price shall also include all formwork installation and removal, installation of concrete, bricks. mortar, steel reinforcement, structural steel beams, furnish and install pre-cast concrete, chimney, and installation of interior and exterior hardware, including frames and covers. The Contractor shall also install pipes, conduits, sumps, drains, sleeves, related steel or cast iron materials or equipment through the structures as shown on the drawings. Upon removal of forms, the Contractor shall remove debris and face off the entire interior of the structure. The unit price includes necessary realignment of existing ducts into the new structure up to five feet from the outside face of the new structure; any additional duct realignment required shall be paid under a separate JB item. The unit price shall further include the cost of maintaining, supporting, protecting and accommodating the integrity of all utility facilities (without disruption of service) during the work within the areas of excavation and the field constructed structure, and the furnishing of samples, as required. All work shall comply with the plans, specifications, standards, and directions of the facility operator in consultation with the Resident Engineer.

All pavement breaking, pavement removal and disposal, excavation, haul away, and disposal, furnish and install backfill, temporary pavement, sheeting, bracing, and all necessary incidentals shall be paid under item JB 406, only if required. All required break out and disposal of all types of conduits/duct banks in new structure area, including maintenance and support of cable shall be included in JB 638R. Where precast reinforced concrete manholes are used in lieu of poured in place manholes, the cost for furnishing, delivery and installation of the precast reinforced structures, additional excavation associated with the widening and deepening of trench due to increased width of precast structures and due to the placement of a stone ballast leveling pad; stone ballast; connections; and all work incidental thereto all in accordance with the Plans, Specification and Standards, shall be deemed included under this item. No additional or separate payments will be made for any work associated with the installation of precast reinforced structures.

The cost of providing an anti-freeze additive in concrete, when required, shall be paid for under tem 9.04 HW.

- 1. JB 406
- JB 636E
- 3, JB 638R
- 4. Standard Utility Specifications and Drawings

JB 638RT - BREAK OUT AND REMOVE TELEPHONE/COMMUNICATIONS UTILITY STRUCTURE CONTAINING ACTIVE FACILITIES

A. Description

Under this section the Contractor shall provide all labor, materials, equipment, insurance and incidentals necessary to partially or totally break out and remove existing utility structures using methods approved by the facility operator. Breaking out and removing existing utility structures shall be performed while maintaining and protecting all subsurface facilities, at locations approved by the Facility Operator. The Contractor will encounter various underground facilities, located both inside and outside the utility structure, while partially or totally breaking out and removing existing utility structures and will be required to excavate and perform work over, under, adjacent to, around, in between and in close proximity of various congested configurations of multiple facilities, conduits, pipes and cables.

All work required to partially or totally break out and remove existing utility structures shall comply with standard utility specifications and/or as directed by the facility operator and shall include but not be limited to:

- Service Boxes (various sizes)
- Manholes (various sizes)
- Vaults (various sizes)
- Valve Boxes (various sizes)
- · Concrete encased conduits containing cables

B. Materials

All materials used shall be supplied by the Contractor and comply with the standards of the facility operator.

C. Method of Construction

The Contractor shall perform the necessary breaking out and removal of the existing utility structure while maintaining and protecting all subsurface facilities. The Contractor will encounter various underground facilities located both inside and outside the utility structure, while partially or totally breaking out and removing existing utility structures and will be required to excavate and perform work over, under, adjacent to, around, in between and in close proximity of various congested configurations of multiple facilities, conduits, pipes and cables, as directed by the facility operator. All work shall be done in a workmanlike manner and any damage resulting from the Contractor's operations shall be satisfactorily corrected as directed by the facility operator and at the Contractor's expense.

This item shall also apply when partially or totally breaking out and removing an existing utility structure.

The rebuilding of the utility structure is covered under JB 638NT.

D. Method of Measurement

The quantity to be measured for payment shall be the number of cubic yards (CY) of concrete, reinforced concrete, brick, and mortar of the existing utility structure broken out, removed and disposed to the nearest hundredth of a cubic yard. No deductions will be made for the spaces occupied by steel reinforcement.

E. Price to Cover

The unit price bid under this item shall be a unit price per cubic yard (CY) of concrete, reinforced concrete, brick, and mortar of the existing utility structure broken out, removed and disposed. The unit price shall also cover the cost of all labor, materials, plant, equipment, insurance, and incidentals required to partially or totally break out, remove and dispose of existing utility structure. The unit price shall also include demolition of the existing utility structure, haul away and disposal of demolished materials, formwork, concrete, bricks, mortar, steel reinforcement, structural steel beams, interior hardware, exterior hardware, including frames and covers. The unit price shall further include the cost of maintaining, supporting, protecting and accommodating the integrity of all utility facilities (without disruption of service) during the work within the areas of excavation and the existing structure. All work shall comply with the plans, specifications and standards, provided by and at the directions of the facility operator.

The unit price shall include providing access to the facility operator tenants to verify and test cables before, during and after breaking out and removal of the utility and after conduit removal by the Contractor. The unit price shall include, but not limited to, opening and closing of fences; removal and replacement of temporary timber curb and opening and closing of traffic plates. Access to adjacent manholes impacted by the run is included in this item. JB 450 shall not be used in conjunction with JB 638RT as JB 638RT covers access to the work site at all times.

All pavement breaking, pavement removal and disposal, excavation, haul away, and disposal, furnish and install backfill, temporary pavement, sheeting, bracing, and all necessary incidentals shall be paid under item JB 406, only if required.

- 1. JB 406
- 2. Standard Utility Specifications and Drawings

JB 802 - SPECIAL MODIFICATION OF WORK FOR INSTALLATION OF NEW CURBS AND SIDEWALKS

A. Description

Under this Section, the Contractor shall be required to modify work methods of installing new curb and sidewalk in order to maintain, protect and accommodate the integrity of private Utility Facilities located within a zone of protection immediately beneath existing sidewalk and curb designated to be replaced under other Contract items. The zone of protection shall define an area of curb and sidewalk where: work is within the vicinity of private Utility Facilities as shown on the Special Care Excavation Plan or where utilities are encountered during construction that are within 18 inches of either face of curb and/or 12 inches of the base material of proposed curb and/or sidewalk.

B. Materials - N/A

C. Method of Operation/Construction

Once clearances have been verified by available records to the satisfaction of the facility operator, the Contractor shall exercise extreme caution to install new curb and sidewalks within zoned areas of protection. Exercising extreme caution shall mean utilizing appropriate methods of operation/construction, special operations and sequencing, and by employing hand labor, using hand held tools only, under the personal direction of the appropriate facility operator. The work shall incorporate, but not be limited by, the following restrictions:

1. Removal of Existing Curb and Sidewalk

Removal of existing curb and sidewalk material shall be performed by saw cutting the curb and sidewalk, for a depth of not less than 2", to assist the Contractor in breaking up the concrete curb and sidewalk for removal by hand. Curb and sidewalk removal shall be done with hand labor, using hand held tools only while working from adjacent undisturbed sidewalk and/or pavement. Furthermore, it shall be understood to mean that digging and/or excavating directly with power-mechanized earth moving equipment will <u>not</u> be permitted. Power mechanized earth moving equipment may only be used as a depository of material removed from the excavation by hand as described above. All equipment, methods, and maintenance and protection provisions shall require full authorization by the facility operator.

2. Preparation and Installation of New Curb and Temporary and New Sidewalk

Backfilling, filling, grading of sub base, and installation of new curb and both temporary and new sidewalk, as required under other Contract Items, shall be performed utilizing materials, equipment and methods of construction that will insure the integrity of the private utility facilities and at the same time meet all requirements for this work as specified in other sections of this contract.

3. Compaction

The Contractor shall compact all sub-grade and new sub-base materials by utilizing native and/or blended fill material, equipment and methods of construction that will ensure integrity of private Utility Facilities and at the same time meet all requirements for compaction as specified in Section 4.11 of the Standard Highway Specifications.

4. Powered Excavating Equipment Limitations

The Contractor shall not employ powered or mechanical excavating equipment within the zone of protection. Powered or mechanical excavating equipment may only be used as a depository for material removed from the excavation by hand as described above.

The Contractor shall not be permitted to store, stand and/or travel equipment/vehicles on specified unpaved zoned protection areas.

D. Method of Measurement

1. ITEM JB 802A

The quantity of "Special Care Excavation and Restoration for Sidewalk Work" to be measured for payment shall be the number of square feet (SF) of new sidewalk actually installed under other contract items within the zone of protection areas requested by the facility operator. For payment purposes, the horizontal limits for a zone of protection area shall be defined as the area designated on the plans or an area equal to the length of the designated facility multiplied by its width plus 18 inches on each side. Where overlapping of zones occur due to multiple facilities, the area will be modified to one zone measured from the outside limits. Where the 18-inch area falls beyond the curb line the outside boundary shall be the curb line.

2. ITEM JB 802B

The quantity of "Special Care Excavation and Restoration for Curb Work" to be measured for payment shall be equal to the number of linear feet (LF) of new curb actually installed under other contract items within the zone of protection areas requested by the facility operator.

E. Price to Cover

1. ITEM JB 802A

The contract price per square foot for "Special Care Excavation and Restoration for Sidewalk Work" shall be the incremental cost difference of all labor, materials, equipment, insurance and incidentals required for excavation and disposal of pavement, base and all other material to new sub-grade within and adjacent to zone of protection areas; saw cutting, grading, preparation of sub-grades, backfilling and compaction within zone of protection areas; all in accordance with the plans, the specifications and the directions of the facility operator. The price shall further include the cost of maintaining, protecting and accommodating the integrity of private Utility Facilities during the performance of sidewalk reconstruction (under other Contract Items) within zone of protection areas designated on the plans or as directed by the facility operator.

2. ITEM JB 802B

The contract price per linear foot for "Special Care Excavation and Restoration for Curb Work" shall be the incremental cost difference of all labor, materials, equipment, insurance and incidentals required to install new curbs and temporary restoration material under other Contract items, within and adjacent to zone of protection areas; all in accordance with the plans, the specifications and the directions of the facility operator. The price shall further include the cost of maintaining, protecting, and accommodating the integrity of private Utility Facilities during the performance of curb reconstruction (under other Contract Items) within zone of protection areas designated on the plans or as directed by the facility operator.

Payment for all work specified herein shall be made on a one-time basis only; no payment will be made for the same area of sidewalk or length of curb more than one time. In addition, work under these items shall not be paid in combination with other utility items.

F. References

1. Section 4.11 Standard Highway Specification

JB 803 - LINE CUT BY PNEUMATIC TOOLS IN LIEU OF SAW CUT ASSOCIATED WITH ROADWAY REMOVAL OPERATIONS

A. Description

Under this section, the Contractor shall provide all incremental labor, equipment, insurance and incidentals required to maintain, protect, support and accommodate the integrity of utility facilities that include but are not limited to oil o static facilities, and any other facilities of various sizes and configurations paralleling or crossing proposed saw cut areas located within a zone of protection associated with roadway removal operations, as determined by the utility operator. Utility facilities which cross under and between the saw cut area are included within this item. The work shall be performed in accordance with the contract plans, the specifications, and as encountered during construction and determined by the facility operator(s).

B. Materials - N/A

C. Method of Construction

The Contractor shall maintain, protect, support and accommodate the integrity of all utility facilities of various sizes and configurations paralleling or crossing the saw cut area within a zone of protection as determined by the Facility Operator, during the roadway saw cut. The facility operator(s) shall identify the locations of all utilities within the contract area as required by New York State Industrial Code Rule 753. As provided by the Rule, the Contractor shall use pneumatic tools to line cut the pavement in lieu of saw cut by machine. It is the sole discretion of the facility operator(s) to determine relationships and/or dimensions, and advise the Contractor to proceed with pneumatic tools to line cut existing roadway structure.

D. Method of Measurement

The quantity to be measured for payment shall be the number of linear feet of line cut performed by pneumatic tools measured along the length of cut. The contract item specified under this section shall not be measured for payment in conjunction with other types of utility items. Modifications to work methods required in areas between zones of protection for multiple utilities or JB facilities shall not be measured for payment and are included in the price bid for this item.

JB 803.1 Line cut Asphalt Roadway (LF)

JB 803.2 Line cut any combination of Asphalt and Concrete Roadway (LF)

JB 803.3 Line cut any combination of Asphalt, Concrete, and Belgium Block (LF)

E. Price to Cover

The unit price per linear foot shall include the incremental cost for all labor, equipment, insurance and incidentals required to maintain, protect, support and accommodate the integrity of utility facilities paralleling or crossing the saw cut area associated with the removal of roadway designated for protection of utilities by the facility operator(s).

The unit price shall also include any additional cutting, removing and disposing of roadway materials; and any backfill that may be required to support, protect, maintain and accommodate the integrity of utility facilities. The price shall also include the incremental cost for providing all vehicular and pedestrian traffic maintenance necessary to perform the work.

The Contractor shall be responsible for any and all damages resulting from and/or due to saw cutting operations that are not performed in accordance with the specifications.

F. References

1. NYS Industrial Code Rule 753

JB 351T - UTILITY POLE SUPPORTS

A. Description

This section describes the temporary supports for utility poles at locations directed by the facility operator(s) in consultation with the Resident Engineer, in order to maintain such poles in their existing upright position without disturbing attached wires and equipment. The Contractor shall provide all labor, material, equipment, insurance, and incidentals required to construct, install and maintain an effective support system that will meet the stated objective.

B. Materials

All materials required to construct and maintain an effective support system shall be supplied by the contractor and approved by the facility operator.

C. Method of Construction

Where directed by the utility representative, the Contractor shall furnish, install and remove utility pole supports and maintain utility poles as shown on Sketch JB 351. Alternate methods proposed by the Contractor will be permitted if approved by the facility operator.

D. Method of Measurement

The quantity of utility pole supports to be measured for payment shall be the number of utility poles supported. The Contractor will be paid only once for each utility pole supported and maintained no matter how many different construction operations have an impact on the pole.

E. Price to Cover

The price shall cover the cost of all labor, material, equipment, insurance, and incidentals necessary to furnish, install, maintain and remove utility pole supports to completely support, maintain, protect, and accommodate the integrity of utility poles without disruption of service to customers. The price bid shall also include all additional impact cost associated with working around utility pole supports, poles and appurtenances.

Separate payment will be made for the protection of Overhead Facilities under the Item JB 350T/TWC

- 1. Sketch JB 351T
- 2. JB 350T/TW

JB 402T.3 - ACM REMOVAL AND DISPOSAL OF VERIZON/ECS CONDUITS WITH ASBESTOS CONTAINING MATERIAL TRANSITE PIPES (ACM-TP) UP TO AND INCLUDING 4" DIAMETER

A. <u>Description</u>

Under this item the contractor shall provide all labor, equipment, transportation, insurance and incidentals to remove and dispose of asbestos containing material transite pipe (ACM-TP).

The contractor shall strictly adhere to all environmental requirements and work practices and notifications specified under construction details.

The transite conduits (ACM-TP) to be removed contain active cables and these cables will remain active during the transite conduits removal.

All removal and disposal of ACM-TP shall be done by pre-qualified contractors (or sub-contractors) as specified under method of construction.

B. Materials

The contractor shall supply separate dumpsters to be used exclusively for the removal and disposal of the ACM-TP and all other materials such as bagging, dumpster linings, respirators and filters, enclosures and all other incidental material required for the removal and disposal of the Verizon/ECS ACM-TP in accordance with laws, rules and regulations of Federal, State or local agencies.

C. Method of Construction

a. Work Scope

Removal of concrete encased conduits shall be accomplished by hand held chipping hammers. The removal should be in a pre-identified operation in order to minimize the potential release of airborne asbestos fibers from the ACM-TP.

b. Notification And Variance

Verizon/ECS is required by the New York City Department of Environmental Protection (NYCDEP) to obtain a site specific variance.

The contractor shall prepare the variance application letter and the NYCDEP Form ACP-9 and will submit them to the NYCDEP not sooner than four (4) weeks prior to the start of the ACM-TP removal.

The contractor is responsible for preparing the NYCDEP Form ACP-7 together with NYCDEP Form ACP-9 as the applicant and providing these forms to Verizon/ECS for review and signature prior to submittal to the NYCDEP seven

of 3 10/7/2021

(7) weeks prior to the commencement of the project (Notice to begin construction).

The contractor shall prepare the New York State Department of Labor (NYSDOL) notification Form DOSH-483 prior to submittal to the NYSDOL at lease four (4) weeks prior to the commencement of the project.

The contractor shall prepare the United States Environmental Protection agency (USEPA) Notification of Demolition and Renovation form for submittal four (4) weeks prior to the commencement of the project.

c. Vendor Prequalification

All subcontracted environmental parties which shall include but not be limited to asbestos abatement contractor, project monitoring firm, air sampling and analytical contractor can be selected from Verizon's currently approved vendor lists. Should the contractor elect to use his own list, that information shall be provided to Verizon/ECS for review/ approval at least four (4) weeks prior to date the ACP-7 form is submitted to Verizon.

d. Waste Transport and Disposal

The ACM-TP that is removed will be disposed of as ACM waste at an asbestos landfill. This landfill site shall be selected from one of Verizon's list of approved disposal sites. The contractor will identify and obtain approval from Verizon for the transporter. The contractor can select one of the Verizon's currently approved transporters, or alternatively select a transporter of its own. Should the contractor elect to use latter, that information shall be provided to Verizon/ECS for review/approval at least 4 weeks prior to the date the ACP-7 is submitted to Verizon.

An original of the asbestos waste manifest is to be provided to the Verizon/ECS representative for all shipments that leave the work site. A signed copy (by the selected landfill) of the waste manifest is to be provided to Verizon/ECS not later than 10 days from the date the shipment leaves the site.

e. Exhibits

The forms are a component part of this item.

1-NYCDEP Form ACP-7 2-NYCDEP Form ACP-9R1 3-NYSDOL Form DOSH-483 4-USEPA - Notification Form

f. Work Plan

- 1. For this item the contractor must submit to Verizon/ECS for review and approval a detailed site specific work plan.
- 2. The contractor must submit to Verizon/ECS for review and approval any alternate proposals for variance requested from Regulatory Statutes (NYSDOL & NYCDEP).

2 of 3

10/7/202

- 3. The contractor shall provide all sampling and laboratory analysis required under the Industrial Code Rule 56 Subpart 17 and all applicable Blanket Variances. All sampling and analysis shall be performed by a firm independent from the Contractor. The price for the cost for compliance air monitoring sampling and analysis shall be included in the price bid for listed items.
- 4. Within five (5) calendar days of the receipt of the results of any part of the compliance air sampling and analysis, the Contractor shall forward a copy of those results (showing the name and address of the laboratory, the type of test performed, the method of measurement and all information normally relevant to sampling and analysis of asbestos remediation procedure) to Verizon/ECS onsite representative.

g. Project Folder

Upon completion of the abatement, the Contractor shall provide a complete job folder with the following documents, which shall include chain of custody records:

- a. Copy of Supervisor/Handler certifications
- b. Copy of the Subcontractor's Enclosure Entry Permit
- c. Result of Analysis for All Bulk Samples, Air and Clearance Monitoring
- d. Copy of all Notifications (City, State, Federal)
- e. Copy of the Vendor's Certificate of Insurance
- f. Copy of the Waste Transporter Permit
- g. Signed Asbestos Waste

D. Method of Measurement

Payment under this item shall be paid for by the linear foot (L.F.) of each conduit removed. A linear foot of conduit shall be defined as one (1) single conduit up to and including 4" nominal diameter measured along its longitudinal axis that has been broken out and removed.

E. Price to Cover

The unit price per linear foot (L.F.) shall cover the actual costs of all supervision, labor, insurance, (including asbestos liability insurance), materials and equipment necessary to complete the work. The Contractor shall cover the cost of preparing variance application, all filing fees and will submit the application with associated fees to the NYCDEP for processing.

Any contractor's alternative proposals for variance requested from regulatory statutes (NYSDOL & NYCDEP) shall be also included in the actual cost.

Excavation and backfill shall be paid for under JB 401.

F. References

N/A

JB 405 - EXCAVATION FOR INSTALLATION OF UTILITY FACILITIES

A. Description

Under this section, the Contractor shall provide all labor, materials, equipment, insurance and incidentals necessary to excavate, maintain trenches and backfill for the installation of new utility facilities including but not limited to:

- 1. Conduits
- 2. Non-cost sharing gas facilities
- 3. Steam mains
- 4. Steel pipe(s)

The trench to be excavated shall be determined by the size of the utility facility to be installed. The work shall be performed in accordance with applicable specifications, at the direction of the facility operator.

B. Materials

All materials used to excavate and prepare trenches shall be supplied by the Contractor and be approved by the facility operator.

C. Methods of Construction

Excavation - The Contractor shall saw cut and/or break and remove existing roadway which may include but is not limited to, asphalt, concrete and cobblestone, utilizing approved equipment that leaves a neat straight joint line along the juncture with subsequently replaced pavement. The Contractor shall be permitted to excavate utilizing a combination of machine and hand excavation, as field conditions warrant and as directed by the facility operator. The trench shall be adjusted so as to provide a nominal cover as defined in the specifications for the facility being installed over the new utility facilities or as required based on field conditions, applicable specifications, or as directed by the facility operator. The width of the trench shall be as directed by the facility operator or as shown on Sketch JB 603T (ECS only). The bottom of the trench shall be graded smooth with a minimum cushion of 3 inches of backfill material or in conformance with applicable specification and be compacted, to minimize initial settlement and to avoid "point" support of new utility facilities. All stones projecting into the trench bottom shall be removed, and the voids backfilled before the new utility facilities are installed. Where streets are not to final grade, the cover shall be measured from the final grade, or the existing grade. whichever provides the deeper trench. Excavation in the vicinity of utilities and other structures shall be performed using hand tools. The contractor shall properly dispose of all materials excavated away from site. Size and location of excavation shall be as directed by the facility operator. Trenches shall be excavated to a depth and size necessary to facilitate the installation of the new utility facility and in conformance with the applicable specification. All existing facilities that are encountered during trench excavating shall be protected in a manner suitable to the facility operator. Tight sheeting shall be used, as required, based on field conditions and/or when the depth of excavation is equal to or greater than five feet. Skeleton type sheeting will not be permitted. The sheeting required shall be furnished and installed in full compliance with the State of New York and Federal Safety Code requirements and in compliance with applicable specifications and/or as directed by the facility operator.

Care shall be taken that no existing utility facilities or other structures are broken or damaged. Contractor shall excavate all material encountered necessary to facilitate the installation of the new utility facilities, and as directed by the facility operator. Care should be taken to avoid damage to existing utility facilities and structures, and to pavements and their foundations, and to avoid caving or sliding banks within the excavation.

- 2. Maintenance of Trench Excavation Excavated trenches shall be maintained free of debris and kept dry by the contractor. In order to accomplish this, contractor shall, upon completion of excavation and placement of sheeting (as required and/or if depth is equal to or greater than five feet), furnish and install adequate steel plates, as directed by the facility operator, and posting over the excavated trenches and shall temporarily remove all equipment debris and workers, and relocate barricades in order to open the full width of street to traffic during non-working hours, as required based on DOT requirements. The Contractor shall then, at no additional cost, relocate such barricades barrels, cones and other warning devices and remove steel plates, as and when directed by the facility operator to facilitate the installation of the new utility facility. When work is being performed and the excavations are not covered with steel plates, the Contractor shall provide complete and safe access to the trench as may be required, and shall provide construction barricades and maintain traffic at all times as shown or as directed by the facility operator. Upon completion of installation of the new utility facility, the trench excavation shall be backfilled by the contractor in accordance with Contract requirements and all backfill material shall conform to contract specifications for such purpose.
- 3. <u>Pavement and Sidewalk Restoration</u> After backfilling is completed, the contractor shall install temporary pavement consisting of six inches (6") thick asphaltic concrete mixture in roadway areas or a two inches (2") thick asphaltic concrete mixture in sidewalk areas in order to maintain existing pedestrian and vehicular traffic. This temporary pavement shall be maintained until permanent replacement as specified in contract.

D. Method of Measurement

The quantity to be measured for payment shall be the number of cubic yards (C.Y.) of trench actually excavated and backfilled as directed by the facility operator or as shown on Sketch JB 603T for JB 603T Items. The volume occupied by existing pipes or other structures will not be deducted from the total volume measured.

- JB 405.1 Trench Excavations for installation of Utility Facilities with total depths less than five feet (C.Y.)
- JB 405.2 Trench Excavations for Utility Facilities with total depths equal to or greater than five feet (C.Y.)

E. Price to Cover

The unit price bid for the various trench excavation items shall include the cost of all labor, materials, equipment, insurance, and incidentals necessary to completely expose, protect and maintain the integrity of the facilities without disruption of service to the customers and in accordance with the contract documents. The price shall also include, installation of traffic plates as well as opening and closing of plates as may be required in order to provide access to trench; installation, removal and maintenance of tight sheeting as required; cutting, breaking and removing various thickness of surface and base pavement; excavation by hand to expose

existing structures; furnishing, placing and compacting clean backfill following installation of utility facility in compliance with DOT requirements. Any required removing, trucking, storing, and disposing of material shall be deemed included in the unit price. The price shall also include the cost of providing temporary pavement restoration. Permanent pavement restoration shall be paid under city items. The price shall also include the cost of locating and protecting all utilities encountered as required.

Clean backfill material in accordance with specifications shall be used around gas facilities and critical facilities shall be paid for under item JB 303.

F. References

- 1. Item JB 303
- 2. Sketch JB603T
- 3. Con Edison Specifications, latest revisions

CEHSP S13.00 - Excavation and Trenching

JB 603T - FURNISH AND INSTALL TELECOMMUNICATIONS CONDUITS

A. Description

Under this Section, the Contractor shall provide all labor, materials, equipment, insurance, and incidentals required to procure and install conduit for the purpose of installing the facility operator's utilities. Conduit runs shall be as shown on the contract drawings or as specified by the facility operator in consultation with the Resident Engineer.

B. Materials

Conduit shall consist of:

PVC - 2" and 4" diameter or 1 $\frac{1}{4}$ " Quad, Type "C" as supplied by American Pipe and Plastics or approved equal

Steel - 4" diameter, ASTM A53, Schedule 40 or approved equal

All conduit including sleeves, couplings, bends, pulling lines, etc. shall be supplied by the Contractor and approved by the facility operator in consultation with the resident Engineer.

The Contractor shall supply all material (Mortar, Brick, etc.) to make repairs to opening(s) as approved by the facility operator in consultation with the Resident Engineer.

C. Method of Construction

The Contractor shall install the specified conduit(s) then rod, mandrel and wire (install pulling line) the new conduits. When conduit pipes are to be connected to existing underground ducts, manholes, or boxes, the Contractor, using hand-held tools only, shall cut existing conduit, to pick-up existing underground conduits with new conduits, make openings into manholes or boxes, install/connect the conduit, and make repairs to seal the openings in the structure.

Steel pipe shall be used for shallow cover and crossing or paralleling steam mains as directed by the facility operator in consultation with the Resident Engineer.

When the facility operator required a combination of conduit types and materials the facility operator will define the configuration of the conduit system and the location of each type within the conduit bank. All conduit shall be spaced 1 $\frac{1}{2}$ " both vertically and horizontally from the adjacent conduit(s). All conduits shall be encased in lean concrete (fc = 1200 to 1500 psi maximum) which shall extend 2" beyond each face of the conduit formation, above and each side of the conduit formation.

If due to subsurface conditions, the cover is less than 20" from finished grade, the duct shall be protected with steel plates furnished by the facility operator(s) and measured for payment under Item JB 403.

The work shall be performed in accordance with the contract plans, specifications, and at the directions of the facility operator in consultation with the Resident Engineer.

D. Methods of Measurement

The quantity to be measured for payment shall be the number of linear feet (LF) of conduit trench for which conduit was furnished and installed:

- 1. 603T.1 Install 1 ea. 2", 4" or 1 1/4" Quad" Conduit (PVC or Steel) in any combination
- 2. 603T.2 Install 2 ea. 2", 4" or 1 1/4" Quad Conduits (PVC or Steel) in any combination
- 3. 603T.3 Install 4 ea. 4" or 1 1/4" Quad Conduits (PVC or Steel) in any combination
- 4. 603T.4 Install 6 ea. 4" or 1 1/4" Quad Conduits (PVC or Steel) in any combination
- 5. 603T.5 Install 8 ea. 4" or 1 1/4" Quad Conduits (PVC or Steel) in any combination
- 6. 603T.6 Install 12 ea. 4" or 1 1/4" Quad Conduits (PVC or Steel) in any combination
- 7. 603T.7 Install 15 ea. 4" or 1 1/4" Quad Conduits (PVC or Steel) in any combination
- 8. 603T.8 Install 24 ea. 4" or 1 1/4" Quad Conduits (PVC or Steel) in any combination
- 9. 603T.9 Install 30 ea. 4" or 1 1/4" Quad Conduits (PVC or Steel) in any combination

A Quad, consisting of four 1 ½" conduits shall be supplied as one unit. For purposes of measurement and payment each quad unit of four 1 ½" ducts shall be counted as one duct.

For any equivalent combination not fitting the above categories payment shall be based on the next higher category.

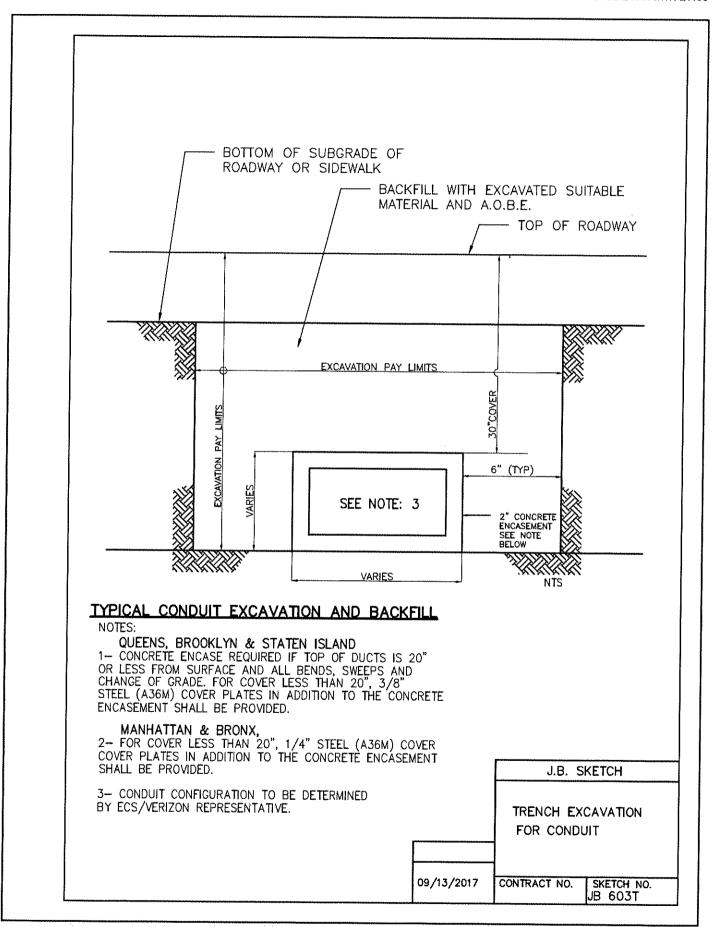
E. Price to Cover

The unit price per linear foot of Conduit trench shall cover the cost of all labor, materials, equipment, insurance and incidentals necessary to furnish, install, rod, rope, and perform any other associated work required to install the conduit completely in place. Where conduits are to be connected to ducts, manholes or boxes, the cost of cutting and/or breaking into the ducts, manholes or boxes, installing and sealing the conduit, including duct plugs; and making repairs to the openings in the structure shall be considered as included in the unit price bid for the installation of the conduit. All acceptance testing, including passing a mandrill with a diameter of 1/8" less than the inside diameter of the duct through the entire length of the duct, as required by the facility operator shall be considered as included in the unit price.

Payment for trench excavation shall be paid under Item JB 405.

Steel protection plates shall be paid for under Item JB 403T

- Sketch JB 603T
- 2. Item JB 405
- 3. American Pipe and Plastics, P.O. Box 577, Binghamton, N.Y. 13902



JB 636 M - MODIFICATION OF WORK METHODS TO ACCOMMODATE UTILITY HARDWARE DURING PAVEMENT MILLING AND RESURFACING OPERATIONS

A. Description

Under this section, the Contractor shall provide all labor, materials, equipment, insurance, and incidentals required to maintain, protect, and accommodate the integrity of utility hardware during pavement milling and resurfacing operations. Hardware includes castings, frames, and covers on utility structures, valve box cover castings, concrete collars around steam castings, and all other hardware protecting utility facilities.

B. Materials - N/A

C. Method of Construction

Removal of existing pavement around utility hardware shall be performed by the Contractor with extreme caution by utilizing appropriate methods of operation, by employing specialized construction equipment, and by special operations and sequencing.

The Contractor shall not mill existing pavement within 12" of the perimeter of utility hardware. Removal of pavement within 12" of the perimeter of utility hardware shall be by cutting with pavement breakers or other methods as proposed by the Contractor. All methods shall be presented to the facility operator and the Resident Engineer by the Contractor prior to the start of construction and shall be approved by the facility operator in consultation with the Resident Engineer.

During removal of existing pavement and for the duration of project, the Contractor shall protect utility hardware from damage by the Contractor's operations and traffic. Contractor shall also provide all necessary protection to pedestrians to prevent injury to pedestrians when crossing utility hardware during the project. Utility street hardware damaged by the Contractor or others during the project shall be replaced by the Contractor at Contractor's expense.

The Contractor shall not place any paving materials over utility hardware during the project and shall maintain free and unobstructed access to all structures at all times. The contractor shall maintain all covers free of debris and protect the covers, if necessary, from residue that results from the paving operation.

D. Method of Measurement

The quantity to be measured for payment shall be the number of utility hardware units (ea) in each size group actually adjusted as specified under each item. The size of each hardware unit, measured in width, shall be defined as either, the diameter of the exposed edge of the casting, the exposed edge of elliptical castings measured along the major axis, or the exposed edge of the longest side of rectangular frames.

Item 636 MA – Modification of Work Methods to Accommodate Utility Hardware (Under 7" Width)

Item 636 MB - Modification of Work Methods to Accommodate Utility Hardware (7" to under 14" Width)

Item 636 MC - Modification of Work Methods to Accommodate Utility Hardware (14" to under 30" Width)

Item 636 MD – Modification of Work Methods to Accommodate Utility Hardware (30" to under 34" Width)

Item 636 ME – Modification of Work Methods to Accommodate Utility Hardware (34" to under 41" Width)

Item 636 MG – Modification of Work Methods to Accommodate Utility Hardware (41" to under 75" Width)

Item 636 MH – Modification of Work Methods to Accommodate Utility Hardware (75" to under 125" Width)

Item 636 MI – Modification of Work Methods to Accommodate Utility Hardware (125" to under 170" Width)

Item 636 SMB - Modification of Work Methods to Accommodate Utility Steam Hardware (Under and including 8" Width)

Item 636 SMC - Modification of Work Methods to Accommodate Utility Steam Hardware (Above 8" to 34" Width)

E. Price to Cover

The price to modify work methods to accommodate Utility Hardware during pavement milling and resurfacing operations shall include the cost of all incremental labor, materials, time, equipment, insurance and incidentals required for removal and disposal of existing pavement, installation and compaction of base and wearing course materials, installation and compaction and removal of temporary asphalt concrete mixture, tack coating; in accordance with the plans, the specifications and the directions of the facility operator in consultation with the Resident Engineer. The price to cover shall further include the cost of maintaining, protecting, and accommodating the integrity of utility street hardware during the project and during the performance of milling and resurfacing and the incremental additional work and effort made necessary to protect pedestrians from injury when crossing utility hardware during the project. The price to cover shall further include additional areas of modification of work methods beyond 12" of the perimeter of the utility street hardware due to the milling equipment and the location of other utility hardware, city street hardware, utility poles, street lights, traffic signals, curbs, sidewalks, medians, guide rails, pavement stops, cobblestones, and pavers. The price to cover for Items 636 SMB and 636 SMC shall also include modification of work methods due to existing concrete collars surrounding these castings.

Payment for all work herein specified shall be made on a one-time basis only; no payment for work herein specified shall be made for the same area more than one time. Adjustment to utility hardware shall be paid for under the appropriate JB 636E item.

JB 798 - MODIFICATION OF NON CONCRETE YOKE TROLLEY STRUCTURES REMOVAL WHEN CROSSING UTILITY FACILITES

A. Description

This JB item shall only be applied to trolley structure systems that do not contain concrete yoke foundations. This JB item shall only be used for trolley systems that have rails and wood ties only.

Under this section, the Contractor shall provide all incremental labor, equipment, insurance and incidentals required to maintain and protect and accommodate the integrity of utility facilities that include but are not limited to:

- 1. Conduits:
- 2. Conductors:
- 3. Concrete encased Conduit banks;
- 4. Steel Pipes; Steam Facilities;
- 5. Oil-o-static Facilities:
- 6. Non-cost Sharing Gas Facilities;
- 7. Steam Facilities:

of various sizes and configurations crossing trolley structures at various angles located within a zone of protection, as indicated on Sketch JB 798, during the removal of trolley structures and subsequent backfilling operations. Utility facilities that run parallel to trolley structures are not included within this item and will be paid for under the appropriate JB item. The work shall be performed in accordance with the contract plans, the specifications, and as encountered during construction and directed by the facility operator.

B. Materials - N/A

C. Method of Construction

The Contractor shall maintain, protect, and accommodate the integrity of all utility facilities of various sizes and configurations crossing trolley structures within a zone of protection as indicated in Sketch JB 798, during removal of trolley structures and subsequent backfilling and compaction operations under other contract item(s). The facility operator shall identify the locations of all utilities within the contract area as required by New York State Industrial Code Rule 753. As provided by the Rule, the Contractor shall use hand excavation methods (pick and shovel or hand held power tools) directly below the pavement base to expose the utility and ascertain the numerical relationships and/or dimensions of these utilities with respect to the proposed excavation. Contractor shall perform test pits at locations determined by the facility operator to expose utility as specified in JB 400. Upon exposing the affected utilities sufficiently, and at the sole discretion of the facility operator to determine relationships and/or dimensions, the Contractor shall be permitted to proceed with care to remove existing trolley structure within the zone of protection whose limit shall be defined as a distance of 24 inches from the outside face of each utility crossing.

D. Method of Measurement

The quantity to be measured for payment shall be the number of linear feet of modified trolley structure removal within the zone of protection as indicated on JB Sketch 798, measured along the centerline of trench. The trench is defined as one track set containing two rails. The zone of protection shall be defined, for the purpose of this agreement, as the boundary/area designated on the plans or a boundary/area 24 inches to either side of each of the designated facilities, based upon available records and/or information obtained from prior or new test pits, or any combination thereof. Where overlapping of the zones occurs due to multiple facilities, the boundary/area shall be modified to one zone measured from the outside limits. The contract item specified under this section shall not be measured for payment in conjunction with other types of utility items. Modifications to work methods required in areas between zones of protection for multiple utilities or JB facilities shall not be measured for payment and are included in the price bid for this item.

E. Price to Cover

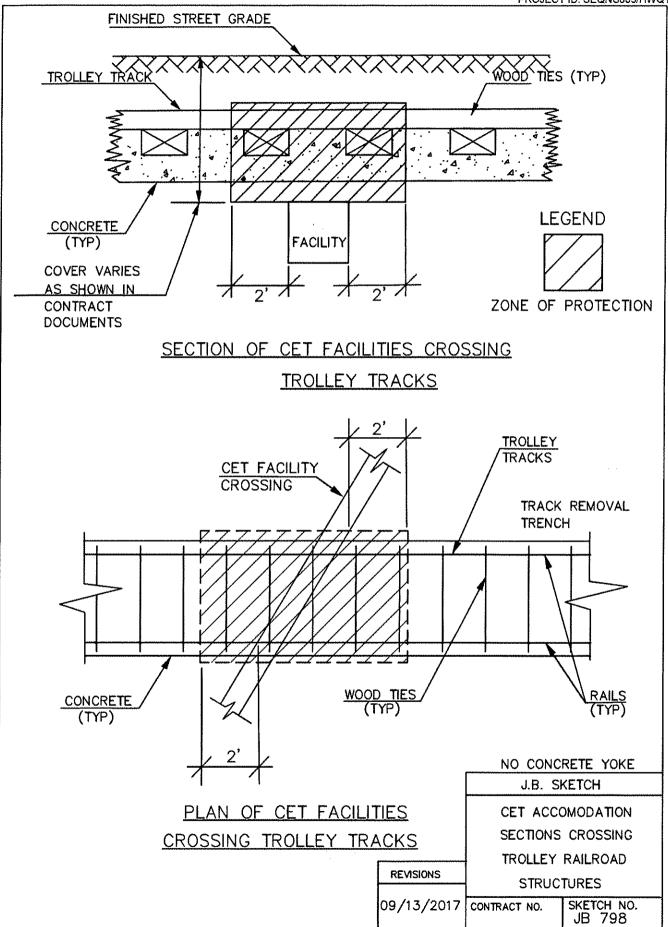
The unit price per linear foot shall include the incremental cost for all labor, equipment, insurance and incidentals required to maintain and protect and accommodate the integrity of utility facilities during the removal of trolley structures (including rails, timber ties, trolley conduits and main conduit), and backfilling and compacting within a zoned area designated for protection of utilities by the facility operator.

The price shall include any additional cutting, removing and disposing of roadway materials; hand or machine excavation; trucking and disposing of excavated materials, installation and removal of sheeting; and furnishing, installing and compacting backfill that may be required to support, protect, maintain and accommodate the integrity of utility facilities. The price shall also include means to ascertain the numerical relationship between utility and the trolley structure and the incremental cost for providing all vehicular and pedestrian traffic maintenance necessary to perform the work.

The Contractor shall be responsible for any and all damages resulting from and/or due to trolley demolition operations that are not performed in accordance with the specifications.

When this work is performed within a mass excavation area, a credit will be taken for the removed trolley structure.

- 1. NYS Industrial Code Rule 753
- 2. Sketch JB 798



JB 799 - MODIFICATION OF NON CONCRETE TROLLEY STRUCTURES REMOVAL PARALLEL TO UTILITY FACILITIES

A. <u>Description</u>

This JB item shall only be applied to trolley structure systems that do not contain concrete yoke foundations. This JB item shall only be used for trolley systems that have rails and wood ties only.

Under this section, the Contractor shall provide all incremental labor, equipment, insurance and incidentals required to maintain, protect, support and accommodate the integrity of utility facilities that include but are not limited to:

- 1. Conduits;
- 2. Conductors;
- 3. Concrete encased Conduit banks;
- 4. Steel Pipes; Steam Facilities;
- 5. Oil-o-static Facilities: and
- 6. Non-cost Sharing Gas Facilities;
- 7. Steam Facilities.

of various sizes and configurations paralleling or encroaching trolley structures located within a zone of protection, as indicated on the Plans or as directed by the field representative, during all trolley structure removal operations and subsequent backfilling operations. Utility facilities which cross over, under and between the trolley structures are not included within this item and will be paid for under the appropriate JB item. The work shall be performed in accordance with the contract plans, the specifications, and as encountered during construction and directed by the facility operator(s).

B. Materials - N/A

C. Method of Construction

The Contractor shall maintain, protect, support and accommodate the integrity of all utility facilities of various sizes and configurations paralleling or encroaching trolley structures within a zone of protection as indicated on the Plans or as directed by the field representative, during removal of trolley structures and subsequent backfilling and compaction operations under other contract item(s). The facility operator(s) shall identify the locations of all utilities within the contract area as required by New York State Industrial Code Rule 753. As provided by the Rule, the Contractor shall use hand excavation methods (pick and shovel or hand held power tools) directly below the payement base to expose the utility and ascertain the numerical relationships and/or dimensions of these utilities with respect to the proposed excavation. Contractor shall perform test pits at locations determined by the facility operator to expose utility as specified in JB 400. Upon exposing the affected utilities sufficiently, and at the sole discretion of the facility operator(s) to determine relationships and/or dimensions, the Contractor shall be permitted to proceed with care to remove existing trolley structure within the zone of protection whose limit shall be defined as a distance of 24 inches from the outside face of each utility to the edge of the trolley structure.

D. Method of Measurement

The quantity to be measured for payment shall be the number of linear feet of modified trolley structure removal within the zone of protection as indicated on the plans, measured along the centerline of trench. The trench is defined as one track set containing two rails. The contract item specified under this section shall not be measured for payment in conjunction with other types of utility items. Modifications to work methods required in areas between zones of protection for multiple utilities or JB facilities shall not be measured for payment and are included in the price bid for this item.

E. Price to Cover

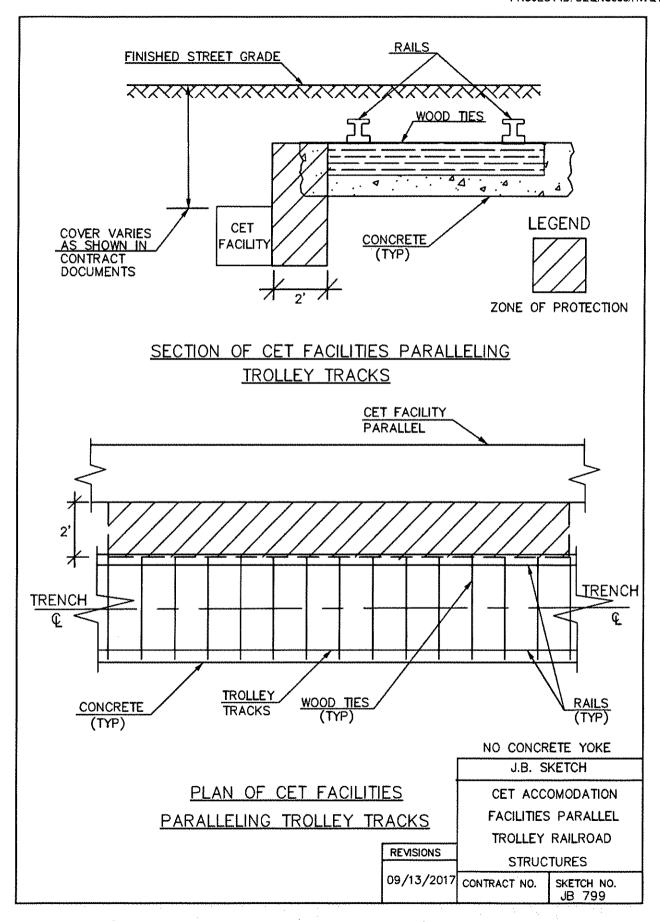
The unit price per linear foot shall include the incremental cost for all labor, equipment, insurance and incidentals required to maintain, protect, support and accommodate the integrity of utility facilities paralleling or encroaching trolley structures during the removal of trolley structures (including rails, timber ties, trolley conduits, and main conduits), and backfilling and compacting within a zoned area designated for protection of utilities by the facility operator(s).

The unit price shall also include any additional cutting, removing and disposing of roadway materials; hand or machine excavation; trucking and disposing of excavated materials, installation and removal of sheeting; and furnishing, installing and compacting backfill that may be required to support, protect, maintain and accommodate the integrity of utility facilities. The price shall also include means to ascertain the numerical relationship between utility and the trolley structure, and the incremental cost for providing all vehicular and pedestrian traffic maintenance necessary to perform the work.

The Contractor shall be responsible for any and all damages resulting from and/or due to trolley demolition operations that are not performed in accordance with the specifications.

When this work is performed within a mass excavation area, a credit will be taken for the removed trolley structure.

- NYS Industrial Code Rule 753
- 2. Sketch JB 799



JB 800 - MODIFICATION OF CONCRETE YOKE TROLLEY STRUCTURES REMOVAL WHEN CROSSING UTILITY FACILITES

A. Description

This JB item shall only be applied to trolley structure systems that contain concrete yoke foundations. This JB item shall not be used for trolley systems that have rails and wood ties only.

Under this section, the Contractor shall provide all incremental labor, equipment, insurance and incidentals required to maintain and protect and accommodate the integrity of utility facilities that include but are not limited to:

- 1. Conduits
- 2. Conductors
- 3. Concrete encased conduit banks
- 4. Steel pipes
- 5. Oil-o-static facilities
- 6. Non-cost Sharing Gas Facilities and
- 7. Steam Facilities

of various sizes and configurations crossing trolley structures at various angles located within a zone of protection, as indicated on Sketch JB 800, during the removal of trolley structures and subsequent backfilling operations. Utility facilities that run parallel to trolley structures are not included within this item and will be paid for under the appropriate JB item. The work shall be performed in accordance with the contract plans, the specifications, and as encountered during construction and directed by the facility operator.

B. Materials - N/A

C. Method of Construction

The Contractor shall maintain, protect, and accommodate the integrity of all utility facilities of various sizes and configurations crossing trolley structures within a zone of protection as indicated in Sketch JB 800, during removal of trolley structures and subsequent backfilling and compaction operations under other contract item(s). The facility operator shall identify the locations of all utilities within the contract area as required by New York State Industrial Code Rule 753. As provided by the Rule, the Contractor shall use hand excavation methods (pick and shovel or hand held power tools) directly below the pavement base to expose the utility and ascertain the numerical relationships and/or dimensions of these utilities with respect to the proposed excavation. Contractor shall perform test pits to expose the utilities as specified under JB 400. Upon exposing the affected utilities sufficiently, and at the sole discretion of the facility operator to determine relationships and/or dimensions, the Contractor shall be permitted to proceed with hand held power tools to remove existing trolley structure within the zone of protection whose limit shall be defined as a perimeter located 24 inches from the outside face of each utility crossing.

D. Method of Measurement

The quantity to be measured for payment shall be the number of linear feet of modified trolley structure removal within the zone of protection as indicated on JB Sketch 800, measured along the centerline of trench. The trench is defined as one track set containing two rails. The zone of protection shall be defined, for the purpose of this agreement, as the boundary/area designated on the plans or a boundary/area 3 feet to either side of each of the designated facilities, based upon available records and/or information obtained from prior or new test pits, or any combination thereof. Where overlapping of the zones occurs due to multiple facilities, the boundary/area shall be modified to one zone measured from the outside limits. The contract item specified under this section shall not be measured for payment in conjunction with other types of utility items. Modifications to work methods required in areas between zones of protection for multiple utilities or JB facilities shall not be measured for payment and are included in the price bid for this item.

E. Price to Cover

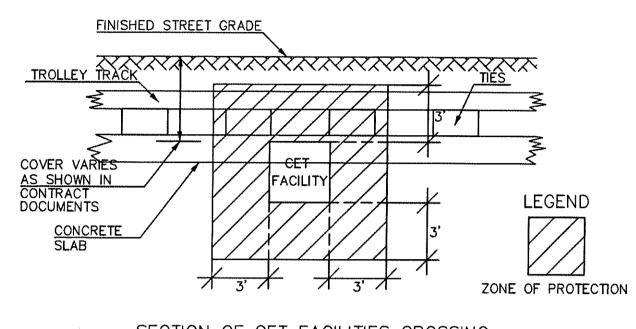
The unit price per linear foot shall include the incremental cost for all labor, equipment, insurance and incidentals required to maintain and protect and accommodate the integrity of utility facilities during the removal of trolley structures (including rails, timber ties, yokes, trolley conduits, main conduit, rail and yoke foundations), and backfilling and compacting within a zoned area designated for protection of utilities by the facility operator.

The unit price shall also include any additional cutting, removing and disposing of roadway materials; hand or machine excavation; trucking and disposing of excavated materials, installation and removal of sheeting; and furnishing, installing and compacting backfill that may be required to support, protect, maintain and accommodate the integrity of utility facilities. The unit price shall also include the incremental cost for providing all vehicular and pedestrian traffic maintenance necessary to perform the work.

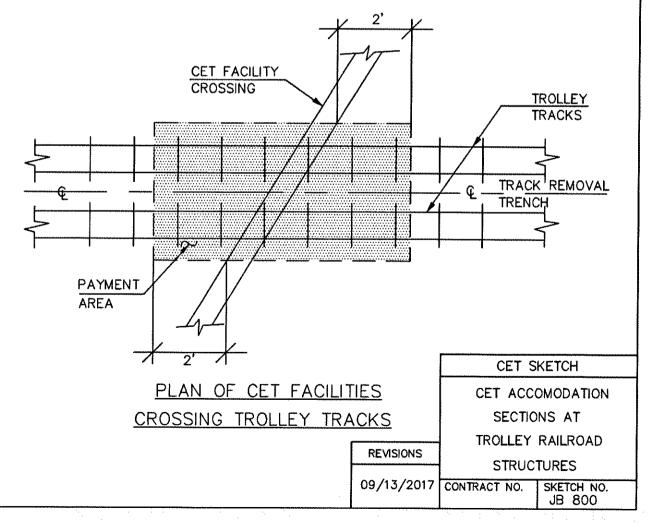
The Contractor shall be responsible for any and all damages resulting from and/or due to trolley demolition operations that are not performed in accordance with the specifications.

When this work is performed within a mass excavation area, a credit will be taken for the removed trolley structure.

- 1. NYS Industrial Code Rule 753
- 2. Sketch JB 800



SECTION OF CET FACILITIES CROSSING TROLLEY TRACKS



JB 801 - MODIFICATION OF CONCRETE YOKE TROLLEY STRUCTURES REMOVAL PARALLEL TO UTILITY FACILITIES

A. Description

This JB item shall only be applied to trolley structure systems that contain concrete yoke foundations. This JB item shall not be used for trolley systems that have rails and wood ties only.

Under this section, the Contractor shall provide all incremental labor, equipment, insurance and incidentals required to maintain, protect, support and accommodate the integrity of utility facilities that include but are not limited to:

- 1. Conduits
- 2. Conductors
- 3. Concrete encased conduit banks
- 4. Steel pipes
- 5. Oil-o-static facilities
- 6. Non-cost sharing gas facilities and
- 7. Steam facilities

of various sizes and configurations paralleling or encroaching trolley structures located within a zone of protection, as indicated in sketch JB 801 or as directed by the field representative, during all trolley structure removal operations and subsequent backfilling operations. Utility facilities which cross over, under and between the trolley structures are not included within this item and will be paid for under the appropriate JB item. The work shall be performed in accordance with the contract plans, the specifications, and as encountered during construction and directed by the facility operator(s).

B. Materials - N/A

C. Method of Construction

The Contractor shall maintain, protect, support and accommodate the integrity of all utility facilities of various sizes and configurations paralleling or encroaching trolley structures within a zone of protection as indicated in sketch 801 or as directed by the field representative, during removal of trolley structures and subsequent backfilling and compaction operations under other contract item(s). The facility operator(s) shall identify the locations of all utilities within the contract area as required by New York State Industrial Code Rule 753. As provided by the Rule, the Contractor shall use hand excavation methods (pick and shovel or hand held power tools) directly below the pavement base to expose the utility and ascertain the numerical relationships and/or dimensions of these utilities with respect to the proposed excavation. Contractor shall perform test pits to expose the utilities as specified under JB 400. Upon exposing the affected utilities sufficiently, and at the sole discretion of the facility operator(s) to determine relationships and/or dimensions, the Contractor shall be permitted to proceed with hand held power tools to remove existing trolley structure within the zone of protection whose limit shall be defined as a perimeter located 24 inches from the outside face of each utility.

D. Method of Measurement

The quantity to be measured for payment shall be the number of linear feet of modified trolley structure removal within the zone of protection as indicated on the plans, measured along the centerline of trench. The trench is defined as one track set containing two rails. The contract item specified under this section shall not be measured for payment in conjunction with other types of utility items. Modifications to work methods required in areas between zones of protection for multiple utilities or JB facilities shall not be measured for payment and are included in the price bid for this item.

E. Price to Cover

The unit price per linear foot shall include the incremental cost for all labor, equipment, insurance and incidentals required to maintain, protect, support and accommodate the integrity of utility facilities paralleling or encroaching trolley structures during the removal of trolley structures (including rails, timber ties, yokes, trolley conduits, main conduit, rail and yoke foundations), and backfilling and compacting within a zoned area designated for protection of utilities by the facility operator(s).

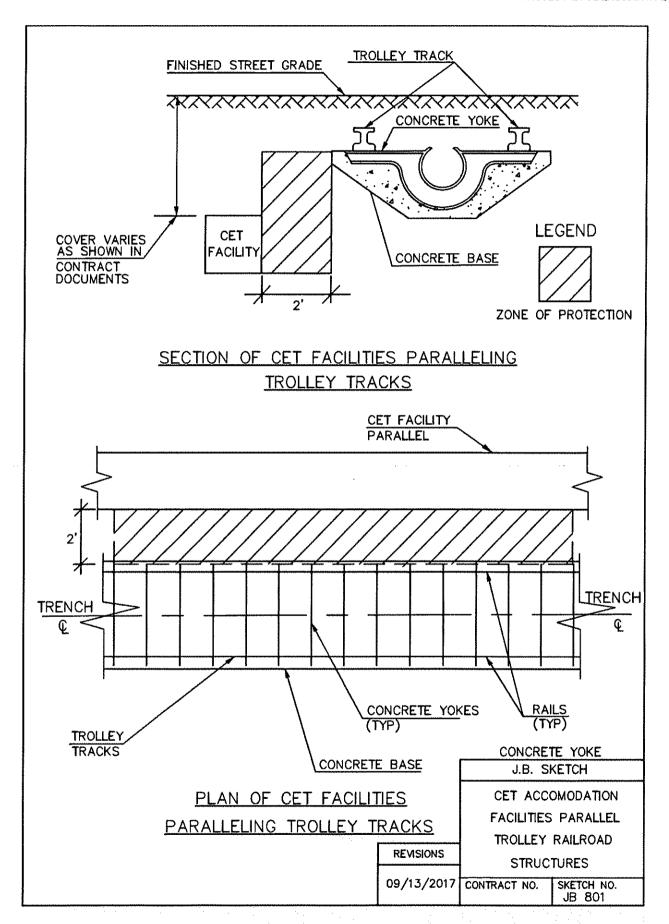
The unit price shall also include any additional cutting, removing and disposing of roadway materials; hand or machine excavation; trucking and disposing of excavated materials, installation and removal of sheeting; and furnishing, installing and compacting backfill that may be required to support, protect, maintain and accommodate the integrity of utility facilities. The unit price shall also include the incremental cost for providing all vehicular and pedestrian traffic maintenance necessary to perform the work.

The Contractor shall be responsible for any and all damages resulting from and/or due to trolley demolition operations that are not performed in accordance with the specifications.

When this work is performed within a mass excavation area, a credit will be taken for the removed trolley structure.

F. References

- 1. NYS Industrial Code Rule 753
- 2. Sketch JB 801



END OF JB-PAGES SECTION C (NO FURTHER TEXT ON THIS PAGE)

SECTION D. PRIVATE UTILITIES PARTICIPATING LIST

LISTING OF COMPANIES NAMED FOR THIS CONTRACT

SEQNS003/HWQ1195VARIOUS LOCATIONS BOROUGH OF QUEENS

| COMPANY NAME | CONTACT NAME | CONTACT | <u>E-MAIL</u> |
|--------------|-------------------|----------------|---------------------------------|
| CON- EDISON | DENNIS BRADY | (917) 608-3435 | BRADYD@CONED.COM |
| VERIZON | AUBREY MAKHANLALL | (516) 758-3705 | AUBREY.N.MAKHANLALL@VERIZON.COM |
| CROWN CASTLE | LEROY FRANCIS | (917) 563-3691 | Leroy.Francis@crowncastle.COM |

END OF JB-PAGES SECTION D (NO FURTHER TEXT ON THIS PAGE)

SECTION E. PRIVATE UTILITIES SCOPE OF WORK

JOINT BID WORKSHEET ENGINEER'S ESTIMATE OF QUANTITY AND TYPES OF INTERFERENCE FOR CONSOLIDATED EDISON COMPANY OF NEW YORK

SEQNS003

| JOINT BID
ITEM NUMBER | DESCRIPTION | UNITS | ESTIMATED QUANTITY |
|--------------------------|--|-------|--------------------|
| JB 100.1 | UTILITIES CROSSING TRENCH FOR CATCH BASIN CHUTE CONNECTION (TYPE .1) | EA | 1 |
| JB 100.3 | UTILITIES CROSSING TRENCH FOR CATCH BASIN CHUTE CONNECTION (TYPE .3) | EA | 3 |
| JB 101.1 | UTILITIES CROSSING TRENCH FOR SEWERS OVER 12" TO 24" DIAMETER (TYPE .1) | EA | 17 |
| JB 101.3 | UTILITIES CROSSING TRENCH FOR SEWERS OVER 12" TO 24" DIAMETER (TYPE .3) | EA | 3 |
| JB 102.1 | UTILITIES CROSSING TRENCH FOR SEWERS OVER 24" TO 36" DIAMETER (TYPE .1) | EA | 4 |
| JB 102.3 | UTILITIES CROSSING TRENCH FOR SEWERS OVER 24" TO 36" DIAMETER (TYPE .3) | EA | 1 |
| JB 108.1 | UTILITIES CROSSING TRENCH FOR WATER MAIN UP TO AND INCLUDING 12"
DIAMETER (TYPE .1) | EA | 22 |
| JB 108.3 | UTILITIES CROSSING TRENCH FOR WATER MAIN UP TO AND INCLUDING 12"
DIAMETER (TYPE .3) | EA | 1 |
| JB 109.3 | UTILITIES CROSSING TRENCH FOR WATER MAIN OVER 12" AND UP TO 24"
DIAMETER (TYPE .3) | EA | 2 |
| JB 200 | EXTRA DEPTH EXCAVATION OF CATCH BASIN CHUTE CONNECTION PIPES | LF | 2 |
| JB 300.1 | SPECIAL CARE EXCAVATION AND BACKFILLING IN TRENCH LESS THAN 5'
DEEP | CY | 6 |
| JB 300.2 | SPECIAL CARE EXCAVATION AND BACKFILLING IN TRENCH GREATER THAN 5' DEEP | CY | 2 |
| JB 401 | TRENCH EXCAVATION FOR ADJUSTMENT OF UTILITY FACILITIES | CY | 52 |
| JB 402.1 | EXISTING CONCRETE ENCASED CONDUITS PLACED IN FINAL POSITION WITHOUT CONCRETE ENCASEMENT | LF | 480 |
| JB 405.1 | TRENCH EXCAVATION FOR INSTALLATION OF UTILITY FACILITIES WITH TOTAL DEPTHS LESS THAN FIVE FEET | CY | 26 |
| JB 406 | EXCAVATION FOR UTILITY STRUCTURE | CY | 13 |
| JB 450.1 | CONSTRUCTION FIELD SUPPORT - SURVEY CREW (TYPE .1) | CRHRS | 1 |

JOINT BID WORKSHEET ENGINEER'S ESTIMATE OF QUANTITY AND TYPES OF INTERFERENCE FOR CONSOLIDATED EDISON COMPANY OF NEW YORK

SEQNS003

| JOINT BID
ITEM NUMBER | DESCRIPTION | UNITS | ESTIMATED QUANTITY |
|--------------------------|---|-------|--------------------|
| JB 450.2 | CONSTRUCTION FIELD SUPPORT - SMALL SIZE CREW (TYPE .2) | CRHRS | 1 |
| JB 450.3 | CONSTRUCTION FIELD SUPPORT - MEDIUM SIZE CREW (TYPE .3) | CRHRS | 1 |
| JB 500 | REMOVAL OF ABANDONED UTILITY CONDUITS (NON-CONCRETE ENCASED) | LF | 2,231 |
| JB 501 | REMOVAL OF ABANDONED MASONRY FOR UTILITY FACILITIES | СУ | 13 |
| JB 603E.1 | INSTALL UTILITY CONDUITS PLACED IN FINAL POSITION WITHOUT CONCRETE ENCASEMENT | LF | 40 |
| JB 636 ED | ADJUSTMENT OF UTILITY HARDWARE (30" TO UNDER 34" WIDTH) | EA | 4 |
| JB 636 R | REPAIR TO UTILITY STRUCTURES | CY | 34 |
| JB 638 N | INSTALLATION OF FIELD CONSTRUCTED UTILITIES STRUCTURES. | CY | 3 |
| JB 802A | SPECIAL CARE EXCAVATION AND RESTORATION FOR SIDEWALK WORK | SF | 32 |
| JB 802B | SPECIAL CARE EXCAVATION AND RESOTRATION FOR CURB WORK | LF | 2 |

SEQNS003

| TD | 100 1 | HTH ITIES CROSSING TRENCH FOR CATCH RASIN CHITTE CONNECTION (TVDE 4) | TC A |
|----|-------|---|------|
| ac | 100.1 | UTILITIES CROSSING TRENCH FOR CATCH BASIN CHUTE CONNECTION (TYPE .1) | EA |
| | | At the following locations: | |
| | | N/E/C 212th St. and Nashville Blvd. (Sheet 33) | |
| | | Total Quantity for JB 100.1 = 1 | |
| JB | 100.3 | UTILITIES CROSSING TRENCH FOR CATCH BASIN CHUTE CONNECTION (TYPE .3) | EA |
| | | At the following locations: | |
| | | N/E/C Murdock Ave. and 212th St. (Sheet 28) N/E/C 212th St. and Murdock Ave. (Sheet 32) N/E/C 212th St. and Colfax St. (Sheet 32) | |
| | | Total Quantity for JB 100.3 = 3 | |
| JB | 101.1 | UTILITIES CROSSING TRENCH FOR SEWERS OVER 12" TO 24" DIAMETER (TYPE .1) | EA |
| | | At the following locations: | |
| | | Adj. #114-02 211th St. (Sheet 28) | |
| | | I/F/O #212-14 Murdock Ave. (Sheet 28) | |
| | | I/F/O #213-11 Murdock Ave. (Sheet 28) | |
| | | I/F/O #214-11 Murdock Ave. (Sheet 28) | |
| | | I/F/O #113-38 Colfax St. (Sheet 30) | |
| | | I/F/O #114-55 Colfax St. (Sheet 31) | |
| | | I/F/O #114-62 Colfax St. (Sheet 31) | |
| | | I/F/O #212-24 Nashville Blvd. (Sheet 33) | |
| | | I/F/O #213-16 Nashville Blvd. (Sheet 33) | |
| | | I/F/O #114-50 212th St. (Sheet 33) | |
| | | I/F/O #114-40 212th St. (Sheet 33) | |
| | | I/F/O #114-30 212th St. (Sheet 33) | |
| | | I/F/O #114-52 211th St. (Sheet 37) | |
| | | I/F/O #114-64 211th St. (Sheet 37) | |
| | | Total Quantity for JB 101.1 = 17 | |

SEQNS003

| JB | 101.3 | UTILITIES CROSSING TRENCH FOR SEWERS OVER 12" TO 24" DIAMETER (TYPE .3) | EA |
|----|-------|--|----|
| | | At the following locations: | |
| | | E/S 212th St., On Colfax St. (Sheet 31) I/F/O #114-30 212th St. (Sheet 33) | |
| | | Total Quantity for JB 101.3 = 3 | |
| JB | 102.1 | UTILITIES CROSSING TRENCH FOR SEWERS OVER 24" TO 36" DIAMETER (TYPE .1) | EA |
| | | At the following locations: | |
| | | I/F/O #212-14 Murdock Ave. (Sheet 28) | |
| | | I/F/O #212-26 Murdock Ave. (Sheet 28) | |
| | | I/F/O #214-10 Murdock Ave. (Sheet 28) | |
| | | I/F/O #113-38 Colfax St. (Sheet 30) | |
| | | Total Quantity for JB 102.1 = 4 | |
| JB | 102.3 | UTILITIES CROSSING TRENCH FOR SEWERS OVER 24" TO 36" DIAMETER (TYPE .3) | EA |
| | | At the following locations: | |
| | | E/S 212th St., On Murdock Ave. (Sheet 28) | |
| | | Total Quantity for JB 102.3 = 1 | |

SEQNS003

FOR THE CONSTRUCTION OF SANITARY SEWERS, STORM SEWERS, WATER MAIN AND APPURTENANCES BOROUGH OF QUEENS

UTILITIES CROSSING TRENCH FOR WATER MAIN UP TO AND INCLUDING 12" DIAMETER (TYPE JB 108.1 EA At the following locations: N/E/C Murdock Ave. and 209th St. (Sheet 28) Adj. #114-02 211th St. (Sheet 28) Opp. #212-14 Murdock Ave. (Sheet 28) I/F/O #213-11 Murdock Ave. (Sheet 28) I/F/O #214-11 Murdock Ave. (Sheet 28) Opp. #113-38 Colfax St. (Sheet 30) I/F/O #114-55 Colfax St. (Sheet 31) I/F/O #213-17 Nashville Blvd. (Sheet 33) I/F/O #114-10 211th St. (Sheet 37) I/F/O #114-22 211th St. (Sheet 37) I/F/O #114-34 211th St. (Sheet 37) I/F/O #114-52 211th St. (Sheet 37) I/F/O #114-64 211th St. (Sheet 37) I/F/O #113-68 Springfield Blvd. (Sheet 38) I/F/O #113-60 Springfield Blvd. (Sheet 38) S/W/C Springfield Blvd. and 113th Dr. (Sheet 38) I/F/O #113-26 Springfield Blvd. (Sheet 38) I/F/O #113-36 210th St. (Sheet 39) I/F/O #113-24 210th St. (Sheet 39) I/F/O #113-20 210th St. (Sheet 39) Total Quantity for JB 108.1 = 22UTILITIES CROSSING TRENCH FOR WATER MAIN UP TO AND INCLUDING 12" DIAMETER (TYPE JB 108.3 EA .3) At the following locations: E/S 212th St., On Murdock Ave. (Sheet 28) Total Quantity for JB 108.3 JB 109.3 UTILITIES CROSSING TRENCH FOR WATER MAIN OVER 12" AND UP TO 24" DIAMETER (TYPE .3) EA At the following locations: E/S 212th St., On Colfax St. (Sheet 31) Total Quantity for JB 109.3 2

SEQNS003

| JB | 20 | 10 | EXTRA DEPTH EXCAVATION OF CATCE | H BASIN | CHUTE CONNECTION PIPES | LF |
|----|-----|-----|---|---------|--|----|
| | | | At the following locations: | | | |
| | | | N/E/C 212th St. and Murdock Ave.
N/E/C 212th St. and Nashville Blvd | | | |
| | | | Total Quantity for JB 200 | = | 2 | |
| JB | 300 | 0.1 | SPECIAL CARE EXCAVATION AND BAC | KFILLI | NG IN TRENCH LESS THAN 5' DEEP | CY |
| | | | At the following locations: | | | |
| | | | Adj. #114-69 211th St. (Sheet 36) | | | |
| | | | Total Quantity for JB 300.1 | == | 6 | |
| JB | 300 | 0.2 | SPECIAL CARE EXCAVATION AND BACI | KFILLIN | NG IN TRENCH GREATER THAN 5' DEEP | CY |
| | | | At the following locations: | | | |
| | | | N/W/C Murdock Ave. and 212th St. I/F/O #114-55 Colfax St. (Sheet 31) | | 28) | |
| | | | N/W/C 212th St. and Murdock Ave. | • | 32) | |
| | | | I/F/O #212-11 Nashville Blvd. (Shed | • | , | |
| | | | Total Quantity for JB 300.2 | = | 2 | |
| JB | 401 | 1 3 | TRENCH EXCAVATION FOR ADJUSTME | NT OF U | TILITY FACILITIES | CY |
| | | | At the following locations: | | | |
| | | | N/E/C 212th St. and Colfax St. (She I/F/O #212-11 Nashville Blvd. (She | • | | |
| | | | Total Quantity for JB 401 | == | 52 | |
| JB | 402 | | EXISTING CONCRETE ENCASED CONDU
ENCASEMENT | TTS PLA | CED IN FINAL POSITION WITHOUT CONCRETE | LF |
| | | | At the following locations: | | | |
| | | | N/E/C 212th St. and Colfax St. (She I/F/O #212-11 Nashville Blvd. (Shee | • | | |
| | | | Total Quantity for JB 402.1 | = | 480 | |
| | | | | | | |

SEQNS003

FOR THE CONSTRUCTION OF SANITARY SEWERS, STORM SEWERS, WATER MAIN AND APPURTENANCES

BOROUGH OF QUEENS

JB 405.1 TRENCH EXCAVATION FOR INSTALLATION OF UTILITY FACILITIES WITH TOTAL DEPTHS LESS CY

THAN FIVE FEET

At the following locations:

Various Locations

Total Quantity for JB 405.1 = 26

JB 406 EXCAVATION FOR UTILITY STRUCTURE

At the following locations:

N/W/C Murdock Ave. and 211th St. (Sheet 28)

S/E/C Colfax St. and 113th Ave. (Sheet 30)

I/F/O #113-13 Colfax St. (Sheet 30)

I/F/O #113-38 Colfax St. (Sheet 30)

Total Quantity for JB 406 = 13

JB 450.1 CONSTRUCTION FIELD SUPPORT - SURVEY CREW (TYPE .1) CRHRS

At the following locations:

Various Locations

Total Quantity for JB 450.1 = 1

JB 450.2 CONSTRUCTION FIELD SUPPORT - SMALL SIZE CREW (TYPE .2) CRHRS

At the following locations:

Various Locations

Total Quantity for JB 450.2 = 1

JB 450.3 CONSTRUCTION FIELD SUPPORT - MEDIUM SIZE CREW (TYPE .3) CRHRS

At the following locations:

Various Locations

Total Quantity for JB 450.3 = 1

 $\mathbf{C}\mathbf{Y}$

SEQNS003

FOR THE CONSTRUCTION OF SANITARY SEWERS, STORM SEWERS, WATER MAIN AND APPURTENANCES BOROUGH OF QUEENS

2,231

INSTALL UTILITY CONDUITS PLACED IN FINAL POSITION WITHOUT CONCRETE ENCASEMENT

JB 500 REMOVAL OF ABANDONED UTILITY CONDUITS (NON-CONCRETE ENCASED)

LF

At the following locations:

N/W/C Murdock Ave. and 211th St. (Sheet 28)

N/E/C Colfax St. and 113th Ave. (Sheet 30)

S/E/C Colfax St. and 113th Ave. (Sheet 30)

I/F/O #113-13 Colfax St. (Sheet 30)

I/F/O #113-22 Colfax St. (Sheet 30)

I/F/O #113-70 Springfield Blvd. (Sheet 38)

212 St. Btwn Nashville Blvd. and Colfax St. (Sheet 35)

Total Quantity for JB 500

JB 501 REMOVAL OF ABANDONED MASONRY FOR UTILITY FACILITIES

CY

At the following locations:

N/W/C Murdock Ave. and 211th St. (Sheet 28)

S/E/C Colfax St. and 113th Ave. (Sheet 30)

I/F/O #113-13 Colfax St. (Sheet 30)

I/F/O #113-38 Colfax St. (Sheet 30)

Total Quantity for JB 501 = 13

LF

At the following locations:

Various Locations

Total Quantity for JB 603E.1 = 40

JB 636 ED

JB 603E.1

ADJUSTMENT OF UTILITY HARDWARE (30" TO UNDER 34" WIDTH)

EA

At the following locations:

N/E/C Murdock Ave. and 209th St. (Sheet 28)

I/F/O #114-55 Colfax St. (Sheet 31)

E/S 212th St., S/O Colfax St. (Sheet 32)

I/F/O #212-20 Nashville Blvd. (Sheet 33)

Total Quantity for JB 636 ED = 4

SEQNS003

| JB | 636 R | REPAIR TO UTILITY STRUCTURES | CY |
|----|-------|---|----|
| | | At the following locations: | |
| | | N/E/C Murdock Ave. and 209th St. (Sheet 28) | |
| | | 1/F/O #114-53 Colfax St. (Sheet | |
| | | Adj. #114-69 211th St. (Sheet 36) | |
| | | Total Quantity for JB 636 R = 34 | |
| JB | 638 N | INSTALLATION OF FIELD CONSTRUCTED UTILITIES STRUCTURES. | CY |
| | | At the following locations: | |
| | | Various Locations | |
| | | Total Quantity for JB 638 N = 3 | |
| JB | 802A | SPECIAL CARE EXCAVATION AND RESTORATION FOR SIDEWALK WORK | SF |
| | | At the following locations: | |
| | | N/E/C 212th St. and Colfax St. (Sheet 31) | |
| | | Total Quantity for JB 802A = 32 | |
| JB | 802B | SPECIAL CARE EXCAVATION AND RESOTRATION FOR CURB WORK | LF |
| | | At the following locations: | |
| | | N/E/C 212th St. and Colfax St. (Sheet 31) | |
| | | Total Quantity for JB 802B = 2 | |

CON EDISON CONTRACT INCLUSION ANALYSIS CITY BID ITEMS ESTIMATED QUANTITIES

SEQNS003

| CITY BID
ITEM NUMBER | DESCRIPTION | UNIT | TOTAL
QUANTITY |
|-------------------------|--|------|-------------------|
| 4.02 AG | ASPHALTIC CONCRETE WEARING COURSE, 3" THICK | SY | 131 |
| 4.02 CB | ASPHALTIC CONCRETE MIXTURE | TONS | 61 |
| 4.04 H | CONCRETE BASE PAVEMENT, VARIABLE THICKNESS FOR TRENCH
RESTORATION (HIGH EARLY STRENGTH) | СУ | 44 |
| 60.11R608 | FURNISHING AND DELIVERING 8" DUCTILE IRON RESTRAINED JOINT PIPE (CLASS 56) | LF | 25 |
| 60.11R612 | FURNISHING AND DELIVERING 12" DUCTILE IRON RESTRAINED JOINT PIPE (CLASS 56) | LF | 25 |
| 60.11R520 | FURNISHING AND DELIVERING 20" DUCTILE IRON RESTRAINED JOINT PIPE (CLASS 55) | LF | 25 |
| 60.12D08 | LAYING 8" DUCTILE IRON PIPE AND FITTINGS | LF | 25 |
| 60.12D12 | LAYING 12" DUCTILE IRON PIPE AND FITTINGS | LF | 25 |
| 60.12D20 | LAYING 20" DUCTILE IRON PIPE AND FITTINGS | LF | 25 |

CON EDISON JOINT BIDDING SCOPE OF WORK CITY BID ITEMS FOR INCLUSION IN

SEQNS003

FOR THE CONSTRUCTION OF SANITARY SEWERS, STORM SEWERS, WATER MAIN AND APPURTENANCES BOROUGH OF QUEENS

4.02 AG ASPHALTIC CONCRETE WEARING COURSE, 3" THICK

SY

At the following locations:

Various Locations

Total Quantity for 4.02 AG = 131

4.02 CB ASPHALTIC CONCRETE MIXTURE

TONS

At the following locations:

Various Locations

Total Quantity for 4.02 CB = 61

4.04 H CONCRETE BASE PAVEMENT, VARIABLE THICKNESS FOR TRENCH RESTORATION (HIGH EARLY STRENGTH)

CY

At the following locations:

Various Locations

Total Quantity for 4.04 H = 44

60.11R608 FURNISHING AND DELIVERING 8" DUCTILE IRON RESTRAINED JOINT PIPE (CLASS 56)

LF

At the following locations:

Various Locations

Total Quantity for 60.11R608 = 25

60.11R612 FURNISHING AND DELIVERING 12" DUCTILE IRON RESTRAINED JOINT PIPE (CLASS 56)

LF

At the following locations:

Various Locations

Total Quantity for 60.11R612 = 25

CON EDISON JOINT BIDDING SCOPE OF WORK CITY BID ITEMS FOR INCLUSION IN

SEQNS003

| 60.11R520 | FURNISHING AND DELIVERING 20" DUCTILE IRON RESTRAINED JOINT PIPE (CLASS 55) | LF |
|-----------|---|----|
| | At the following locations: | |
| | Various Locations | |
| | Total Quantity for 60.11R520 = 25 | |
| 60.12D08 | LAYING 8" DUCTILE IRON PIPE AND FITTINGS | LF |
| | At the following locations: | |
| | Various Locations | |
| | Total Quantity for 60.12D08 = 25 | |
| 60.12D12 | LAYING 12" DUCTILE IRON PIPE AND FITTINGS | LF |
| | At the following locations: | |
| | Various Locations | |
| | Total Quantity for 60.12D12 = 25 | |
| 60.12D20 | LAYING 20" DUCTILE IRON PIPE AND FITTINGS | LF |
| | At the following locations: | |
| | Various Locations | |
| | Total Quantity for 60.12D20 = 25 | |

CON EDISON CONTRACT INCLUSION ANALYSIS CITY BID SPECIALTY ITEMS ESTIMATED QUANTITIES

SEQNS003/HWQ1195

| CITY BID
ITEM NUMBER | DESCRIPTION | UNIT | TOTAL
QUANTITY |
|-------------------------|---|------|-------------------|
| 51.428180 | INCREMENTAL COST OF TYPE 3 CATCH BASIN WITH CURB PIECE IN LIEU
OF TYPE 1 CATCH BASIN | EA | 2 |

CON EDISON JOINT BIDDING SCOPE OF WORK CITY BID SPECIALTY ITEMS FOR INCLUSION IN

SEQNS003/HWQ1195

FOR THE CONSTRUCTION OF SANITARY SEWERS, STORM SEWERS, WATER MAIN AND APPURTENANCES BOROUGH OF QUEENS

51.42S1SO

INCREMENTAL COST OF TYPE 3 CATCH BASIN WITH CURB PIECE IN LIEU OF TYPE 1 CATCH BASIN

At the following locations:

N/E/C 212 St and Colfax St. 1/F/O#212-11 Nashville Blvd.

Total Quantity for 51.42S1SO = 2

JOINT BID WORKSHEET SEQNS003 -FOR THE CONSTRUCTION OF STORMS AND SANITARY SEWERS IN VARIOUS LOCATIONS IN SOUTH EAST QUEENS

ENGINEER'S ESTIMATE OF QUANTITY AND TYPES OF INTERFERENCE FOR VERIZON BOROUGH OF QUEENS

| JOINT BID
ITEM
NUMBER | DESCRIPTION | Unit of
Measure | Estimated
Quantity | | | |
|-----------------------------|--|--------------------|-----------------------|--|--|--|
| | | | | | | |
| JB 100.1 | UTILITIES CROSSING TRENCH FOR CATCH BASIN CHUTE CONNECTION AND/OR TEST PIT (TYPE .1) | EA. | 2 | | | |
| JB 100.2 | UTILITIES CROSSING TRENCH FOR CATCH BASIN CHUTE CONNECTION AND/OR TEST PIT (TYPE .2) | EA. | 2 | | | |
| JB 101.1 | UTILITIES CROSSING TRENCH FOR SEWERS OVER 12" TO 24" DIAMETER (TYPE .1) | EA. | 5 | | | |
| JB 101.2 | UTILITIES CROSSING TRENCH FOR SEWERS OVER 12" TO 24" DIAMETER (TYPE .2) | EA. | 2 | | | |
| JB 102.1 | UTILITIES CROSSING TRENCH FOR SEWERS OVER 24" TO 36" DIAMETER (TYPE .1) | EA. | 2 | | | |
| JB 102.2 | UTILITIES CROSSING TRENCH FOR SEWERS OVER 24" TO 36" DIAMETER (TYPE .2) | EA. | 2 | | | |
| JB 108.1 | UTILITIES CROSSING TRENCH FOR WATERMAIN UP TO AND INCL.
12" DIAMETER (TYPE .1) | EA. | 4 | | | |
| JB 108.2 | UTILITIES CROSSING TRENCH FOR WATERMAIN UP TO AND INCL.
12" DIAMETER (TYPE .2) | EA. | 2 | | | |
| JB 225.1A | INSTALLATION AND REMOVAL OF CATCH BASINS WITH UTILITY INTERFERENCES | EA. | 1 | | | |
| JB 225.2A | INSTALLATION OF CATCH BASINS WITH UTILITY INTERFERENCES | EA. | 1 | | | |
| JB 225.3A | REMOVAL OF CATCH BASINS WITH UTILITY INTERFERENCES | EA. | 1 | | | |
| JB 330T1 | SUPPORT AND PROTECTION OF COMMUNICATION UTILITY FACILITIES DURING EXCAVATION OF CITY TRENCH WHEN PARALLELING COMMUNICATION FACILITIES LIE COMPLETELY IN THE PROPOSED CITY TRENCH | L.F. | 25 | | | |
| JB 330T2.1 | COMMUNICATIONS FACILITY OPERATOR(S) REQUESTS THE TRENCH BE WIDENED | L.F. | 20 | | | |
| JB 330T2.2 | COMMUNICATION FACILITY OPERATOR(S) REQUESTS THE TRENCH // SHEETING BE MODIFIED | L.F. | 20 | | | |
| JB 351 | INSTALL AND REMOVE "A" FRAME ON UTILITY POLES | EACH | 3 | | | |
| JB 400 | TEST PITS FOR UTILITY FACILITIES | C.Y. | 20 | | | |
| JB 401 | TRENCH EXCAVATION FOR ADJUSTMENT OF UTILITY FACILITIES | C.Y. | 25 | | | |
| JB 402T.1A | EXISTING CONCRETE ENCASED TELECOMMUNICATION CONDUITS PLACED IN FINAL POSITION WITH CONCRETE ENCASEMENT | L.F. | 20 | | | |
| JB 402T.2A | EXISTING NON-CONCRETE ENCASED TELECOMMUNICATION CONDUITS PLACED IN FINAL POSITION WITH CONCRETE ENCASEMENT | L.F. | 150 | | | |

JOINT BID WORKSHEET SEQNS003 -FOR THE CONSTRUCTION OF STORMS AND SANITARY SEWERS IN VARIOUS LOCATIONS IN SOUTH EAST QUEENS

ENGINEER'S ESTIMATE OF QUANTITY AND TYPES OF INTERFERENCE FOR VERIZON BOROUGH OF QUEENS

| JOINT BID | | | |
|-------------|---|---------|-----------|
| ITEM | DESCRIPTION | Unit of | Estimated |
| NUMBER | | Measure | Quantity |
| | | | |
| JB 402T.3 | ACM REMOVAL AND DISPOSAL OF VERIZON/ECS CONDUITS WITH | L.F. | 20 |
| | ASBESTOS CONTAINING MATERIAL TRANSITE PIPES (ACM-TP) UP | | |
| JB 402T.V1A | TO AND INCLUDING 4" DIAMETER EXISTING VACANT CONCRETE ENCASED TELECOMMUNICATION | L.F. | 10 |
| 3D 4021.VIA | ICONDUITS PLACED IN FINAL POSITION WITH CONCRETE | [L.F. | 10 |
| | ENCASEMENT | | |
| JB 402T.V2A | EXISTING VACANT NON-CONCRETE ENCASED | L.F. | 25 |
| | TELECOMMUNICATION CONDUITS PLACED IN FINAL POSITION WITH | | |
| | CONCRETE ENCASEMENT | | |
| JB 403T.2 | FURNISH AND INSTALL STEEL PROTECTION PLATES FOR UTILITES | S.F. | 75 |
| 15 45 6 | FACILITES (3/8" THICK) | | |
| JB 450.3 | CONSTRUCTION FIELD SUPPORT - MEDIUM SIZE CREW (TYPE .3) | CREW/HR | 40 |
| JB 500 | REMOVAL OF ABANDONED UTILITY CONDUITS (NON-CONCRETE ENCASED) | L.F. | 100 |
| JB 636 EE | ADJUSTMENT OF UTILITY HARDWARE (34" TO UNDER 41" WIDTH) | EACH | . 2 |
| JB 636 ME | MODIFICATION OF WORK METHODS TO ACCOMMODATE UTILITY | EACH | 2 |
| | HARDWARE (34" TO UNDER 41" WIDTH) | | |
| JB 700 | SPECIAL MODIFICATION OF WORK METHODS TO | C.Y. | 30 |
| | ACCOMMODATE/PROTECT UNDERGROUND FACILITIES WITH | | |
| JB 711 | LIMITED COVER USE SHEETING LINE AS FORM | L.F. | 20 |
| 30 / 11 | USE SHEETING LINE AS FORW | L.F. | 20 |
| JB 802A | SPECIAL CARE EXCAVATION AND RESTORATION FOR SIDEWALK | S.F. | 100 |
| | WORK | | , |
| JB 802B | SPECIAL CARE EXCAVATION AND RESOTRATION FOR CURB WORK | L.F. | 25 |
| JB 803,2 | LINE CUT BY PNEUMATIC TOOLS IN LIEU OF SAW CUT ASSOCIATED | L.F. | 100 |
| | WITH ROADWAY REMOVAL OPERATIONS (LINE CUT ANY | | |
| | COMBINATION OF ASPHALT AND CONCRETE ROADWAY) | | |

SUPPORT & PROTECTION

SEONS003 -FOR THE CONSTRUCTION OF STORMS AND SANITARY

SEWERS IN VARIOUS LOCATIONS IN SOUTH EAST QUEENS

| JB 100.1 | UTILITIES CROSSING TRENCH FOR CATCH BASIN CHUTE CONNECTION AND/OR TEST PIT (TYPE .1) | EA |
|----------|--|------------------|
| | At the following locations: | |
| | S/S OF MURDOCK AVENUE, W/O SPRINGFIELD BOULEVARD AS ENCOUNTERED OR DIRECTED BY VERIZON FIELD REPRESENTATIVE | 1 |
| | Total quantity for JB 100.1 = 2 | |
| JB 100.2 | UTILITIES CROSSING TRENCH FOR CATCH BASIN CHUTE CONNECTION AND/OR TEST PIT (TYPE .2) | EA. |
| | At the following locations: | |
| | AS ENCOUNTERED OR DIRECTED BY VERIZON FIELD REPRESENTATIVE | 2 |
| | Total quantity for JB 100.2 = 2 | |
| JB 101.1 | UTILITIES CROSSING TRENCH FOR SEWERS OVER 12" TO 24" DIAMETER (TYPE .1) | EA. |
| | At the following locations: | |
| | N/S OF MURDOCK AVENUE, W/O SPRINGFIELD BOULEVARD
S/S OF COLFAX STREET, W/O SPRINGFIELD BOULEVARD
N/S OF COLFAX STREET, W/O SPRINGFIELD BOULEVARD
AS ENCOUNTERED OR DIRECTED BY VERIZON FIELD REPRESENTATIVE | 1
1
1
2 |
| | Total quantity for JB 101.1 = 5 | |
| JB 101.2 | UTILITIES CROSSING TRENCH FOR SEWERS OVER 12" TO 24" DIAMETER (TYPE .2) | EA. |
| | At the following locations: | |
| | AS ENCOUNTERED OR DIRECTED BY VERIZON FIELD REPRESENTATIVE | 2 |
| | Total quantity for JB 101.2 = 2 | |
| JB 102.1 | UTILITIES CROSSING TRENCH FOR SEWERS OVER 24" TO 36" DIAMETER (TYPE .1) | EA. |
| | At the following locations: | |
| | S/S OF MURDOCK AVENUE, W/O SPRINGFIELD BOULEVARD AS ENCOUNTERED OR DIRECTED BY VERIZON FIELD REPRESENTATIVE | 1
1 |
| | Total quantity for JB 102.1 = 2 | |
| JB 102.2 | UTILITIES CROSSING TRENCH FOR SEWERS OVER 24" TO 36" DIAMETER (TYPE .2) | EA. |
| | At the following locations: | |
| | AS ENCOUNTERED OR DIRECTED BY VERIZON FIELD REPRESENTATIVE | 2 |
| | Total quantity for JB 102.2 = 2 | |

SUPPORT & PROTECTION

SEONS003 -FOR THE CONSTRUCTION OF STORMS AND SANITARY

SEWERS IN VARIOUS LOCATIONS IN SOUTH EAST QUEENS

| JB 108.1 | UTILITIES CROSSING TRENCH FOR WATERMAIN UP TO AND INCL. 12" DIAMETER (TYPE .1) | EA. |
|------------|--|-------------|
| | At the following locations: | |
| | N/S OF MURDOCK AVENUE, W/O SPRINGFIELD BOULEVARD
N/S OF COLFAX STREET, W/O SPRINGFIELD BOULEVARD
AS ENCOUNTERED OR DIRECTED BY VERIZON FIELD REPRESENTATIVE | 1
1
2 |
| | Total quantity for JB 108.1 = 4 | |
| JB 108.2 | UTILITIES CROSSING TRENCH FOR WATERMAIN UP TO AND INCL. 12" DIAMETER (TYPE .2) | EA. |
| | At the following locations: | |
| | AS ENCOUNTERED OR DIRECTED BY VERIZON FIELD REPRESENTATIVE | 2 |
| | Total quantity for JB 108.2 = 2 | |
| JB 225.1A | INSTALLATION AND REMOVAL OF CATCH BASINS WITH UTILITY INTERFERENCES | EA. |
| | At the following locations: | |
| | S/S OF MURDOCK AVENUE, W/O SPRINGFIELD BOULEVARD | 1 |
| · | Total quantity for JB 225.1A = 1 | |
| JB 225.2A | INSTALLATION OF CATCH BASINS WITH UTILITY INTERFERENCES | EA. |
| | At the following locations: | |
| | AS ENCOUNTERED OR DIRECTED BY VERIZON FIELD REPRESENTATIVE | 1 |
| | Total quantity for JB 225.2A = 1 | |
| JB 225.3A | REMOVAL OF CATCH BASINS WITH UTILITY INTERFERENCES | EA. |
| | At the following locations: | |
| | AS ENCOUNTERED OR DIRECTED BY VERIZON FIELD REPRESENTATIVE | 1 |
| | Total quantity for JB 225.3A = 1 | |
| JB 330T1 | SUPPORT AND PROTECTION OF COMMUNICATION UTILITY FACILITIES DURING EXCAVATION OF CITY TRENCH WHEN PARALLELING COMMUNICATION FACILITIES LIE COMPLETELY IN THE PROPOSED CITY TRENCH | L.F. |
| | At the following locations: | |
| | AS ENCOUNTERED OR DIRECTED BY VERIZON FIELD REPRESENTATIVE | 25 |
| | Total quantity for JB 330T1 = 25 | |
| JB 330T2.1 | COMMUNICATIONS FACILITY OPERATOR(S) REQUESTS THE TRENCH BE WIDENED | L.F. |
| , | · | |
| , | At the following locations: | |
| | At the following locations: AS ENCOUNTERED OR DIRECTED BY VERIZON FIELD REPRESENTATIVE | 20 |

SUPPORT & PROTECTION

SEONS003 -FOR THE CONSTRUCTION OF STORMS AND SANITARY

SEWERS IN VARIOUS LOCATIONS IN SOUTH EAST QUEENS

| JB 330T2.2 | COMMUNICATION FACILITY OPERATOR(S) REQUESTS THE TRENCH / SHEETING BE MODIFIED | | |
|------------|---|------|--|
| | At the following locations: | | |
| | AS ENCOUNTERED OR DIRECTED BY VERIZON FIELD REPRESENTATIVE | 20 | |
| | Total quantity for JB 330T2.2 = 20 | | |
| JB 351 | INSTALL AND REMOVE "A" FRAME ON UTILITY POLES | EACH | |
| | At the following locations: | | |
| | N/W/C OF SPRINGFIELD BOULEVARD AND COLFAX STREET AS ENCOUNTERED OR DIRECTED BY VERIZON FIELD REPRESENTATIVE | 1 2 | |
| | Total quantity for JB 351 = 3 | | |
| JB 400 | TEST PITS FOR UTILITY FACILITIES | C.Y. | |
| | At the following locations: | | |
| | AS ENCOUNTERED OR DIRECTED BY VERIZON FIELD REPRESENTATIVE | 20 | |
| | Total quantity for JB 400 = 20 | | |
| JB 401 | TRENCH EXCAVATION FOR ADJUSTMENT OF UTILITY FACILITIES | C.Y. | |
| | At the following locations: | | |
| | AS ENCOUNTERED OR DIRECTED BY VERIZON FIELD REPRESENTATIVE | 25 | |
| | Total quantity for JB 401 = 25 | | |
| JB 402T.1A | EXISTING CONCRETE ENCASED TELECOMMUNICATION CONDUITS PLACED IN FINAL POSITION WITH CONCRETE ENCASEMENT | L.F. | |
| | At the following locations: | | |
| | AS ENCOUNTERED OR DIRECTED BY VERIZON FIELD REPRESENTATIVE | 20 | |
| | Total quantity for JB 402T.1A = 20 | | |
| JB 402T.2A | EXISTING NON-CONCRETE ENCASED TELECOMMUNICATION CONDUITS PLACED IN FINAL POSITION WITH CONCRETE ENCASEMENT | LF. | |
| | At the following locations: | | |
| | AS ENCOUNTERED OR DIRECTED BY VERIZON FIELD REPRESENTATIVE | 150 | |
| | Total quantity for JB 402T.2A = 150 | | |
| JB 402T.3 | ACM REMOVAL AND DISPOSAL OF VERIZON/ECS CONDUITS WITH ASBESTOS CONTAINING
MATERIAL TRANSITE PIPES (ACM-TP) UP TO AND INCLUDING 4" DIAMETER | L.F. | |
| | At the following locations: | | |
| | AS ENCOUNTERED OR DIRECTED BY VERIZON FIELD REPRESENTATIVE | 20 | |
| | Total quantity for JB 402T.3 = 20 | | |

SUPPORT & PROTECTION

SEONS003 -FOR THE CONSTRUCTION OF STORMS AND SANITARY

SEWERS IN VARIOUS LOCATIONS IN SOUTH EAST QUEENS

| JB 402T.V1A | EXISTING VACANT CONCRETE ENCASED TELECOMMUNICATION CONDUITS PLACED IN FINAL POSITION WITH CONCRETE ENCASEMENT | | |
|-------------|--|---------|--|
| | At the following locations: | | |
| | AS ENCOUNTERED OR DIRECTED BY VERIZON FIELD REPRESENTATIVE | 10 | |
| | Total quantity for JB 402T.V1A = 10 | | |
| JB 402T.V2A | EXISTING VACANT NON-CONCRETE ENCASED TELECOMMUNICATION CONDUITS PLACED IN FINAL POSITION WITH CONCRETE ENCASEMENT | L.F. | |
| | At the following locations: | | |
| | AS ENCOUNTERED OR DIRECTED BY VERIZON FIELD REPRESENTATIVE | 25 | |
| | Total quantity for JB 402T.V2A = 25 | | |
| JB 403T.2 | FURNISH AND INSTALL STEEL PROTECTION PLATES FOR UTILITES FACILITES (3/8" THICK) | S.F. | |
| | At the following locations: | | |
| | AS ENCOUNTERED OR DIRECTED BY VERIZON FIELD REPRESENTATIVE | 75 | |
| | Total quantity for JB 403T.2 = 75 | | |
| JB 450.3 | CONSTRUCTION FIELD SUPPORT - MEDIUM SIZE CREW (TYPE .3) | CREW/HR | |
| | At the following locations: | | |
| | AS ENCOUNTERED OR DIRECTED BY VERIZON FIELD REPRESENTATIVE | 40 | |
| | Total quantity for JB 450.3 = 40 | | |
| JB 500 | REMOVAL OF ABANDONED UTILITY CONDUITS (NON-CONCRETE ENCASED) | L.F. | |
| | At the following locations: | | |
| | AS ENCOUNTERED OR DIRECTED BY VERIZON FIELD REPRESENTATIVE | 100 | |
| | Total quantity for JB 500 = 100 | | |
| JB 636 EE | ADJUSTMENT OF UTILITY HARDWARE (34" TO UNDER 41" WIDTH) | EACH | |
| | At the following locations: | | |
| | AS ENCOUNTERED OR DIRECTED BY VERIZON FIELD REPRESENTATIVE | 2 | |
| | Total quantity for JB 636 EE = 2 | | |
| JB 636 ME | MODIFICATION OF WORK METHODS TO ACCOMMODATE UTILITY HARDWARE (34" TO UNDER 41" WIDTH) | EACH | |
| | At the following locations: | | |
| | The distribution of the control of t | • | |
| | AS ENCOUNTERED OR DIRECTED BY VERIZON FIELD REPRESENTATIVE | 2 | |

SUPPORT & PROTECTION

SEONS003 -FOR THE CONSTRUCTION OF STORMS AND SANITARY

SEWERS IN VARIOUS LOCATIONS IN SOUTH EAST QUEENS

| JB 700 | SPECIAL MODIFICATION OF WORK METHODS TO ACCOMMODATE/PROTECT UNDERGROUND FACILITIES WITH LIMITED COVER | | |
|----------|--|------|--|
| | At the following locations: | | |
| | AS ENCOUNTERED OR DIRECTED BY VERIZON FIELD REPRESENTATIVE | 30 | |
| | Total quantity for JB 700 = 30 | | |
| JB 711 | USE SHEETING LINE AS FORM | L.F. | |
| | At the following locations: | | |
| | AS ENCOUNTERED OR DIRECTED BY VERIZON FIELD REPRESENTATIVE | 20 | |
| | Total quantity for JB 711 = 20 | | |
| JB 802A | SPECIAL CARE EXCAVATION AND RESTORATION FOR SIDEWALK WORK | S.F. | |
| | At the following locations: | | |
| | AS ENCOUNTERED OR DIRECTED BY VERIZON FIELD REPRESENTATIVE | 100 | |
| | Total quantity for JB 802A = 100 | | |
| JB 802B | SPECIAL CARE EXCAVATION AND RESOTRATION FOR CURB WORK | L.F. | |
| | At the following locations: | | |
| | AS ENCOUNTERED OR DIRECTED BY VERIZON FIELD REPRESENTATIVE | 25 | |
| | Total quantity for JB 802B = 25 | | |
| JB 803.2 | LINE CUT BY PNEUMATIC TOOLS IN LIEU OF SAW CUT ASSOCIATED WITH ROADWAY REMOVAL OPERATIONS (LINE CUT ANY COMBINATION OF ASPHALT AND CONCRETE ROADWAY) | L.F. | |
| | At the following locations: | | |
| | AS ENCOUNTERED OR DIRECTED BY VERIZON FIELD REPRESENTATIVE | 100 | |
| | Total quantity for JB 803.2 = 100 | | |

END OF JB-PAGES SECTION E (NO FURTHER TEXT ON THIS PAGE)

SECTION F. PRIVATE UTILITIES TEST PITS AND SKETCHES

END OF JB-PAGES SECTION F (NO FURTHER TEXT ON THIS PAGE)

SECTION G. PRIVATE UTILITY DRAWING LIST

UTILITY CONTRACT DRAWING LIST SEQNS103/ HWQ1195 BOROUGH OF QUEENS

CONEDISON

| DRAWING TITLE | DRAWING NO. | NO. OF
SHEETS |
|---|------------------|------------------|
| GENERAL NOTES AND CONDITIONS FOR UTILITY WORK | JB-U1 | 1 |
| CONDUIT AND DUCT OCCUPANCY PLATE | JB-U2 TO JB-U5 | 4 |
| LOW TENSION MAINS AND SERVICE PLATE | JB-U6 TO JB-U9 | 4 |
| VERIZON | | |
| EXISTING FACILITIES PLAN | JB-U10 | 1 |
| OVERHEADMAINLINESPLAN | JB-U11 TO JB-U16 | 6 |

CROWN CASTLE

| DRAWING TITLE | DRAWING NO. | NO. OF
SHEETS |
|--------------------------|------------------|------------------|
| EXISTING FACILITIES PLAN | JB-U17 TO JB-U22 | 6 |
| | | |
| | | |

TOTAL NUMBER OF CONTRACT DRAWINGS ATTACHED IS (22)

END OF JB-PAGES SECTION G (NO FURTHER TEXT ON THIS PAGE)



DIVISION OF INFRASTRUCTURE BUREAU OF DESIGN VOLUME 3 OF 3

PROJECT ID: SEQNS003(HWQ1195) FOR FURNISHING ALL LABOR AND MATERIALS NECESSARY AND REQUIRED FOR:

RECONSTRUCTION OF ROADWAY AND CONSTRUCTION OF SANITARY, STORM SEWERS AND WATERMAINS REPLACEMENT AND APPURTENANCES IN SOUTHEAST QUEENS COLFAX MURDOCK AREA-WIDE

PROJECT ID: SEQNS003

CONSTRUCTION OF POST-CONSTRUCTION STORM WATER MANAGEMENT PRACTICES IN:

MURDOCK AVENUE BETWEEN 209TH STREET AND SPRINGFIELD BLVD COLFAX STREET BETWEEN 113TH AVENUE AND SPRINGFIELD BLVD 212TH STREET BETWEEN MURDOCK AVENUE AND NASHVILLE BLVD SPRINGFIELD BLVD BETWEEN MURDOCK AVENUE AND 115TH AVE NASHVILLE BLVD BETWEEN 115TH AVENUE AND MURDOCK AVE 115TH AVENUE BETWEEN 211TH STREET AND SPRINGFIELD BLVD 211TH STREET BETWEEN MURDOCK AVENUE AND 115TH AVENUE 210TH STREET BETWEEN MURDOCK AVENUE AND 113TH AVENUE

PROJECT ID: HWQ1195

THE RECONSTRUCTION OF ROADWAY:

MURDOCK AVENUE BETWEEN 209th STREET AND SPRINGFIELD BLVD COLFAX STREET BETWEEN 113TH AVENUE AND SPRINGFIELD BLVD 212TH STREET BETWEEN MURDOCK AVENUE AND NASHVILLE BLVD 211TH STREET BETWEEN MURDOCK AVENUE AND 115TH AVENUE NASHVILLE BOULEVARD BETWEEN 115TH AVENUE AND MURDOCK AVE

INCLUDING STREET LIGHTING, TRAFFIC WORK, RIGHT-OF-WAY GREEN INFRASTRUCTURE AND PCSMP

Together With All Work Incidental Thereto

BOROUGH OF QUEENS CITY OF NEW YORK

| | Contractor |
|-------|------------|
| Dated | , 20 |