

# THE CITY OF NEW YORK DEPARTMENT OF DESIGN AND CONSTRUCTION DIVISION OF INFRASTRUCTURE

30-30 THOMSON AVENUE LONG ISLAND CITY, NEW YORK 11101-3045 TELEPHONE (718) 391-1000 WEBSITE www1.nyc.gov/site/ddc/index.page

LAW

VOLUME 1 OF 3 BID BOOKLET

FOR FURNISHING ALL LABOR AND MATERIALS NECESSARY AND REQUIRED FOR:

PROJECT ID: BED-778A

INSTALLATION OF TRUNK AND DISTRIBUTION WATER MAINS, COMBINED SEWER REPLACEMENT AND APPURTENANCES

IN ATLANTIC AVENUE
BETWEEN CARLTON AVENUE AND S. OXFORD STREET

TOGETHER WITH ALL WORK INCIDENTAL THERETO

BOROUGH OF BROOKLYN CITY OF NEW YORK



FOR THE DEPARTMENT OF ENVIRONMENTAL PROTECTION PREPARED BY IN-HOUSE DESIGN

**APRIL 29, 2019** 

### Bid Tab

Description	INSTALLATION OF TRUNK AND DISTRIBUTION WATER MAINS,
Donali	COMBINED SEWER REPLACEMENT AND APPURTENANCES IN

ATLANTIC AVENUE BETWEEN CARLTON AVE & S. OXFORD

STREET -BOROUGH OF BROOKLYN

Bid Date	5/7/2019	FMS ID	BED-778A
Estimated Cost	\$7,201,915	Client Agency	DEP
Bid Security	Not less than 2% of Total Bid Price	PLA PQL	NO NO
Time Allowed	545 CCD	Federal Funded:	NO
Addendum	3	Contract Manager	Chinwee Summors
PIN	8502014WM0004C	Project Manager	Ashishkumar Patel
E-PIN	85019B0045	Selective Bidding	□Yes ⊠No

	· · · · · · · · · · · · · · · · · · ·		
l Rank	Vendor	Bid Amount	Security Ty
1	DIFAZIO INFRASTRUCTURE / DIFAZIO INDUSTRIES, J.V.	\$8,888,888.88	Bond
2	JLJ IV ENTERPRISES INC.	\$8,908,379.50	Bond
3	PERFETTO CONTRACTING CO. INC.	\$9,745,108.00	Bond
4	VILLA CONSTRUCTION INC.	\$9,786,000.00	Bond
5	MFM CONTRACTING CORP.	\$9,820,372.00	Bond
6	TRIUMPH CONSTRUCTION CORP.	\$9,823,397.74	Bond
7	INTER CONTRACTING CORP.	\$10,425,427.90	Bond
8	C.A.C. INDUSTRIES, INC.	\$10,631,069.82	Bond
9	MLJ CONTRACTING CORP.	\$10,650,000.00	Bond
10	HUICATAO CORP	\$10,682,623.00	Bond
11	PAUL J. SCARIANO INC.	\$10,898,850.00	Bond

**Bid** Tab

Pin: 8502014WM0004C

Page 1 of 2

Bid I	Rank	Vendor	Bid Amount	Security Type
1	2	JR CRUZ CORP	\$11,559,910.41	Bond
1	3	PERFETTO ENTERPRISES COMPANY, INC.	\$11,839,109.78	Bond
1	4	AKELA CONTRACTING LLC	\$13,605,601.00	Bond

Recorder: Brenda Barreiro

Approver:

**Bid Tab** 

Pin: 8502014WM0004C



Lorraine Grillo Commissioner

Jamie Torres-Springer
First Deputy Commissioner

Justin Walter
Chief Administrative Officer
Administration

Lorraine Holley Deputy ACCO

Nicholas Mendoza Agency Chief Contracting Officer

June 27, 2019

CERTIFIED MAIL - RETURN RECEIPT REQUEST
DIFAZIO INFRASTRUCTURE / DIFAZIO INDUSTRIES, J.V.
38 KINSEY PLACE, SUITE 4
STATEN ISLAND, NY 10303

RE: FMS ID: BED-778A

E-PIN: 85019B0045001

DDC PIN: 8502014WM0004C INSTALLATION OF TRUNK AND DISTRIBUTION WATER MAINS,

COMBINED SEWER REPLACEMENT AND

APPURTENANCES IN ATLANTIC

AVENUE BETWEEN CARLTON AVE & S.

PORTLAND AVE-BOROUGH OF

**BROOKLYN** 

**NOTICE OF AWARD** 

#### **Dear Contractor:**

You are hereby awarded the above referenced contract based upon your bid in the amount of \$8,888,888.88 submitted at the bid opening on May 07, 2019. Within ten (10) days of your receipt of this notice of award, you are required to take the actions set forth in Paragraphs (1) through (3) below. For your convenience, attached please find a copy of Schedule A of the General Conditions to the Contract, which sets forth the types and amounts of insurance coverage required for this contract.

- (1) Execute two copies of the Agreement in the Contracts Unit, 30-30 Thomson Avenue, 1st Floor, Long Island City, New York (IDCNY Building). A Commissioner of Deeds will be available to witness and notarize your signature. The Agreement must be signed by an officer of the corporation or a partner of the firm.
- (2) Submit to the Contracts Unit two properly executed performance and payment bonds. If required for this contract, copies of performance and payment bonds are attached.
- (3) Submit to the Contracts Unit the following insurance documentation: (a) original certificate of insurance for general liability in the amount required by Schedule A, and (b) original certificates of insurance or other proof of coverage for workers' compensation



and disability benefits, as required by New York State Law. The insurance documentation specified in this paragraph is required for registration of the contract with the Comptroller's Office.

On or before the contract commencement date, you are required to submit all other certificates of insurance and/or policies in the types and amounts required by Schedule A. Such certificates of Insurance and/or policies must be submitted to the Agency Chief Contracting Office, Attention: Risk Manager, Fourth Floor at the above indicated department address.

Your attention is directed to the section of the Information for Bidders entitled "Failure to Execute Contract". As indicated in this section, in the event you fail to execute the contract and furnish the required bonds within the (10) days of your receipt of this notice of award, your bid security will be retained by the City and you will be liable for the difference between your bid price and the price for which the contract is subsequently awarded, less the amount of the bid security retained.

Sincerely,

Lorraine Holley Deputy ACCO

# **Notices to Bidders**

### **Pre-Bid Questions (PBQs)**

Please be advised that PBQs should be submitted to the Agency Contact Person (CSB\_projectinquiries@ddc.nyc.gov) at least five (5) business days (by 5:00 PM EST) prior to the bid opening date as indicated in ATTACHMENT 1 - BID INFORMATION, page A-1 and SCHEDULE B, page 13, VOLUME 1 OF 3 of this BID BOOKLET.

All PBQs must reference the Project ID. If a Bidder has multiple PBQs for the same Project ID, the PBQs must be numbered sequentially, even if they are submitted separately.

#### **Apprenticeship Program**

If Apprenticeship Program is required as noted on Page 19 of this BID BOOKLET, the following notice applies:

Please be advised that, pursuant to the authority granted to the City under Labor Law §816-b, the New York City Department of Design and Construction hereby requires that the contractor awarded a contract as a result of this solicitation, and any of its subcontractors with subcontracts worth two million dollars or over, have, prior to entering into such contract or subcontract, apprenticeship agreements appropriate for the type and scope of work to be performed that have been registered with, and approved by, the New York State Commissioner of Labor. In addition, the contractor and its subcontractors will be required to show that such apprenticeship program/s have successfully passed the two year Probation period following the initial registration date of such program/s with the New York State Department of Labor.

The failure to prove, upon request, that these requirements have been met shall result in the contract not being awarded to the contractor or the subcontractor not being approved.

Please be further advised that, pursuant to Labor Law §220, the allowable ratio of apprentices to journeypersons in any craft classification shall not be greater than the ratio permitted to the contractor as to its workforce on any job under the registered apprenticeship program.

# **Notices to Bidders**

#### **PASSPort Disclosure Filing**

All vendors that intend to do business with the City of New York must complete a disclosure process in order to be considered for a contract. This disclosure process was formerly completed using Vendor Information Exchange System (VENDEX) paper-based forms. The City of New York has moved collection of vendor disclosure information online. In early August 2017, the New York City Mayor's Office of Contract Services (MOCS) launched the **Procurement and Sourcing Solutions Portal** (PASSPort), a new online procurement system that replaced the paper-VENDEX process. In anticipation of awards, all bidders must create online accounts in the new PASSPort system, and file all disclosure information using PASSPort. Paper submissions, including certifications of no changes to existing VENDEX packages will not be accepted in lieu of complete online filings.

All vendors that intend to do business with the City, but specifically those that fall into any of the following categories, are required to enroll:

- · Have a pending award with a City Agency; or
- Hold a current contract with a City Agency and have either an expiring VENDEX or expiring Certificate of No Change.

The Department of Design and Construction (DDC) and MOCS hereby notifies all proposers that the PASSPort system is available, and that disclosure filing completion is required prior to any award through this competitive bid.

To enroll in PASSPort and to access the PASSPort website (including online training), please visit <a href="www.nyc.gov/passport">www.nyc.gov/passport</a>. Contact MOCS at <a href="massport@mocs.nyc.gov">passport@mocs.nyc.gov</a> for additional information and technical support.

# **Notices to Bidders**

# **NYC Construction Loan Pilot Program**

The New York City Department of Small Business Services (SBS), in conjunction with the New York Business Development Corporation (NYBDC), have established a NYC Construction Loan pilot program to provide prime contractors and subcontractors financing for mobilization costs on certain City construction projects.

Under this initiative, loans are available for early stage mobilization needs such as insurance, labor, supplies and equipment. Bidders are strongly encouraged to visit "Growing Your Business" at <a href="www.nyc.gov/nycbusiness">www.nyc.gov/nycbusiness</a> to learn more about the loan or contact constructionloan@sbs.nyc.gov / (212) 513-6444 to obtain details and to determine preliminary eligibility.

A successful loan applicant will be required to make an assignment of its contract (or subcontract) payments to the lender NYBDC until the loan is repaid. If the loan is to a subcontractor, a prime contractor must honor the terms of such an assignment.

A prime contractor may not discriminate against a subcontractor or potential subcontractor by reason of the subcontractor's participation, or nonparticipation, in the NYC Construction loan program.

(NO TEXT THIS PAGE)

# **CITY OF NEW YORK**

# DEPARTMENT OF DESIGN AND CONSTRUCTION DIVISION OF INFRASTRUCTURE

# **BID BOOKLET**

FOR FURNISHING ALL LABOR AND MATERIALS NECESSARY AND REQUIRED FOR:

PROJECT ID: BED-778A

INSTALLATION OF TRUNK AND DISTRIBUTION WATER MAINS, COMBINED SEWER REPLACEMENT AND APPURTENANCES

IN ATLANTIC AVENUE
BETWEEN CARLTON AVENUE AND S. PORTLAND AVENUE

TOGETHER WITH ALL WORK INCIDENTAL THERETO

BOROUGH OF BROOKLYN CITY OF NEW YORK

NO TEXT ON THIS PAGE

#### PROJECT ID: BED-778A

# CITY OF NEW YORK DEPARTMENT OF DESIGN AND CONSTRUCTION DIVISION OF INFRASTRUCTURE

#### **BID BOOKLET**

#### TABLE OF CONTENTS

SECT	ION	PAGE
PART	A	
1.	Table of Contents	1
2.	Special Notice to Bidders	2
3.	Attachment 1 – Bid Information	A-1
4.	Bid Schedule	B-1
5.	Bid Form	C-1
6.	Affirmation	C-6
7.	Bid Bond	C-7
8.	M/WBE Program: M/WBE Utilization Plan	5
9.	Apprenticeship Program Requirements	19
PART	В	
10.	Safety Questionnaire	22
11.	Pre-award Process	25
12.	Project Reference Form	27
13.	Contract Certificate	30
14.	Vendex Compliance	31
15.	Iran Divestment Act Compliance Rider	32
16.	Construction Employment Report	34

(NO TEXT ON THIS PAGE)

# CITY OF NEW YORK DEPARTMENT OF DESIGN AND CONSTRUCTION DIVISION OF INFRASTRUCTURE

#### SPECIAL NOTICE TO BIDDERS

#### **BID SUBMISSION REQUIREMENTS**

#### THE FOLLOWING DOCUMENTS ARE TO BE COMPLETED AND SUBMITTED WITH THE BID:

- 1. Bid Schedule and Bid Form, including Affirmation
- 2. Bid Security (if required, see Attachment 1 on Page A-1)
- 3. Schedule B: M/WBE Utilization Plan (if participation goals have been established)

# FAILURE TO SUBMIT ITEMS (1), (2) AND (3) WILL RESULT IN THE DISQUALIFICATION OF THE BID.

- 4. Safety Questionnaire
- 5. Construction Employment Report (if bid is \$1,000,000 or more)
- 6. Contract Certificate (if bid is less than \$1,000,000)
- 7. Confirmation of Vendex Compliance
- 8. Bidder's Certification of Compliance with Iran Divestment Act
- 9. Special Experience Requirements (if applicable)
- 10. Apprenticeship Program Questionnaire (if applicable)
- 11. Any addenda issued prior to the receipt of bids

# FAILURE TO SUBMIT ITEMS (4) THROUGH (11) MAY RESULT IN THE DISQUALIFICATION OF THE BID.

#### NOTES:

- (1) All of the above referred to blank forms to be completed and submitted with the bid are included in the BID BOOKLET.
- (2) If the bidder has any questions or requires additional information, please contact the Department of Design and Construction by phone (718-391-2601).
- (3) <u>PASSPort Compliance</u>: The Bidder is advised that Vendex Questionnaires and procedures have been replaced by the PASSPort system. Compliance with PASSPort is mandatory for contract Award. PASSPort system details are set forth on NTB-2 at the beginning of this Bid Booklet.
- (4) <u>SPECIAL EXPERIENCE REQUIREMENTS</u>: The Bidder is advised that Special Experience Requirements may apply to this contract. Such requirements are set forth on pages 3, 3a, 3b, and 4 of this Bid Booklet.

- . . . : \*[550

#### SPECIAL NOTICE TO BIDDERS

#### SPECIAL EXPERIENCE REQUIREMENTS (Revised 03/2014)

(A) SPECIAL EXPERIENCE REQUIREMENTS FOR THE BIDDER: The Special Experience Requirements set forth below apply to the bidder. Compliance with such Special Experience Requirements will be determined solely by the City prior to an award of contract. Failure to comply with the Special Experience Requirements will result in rejection of the bid as non-responsive.

The requirements in this Section (A) apply to this contract where indicated by a blackened box (a).

The bidder must, within the last seven (7) consecutive years prior to the bid opening, have successfully completed in a timely fashion at least one (1) project similar in scope and type to the required work. Such prior project may have been performed as a prime contractor, subcontractor or sub-subcontractor.

The Special Experience Requirements next to the blackened box below apply to the bidder. If the bidder intends to perform such work itself, it must demonstrate compliance with the Special Experience Requirements. If the bidder intends to subcontract this work, the proposed subcontractor or sub-subcontractor must demonstrate compliance with the Special Experience Requirements. The contractor, subcontractor or sub-subcontractor (hereinafter referred to as the "entity") that will perform any specific area of work indicated by the blackened box below, may have performed the required prior project(s) as a prime contractor, subcontractor or sub-subcontractor. Once approved, no substitution will be permitted, unless the qualifications of the proposed replacement have been approved in writing in advance by the City.

quali	ifications of the proposed replacement have been approved in writing in advance by the City.
	Trunk Water Main Work: The entity that will perform the trunk water main work must, within the last seven (7) consecutive years prior to the bid opening, have successfully completed in a timely fashion at least one (1) project similar in scope and type to the required work.
	Best Management Practice Work: Best Management Practice ("BMP") Work is any item of work in the Bid Schedule that begins with the prefix "BMP". The entity that will perform any BMP Work must, within the last five (5) consecutive years prior to the bid opening, have successfully completed in a timely fashion at least three (3) projects similar in scope and type to the required work.
	For professional services in connection with BMP Work, (i.e., monitoring and reporting services), the individual who will perform the required services must, within the last five (5) consecutive years prior to the bid opening, have successfully completed in a timely fashion at least three (3) projects similar in scope and type to the required work. Additional requirements are set forth below.
*	The individual serving as the Restoration Specialist (Construction Monitor) must be a Registered Landscape Architect licensed by the state of New York, or must have equivalent professional experience.
	The individual serving as the Erosion and Sediment Control Licensed/Certified Professional must be a Certified Professional in Erosion and Sediment Control (CPESC), certified by CPESC, Inc.
	Micro-Tunneling/Pipe Jacking Work: The entity that will perform the micro-tunneling/pipe jacking work must, within the last five (5) consecutive years prior to the bid opening, have successfully completed in a timely fashion at least two (2) projects similar in scope and type to the required work.
	OTHER:
	·

# (B) <u>SPECIAL EXPERIENCE REQUIREMENTS FOR SPECIFIC AREAS OF WORK (to be provided after an award of contract)</u>:

The requirements in this Section (B) apply to this contract where indicated by a blackened box (m).

The Special Experience Requirements set forth below apply to the contractor, subcontractor or subsubcontractor that will perform the specific area of work. Compliance with such Special Experience Requirements will be determined solely by the City after an award of contract. After an award of contract, when requested by the City, the contractor will be required to submit the qualifications of the contractor, subcontractor or sub-subcontractor that will perform the specific area of work. If the bidder intends to perform such work itself, it must demonstrate compliance with the Special Experience Requirements. If the bidder intends to subcontract this work, the proposed subcontractor or sub-subcontractor must demonstrate compliance with the Special Experience Requirements. Once approved, no substitution will be permitted, unless the qualifications of the proposed replacement have been approved in writing in advance by the City.

Special Experience Requirements apply to the contractor, subcontractor or sub-subcontractor (hereinafter referred to as the "entity") that will perform any specific area of work indicated by a blackened box. The entity may have performed the required prior project(s) as a prime contractor, subcontractor or subsubcontractor.

Hazmat Work: Hazmat Work is any item of work in the Bid Schedule that begins with the prefix 8.01. The entity that will perform any Hazmat Work must, within the last three (3) consecutive years prior to the bid opening, have successfully completed in a timely fashion at least five (5) projects similar in scope and type to the required work. Pile, CFA Pile, and/or Mini-Pile Work: The entity that will perform the Pile, CFA Pile and/or Mini- $\Box$ Pile Work must, within the last three (3) consecutive years prior to the bid opening, have successfully completed in a timely fashion at least two (2) projects similar in scope and type to the required work. For professional services in connection with Pile Work, (i.e., engineering and inspection services), the individual who will perform the required services must be a Professional Engineer licensed by the state of New York. Such individual must also comply with the above requirements for prior projects. Construction Report, Monitoring And Post-Construction Report, and Continuous Real-Time Monitoring For Vibrations And Movements And Post-Construction Report Work: The entity that will perform the Construction Report, Monitoring For Vibrations And Movements, and Post-Construction Report Work must, within the last three (3) consecutive years prior to the bid opening, have successfully completed in a timely fashion at least two (2) projects similar in scope and type to the required work.

requirements for prior projects.

OTHER:

For professional services in connection with Reporting and Monitoring Work, (i.e., engineering and inspection services), the individual who will perform the required services must be a Professional Engineer licensed by the state of New York. Such individual must also comply with the above

- (C) <u>SPECIFICATIONS</u>: In the event of any conflict, omission or inconsistency between (1) the Specifications and/or Contract Drawings, and (2) the Special Experience Requirements in Section (B) of the Special Notice To Bidders, the special experience listed in the Specifications and/or Contract Drawings shall be controlling. The Special Experience Requirements in Section (B) of this Special Notice To Bidders are only for the convenience of the bidders.
- (D) <u>SUBMISSION REQUIREMENTS</u>: For each project submitted to demonstrate compliance with the Special Experience Requirements, the bidder must complete and submit the Qualification Form included in the Bid Booklet. The City will only evaluate a project if the following criteria are met: (1) the project is described on the Qualification Form, and (2) all information on the Qualification Form is provided. The City will not evaluate any project which does not comply with the criteria set forth herein, including any project which is referred to only on the resume of an individual.

If Special Experience Requirements are indicated for any specific area of work, the submission requirement set forth above shall apply to the entity that will perform the specific area of work.

- (E) <u>CONDITIONS</u>: In determining compliance with the Special Experience Requirements for the bidder set forth above, the City may consider prior projects completed by principal(s) or other employees of the bidder while affiliated with another entity, subject to the conditions set forth below.
  - Any principal or other employee on whose prior experience the bidder is relying to demonstrate compliance with this special experience requirement must have held the following: (a) a significant management role in the prior entity with which he/she was affiliated, and (b) a significant management role in the entity submitting the bid for a period of at least six (6) months, or from the inception of the bidding entity.
  - The bidder may not rely on the experience of its principals or other employees to demonstrate compliance with any other requirements, including without limitation, financial requirements or requirements for a specified minimum amount of annual gross revenues.
- (F) <u>JOINT VENTURES</u>: In the event the bidder is a joint venture, at least one firm in the joint venture must meet the above described experience requirements.

#### **Qualification Form**

List previous projects completed to meet the special experience requirements for this contract. Please photocopy this form for submission of all required projects.

Name of Contractor:		
Name of Project:		
Location of Project:		
Owner or Owner's representative (Architect or Engineer) who is familiar	with the work per	rformed:
Name:		
Title: Phone Number:		· ·
Brief description of the Project completed or the Project in progress:		
Was the Project performed as a prime, a subcontractor or a sub-subcontractor		
Amount of Contract, Subcontract or Sub-subcontract:		
Start Date and Completion Date:		
*************		
Name of Contractor:		
Name of Project:		
Location of Project:		
Owner or Owner's representative (Architect or Engineer) who is familiar	with the work per	rformed:
Name:		
Title: Phone Number:		
Brief description of the Project completed or the Project in progress:		
Was the Project performed as a prime, a subcontractor or a sub-subcontra		
Amount of Contract, Subcontract or Sub-subcontract:		
Start Date and Completion Date:		

(NO TEXT ON THIS PAGE)

#### **ATTACHMENT 1 - BID INFORMATION**

PROJECT ID: BED-778A
PIN: 8502014WM0004C

#### **Description and Location of Work:**

# INSTALLATION OF TRUNK AND DISTRIBUTION WATER MAINS, COMBINED SEWER REPLACEMENT AND APPURTENANCES

IN ATLANTIC AVENUE

BETWEEN CARLTON AVENUE AND S. PORTLAND AVENUE TOGETHER WITH ALL WORK INCIDENTAL THERETO BOROUGH OF BROOKLYN

CITY OF NEW YORK

•	
<u>Documents Available A</u>	t: 30-30 Thomson Avenue First Floor Bid Procurement Room Long Island City, New York 11101 8:30 A.M. to 4:00 P.M. – Monday through Friday
Submission of Bids To:	30-30 Thomson Avenue First Floor Bid Procurement Room Long Island City, New York 11101 Before 11:00 A.M. on <u>May 3, 2019</u>
Bid Opening:	30-30 Thomson Avenue First Floor Bid Procurement Room Long Island City, New York 11101 Time and Date: 11:00 A.M. onMay 3, 2019
<u>Pre-Bid Conference</u> :	Yes No X  If Yes, Mandatory Optional:  Time and Date:  Location:
Bid Security:	Bid Security is required in the amount set forth below; provided, however, bid security is not required if the TOTAL BID PRICE set forth on the Bid Form is less than \$ 1,000,000.00.  (1) Bond in an amount not less than 10% of the TOTAL BID PRICE set forth on the Bid Form, OR  (2) Certified Check in an amount not less than 2% of the TOTAL BID PRICE set forth on the Bid Form.
Performance and Paym Performance Security a Price.	nent Security: Required for contracts in the amount of \$1,000,000 or more.  Ind Payment Security shall each be in an amount equal to 30% of the Contract
Agency Contact Person	: Lorraine Holley Phone: 718-391-2601 Email: CSB_projectinquiries@ddc.nyc.gov

For questions about site accessibility, please contact our disability services

facilitator at (718) 391-2815 or via email at accessibility@ddc.nyc.gov.

(NO TEXT ON THIS PAGE)

#### **LIST OF DRAWINGS**

PROJECT ID: BED-778A PIN: 8502014WM0004C

Sheet No.	Description
1	Title Sheet
2	Standard Legend
3-4	General Notes
5	Water Main Plan and Profile
6	Water Main Details
7-10	Maintenance and Protection of Traffic: Standard Drawings
11-12	NYCTA – As Built

Project ID: BED-778A

(NO TEXT ON THIS PAGE)

# **BID SCHEDULE**

The following pages contain the Bid Schedule. Items listed in the Bid Schedule shall comply with the requirements of the corresponding sections of the specifications detailed in the table below. All references to the Standard Specifications, Details, Standards, and Drawings shall be to the version in effect at the time of bid.

#### **NOTES:**

- "XXX" in the table below signifies any possible combination of characters and spaces.
- The table below may contain item formats which are not included in the Bid Schedule.
- Please refer to the Bid Schedule to determine which specifications apply.

Item Number Format	Applicable Specifications
4.XXX 6.XXX	NYC Department of Transportation ("DOT") Standard Highway Specifications, as amended in the R-Pages, located in Volume 3 of 3 herein;
7.XXX	AND
8.XXX	NYC DOT Standard Details of Construction;
(Except 8.01 XXX; see	OR,
below) 9.XXX	if the item is not contained within the Standard Specifications, then see the applicable New Sections in the I-Pages, located in Volume 3 of 3 herein.
1.XXX	NYC Department of Environmental Protection ("DEP") Standard Sewer and Water Main Specifications, as amended in the R-Pages and SW-Pages, located in Volume 3 of 3 herein;
	AND
50.XXX through 55.XXX 60.XXX through 66.XXX	NYC DOT Specifications for Trunk Main Work;
70.XXX through 79.XXX	AND
(Except 79.11XXX; see	NYC DOT Sewer Design Standards;
below)	AND
DSS XXX	NYC DOT Water Main Standard Drawings;
DSW XXX	OR,
	if the item is not contained within the Standard Specifications, then see the Amendments to the Standard Sewer and Water Main Specifications in the SW-Pages, located in Volume 3 of 3 herein.
GI-XXX	New Sections in the I-Pages, located in Volume 3 of 3 herein
PM-XXX	AND
ROW XXX	NYC DEP Standards for Green Infrastructure.
UTL-XXX	Gas Cost Sharing Standard Specifications in the EP7-Pages, located in Volume 3 of 3 herein.

B-1

# **BID SCHEDULE**

Item Number Format	Applicable Specifications
33X.XXX	
-tW-XXX	
MX.XXX	
MP XXX	
NYC-XXX	New Sections in the I-Pages, located in Volume 3 of 3 herein.
NYCT-XXX	
NYPD-XXX	
> XXX	
PK-XXX	
BMP-XXX	Specifications for Construction of Best Management Practice (BMP) and Mitigation Area in the BMP-Pages, located in Volume 3 of 3 herein.
E XXX	Specifications for the Specialty Electrical Works in the EL-Pages, located in Volume 3 of 3 herein.
ME XXX	located in Volume 3 of 3 herein.
	NYC DOT Division of Street Lighting Specifications
OL VVV	AND
SL-XXX	NYC Division of Street Lighting Standard Drawings.
	NYC DOT Specifications for Traffic Signals and Intelligent Transportation Systems
T-XXX	AND
	NYC DOT Traffic Signal Standard Drawings.
JB XXX	Joint Bid Specifications in the JB-Pages, located in Volume 3 of 3 herein.
8.01 XXX	Specifications for Handling, Transportation and Disposal of Nonhazardous and Potentially Hazardous Contaminated Materials in the HAZ-Pages, located in Volume 3 of 3 herein.
67.XXX	Specifications for Abatement of Coal Tar Wrap Asbestos Containing Materials in the ASB-Pages, located in Volume 3 of 3 herein.
79.11XXX	Specifications for Abatement of Transit Authority Duct Insulation Asbestos Containing Materials in the ASB-Pages, located in Volume 3 of 3 herein.

# (NO FURTHER TEXT ON THIS PAGE)

B-2



5/1/2019 1:53 PM

NEW YORK CITY DEPARTMENT OF DESIGN AND CONSTRUCTION DIVISION OF INFRASTRUCTURE - BUREAU OF DESIGN

CONTRACT PIN: 8502014WM0004C PROJECT ID: BED778A REBID: NA

# **BID SCHEDULE**

proportionate share of the Bidder's anticipated profit, overhead costs, and other indirect costs, anticipated NOTE: (1) The Agency may reject a bid if it contains unbalanced bid prices. An unbalanced bid is considered to be one containing lump sum or unit items which do not reflect reasonable actual costs plus a reasonable for the performance of the items in question. (2) The following bid prices on Unit Price Contracts are to be paid for the actual quantities of the Item numbers appliances of every description necessary to complete the entire work, as specified, and the removal of all in the completed work or structure, and they cover the cost of all work, labor, material, tools, plant and debris, temporary work and appliances.

(3) PLEASE BE SURE A LEGIBLE BID IS ENTERED, IN INK, FOR EACH ITEM. Alterations must be initialed in Ink by the bidder.

(4) The Extended Amount entered in Column 6 shall be the product of the Estimated Quantity in Column 3 times the Unit Price Bid in Column 5.

Commissioner, in writing, if any pages are missing, and must request that such missing pages be furnished Prospective bidders must examine the Bid Schedule carefully and, before bidding, must advise the them. The pages of this Bid Schedule are numbered consecutively, as follows: B-3 [REVISION #2] Through B-27 [REVISION #2] <u>Q</u>

PLEASE BE SURE A LEGIBLE BID IS ENTERED FOR EACH ITEM. THE BIDDER SHALL INSERT THE TOTAL BID PRICE IN THE BID FORM IN THIS BID BOOKLET.

Department of Design and Construction 5/1/2019 1:53 PM

NEW YORK CITY DEPARTMENT OF DESIGN AND CONSTRUCTION PROPERTION OF INFRASTRUCTURE - BUREAU OF DESIGN CONTR

DN PROJECT ID: BED778A CONTRACT PIN: 8502014WM0004C REBID: N/A

- 100 100							
:	COL. 2		COL.4	9			
SEQ. NO	TEM NUMBER and DESCRIPTION	ENGINEER'S		UNIT PRICE	ш	COL. 6 EXTENDED AMOUNT	
8	4.02 AF-R	OF QUANTITY	CNIT	(IN FIGURES)	(5)		
	ASPHALTIC CONCRETE WEARING COURSE, 2" THICK	1,072.00	S.Y.	0 V	3		SLO
005	4.02 AG			0	00	62,176	00
	ASPHALTIC CONCRETE WEARING COURSE, 3" THICK	3,730.00	S.Y.				
003	4.02 CA			69	8	244,450	00
	BINDER MIXTURE	1,570.00	TONS	d			
8	4.04 H			<b>%</b> 0	00	125,600	8
`	CONCRETE BASE FOR PAVEMENT, VARIABLE THICKNESS FOR TRENCH RESTORATION, (HIGH-FABI V STRENCH	125.00	C.Y.	,,,			
900	4.04 HD			173	00	21,875	00
	CONCRETE BASE FOR PAVEMENT, 9" THICK (HIGH-EARLY	900.00	C.Y.	178		, n	
900	4.05 AX			2	8	006 261	00
	HIGH-EARLY STRENGTH REINFORCED CONCRETE PAVEMENT (BUS	100.00	C.Y.				
700	4.09 ADA			<u>C</u>	8	15,000	00
	STRAIGHT STEEL FACED CONCRETE CURB (19" DEEP)	300.00	H.		$\dagger$		
900	4.09 CDA			04	8	12,000	00
O	CORNER STEEL FACED CONCRETE CURB (19" DEEP)	125.00	L.F.		+		
				45	8	5,625	00

Department of Department of Design and Construction 5/1/2019 1:53 PM

NEW YORK CITY DEPARTMENT OF DESIGN AND CONSTRUCTION DIVISION OF INFRASTRUCTURE - BUREAU OF DESIGN

PROJECT ID: BED778A CONTRACT PIN: 8502014WM0004C

REBID: N/A

8							
	COL. 2	5					
		ENGINEER'S	3 3	COL 5		50L6	
SEQ. NO	ITEM NUMBER and DESCRIPTION	ESTIMATE		ONIT PRICE		EXTENDED AMOUNT	
8	4.09 CF	OF QUANTITITY	ENS.	DOLLARS	2	(IN FIGURES)	
	CORNER STEEL FACED CONCRETE CURB (21" DEEP)	125.00	L.F.		2	DOLLARS	SI2
010	7 10 440			45	00	5,625	8
2	4" CONCRETE SIDEWALK (UNPIGMENTED)	1,805.00	S.F.				
110	4.13 BAS			<u>k</u>	8	21,660	00
	7" CONCRETE SIDEWALK (UNPIGMENTED)	350.00	S.F.				
012	4.13 DE			23	8	8,050	00
	EMBEDDED PREFORMED DETECTABLE WARNING UNITS	100.00	S.F.	\.			
013	4.18 A			3	0	2,500	8
	MAINTENANCE TREE PRUNING (UNDER 12" CAL.)	11.00	ЕАСН	808	1	(	
014	4.18 C				3	5,500	00
	MAINTENANCE TREE PRUNING (18" TO UNDER 24" CAL.)	1.8	EACH	200	7	200	
015	4.21				3	2	00
	TREE CONSULTANT	75.00	P/HR	Ø			
016	50.41C6C18			** * * *	00	6,000	00
-	18" D.I.P. CLASS 56 COMBINED SEWER, ON CONCRETE CRADLE	600.00	<u>.</u>	67/	+		
-					00	270,000	00

Department of Department of Design and Construction 5/1/2019 1:53 PM

NEW YORK CITY DEPARTMENT OF DESIGN AND CONSTRUCTION DIVISION OF INFRASTRUCTURE - BUREAU OF DESIGN

CONTRACT PIN: 8502014WM0004C PROJECT ID: BED778A

	ι		
Ì	2	i	
÷	,		
Ý	Š		
ļ	ļ		
	•		

COL. 1	• 33					•	
SEQ. NO	· .	COL 3 ENGINEER'S	COL 4	COL. 5 UNIT PRICE	W	COL. 6 EXTENDED A SO	
017	51.21S0A1000V	OF QUANTITITY	L <sub>N</sub> S	(IN FIGURES		(IN FIGURES)	
	STANDARD MANHOLE TYPE A-1	2.00	EACH		2	DOLLARS	CHS
018	51.415001			8,000	00	16,000	00
	STANDARD CATCH BASIN, TYPE 1	2.00	EACH				
019	52.11D12			15,000	8	26,000	00
	12" DUCTILE IRON PIPE BASIN CONNECTION	20.00	L.F.				
020	52.31D06C18			150	00	7,500	8
	6" DUCTILE IRON PIPE SPUR FOR HOUSE CONNECTION ON 18" D.I.P.	3.00	EACH				
021	52.31D08C18			2,500	8	7,500	00
-	8" DUCTILE IRON PIPE SPUR FOR HOUSE CONNECTION ON 18" D.I.P.	3.00	EACH				
022	52.41D06N			27,500	8	7,500	00
	NEW 6" D.I.P. HOUSE CONNECTION DRAIN ON STONE BEDDING	00.00	L.F.				
	Unit price bid shell not be greater than: \$ 70.00			70	00	0000	8
023 5	52.41D08N						3
Z	NEW 8" D.I.P. HOUSE CONNECTION DRAIN ON STONE BEDDING	00:09	п.				
1	price ord shall not be greater than: \$80.00	<del></del>		80	8	4.800	- 0
				•			

Department of Design and Construction

5/1/2019 1:53 PM

NEW YORK CITY DEPARTMENT OF DESIGN AND CONSTRUCTION DIVISION OF INFRASTRUCTURE - BUREAU OF DESIGN

CONTRACT PIN: 8502014WM0004C PROJECT ID: BED778A

REBID: N/A

COL. 1	COL. 2	COL 3 ENGINEER'S	COL.4	COL. 5 UNIT PRICE		COL. 6 EXTENDED ANCHINE	
SEQ. NO	ITEM NUMBER and DESCRIPTION	ESTIMATE OF QUANTITY	E <b>N</b> 5	(IN FIGURES	( )	(IN FIGURES)	8
024	53.11DR TELEVISION INSPECTION AND DIGITAL AUDIO-VISUAL RECORDING OF SEWERS	00.009	LF.	4	8	2,400	8
025	54.12CS CLEANING OF DRAINAGE STRUCTURES	10.00	C.Y.	599	8	6,650	00
026	6.02 AAN UNCLASSIFIED EXCAVATION	1,200.00	C.Y.	175	8	210,000	00
027	6.02 XHEC INCREMENTAL COST FOR MODIFYING WORK METHODS NEAR (WITHIN 3 FEET OF) TRANSIT FACILITIES AND BUILDING VAULTS	175.00	C.Y.	135	00	23,625	00
028	6.02 XSCW INCREMENTAL COST FOR USING SPECIAL CARE WORK METHODS NEAR (FROM 3 FEET TO 50 FEET) TRANSIT FACILITIES	5,500.00	C.Y.	30	8	165,000	00
029	6.23 AB REMOVE EXISTING FIRE ALARM POST	2.00	ЕАСН	750	00	1,500	00
030	6,23 BA FURNISH AND INSTALL FIRE ALARM POST AND SUBBASE IN ACCORDANCE WITH F.D. STD. DWG. #141	2.00	ЕАСН	3,750	00	7,500	00
031	6.23 BD FURNISH AND INSTALL 4-PAIR FIRE ALARM CABLE	1,226.00	L.F.	01	00	12,260	00

Department of Design and Construction

5/1/2019 1:53 PM

NEW YORK CITY DEPARTMENT OF DESIGN AND CONSTRUCTION DIVISION OF INFRASTRUCTURE - BUREAU OF DESIGN

PROJECT ID: BED778A
CONTRACT PIN: 8502014WM0004C
REBID: N/A

COL. 1	<b>COL.</b> 2	COL 3 ENGINEER'S	<b>20</b>	COL 5 UNIT PRICE		COL. 6 EXTENDED AMOUNT	
SEQ. NO	ITEM NUMBER and DESCRIPTION	OF QUANTITIES		(IN FIGURES)		(IN FIGURES)	
032	6.23 BE	8			2	DOLLARS	CTS
	FURNISH AND INSTALL FIRE DEPARTMENT MANHOLE TYPE "A" WITH FRAME AND COVER IN ACCORDANCE WITH F.D. STD. DWG. #140, #144 & #144E	3		7,500	8	7,500	00
033	6.23 BES	200	1040		_		
	FURNISH AND INSTALL FIRE DEPARTMENT SLOTTED MANHOLE TYPE "A" WITH FRAME AND COVER IN ACCORDANCE WITH F.D. STD. DWG. #140, #1445 & #144E	8	5	7,500	8	15,000	00
034	6.23 BFA	000					
	FURNISH AND INSTALL FIRE DEPARTMENT 48 WIRE TERMINAL BOX AND TERMINATE FIRE ALARM CABLES	8.7	Z Z	5,500	00	11,000	00
035	6.23 BGSE	00.00					
	FURNISH AND INSTALL 4" P.V.C. CONDUIT, SCHEDULE 40, U.L. 651 (WITH PAVEMENT EXCAVATION)	00.0	j	30	8	9,340	00
920	6.23 BGT	640.00	- n				
	FURNISH AND INSTALL 2 - 4" P.V.C. CONDUIT, SCHEDULE 40, U.L. 651 IN ONE TRENCH (WITHOUT PAVEMENT EXCAVATION, ONE ON TOP OF THE OTHER)		<u>.</u>	20	00	35,840	00
037	6.23 BGTE	360.00	_				
	FURNISH AND INSTALL 2 - 4" P.V.C. CONDUIT, SCHEDULE 40, U.L. 651 IN ONE TRENCH (WITH PAVEMENT EXCAVATION, ONE ON TOP OF THE OTHER)	00000	<u>.</u>	56	8	20,160	8
038	6.23 BHE	8					
	FURNISH AND INSTALL 4" 90-DEGREE P.V.C. WIDE BEND, SCHEDULE 40, U.L. 651 (WITH PAVEMENT EXCAVATION) IN ACCORDANCE WITH F.D. STD. DWG. #141 OR #145AA	8	5	906	8	1,800	8
				•	-		_

Department of Department of Design and Construction 5/1/2019 1:53 PM

NEW YORK CITY DEPARTMENT OF DESIGN AND CONSTRUCTION PROJECT ID: BED778A DIVISION OF INFRASTRUCTURE - BUREAU OF DESIGN

CONTRACT PIN: 8502014WM0004C REBID: N/A

**BID SCHEDULE FORM** 

5		•					
}	col. 2	COC3	50.4	7.00			
SEQ. NO	ITEM NUMBER and DESCRIPTION	ENGINEER'S ESTIMATE		UNIT PRICE	யில்	COL. 6 EXTENDED AMOUNT	
039	6.23 BP	OF QUANTITIY	TIND	DOLLARS	CIS	DOLLARS	2
	FURNISH AND INSTALL FIRE ALARM PEDESTAL BUMPERS (2 REQUIRED PER SET) IN ACCORDANCE WITH F.D. STD. DWG. #168	2.00	SETS	800	8		3 8
8	6.25 RS					<b>}</b> .	3
	TEMPORARY SIGNS	2,495.00	S.F.	જ	00	/ 00	
2	6.26					4,770	0
	TIMBER CURB	3,060.00	<u>п</u>		50	1, 600	3
042	6.28 AA				` ` •		3
	LIGHTED TIMBER BARRICADES	2,238.00	<b>п</b> .	(v	00	1316	
043	6.40 C				, , 	414.00	00
	ENGINEER'S FIELD OFFICE (TYPE C)	24.00	MONTH	16,000	8	384,000	8
4	6.44						
	THERMOPLASTIC REFLECTORIZED PAVEMENT MARKINGS (4" WIDE)	2,173.00	<u>п</u>		8	2.173	9
045	6.49						3
	TEMPORARY PAVEMENT MARKINGS (4" WIDE)	1,500.00	<u>г</u> .		5	000	
946	6.52 CG			•	3		00
	CROSSING GUARD	1,920.00	P/HR				
	Unit price bid shall not be less than: \$30.00			39	8	57,600	00
						-	- 2

B-9 (REVISION#2)

Design and Construction 5/1/2019 1:53 PM

NEW YORK CITY DEPARTMENT OF DESIGN AND CONSTRUCTION DIVISION OF INFRASTRUCTURE - BUREAU OF DESIGN

PROJECT ID: BED778A CONTRACT PIN: 8502014WM0004C

REBID: N/A

3								
- - -	COL. 2							
SEQ. NO		COL 3 ENGINEER'S ESTIMATE	4 TOO	COL 5 UNIT PRICE		COL. 6 EXTENDED AMOUNT		
24	6 53	OF QUANTITIY	. <b>L</b>	(IN FIGURES		4		
	REMOVE EXISTING LANE MARKINGS (4" WIDE)	1,500.00	L.F.	-	SD		CIS	
88	6.59 P				8	1,500	00	
	TEMPORARY CONCRETE BARRIER	1,500.00	LF.	C				
049	6.84 B			20	8	45,000	00	
	LOLLIPOP TYPE BUS STOP SIGNS PRICE BID SHALL BE FOR THE FIXED SUM OF \$ 3.500 m	1.00	R.	3,50	3,500 00	\$3,500	8	
050					<b></b> .			
	TRAFFIC ENFORCEMENT AGENTS  PRICE BID SHALL BE FOR THE FIXED SUM OF \$ 1.159 R84 ON	1.00	Ŗ.	1,159,664	8	\$1,159,664 00	8	
150	6.87							
	PLASTIC BARRELS	3,727.00	EACH					
952	6.97 A	*		0	50	1,863	50	
	EXTRA-HIGH-EARLY STRENGTH CONCRETE	360.00	C.Y.					
053	60.11R520			275	8	99,000	8	
_ ,	FURNISHING AND DELIVERING 20-INCH DUCTILE IRON RESTRAINED JOINT PIPE (CLASS 56)	320.00	щ.	7				
				д Х	8	70,400	00	

Department of Design and Design and Construction 5/1/2019 1:53 PM

NEW YORK CITY DEPARTMENT OF DESIGN AND CONSTRUCTION DIVISION OF INFRASTRUCTURE - BUREAU OF DESIGN

N PROJECT ID: BED778A CONTRACT PIN: 8502014WM0004C

REBID: N/A

00								
}	col. 2	COL 3 ENGINEER'S	COL. 4	COL. 5		COL. 6		Г
SEQ. NO	ITEM NUMBER and DESCRIPTION	ESTIMATE		ONIT PRICE (IN FIGURES	ы <u>(</u>	EXTENDED AMOUNT		
054	60 11Dene	OF GUANTITITY	LIND	DOLLARS	STO:		2	7.
	FURNISHING AND DELIVERING 6-INCH DUCTILE IRON RESTRAINED JOINT PIPE (CLASS 56)	125.00	ᆔ	35	8	4.27%	3 8	
055	60.11R608	,					}	
	FURNISHING AND DELIVERING 8-INCH DUCTILE IRON RESTRAINED JOINT PIPE (CLASS 56)	65.00	<u>т</u>	65	00	4,225	8	T
056	60.11R612							
	FURNISHING AND DELIVERING 12-INCH DUCTILE IRON RESTRAINED JOINT PIPE (CLASS 56)	1,130.00	i.	110	00	124,300	00	T
057	60.12006						) 	
	LAYING 6-INCH DUCTILE IRON PIPE AND FITTINGS	150.00	ű.	20	8	3.750	6	T -
058	60,12008						) )	-
	LAYING 8-INCH DUCTILE IRON PIPE AND FITTINGS	80.00	<b>4</b>	001	00	8,000	8	т —
059	60 12012				- ••			-
	LAYING 12-INCH DUCTILE IRON PIPE AND FITTINGS	1,180.00	т. п.	130	8	153,400	00	<del> </del>
990	60.12020							-
	LAYING 20-INCH DUCTILE IRON PIPE AND FITTINGS	395.00	Ľ,	210	8	82.950	5	<del></del>
190	60 13M0A2A				3	20,000	7	
	FURNISHING AND DELIVERING DUCTILE IRON MECHANICAL JOINT 24-INCH DIAMETER AND SMALLER FITTINGS, INCLUDING WEDGE TYPE RETAINER GLANDS	00.9	TONS	23,000	80	138,000	00	
		-						

Design and Construction 5/1/2019 1:53 PM

NEW YORK CITY DEPARTMENT OF DESIGN AND CONSTRUCTION DIVISION OF INFRASTRUCTURE - BUREAU OF DESIGN

N PROJECT ID: BED778A CONTRACT PIN: 8502014WM0004C

BID SCHEDULE FORM

REBID: N/A

3							
3	<b>201.2</b>		COL 4	2			
SEQ. NO	TEM NUMBED and DEGOS	ESTIMATE		UNIT PRICE		COL. 6 EXTENDED AMOUNT	<b>F</b> -
062	60.21SP3T36	OF QUANTITIY	TINO	DOLLARS	CTS	(IN FIGURES)	1
	FURNISHING, DELIVERING AND LAYING 36-INCH STRAIGHT STEEL PIPE, 3/8-INCH WALL THICKNESS	85.00	L.			COLLARS	CTS
963	60.21SP4T48			000	00	42,500	8
	FURNISHING, DELIVERING AND LAYING 48-INCH STRAIGHT STEEL PIPE, 1/2-INCH WALL THICKNESS	700.00	<u>н</u>				- - 
064	60.22BR3T36			1,460	00	1,022,000	00
	FURNISHING, DELIVERING AND LAYING 36-INCH STEEL BENDS AND REDUCERS, 3/8-INCH WALL THICKNESS	30.00	L.	8.000			
965	60.22BR4T48				3	340,000	00
	FURNISHING, DELIVERING AND LAYING 48-INCH STEEL BENDS AND REDUCERS, 1/2-INCH WALL THICKNESS	20.00	Ä.	5,200	8	760	
990	60.25PSO				}	000'00x	00
	FURNISHING, DELIVERING AND INSTALLING PLATE STEEL OUTLETS ON STEEL PIPE, ACCESS MANHOLE OUTLETS WITH COVERS, AND NUTS AND BOLTS COMPLETE	3,500.00	LBS.	o O	5	i	
290	60.29CP				3	70,000	00
	FURNISHING, INSTALLING AND TESTING CORROSION CONTROL AND/OR CATHODIC PROTECTION SYSTEM	1.00	L.S.	756. 15.4	8		-
890	61.11DFM06				9	254154	9%
	FURNISHING AND DELIVERING &INCH FLANGED-MECHANICAL JOINT BUCTILE IRON GATE VALVE COMPLETE WITH WEDGE TYPE RETAINER GLAND	1.00	БАСН	3,000	8	3,000	8
						`	

Department of Department of Design and Construction

5/1/2019 1:53 PM

NEW YORK CITY DEPARTMENT OF DESIGN AND CONSTRUCTION DIVISION OF INFRASTRUCTURE - BUREAU OF DESIGN

PROJECT ID: BED778A CONTRACT PIN: 8502014WM0004C

REBID: N/A

ල	00 2						
SEQ. NO	TEM NUMBE	ENGINEER'S ESTIMATE	<b>7</b>	COL 5 UNIT PRICE (IN FIQURES	ш 6	COL. 6 EXTENDED AMOUNT (IN FIGURES)	
090	A1 110EMOD	OF COMPLITY	CNIT	DOLLARS	CTS	DOLLARS	· CTS
<b>3</b>	FURNISHING AND DELIVERING 20-INCH FLANGED-MECHANICAL JOINT DUCTILE IRON GATE VALVE COMPLETE WITH WEDGE TYPE RETAINER GLAND	3.00	EACH	30,000	00	90,000	00
070	61.11DMM06	8					
·	FURNISHING AND DELIVERING 6-INCH MECHANICAL JOINT DUCTILE IRON GATE VALVE COMPLETE WITH WEDGE TYPE RETAINER GLANDS	3	5	2,000	8	8,000	00
071	61.11DMM08						
	FURNISHING AND DELIVERING 8-INCH MECHANICAL JOINT DUCTILE IRON GATE VALVE COMPLETE WITH WEDGE TYPE RETAINER GLANDS	1.00	EACH	2,500	8	2,500	00
072	61 11DMM12						
	FURNISHING AND DELIVERING 12-INCH MECHANICAL JOINT DUCTILE IRON GATE VALVE COMPLETE WITH WEDGE TYPE RETAINER GLANDS	2.00	EACH	5,000	00	25,000	8
073	61.11DMM20	907			-		
	FURNISHING AND DELIVERING 20-INCH MECHANICAL JOINT DUCTILE IRON GATE VALVE COMPLETE WITH WEDGE TYPE RETAINER GLANDS	9	EACH	39,000	8	120,000	00
074	61.11TWC03	6			-		
	FURNISHING AND DELIVERING 3-INCH WET CONNECTION TAPPING VALVE COMPLETE WITH WEDGE TYPE RETAINER GLANDS	3	E ACE	700	00	700	00
075	81.11TWC04						
	FURNISHING AND DELIVERING 4-INCH WET CONNECTION TAPPING VALVE COMPLETE WITH WEDGE TYPE RETAINER GLANDS	8.	EACH	800	00	800	20
						•	

5/1/2019 1:53 PM

NEW YORK CITY DEPARTMENT OF DESIGN AND CONSTRUCTION DIVISION OF INFRASTRUCTURE - BUREAU OF DESIGN

N PROJECT ID: BED778A CONTRACT PIN: 8502014WM0004C

REBID: N/A

8			i i				
		COL 3 ENGINEER'S	COL4	COLS		9 700 201 8	1
SEQ. NO	TEM NUMBER and DESCRIPTION	ESTIMATE		(N'FIGURES	. 5	EXTENDED AMOUNT	
9/0	61,11TWC06	OF QUANTITY	L.	DOLLARS	CTS	DOLARS	OTO .
	FURNISHING AND DELIVERING 6-INCH WET CONNECTION TAPPING VALVE COMPLETE WITH WEDGE TYPE RETAINER GLANDS	1.00	EACH	900	00	900	3
077	61.12DFM20					901	00
	SETTING 20-INCH FLANGED-MECHANICAL JOINT DUCTILE IRON GATE VALVE COMPLETE WITH WEDGE TYPE RETAINED CLAND	3.00	EACH	11,000	ć	22 000	
078	61.12DMM06				) )		9
	SETTING 6-INCH MECHANICAL JOINT DUCTILE IRON GATE VALVE COMPLETE WITH WEDGE TYPE RETAINER GLANDS	4.00	ЕАСН	4,500	00	18,000	00
620	81.12DMM08						) } 
	SETTING 8-INCH MECHANICAL JOINT DUCTILE IRON GATE VALVE COMPLETE WITH WEDGE TYPE RETAINER GLANDS	1.00	EACH	5,000	00	2 000	6
080	61.12DMM12						) )
	SETTING 12-INCH MECHANICAL JOINT DUCTILE IRON GATE VALVE COMPLETE WITH WEDGE TYPE RETAINER GLANDS	5.00	EACH	6,500	00	32.500	8
081	61.12DMM20						) }
	SETTING 20-INCH MECHANICAL JOINT DUCTILE IRON GATE VALVE COMPLETE WITH WEDGE TYPE RETAINER GLANDS	4.00	EACH	10,000	8	40,000	00
082	61.12TWC03						)
	SETTING 3-INCH WET CONNECTION TAPPING VALVE COMPLETE WITH WEDGE TYPE RETAINER GLANDS	1.00	EACH	100	8	00/	8
083	61.12TWC04				3		)
	SETTING 4-INCH WET CONNECTION TAPPING VALVE COMPLETE WITH WEDGE TYPE RETAINER GLANDS	8:	EACH	100	00	100	6
				•			7

Department of Design and Design and Construction

5/1/2019 1:53 PM

NEW YORK CITY DEPARTMENT OF DESIGN AND CONSTRUCTION PROJECT ID: BED778A DIVISION OF INFRASTRUCTURE - BUREAU OF DESIGN

CONTRACT PIN: 8502014WM0004C

REBID: N/A

		1	į		į	
		4		į	١	
	i	ľ		ĺ	ľ	
	1	1				١
		ì	١		•	۰
	ı	Ļ	4	l		
	ı	l	1	I	i	
	•					
					ı	,
i	ĺ			١	١	ì
i	ĺ		l		į	ĺ
•		1				
•		ı	Ļ			
ĺ		_		j	)	
ĺ	Ì	Ī	į	ì	ì	
•	_	•	•	•	•	
ĺ				١	١	
					i	
	١	ĺ		Ì		

3		· •					
SEQ. NO		COL.3 ENGINEER'S ESTIMATE	<b>20L.</b>	COL 5 UNIT PRICE	<b>m</b>	COL. 6 EXTENDED AMOUNT	
86	61 12TA/COR	OF QUANTITIY	UNIT	DOLLARS	(S)	(IN FIGURES)	
	SETTING 6-INCH WET CONNECTION TAPPING VALVE COMPLETE WITH WEDGE TYPE RETAINER GLANDS	1.00	EACH	001	8	007	2 5
085	61.31PV20	7			3	2	2
	FURNISHING, DELIVERING AND INSTALLING 20-INCH PRESSURE REGULATOR VALVE	3	FACH	200,000	8	C	
980	62.11SD					000'000	8
	FURNISHING AND DELIVERING HYDRANTS	9:00	EACH	8,500	8	42.500	9
087	62.12SG						9
	SETTING HYDRANTS COMPLETE WITH WEDGE TYPE RETAINER GLANDS	00.6	EACH	11,000	20	27.	8
880	62.13RH				3		3
	REMOVING HYDRANTS	9.00	EACH	1,000	8	6.000	
680	62.14FS			`			9
	FURNISHING, DELIVERING AND INSTALLING HYDRANT FENDERS	13.00	EACH	400	8	5,200	3
060	63.11МН				)		<del></del>
	FURNISHING, DELIVERING AND INSTALLING 36-INCH CAST IRON MANHOLE HEADS AND COVERS	2:00	TONS	5,000	8		
091	63.11MS				3	999	90
	FURNISHING, DELIVERING AND INSTALLING MANHOLE STEPS TYPE	45.00	EACH	18	8	0 8	1 8

5/1/2019 1:53 PM

NEW YORK CITY DEPARTMENT OF DESIGN AND CONSTRUCTION DIVISION OF INFRASTRUCTURE - BUREAU OF DESIGN

CONTRACT PIN: 8502014WM0004C PROJECT ID: BED778A

REBID: N/A

S. 1	6 <b>2</b> 8						
SEC	····	COL 3 ENGINEER'S ESTIMATE	8	COL. 5 UNIT PRICE (IN FRUBES		COL. 6 EXTENDED AMOUNT	
Sec	A2 11V	OF QUANTITY	LINO	DOLLARS	CIS	DOLLARS	SID .
760	FURNISHING AND DELIVERING VARIOUS CASTINGS	15.00	TONS	1,000	00	15,000	8
093	64.11EL WITHDRAWING AND REPLACING HOUSE SERVICES USING 1-1/2- INCH OR LARGER SCREW TAPS	5.00	EACH	242	00	1,210	8
094	64.12COEG  CUTTING AND OFFSETTING HOUSE SERVICE WATER CONNECTIONS (EQUAL TO OR GREATER THAN 3-INCH DIAMETER)	25.00	<u> </u>	100	80	2,500	8
980	64.12ESEG EXTENDING HOUSE SERVICE WATER CONNECTIONS (EQUAL TO OR GREATER THAN 3-INCH DIAMETER)	10.00	L.F.	100	8	000	8
960	64.13WC12 FURNISHING, DELIVERING AND INSTALLING WET CONNECTION	3.00	EACH	1,400	6	7000	6
097	65.11BR EIRNISHING DELINEDING AND INCOME.	1,000.00	LBS.			2	3
860	WASHERS, ETC., COMPLETE, FOR RESTRAINING JOINTS  65.21PS			0	62	80	00
	FURNISHING AND PLACING POLYETHYLENE SLEEVE Unit price bid shall not be less than: \$2.00	825.00	n.	Q	00	1,650	00
				- 1		•	

5/1/2019 1:53 PM

NEW YORK CITY DEPARTMENT OF DESIGN AND CONSTRUCTION DIVISION OF INFRASTRUCTURE - BUREAU OF DESIGN

PROJECT ID: BED778A CONTRACT PIN: 8502014WM0004C

REBID: N/A

50 -	6 00							
		COL.3 ENGINEER'S	COL. 4	COL 5	1	9.702		Г
SEQ. NO	ITEM NUMBER and DESCRIPTION	DE CHIANTITIV	1	(IN FIGURES		(IN FIGURES)		······································
660	65.31EE			DOLLARS	SI CIS	DOLLARS	CTS	
	FURNISHING, DELIVERING AND PLACING FILTER FABRIC	25,930.00	S. Т.				ļ <u>.</u>	T
	Unit price bid shall not be less then: \$0.10			0	<u>o</u>	2,543	9	
100	65.41PS20							-
	FURNISHING, DELIVERING AND INSTALLING 20-INCH PIPE-TO-WALL PENETRATION SEAL, INCLUDING STEEL SLEEVE AND ANCHORWATER STOP PLATE	8.4	EACH	8,000	0	32,000	00	
101	65.41PS48							
	FURNISHING, DELIVERING AND INSTALLING 48-INCH PIPE-TO-WALL PENETRATION SEAL, INCLUDING STEEL SLEEVE AND ANCHORWATER STOP PLATE	90.9	EACH	12,000	8	72,000	00	
102	65.51PC							
	FURNISHING AND PLACING CAST-IN-PLACE CONCRETE CLASS 40 AND PRECAST CONCRETE CLASS 50	9.4	.; ;	3,600	00	266,400	00	
103	65.61SS	000000						
	FURNISHING, DELIVERING AND PLACING STRUCTURAL, REINFORCING AND MISCELLANEOUS STEEL	00.000,0	LBS.	V	8	42,350	8	
ই	65.71SG	205.00	2				[	
	FURNISHING, DELIVERING AND PLACING SCREENED GRAVEL OR SCREENED BROKEN STONE BEDDING	203.00	: د	15	00	3,075	00	
105	7.13B							
	MAINTENANCE OF SITE	00.81	HENOM			<b>-</b>		
	Unit price bid shall not be less then: \$ 5,000.00			14,000	8	252,000	00	***************************************
						* *		

5/1/2019 1:53 PM

NEW YORK CITY DEPARTMENT OF DESIGN AND CONSTRUCTION DIVISION OF INFRASTRUCTURE - BUREAU OF DESIGN

CONTRACT PIN: 8502014WM0004C PROJECT ID: BED778A

REBID: N/A

SEQ. NO	ITEM NUMBER and DESCRIPTION	ENGINEER'S ESTIMATE		COL 5 UNIT PRICE (IN FIGURES)		COL. 6 EXTENDED AMOUNT (IN FIGURES)	
90	7 3E			DOLLARS	20	DOLLARS	CTS
3	PEDESTRIAN STEEL BARRICADES	1,030.00	n.	0	00	10,300	8
107	7.88 AA RODENT INFESTATION SURVEY AND MONITORING Unit price bid shell not be less than: \$2,500.00	1.00	L'S.	8,400	00	8,400	8
108	7.88 AB RODENT BAIT STATIONS Unit price bid shell not be less then: \$ 60.00	25.00	ЕАСН	9	00	1,500	00
109	7.88 AC BAITING OF RODENT BAIT STATIONS Unit ratios hid shall not be less than: \$0.05	25.00	ЕАСН	S.	8	300	00
110	7.88 AD WATERBUG BAIT APPLICATIONS	3.00	BLOCK	65	8	661	00
11	70.21DK DECKING	1,105.00	S.Y.	0	8	88,100	00

5/1/2019 1:53 PM

NEW YORK CITY DEPARTMENT OF DESIGN AND CONSTRUCTION DIVISION OF INFRASTRUCTURE - BUREAU OF DESIGN

CONTRACT PIN: 8502014WM0004C PROJECT ID: BED778A REBID: N/A

8 1	002	55	7.00		ľ		
		ENGINEERS	3	COL. 5 UNIT PRICE		COL 6 EXTENDED AMOUNT	
SEQ. NO	ITEM NUMBER and DESCRIPTION	ESTIMATE OF QUANTITIY		(IN FIGURES)		(IN FIGURES)	
112	70.31FN	6,395.00	L.F.		2	DOLLARS	ည
	Unit price bid shall not be less than: \$2.00			ત	. 00	12,790	8
113	70.51EO  EXCAVATION OF BOULDERS IN OPEN CUT	40.00	C.Y.				
	Unit price bid shall not be less than: \$75.00			75	00	3,000	00
114	70.61RE ROCK EXCAVATION	20.00	C.Y.	0	S. L.	0	40
115	70.81CB	2,220.00	C.Y.				
	Unit price bid shall not be less than: \$ 15.00			3	8	33,300	00
116	70.91SW12 FURNISHING AND PLACING SHEETING AND BRACING IN TRENCH FOR WATER MAIN PIPE 12-INCH IN DIAMETER AND LESS	6,000.00	S.F.	_	00	6,000	00
117	70.91SW20 FURNISHING AND PLACING SHEETING AND BRACING IN TRENCH FOR WATER MAIN PIPE 20-INCH IN DIAMETER	4,365.00	S.F.	_	00	4,365	00
118	72.11HF HYDRAULIC FILL FOR ABANDONED SEWERS AND WATER MAINS	175.00	C.Y.	000	8	35,000	00
						-	-

5/1/2019 1:53 PM

NEW YORK CITY DEPARTMENT OF DESIGN AND CONSTRUCTION DIVISION OF INFRASTRUCTURE - BUREAU OF DESIGN

CONTRACT PIN: 8502014WM0004C PROJECT ID: BED778A REBID: N/A

COL. 1 SEQ. NO	COL. 2 ITEM NUMBER and DESCRIPTION	COL 3 ENGINEER'S ESTIMATE OF QUANTITY	80.4	COL. 5 UNIT PRICE (IN FIGURES		COL. 6 EXTENDED AMOUNT (IN FIGURES)	
119	73.11AB	10.00	C.Y.	NO THE STATE OF TH	2	DOLLARS	213
	ADDITIONAL BRICK MASONRY Unit price bid shall not be less than: \$ 62.50		. •	62	20	625	90
120	73.21AC ADDITIONAL CONCESSES	40.00	C.Y.				
	Unit price bid shall not be less than: \$ 62.50			62	50	2,500	0
121	73.31AE0 ADDITIONAL EARTH EXCAVATION INCLUDING TEST PITS (ALL DEPTHS) Unit price bid shall not be less then: \$20.00	215.00	C.Y.	Ø o	8	4,300	00
122	73.41AG ADDITIONAL SELECT GRANULAR BACKFILL	240.00	C.Y.	¥			
	Unit price bid shell not be less then: \$ 15.00			2	В	3,600	8
123	73.51AS ADDITIONAL STEEL REINFORCING BARS	200.00	LBS.	_	3	000	00
	Unit price bid shall not be less than: \$ 1,00			•	3	8	)
47	/5.11RT REMOVAL OF ABANDONED TRACKS	100.00	LF.	28	8	2,500	00
						•	

5/1/2019 1:53 PM

NEW YORK CITY DEPARTMENT OF DESIGN AND CONSTRUCTION DIVISION OF INFRASTRUCTURE - BUREAU OF DESIGN

PROJECT ID: BED778A CONTRACT PIN: 8502014WM0004C

REBID: N/A

## **BID SCHEDULE FORM**

. 20							
	<b>200.2</b>	COL. 3 ENGINEER'S ESTIMATE	8	COL 5 UNIT PRICE		COL. 6 EXTENDED AMOUNT	
SEO. NO	TEM NUMBER and DESCRIPTION	OF QUANTITIY	CNIT	DOLLARS	CIS	(IN FIGURES) DOLLARS	CTS
22	76.31CM CONTINUOUS REAL-TIME MONITORING FOR VIBRATIONS AND MOVEMENTS AND POST-CONSTRUCTION REPORT	18.00	MONTH	36,000	8	648,000	8
126	8.02 A SPECIAL CARE EXCAVATION AND RESTORATION FOR SIDEWALK WORK	150.00	R.	Q	00	1,800	8
127	8.02 B SPECIAL CARE EXCAVATION AND RESTORATION FOR CURB WORK	50.00	퓌	13	00	650	00
128	8.08 Variable message board	1.00	ЕАСН	00'51	00	15,000	00
129	9.04 HW ALLOWANCE FOR ANTI-FREEZE ADDITIVE IN CONCRETE PRICE BID SHALL BE FOR THE FIXED SUM OF \$ 24,000.00	1.00	Ŗ.	24,000	8	\$24,000	8
130	9.99 FLASHING ARROW BOARD	3.00	ЕАСН	10,000	8	30,000	00
131	T-1.1 INSTALL TYPE "S" OR "T" FOUNDATION	1.00	ЕАСН	2,400	8	2,400	00
132	T-1.18 REMOVE TYPE "A", "B", "S" OR "T" SERIES FOUNDATION	1.00	EACH	300	90	300	8

B-21 [REVISION#2]

5/1/2019 1:53 PM

NEW YORK CITY DEPARTMENT OF DESIGN AND CONSTRUCTION DIVISION OF INFRASTRUCTURE - BUREAU OF DESIGN

CONTRACT PIN: 8502014WM0004C PROJECT ID: BED778A

REBID: N/A

COL. 1	COL. 2	COL. 3 ENGINEER'S ESTIMATE	<b>4</b> 000	COL. 5 UNIT PRICE (IN FIGURES)		COL. 6 EXTENDED AMOUNT (IN FIGURES)	
SEO. NO	ITEM NUMBER and DESCRIPTION	OF QUANTITIY	LINO	DOLLARS	CTS	DOLLARS	CIS
133	<b>T-2.1</b> INSTALL TYPE "S-1" OR "T-1" SERIES POST	1.00	ЕАСН	750	00	750	00
134	<b>T-2.22</b> REMOVE TYPE "S-1" OR "T-1" SERIES POST	1.00	ЕАСН	949	00	675	8
135	<b>T-20000</b> FURNISH TEN FOOT ALUMINUM SIGNAL POST TYPE "S-1"	1.00	EACH	1,500	8	1,500	8
136	T-20020 a) FURNISH 3/4" ANCHOR BOLT ASSEMBLIES FOR S-1 (EACH) (3 REQUIRED PER POST)	3.00	EACH	50	00	150	8
137	T-3.21 REMOVE PEDESTRIAN SIGNAL OR SIGN UNIT OR OTHER ILLUMINATED SIGNS FROM ANY POST	2.00	ЕАСН	450	8	900	00
138	<b>T-3.6</b> INSTALL PEDESTRIAN SIGNAL ON ANY TYPE POST	2.00	ЕАСН	200	00	000()	8
139	T-31210 h) "HUB" ASSEMBLY 'ASSEMBLY IS EQUAL TO ONE PAIR	1.00	EACH	100	00	00	8
140	T-31351 g) "VB-2P" ASSEMBLY *ASSEMBLY IS EQUAL TO ONE PAIR	1.00	EACH	2 00	00	500	8

5/1/2019 1:53 PM

NEW YORK CITY DEPARTMENT OF DESIGN AND CONSTRUCTION DIVISION OF INFRASTRUCTURE - BUREAU OF DESIGN (

N PROJECT ID: BED778A CONTRACT PIN: 8502014WM0004C

REBID: N/A

COL. 1	<b>200.</b> 2	COL 3 ENGINEER'S ESTIMATE	<b>50L</b> 4	COL 5 UNIT PRICE	5	COL. 6 EXTENDED AMOUNT (IN FIXIBLES)	
SEQ. NO	ITEM NUMBER and DESCRIPTION	OF QUANTITY	S	DOLLARS	CTS	DOLLARS	CTS
141	T-33001-L FURNISH POLYCARBONATE PEDESTRIAN SIGNAL (16 X 16) W/LED COUNT LENS (SPECIFICATION A-L)	2.00	EACH	1,000	8	2,000	00
142	T-4.22 INSTALL ANY TYPE OF ADVANCED SOLID STATE TRAFFIC SIGNAL CONTROLLER AND CABINET ON METAL POLE	1.00	ЕАСН	3,000	8	3,000	8
143	<b>T-4.8</b> REMOVE ONE CONTROL BOX AND CONTROLLER FROM ANY POST OR SUPPORT	1.00	EACH	1,100	8	60161	8
144	T-5.32 RESTORING PERMANENT ROADWAY (INCLUDING SAWCUT)	100.00	当	Q	8	1,200	8
145	<b>T-5.50</b> FURNISH AND INSTALL 2" HDPE UNDERGROUND CONDUIT IN PAVED ROADWAY	100.00	L.F.	50	00	5,000	8
146	T-5.52 FURNISH AND INSTALL 2" HDPE UNDERGROUND CONDUIT IN UNPAVED AREA	15.00	Ę.	45	8	675	00
147	<b>T-6.1</b> INSTALL CABLE (INCLUDES OVERHEAD)	600.00	L.F.	6	8	5,400	00
148	T-6.10 REMOVE CABLE (INCLUDES OVERHEAD)	800.00	LF.	6	00	7,200	00

5/1/2019 1:53 PM

NEW YORK CITY DEPARTMENT OF DESIGN AND CONSTRUCTION DIVISION OF INFRASTRUCTURE - BUREAU OF DESIGN

CONTRACT PIN: 8502014WM0004C PROJECT ID: BED778A

REBID: N/A

COL 1	<b>COL. 2</b>	COL. 3 ENGINEER'S	80L 4	COL.5 UNIT PRICE		COL. 6 EXTENDED AMOUNT	
SEQ. NO	ITEM NUMBER and DESCRIPTION	ESTIMATE OF QUANTITIY	UNIT	(IN FIGURES) DOLLARS	CIS	( IN FIGURES )  DOLLARS	SIS
149	<b>T-6.2</b> INSTALL MULTIPLE CABLE (INCLUDES OVERHEAD)	200.00	<u>.</u>		8	9,000	00
150	T-60000B FURNISH 2 c. # 10B (BREAKDOWN = 2#10 WITH 3RD WIRE FOR GROUNDING).	300.00	<u>.</u>	d	20	750	00
151	<b>T-60040</b> c) 7 CONDUCTOR, 14 A.W.G.	300.00	H.	જ	8	009	00
152	<b>T-60190</b> e) 13 CONDUCTOR, 14 A.W.G.	800.00	<u>.</u>	<b>M</b>	00	2,400	00
153	T-8.8 INSTALL CONCRETE PYLON	1.00	EACH	2,000	00	3,000	00
<b>15</b>	T-8.9 REMOVE CONCRETE PYLON	1.00	EACH	1,100	00	1,100	00
155	T-81000 FURNISH CONCRETE PYLON	1.00	EACH	1,000	8	1,000	00
156	UTL-6.01.1 GAS MAIN CROSSING SEWER UP TO 24" IN DIAMETER (S6.01) Unit price bid shall not be less than: \$ 1,040.00	3.00	EACH	1,040	00	3,120	8

5/1/2019 1:53 PM

PROJECT ID: BED778A NEW YORK CITY DEPARTMENT OF DESIGN AND CONSTRUCTION DIVISION OF INFRASTRUCTURE - BUREAU OF DESIGN

CONTRACT PIN: 8502014WM0004C

REBID: N/A

COL. 2 THEN NI IMPED and DESCRIPTION		COL.3 ENGINEER'S ESTIMATE OF CUINNITY	8 4	COL. 5 UNIT PRICE (IN FIGURES		COL 6 EXTENDED AMOUNT (IN FIGURES)	2
		3.00			2	COLLAND	2
GAS SERVICES CROSSING TRENCHES AND/OR (S6.01) Unit price bid shall not be less than: \$ 465,00	GAS SERVICES CROSSING TRENCHES AND/OR EXCAVATIONS (S6.01) Unit price bid shall not be less than: \$ 465.00			465	00	1,395	00
1		2.00	EACH				
GAS MAIN CROSSING WATER MAIN UP TO 20" IN Unit price bid shall not be less than: \$485.00	GAS MAIN CROSSING WATER MAIN UP TO 20" IN DIAMETER (S6.01) Unit price bid shall not be less then: \$485.00			485	00	2,425	8
UTL-6.02 EXTRA EXCAVATION FOR THE INSTALLATION OF C SEWER DRAIN PIPES WITH GAS INTERFERENCES ( Unit price bid shall not be less than: \$715.00	UTL-6.02  EXTRA EXCAVATION FOR THE INSTALLATION OF CATCH BASIN SEWER DRAIN PIPES WITH GAS INTERFERENCES (\$6.02) Unit price bid shell not be less than: \$715.00	2.00	EACH	715	00	1,430	00
UTL-6.03 REMOVAL OF ABANDONED GAS FACILITIES. ALL SI Unit price bid shell not be less than: \$15.00	8IZES. (S6.03)	200.00	<u> </u>	2	00	7,500	8
WITH O WO	UTL-6.03.1 REMOVAL OF ABANDONED GAS FACILITIES WITH POSSIBLE COAL TAR WRAP. ALL SIZES. (FOR NATIONAL GRID WORK ONLY) (S6.03) Unit price bid shell not be less then: \$ 25.00	20.00	<b>7</b>	00	8	8	8
UTL-6.04 ADJUST HARDWARE TO GRADE USING SPACER RI (STREET REPAVING.) (S6.04) Unit price bid shell not be less then: \$35.00	INGS/ADAPTORS.	2.00	EACH	35	8	12	00

5/1/2019 1:53 PM

NEW YORK CITY DEPARTMENT OF DESIGN AND CONSTRUCTION DIVISION OF INFRASTRUCTURE - BUREAU OF DESIGN

CONTRACT PIN: 8502014WM0004C PROJECT ID: BED778A

REBID: NA

NT . CTS	00	0	8	\$75,000 00
COL. 6 EXTENDED AMOUNT (IN FIGURES) DOLLARS	130	000'98	0000	\$75,0
) (CIS	00	8	00	8
COL. 5 UNIT PRICE (IN FIGURES) DOLLARS	99	081	001	75,000 00
COL 4	EACH	C.Y.	C.Y.	સ છે.
COL. 3 ENGINEER'S ESTIMATE OF QUANTITY	2.00	200.00	20.00	1.00
COL. 2 ITEM NUMBER and DESCRIPTION	UTL-6.05 ADJUST HARDWARE TO GRADE BY RESETTING. (ROAD RECONSTRUCTION.) (S6.05) Unit price bid shall not be less than: \$ 65.00	UTL-6.06 SPECIAL CARE EXCAVATION AND BACKFILLING (S6.06) Unit price bid shall not be less than: \$ 180.00	UTL-6.07 TEST PITS FOR GAS FACILITIES (S6.07) Unit price bid shell not be less then: \$ 100.00	UTL-GCS-2WS GAS INTERFERENCES AND ACCOMMODATIONS PRICE BID SHALL BE FOR THE FIXED SUM OF \$ 75,000.00
COL. 1 SEQ. NO	163	164	165	166

5/1/2019 1:53 PM

Department of Design and Construction

NEW YORK CITY DEPARTMENT OF DESIGN AND CONSTRUCTION DIVISION OF INFRASTRUCTURE - BUREAU OF DESIGN

CONTRACT PIN: 8502014WM0004C

PROJECT ID: BED778A

REBID: N/A

# **BID SCHEDULE FORM**

- -	SOL. 2	8 - 3 3	SDL. 4	COL. 5	COL. 6
		ENGINEER'S		UNIT PRICE	EXTENDED AMOUNT
-		ESTIMATE		(IN FIGURES)	(IN FIGURES)
S S	ITEM NUMBER and DESCRIPTION	OF QUANTITY	Las	DOIT ARS CITS	NOI I ARK

SUB-TOTAL: \$ 8, 232, 388,88

167 6.	6.39 B	1.00	L.S.			
S	MOBILIZATION			164.500 00	456,500	00
<b>8</b>	BID PRICE OF MOBILIZATION SHALL NOT EXCEED 8% OF THE ABOVE SUB-TOTAL PRICE.				\ \ \	

TOTAL BID PRICE: \$ 8,888,888,88

PLEASE BE SURE A LEGIBLE BID IS ENTERED FOR EACH ITEM.
THE BIDDER SHALL INSERT THE TOTAL BID PRICE IN
THE BID FORM IN THIS BID BOOKLET.

### BID FORM THE CITY OF NEW YORK DEPARTMENT OF DESIGN AND CONSTRUCTION DIVISION OF INFRASTRUCTURE

### BID FOR FURNISHING ALL LABOR AND MATERIAL NECESSARY AND REQUIRED FOR:

PROJECT ID: BED-778A
INSTALLATION OF TRUNK AND DISTRIBUTION WATER MAINS, COMBINED SEWER
REPLACEMENT AND APPURTENANCES
IN ATLANTIC AVENUE
BETWEEN CARLTON AVENUE AND S. PORTLAND AVENUE
Together with All Work Incidental Thereto

### BOROUGH OF BROOKLYN CITY OF NEW YORK

Name of Bidder: DiFazio Infrastructure / DiFazio Industries LLC
Date of Bid Opening: 05/03/2019
Bidder is: (Check one, whichever applies) Individual ( ) Partnership ( ) Corporation ( )
Place of Business of Bidder: 38 Kinsex Place Suite#4, SINY 10303
Bidder's Telephone Number: <u>718-720-6966</u> Fax Number: <u>718-816-5689</u>
Bidder's E-Mail Address: John dodifuzioind.net
Residence of Bidder (If Individual):
If Bidder is a Partnership, fill in the following blanks:  Names of Partners  Residence of Partners
If Bidder is a Corporation, fill in the following blanks:  Organized under the laws of the State of/
Name and Home Address of President: John DiFazio  7 Ponderosa Dr., Calts Neck., NJ 07722
Name and Home Address of Secretary: Marc DiFazio  43 whirla way Dr. Tinton Falls, No 07724
Name and Home Address of Treasurer: Male DiFazio
43 Whillaway Dr, Tintan Falls, No 07724

### **BID FORM**

The above-named Bidder affirms and declares:

- 1. The said bidder is of lawful age and the only one interested in this bid; and no person, firm or corporation other than hereinbefore named has any interest in this bid, or in the Contract proposed to be taken.
- 2. By submission of this bid, each bidder and each person signing on behalf of any bidder certifies, and in the case of a joint bid each party thereto certifies as to its own organization, under penalty of perjury, that to the best of its knowledge and belief: (1) the prices in this bid have been arrived at independently without collusion, consultation, communication or agreement, for the purpose of restricting competition, as to any matter relating to such prices with any other bidder or with any competitor; (2) unless otherwise required by law, the prices quoted in this bid have not been knowingly disclosed by the bidder and will not knowingly be disclosed by the bidder prior to opening, directly or indirectly, to any other bidder or to any competitor; and (3) No attempt has been made or will be made by the bidder to induce any other person, partnership or corporation to submit or not to submit a bid for the purpose of restricting competition.
- 3. No councilman or other officer or employee or person whose salary is payable in whole or in part from the City Treasury is directly or indirectly interested in this bid, or in the supplies, materials, equipment, work or labor to which it relates, or in any of the profits thereof.
- 4. The bidder is not in arrears to the City of New York upon debt or contract or taxes, and is not a defaulter, as surety or otherwise, upon any obligation of the City of New York, and has not been declared not responsible, or disqualified, by any agency of the City of New York or State of New York, nor is there any proceeding pending relating to the responsibility or qualification of the bidder to receive public contracts except as set forth on the Affirmation included as page C-6 of this Bid Booklet.

The bidder hereby affirms that it has paid all applicable City income, excise and other taxes for all years it has conducted business activities in New York City.

5. The bidder, as an individual, or as a member, partner, director or officer of the bidder, if the same be a firm, partnership or corporation, executes this document expressly warranting and representing that should this bid be accepted by the City and the Contract awarded to him, he and his subcontractors engaged in the performance: (1) will comply with the provisions of Section 6-108 of the Administrative Code of the City of New York and the non-discrimination provisions of Section 220a of the New York State Labor Law, as more expressly and in detail set forth in the Agreement; (2) will comply with Section 6-109 of the Administrative Code of the City of New York in relation to minimum wages and other stipulations as more expressly and in detail set forth in the Agreement; (3) have complied with the provisions of the aforesaid laws since their respective effective dates, and (4) will post notices to be furnished by the City, setting forth the requirements of the aforesaid laws in prominent and conspicuous places in each and every plant, factory, building and structure where employees engaged in the performance of the Contract can readily view it, and will continue to keep such notices posted until the supplies, materials and equipment, or work labor and services required to be furnished or rendered by the Contractor have been finally accepted by the City. In the event of any breach or violation of the foregoing, the Contractor may be subject to damages, liquidated or otherwise, cancellation of the Contract and suspension as a bidder for a period of three years. (The words, "the bidder", "he", "his", and "him" where used herein shall mean the individual bidder, firm, partnership or corporation executing this bid).

### 6. Compliance Report

The bidder, as an individual, or as a member, partner, director, or officer of the bidder, if the same be a firm, partnership, or corporation, (1) represents that his attention has been specifically drawn to Executive Order No. 50, dated, April 25, 1980, on Equal Employment Compliance of the contract, and (2) warrants that he will comply with the provisions of Executive Order No. 50. The Employment Report must be submitted as part of the bid.

The bidder, as an individual, or as a member, partner, director, or officer of the bidder, if the same be a firm, partnership, or corporation, executes this document expressly warranting that he will comply with: (1) the provision of the contract on providing records, Chapter 8.

- 7. By submission of this bid, the bidder certifies that it now has and will continue to have the financial capability to fully perform the work required for this contract. Any award of this contract will be made in reliance upon such certification. Upon request therefor, the bidder will submit written verification of such financial capability in a form that is acceptable to the department.
- 8. In accordance with Section 165 of the State Finance Law, the bidder agrees that tropical hardwoods, as defined in Section 165 of the State Finance Law, shall not be utilized in the performance of this Contract, except as the same are permitted by the foregoing provision of law.
- 9. The bidder has visited and examined the site of the work and has carefully examined the Contract in the form approved by the Corporation Counsel, and will execute the Contract and perform all its items, covenants and conditions, and will provide, furnish and deliver all the work, materials, supplies, tools and appliances for all labor and materials necessary or required for the hereinafter named work, all in strict conformity with the Contract, for the prices set forth in the Bid Schedule:
- 10. M/WBE UTILIZATION PLAN: By signing its bid, the bidder agrees to the Vendor Certification and Required Affirmations set forth below, unless a full waiver of the Participation Goals is granted. The Vendor Certification and Required Affirmations will be deemed to satisfy the requirement to complete Section V of Part II of Schedule B: M/WBE Utilization Plan.

### Section V: Vendor Certification and Required Affirmations:

### I hereby:

- 1) acknowledge my understanding of the M/WBE participation requirements as set forth in this Contract and the pertinent provisions of Section 6-129 of the Administrative Code of the City of New York and the rules promulgated thereunder;
- 2) affirm that the information supplied in support of the M/WBE Utilization Plan is true and correct;
- 3) agree, if awarded this Contract, to comply with the M/WBE participation requirements of this Contract, the pertinent provisions of Section 6-129, and the rules promulgated thereunder, all of which shall be deemed to be material terms of this Contract;
- 4) agree and affirm that it is a material term of this Contract that the Vendor will award the total dollar value of the M/WBE Participation Goals to certified MBEs and/or WBEs, unless a full waiver is obtained or such goals are modified by the Agency; and
- 5) agree and affirm, if awarded this Contract, to make all reasonable, good faith efforts to meet the M/WBE Participation Goals, or If a partial waiver is obtained or such goals are modified by the Agency, to meet the modified Participation Goals by soliciting and obtaining the participation of certified MBE and/or WBE firms.

(NO TEXT ON THIS PAGE)

### **BID FORM**

### PROJECT ID.: BED-778A

<u>TOTAL BID PRICE</u>: In the space provided below, the Bidder shall indicate its Total Bid Price in figures. Such Total Bid Price is set forth on the final page of the Bid Schedule.

TOTAL BID PRICE: (a/k/a BID PROPOSAL) s 8,888,888.88

38 5/7/18

### **BIDDER'S SIGNATURE AND AFFIDAVIT**

Bidder: DiFaz	10 In frastructure / DiFazio Industries J.V.
By: ⊀	2
~ ~ ~	(Signature of Partner or corporate officer)
Attest: (Corporate Seal)	Secretary of Corporate Bidder

Affidavit on the following page should be subscribed and sworn to before a Notary Public

### **BID FORM** (TO BE NOTARIZED)

### AFFIDAVIT WHERE BIDDER IS AN INDIVIDUAL

STATE OF NEW YORK, COUNTY OF	
I am the person described in and who exe	being duly sworn says: cuted the foregoing bid, and the several matters therein stated are in all
respects true.	action and to regoing one, and the several matters dietern stated are in air
	(Signature of the person who signed the Bid)
Subscribed and sworn to before me this	
day of,	
	•
Notary Public	
rodary rabite	
AFFIDAV	IT WHERE BIDDER IS A PARTNERSHIP
STATE OF NEW YORK, COUNTY OF	ss:
	being duly sworn says:
I am a member of	the firm described in and which executed the foregoing
bid. I subscribed the name of the firm the respects true.	reto on behalf of the firm, and the several matters therein stated are in all
	(Signature of Partner who signed the Bid)
Subscribed and sworn to before me this	(organization who signed the Didy
, day of,	
N. 1.12	
Notary Public	
<u>AFFIDAVI</u>	T WHERE BIDDER IS A CORPORATION
STATE OF NEW YORK, COUNTY OF_	Richmond ss:
John DiFazio	being duly sworn says:
I am the <u>President</u>	being duly sworn says: of the above named corporation whose name is subscribed to and which
executed the foregoing bid. I reside at	Colli Nech , NJ
I have knowledge of the several matters the	erein stated, and they are in all respects true.
	× (\ \ \ )
	(Signature of Carporate Officer who signed the Bid)
Subscribed and sworn to before me this	(Signal of Caption Officer who signed me Did)
6th day of May, 2019	V
11:00	<b>207</b>
As fra Vavlidis	SOFIA PAVLIDIS
Notary Public	Notary Public, State of New York
	No. 43-4931677 Qualified in Richmond County
C	ommission Expires July 18, 20 22
	Tange and rol mo Ele-

### **AFFIRMATION**

PROJECT ID.	BED-778A
-------------	----------

The undersigned bidder affirms and declares that said bidder is not in arrears to the City of Nupon debt, contract or taxes and is not a defaulter, as surety or otherwise, upon obligation to New York, and has not been declared not responsible, or disqualified, by any agency of the York, nor is there any proceeding pending relating to the responsibility or qualification of the receive public contracts except:  None	the City of City of New
(If none, the bidder shall insert the word "None" in the space provided above.)	
Full Name of Bidder: DiFazio Infrastructure-DiFazio Industries J Address: 38 Kinsey Place Suite#4	V
City Staten island State NY Zip Code 10303	
CHECK ONE BOX AND INCLUDE APPROPRIATE NUMBER:  _/ A - Individual or Sole Proprietorship* SOCIAL SECURITY NUMBER	
B - Partnership, Joint Venture or other unincorporated organization EMPLOYER IDENTIFICATION NUMBER	
C- Corporation  EMPLOYER IDENTIFICATION NUMBER  84-1742218	
Signature Signature	
ritle: President	

If a corporation, place seal here

This affirmation must be signed by an officer or duly authorized representative.

\*Under the Federal Privacy Act the furnishing of Social Security Numbers by bidders on City contracts is voluntary. Failure to provide a Social Security Number will not result in a bidder's disqualification. Social Security Numbers will be used to identify bidders, proposers or vendors to ensure their compliance with laws, to assist the City in enforcement of laws, as well as to provide the City a means of identifying of businesses which seek City contracts.

### BID BOND 1 FORM OF BID BOND

KNOW ALL MEN BY THESE PRESENTS. That we,
DIFAZIO INFRASTRUCTURE/DIFAZIO INDUSTRIES JV
38 Kinsey Place, Staten Island, NY, 10303
hereinafter referred to as the "Principal", and FIDELITY AND DEPOSIT COMPANY OF MARYLAND
1400 American Lane, Tower I. 18th Floor, Schaumburg, IL 60196-1056
hereinafter referred to as the "Surety" are held and firmly bound to THE CITY OF NEW YORK, hereinafter referred to as the "CITY", or to its successors and assigns in the penal sum of
Zero and 00/100
10% of Amount (\$\_\text{Bid}\_\text{)}, Dollars lawful money of the United States, for the payment of which said sum of money well and truly to be made, we, and each of us, bind ourselves, our heirs, executors, administrators successors and assigns, jointly and severally, firmly by these presents.
Whereas, the Principal is about to submit (or has submitted) to the City the accompanying proposal, hereby made a part hereof, to enter into a contract in writing for
Project ID: BED-778A PIN: 8502014WM0004C Installtion of trunk and distribution water mains, combined sewer replacement and appurtenances in Atlantic Ave between Carlton Ave and S. Portland Ave, Borough of Brooklyn, City of New York
NOW, THEREFORE, the conditions of this obligation are such that if the Principal shall not withdraw said Proposal without the consent of the City for a period of forty-five (45) days after the opening of bids and in the event of acceptance of the Principal's Proposal by the City, if the Principal shall:
(a) Within ten (10) days after notification by the City, execute in quadruplicate and deliver to the City all the executed counterparts of the Contract in the form set forth in the Contract Documents, in accordance with the proposal as accepted, and
(b) Furnish a performance bond and separate payment bond, as may be required by the City, for the faithful performance and proper fulfillment of such Contract, which bonds shall be satisfactory in all respects to the City and shall be executed by good and sufficient sureties, and
(c) In all respects perform the agreement created by the acceptance of said Proposal as provided in the Information for Bidders, bound herewith and made a part hereof, or if the City shall reject the aforesaid Proposal, then this obligation shall be null and void; otherwise to remain in full force and effect.

### BID BOND 2

In the event that the Proposal of the Principal shall be accepted and the Contract be awarded to him the Surety hereunder agrees subject only to the payment by the Principal of the premium therefore, if requested by the City, to write the aforementioned performance and payment bonds in the form set forth in the Contract Documents.

It is expressly understood and agreed that the liability of the Surety for any and all claims hereunder shall in no event exceed the penal amount of this obligation as herein stated.

There shall be no liability under this bond if, in the event of the acceptance of the Principal's Proposal by the City, either a performance bond or payment bond, or both, shall not be required by the City on or before the 30th day after the date on which the City signs the Contract.

The surety, for the value received, hereby stipulates and agrees that the obligations of the Surety and its bond shall in no way be impaired or affected by any postponements of the date upon which the City will receive or open bids, or by any extensions of the time within which the City may accept the Principal's Proposal, or by any waiver by the City of any of the requirements of the Information for Bidders, and the Surety hereby waives notice of any such postponements, extensions, or waivers.

IN WITNESS WHEREOF, the Principal and the Surety have hereunto set their hands and seals and such of them as are corporations have caused their corporate seals to be hereto affixed and these presents to be signed by their proper officers the \_\_\_22nd \_\_\_day of \_\_\_April \_\_\_\_\_. 2019\_\_\_\_\_.

(Seal)

DIFAZIO INFRASTRUCTURE/DIFAZIO INDUSTRIES JV (L.S.)

By: Allina Northassa

Aklima Noorhassan, Attorney In Fact

FIDELITY AND DEPOSIT COMPANY OF MARYLAND

(Seal)

### BID BOND 3

### ACKNOWLEDGMENT OF PRINCIPAL IF A CORPORATION

State of	County o	f ss:
On this	day of	fss:, before me personally came to me known, who, being by me duly sworn, did depose and sa
		to me known, who, being by me duly sworn, did depose and sa
that he resides at		of
that he is the		of
corporation; that	one of the seals affixed	executed the foregoing instrument; that he knows the seal of said it to said instrument is such seal; that it was so affixed by order of at he signed his name thereto by like order.
	•	Notary Public
		Notary Fublic
	ACKNOWLEDGM	ENT OF PRINCIPAL, IF A PARTNERSHIP
State of	County of	ss:
On this	day of	before me nersonally anneared
		to me known and known to me to be one of the members of the
firm of		described in and who executed the foregoing that he executed the same as and for the act and deed of said
		Notary Public
		ENT OF PRINCIPAL, IF AN INDIVIDUAL
State of	County of	ss: , before me personally appeared to me known and known to me to be the name of the state of t
On this	day of	hefore me nersonally appeared
		to me known and known to me to be the person described in
nd who executed	the foregoing instrume	to me known and known to me to be the person described in ent and acknowledged that he executed the same.
		Notary Public
	AFFIX ACKNOWLEDG	GMENTS AND JUSTIFICATION OF SURETIES

### **ACKNOWLEDGEMENT BY JOINT VENTURE**

	COUNTY OF Richmond
	ON THE GH DAY OF May 2019, BEFORE ME PERSONALLY CAME
	John DiFazio A MEMBER OF THE JOINT VENTURE
	OF <b>DIFAZIO INFRASTRUCTURE/DIFAZIO INDUSTRIES JOINT VENTURE</b> TO ME KNOWN AND
	KNOWN TO ME TO BE THE PERSON DESCRIBED IN AND WHO EXECUTED THE FOREGOING
	INSTRUMENT AND ACKNOWLEDGED TO ME THAT (S)HE EXECUTED THE SAME AS AND FOR
	THE ACT AND DEED OF THE SAID JOINT VENTURE.
	SOFIA PAVLIDIS
7	Notary Public, State of New York
•	No. 43-4931677
	Qualified in Richmond County Noterry Public

### **ACKNOWLEDGEMENT OF SURETY**

STATE OF NEW YORK,)
COUNTY OF NEW YORK,)

Commission Expires July 18, 2022

M. Val

ON THE <u>22<sup>nd</sup></u> DAY OF <u>April</u>, 20<u>19</u>, BEFORE ME PERSONALLY CAME <u>Aklima Noorhassan</u> TO ME KNOWN, WHO, BEING BY ME DULY SWORN, DID DEPOSE AND SAY THAT (S)HE RESIDES AT <u>New York</u>, <u>New York</u> THAT (S)HE IS THE ATTORNEY-IN-FACT OF <u>Fidelity And Deposit Company of Maryland</u> THE CORPORATION DESCRIBED IN AND WHICH EXECUTED THE ABOVE INSTRUMENT; THAT (S)HE KNOWS THE SEAL OF SAID CORPORATION; THAT ONE OF THE SEALS AFFIXED TO THE FOREFGOING INSTRUMENT IS SUCH SEAL; THAT IT WAS SO AFFIXED BY ORDER OF THE BOARD OF DIRECTORS OF SAID CORPORATION; AND THAT (S)HE SIGNED HIS/HER NAME THERET BY LIKE ORDER.

Notary Public

FRANCESCA KAZMIERCZAK Notary Public – State of New York NO. 01KA6354599 Qualified in Kings County My Commission Expires Feb 13, 2021 .

### ZURICH AMERICAN INSURANCE COMPANY COLONIAL AMERICAN CASUALTY AND SURETY COMPANY FIDELITY AND DEPOSIT COMPANY OF MARYLAND POWER OF ATTORNEY

KNOW ALL MEN BY THESE PRESENTS: That the ZURICH AMERICAN INSURANCE COMPANY, a corporation of the State of New York, the COLONIAL AMERICAN CASUALTY AND SURETY COMPANY, a corporation of the State of Illinois, and the FIDELITY AND DEPOSIT COMPANY OF MARYLAND a corporation of the State of Illinois (herein collectively called the "Companies"), by Robert D. Murray, Vice President, in pursuance of authority granted by Article V, Section 8, of the By-Laws of said Companies, which are set forth on the reverse side hereof and are hereby certified to be in full force and effect on the date hereof, do hereby nominate, constitute, and appoint Debra A. DEMING, Cynthia FARRELL, Sandra DIAZ, Susan A. WELSH, Aklima NOORHASSAN, Francesca KAZMIERCZAK, Frances RODRIQUEZ and Peter HEALY, all of New York, New York, EACH, its true and lawful agent and Attorney-in-Fact, to make, execute, seal and deliver, for, and on its behalf as surety, and as its act and deed: any and all bonds and undertakings, and the execution of such bonds or undertakings in pursuance of these presents, shall be as binding upon said Companies, as fully and amply, to all intents and purposes, as if they had been duly executed and acknowledged by the regularly elected officers of the ZURICH AMERICAN INSURANCE COMPANY at its office in New York, New York., the regularly elected officers of the COLONIAL AMERICAN CASUALTY AND SURETY COMPANY at its office in Owings Mills, Maryland., and the regularly elected officers of the FIDELITY AND DEPOSIT COMPANY OF MARYLAND at its office in Owings Mills, Maryland., in their own proper persons.

The said Vice President does hereby certify that the extract set forth on the reverse side hereof is a true copy of Article V, Section 8, of the By-Laws of said Companies, and is now in force.

IN WITNESS WHEREOF, the said Vice-President has hereunto subscribed his/her names and affixed the Corporate Seals of the said ZURICH AMERICAN INSURANCE COMPANY, COLONIAL AMERICAN CASUALTY AND SURETY COMPANY, and FIDELITY AND DEPOSIT COMPANY OF MARYLAND, this 6<sup>th</sup> day of March, A.D. 2019.







ATTEST: ZURICH AMERICAN INSURANCE COMPANY COLONIAL AMERICAN CASUALTY AND SURETY COMPANY FIDELITY AND DEPOSIT COMPANY OF MARYLAND

By: Robert D. Murray
Vice President

Dawn & Brown

By: Dawn E. Brown
Secretary

State of Maryland County of Baltimore

On this 6th day of March, A.D. 2019, before the subscriber, a Notary Public of the State of Maryland, duly commissioned and qualified, Robert D. Murray, Vice President and Dawn E. Brown, Secretary of the Companies, to me personally known to be the individuals and officers described in and who executed the preceding instrument, and acknowledged the execution of same, and being by me duly sworn, deposeth and saith, that he/she is the said officer of the Company aforesaid, and that the seals affixed to the preceding instrument are the Corporate Seals of said Companies, and that the said Corporate Seals and the signature as such officer were duly affixed and subscribed to the said instrument by the authority and direction of the said Corporations.

IN TESTIMONY WHEREOF, I have hereunto set my hand and affixed my Official Seal the day and year first above written.



Constance a. Dunn

Constance A. Dunn, Notary Public My Commission Expires: July 9, 2019

### **EXTRACT FROM BY-LAWS OF THE COMPANIES**

"Article V, Section 8, <u>Attorneys-in-Fact</u>. The Chief Executive Officer, the President, or any Executive Vice President or Vice President may, by written instrument under the attested corporate seal, appoint attorneys-in-fact with authority to execute bonds, policies, recognizances, stipulations, undertakings, or other like instruments on behalf of the Company, and may authorize any officer or any such attorney-in-fact to affix the corporate seal thereto; and may with or without cause modify of revoke any such appointment or authority at any time."

### CERTIFICATE

I, the undersigned, Secretary of the ZURICH AMERICAN INSURANCE COMPANY, the COLONIAL AMERICAN CASUALTY AND SURETY COMPANY, and the FIDELITY AND DEPOSIT COMPANY OF MARYLAND, do hereby certify that the foregoing Power of Attorney is still in full force and effect on the date of this certificate; and I do further certify that Article V, Section 8, of the By-Laws of the Companies is still in force.

This Power of Attorney and Certificate may be signed by facsimile under and by authority of the following resolution of the Board of Directors of the ZURICH AMERICAN INSURANCE COMPANY at a meeting duly called and held on the 15th day of December 1998.

RESOLVED: "That the signature of the President or a Vice President and the attesting signature of a Secretary or an Assistant Secretary and the Seal of the Company may be affixed by facsimile on any Power of Attorney...Any such Power or any certificate thereof bearing such facsimile signature and seal shall be valid and binding on the Company."

This Power of Attorney and Certificate may be signed by facsimile under and by authority of the following resolution of the Board of Directors of the COLONIAL AMERICAN CASUALTY AND SURETY COMPANY at a meeting duly called and held on the 5th day of May, 1994, and the following resolution of the Board of Directors of the FIDELITY AND DEPOSIT COMPANY OF MARYLAND at a meeting duly called and held on the 10th day of May, 1990.

RESOLVED: "That the facsimile or mechanically reproduced seal of the company and facsimile or mechanically reproduced signature of any Vice-President, Secretary, or Assistant Secretary of the Company, whether made heretofore or hereafter, wherever appearing upon a certified copy of any power of attorney issued by the Company, shall be valid and binding upon the Company with the same force and effect as though manually affixed.

IN TESTIMONY WHEREOF, I have hereunto subscribed my name and affixed the corporate seals of the said Companies,





By:

Brian M. Hodges Vice President

Kum Hodge

TO REPORT A CLAIM WITH REGARD TO A SURETY BOND, PLEASE SUBMIT A COMPLETE DESCRIPTION OF THE CLAIM INCLUDING THE PRINCIPAL ON THE BOND, THE BOND NUMBER, AND YOUR CONTACT INFORMATION TO:

Zurich Surety Claims 1299 Zurich Way Schaumburg, IL 60196-1056 www.reportsfclaims@zurichna.com 800-626-4577

### THE FIDELITY AND DEPOSIT COMPANY

OF MARYLAND 1299 Zurich Way Schaumburg, IL 60196

### Statement of Financial Condition As Of December 31, 2018

### **ASSETS**

Bonds	\$	245,255,635				
Bonds	********	22,855,569				
Cash and Short Term Investments	******************	3,092,872				
Reinsurance Recoverable	**********	73,242,781				
Federal Income Tax Recoverable	*****************	42,258				
Other Accounts Receivable		4,801,363				
TOTAL ADMITTED ASSETS	\$ <sup>*</sup>	349,290,278				
LIABILITIES, SURPLUS AND OTHER FUNDS						
Reserve for Taxes and Expenses	\$	106,785				
Ceded Reinsurance Premiums Payable	**************	46,727,605				
Remittances and Items Unallocated	***********	125,000				
Payable to parents, subs and affiliates		28,621,373				
Securities Lending Collateral Liability		0				
TOTAL LIABILITIES	<b>S</b> ¯	75,580,762				
Capital Stock, Paid Up\$	5.000.000	, ,				
Surplus	268,709,716					
Surplus as regards Policyholders		273,709,716				
TOTAL		349 290 478				
	······································	J'17 (U 7 7 7 U				

Securities carried at \$162,739,508 in the above statement are deposited with various states as required by law.

Securities carried on the basis prescribed by the National Association of Insurance Commissioners. On the basis of market quotations for all bonds and stocks owned, the Company's total admitted assets at December 31, 2018 would be \$349,736,423 and surplus as regards policyholders \$274,155,661.

I, DENNIS F. KERRIGAN, Corporate Secretary of the FIDELITY AND DEPOSIT COMPANY OF MARYLAND, do hereby certify that the foregoing statement is a correct exhibit of the assets and liabilities of the said Company on the 31st day of December, 2018.

Corporate Secretary

State of Illinois
City of Schaumburg

SS:

Subscribed and sworn to, before me, a Notary Public of the State of Illinois, in the City of Schaumburg, this 20th day of March, 2019.

Notary Public

KATHERINE R SCHULTZ
Official Seal
Notary Public - State of Illinois
My Commission Expires Nov 16, 2019

# State of New York

# DEPARTMENT OF FINANCIAL SERVICES

# WHEREAS IT APPEARS THAT

Fidelity and Deposit Company of Maryland

**Home Office Address** 

Owings Mills, Maryland

Organized under the Laws of

Maryland

has complied with the necessary requirements of or pursuant to law, it is hereby

# licensed to do within this State the business of

fire, miscellaneous property, water damage, burglary and theft, glass, boiler and machinery, elevator, collision, personal injury liability, property damage liability, workers' compensation and employers' liability, fidelity and surety, credit, motor vehicle and aircraft physical damage and marine and inland marine (inland only) insurance, as a pecified in paragraph(s) 4, 5, 6, 7, 8, 9, 10, 12, 13, 14, 15, 16, 17, 19 and 20 of Section 1113(a) of the New York Insurance Law, and as authorized by Section 4102(c), reinsurance of every kind or description to the extent permitted by certified copy of its charter document on file in this Department until July 1, 2019.



In Witness Whereof, I have hereunto set my hand and affixed the official seal of this Department at the City of Albany, New York, this 1st day of July, 2018

Maria T. Vullo Superintendent

Ву

Kathless Granderske

Kathleen Granderath
Special Deputy Superintendent

# CERTIFICATE OF SOLVENCY UNDER SECTION 1111 OF THE NEW YORK INSURANCE LAW

# STATE OF NEW YORK DEPARTMENT OF FINANCIAL SERVICES

It is hereby certified that

# FIDELITY AND DEPOSIT COMPANY OF MARYLAND

Owings Mills, Maryland

a corporation organized under the laws of the State of Maryland and duly authorized to transact the business of insurance in this State, is qualified to become surety or guarantor on all bonds, undertakings, recognizances, guaranties and other obligations required or permitted by law; and that the said corporation is possessed of a capital and surplus including gross paid-in and contributed surplus and unassigned funds (surplus) aggregating the sum of \$171,211,226 (Capital \$5,000,000) as is shown by its sworn financial statement for Year-End as of December 31, 2017, on file in this Department, prior to audit.

The said corporation cannot lawfully expose itself to loss on any one risk or hazard to an amount exceeding 10% of its surplus to policyholders, unless it shall be protected in excess of that amount in the manner provided in Section 4118 of the Insurance Law of this State.



In Witness Whereof, I have hereunto set my hand and affixed the official seal of this Department at the City of Albany, this 18<sup>th</sup> day of April, 2018

Maria T. Vullo Superintendent

Jacqueline Catalfamo

**Special Deputy Superintendent** 

www.dfs.ny.gov

### M/WBE PROGRAM

# M/WBE UTILIZATION PLAN

<u>M/WBE Program Requirements</u>: The requirements for the M/WBE Program are set forth on the following pages of this Bid Booklet, in the section entitled "Notice to All Prospective Contractors".

Schedule B: M/WBE Utilization Plan: Schedule B: M/WBE Utilization Plan for this Contract is set forth in this Bid Booklet on the pages following the section entitled "Notice to All Prospective Contractors". The M/WBE Utilization Plan (Part I) indicates whether Participation Goals have been established for this Contract. If Participation Goals have been established for this Contract, the bidder must submit an M/WBE Utilization Plan (Part II) with its bid.

<u>Waiver</u>: The bidder may seek a full or partial pre-award waiver of the Participation Goals in accordance with the "Notice to All Prospective Contractors" (See Part A, Section 10). The bidder's request for a waiver must be submitted at least seven (7) calendar days prior to the bid date. Waiver requests submitted after the deadline will not be considered. The form for requesting a waiver of the Participation Goals is set forth in the M/WBE Utilization Plan (Part III).

Rejection of the Bid: The bidder must complete Schedule B: M/WBE Utilization Plan (Part II) set forth in this Bid Booklet on the pages following the section entitled "Notice to All Prospective Contractors". A Schedule B submitted by the bidder which does not include the Vendor Certification and Required Affirmations (See Section V of Part II) will be deemed to be non-responsive, unless a full waiver of the Participation Goals is granted (Schedule B, Part III). In the event that the City determines that the bidder has submitted a Schedule B where the Vendor Certification and Required Affirmations are completed but other aspects of the Schedule B are not complete, or contain a copy or computation error that is at odds with the Vendor Certification and Required Affirmations, the bidder will be notified by the Agency and will be given four (4) calendar days from receipt of notification to cure the specified deficiencies and return a completed Schedule B to the Agency. Failure to do so will result in a determination that the Bid is non-responsive. Receipt of notification is defined as the date notice is emailed or faxed (if the bidder has provided an email address or fax number), or no later than five (5) calendar days from the date of mailing or upon delivery, if delivered.

<u>Impact on LBE Requirements</u>: If Participation Goals have been established for the participation of M/WBEs, the contractor is not required to comply with the Locally Based Enterprise Program ("LBE"). The LBE Program is set forth in Article 67 of the Contract.

### NOTICE TO ALL PROSPECTIVE CONTRACTORS

# PARTICIPATION BY MINORITY-OWNED AND WOMEN-OWNED BUSINESS ENTERPRISES IN CITY PROCUREMENT

# ARTICLE I. M/WBE PROGRAM

Local Law No. 129 of 2005 added and Local Law 1 of 2013 amended Section 6-129 of the Administrative Code of the City of New York (hereinafter "Section 6-129"). Section 6-129 establishes the program for participation in City procurement ("M/WBE Program") by minority- owned business enterprises ("MBEs") and women-owned business enterprises ("WBEs"), certified in accordance with Section 1304 of the New York City Charter. As stated in Section 6-129, the intent of the program is to address the impact of discrimination on the City's procurement process, and to promote the public interest in avoiding fraud and favoritism in the procurement process, increasing competition for City business, and lowering contract costs. The contract provisions contained herein are pursuant to Section 6-129, and the rules of the Department of Small Business Services ("DSBS") promulgated thereunder.

If this Contract is subject to the M/WBE Program established by Section 6-129, the specific requirements of MBE and/or WBE participation for this Contract are set forth in Schedule B of the Contract (entitled the "M/WBE Utilization Plan"), and are detailed below. The Contractor must comply with all applicable MBE and WBE requirements for this Contract.

All provisions of Section 6-129 are hereby incorporated in the Contract by reference and all terms used herein that are not defined herein shall have the meanings given such terms in Section 6-129. Article I, Part A, below, sets forth provisions related to the participation goals for construction, standard and professional services contracts. Article I, Part B, below, sets forth miscellaneous provisions related to the M/WBE Program.

### PART A

# PARTICIPATION GOALS FOR CONSTRUCTION, STANDARD AND PROFESSIONAL SERVICES CONTRACTS OR TASK ORDERS

1. The MBE and/or WBE Participation Goals established for this Contract or Task Orders issued pursuant to this Contract, ("Participation Goals"), as applicable, are set forth on Schedule B, Part I to this Contract (see Page 1, line 1 Total Participation Goals) or will be set forth on Schedule B, Part I to Task Orders issued pursuant to this Contract, as applicable.

The Participation Goals represent a percentage of the total dollar value of the Contract or Task Order, as applicable, that may be achieved by awarding subcontracts to firms certified with New York City Department of Small Business Services as MBEs and/or WBEs, and/or by crediting the participation of prime contractors and/or qualified joint ventures as provided in Section 3 below, unless the goals have been waived or modified by Agency in accordance with Section 6-129 and Part A, Sections 10 and 11 below, respectively.

- 2. If Participation Goals have been established for this Contract or Task Orders issued pursuant to this Contract, Contractor agrees or shall agree as a material term of the Contract that Contractor shall be subject to the Participation Goals, unless the goals are waived or modified by Agency in accordance with Section 6-129 and Part A, Sections 10 and 11 below, respectively.
- 3. If Participation Goals have been established for this Contract or Task Order issued pursuant to this Contract, a Contractor that is an MBE and/or WBE shall be permitted to count its own participation toward fulfillment of the relevant Participation Goal, provided that in accordance with Section 6-129 the value of Contractor's participation shall be determined by subtracting from the total value of the Contract or Task Order, as applicable, any amounts that the Contractor pays to direct subcontractors (as defined in Section 6-129(c)(13)), and provided further that a Contractor that is certified as both an MBE and a WBE may count its own participation either toward the goal for MBEs or the goal for WBEs, but not both.

- A Contractor that is a qualified joint venture (as defined in Section 6-129(c)(30)) shall be permitted to count a percentage of its own participation toward fulfillment of the relevant **Participation Goal**. In accordance with Section 6-129, the value of Contractor's participation shall be determined by subtracting from the total value of the Contract or Task Order, as applicable, any amounts that Contractor pays to direct subcontractors, and then multiplying the remainder by the percentage to be applied to total profit to determine the amount to which an MBE or WBE is entitled pursuant to the joint venture agreement, provided that where a participant in a joint venture is certified as both an MBE and a WBE, such amount shall be counted either toward the goal for MBEs or the goal for WBEs, but not both.
- 4. A. If Participation Goals have been established for this Contract, a prospective contractor shall be required to submit with its bid or proposal, as applicable, a completed Schedule B, M/WBE Utilization Plan, Part II (see Pages 2-4) indicating: (a) whether the contractor is an MBE or WBE, or qualified joint venture; (b) the percentage of work it intends to award to direct subcontractors; and (c) in cases where the contractor intends to award direct subcontracts, a description of the type and dollar value of work designated for participation by MBEs and/or WBEs, and the time frames in which such work is scheduled to begin and end. In the event that this M/WBE Utilization Plan indicates that the bidder or proposer, as applicable, does not intend to meet the Participation Goals, the bid or proposal, as applicable, shall be deemed non-responsive, unless Agency has granted the bidder or proposer, as applicable, a pre- award waiver of the Participation Goals in accordance with Section 6-129 and Part A, Section 10 below.
- B. (i) If this Contract is for a master services agreement or other requirements type contract that will result in the issuance of Task Orders that will be individually registered ("Master Services Agreement") and is subject to M/WBE Participation Goals, a prospective contractor shall be required to submit with its bid or proposal, as applicable, a completed Schedule B, M/WBE Participation Requirements for Master Services Agreements That Will Require Individually Registered Task Orders, Part II (page 2) indicating the prospective contractor's certification and required affirmations to make all reasonable good faith efforts to meet participation goals established on each individual Task Order issued pursuant to this Contract, or if a partial waiver is obtained or such goals are modified by the Agency, to meet the modified Participation Goals by soliciting and obtaining the participation of certified MBE and/or WBE firms. In the event that the Schedule B indicates that the bidder or proposer, as applicable, does not intend to meet the Participation Goals that may be established on Task Orders issued pursuant to this Contract, the bid or proposal, as applicable, shall be deemed nonresponsive.
- (ii) Participation Goals on a Master Services Agreement will be established for individual Task Orders issued after the Master Services Agreement is awarded. If Participation Goals have been established on a Task Order, a contractor shall be required to submit a Schedule B M/WBE Utilization Plan For Independently Registered Task Orders That Are Issued Pursuant to Master Services Agreements, Part II (see Pages 2-4) indicating: (a) whether the contractor is an MBE or WBE, or qualified joint venture; (b) the percentage of work it intends to award to direct subcontractors; and (c) in cases where the contractor intends to award direct subcontracts, a description of the type and dollar value of work designated for participation by MBEs and/or WBEs, and the time frames in which such work is scheduled to begin and end. The contractor must engage in good faith efforts to meet the Participation Goals as established for the Task Order unless Agency has granted the contractor a pre-award waiver of the Participation Goals in accordance with Section 6-129 and Part A, Section 10 below.
- C. THE BIDDER/PROPOSER MUST COMPLETE THE SCHEDULE B INCLUDED HEREIN (SCHEDULE B, PART II). A SCHEDULE B SUBMITTED BY THE BIDDER/PROPOSER WHICH DOES NOT INCLUDE THE VENDOR CERTIFICATION AND REQUIRED AFFIRMATIONS (SEE SECTION V OF PART II) WILL BE DEEMED TO BE NON-RESPONSIVE, UNLESS A FULL WAIVER OF THE PARTICIPATION GOALS IS GRANTED (SCHEDULE B, PART III). IN THE EVENT THAT THE CITY DETERMINES THAT THE BIDDER/PROPOSER HAS SUBMITTED A SCHEDULE B WHERE THE VENDOR CERTIFICATION AND REQUIRED AFFIRMATIONS ARE COMPLETED BUT OTHER ASPECTS OF THE SCHEDULE B ARE NOT COMPLETE, OR CONTAIN A COPY OR COMPUTATION ERROR THAT IS AT ODDS WITH THE VENDOR CERTIFICATION AND AFFIRMATIONS, THE BIDDER/PROPOSER WILL BE NOTIFIED BY THE AGENCY AND WILL BE GIVEN FOUR (4) CALENDAR DAYS FROM RECEIPT OF NOTIFICATION TO CURE THE SPECIFIED DEFICIENCIES AND RETURN A COMPLETED SCHEDULE B TO THE AGENCY. FAILURE TO DO

SO WILL RESULT IN A DETERMINATION THAT THE BID/PROPOSAL IS NON-RESPONSIVE. RECEIPT OF NOTIFICATION IS DEFINED AS THE DATE NOTICE IS E-MAILED OR FAXED (IF THE BIDDER/PROPOSER HAS PROVIDED AN E-MAIL ADDRESS OR FAX NUMBER), OR NO LATER THAN FIVE (5) CALENDAR DAYS FROM THE DATE OF MAILING OR UPON DELIVERY, IF DELIVERED.

- Where an M/WBE Utilization Plan has been submitted, the Contractor shall, within 30 days of issuance by Agency of a notice to proceed, submit a list of proposed persons or entities to which it intends to award subcontracts within the subsequent 12 months. In the case of multivear contracts, such list shall also be submitted every year thereafter. The Agency may also require the Contractor to report periodically about the contracts awarded by its direct subcontractors to indirect subcontractors (as defined in Section 6-129(c)(22)). PLEASE NOTE: If this Contract is a public works project subject to GML §101(5) (i.e., a contract valued at or below \$3M for projects in New York City) or if the Contract is subject to a project labor agreement in accordance with Labor Law §222, and the bidder is required to identify at the time of bid submission its intended subcontractors for the Wicks trades (plumbing and gas fitting; steam heating, hot water heating, ventilating and air conditioning (HVAC); and electric wiring), the Contractor must identify all those to which it intends to award construction subcontracts for any portion of the Wicks trade work at the time of bid submission, regardless of what point in the life of the contract such subcontracts will occur. In identifying intended subcontractors in the bid submission, bidders may satisfy any Participation Goals established for this Contract by proposing one or more subcontractors that are MBEs and/or WBEs for any portion of the Wicks trade work. In the event that the Contractor's selection of a subcontractor is disapproved, the Contractor shall have a reasonable time to propose alternate subcontractors.
- 6. MBE and WBE firms must be certified by DSBS in order for the Contractor to credit such firms' participation toward the attainment of the **Participation Goals**. Such certification must occur prior to the firms' commencement of work. A list of MBE and WBE firms may be obtained from the DSBS website at www.nyc.gov/buycertified, by emailing DSBS at buyer@sbs.nyc.gov, by calling (212) 513-6356, or by visiting or writing DSBS at 110 William St., New York, New York, 10038, 7th floor. Eligible firms that have not yet been certified may contact DSBS in order to seek certification by visiting www.nyc.gov/getcertified, emailing MWBE@sbs.nyc.gov, or calling the DSBS certification helpline at (212) 513-6311. A firm that is certified as both an MBE and a WBE may be counted either toward the goal for MBEs or the goal for WBEs, but not both. No credit shall be given for participation by a graduate MBE or graduate WBE, as defined in Section 6-129(c)(20).
- 7. Where an M/WBE Utilization Plan has been submitted, the Contractor shall, with each voucher for payment, and/or periodically as Agency may require, submit statements, certified under penalty of perjury, which shall include, but not be limited to,: the total amount the Contractor paid to its direct subcontractors, and, where applicable pursuant to Section 6-129(j), the total amount direct subcontractors paid to indirect subcontractors; the names, addresses and contact numbers of each MBE or WBE hired as a subcontractor by the Contractor, and, where applicable, hired by any of the Contractor's direct subcontractors; and the dates and amounts paid to each MBE or WBE. The Contractor shall also submit, along with its voucher for final payment: the total amount it paid to subcontractors, and, where applicable pursuant to Section 6-129(j), the total amount its direct subcontractors paid directly to their indirect subcontractors; and a final list, certified under penalty of perjury, which shall include the name, address and contact information of each subcontractor that is an MBE or WBE, the work performed by, and the dates and amounts paid to each.
- 8. If payments made to, or work performed by, MBEs or WBEs are less than the amount specified in the Contractor's M/WBE Utilization Plan, Agency shall take appropriate action, in accordance with Section 6-129 and Article II below, unless the Contractor has obtained a modification of its M/WBE Utilization Plan in accordance with Section 6-129 and Part A, Section 11 below.
- 9. Where an M/WBE Utilization Plan has been submitted, and the Contractor requests a change order the value of which exceeds the greater of 10 percent of the Contract or Task Order, as applicable, or \$500,000, Agency shall review the scope of work for the Contract or Task Order, as applicable, and the scale and types of work involved in the change order, and determine whether the **Participation Goals** should be modified.

- 10. Pre-award waiver of the **Participation Goals**. (a) A bidder or proposer, or contractor with respect to a Task Order, may seek a pre-award full or partial waiver of the **Participation Goals** in accordance with Section 6-129, which requests that Agency change one or more **Participation Goals** on the grounds that the **Participation Goals** are unreasonable in light of the availability of certified firms to perform the services required, or by demonstrating that it has legitimate business reasons for proposing a lower level of subcontracting in its M/WBE Utilization Plan.
- (b) To apply for a full or partial waiver of the **Participation Goals**, a bidder, proposer, or contractor, as applicable, must complete Part III (Page 5) of Schedule B and submit such request no later than seven (7) calendar days prior to the date and time the bids, proposals, or Task Orders are due, in writing to the Agency by email at <a href="mailto:rhangii@ddc.nyc.gov">rhangii@ddc.nyc.gov</a> or via facsimile at (718) 391-1886. Bidders, proposers, or contractors, as applicable, who have submitted requests will receive an Agency response by no later than two (2) calendar days prior to the due date for bids, proposals, or Task Orders; provided, however, that if that date would fall on a weekend or holiday, an Agency response will be provided by close-of-business on the business day before such weekend or holiday date.
- (c) If the Agency determines that the **Participation Goals** are unreasonable in light of the availability of certified firms to perform the services required, it shall revise the solicitation and extend the deadline for bids and proposals, or revise the Task Order, as applicable.
- (d) Agency may grant a full or partial waiver of the Participation Goals to a bidder, proposer or contractor, as applicable, who demonstrates—before submission of the bid, proposal or Task Order, as applicable—that it has legitimate business reasons for proposing the level of subcontracting in its M/WBE Utilization Plan. In making its determination, Agency shall consider factors that shall include, but not be limited to, whether the bidder, proposer or contractor, as applicable, has the capacity and the bona fide intention to perform the Contract without any subcontracting, or to perform the Contract without awarding the amount of subcontracts represented by the Participation Goals. In making such determination, Agency may consider whether the M/WBE Utilization Plan is consistent with past subcontracting practices of the bidder, proposer or contractor, as applicable, has made efforts to form a joint venture with a certified firm, and whether the bidder, proposer, or contractor, as applicable, has made good faith efforts to identify other portions of the Contract that it intends to subcontract.
- 11. Modification of M/WBE Utilization Plan. (a) A Contractor may request a modification of its M/WBE Utilization Plan after award of this Contract. PLEASE NOTE: If this Contract is a public works project subject to GML §101(5) (i.e., a contract valued at or below \$3M for projects in New York City) or if the Contract is subject to a project labor agreement in accordance with Labor Law §222, and the bidder is required to identify at the time of bid submission its intended subcontractors for the Wicks trades (plumbing and gas fitting; steam heating, hot water heating, ventilating and air conditioning (HVAC); and electric wiring), the Contractor may request a Modification of its M/WBE Utilization Plan as part of its bid submission. The Agency may grant a request for Modification of a Contractor's M/WBE Utilization Plan if it determines that the Contractor has established, with appropriate documentary and other evidence, that it made reasonable, good faith efforts to meet the Participation Goals. In making such determination, Agency shall consider evidence of the following efforts, as applicable, along with any other relevant factors:
- (i) The Contractor advertised opportunities to participate in the Contract, where appropriate, in general circulation media, trade and professional association publications and small business media, and publications of minority and women's business organizations;
- (ii) The Contractor provided notice of specific opportunities to participate in the Contract, in a timely manner, to minority and women's business organizations;
- (iii) The Contractor sent written notices, by certified mail or facsimile, in a timely manner, to advise MBEs or WBEs that their interest in the Contract was solicited;
- (iv) The Contractor made efforts to identify portions of the work that could be substituted for portions originally designated for participation by MBEs and/or WBEs in the M/WBE Utilization Plan, and for which the Contractor claims an inability to retain MBEs or WBEs;

- (v) The Contractor held meetings with MBEs and/or WBEs prior to the date their bids or proposals were due, for the purpose of explaining in detail the scope and requirements of the work for which their bids or proposals were solicited;
- (vi) The Contractor made efforts to negotiate with MBEs and/or WBEs as relevant to perform specific subcontracts, or act as suppliers or service providers;
- (vii) Timely written requests for assistance made by the Contractor to Agency's M/WBE liaison officer and to DSBS;
- (viii) Description of how recommendations made by DSBS and Agency were acted upon and an explanation of why action upon such recommendations did not lead to the desired level of participation of MBEs and/or WBEs.

Agency's M/WBE officer shall provide written notice to the Contractor of the determination.

- (b) The Agency may modify the **Participation Goals** when the scope of the work has been changed by the Agency in a manner that affects the scale and types of work that the Contractor indicated in its **M/WBE** Utilization Plan would be awarded to subcontractors.
- 12. If this Contract is for an indefinite quantity of construction, standard or professional services or is a requirements type contract and the Contractor has submitted an M/WBE Utilization Plan and has committed to subcontract work to MBEs and/or WBEs in order to meet the **Participation Goals**, the Contractor will not be deemed in violation of the M/WBE Program requirements for this Contract with regard to any work which was intended to be subcontracted to an MBE and/or WBE to the extent that the Agency has determined that such work is not needed.
- 13. If Participation Goals have been established for this Contract or a Task Order issued pursuant to this Contract, at least once annually during the term of the Contract or Task Order, as applicable, Agency shall review the Contractor's progress toward attainment of its M/WBE Utilization Plan, including but not limited to, by reviewing the percentage of work the Contractor has actually awarded to MBE and/or WBE subcontractors and the payments the Contractor made to such subcontractors.
- 14. If **Participation Goals** have been established for this Contract or a Task Order issued pursuant to this Contract, Agency shall evaluate and assess the Contractor's performance in meeting those goals, and such evaluation and assessment shall become part of the Contractor's overall contract performance evaluation.

# PART B: MISCELLANEOUS

- 1. The Contractor shall take notice that, if this solicitation requires the establishment of an M/WBE Utilization Plan, the resulting contract may be audited by DSBS to determine compliance with Section 6-129. See §6-129(e)(10). Furthermore, such resulting contract may also be examined by the City's Comptroller to assess compliance with the M/WBE Utilization Plan.
- 2. Pursuant to DSBS rules, construction contracts that include a requirement for an M/WBE Utilization Plan shall not be subject to the law governing Locally Based Enterprises set forth in Section 6-108.1 of the Administrative Code of the City of New York.
- 3. DSBS is available to assist contractors and potential contractors in determining the availability of MBEs and/or WBEs to participate as subcontractors, and in identifying opportunities that are appropriate for participation by MBEs and/or WBEs in contracts.
- 4. Prospective contractors are encouraged to enter into qualified joint venture agreements with MBEs and/or WBEs as defined by Section 6-129(c)(30).

5. By submitting a bid or proposal the Contractor hereby acknowledges its understanding of the M/WBE Program requirements set forth herein and the pertinent provisions of Section 6-129, and any rules promulgated thereunder, and if awarded this Contract, the Contractor hereby agrees to comply with the M/WBE Program requirements of this Contract and pertinent provisions of Section 6-129, and any rules promulgated thereunder, all of which shall be deemed to be material terms of this Contract. The Contractor hereby agrees to make all reasonable, good faith efforts to solicit and obtain the participation of MBEs and/or WBEs to meet the required Participation Goals.

# ARTICLE II. ENFORCEMENT

- 1. If Agency determines that a bidder or proposer, as applicable, has, in relation to this procurement, violated Section 6-129 or the DSBS rules promulgated pursuant to Section 6-129, Agency may disqualify such bidder or proposer, as applicable, from competing for this Contract and the Agency may revoke such bidder's or proposer's prequalification status, if applicable.
- 2. Whenever Agency believes that the Contractor or a subcontractor is not in compliance with Section 6-129 or the DSBS rules promulgated pursuant to Section 6-129, or any provision of this Contract that implements Section 6-129, including, but not limited to any M/WBE Utilization Plan, Agency shall send a written notice to the Contractor describing the alleged noncompliance and offering the Contractor an opportunity to be heard. Agency shall then conduct an investigation to determine whether such Contractor or subcontractor is in compliance.
- 3. In the event that the Contractor has been found to have violated Section 6-129, the DSBS rules promulgated pursuant to Section 6-129, or any provision of this Contract that implements Section 6-129, including, but not limited to, any M/WBE Utilization Plan, Agency may determine that one of the following actions should be taken:
- (a) entering into an agreement with the Contractor allowing the Contractor to cure the violation;
- (b) revoking the Contractor's pre-qualification to bid or make proposals for future contracts;
- (c) making a finding that the Contractor is in default of the Contract;
- (d) terminating the Contract;
- (e) declaring the Contractor to be in breach of Contract;
- (f) withholding payment or reimbursement;
- (g) determining not to renew the Contract;
- (h) assessing actual and consequential damages;
- (i) assessing liquidated damages or reducing fees, provided that liquidated damages may be based on amounts representing costs of delays in carrying out the purposes of the M/WBE Program, or in meeting the purposes of the Contract, the costs of meeting utilization goals through additional procurements, the administrative costs of investigation and enforcement, or other factors set forth in the Contract;
- (j) exercising rights under the Contract to procure goods, services or construction from another contractor and charge the cost of such contract to the Contractor that has been found to be in noncompliance; or
- (k) taking any other appropriate remedy.
- 4. If an M/WBE Utilization Plan has been submitted, and pursuant to this Article II, Section 3, the Contractor has been found to have failed to fulfill its Participation Goals contained in its M/WBE Utilization Plan or the Participation Goals as modified by Agency pursuant to Article I, Part A, Section 11, Agency may assess liquidated damages in the amount of ten percent (10%) of the difference between the dollar amount of work required to be awarded to MBE and/or WBE firms to meet the Participation Goals and the dollar amount the Contractor actually awarded and paid, and/or credited, to MBE and/or WBE firms. In view of the difficulty of accurately ascertaining the loss which the City will suffer by reason of Contractor's failure to meet the Participation Goals, the foregoing amount is hereby fixed and agreed as the liquidated damages that the City will suffer by reason of such failure, and not as a penalty. Agency may deduct and retain out of any monies which may become due under this Contract the amount of any such liquidated damages; and in case the amount which may become due under this Contract shall be less than the amount of liquidated damages suffered by the City, the Contractor shall be liable to pay the difference.

- 5. Whenever Agency has reason to believe that an MBE and/or WBE is not qualified for certification, or is participating in a contract in a manner that does not serve a commercially useful function (as defined in Section 6-129(c)(8)), or has violated any provision of Section 6-129, Agency shall notify the Commissioner of DSBS who shall determine whether the certification of such business enterprise should be revoked.
- 6. Statements made in any instrument submitted to Agency pursuant to Section 6-129 shall be submitted under penalty of perjury and any false or misleading statement or omission shall be grounds for the application of any applicable criminal and/or civil penalties for perjury. The making of a false or fraudulent statement by an MBE and/or WBE in any instrument submitted pursuant to Section 6-129 shall, in addition, be grounds for revocation of its certification.
- 7. The Contractor's record in implementing its M/WBE Utilization Plan shall be a factor in the evaluation of its performance. Whenever Agency determines that a Contractor's compliance with an M/WBE Utilization Plan has been unsatisfactory, Agency shall, after consultation with the City Chief Procurement Officer, file an advice of caution form for inclusion in VENDEX as caution data.

Tax ID#: 84-1742218	APT E- PIN #:	85019B0045
SCHEDULE B - M/WBE Utilization Plan		
Part I: M/WBE Participation Goals		
Part I to be completed by contracting agency		

Contract Overview		
APT E- Pin #	85019B0045	FMS Project ID#: BED-778A
Project Title/ Agency PIN #	INSTALLATION OF TRUNK AN SEWER REPLACEMENT AND	ID DISTRIBUTION WATER MAINS, COMBINED APPURTENANCES/8502014MW0004C
Bid/Proposal Response Date		May 3, 2019
Contracting Agency	Department of Design and Cons	truction
Agency Address	30-30 Thomson Ave. City	Long Island City State NY Zip Code 11101
Contact Person	Tempestt Bellamy	Title MWBE Compliance & Outreach Analyst
Telephone #	718-391-2604	Email bellamyte@ddc.nyc.gov
Project Conscription (et	en authori gent l'academica.	

# PROJECT ID: BED-778A

INSTALLATION OF TRUNK AND DISTRIBUTION WATER MAINS, COMBINED SEWER REPLACEMENT AND APPURTENANCES
IN ATLANTIC AVENUE
BETWEEN CARLTON AVENUE AND S. PORTLAND AVENUE
Together with All Work Incidental Thereto


BOROUGH OF BROOKLYN CITY OF NEW YORK

# Principle Control

Prime Contract Industry: Construction

Percentage	
6%	•
UNSPECIFIED"	
UNSPECIFIED*	·
UNSPECIFIED*	
UNSPECIFIED*	
6%	Line 1
	6%  UNSPECIFIED*  UNSPECIFIED*  UNSPECIFIED*

\*Note: For this procurement, individual ethnicity and gender goals are not specified. The Total Participation Goal for construction contracts may be met by using either Black-American, Hispanic-American, Asian American, or Women certified firms or any combination of such firms.



For Prime Contractors (including Qualified Joint Ventures and MWBE firms) adopting Agency M/WBE Participation Goals.  Bid/Proposal Value  Agency Total Participation Goals (Line 1, Page 13)  Calculated M/WB Participation Goals (Line 1, Page 13)			Calculate the total dollar value of your total		hirt that was across will be asserted to	bid that you agree will be awarded to	
bid that you agree will be awarded to  M/WBE subcontractors for services and/or credited to an M/WBE prime contractor or Qualified Joint Venture.  533,333.33  0.06	bid that you agree will be awarded to  M/WBE subcontractors for services and/or credited to an M/WBE prime contractor or Qualified Joint Venture.  533,333.33  8,888,888.88	bid that you agree will be awarded to  M/WBE subcontractors for services and/or credited to an M/WBE prime contractor or  533,333.33  8,888,888.88	M/WBE subcontractors for services and/or credited to an M/WBE prime contractor or	M/WBE subcontractors for services and/or credited to an M/WBE prime contractor or Qualified Joint Venture.	M/WBE subcontractors for services and/or 8,888,888.88 credited to an M/WBE prime contractor or	credited to an M/WBE prime contractor or Qualified Joint Venture.	bid that you agree will be awarded to  M/WBE subcontractors for services and/or  credited to an M/WBE prime contractor or  Qualified Joint Venture.  533,333.33  8,888,888.88

APT E-

PIN #:

85019B0045

84-1742218

Tax ID#: 84-174221	В	•	APT E- PIN #:	85019B0045
review the Notice to Prospe	on Pian: How Proposer/Bidder active Contractors for more in table box. The Proposer or Bi	formation on how to obt	ain credit 1	or M/WBE
contract the value of which is		ines 2 or 3 above, as app	licable. Th	e value of any
As a Qualified Joint Vents and/or the value of any work above, as applicable. The va fulfillment of MWBE Participa	re with an M/WBE partner, in w subcontracted to other M/WBE f lue of any work subcontracted to	irms is at least the amoun o non M/WBE firms will no	t located or t be credite	Lines 2 or 3 d towards
Section IV General Contract				
What is the expected perc services, regardless of M/V				:
	Sec 9 is considered to the con			
. • . •	MBE C MARC		80) M V	
		000, 23 00 0 20e, 6 000, 1		
✓ Scopes of Subcontract World	Payen Vit	5) From Secretary 44 - 19"		
	14.			
	16. 17.			
	and the second section of the second section sec			
				·

ŧ

APT E-PIN #: 85019B0045

# Section V: Vendor Certification and Required Affirmations

Herry L.

4) The particular may arribe standing on the MWBL participation requirement on soft forth consist and to perturb the processor of Section 6.173 in the Administrative Code of the City of New York of Section 6.179 in the Policy of the City of New York of Section 6.179 in the processor of the Policy of the Po

In after that the meanisher is upperfuse appoint of the MMR. Substation Plan is the same consist of the against a same relative Control to secure, with the MMR. Each aparton relative relative the a Control perfuse appropriate process of the Control perfuse the process of the perfuse appropriate process of the terms of the control perfuse appropriate and the control of the contro

ippings, a unit of the transfer is respect to the Contract that the Vendor William of the Collect of a wailing of the MiWiN Franciscopers, cased the enthed MPF scard of WBF is unfollowed by the William of a permitted in one missing the Australian is to the contract of the missing in the contract of the Australian o

b) agree and after the varieties of conditionable as reading and data exists to meet the MWHI reading of the Governor had additionable as a few modes of the Additional and the conditional and the particular of the Additional and the particular of the Additional MM particular of the Additional Additional and MM particular and the Additional Additional and the Additional Additional and the Additional Additional and the Additional Additional and Additional Additional and Additional Addition

Signature


Signature

Date

Moy 7, 2019

Title

PM



# SCHEDULE B – PART III – REQUEST FOR WAIVER OF M/WBE PARTICIPATION REQUIREMENT

Tax ID #		FMS	Vendor ID #	
Business Name		-	·	
Contact Name	Teleph	one#	Email .	
Type of Procurement	☐ Competitive Sealed Bids	☐ Other	Bid/Response Due Date	
APT E-PIN # (for this procurement):			Contracting Agency:	
	on Goals as described in bid/s	olicitation do	cuments	
<u> </u>	Agency M/WBE Participation Go	ai		
Proposed M/WBE Partie	cipation Goal as anticipated by	vendor seeki	ng walver	
<b>%</b> •	f the total contract value anticip	ated in good	faith by the bidder/proposer to	be subcontracted
fo	or services and/or credited to ar	M/WBE Prim	e Contractor or Qualified Joint	Venture.
Basis for Waiver Req	uest: Check appropriate box &	explain in de	tail below (attach additional pa	iges if needed)
☐ Vendor does not sul	bcontract services, and has th	e capacity ar	nd good faith intention to perf	orm all such work
itself with its own emplo	oyees.			
capacity and good faith the vendor will self-perf	s some of this type of work bu intention to do so on this conf orm and subcontract to other	tract. (Attac vendors or c	h subcontracting plan outlini onsultants.)	ng services that
capacity and good faith the vendor will self-perf  Vendor has other legunder separate cover.  References List 3 most recent contra	intention to do so on this conf	tract. (Attac vendors or c proposing th s (if any). Inc	h subcontracting plan outlini onsultants.) e M/WBE Participation Goal a	ng services that
capacity and good faith the vendor will self-perf  Vendor has other legunder separate cover.  References List 3 most recent contra	intention to do so on this cont orm and subcontract to other gitimate business reasons for cts performed for NYC agencies	tract. (Attac vendors or c proposing th s (if any), Inc. ssary.	h subcontracting plan outlini onsultants.) e M/WBE Participation Goal a	ng services that above. Explain
capacity and good faith the vendor will self-perf  Vendor has other legunder separate cover.  References List 3 most recent contraperformance of such contract  CONTRACT NO.  Total Contract	intention to do so on this contorm and subcontract to other gitimate business reasons for cts performed for NYC agencies tracts. Add more pages if nece	tract. (Attac vendors or c proposing th s (if any). Inc ssary. NCY ount	h subcontracting plan outlining onsultants.) e M/WBE Participation Goal a	ng services that above. Explain ontract awarded in
capacity and good faith the vendor will self-perf  Vendor has other legunder separate cover.  References List 3 most recent contra- performance of such con  CONTRACT NO.	intention to do so on this contorm and subcontract to other gitimate business reasons for cts performed for NYC agencies tracts. Add more pages if nece	tract. (Attactivendors or comproposing the second s	h subcontracting plan outlining onsultants.)  e M/WBE Participation Goal a land of the lan	ng services that above. Explain  ontract awarded in  MPLETED  n of Work acted and
capacity and good faith the vendor will self-perf  Vendor has other legunder separate cover.  References List 3 most recent contraperformance of such contract Amount Item of Work Subcontracted and Value of subcontract	intention to do so on this conform and subcontract to other gitimate business reasons for cts performed for NYC agencies tracts. Add more pages if nece AGE Total Am Subcontracted Value of subcontracted Value of subcontracted Value of subcontracted to the conformation of the conformatio	tract. (Attactivendors or comproposing the proposing the start of the	h subcontracting plan outlining onsultants.)  e M/WBE Participation Goal and an	ng services that  above. Explain  ontract awarded in  MPLETED  n of Work acted and abcontract
capacity and good faith the vendor will self-perf  Vendor has other leg under separate cover.  References List 3 most recent contra performance of such con  CONTRACT NO.  Total Contract Amount Item of Work Subcontracted and	intention to do so on this contorm and subcontract to other gitimate business reasons for cts performed for NYC agencies tracts. Add more pages if nece AGE  Total Am Subcontract Item of NSubcontracted	tract. (Attactivendors or continued solutions). Incomposing the scary.  NCY ount locted \$ Nork land laract.  NCY ount locted \$ Nork land laract.	h subcontracting plan outlining plan	ng services that  above. Explain  ontract awarded in  MPLETED  n of Work acted and abcontract
capacity and good faith the vendor will self-perf  Vendor has other legunder separate cover.  References List 3 most recent contraperformance of such contract Amount \$  Item of Work Subcontracted and Value of subcontract  CONTRACT NO.  Total Contract  Total Contract  CONTRACT NO.  Total Contract	intention to do so on this contorm and subcontract to other gitimate business reasons for cts performed for NYC agencies tracts. Add more pages if nece  AGE Total Am Subcontracted Value of subcontracted Value of subcontracted AGE Total Ama	tract. (Attactivendors or contents of the cont	h subcontracting plan outlining onsultants.)  e M/WBE Participation Goal a land of the lan	above. Explain  contract awarded in  MPLETED  on of Work acted and abcontract  IPLETED
capacity and good faith the vendor will self-perf  Vendor has other legunder separate cover.  References List 3-most recent contrate contract contract Amount \$ Item of Work Subcontracted and Value of subcontract Amount \$ Item of Work Contract Amount \$ Item of Work Subcontract Amount \$ Item of Work Subcontract Amount \$ Item of Work Subcontract Amount \$ Item of Work Subcontracted and	intention to do so on this contorm and subcontract to other gitimate business reasons for a gitimate business reasons for gitimate business reasons for gitimate business reasons for a gittimate business reasons reasons for a gittimate business reasons for a gittimate business reasons	tract. (Attactivendors or comproposing the second s	h subcontracting plan outlining onsultants.)  e M/WBE Participation Goal and an	ng services that  above. Explain  ontract awarded in  MPLETED  n of Work acted and abcontract  IPLETED  n of Work acted and bcontract
capacity and good faith the vendor will self-perf  Vendor has other legunder separate cover.  References List 3 most recent contraperformance of such contract Amount \$  Item of Work Subcontracted and Value of subcontracted Amount \$  Item of Work Subcontract Amount \$  Item of Work Subcontract Amount \$  Item of Work Subcontract Amount \$  Item of Work Subcontracted and Value of subcontracted and Val	intention to do so on this contorm and subcontract to other dorm and subcontract to other dorm and subcontracts reasons for other dors by the subcontracts. Add more pages if necessariates. Add more pages if necessariates and subcontracted value of subcontracted value valu	tract. (Attactivendors or comproposing the self-any). Incomproposing the self-any). Incompression of the self-any ount of the self-and of tractive self-and	h subcontracting plan outlining on sultants.)  e M/WBE Participation Goal and an	ng services that  above. Explain  ontract awarded in  MPLETED  n of Work acted and abcontract  IPLETED  n of Work acted and bcontract

TYPE OF Contract	ENTITY	DATE COMPLETED
Manager at entity that hi	red vendor (Name/Phone No./Email)	
Total Contract Amount \$	Total Amount Subcontracted \$	
Type of Work Subcontracted		
TYPE OF Contract	AGENCY/ENTITY	DATE COMPLETED
flanager at agency/entity tha o./Email)	t hired vendor (Name/Phone	
Total Contract Amount \$	Total Amount Subcontracted \$	
Item of Work Subcontracted and /alue of subcontract	Item of Work Subcontracted and Value of subcontract	Item of Work Subcontracted and Value of subcontract
TYPE OF Contract	AGENCY/ENTITY	DATE COMPLETED
Manager at entity that hi	red vendor (Name/Phone No./Email)	
Total Contract Amount \$	Total Amount Subcontracted \$	
Item of Work Subcontracted and /alue of subcontract	Item of Work Subcontracted and Value of subcontract	Item of Work Subcontracted and Value of subcontract
ENDOR CERTIFICATION: orrect, and that this reques		lied in support of this waiver request is true an
Signature:		Date:
		Title:
Print Name:		
Print Name:	ncy completion only	
	ncy completion only	

List 3 most recent contracts performed for other entities. Include information for each subcontract awarded in

# APPRENTICESHIP PROGRAM REQUIREMENTS

Bidders are advised that the Apprenticeship Program Requirements set forth below apply to each contract for which a check mark is indicated before the word "Yes". Compliance with these requirements will be determined solely by the City.

1		
V	YES	NO
	LLU	140

# (1) Apprenticeship Program Requirements

Notice to Bidders: Please be advised that, pursuant to the authority granted to the City under Labor Law Section 816-b, the Department of Design and Construction hereby requires that the contractor awarded a contract as a result of this Invitation for Bids, and any of its subcontractors with subcontracts worth two million dollars or over, have, prior to entering into such contract or subcontract, apprenticeship agreements appropriate for the type and scope of work to be performed that have been registered with, and approved by, the New York State Commissioner of Labor. In addition, the contractor and its subcontractors will be required to show that such apprenticeship program/s have successfully passed the two year Probation period following the initial registration date of such program/s with the New York State Department of Labor.

The failure to prove, upon request, that these requirements have been met shall result in the contract not being awarded to the contractor or the subcontract not being approved.

Please be further advised that, pursuant to Labor Law Section 220, the allowable ratio of apprentices to journeypersons in any craft classification shall not be greater than the ratio permitted to the contractor as to its workforce on any job under the registered apprenticeship program.

# (2) Apprenticeship Program Questionnaire

The bidder must submit a completed and signed Apprenticeship Program Questionnaire. The Questionnaire is set forth on the following page of the Bid Booklet.

APPRENTICESHIP PROGRAM QUESTIONNAIRE ("APO") DiFazio Infrastructure/ DiFazio Indus Project ID Number: The Bidder MUST complete, sign, and submit this Apprenticeship Program Questionnaire with its bid. 1. Does the bidder have any Apprenticeship Program agreement(s) appropriate for the type and scope of work to be performed? (Note: Participation may be by either direct sponsorship or through collective bargaining agreement(s).) YES 2. Has/have the bidder's Apprenticeship Program agreement(s) been registered with, and approved by the New York State Commissioner of Labor ("NYSDOL Commissioner")? 3. Has/have the bidder's Apprenticeship Program successfully passed the two-year Probation period following its initial registration with the New York State Department of Labor ("NYSDOL")? If the answers to Questions 1, 2, and 3 are "Yes". The bidder shall, in the space below (and/or attached herewith where applicable), provide the contact information for such Apprenticeship Program(s) as well as information demonstrating that such Apprenticeship Program(s) have passed the two year Probation period following its initial registration with the NYSDOL. (The bidder may attach additional pages if necessary). • Where the bidder directly sponsors any such apprenticeship Program(s), the bidder shall provide the following: o The trade classification(s) covered by such program(s), and the date(s) such program(s) was/were approved by the NYSDOL Commissioner; and/or o A copy of a letter(s) from the NYSDOL, on NYSDOL's letterhead, executed by an official thereof, which verifies/verify the trade classification(s) covered by such program(s), and the date(s) such program(s) was/were approved by the NYSDOL Commissioner and the Active status of such program(s). Where the bidder participates in any such Apprenticeship Program(s) through its membership in an employer organization(s) that directly sponsors such program(s) or where the employer association(s) participates in such program(s) through collective bargaining, the bidder shall provide the following: o The contact information for the employer organization(s), and the apprenticeable trade(s) covered pursuant to the bidder's affiliation therewith, and the date such program(s) was/were approved by the NYSDOL Commissioner; or o A letter(s) from such employer organization(s), on letterhead of such organization(s), executed by an officer, delegate or official thereof, which verifies/verify the trade classification(s) covered by such program(s) was/were approved by the NYSDOL Commissioner, and that the bidder is both a member in good standing of the identified employer organization and is subject to the provisions of the Apprenticeship Program agreement(s) sponsored thereby.

# APPRENTICESHIP PROGRAM QUESTIONNAIRE ("APQ") Project ID Number: • Where the bidder participates in any such Apprenticeship Programs through collective bargaining agreements, the bidder shall provide the following: • The contact information for such collective bargaining entity(ies) and the apprenticeable trade(s) covered pursuant to the bidder's affiliation therewith; • A letter(s) from such collective bargaining entity(ies), on letterhead of such entity(ies), executed by an officer, delegate or official thereof, which verifies/verify the bidder's status as a signatory/participant in good standing to such collective bargaining entity(ies) Apprenticeship Program Agreements. We are in Juod Standing to the collective bargaining entity(ies) with the Various standing to the collective bargaining entity(ies) and the apprenticeship Program Agreements.

- The Vallous DAIDAS Le	
work with and utilize the	_
Apprenticeship Programs as outli	ned
- in the collective bargaining agreen	<del>-</del> .
Letters of good stending can	-
be supplied by Locate 731.	•
14215 and Timberman	
	1
Bidder: Ul Gazio Infrastructure / Vi Fazio Industries :  By:	27
By: Title: President.	
(Signature of Mariner or Corporate Officer)  Date: 5 8 20 0	

# EXCAVATORS UNION LOCAL 731 ANNUITY FUND. PENSION FUND. WELFARE FUND

3411 35<sup>th</sup> Avenue Astoria, NY 11106 Tel: (718) 391-0430.Fax: (718) 391-9099

DiFazio Industries Inc. 38 Kinsey Place Staten Island, NY 10303 June 6, 2019

Re: Excavators Union Local 731 Benefits Funds & DiFazio Industries Inc.

To Whom It May Concern:

This will serve to confirm that based upon unaudited reports submitted by the above referenced company to the Excavators Union Local 731 Benefits Funds ("Benefits Funds") it appears that as of the date of this letter, such company has made payment of all fringe benefits due to the Benefits Funds for work performed by its laborers through March 2019

Very truly yours

Paul D'Abbraccio Funds Manager

PD/cb

. . )

# INTERNATIONAL UNION OF OPERATING ENGINEERS



LOCAL UNION 15, 15A, 15B, 15C, 15D, 15G & 15H

AFFILIATED WITH A.F.L.-C.I.O.

Building & Construction Trades Council of New York City 44-40 11TH STREET • LONG ISLAND CITY, NY 11101

Tel: (212) 929-5327 • FAX: (718) 729-3070

Thomas A. Callahan
President and Business Manager

# **BUSINESS REPRESENTATIVES**

CHRISTOPHER R. THOMAS ANDREW K. CULLIMORE ANTHONY R. LAROSA ROBERT J. BURNS MICHAEL A. SALERNO DANIEL J. GILMARTIN PETER A. DONOFRIO

JOHN W. MCNAMARA AUGUSTINO MARTINIELLO ROBERT G. SHAW, JR,

June 5, 2019

DiFazio Industries, Inc. 38 Kinsey Place Staten Island, NY 10303

# Gentlemen:

As of today, June 5, 2019, Local 15, 15A, 15B, 15C & 15D ("Local 15") is **not** in receipt of any verbal or written claims from any Local 15 members stating that they are owed any outstanding wages and/or fringe benefit contributions from DiFazio Industries, Inc.

Please be advised, however, that if it is later determined that any wages and/or fringe benefit contributions are in fact due and owing from DiFazio Industries, Inc., both Local 15 and the Local 15 Fringe Benefit Funds hereby reserve all of their respective legal rights to collect said moneys pursuant to the Local 15 collective bargaining agreements and/or trust agreements, ERISA or any other applicable laws, and this letter shall not be deemed to be a waiver of any of those legal rights. Finally, Local 15 does not waive any of its rights to conduct future audit(s) of the payroll records of DiFazio Industries, Inc, as authorized by the Local 15 collective bargaining agreements and/or trust agreements, as well as ERISA.

Thank you for your attention to this matter.

Very truly yours,

Michael A. Salerno Financial Secretary

MAS/icf

.**2**, ì

Project ID. BED-778A

# SAFETY QUESTIONNAIRE

The bidder must include, with its bid, all information requested on this Safety Questionnairc. Failure to provide a completed and signed Safety Questionnaire at the time of bid opening may result in disqualification of the bid as non-responsive.

DDC Project Number: BE()-	718 A	
DDC Project Number.		
Company Size: Ten (	10) employees or less	
Greate	er than ten (10) employees	
Company has previously worked for DDC	YES	NO
2. Type(s) of Construction Work		
TYPE OF WORK	LAST 3 YEARS	THIS PROJECT
General Building Construction		
Residential Building Construction		
Nonresidential Building Construction	**************************************	
Heavy Construction, except building		
Highway and Street Construction		
Heavy Construction, except highways	<u> Giermannen ann ann ann ann ann ann ann ann an</u>	
Plumbing, Heating, HVAC	***************************************	
Painting and Paper Hanging Electrical Work		
Masonry, Stonework and Plastering		
Carpentry and Floor Work		
Roofing, Siding, and Sheet Metal	- AMARIA AMAR	4.44% m. m. 4x2
Concrete Work		
Specialty Trade Contracting		
Asbestos Abatement		
Other (specify)		

Insurance (NCCI). This rating is used to determine the contractor's premium for worker's compensation insurance. The contractor may obtain its EMR by contacting its insurance broker or the NCCI. If the

contractor cannot obtain its EMR, it must submit a written explanation as to why.

. .

Project ID. BED-788A

The Contractor must indicate its <u>Intra</u>state and <u>Inter</u>state EMR for the past three years. [Note: For contractors with less than three years of experience, the EMR will be considered to be 1.00].

YEAR	INTRASTATE RATE	<u>INTERSTATE RATE</u>
2016		,91
2017		.82
2018	0	.89

If the Intrastate and/or Interstate EMR for any of the past three years is greater than 1.00, the contractor must attach, to this questionnaire, a written explanation for the rating and identify what corrective action was taken to correct the situation resulting in that rating.

4.	<b>OSHA</b>	Inform	ation:
----	-------------	--------	--------

YES	NO	Contractor has received a willful violation issued by OSHA or New York City Department of Buildings (NYCDOB) within the last three years.
YES	NO	Contractor has had an incident requiring OSHA notification within 8 hours (all work-related fatalities) or an incident requiring OSHA notification within 24 hours (all work-related in-patient hospitalizations, all amputations and all losses of an eye).

The Occupational Safety and Health Act (OSHA) of 1970 requires employers with ten or more employees, on a yearly basis to complete and maintain on file the form entitled "Log of Work-related Injuries and Illnesses". This form is commonly referred to as the OSHA 300 Log (OSHA 200 Log for 2001 and earlier).

The OSHA 300 Log must be submitted for the last three years for contractors with more than ten employees.

The Contractor must indicate the total number of hours worked by its employees, as reflected in payroll records for the past three years.

The contractor must submit the Incident Rate for Lost Time Injuries (the Incident Rate) for the past three years. The Incident Rate is calculated in accordance with the formula set forth below. For each given year, the total number of incidents is the total number of non-fatal injuries and illnesses reported on the OSHA 300 Log. The 200,000 hours represents the equivalent of 100 employees working forty hours a week, fifty weeks per year.

Incident Rate =	Total Number of Incidents	s X 200,000
	Total Number of Hours Worked by	y Employees
YEAR	TOTAL NUMBERS OF HOURS WORKED BY EMPLOYEES	INCIDENT RATE
2016	210,864	_ ,95
2017	220,980	2.72 (10)
2018	234,705	4.17.

Project ID. BED = 18A

If the contractor's Incident Rate for any of the past three years is one point higher than the Incident Rate for the type of construction it performs (listed below), the contractor must attach, to this questionnaire, a written explanation for the relatively high rate.

General Building Construction	8.5
Residential Building Construction	7.0
Nonresidential Building Construction	10.2
Heavy Construction, except building	8.7
Highway and Street Construction	9.7
Heavy Construction, except highways	8.3
Plumbing, Heating, HVAC	11.3
Painting and Paper Hanging	6.9
Electrical Work	9.5
Masonry, Stonework and Plastering	10.5
Carpentry and Floor Work	12.2
Roofing, Siding, and Sheet Metal	10.3
Concrete Work	8.6
Specialty Trade Contracting	8.6

# 5. Safety Performance on Previous DDC Project(s)

YESNO	Contractor previously audited by the DDC Office of Site Safety.  DDC Project Number(s): SEN 200169 SE 803, MEBBNC 002
YESNO	Accident on previous DDC Project(s).  DDC Project Number(s): LEVAUL LEVAUS, QCV-976
YESNO	Fatality or Life-altering Injury on DDC Project(s) within the last three years. [Examples of a life-altering injury include loss of limb, loss of a sense (e.g., sight, hearing), or loss of neurological function].
Date: 5/9/201	By:  (Signature of Owner, Partner, Corporate Officer)  Title:

### **Pre-Award Process**

The bidder is advised that as part of the pre-award review of its bid, it may be required to submit the information described in Sections (A) through (D) below. If required, such information must be submitted by the bidder within five (5) business days following receipt of notification from DDC that it is among the low bidders. Such notification from DDC will be by facsimile or in writing and will specify the types of information must be submitted. The types of information the bidder may be required to submit are described below. In the event the bidder fails to submit the required information within the specified time frame, its bid may be rejected as nonresponsive.

\*\*\*\*\*\*\*\*\*\*\*\*

- (A) **Project Reference Form**: If required, the bidder must complete and submit the Project Reference Form set forth on pages 27 through 29 of this Bid Booklet. The Project Reference Form consists of 3 parts: (1) Contracts Completed by the Bidder, (2) Contracts Currently Under Construction by the Bidder, and (3) Pending Contracts Not Yet Started by the Bidder.
- (B) Copy of License: If required, the bidder must submit a copy of the license under which the bidder will be performing the work. Such license must clearly show the following: (1) Name of the Licensee, (2) License Number, and (3) Expiration date of the License. A copy of the license will be required from bidders for the following contracts: Plumbing Work, Electrical Work and Asbestos Abatement.
- (C) Financial Information: If required, the bidder must submit the financial information described below:
  - (1) Audited Financial Statements: Financial statements (Balance Sheet and Income Statement) of the entity submitting the bid, as audited by an independent auditor licensed to practice as a certified public accountant (CPA). Audited financial statements for the three most recent fiscal years must be submitted. Each such financial statement must include the auditor's standard report.

If the bidder does not have audited financial statements, it must submit an affidavit attesting to the fact that the bidder does not have such statements. In addition, the bidder must submit the following documentation covering the three most recent fiscal years: signed federal tax returns, unaudited financial statements, and a "certified review letter" from a certified public accountant (CPA) verifying the unaudited financial statements.

Unless the most recent audited or unaudited financial statement was issued within ninety (90) days, the bidder must submit interim financial information that includes data on financial position and results of operation (income data) for the current fiscal year. Such information may be summarized on a monthly or quarterly basis or at other intervals.

(2) Schedule of Aged Accounts Receivable, including portion due within ninety (90) days.

- (D) **Project Specific Information**: If required, the bidder must submit the project specific information described below:
  - (1) Statement indicating the number of years of experience the bidder has had and in what type of construction.
  - (2) Resumes of all key personnel to be involved in the project, including the proposed project superintendent.
  - (3) List of significant pieces of equipment expected to be used for the contract, and whether such equipment is owned or leased.
  - (4) Description of work expected to be subcontracted, and to what firms, if known.
  - (5) List of key material suppliers.
  - (6) Preliminary bar chart time schedule
  - (7) Contractor's expected means of financing the project. This should be based on the assumption that the contractor is required to finance 2X average monthly billings throughout the contract period.
  - (8) Any other issues the contractor sees as impacting his ability to complete the project according to the contract.

In addition to the information described in Sections (A) through (D) above, the bidder shall submit such additional information as the Commissioner may require, including without limitation, an explanation or justification for specific unit price items.

The bidder is further advised that it may be required to attend a pre-award meeting with DDC representatives. If such a meeting is convened, the bidder will be advised as to any additional material to be provided.

5/9/2019

## **BED-778A**


# A. PROJECT REFERENCES - SIMILAR CONTRACTS COMPLETED BY THE BIDDER

List all contracts substantially completed within the last 4 years similar to the contract being awarded, up to maximum of 10, in descending order of date of substantial completion.


Project & Location	Contract	Contract	Date	Owner Reference &	Architect/Engineer
	Туре	Amount	Completed	Tel. No.	Reference & Tel. No.
		\$000			If different from owner
Reconstruction of sewers Sheldon Av Capital	Capital	\$47,747,747.00	September-18	NYCDDC	NYCDDC/
SE818				Adam Alweiss	Hitendra Patel, P.E.
NYCDDC				718-391-1357	718-391-2281
Reconstruction of sewers Reon Ave	Capital	\$3,600.00	March-16	NYCDDC	NYCDDC/
SER002284				Adam Alweiss	Mansukh Mavani
NYCDDC			-	718-391-1357	718-391-1756
Catch Basins Brooklyn	catch basir	\$4,200.00	October-16	NYCDEP	NYCDEP
SEK002373r				Danny Lefkowitz	Danny Lefkowitz
NYCDEP				719-595-7657	719-595-7657
Watermain Various locations	watermain	\$14,159.00	September-16	NYCDDC	NYCDDC
Staten Island		-		Adam Alweiss	Hitendra Patel, P.E.
REDA001				718-391-1357	718-391-2281
Emerg. Water	Capital	\$12,450.00	March-18	NYCDEP	NYCDEP
GE-358		-		Mike Sullivan	Mike Sullivan
NYCDDC				718-595-5620	718-595-5620
SER002328	Capital	\$14,710.00	July-15	NYCDDC	NYCDDC
Cuba Ave				Rana Balvedish	Monzer Shahim
Staten Island				347-838-6879	347-838-6879
SER002181	Capital	\$10,678.00	July-14	NYCDDC	NYCDDC
South Railroad				Rana Balvedish	Monzer Shahim
				347-838-6879	347-838-6879
					1

					•	
	Capital				Paul Tso NYCEDC	NYCEDC
Stapleton Waterfront		\$2	\$7,721.00	Oct-13	718-447-1121	Owen Foote
Staten Island					Resident Engineer	212-619-5000
Dahlia St	Capital	À	\$4,191.00	Sep-12	NYCDDC	NYCDDC
NYCDDC SER002320	•				Mansouk Mayani	Mansouk Mayani
Staten Island		÷			718-391-1756	718-391-1756
SER002225	Capital	\$	14,141,414.31	Sep-12	NYCDDC	NYCDDC
Annadale Road					Sved Noman	Sameh Riad
Staten Island		-			347-838-8879	718-391-2326
HWKC-1019	Capital	8	18,618,618.61	Nov-12	NYCDDC	NYCDDC
Eastern Parkway					Sam Fahmy-Haks	Steve Salomon
Brooklyn					347-457-5355	718-250-5047

.



SER-200281	Capital	\$21,067.00	Sep-11	NYCDDC	NYCDDC
Seguine Ave	-			Walkman Wong, P.E	Walkman Wong, P.E
Staten Island			-	718-605-2370	718-605-2370
SER-002310				NYCDDC	NYCDDC
Furman St	Capital	\$715,715	Feb-11	Hitendra Patel, P.E.	Hitendra Patel, P.E.
Staten Island				718-605-2374	718-605-2374
SE-775	Capital	\$19,819.00	Jun-10	NYCDDC	NYCDDC
Station Avenue				Walkman Wong, P.E	Walkman Wong, P.E.
Staten Island				718-605-2370	718-605-2370
SER00201S	Capital	\$4,284	Jun-10	NYCDDC/DEP	NYCODC/DEP
Emergency Sewer, Staten Island				Danny Lefkowitz, P.E.	Danny Lefkowitz, P.E.
				718-595-7657	718-595-7657



BED-778A

B. PROJECT REFERENCES. CONTRACTS CURRENTLY UNDER CONSTRUCTION BY THE BIDDER List all contracts currently under construction even if they are not similar to the contract being awarded

5/9/2019

Project & Location	Contract	Contract	Subcontracted	Uncompleted	Date	Owner Reference &	Architect/Engineer
	Туре	Amount Amount	to Others	Portion \$000	Scheduled to Complete	Tel. No.	Reference & Tel. No.
York Ave, Manhattan	sewer	\$7,423.00	\$50.00	\$3,000.00	Aug-21	NYCDDC/Mega	MYCDDC
SCINOUZION						Mike Michels	She Jaromi
						646-838-7901	212-313-3531
Kamble Koad, Staten Island	Sewer	\$37,370.00	\$5,000.00	\$20,000.00	Dec-19	NYCDDC	NYCDDC
2002						Adam Alweiss	Adam Alweiss
						718-391-1357	718-381-1357
Kepiace Watermains Various locations, Staten Island   waterma	watermain	\$18,881.00	\$20.00	\$100.00	Sep-19	NYCDDC	NYCDDC
RELACTO						Adam Alweiss	Adam Alweiss
						718-391-1357	718-391-1357
Francis Lewis Bind Reconstruction of Watermains, Que waterma	watermain	\$48,500.00	\$6,000.00	\$33,000.00	Dec-20	NYCDDC	NYCDDC
0/6-020						Luis Caminero	Luis Caminero
						716-391-1792	718-391-1792

5/9/2019

## **BED-778A**

# C. PROJECT REFERENCES- PENDING CONTRACTS NOT YET STARTED BY THE BIDDER

List all contracts awarded to or won by the bidder but not yet started.

Type         Amount         Scheduled         Tel. No.         Reference           SEQ002714         \$6000         To Start         If diff           150th Avenue         Augusta         \$4,990.00         Jul-19         NYCDDC           Queens , NY         Augusta         Augusta         Augusta	Project & Location	Contract	Contract	1	Owner Reference &	Owner Reference & Architect/Engineer
sewers \$4,990.00 Jul-19		Туре	<b>Amount</b> . \$000	Scheduled To Start		Reference & Tel. No. If different from owner
150th Avenue Queens , NY	SEQ002714	sewers	\$4,990.00	Jul-19	NYCDDC	NYCDDC
	150th Avenue					
	Guddis, N.					
		1				
			:			

## **DEFOTECT REFERENCES - CONTRACTS COMPLETED BY THE BIDDER**

List all contracts substantially completed within the last 4 years, up to a maximum of 10, in descending order of date of substantial completion.

B.	Owner Reference & Tel. No.	Date Completed	Contract Amount (\$000)	Contract Type	Project & Location
		<u>-</u>			
		· ·			
•	·				
	·				·

L7

WYBCH 7011 BID BOOKFEL DEFARTMENT OF DESIGN AND CONSTRUCTION CITY OF NEW YORK

## В. PROJECT REFERENCES - CONTRACTS CURRENTLY UNDER CONSTRUCTION BY THE BIDDER

List all contracts currently under construction even if they are not similar to the contract being awarded.

				Project & Location
				Contract Type
				Contract Amount (\$000)
				Subcontracted to Others (\$000)
				Uncompleted Portion (\$000)
		·		Date Scheduled to Complete
				Owner Reference & Tel. No.
				Architect/En gineer Reference & Tel. No. if different from owner

28

(NO TEXT ON THIS PAGE)

## Ç PROJECT REFERENCES – PENDING CONTRACTS NOT YET STARTED BY THE BIDDER

List all contracts awarded to or won by the bidder but not yet started.

ı		 	<del></del>		
					Project & Location
					Contract Type
					Contract Amount (\$000)
					Date Scheduled to Start
				÷	Owner Reference & Tel. No.
					Architect/Engineer Reference & Tel. No. if different from owner

## OFFICE OF THE MAYOR BUREAU OF LABOR SERVICES CONTRACT CERTIFICATE

To be completed if the contract is less than \$1,000,000

Contractor:		
Address:		•
Addioss.		
Telephone Number:		
Name and Title of Signatory:		
		<del>.</del>
Contracting Agency or Owner:		
Project Number:		
Proposed Contract Amount:		<u>:</u>
Description and Address of Proposed Contract:		<del></del>
indicating that trades will be subcontracted):	000 or more on this contract (if not known at this	time, so state
I, (fill in name of person signing)		,
hereby affirm that I am authorized by the above- contract with the above-named owner or city ago accordance with Executive Order No. 50 (1980)	-named contractor to certify that said contractor's ency is less than \$1,000,000. This affirmation is as amended and its implementing regulations.	proposed made in
Date	Signature	

WILLFUL OR FRAUDULENT FALSIFICATION OF ANY DATA OR INFORMATION SUBMITTED HEREWITH MAY RESULT IN THE TERMINATION OF ANY CONTRACT BETWEEN THE CITY AND THE BIDDER OR CONTRACTOR AND BAR THE BIDDER OR CONTRACTOR FROM PARTICIPATION IN ANY CITY CONTRACT FOR A PERIOD OF UP TO THREE YEARS. FURTHER, SUCH FALSIFICATION MAY RESULT IN CRIMINAL PROSECUTION.

30

(NO TEXT ON THIS PAGE)

## **VENDEX COMPLIANCE**

- (A) <u>Vendex Fees</u>: Pursuant to Procurement Policy Board Rule 2-08(f)(2), the contractor will be charged a fee for the administration of the VENDEX system, including the Vendor Name Check process, if a Vendor Name Check review is required to be conducted by the Department of Investigation. The contractor shall also be required to pay the applicable required fees for any of its subcontractors for which Vendor Name Check reviews are required. The fee(s) will be deducted from payments made to the contractor under the contract. For contracts with an estimated value of less than or equal to \$1,000,000, the fee will be \$175 per Vendor Name Check review. For contracts with an estimated value of greater than \$1,000,000, the fee will be \$350 per Vendor Name Check review.
- (B) <u>Confirmation of Vendex Compliance</u>: The Bidder shall submit this Confirmation of Vendex Compliance to the Department of Design and Construction, Contracts Section, 30-30 Thomson Avenue First Floor, Long Island City, NY 11101.

Bid Information: The Bidder shall complete the bid information set forth below.

	Name of Bidder:
	Bidder's Address:
	Bidder's Telephone Number:
	Bidder's Fax Number:
	Date of Bid Opening:
	PROJECT ID:
Vend	ex Compliance: To demonstrate compliance with Vendex requirements, the Bidder shall complete
either	Section (1) or Section (2) below, whichever applies.
(1)	Submission of Vendex Questionnaires to MOCS: By signing in the space provided below, the
` ,	Bidder certifies that as of the date specified below, the Bidder has submitted Vendex
	Questionnaires to the Mayor's Office of Contract Services, Attn: VENDEX, 253 Broadway, 9th
	Floor, New York, New York 10007.
	Date of Submission:
	By:(Signature of Partner or corporate officer)
	(Signature of Partner or corporate officer)
	Print Name:
(0)	Submission of Certification of No Change to DDC:  By signing in the space provided below
(2)	the Bidder certifies that it has read the instructions in a "Vendor's Guide to Vendex" and that
	such instructions do not require the Bidder to submit Vendex Questionnaires. The Bidder has
	completed TWO ORIGINALS of the Certification of No Change set forth on the next page of
	this Bid Booklet.
	uns big bookiet.
	By:(Signature of Partner or corporate officer)
	(Signature of Partner or corporate officer)
	Print Name:

(NO TEXT ON THIS PAGE)

## **Certificate of No Change Form**



being duly sworn, state that I have read

Please submit two completed forms. Copies will not be accepted.

Enter Your Name

- Please send both copies to the agency that requested it, unless you are advised to send it directly to the Mayor's Office of Contract Services (MOCS).
- A materially false statement willfully or fraudulently made in connection with this certification, and/or the failure to conduct appropriate due diligence in verifying the information that is the subject of this certification, may result in rendering the submitting entity non-responsible for the purpose of contract award.
- A materially false statement willfully or fraudulently made in connection with this certification may subject the person making the false statement to criminal charges

and understand all the items contained in the vendor questionnaire and any submission of change as identified on page one of this form and certify that as of this date, these items have not changed. I further certify that, to the best of my knowledge, information and belief, those answers are full, complete, and accurate; and that, to the best of my knowledge, information, and belief, those answers continue to be full, complete, and accurate.
In addition, I further certify on behalf of the submitting vendor that the information contained in the principal questionnaire(s) and any submission of change identified on page two of this form have not changed and have been verified and continue, to the best of my knowledge, to be full, complete and accurate.
I understand that the City of New York will rely on the information supplied in this certification as additional inducement to enter into a contract with the submitting entity.
Vendor Questionnaire This section is required.  This refers to the vendor questionnaire(s) submitted for the vendor doing business with the City.
Name of Submitting Entity:
Vendor's Address:
Vendor's EIN or TIN: Requesting Agency:
Are you submitting this Certification as a parent? (Please circle one) Yes No
Signature date on the last full vendor questionnaire signed for the submitting vendor:
Signature date on change submission for the submitting vendor:

## **Principal Questionnaire**





Principal Name	Date of signature on last full Principal Questionnaire	Date(s) of signature o submission of change
Check if additional changes were sub	mitted and attach a document with th	e date of additional submission
	ed. Please complete this twice. C	Copies will not be accepted.
ertified By:	ed. Please complete this twice. C	Copies will not be accepted.
	ed. Please complete this twice. C	Copies will not be accepted.
ertified By:	ed. Please complete this twice. C	Copies will not be accepted.
ertified By:  Name (Print)	ed. Please complete this twice. C	Copies will not be accepted.
ertified By:  Name (Print)	ed. Please complete this twice. C	Copies will not be accepted.
Pertified By:  Name (Print)  Title	ed. Please complete this twice. C	Copies will not be accepted.
Title	ed. Please complete this twice. C	Date
Name (Print)  Title  Name of Submitting Entity  Signature	ed. Please complete this twice. C	
Name (Print)  Title  Name of Submitting Entity  Signature	ed. Please complete this twice. C	
Name (Print)  Title  Name of Submitting Entity	County License Issued	
Name (Print)  Title  Name of Submitting Entity  Signature  lotarized By:		Date

## **Certificate of No Change Form**



- Please submit two completed forms. Copies will not be accepted.
- Please send both copies to the agency that requested it, unless you are advised to send it directly to the Mayor's Office of Contract Services (MOCS).
- A materially false statement willfully or fraudulently made in connection with this certification, and/or the failure to conduct appropriate due diligence in verifying the information that is the subject of this certification, may result in rendering the submitting entity non-responsible for the purpose of contract award.
- A materially false statement willfully or fraudulently made in connection with this certification may subject the person making the false statement to criminal charges

I,, being duly sworn, state that I have read
Enter Your Name
and understand all the items contained in the vendor questionnaire and any submission of change as identified on page one of this form and certify that as of this date, these items have not changed. I further certify that, to the best of my knowledge, information and belief, those answers are full, complete, and accurate; and that, to the best of my knowledge, information, and belief, those answers continue to be full, complete, and accurate.
In addition, I further certify on behalf of the submitting vendor that the information contained in the principal questionnaire(s) and any submission of change identified on page two of this form have not changed and have been verified and continue, to the best of my knowledge, to be full, complete and accurate.
I understand that the City of New York will rely on the information supplied in this certification as additional inducement to enter into a contract with the submitting entity.
Vendor Questionnaire This section is required.  This refers to the vendor questionnaire(s) submitted for the vendor doing business with the City.
Name of Submitting Entity:
Vendor's Address:
Vendor's EIN or TIN: Requesting Agency:
Are you submitting this Certification as a parent? (Please circle one) Yes No
Signature date on the last full vendor questionnaire signed for the submitting vendor:
Signature date on change submission for the submitting vendor:





		on last full Principal  Questionnaire	Date(s) of signature or submission of change
			· · · · · · · · · · · · · · · · · · ·
Check if additional changes	s were submitte	d and attach a document with t	he date of additional submission
ertification This sect is form must be signed an ertified By:	d notarized. F	Please complete this twice.	Copies will not be accepted.
s form must be signed an	d notarized. F	Please complete this twice.	Copies will not be accepted.
s form must be signed an ertified By:  Name (Print)	d notarized. F	Please complete this twice.	Copies will not be accepted.
s form must be signed an ertified By:	d notarized. F	Please complete this twice.	Copies will not be accepted.
s form must be signed an ertified By:  Name (Print)	d notarized. F	Please complete this twice.	Copies will not be accepted.
s form must be signed an ertified By:  Name (Print)  Title	d notarized. F	Please complete this twice.	Date
s form must be signed an ertified By:  Name (Print)  Title  Name of Submitting Entit	d notarized. F	Please complete this twice.	

## IRAN DIVESTMENT ACT COMPLIANCE RIDER

## FOR NEW YORK CITY CONTRACTORS

The Iran Divestment Act of 2012, effective as of April 12, 2012, is codified at State Finance Law ("SFL") §165-a and General Municipal Law ("GML") §103-g. The Iran Divestment Act, with certain exceptions, prohibits municipalities, including the City, from entering into contracts with persons engaged in investment activities in the energy sector of Iran. Pursuant to the terms set forth in SFL §165-a and GML §103-g, a person engages in investment activities in the energy sector of Iran if:

- (a) The person provides goods or services of twenty million dollars or more in the energy sector of Iran, including a person that provides oil or liquefied natural gas tankers, or products used to construct or maintain pipelines used to transport oil or liquefied natural gas, for the energy sector of Iran; or
- (b) The person is a financial institution that extends twenty million dollars or more in credit to another person, for forty-five days or more, if that person will use the credit to provide goods or services in the energy sector in Iran and is identified on a list created pursuant to paragraph (b) of subdivision three of Section 165-a of the State Finance Law and maintained by the Commissioner of the Office of General Services.

A bid or proposal shall not be considered for award nor shall any award be made where the bidder or proposer fails to submit a signed and verified bidder's certification.

Each bidder or proposer must certify that it is not on the list of entities engaged in investment activities in Iran created pursuant to paragraph (b) of subdivision 3 of Section 165-a of the State Finance Law. In any case where the bidder or proposer cannot certify that they are not on such list, the bidder or proposer shall so state and shall furnish with the bid or proposal a signed statement which sets forth in detail the reasons why such statement cannot be made. The City of New York may award a bid to a bidder who cannot make the certification on a case by case basis if:

- (1) The investment activities in Iran were made before the effective date of this section (i.e., April 12, 2012), the investment activities in Iran have not been expanded or renewed after the effective date of this section and the person has adopted, publicized and is implementing a formal plan to cease the investment activities in Iran and to refrain from engaging in any new investments in Iran: or
- (2) The City makes a determination that the goods or services are necessary for the City to perform its functions and that, absent such an exemption, the City would be unable to obtain the goods or services for which the contract is offered. Such determination shall be made in writing and shall be a public document.

## BIDDER'S CERTIFICATION OF COMPLIANCE WITH <u>IRAN DIVESTMENT ACT</u>

Pursuant to General Municipal Law §103-g, which generally prohibits the City from entering into contracts with persons engaged in investment activities in the energy sector of Iran, the bidder/proposer submits the following certification:

[Plea.	se Check One]			•
BIDDI	ER'S CERTIFICATION			
	behalf of any bidder/prop certifies as to its own of knowledge and belief, the	oser certifies, a rganization, ur at each bidder.	ach bidder/proposer and each and in the case of a joint bid ader penalty of perjury, that proposer is not on the list craft 165-a of the State Finance La	each party thereto to the best of its reated pursuant to
	on the list created pursuan	t to paragraph	the name of the bidder/propose (b) of subdivision 3 of Section statement setting forth in detai	165-a of the State
			SIGNATURE	
			PRINTED NAME	
			TITLE	
	to before me this day of, 20			
Notary	Public			
Dated	<b>:</b>			
				,

## BIDDER'S CERTIFICATION OF COMPLIANCE WITH <u>IRAN DIVESTMENT ACT</u>

Pursuant to General Municipal Law §103-g, which generally prohibits the City from entering into contracts with persons engaged in investment activities in the energy sector of Iran, the bidder/proposer submits the following certification:

BIDD	PER'S CERTIFICATION	
Image: Control of the	behalf of any bidder/proposer cer certifies as to its own organizat knowledge and belief, that each	posal, each bidder/proposer and each person signing on tifies, and in the case of a joint bid each party thereto ion, under penalty of perjury, that to the best of its bidder/proposer is not on the list created pursuant to Section 165-a of the State Finance Law.
	on the list created pursuant to para	ne and the name of the bidder/proposer does not appear graph (b) of subdivision 3 of Section 165-a of the State igned statement setting forth in detail why I cannot so
		SIGNATURE John DiF9212
_	to before me this	PRINTED NAME  P(es' den)  TITLE
<u> </u>	day of Mul. 20/9	CESAR PIEDRAHITA
lotary Dated	Public :	NOTARY PUBLIC, STATE OF NEW YORK  Registration No. 01P16151715  Qualified in Richmond County  My Commission Expires

CE SAR MEDRAHITA
NOTARY PUBLIC STATE OF NEW YORK
Registration No. 01P16151715
One of the Reckmond County
No. Commission Figure

THE CITY OF NEW YORK DEPARTMENT OF SMALL BUSINESS SERVICES **DIVISION OF LABOR SERVICES CONTRACT COMPLIANCE UNIT** 110 WILLIAMS STREET **NEW YORK, NEW YORK 10038** 

PHONE: (212) 513-6323

FAX:

(212) 618-8879

## **CONSTRUCTION**

## **EMPLOYMENT**

## **REPORT**

(NO TEXT ON THIS PAGE)

The City of New York
Department of Small Business Services
Division of Labor Services
Contract Compliance Unit
110 William Street
New York, New York 10038
Phone: (212) 513 – 6323

## CONSTRUCTION EMPLOYMENT REPORT INSTRUCTIONS

Fax: (212) 618-8879

## WHO MUST FILE A CONSTRUCTION EMPLOYMENT REPORT

A Construction Employment Report (ER) must be filed if you meet the following conditions:

CONTRACT FUNDING SOURCE		ENGOMENATE VALUE (SE	REPRESENTATION OF THE PROPERTY
Federal/Federally assisted	Prime and subcontractors	\$10,000 or greater	
	Prime contractor	\$1,000,000 or greater	Construction Employment Report
City and state funded		\$750,000 or greater	
	Subcontractor	Less than \$750,000	Less than \$750,000 Certificate (City/State Only)

## Prime Contractor:

- A general contractor or construction manager selected to perform work on a construction project funded (in whole
  or in part) by the federal government with a proposed contract value of \$10,000 or more.
- A general contractor or construction manager selected to perform work on a construction project funded or assisted by the City of New York with a proposed contract value of \$1,000,000 or more.

## Subcontractor:

- A subcontractor selected to perform work on a construction project funded (in whole or in part) by the federal government with a proposed contract value of \$10,000 or more.
- A subcontractor selected to perform work on a construction project funded or assisted by the City of New York with a proposed contract value of \$750,000 or more.
- A subcontractor selected to perform work on a construction project funded or assisted by the City of New York with a proposed contract value of less than \$750,000 must submit a "Less than \$750,000" certificate.

## WHERE TO FILE

Employment Reports must be filed with the City agency awarding the contract. If you are a contractor or subcontractor who will be working for a private developer in receipt of funding or assistance from the City, the ER must be filed with the City agency with jurisdiction over the developer's project.

## **DLS REVIEW PROCESS**

In accordance with Executive Order 50 (EO 50), upon receipt by DLS of a completed ER, DLS conducts a review of the contractor's current employment policies, practices and procedures, as well as perform a statistical analysis of the contractor's workforce, if necessary. The process is as follows:

- Within five (5) business days, DLS will review the ER for completeness and accuracy. If any information is omitted
  or incorrect, or if necessary documents are not submitted, the submission shall be deemed incomplete and DLS
  will inform the contractor. The substantive compliance review does not commence until the submission is
  complete. An incomplete submission will delay the review process and may preclude or interrupt the
  contract approval.
- If the ER submission is complete, the compliance review will proceed, resulting in one of the following:

## **Certificate of Approval**

The contractor is found to be in compliance with all applicable laws and regulations. The approval is valid for 36 months.

## **Continued Approval Certificate**

The contractor has been issued a Certificate of Approval in the previous 36 months which is good for the applicable contract.

## **Conditional Certificate of Compliance**

The contractor is required to take corrective actions in order to be in compliance with EO 50. The contractor must meet the conditions within one month of the issue of the Conditional Certificate.

## **Determination of Nonperformance**

The contractor has failed to take the required corrective actions stipulated in the Conditional Certificate. A determination of nonperformance may prevent a contractor from receiving an award of a contract.

## HOW TO COMPLETE THE EMPLOYMENT REPORT

## Contents

**General Information** 

Part I: Contractor/Subcontractor Information
Part II: Employment Policies and Practices

Part III: Contract Bid Information and Projected and Current Workforce Forms

Signature Page

## PART I: CONTRACTOR/SUBCONTRACTOR INFORMATION

Questions 7 – 11: Please provide the required contact information for your company. All contracts must have a designated Equal Employment Officer.

Question 12: If you are a subcontractor, you must state the name of the contractor for whom you are providing the construction services.

Question 13: Please provide the number of permanent employees in your company.

Question 14a-g: The Project Identification Number (PIN) and the Contract Registration ID Number (CT#) can be obtained from the City agency. Provide a description of the trade work you will perform on this project and the address where the work will be performed. Subcontractors can obtain this information from the contract they have with the prime contractor.

Questions 15 – 18: If your company has received a valid Certificate of Approval within the past 36 months, been audited by the United States Department of Labor, Office of Federal Contract Compliance Programs (OFCCP), or if your company has submitted an ER for a different contract for which you have not yet received a compliance certificate, then you only need to complete and submit the following:

· General Information section

- Part I Contractor/Subcontractor Information
- · Form B Projected Workforce
- Signature Page

If your company is currently waiting for an approval on another contract previously submitted, be certain to identify the date on which you submitted the completed Employment Report, the name of the City contracting agency with which the contract was made, and the name and telephone number of the person to whom the Employment Report was submitted.

If your company was issued a Conditional Certificate of Approval, all required corrective actions must have been taken or DLS will not issue a Continued Certificate.

Question 18:

If the company was audited by the OFCCP, also provide the following:

- Identify the reviewing OFCCP office by its name and address
- If an unconditional certificate of compliance was issued by the OFCCP, attach a copy of the certificate in lieu of completing Parts II and III;
- Include copies of all corrective actions and documentation of OFCCP's performance; and
- Provide a copy of all stated OFCCP findings.

Question 19:

Please provide a copy of any Collective Bargaining Agreement(s) which is negotiated through an employer trade association on behalf of your organization or any of its affiliates.

## PART II: EMPLOYMENT POLICIES AND PRACTICES

Remember to label all documents with the question number for which they are submitted.

Questions 20a – j: You must respond to the questions as to whether or not your firm has documents reflecting written policies, benefits and procedures. If so, then you must identify by name each document in which the policy(ies), procedure(s) and benefit(s) is located and submit copies of all of the document(s). If your firm follows unwritten practices or procedures, include an explanation of how they operate. Please submit the most current document(s), including all applicable amendments. Label each document and/or unwritten practice according to the question to which it corresponds (e.g. 20a, 20b, etc.)

Questions 21a – h: Inquires about the manner/methods by which you comply with the requirements of the Immigration Reform and Control Act of 1986 (IRCA).

Question 22: Inquires into where and how I-9 forms are maintained and stored.

Questions 23a – e: Inquires into whether or not there is a requirement that an applicant or employee be subjected to a medical examination at any given time. Copes of the medical information questionnaire and instructions must be submitted with the Employment Report.

Question 24: Indicate the existence and location of all statements of your firm's Equal Employment Opportunity policy and attach a copy of each statement.

Question 25: Submit any current Affirmative Action Plan(s) created pursuant to Executive Order 11246.

Question 26: If your firm or collective bargaining agreement has an internal grievance procedure, indicate this and submit a copy of the policy and procedure. If unwritten, explain its nature and operation. Explain how your firm's procedure addresses EEO complaints.

Question 27: If your employees have used the procedure in the last three (3) years, please submit an explanation in the format indicated below:

1. Number of 2. Nature of the complaint(s) 2. Nature of the complaint(s) 3. Position(s) of the complainant(s)	4. Was an investigation conducted? Y/N	5. Current status of the disposition
---	--	--------------------------------------

Page 3

Question 28:

Indicate whether in the past three (3) years complaints have been filed with a court of law or administrative agency, naming your company as a defendant (or respondent) in a complaint alleging violation of any anti-discrimination or affirmative action laws. If yes, develop and submit a log to show, for each administrative/and or judicial action filed, the following information:

was filed complaints disp	1. Name(s) of complainant(s)	2. Administrative agency or court in which action	Nature of the complaint(s)	4. Current status	5. If not pending, the complaint's disposition
---------------------------	------------------------------	---	----------------------------	-------------------	--

Question 29:

Identify each job for which a physical qualification exists. Identify and explain the physical qualification(s) for each stated job. Submit job descriptions for each job and the reasons for the qualifications.

Question 30:

Identify each job for which there exists any qualification related to age, race, color, national origin, sex, creed, disability, marital status, sexual orientation or citizenship status. Identify and explain the specific related qualification for each job stated. Submit job descriptions for each job and the reasons for the qualifications.

## PART III: CONTRACT BID INFORMATION AND PROJECTED AND CURRENT WORKFORCE FORMS

## FORM A: CONTRACT BID INFORMATION - USE OF SUBCONTRACTORS/TRADES

Your projections for the utilization of subcontractors on the proposed contract are to be provided in this section. A chart has been provided for the identification of subcontractors. Information is to be provided to the extent known at the time the ER is filed for review by DLS. If the subcontractor's name is unknown, then write "unknown". Under "ownership", enter the appropriate race/ethnic and gender code. If the contract is federally funded or assisted and the subcontractor is being utilized in accordance with applicable federal requirements with respect to Minority Business Enterprise or Woman Business Enterprise requirements, enter the appropriate code. This will also apply to state funded contracts with similar requirements for minority and female owned businesses.

## FORM B: PROJECTED WORKFORCE FOR WORK TO BE PERFORMED ON THIS PROJECT

For each trade to be engaged by your company for this project, enter the projected workforce for Males and Females by trade classification in the charts provided.

## FORM C: CURRENT WORKFORCE FOR WORK TO BE PERFORMED ON THIS PROJECT

For each trade *currently* engaged by your company for all work performed in NYC, enter the current workforce for Males and Females by trade classification in the charts provided.

## SIGNATURE PAGE

The signatory of this Employment Report and all other documents submitted to DLS must be an official authorized to enter into a binding legal agreement. The signature page must be completed in its entirety and notarized. Only original signatures will be accepted.


## The City of New York Department of Small Business Services Division of Labor Services Contract Compliance Unit 110 William Street, New York, New York 10038

Phone: (212) 513 - 6323

## Fax: (212) 618-8679 CONSTRUCTION EMPLOYMENT REPORT

## **GENERAL INFORMATION**

	Your contractual relationship in this contract is:	Prime contractor Subcontractor x
•	Are M/WBE goals attached to this project? Yes	No
	Please check one of the following if your firm would City of New York as a:	like information on how to certify with the
	Minority Owned Business EnterpriseWomen Owned Business EnterpriseDisadvantaged Business Enterprise	Locally Based Business Enterprise Emerging Business Enterprise
	If you are certified as an MBE, WBE, LBE, EBE or certified with?	DBE, what city/state agency are you No
	Please indicate if you would like assistance from SE contracting opportunities: Yes No	S in identifying certified M/WBEs for
	Is this project subject to a project labor agreement?	Yes No
	Are you a Union contractor? Yes No I with 131, 1913, 17515	f yes, please list which local(s) you affiliated
	Are you a Veteran owned company? Yes No	
<b>≥</b> T	Are you a Veteran owned company? Yes No	
ST.	Are you a Veteran owned company? Yes No I: CONTRACTOR/SUBCONTRACTOR INFORMAT  84-17422218	ION 1
₹T	Are you a Veteran owned company? Yes No  I: CONTRACTOR/SUBCONTRACTOR INFORMAT  84-1742218  Employer Identification Number or Federal Tax I.D.	john da difazioina
RT.	Are you a Veteran owned company? Yes No  I: CONTRACTOR/SUBCONTRACTOR INFORMAT  84-17422218  Employer Identification Number or Federal Tax I.D.  1: Fraio Infrastructure  Company Name	john da difazioine Email Address Vi Fazio Industries Ji
	Are you a Veteran owned company? Yes No  I: CONTRACTOR/SUBCONTRACTOR INFORMAT  84-17422218  Employer Identification Number or Federal Tax I.D.  1: Fraio Infrastructure  Company Name	john da difazioine Email Address Vi Fazio Industries Ji
	Are you a Veteran owned company? Yes No  I: CONTRACTOR/SUBCONTRACTOR INFORMAT  84-17422218  Employer Identification Number or Federal Tax I.D.  1: Fraio Infrastructure  Company Name  38 Kinsey Race St	john de difazioine Email Address Li Fazio Industries II Faten Iskad, M 10302
	Are you a Veteran owned company? Yes No  I: CONTRACTOR/SUBCONTRACTOR INFORMAT  84-17422218  Employer Identification Number or Federal Tax I.D.  1: Frzio Infrastructure  Company Name  38 Kinsey Pace State  Company Address and Zip Code	john da difazioine Email Address Vi Fazio Industries Ji
	Are you a Veteran owned company? Yes No  I: CONTRACTOR/SUBCONTRACTOR INFORMAT  84-1742218  Employer Identification Number or Federal Tax I.D.  1: Frzio Infrastructure  Company Name  38 Kinsey Pace Standard Company Address and Zip Code  John Diffazio	john de difazioine Email Address Alifazio Industries II Faten Iskad, MY 10303 718-720-6966
	Are you a Veteran owned company? Yes No  I: CONTRACTOR/SUBCONTRACTOR INFORMAT  84-1742218  Employer Identification Number or Federal Tax I.D.  1: Frzio Infrastructure  Company Name  38 Kinsey Pace Standard Company Address and Zip Code  John Diffazio	john dolfazioine Email Address Lifazio Industries IV mater Iskad, M 10302 78-720-6966 Telephone Number



	Number of employees in your company:
14.	Contract information:
	(a) Contract Information.  (b) S888888888888888888888888888888888888
	(c)
	(e) (f) Projected Commencement Date Projected Completion Date
	(g) Description and location of proposed contract:  Atlantic Are Brooklyon  heronotruction of Severs Materians Trak Water
	horonstruction of Severs, Waternian & Truk Water
15.	Has your firm been reviewed by the Division of Labor Services (DLS) within the past 36 months and issued a Certificate of Approval? Yes No
	If we attach a convert contificate
	If yes, attach a copy of certificate.
16.	Has DLS within the past month reviewed an Employment Report submission for your company and issued a Conditional Certificate of Approval? YesNo
16.	Has DLS within the past month reviewed an Employment Report submission for your company
N W	Has DLS within the past month reviewed an Employment Report submission for your company and issued a Conditional Certificate of Approval? Yes No
N W	Has DLS within the past month reviewed an Employment Report submission for your company and issued a Conditional Certificate of Approval? YesNo
N W CC	Has DLS within the past month reviewed an Employment Report submission for your company and issued a Conditional Certificate of Approval? Yes No If yes, attach a copy of certificate.  OTE: DLS WILL NOT ISSUE A CONTINUED CERTIFICATE OF APPROVAL IN CONNECTION ITH THIS CONTRACT UNLESS THE REQUIRED CORRECTIVE ACTIONS IN PRIOR ENDITIONAL CERTIFICATES OF APPROVAL HAVE BEEN TAKEN.  Has an Employment Report already been submitted for a different contract (not covered by this Employment Report) for which you have not yet received compliance certificate?  Yes No If yes,
N W CC	Has DLS within the past month reviewed an Employment Report submission for your company and issued a Conditional Certificate of Approval? YesNo  If yes, attach a copy of certificate.  OTE: DLS WILL NOT ISSUE A CONTINUED CERTIFICATE OF APPROVAL IN CONNECTION ITH THIS CONTRACT UNLESS THE REQUIRED CORRECTIVE ACTIONS IN PRIOR ENDITIONAL CERTIFICATES OF APPROVAL HAVE BEEN TAKEN.  Has an Employment Report already been submitted for a different contract (not covered by this Employment Report) for which you have not yet received compliance certificate? Yes No If yes,  Date submitted:  Agency to which submitted:
N W CC	Has DLS within the past month reviewed an Employment Report submission for your company and issued a Conditional Certificate of Approval? Yes No If yes, attach a copy of certificate.  OTE: DLS WILL NOT ISSUE A CONTINUED CERTIFICATE OF APPROVAL IN CONNECTION ITH THIS CONTRACT UNLESS THE REQUIRED CORRECTIVE ACTIONS IN PRIOR EMPLOYMENT CERTIFICATES OF APPROVAL HAVE BEEN TAKEN.  Has an Employment Report already been submitted for a different contract (not covered by this Employment Report) for which you have not yet received compliance certificate? Yes No If yes,  Date submitted:  Agency to which submitted:  Name of Agency Person:
N W CC	Has DLS within the past month reviewed an Employment Report submission for your company and issued a Conditional Certificate of Approval? YesNo  If yes, attach a copy of certificate.  OTE: DLS WILL NOT ISSUE A CONTINUED CERTIFICATE OF APPROVAL IN CONNECTION ITH THIS CONTRACT UNLESS THE REQUIRED CORRECTIVE ACTIONS IN PRIOR ENDITIONAL CERTIFICATES OF APPROVAL HAVE BEEN TAKEN.  Has an Employment Report already been submitted for a different contract (not covered by this Employment Report) for which you have not yet received compliance certificate? Yes No If yes,  Date submitted:  Agency to which submitted:
N W CC	Has DLS within the past month reviewed an Employment Report submission for your company and issued a Conditional Certificate of Approval? Yes No If yes, attach a copy of certificate.  DIE: DLS WILL NOT ISSUE A CONTINUED CERTIFICATE OF APPROVAL IN CONNECTION ITH THIS CONTRACT UNLESS THE REQUIRED CORRECTIVE ACTIONS IN PRIOR EMPLOYMENT CERTIFICATES OF APPROVAL HAVE BEEN TAKEN.  Has an Employment Report already been submitted for a different contract (not covered by this Employment Report) for which you have not yet received compliance certificate? Yes No If yes,  Date submitted: Agency to which submitted: Name of Agency Person: Contract No:

Page 2
Revised 8/13
FOR OFFICIAL USE ONLY: File No.\_\_\_\_\_\_

•

	(a) Na 	ame and address of OFCCP office.
		as a Certificate of Equal Employment Compliance issued within the past 36 months?  No
	lfy	res, attach a copy of such certificate.
	(c) W	ere any corrective actions required or agreed to? Yes No
	lf y	res, attach a copy of such requirements or agreements.
	(d) We	ere any deficiencies found? Yes No
	lfy	es, attach a copy of such findings.
19.	is resp	company or its affiliates a member or members of an employers' trade association which onsible for negotiating collective bargaining agreements (CBA) which affect construction ing? Yes No
	If yes,	attach a list of such associations and all applicable CBA's.
PAR	T (I: DOC	CUMENTS REQUIRED
20.	brochu	following policies or practices, attach the relevant documents (e.g., printed booklets, res, manuals, memoranda, etc.). If the policy(les) are unwritten, attach a full explanation practices. See instructions.
	(a)	Health benefit coverage/description(s) for all management, nonunion and union employees (whether company or union administered)
	<u> </u>	Disability, life, other insurance coverage/description
	(c)	Employee Policy/Handbook
	(d)	Personnel Policy/Manual
	<u>/</u> (e)	Supervisor's Policy/Manual
	<u></u>	Pension plan or 401k coverage/description for all management, nonunion and union employees, whether company or union administered
	(g)	Collective bargaining agreement(s).
	(h)	Employment Application(s)
	<b>(i)</b>	Employee evaluation policy/form(s).
	<b>Z</b> 0)	Does your firm have medical and/or non-medical (i.e. education, military, personal, pregnancy, child care) leave policy?

•

	21.	To comply with the Immigration Reform and Control Act of 1986 when <u>and of whom</u> does your firm require the completion of an I-9 Form?
		(a) Prior to job offer (b) After a conditional job offer (c) After a job offer (d) Within the first three days on the job (e) To some applicants (f) To all applicants (g) To some employees (h) To all employees  YesNo YesNo YesNo YesNo YesNo YesNo
	22.	Explain where and how completed I-9 Forms, with their supportive documentation, are maintained and made accessible.  All I-9 Forms are maintained by the lay of the l
	23.	Does your firm or any of its collective bargaining agreements require job applicants to take a medical examination? Yes No_>=
		If yes, is the medical examination given:
) x		(a) Prior to a job offer Yes No  (b) After a conditional job offer Yes No  (c) After a job offer Yes No  (d) To all applicants Yes No  (e) Only to some applicants Yes No  If yes, list for which applicants below and attach copies of all medical examination or
		questionnaire forms and instructions utilized for these examinations.
	24.	Do you have a written equal employment opportunity (EEO) policy? YesNo  if yes, list the document(s) and page number(s) where these written policies are located.
·	25.	Does the company have a current affirmative action plan(s) (AAP)  Minorities and Women  Individuals with handicaps  Other. Please specify
	26.	Does your firm or collective bargaining agreement(s) have an internal grievance procedure with respect to EEO complaints? Yes No
		If yes, please attach a copy of this policy.
		If no, attach a report detailing your firm's unwritten procedure for handling EEO complaints.

27.	Has any employee, within the past three years, filed a complaint pursuant to an internal grievance procedure or with any official of your firm with respect to equal employment opportunity? Yes No
	If yes, attach an internal complaint log. See instructions.
28.	Has your firm, within the past three years, been named as a defendant (or respondent) in any administrative or judicial action where the complainant (plaintiff) alleged violation of any anti-discrimination or affirmative action laws? Yes No
	If yes, attach a log. See instructions.
29.	Are there any jobs for which there are physical qualifications? Yes No
	If yes, list the job(s), submit a job description and state the reason(s) for the qualification(s).
30.	Are there any jobs for which there are age, race, color, national origin, sex, creed, disability, marital status, sexual orientation, or citizenship qualifications? Yes No
	If yes, list the job(s), submit a job description and state the reason(s) for the qualification(s).

SIGNATURE PAGE I, (print name of authorized official signing) \( \square\) o hereby certify that the information submitted herewith is true and complete to the best of my knowledge and belief and submitted with the understanding that compliance with New York City's equal employment requirements, as contained in Chapter 56 of the City Charter, Executive Order No. 50 (1980). as amended, and the implementing Rules and Regulations, is a contractual obligation. I also agree on behalf of the company to submit a certified copy of payroll records to the Division of Labor Services on a monthly basis. Contractor's Name Name of person who prepared this Employment Report -42iz Name of official authorized to sign on behalf of the contractor Telephone Number Signature of authorized official If contractors are found to be underutilizing minorities and females in any given trade based on Chapter 56 Section 3H, the Division of Labor Services reserves the right to request the contractor's workforce data and to implement an employment program. Contractors who fail to comply with the above mentioned requirements or are found to be in noncompliance may be subject to the withholding of final payment. Willful or fraudulent falsifications of any data or information submitted herewith may result in the termination of the contract between the City and the bidder or contractor and in disapproval of future contracts for a period of up to five years. Further, such falsification may result in civil and/and or criminal prosecution. To the extent permitted by law and consistent with the proper discharge of DLS' responsibilities under Charter Chapter 56 of the City Charter and Executive Order No. 50 (1980) and the implementing Rules and Regulations, all information provided by a contractor to DLS shall be confidential. Only original signatures accepted. Sworn to before me this Authorized Signature Date

Page 6
Revised 8/13
FOR OFFICIAL USE ONLY: File No.

CESAR PIEDRAHITA
MORARY PUBLIC, STATE OF NEW YORK
Registration No. 01P16151715
Qualified in Richmond County
by Commission Expires \_\_\_\_\_\_ 'S ' U ' U '

## FORM A. CONTRACT BID INFORMATION: USE OF SUBCONTRACTORS/TRADES

- Do you plan to subcontractor work on this contract? Yes\_\_\_\_ No\_\_\_\_
- Ņ If yes, complete the chart below.

NOTE: All proposed subcontractors with a subcontract in excess of \$750,000 must complete an Employment Report for review and approval before the contract may be awarded and work commences.

\*If subcontractor is presently unknown, please enter the trade (craft name).

O	
₹	
≤	
z	
m	
7	
ິດ	
Ĩ	
=	
T	
0	
ヾ	
$\underline{}$	
О	
m	

W: White

Black

H: Hispanic

A: Asian
N: Native American
F: Female

FOR OFFICIAL USE ONLY: File No. Revised 8/13

### FORM B: PROJECTED WORKFORCE

_	
70	
⇆	
_	
U	
m	
•••	
റ	
÷	
Ь.	
<u>بر</u>	
ທ	
ഗ	
<u></u>	
Π	
$\overline{}$	
( )	
➣	
_	
0	
¥	
_	
$\overline{}$	
∵.	
0	
<b>~</b>	
$\underline{\mathbf{v}}$	
(A)	

- (J) Journeylevel Workers (A: (H) Helper (TOT) Total by Column
  - (A) Apprentice (TRN) Trainee

For each trade to be engaged by your company for this project, enter the projected workforce for Males and Females by trade classification on the charts below.

Trade:  73  Union Affiliation, if applicable  (2, 6, 6, 6, 6, 7, 10):  Total (Col. #1-10):  Total Minority, Male & Female (Col. #2,3,4,5,7,8,9, & 10):	> т с	(1) White White	Hisp.	MALES Hisp. (3)	Asian (4)	(5) Native Amer.		(6) Hisp.	(7) Hisp.	FEMALES (8) Hisp.	Asian	(10) Native Amer.
Total Minority, Male & Female (Col. #2,3,4,5,7,8,9, & 10):	> <u>=</u>											
Total Female (Col. #6 – 10):	TRN						J	ļ				
	101	7	_	4	:							
What are the recruitment sources for you projected hires (i.e., unions, government employment of the control of	es for you	u projecte	d hires (i.	e., unions	, governn	ent emplo	ymeni	office, job	tap cente	er, commu	ffice, job tap center, community outreach)?	a <u>c</u>
Page 9				-								
rage 9  Revised 8/13  FOR OFFICIAL USE ONLY: File No.								ı				

ŧ

## FORM B: PROJECTED WORKFORCE

		(Col. #6 – 10):	Total Famale	Total Minority, Male & Female	Total (Col_#1-10):	Trade:  (4 & ()  Union Affiliation, if applicable
	101	TRN	>	I	ر	
	D				10	(1) White Non
					-	(2) Black Non
•						MALES (3) Hisp.
						(4) Asian
						(5) Native
	ita					<b>.</b>
						(6) White Non
		,	·	, ,		(6) (7) White Black Non Non Hisp. Hisp.
						FEMALES (8)
						Asian
						(10) Native

What are the recruitment sources for you projected hires (i.e., unions, government employment office, job tap center, community outreach)? アンシン・

Page 10
Revised 8/13
FOR OFFICIAL USE ONLY: File No.

### FORM C: CURRENT WORKFORCE


Trade:  (1) (2) (3) (4) (5) (8) (7) (8) (9) (1)  White Black Non Native Hisp. Hisp. Hisp. Hisp. Hisp. Asian Amer.  Total Minority, Male & Female (Col. #2.3.4.5.7.8.9, & 10):  A  Total Female (Col. #6 – 10):  TOT  What are the recruitment sources for you projected hites (i.e., unions, government employment office, job tap center, community outreach)?	(J) Journeylevel Workers (H) Helper (TOT) Total by Column	(A) Apprentice (TRN) Trainee				all work performed in New York City, enter the current workforce for Males and Females by trade classification on the charts below.	Females by	York City trade clas	enter the sification	_ O :
White Black Non Non Hisp. Hisp. Asian Amer.  J H A TRN TOT Sources for you projected hires (i.e., unions, government employr	Trade:			MALES				2	MALES	
H TRN Tot  Tot  urces for you projected hires (i.e., unions, government employr	Union Affiliation, if applicable	(1) White Non	Black Non	Hisp. (3)	Asian (4)	(5) Native	Non (6)	(7) Black Non	Hisp (8)	
H TRN TOT  Tor you projected hires (i.e., unions, government employs	in des des manifestrations des des des manifestrations de seudantificação de seudantificação de seudantificação	Hisp.	Has	Hisp.	Asian	Amer.		Hisp.	Hisp.	
TRN Tor Tor Jources for you projected hires (i.e., unions, government employs	Total (Col. #1-10):									1
TRN TOT  Tor  purces for you projected hires (i.e., unions, government employs	Total Minority, Male & Female	<b>I</b>								
TOT  TOT  TOT  In a source of the recruitment sources for you projected hires (i.e., unions, government employs)	(Col. #2,3,4,5,7,8,9, & 10):	>								
What are the recruitment sources for you projected hires (i.e., unions, government employment office, job tap center, con	(Col. #6 - 10);	TRN								
What are the recruitment sources for you projected hires (i.e., unions, government employment office, job tap center, com		TOT								
What are the recruitment sources for you projected hires (i.e., unions, government employment office, job tap center, con										
	What are the recruitment source	s for you project	ted hires (	i.e., unions	s, governn	ıent employm	ent office, j	b tap cent	er, com	Ę
										- 1

### FORM C: CURRENT WORKFORCE

		(Col. #6 – 10):	Total Famale	Total Minority, Male & Female	Total (Col. #1-10):	Union Affiliation, if applicable	Trade:
	101	TRN	>	I	د		
						White Hisp.	
	and depend of 1					Black Non Hisp	·
						Hisp. (3)	MALES
						(4) Asian	
						(5) Native Amer.	
•							
						White Non	
						Black Non	A
						H (8)	FEMALES
						(9) Asian	
		2 44 7				(10) Native Amer.	
	النفتين	السائم المنتد				•	

What are the recruitment sources for you projected hires (i.e., unions, government employment office, job tap center, community outreach)?

Page 12
Revised 8/13
FOR OFFICIAL USE ONLY: File No.\_\_\_





careers businesses neighborhoods

regg Bishop Commissioner



#219CY249

June 19, 2019

Mr. Joseph LoBrutto Business Manager DiFazio Infrastructures/DiFazio Industries, JV 38 Kinsey Place, Suite #4 Staten Island, NY 10303

RE: Department of Design and Construction Contract; #BED-778A; Pin #8502014WM0004C; Installation of Trunk & Distribution Water Mains, Combined Sewer Replacement & Appurtenances in Atlantic Avenue; Borough of Brooklyn; Contract Value: \$8,888,888.88; Certificate of Approval.

Dear Mr. LoBrutto:

The Department of Small Business Services/Division of Labor Services (DLS) has concluded that DiFazio Infrastructures/DiFazio Industries, JV has met the equal employment opportunity requirements of the City of New York, as stated in Executive Order No. 50 (1980) as amended (E.O. 50), its implementing Rules (Rules), and Chapter 56 of the City Charter (Chapter 56). Consequently, DLS has notified the Department of Design and Construction of this determination.

Contingent upon DiFazio Infrastructures/DiFazio Industries, JV's ongoing compliance with E.O. 50 and Chapter 56, this approval shall be effective for the three (3) year period commencing on June 19, 2019 and terminating on June 18, 2022. The determination for a three year approval only exempts contractors from completing the policy and procedure section of the Employment Report on future contracts within this three year period. However, a Construction Employment Report must be submitted for each new project. In addition, DiFazio Infrastructures/DiFazio Industries, JV, must regularly submit to DLS the Monthly Workforce Utilization Table and Monthly Payroll Records as explained during the pre-award conference on June 13, 2019.

,

### **PAGE TWO**

It is important that DiFazio Infrastructures/DiFazio Industries, JV, as a New York City contractor, provide equal employment opportunity for all employees and applicants for employment.

Please direct all correspondence to Ms. Kim Muldrow-Maxwell, Director. Should you have any questions regarding this letter, you may call Ms. Muldrow-Maxwell at (212) 513-6433 or by email <a href="mailto:kmuldrow@sbs.nyc.gov">kmuldrow@sbs.nyc.gov</a>.

Very truly yours,

Helen Wilson

Assistant Commissioner
Division of Labor Services

c: Chinwee Summors Kim Muldrow-Maxwell FILE

### The City of New York Department of Small Business Services **Division of Labor Services Contract Compliance Unit** 110 William Street, New York, New York 10038 Phone: (212) 513 – 6323

### Fax: (212) 618-8879 CONSTRUCTION EMPLOYMENT REPORT

### **GENERAL INFORMATION**

	Your contractual relationship in this contract is:	Prime contractor	Subcontractor_x_
∄.	Are M/WBE goals attached to this project? Yes	No	
	Please check one of the following if your firm would City of New York as a:	like information on ho	ow to certify with the
	Minority Owned Business EnterpriseWomen Owned Business EnterpriseDisadvantaged Business Enterprise		l Business Enterprise siness Enterprise
ì.	If you are certified as an MBE, WBE, LBE, EBE or certified with?	<b>DBE</b> , what city/state Are you DBE certifie	agency are you d? Yes No
	Please indicate if you would like assistance from SB contracting opportunities: Yes No	S in identifying certific	ed M/WBEs for
	Is this project subject to a project labor agreement?	Yes No	
	Are you a Union contractor? Yes No I with	f yes, please list whic	h local(s) you affiliated
	Are you a Veteran owned company? Yes No		
\RT	Are you a Veteran owned company? Yes No I: CONTRACTOR/SUBCONTRACTOR INFORMAT		
\RT	I: CONTRACTOR/SUBCONTRACTOR INFORMAT		
\RT	· · · · · · · · · · · · · · · · · · ·		Email Address
<b>IRT</b>	I: CONTRACTOR/SUBCONTRACTOR INFORMAT  Employer Identification Number or Federal Tax I.D.		Email Address
\RT	I: CONTRACTOR/SUBCONTRACTOR INFORMAT		Email Address
<b>ART</b>	I: CONTRACTOR/SUBCONTRACTOR INFORMAT  Employer Identification Number or Federal Tax I.D.  Company Name		Email Address
	I: CONTRACTOR/SUBCONTRACTOR INFORMAT  Employer Identification Number or Federal Tax I.D.		Email Address
ART	I: CONTRACTOR/SUBCONTRACTOR INFORMAT  Employer Identification Number or Federal Tax I.D.  Company Name		
	I: CONTRACTOR/SUBCONTRACTOR INFORMAT  Employer Identification Number or Federal Tax I.D.  Company Name  Company Address and Zip Code  Chief Operating Officer	ION	
	I: CONTRACTOR/SUBCONTRACTOR INFORMAT  Employer Identification Number or Federal Tax I.D.  Company Name  Company Address and Zip Code	ION	mber

13.	Number of employees in your company:	
14.	Contract information:	
	(a) Contracting Agency (City Agency)	(b) Contract Amount
	(c) Procurement Identification Number (PIN)	(d) Contract Registration Number (CT#)
	(e) Projected Commencement Date	(f) Projected Completion Date
	(g) Description and location of proposed contract	<b>:</b>
15.	Has your firm been reviewed by the Division of La and issued a Certificate of Approval? Yes No	abor Services (DLS) within the past 36 months
	If yes, attach a copy of certificate.	
16.	Has DLS within the past month reviewed an Empand issued a Conditional Certificate of Approval?	loyment Report submission for your company Yes No
	If yes, attach a copy of certificate.	
l w	OTE: DLS WILL NOT ISSUE A CONTINUED CER ITH THIS CONTRACT UNLESS THE REQUIRED ON ONDITIONAL CERTIFICATES OF APPROVAL HA	CORRECTIVE ACTIONS IN PRIOR
17.	Has an Employment Report already been submit Employment Report) for which you have not yet r	ted for a different contract (not covered by this received compliance certificate?
	Date submitted: Agency to which submitted: Name of Agency Person: Contract No: Telephone:	
18.	Has your company in the past 36 months been a Labor, Office of Federal Contract Compliance Pro	udited by the United States Department of ograms (OFCCP)? Yes No
	If yes,	

	(a) Nai	me and address of OFCCP office.
		s a Certificate of Equal Employment Compliance issued within the past 36 months?  No No
	If ye	es, attach a copy of such certificate.
	(c) We	re any corrective actions required or agreed to? Yes No
	If ye	es, attach a copy of such requirements or agreements.
	(d) We	re any deficiencies found? Yes No
	If ye	es, attach a copy of such findings.
19.	is respo	company or its affiliates a member or members of an employers' trade association which onsible for negotiating collective bargaining agreements (CBA) which affect construction ng? Yes No
	If yes, a	attach a list of such associations and all applicable CBA's.
PART	II: DOC	UMENTS REQUIRED
20.	brochur	following policies or practices, attach the relevant documents (e.g., printed booklets, es, manuals, memoranda, etc.). If the policy(ies) are unwritten, attach a full explanation ractices. See instructions.
	(a)	Health benefit coverage/description(s) for all management, nonunion and union employees (whether company or union administered)
	(b)	Disability, life, other insurance coverage/description
	(c)	Employee Policy/Handbook
	(d)	Personnel Policy/Manual
	(e)	Supervisor's Policy/Manual
-	(f)	Pension plan or 401k coverage/description for all management, nonunion and union employees, whether company or union administered
	(g)	Collective bargaining agreement(s).
	(h)	Employment Application(s)
	(i)	Employee evaluation policy/form(s).
	(j)	Does your firm have medical and/or non-medical (i.e. education, military, personal, pregnancy, child care) leave policy?

a) Prior to job offer	Y	'es	No		
b) After a conditional job offer			No		
c) After a job offer			No		
d) Within the first three days on the			No		
e) To some applicants	,		No		
f) To all applicants			 No		
(g) To some employees	Y	'es	No		
h) To all employees	·Y	'es	No		
Explain where and how completed I-maintained and made accessible.	9 Forms, witl	h their s	upportive do	ocumentation	, are
Does your firm or any of its collective medical examination? Yes No_		agreem	ents require	job applicant	s to take
I yes, is the medical examination giv	CII.				
(a) Prior to a job offer	Yes No				
(b) After a conditional job offer	Yes No			•	
(c) After a job offer		<u> </u>			
(d) To all applicants	Yes No				
(e) Only to some applicants	Yes No	<del></del> .			
If yes, list for which applicants below questionnaire forms and instructions  Do you have a written equal employr	utilized for the	hese ex inity (EE	aminations.  (O) policy?	Yes No_	
If yes, list the document(s) and page	number(s) v	where th	ese written	policies are lo	ocated.
	firmative act	ion plan	(s) (AAP)		
Does the company have a current atMinorities and WomenIndividuals with handicapsOther. Please specify	•				
Minorities and WomenIndividuals with handicaps	ng agreemer				orocedu

27.	Has any employee, within the past three years, filed a complaint pursuant to an internal grievance procedure or with any official of your firm with respect to equal employment opportunity? Yes No
	If yes, attach an internal complaint log. See instructions.
28.	Has your firm, within the past three years, been named as a defendant (or respondent) in any administrative or judicial action where the complainant (plaintiff) alleged violation of any anti-discrimination or affirmative action laws? Yes No
	If yes, attach a log. See instructions.
29.	Are there any jobs for which there are physical qualifications? Yes No
	If yes, list the job(s), submit a job description and state the reason(s) for the qualification(s).
30.	Are there any jobs for which there are age, race, color, national origin, sex, creed, disability, marital status, sexual orientation, or citizenship qualifications? Yes No
	If yes, list the job(s), submit a job description and state the reason(s) for the qualification(s).

### SIGNATURE PAGE

submitted with the understanding requirements, as contained in Commended, and the implementing	vith is true and complete to the g that compliance with New Yo hapter 56 of the City Charter, I g Rules and Regulations, is a co	hereby certify that best of my knowledge and belief and ork City's equal employment Executive Order No. 50 (1980), as ontractual obligation. I also agree on ords to the Division of Labor Services on			
Contractor's Name	· .				
Name of person who prepared to	his Employment Report	Title			
Name of official authorized to si	gn on behalf of the contractor	Title			
Telephone Number	<u>.</u>				
Signature of authorized official		Date			
If contractors are found to be up 56 Section 3H, the Division of L data and to implement an employee.	abor Services reserves the rig	ales in any given trade based on Chapter ht to request the contractor's workforce			
Contractors who fail to comply with the above mentioned requirements or are found to be in noncompliance may be subject to the withholding of final payment.					
termination of the contract betw	een the City and the bidder or	bmitted herewith may result in the contractor and in disapproval of future ation may result in civil and/and or			
To the extent permitted by law charter Chapter 56 of the City of and Regulations, all information	Charter and Executive Order N	discharge of DLS' responsibilities under o. 50 (1980) and the implementing Rules LS shall be confidential.			
	Only original signatures a	ccepted.			
Sworn to before me this	day of 20 _				
Notary Public	Authorized Signature	Date			

Page 6 Revised 8/13 FOR OFFICIAL USE ONLY: File No.

# CONTRACT BID INFORMATION: USE OF SUBCONTRACTORS/TRADES ORM A.

	ž
	Yes
-	contract?
	c on this c
	work c
	itractor
	subcon
	an to
	o you plan
	00

If yes, complete the chart below.

NOTE: All proposed subcontractors with a subcontract in excess of \$750,000 must complete an Employment Report for review and approval before the contract may be awarded and work commences.

PROJECTED DOLLAR VALUE OF SUBCONTRACT			
TRADE PROJECTED FOR USE BY SUBCONTRACTOR			
WORK TO BE PERFORMED BY SUBCONTRACTOR			
OWNERSHIP (ENTER APPROPRIATE CODE LETTERS BELOW)			
SUBCONTRACTOR'S NAME*			

\*If subcontractor is presently unknown, please enter the trade (craft name).

WINERSHIP CODES

W: White Black

H: Hispanic

A: Asian

N: Native American F: Female

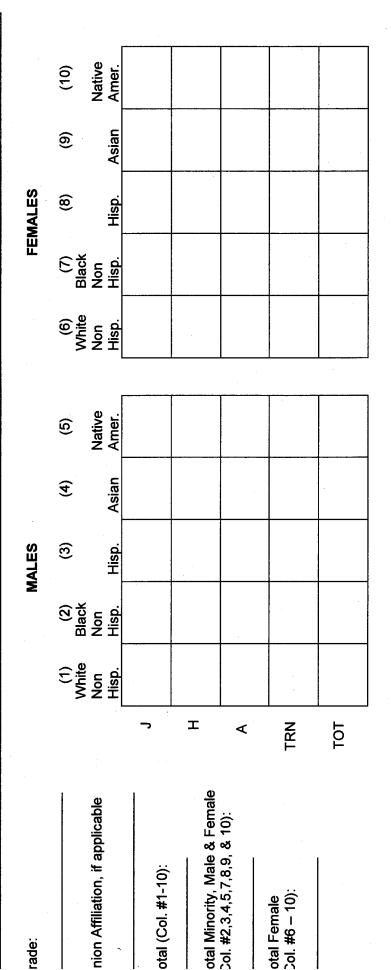
### ORM B: PROJECTED WORKFORCE

RADE CLASSIFICATION CODES

(J) Journeylevel Workers (H) Helper (TOT) Total by Column

(A) Apprentice (TRN) Trainee

For each trade to be engaged by your company for Males and Females by trade classification on this project, enter the projected workforce for the charts below.



What are the recruitment sources for you projected hires (i.e., unions, government employment office, job tap center, community outreach)?

Y: File No. sge 9

OR OFFICIAL USF evised 8/13

ORM B: PROJECTED WORKFORCE

rade:			2	MALES				FEMALES		
Jnion Affiliation, if applicable		(1) White Non	(2) Black Non	(3)	<b>4</b>	(5) Native	(6) White	(7) (8) Black Non	(6)	(10) Native
		Hisp.	Hisp.	Hisp.	Asian	Amer.	Hisp	Hisp.	Asian	Amer.
otal (Col. #1-10):	7									
otal Minority Mala & Fomolo	I	ŕ							i	
Col. #2,3,4,5,7,8,9, & 10):	4									
	(									:
otal Female Col. #6 – 10):	T R N									
	TOT									

What are the recruitment sources for you projected hires (i.e., unions, government employment office, job tap center, community outreach)?

age 10 evised 8/13 OR OFFICIAL USE ONLY: File No\_

### ORM C: CURRENT WORKFORCE

### RADE CLASSIFICATION CODES

(J) Journeylevel Workers (H) Helper (TOT) Total by Column

(A) Apprentice (TRN) Trainee

For each trade currently engaged by your company for all work performed in New York City, enter the current workforce for Males and Females by trade classification on the charts below.

rade:			2	MALES		•		<b>E</b>	FEMALES		
		(1) White	(2) Black	(3)	<b>4</b>	(5) Native	(6) White	(7) Black	(8)	(6)	(10) Native
		Hisp.	Hisp.	Hisp.	Asian	Amer.	Hisp.	- ⊢	Hisp.	Asian	Amer.
otal (Col. #1-10):	7										
	=										
otal Minority, Male & Female	<b>E</b>							·			
Col. #2,3,4,5,7,8,9, & 10):	∢ ′										
otal Female	į į										
Jol. #6 – 10):	<u>Z</u>	•.			-					·	
	TOT										

What are the recruitment sources for you projected hires (i.e., unions, government employment office, job tap center, community outreach)?

LY: File No. age 11

OR OFFICIAL US evised 8/13

FORM C: CURRENT WORKFORCE

Col. #6 – 10):   TRN   Total Female   TRN   Total Female   Col. #6 – 10):   Total Female   TRN   Total Female   Col. #6 – 10):   Total Female   Total Female   Col. #6 – 10):   Total Female   Total Female   Col. #6 – 10):   Total Female   Total	Frade:			2	MALES						FEMALES		
Hisp. Hisp. Asian Amer.   Hisp. Hisp. Asian Amer.   Hisp. Hisp. Asian   Hisp. Asian	Jnion Affiliation, if applicable		(1) White Non	(2) Black Non	<b>(9)</b>	<b>3</b>	(5) Native		(6) White	(7) Black Non	(8)	6)	(10) Native
0): ————————————————————————————————————			Hisp.	Hisp.	Hisp.	Asian	Amer.		-lisp	Hisp.	Hisp.	Asian	Amer.
—— Aale & Female ,8,9, & 10): —— TR —— TC	otal (Col. #1-10):	, ·											
,8,9, & 10): 	Ortal Minority Male & Comple	I					·	ν.					
	Col. #2,3,4,5,7,8,9, & 10):	∢											
·	otal Famala												
TOT	Col. #6 – 10):	TRN											
		TOT							-				

, community outreach)?		
, job tap center		
ployment office		
government em		•
(i.e., unions, o		
u projected hires		
What are the recruitment sources for you projected h		
e the recruitmer		
What ar		

Page 12
Revised 8/13
OR OFFICIAL USE ONLY: File No.\_\_

(NO TEXT ON THIS PAGE)

### The City of New York Department of Small Business Services **Division of Labor Services Contract Compliance Unit** 110 William Street, New York, New York 10038

Phone: (212) 513 - 6323 Fax: (212) 618-8879

Date	File Number
	0,000 SUBCONTRACT CERTIFICATE 7, STATE AND ICIP ONLY)
Are you currently certified as one of the following	g? Please check yes or no:
MBE YesNo WBE Yes	_No LBE YesNo
DBE YesNo EBE Yes	_ No
If you are certified as an MBE, WBE, LBE, EBE	or DBE, what city/state agency are you certified with?
Please check one of the following if your firm wo	uld like information on how to certify with the City of New York as a:
Minority Owned Business Enterprise	Locally based Business Enterprise
Women Owned Business Enterprise	Emerging Business Enterprise
Disadvantaged Business Enterprise	
Company Name	Employer Identification Number or Federal Tax I.D
Company Address and Zip Code	
Contact Person (First Name, Last Name)	Telephone Number
Fax Number	E-mail Address
Description and location of proposed subcontract	
Are you a Union contractor? Yes No	If yes, please list which local(s) you affiliated with
Are you a Veteran owned company? Yes	No
Procurement Identification Number (PIN) (City contracts only)	Contract Registration Number (CT#) (City contracts only)

Revised 8/13

FOR OFFICIAL USE ONLY: File No.

Block and Lot Number (ICIP projects only)	Contract Amount
above named owner or City agency is	hereby certify that I htractor to certify that said subcontractor's proposed contract with the less than \$750,000. This affirmation is made in accordance with NYC to .50 (1980) and the implementing Rules.
contract between the City and the bidd	data or information submitted herewith may result in the termination of the contractor and in disapproval of future contracts for a period of up to a result in civil and/and or criminal prosecution.
	· · · · · · · · · · · · · · · · · · ·
Signature of authorized official	Date
	Only original signatures accepted. lay of20

### CITY OF NEW YORK DEPARTMENT OF DESIGN AND CONSTRUCTION DIVISION OF INFRASTRUCTURE

### ADDENDA CONTROL SHEET

BID OPENING DATE: May 3, 2019

PROJECT NO.:

**BED778A** 

**DESCRIPTION:** 

**INSTALLATION OF TRUNK AND DISTRIBUTION WATER** 

MAINS, COMBINED SEWER REPLACEMENT AND

**APPURTENANCES IN ATLANTIC AVENUE** 

**BETWEEN CARLTON AVENUE AND S. PORTLAND AVENUE** 

IN THE BOROUGH OF BROOKLYN.

	Addendum			Addendum Cont	ains:	
No.	Date	Revised Bid Date/Time	Revised Bid Schedule	Questions & Responses	Additional Ammendments	Drawings (number)
1	04/23/2019			×		□ (O)
						□ (o)
						□ (o)
						□ (0)
						□ (0)
***********						□ (0)
						□ (0)
						□ (0)
						□ (o)
						(0)
						□ (0)

The Table above is a guide. Refer to the referenced Addendum for specific information.

### ATTACH TO CONTRACT DOCUMENTS THE CITY OF NEW YORK DEPARTMENT OF DESIGN AND CONSTRUCTION INFRASTRUCTURE DIVISION BUREAU OF DESIGN

PROJECT ID: BED778A
INSTALLATION OF TRUNK AND DISTRIBUTION WATER MAINS, COMBINED SEWER
REPLACEMENT AND APPURTENANCES IN ATLANTIC AVENUE
BETWEEN CARLTON AVENUE AND S. PORTLAND AVENUE

Together With All Work Incidental Thereto
BOROUGH OF BROOKLYN
CITY OF NEW YORK
ADDENDUM NO. 1

**DATED: April 23, 2019** 

### THIS ADDENDUM IS HEREBY MADE A PART OF THE CONTRACT DOCUMENTS

- <u>Refer</u> to the BID BOOKLET, VOLUME 3 OF 3, SW Pages, Page SW-10; <u>Delete</u> Page SW-10 in its entirety; <u>Substitute</u> the attached revised Page SW-10R.
- 2. For additional information, see the attached TWO (2) pages of "Questions Submitted by Bidders and DDC's Responses".

### **END OF ADDENDUM NO. 1**

By signing in the space provided below, the bidder acknowledges receipt of this Addendum consisting of ONE (1) page and THREE (3) pages of Attachments.

THIS ADDENDUM MUST BE SIGNED BY ALL BIDDERS AND ATTACHED TO THEIR BID

George Franz, P.E.

DiFazio In frastructure / DiFazio Industria d.V

Name of Bidder

Ву:\_\_\_\_\_

**PROJECT ID.: BED778A** 

### (6) <u>Refer</u> to Subsection 71.41.4 - Specific Pavement Restoration Provisions, Page VII-67: <u>Add</u> the following to Subsection 71.41.4:

### (1) In Streets Requiring Overlay:

In Carlton Avenue from approximately 20 feet North of the North building line of Atlantic Avenue to the North building line of Atlantic Avenue; The North side of Atlantic Avenue from approximately 95 feet east of the East building line of Carlton Avenue to the East building line of Carlton Avenue; The North side of Atlantic Avenue from the West building line of Carlton Avenue to approximately 45 feet West of Cumberland Street; In Cumberland Street from the North building line of Atlantic Avenue to approximately 20 feet South of the North building line of Atlantic Avenue.

- (a) The permanent restoration over the **trench width and cutbacks only** shall consist of top course of a minimum of one and one half (1 1/2) inches of binder mixture on a base course of a minimum of nine (9) inches of high early strength concrete, to match the existing pavement as directed by the Engineer.
- (b) Finally, an overlay of two (2) inches of asphaltic concrete wearing course shall be installed over the entire width of the roadway from **curb** to **curb** or **edge** to **edge** of existing roadway.
- (2) In Streets Requiring Full Curb to Curb or Curb to Median Reconstruction:

In the intersection of Carlton Avenue and Atlantic Avenue defined by area between the North building line and the South building line of Atlantic Avenue, and the East building line and West building line of Carlton Avenue; The South side of Atlantic Avenue from the West building line of Carlton Avenue to approximately 140 feet East of the East building line of 6th Avenue. (Approximately 600 linear feet).

- (a) The permanent restoration over the curb to median curb or curb to curb shall consist of a top course of one and one half (1 1/2) inches of Binder mixture on a base course of a minimum of nine (9) inches of extra high early strength concrete to match the existing pavement as directed by the Engineer.
- (b) Finally, an overlay of one and one half (1 1/2) inches of asphaltic concrete wearing course shall be installed over the entire width of the roadway from **curb to curb** or **edge to edge** of existing roadway
- (3) The following requirements apply:
  - (a) Before the top course is installed, an additional width of asphalt beyond the edge of new base course shall be saw-cut and removed from all edges of trenches to a depth to accommodate the specified top course and the entire area restored. This additional removal shall be in accordance with paragraph (b) below.
  - (b) Pavement excavation along with saw cutting of pavements for sewer and water main trenches shall be in accordance with **Section 71.21 Pavement Excavation** of the Standard Sewer and Water Main Specifications.

### **QUESTIONS SUBMITTED BY BIDDERS AND DDC'S RESPONSES**

### **Question 1:**

Please refer to the sheet# 9 of 25 where calls out 4" temp. concrete mixture, item no .4.02 CB. This item is not listed in the bid item list. Please advise.

### DDC's Response:

Change" Item No 4.02CB" on Sheet # 9 of 25 to read "Item No. 4.02CA".

### **Question 2:**

We don't see any non-hazardous and Hazardous soil disposal pay item under the Bid item list. Please confirm that there will be no non-hazardous and hazardous excavation on this project.

### DDC's Response:

Based on subsurface soil investigations done at the inception of this project, no hazardous or nonhazardous excavation is anticipated in this project scope.

### Question 3:

Based on the drawing sheet# 5 of 25, Total project has 2 Access Manhole and 2 Std MH Type A-1. but we don't see pay item for Access MH. Please Advise.

### DDC's Response:

Access Manholes for Trunk Main is calculated under item 63.11VC and 60.25PSO and will be paid under these items.

### **Ouestion 4:**

Please advise where the locations are for 4" Concrete Sidewalk and 7" Concrete Sidewalk to be constructed. Drawings have no information for those items.

### DDC's Response:

Item 4.13AAS – 4" concrete sidewalk is intended for use on the median in Atlantic Avenue at Cumberland Street where the proposed 20" water main crosses Atlantic Avenue and on the sidewalk east of Cumberland Street, in the North side of Atlantic Avenue, where the new regulator chamber is to be constructed, as shown on the drawing.

Items 4.13AAS - 4" concrete sidewalk and 4.13BAS - 7" concrete sidewalk are intended for use at the Northeast corner of Cumberland Street and Atlantic Avenue where 20" water main is to be installed as shown on the drawing.

### **Ouestion 5:**

Please let us know the existing pavement cross sections where the contractor will have new curb to curb roadway construction.

### DDC's Response:


Refer to Article No. 1 of this Addendum.

### **Question 6:**

The description of the specific pavement provisions are ambiguous; some areas are included in two different methods of restoration; in the intersection of Atlantic Avenue and Carlton Avenue, the limits of restoration are defined by building lines of Carlton Avenue that are skewed and offset from one side of Atlantic Avenue with the other side of Atlantic Avenue. Can a key map of the restoration requirements be made to clarify the limits of the restoration?

### DDC's Response:

Refer to Article No. 1 of this Addendum.



### CITY OF NEW YORK DEPARTMENT OF DESIGN AND CONSTRUCTION DIVISION OF INFRASTRUCTURE

### **ADDENDA CONTROL SHEET**

BID OPENING DATE: May 03, 2019

PROJECT NO.:

BED778A

**DESCRIPTION:** 

**INSTALLATION OF TRUNK AND DISTRIBUTION WATER** 

MAINS, COMBINED SEWER REPLACEMENT AND

**APPURTENANCES IN ATLANTIC AVENUE** 

**BETWEEN CARLTON AVENUE AND S. OXFORD STREET** 

IN THE BOROUGH OF BROOKLYN.

Α	Addendum			Addendum Cont	ains:	
No.	Date	Revised Bid Date/Time	Revised Bid Schedule	Questions & Responses	Additional Ammendments	Drawings (number)
1	04/23/2019			$\boxtimes$	$\boxtimes$	□ (0)
2	04/29/2019		$\boxtimes$	$\boxtimes$	$\boxtimes$	□ (0)
						□ (0)
						□ (0)
						□ (0)
						□ (o)
						□ (0)
						□ (0)
						□ (0)
						□ (0)
						□ (o)

The Table above is a guide. Refer to the referenced Addendum for specific information.

### ATTACH TO CONTRACT DOCUMENTS THE CITY OF NEW YORK DEPARTMENT OF DESIGN AND CONSTRUCTION INFRASTRUCTURE DIVISION BUREAU OF DESIGN

**PROJECT ID: BED778A** 

INSTALLATION OF TRUNK AND DISTRIBUTION WATER MAINS, COMBINED SEWER
REPLACEMENT AND APPURTENANCES IN ATLANTIC AVENUE
BETWEEN CARLTON AVENUE AND S. OXFORD STREET
Together With All Work Incidental Thereto
BOROUGH OF BROOKLYN
CITY OF NEW YORK
ADDENDUM NO. 2

**DATED: April 29, 2019** 

### THIS ADDENDUM IS HEREBY MADE A PART OF THE CONTRACT DOCUMENTS

<u>Refer</u> to the title of the project in the BID BOOKLET, VOLUME 1 OF 3, VOLUME 2 OF 3 and VOLUME 3 OF 3;
 <u>Delete</u> the title in its entirety wherever it appears;
 <u>Substitute</u> the following new title:

"INSTALLATION OF TRUNK AND DISTRIBUTION WATER MAINS, COMBINED SEWER REPLACEMENT AND APPURTENANCES

### IN ATLANTIC AVENUE BETWEEN CARLTON AVENUE AND S. OXFORD STREET

TOGETHER WITH ALL WORK INCIDENTAL THERETO

### BOROUGH OF BROOKLYN CITY OF NEW YORK"

- Refer to the BID BOOKLET, VOLUME 1 OF 3, BID SCHEDULE;
   Delete the BID SCHEDULE in its entirety;
   Substitute the attached revised BID SCHEDULE [REVISION # 1].
   CHANGES MADE:
  - (1) Deleted Item 4.02 AB-R, 6.93A
  - (2) Added Item 4.02 AG and 6.39B
  - (3) Quantity change in Item 60.22BR4T48.
- Refer to the BID BOOKLET, VOLUME 3 OF 3, SW-PAGES, pages SW-10 and SW-11;
   Delete page SW-10 and SW-11 in their entirety;
   Substitute the attached revised page SW-10R and SW-11R.
- Refer to the BID BOOKLET, VOLUME 3 OF 3, SW-PAGES, serial number (12), page SW-2;
   Delete serial number (12) in its entirety;
   Substitute the revised serial number (12) as follow:

- "(12) The Contractor is advised that he shall submit shop drawings and calculations detailing sheeting, shoring design, steel sheet piling design, grunting and dewatering system with supporting calculations to the Engineer for the approval prior to excavation. Shop drawings and calculations shall include original seal and signature of NYS Licensed Professional Engineer."
- Refer to the CONTRACT DRAWINGS, SHEET MPT1 OF MPT4, 7/25, MPT NOTES APPLICACABLE TO ALL STAGES, INSTALLTAION OF WATER MAINS LESS THAN 20" IN DIAMETER;
   Delete serial number 6 in its entirety;
- 6. For additional information, see the attached TWO (2) pages of "Questions Submitted by Bidders and DDC's Responses".

### **END OF ADDENDUM NO. 2**

By signing in the space provided below, the bidder acknowledges receipt of this Addendum consisting of TWO (2) pages and TWENTY-NINE (29) pages of Attachments.

THIS ADDENDUM MUST BE SIGNED BY ALL BIDDERS AND ATTACHED TO THEIR BID

George Franz, P.E.

**Executive Director** 

Name of Bidder

By: \_



4/29/2019 10:03 AM

NEW YORK CITY DEPARTMENT OF DESIGN AND CONSTRUCTION DIVISION OF INFRASTRUCTURE - BUREAU OF DESIGN

CONTRACT PIN: 8502014WM0004C PROJECT ID: BED778A REBID: N/A

### BID SCHEDULE

- proportionate share of the Bidder's anticipated profit, overhead costs, and other inclined costs, anticipated NOTE: (1) The Agency may reject a bid if it contains unbalanced bid prices. An unbalanced bid is considered to be one containing tump sum or unit thems which do not reflect reasonable actual costs plus a reasonable for the performance of the items in question.
- (2) The following bid prices on Unit Price Contracts are to be paid for the actual quantities of the Item numbers appliances of every description necessary to complete the entire work, as specified, and the removal of all In the completed work or structure, and they cover the cost of all work, labor, material, tools, plant and debris, temporary work and appliances.
- (3) PLEASE BE SURE A LEGIBLE BID IS ENTERED, IN INK, FOR EACH ITEM. Alterations must be initialed in ink by the bidder.
- (4) The Extended Amount entered in Column 6 shall be the product of the Estimated Quantity in Column 3 times the Unit Price Bid in Column 5.
- Commissioner, in writing, if any pages are missing, and must request that such missing pages be furnished Prospective bidders must examine the Bid Schedule carefully and, before bidding, must advise the them. The pages of this Bid Schedule are numbered consecutively, as follows: B-3 [REVISION #1] Through B-1 [REVISION #1] <u>O</u>

PLEASE BE SURE A LEGIBLE BID IS ENTERED FOR EACH ITEM. THE BIDDER SHALL INSERT THE TOTAL BID PRICE IN THE BID FORM IN THIS BID BOOKLET. \*

Department of Design and Design and Construction

4/29/2019 10:03 AM

NEW YORK CITY DEPARTMENT OF DESIGN AND CONSTRUCTION DIVISION OF INFRASTRUCTURE - BUREAU OF DESIGN

PROJECT ID: BED778A CONTRACT PIN: 8502014WM0004C

REBID: N/A

...

COL. 1 SEC. NO	COL. 2 ITÉN NUNBER AM DESCRIPTION	ENGINEER'S ESTIMATE OF QUANTITY	SOL 4	COL 6: UNIT-PRICE (IN FIGURES)	COL 6. EXTENDED AMOUNT (INFIGURES) - DOLLARS
100	<b>4.02 AF-R</b> ASPHALTIC CONCRETE WEARING COURSE, 2" THICK	1,072.00	S.Y.		
002	4.02 AG ASPHALTIC CONCRETE WEARING COURSE, 3" THICK	3,730.00	S.Y.		
003	4.02 CA BINDER MIXTURE	1,570.00	TONS		
004	4.04 H CONCRETE BASE FOR PAVEMENT, VARIABLE THICKNESS FOR TRENCH RESTORATION, (HIGH-EARLY STRENGTH)	125.00	C.Y.		
005	<b>4.04 HD</b> CONCRETE BASE FOR PAVEMENT, 9" THICK (HIGH-EARLY STRENGTH) .	00:006	C.Y.		
006	4.05 AX HIGH-EARLY STRENGTH REINFORCED CONCRETE PAVEMENT (BUS STOPS)	100.00	C.Y.		
007	<b>4.09 ADA</b> STRAIGHT STEEL FACED CONCRETE CURB (19" DEEP)	300.00	Ä.		
806	4.09 CDA CORNER STEEL FACED.CONCRETE CURB (19" DEEP)	125.00	F.		

Department of Design and Construction


4/29/2019 10:03 AM

NEW YORK CITY DEPARTMENT OF DESIGN AND CONSTRUCTION DIVISION OF INFRASTRUCTURE - BUREAU OF DESIGN

CONTRACT PIN: 8502014WM0004C PROJECT ID: BED778A

REBID: NA

<b>50</b> C1	Z-103	COL 3 ESTINATE ESTINATE	STENDED (INFIGE	
000 000	4.09 CE CORNER STEEL FACED CONCRETE CURB (21" DEEP)	125.00	LF.	2 5
010	4.13 AAS 4" CONCRETE SIDEWALK (UNPIGMENTED)	1,805.00	F.O.	
15	4.13 BAS 7 CONCRETE SIDEWALK (UNPIGMENTED)	350.00	J. Y.	
012	4.13 DE EMBEDDED PREFORMED DETECTABLE WARNING UNITS	100.00	π.	
013	4.18 A MAINTENANCE TREE PRUNING (UNDER 12" CAL.)	11.00	ЕАСН	
410	4.18 C MAINTENANCE TREE PRUNING (18" TO UNDER 24" CAL.)	1.00	ЕАСН	
015	4.21 TREE CONSULTANT	75.00	P/HR	
910	50.41C6C18 18" D.I.P. CLASS 56 COMBINED SEWER, ON CONCRETE CRADLE	00.00	<u>-</u>	




Department of Design and Construction

4/29/2019 10:03 AM

NEW YORK CITY DEPARTMENT OF DESIGN AND CONSTRUCTION DIVISION OF INFRASTRUCTURE - BUREAU OF DESIGN

CONTRACT PIN: 8502014WM0004C PROJECT ID: BED778A REBID: N/A

COLT SED. NO	COL.2 TEMNUMBER ANDESCRIPTION	EKGINEERS ESTINATE OF CRUNNTITY	COL 5. UNIT PRICE UNIT BOLLARS	COL 6  E DÉFENDED AMOUNT S)  (IN FIGURES)  (GIN FIGURES)  CIS
017	<b>51.21S0A1000V</b> STANDARD MANHOLE TYPE A-1	2.00	ЕАСН	
810	51.41S001 STANDARD CATCH BASIN, TYPE 1	2.00	EACH	
910	52.11D12 12" DUCTILE IRON PIPE BASIN CONNECTION	20.00	<u> </u>	
020	<b>52.31D06C18</b> 6" DUCTILE IRON PIPE SPUR FOR HOUSE CONNECTION ON 18" D.I.P. COMBINED SEWER	3.00	ЕАСН	
621	<b>52.31D08C18</b> 8" DUCTILE IRON PIPE SPUR FOR HOUSE CONNECTION ON 18" D.I.P. COMBINED SEWER	3.00	ЕАСН	
022	52.41D06N NEW 6" D.I.P. HOUSE CONNECTION DRAIN ON STONE BEDDING Unit price bid shall not be greater than: \$ 70.00	00:09	LF.	
023	52.41D08N NEW 8" D.I.P. HOUSE CONNECTION DRAIN ON STONE BEDDING Unit price bid shall not be greater than: \$80.00	60.00	<b>1</b>	




4/29/2019 10:03 AM

NEW YORK CITY DEPARTMENT OF DESIGN AND CONSTRUCTION PROJECT ID: BED778A **DIVISION OF INFRASTRUCTURE - BUREAU OF DESIGN** 

CONTRACT PIN: 8502014WM0004C REBID: N/A

COL 3 COL 4 COL 5 COL 6 COL 6 COL 6 COL 6 EXTRIBETES (IN FIGURES) (IN FIGURES) COL 8 COL 6 COL 75	AUDIO-VISUAL RECORDING	10.00 C.Y.	1,200.00 C.Y.	WORK METHODS NEAR S AND BUILDING VAULTS	IAL CARE WORK METHODS SIT FACILITIES	2.00 EACH	ST AND SUBBASE IN	1,226.00 L.F.
COL. 2 THEN NUMBER AND ESCHIETION	53.11DR TELEVISION INSPECTION AND DIGITAL AUDIO-VISUAL RECORDI OF SEWERS	54.12CS CLEANING OF DRAINAGE STRUCTURES	6.02 AAN UNCLASSIFIED EXCAVATION	6.02 XHEC INCREMENTAL COST FOR MODIFYING WORK METHODS NEAR (WITHIN 3 FEET OF) TRANSIT FACILITIES AND BUILDING VAULTS	6.02 XSCW INCREMENTAL COST FOR USING SPECIAL CARE WORK METHODS NEAR (FROM 3 FEET TO 50 FEET) TRANSIT FACILITIES	6.23 AB REMOVE EXISTING FIRE ALARM POST	6.23 BA FURNISH AND INSTALL FIRE ALARM POST AND SUBBASE IN ACCORDANCE WITH F.D. STD. DWG. #141	6.23 BD
COL 1 SEQ. NO	024	025	026	027	028	020	030	031



4/29/2019 10:03 AM

NEW YORK CITY DEPARTMENT OF DESIGN AND CONSTRUCTION DIVISION OF INFRASTRUCTURE - BUREAU OF DESIGN

CONTRACT PIN: 8502014WM0004C PROJECT ID: BED778A

REBID: NA

4/29/2019 10:03 AM

NEW YORK CITY DEPARTMENT OF DESIGN AND CONSTRUCTION DIVISION OF INFRASTRUCTURE - BUREAU OF DESIGN

CONTRACT PIN: 8502014WM0004C PROJECT ID: BED778A

REBID: NA

	,是一个时间,一个时间,他们也是一个时间,他们也是一个时间,他们也是一个时间,他们也是一个时间,他们也是一个时间,也是一个时间,也是一个时间,也是一个时间,也是			the same of the sa	The second secon	:
SEQ. NO	COLZ TEMNONBER EN DESCRIPTION	COL 3 ENGINEERS ESTINATE OF QUANTITY		COLD UNITERICE (INFIGURES) DOLLARS	COL. 6 EXTENDED AMOUNT (IN FIGURES) DOLLARS	
620	6.23 BP FURNISH AND INSTALL FIRE ALARM PEDESTAL BUMPERS (2 REQUIRED PER SET) IN ACCORDANCE WITH F.D. STD. DWG. #168	2.00	SETS			
040	6.25 RS TEMPORARY SIGNS	2,495.00	R.			
140	6.26 TIMBER CURB	3,060.00	F.			
042	6.28 AA LIGHTED TIMBER BARRICADES	2,238.00	5			1
043	6.40 C ENGINEER'S FIELD OFFICE (TYPE C)	24.00	MONTH			
044	6.44 THERMOPLASTIC REFLECTORIZED PAVEMENT MARKINGS (4" WIDE)	2,173.00	r.			T
045	6.49 TEMPORARY PAVEMENT MARKINGS (4" WIDE)	1,500.00	F.			
046	6.52 CG CROSSING GUARD Unit price bid shall not be less than: \$ 30,00	1,920.00	P/HR			T T

Department of Design and Construction

4/29/2019 10:03 AM

NEW YORK CITY DEPARTMENT OF DESIGN AND CONSTRUCTION DIVISION OF INFRASTRUCTURE - BUREAU OF DESIGN

N PROJECT ID: BED778A
CONTRACT PIN: 8502014WM0004C

REBID: NA

COL.1 SEQ. No	COL. 2 TIEM NUMBER BRAIDESCRIPTION	COL 3 ENGINEER'S ESTIMATE OF CUANTITIV	COE.4	COLLS. UNIT PRICE (IN FIGURES)	9 7 8	COL 6 EXTENDED ALCOUNT (IN FIGURES) FOIL ARS	8
047	<b>6.53</b> REMOVE EXISTING LANE MARKINGS (4" WIDE)	1,500.00	Ľ				
048	6.59 P TEMPORARY CONCRETE BARRIER	1,500.00	Ľ				
049	6.84 B LOLLIPOP TYPE BUS STOP SIGNS PRICE BID SHALL BE FOR THE FIXED SUM OF \$ 3,500.00	1.00	Ŗ.	3,500	8	\$3,500 00	8
050	6.85 A TRAFFIC ENFORCEMENT AGENTS PRICE BID SHALL BE FOR THE FIXED SUM OF \$ 1,159,664.00	1.00	S. S.	1,159,664 00	8	\$1,159,664	8
051	<b>6.87</b> PLASTIC BARRELS	3,727.00	ЕАСН				
052	<b>6.97 A</b> EXTRA-HIGH-EARLY STRENGTH CONCRETE	360.00	С.Ү.				
053	60.11R520 FURNISHING AND DELIVERING 20-INCH DUCTILE IRON RESTRAINED JOINT PIPE (CLASS 55)	320.00	<b>4</b>				

. \

Department of Design and Construction

4/29/2019 10:03 AM

NEW YORK CITY DEPARTMENT OF DESIGN AND CONSTRUCTION DIVISION OF INFRASTRUCTURE - BUREAU OF DESIGN

CONTRACT PIN: 8502014WM0004C PROJECT ID: BED778A

REBID: NA

COL 1 SEQ. NO	COL 2 TEMNUMBER end DESCRIPTION	COL3 ENGINEERS ESTIMATE OF GUANTITY	ODE 4 UNIT	COLSI UNITERICE NEGURES)	COL 6 EXTENDED AMOUNT
054	60.11R606 FURNISHING AND DELIVERING 6-INCH DUCTILE IRON RESTRAINED JOINT PIPE (CLASS 56)	125.00	<b>5</b>		
055	60.11R608 FURNISHING AND DELIVERING 8-INCH DUCTILE IRON RESTRAINED JOINT PIPE (CLASS 56)	65.00	LF.		. <b></b>
056	60.11R612 FURNISHING AND DELIVERING 12-INCH DUCTILE IRON RESTRAINED JOINT PIPE (CLASS 56)	1,130.00	LF.	, m. a. 2 pa v v 44	<b>30 - 0 - 0 - 0</b>
057	60.12D06 LAYING 6-INCH DUCTILE IRON PIPE AND FITTINGS	150.00	<u>.</u>	. a/ <sub>3</sub> 2 ee 7 1 ee	
028	60.12D08 LAYING 8-INCH DUCTILE IRON PIPE AND FITTINGS	80.00	ij		
029	60.12D12 LAYING 12-INCH DUCTILE IRON PIPE AND FITTINGS	1,180.00	L.F.		<b></b>
090	60.12D20 LAYING 204NCH DUCTILE IRON PIPE AND FITTINGS	395.00	L.F.		
<b>8</b>	60.13M0A24 FURNISHING AND DELIVERING DUCTILE IRON MECHANICAL JOINT 24 JNCH DIAMETER AND SMALLER FITTINGS, INCLUDING WEDGE TYPE RETAINER GLANDS	9.00	TONS		


4/29/2019 10:03 AM

NEW YORK CITY DEPARTMENT OF DESIGN AND CONSTRUCTION DIVISION OF INFRASTRUCTURE - BUREAU OF DESIGN

CONTRACT PIN: 8502014WM0004C PROJECT ID: BED778A

REBID: N/A

100		GOF 3			Ze (. C.
SEC NO	THE STANDARD SECTION OF THE SECTION	ENGINEERS ESTINATE OF QUANTITY	- Pivit	(大 (S) (CIS	EXTENDED AMOUNT (IN FIGURES)
062	60.21SP3T36	85.00	LP.		
	FURNISHING, DELIVERING AND LAYING 36-INCH STRAIGHT STEEL PIPE, 3/8-INCH WALL THICKNESS			A CONTRACTOR OF THE CONTRACTOR	· . ••
063	60.21SP4T48	700.00	L.F.		
	FURNISHING, DELIVERING AND LAYING 48-INCH STRAIGHT STEEL PIPE, 1/2-INCH WALL THICKNESS				<b></b>
<b>8</b>	60.22BR3T36	80.00	L.F.		, <b></b>
	FURNISHING, DELIVERING AND LAYING 36-INCH STEEL BENDS AND REDUCERS, 3/8-INCH WALL THICKNESS			<sub>1</sub>	
965	60.22BR4T48	100.00	LF.	<b>-</b>	
	FURNISHING, DELIVERING AND LAYING 48-INCH STEEL BENDS AND REDUCERS, 1/2-INCH WALL THICKNESS				
990	60.25PSO	3,500.00	LBS.		-
	FURNISHING, DELIVERING AND INSTALLING PLATE STEEL OUTLETS ON STEEL PIPE, ACCESS MANHOLE OUTLETS WITH COVERS, AND NUTS AND BOLTS COMPLETE				
290	60.29CP	1.00	L.S.		
	FURNISHING, INSTALLING AND TESTING CORROSION CONTROL AND/OR CATHODIC PROTECTION SYSTEM				
890	61.11DFM06	1.00	EACH	- <b>-</b>	• • • •
	FURNISHING AND DELIVERING 6-INCH FLANGED-MECHANICAL JOINT DUCTILE IRON GATE VALVE COMPLETE WITH WEDGE TYPE RETAINER GLAND		. :		




4/29/2019 10:03 AM

NEW YORK CITY DEPARTMENT OF DESIGN AND CONSTRUCTION PROJECT ID: BED778A DIVISION OF INFRASTRUCTURE - BUREAU OF DESIGN

CONTRACT PIN: 8502014WM0004C

REBID: N/A

1	<b>60</b> .2	COL.3	COL.4 COL.5	0 103
		ENGINEERS ESTINATE		
SEO. NO	TIEM NUMBERICHALDESCRIPTION	OF QUANTITY	UNIT	KOISI III III III III III III III III III
690	61.11DFM20	3.00	EACH	
	FURNISHING AND DELIVERING 20-INCH FLANGED-MECHANICAL JOINT DUCTILE IRON GATE VALVE COMPLETE WITH WEDGE TYPE RETAINER GLAND			
070	61.11DMM06	4.00	EACH	
·	FURNISHING AND DELIVERING 6-INCH MECHANICAL JOINT DUCTILE IRON GATE VALVE COMPLETE WITH WEDGE TYPE RETAINER GLANDS			
07.1	61.11DMM08	1.00	EACH	
	FURNISHING AND DELIVERING 8-INCH MECHANICAL JOINT DUCTILE IRON GATE VALVE COMPLETE WITH WEDGE TYPE RETAINER GLANDS	1		
072	61.11DMM12	2:00	ЕАСН	
	FURNISHING AND DELIVERING 12-INCH MECHANICAL JOINT DUCTILE IRON GATE VALVE COMPLETE WITH WEDGE TYPE RETAINER GLANDS		and the second s	
073	61.11DMM20	4.00	ЕАСН	
	FURNISHING AND DELIVERING 20-INCH MECHANICAL JOINT DUCTILE IRON GATE VALVE COMPLETE WITH WEDGE TYPE RETAINER GLANDS			
074	61.11TWC03	1.00	ЕАСН	
	FURNISHING AND DELIVERING 3-INCH WET CONNECTION TAPPING VALVE COMPLETE WITH WEDGE TYPE RETAINER GLANDS			
075	61.11TWC04	1.00	ЕАСН	
	FURNISHING AND DELIVERING 4-INCH WET CONNECTION TAPPING VALVE COMPLETE WITH WEDGE TYPE RETAINER GLANDS			




4/29/2019 10:03 AM

NEW YORK CITY DEPARTMENT OF DESIGN AND CONSTRUCTION **DIVISION OF INFRASTRUCTURE - BUREAU OF DESIGN** 

CONTRACT PIN: 8502014WM0004C PROJECT ID: BED778A

REBID: NA

- - -	2.1000	COL.3 ENGINEERS ESTIMATE	COL 4 UNIT PRICE  CATENDED AMOUNT (IN FIGURES)) (IN FIGURES)
SEC. NO	TIEN NUMBERAND GESCHIPTION	OF QUANTITY	UNITE DOPENS TO BE DOPENS
9/0	61.11TWC06	1.00	EACH
	FURNISHING AND DELIVERING 6-INCH WET CONNECTION TAPPING VALVE COMPLETE WITH WEDGE TYPE RETAINER GLANDS		
<i>LL</i> 0	61.12DFM20	3.00	EACH
	SETTING 20-INCH FLANGED-MECHANICAL JOINT DUCTILE IRON GATE VALVE COMPLETE WITH WEDGE TYPE RETAINER GLAND		
8/0	61.12DMM06	4.00	EACH
	SETTING 6-INCH MECHANICAL JOINT DUCTILE IRON GATE VALVE COMPLETE WITH WEDGE TYPE RETAINER GLANDS		
079	61.12DMM08	1.00	EACH
	SETTING 8-INCH MECHANICAL JOINT DUCTILE IRON GATE VALVE COMPLETE WITH WEDGE TYPE RETAINER GLANDS		
080	61.12DMM12	5.00	ЕАСН
	SETTING 12-INCH MECHANICAL JOINT DUCTILE IRON GATE VALVE COMPLETE WITH WEDGE TYPE RETAINER GLANDS		
081	61.12DMM20	4.00	ЕАСН
	SETTING 20-INCH MECHANICAL JOINT DUCTILE IRON GATE VALVE COMPLETE WITH WEDGE TYPE RETAINER GLANDS		
082	61.12TWC03	1.00	EACH
	SETTING 3-INCH WET CONNECTION TAPPING VALVE COMPLETE WITH WEDGE TYPE RETAINER GLANDS		
083	61.12TWC04	1.00	ЕАСН
	SETTING 4-INCH WET CONNECTION TAPPING VALVE COMPLETE WITH WEDGE TYPE RETAINER GLANDS		



Department of Design and Construction

4/29/2019 10:03 AM

NEW YORK CITY DEPARTMENT OF DESIGN AND CONSTRUCTION DIVISION OF INFRASTRUCTURE - BUREAU OF DESIGN

CONTRACT PIN: 8502014WM0004C PROJECT ID: BED778A

REBID: N/A

II III III III III III III III III III	COL 2 ITEM NUMBER IN DESCRIPTION ICO8	ENGINEER'S ESTINATE OF COUNTITY	COL 4	COLS. UNITERIGE (IN FIGURES)	COL 6 (*KRIGURES); (*KRIGURES);
7 X 1 🕶 2	SETTING 6-INCH WET CONNECTION TAPPING VALVE COMPLETE WITH WEDGE TYPE RETAINER GLANDS 61,31PV20 FURNISHING, DELIVERING AND INSTALLING 20-INCH PRESSURE	1:00	EACH		
62.11SD FURNISHIN	62.11SD FURNISHING AND DELIVERING HYDRANTS	5.00	EACH		
62.12SG SETTING H' GLANDS	62.12SG SETTING HYDRANTS COMPLETE WITH WEDGE TYPE RETAINER GLANDS	5.00	EACH		
62.13RH REMOVING	62.13RH REMOVING HYDRANTS	9.00	EACH		
62.14FS FURNISHIN	<b>62.14FS</b> FURNISHING, DELIVERING AND INSTALLING HYDRANT FENDERS	13.00	FACH		
63.11MH FURNISHIN MANHOLE	<b>63.11MH</b> FURNISHING, DELIVERING AND INSTALLING 36-INCH CAST IRON MANHOLE HEADS AND COVERS	2.00	TONS		
63.11MS FURNISHIN PS2-PF	<b>63.11MS</b> FURNISHING, DELIVERING AND INSTALLING MANHOLE STEPS TYPE PS2-PF	45.00	EACH		

, v · .


4/29/2019 10:03 AM

NEW YORK CITY DEPARTMENT OF DESIGN AND CONSTRUCTION DIVISION OF INFRASTRUCTURE - BUREAU OF DESIGN

N PROJECT ID: BED778A
CONTRACT PIN: 8502014WM0004C

REBID: NA

|  | 65 110D  |  |  | CTOME TO   
   |  |  |  |  | לעובאוני ויואין ליווגליו האישונים)  
  | CREATER THAN 2-INCH DIAMETER)  | EXTENSING TOOGS SERVICE WATER CONNECTIONS (EXCORT TO CA  | TATHINDING HOUSE SERVICE WATER CONNECTIONS (FOLIAL TO OR)  
   |   
  |  |  |  
  |  
   |  |  | (בתמעד וכו כע פעניאוני ווועא פוועכע הואסע הו  
                  | (EQUAL TO OR GREATER THAN 3-INCH DIAMETER)   |  |  |  |  
   |  |  | 25 CO  |  |   
  |  |
--	--	--	--
--|--|--|--
--
--|--|--
--
---
--
--|--|--|--|--
--	--	--	--
--			
FORMISHING AND PLACING POLYETHYLENE SLEEVE	FURNISHING, DELIVERING AND INSTALLING BANDS, RODS, WASHERS, ETC., COMPLETE, FOR RESTRAINING JOINTS  65.21PS  825.00	65.11BR FURNISHING, DELIVERING AND INSTALLING BANDS, RODS, WASHERS, ETC., COMPLETE, FOR RESTRAINING JOINTS 65.21PS 825.00	FURNISHING, DELIVERING AND INSTALLING WET CONNECTION SLEEVE ON 12-INCH WATER MAIN PIPE WITH VARIOUS OUTLETS  65.11BR FURNISHING, DELIVERING AND INSTALLING BANDS, RODS, WASHERS, ETC., COMPLETE, FOR RESTRAINING JOINTS  65.21PS  825.00
   | 64.13WC12  FURNISHING, DELIVERING AND INSTALLING WET CONNECTION SLEEVE ON 12-INCH WATER MAIN PIPE WITH VARIOUS OUTLETS  65.11BR FURNISHING, DELIVERING AND INSTALLING BANDS, RODS, WASHERS, ETC., COMPLETE, FOR RESTRAINING JOINTS  65.21PS  825.00  | 64.13WC12 FURNISHING, DELIVERING AND INSTALLING WET CONNECTION SLEEVE ON 12-INCH WATER MAIN PIPE WITH VARIOUS OUTLETS 65.11BR FURNISHING, DELIVERING AND INSTALLING BANDS, RODS, WASHERS, ETC., COMPLETE, FOR RESTRAINING JOINTS 65.21PS 86.21PS 825.00  | 64.13WC12 FURNISHING, DELIVERING AND INSTALLING WET CONNECTION SLEEVE ON 12-INCH WATER MAIN PIPE WITH VARIOUS OUTLETS 65.11BR FURNISHING, DELIVERING AND INSTALLING BANDS, RODS, WASHERS, ETC., COMPLETE, FOR RESTRAINING JOINTS 65.21PS 825.00  | 64.13WC12 FURNISHING, DELIVERING AND INSTALLING WET CONNECTION SLEEVE ON 12-INCH WATER MAIN PIPE WITH VARIOUS OUTLETS  65.11BR FURNISHING, DELIVERING AND INSTALLING BANDS, RODS, WASHERS, ETC., COMPLETE, FOR RESTRAINING JOINTS  65.21PS  825.00   | 64.13WC12  FURNISHING, DELIVERING AND INSTALLING WET CONNECTION SLEEVE ON 12-INCH WATER MAIN PIPE WITH VARIOUS OUTLETS  65.11BR FURNISHING, DELIVERING AND INSTALLING BANDS, RODS, WASHERS, ETC., COMPLETE, FOR RESTRAINING JOINTS  65.21PS  825.00   
  | 64.13WC12 FURNISHING, DELIVERING AND INSTALLING WET CONNECTION SLEVE ON 12-INCH WATER MAIN PIPE WITH VARIOUS OUTLETS  65.11BR FURNISHING, DELIVERING AND INSTALLING BANDS, RODS, WASHERS, ETC., COMPLETE, FOR RESTRAINING JOINTS  65.21PS  825.00  | GREATER THAN 3-INCH DIAMETER)  64.13WC12 FURNISHING, DELIVERING AND INSTALLING WET CONNECTION SLEEVE ON 12-INCH WATER MAIN PIPE WITH VARIOUS OUTLETS  65.11BR FURNISHING, DELIVERING AND INSTALLING BANDS, RODS, WASHERS, ETC., COMPLETE, FOR RESTRAINING JOINTS  65.21PS  825.00  | GREATER THAN 3-INCH DIAMETER)  64.13WC12 FURNISHING, DELIVERING AND INSTALLING WET CONNECTION SLEEVE ON 12-INCH WATER MAIN PIPE WITH VARIOUS OUTLETS  65.11BR FURNISHING, DELIVERING AND INSTALLING BANDS, RODS, WASHERS, ETC., COMPLETE, FOR RESTRAINING JOINTS  65.21PS  825.00  
   | 64.13WC12 FURNISHING, DELIVERING AND INSTALLING BANDS, RODS, WASHERS, ETC., COMPLETE, FOR RESTRAINING JOINTS  65.21PS  EXTENDING HOUSE SERVICE
WATER CONNECTION STEEVE ON 12-INCH WATER MAIN PIPE WITH VARIOUS OUTLETS  65.11BR  1,000.00  1,000.00  65.21PS  825.00   | EXTENDING HOUSE SERVICE WATER CONNECTIONS (EQUAL TO OR GREATER THAN 3-INCH DIAMETER)  64.13WC12 FURNISHING, DELIVERING AND INSTALLING WET CONNECTION SLEEVE ON 12-INCH WATER MAIN PIPE WITH VARIOUS OUTLETS  65.11BR FURNISHING, DELIVERING AND INSTALLING BANDS, RODS, WASHERS, ETC., COMPLETE, FOR RESTRAINING JOINTS  65.21PS  86.21PS  825.00  | EXTENDING HOUSE SERVICE WATER CONNECTIONS (EQUAL TO OR GREATER THAN 3-INCH DIAMETER)  64.13WC12 FURNISHING, DELIVERING AND INSTALLING WET CONNECTION SLEEVE ON 12-INCH WATER MAIN PIPE WITH VARIOUS OUTLETS  65.11BR FURNISHING, DELIVERING AND INSTALLING BANDS, RODS, WASHERS, ETC., COMPLETE, FOR RESTRAINING JOINTS  65.21PS  86.21PS  825.00  | 64.13WC12  GAL13WC12  FURNISHING, DELIVERING AND INSTALLING BANDS, RODS, WASHERS, ETC., COMPLETE, FOR RESTRAINING JOINTS  65.21PS  10.0000  10.0000  10.0000  10.0000  10.00000  10.000000  10.0000000  10.00000000  
  | 64.12ESEG  EXTENDING HOUSE SERVICE WATER CONNECTIONS (EQUAL TO OR GREATER THAN 3-INCH DIAMETER)  64.13WC12  FURNISHING, DELIVERING AND INSTALLING WET CONNECTION SLEEVE ON 12-INCH WATER MAIN PIPE WITH VARIOUS OUTLETS  65.11BR  65.21PS  66.21PS  825.00   
   | 64.12ESEG  EXTENDING HOUSE SERVICE WATER CONNECTIONS (EQUAL TO OR GREATER THAN 3-INCH DIAMETER)  64.13WC12  FURNISHING, DELIVERING AND INSTALLING WET CONNECTION SLEEVE ON 12-INCH WATER MAIN PIPE WITH VARIOUS OUTLETS  65.11BR  FURNISHING, DELIVERING AND INSTALLING BANDS, RODS, WASHERS, ETC., COMPLETE, FOR RESTRAINING JOINTS  65.21PS  86.21PS  825.00   | 64.12ESEG EXTENDING HOUSE SERVICE WATER CONNECTIONS (EQUAL TO OR GREATER THAN 3-INCH DIAMETER) 64.13WC12 FURNISHING, DELIVERING AND INSTALLING WET CONNECTION SLEEVE ON 12-INCH WATER MAIN PIPE WITH VARIOUS OUTLETS 65.11BR FURNISHING, DELIVERING AND INSTALLING BANDS, RODS, WASHERS, ETC., COMPLETE, FOR RESTRAINING JOINTS 65.21PS 825.00   | 64.12ESEG EXTENDING HOUSE SERVICE WATER CONNECTIONS (EQUAL TO OR GREATER THAN 3-INCH DIAMETER) 64.13WC12 FURNISHING, DELIVERING AND INSTALLING WET CONNECTION SLEEVE ON 12-INCH WATER MAIN PIPE WITH VARIOUS OUTLETS 65.11BR 65.11BR 65.21PS 86.21PS 825.00   
  | 64.12ESEG  EXTENDING HOUSE SERVICE WATER CONNECTIONS (EQUAL TO OR GREATER THAN 3-INCH DIAMETER)  64.13WC12  FURNISHING, DELIVERING AND INSTALLING WET CONNECTION SLEEVE ON 12-INCH WATER MAIN PIPE WITH VARIOUS OUTLETS  65.11BR  FURNISHING, DELIVERING AND INSTALLING BANDS, RODS, WASHERS, ETC., COMPLETE, FOR RESTRAINING JOINTS  65.21PS  86.21PS  825.00   | 64.12ESEG EXTENDING HOUSE SERVICE WATER CONNECTIONS (EQUAL TO OR GREATER THAN 3-INCH DIAMETER) 64.13WC12 FURNISHING, DELIVERING AND INSTALLING WET CONNECTION SLEEVE ON 12-INCH WATER MAIN PIPE WITH VARIOUS OUTLETS 65.11BR 65.11BR FURNISHING, DELIVERING AND INSTALLING BANDS, RODS, WASHERS, ETC., COMPLETE, FOR RESTRAINING JOINTS 65.21PS 86.21PS 825.00   | (EQUAL TO OR GREATER THAN 3-INCH DIAMETER)  64.12ESEG  EXTENDING HOUSE SERVICE WATER CONNECTIONS (EQUAL TO OR GREATER THAN 3-INCH DIAMETER)  64.13WC12  64.13WC12  FURNISHING, DELIVERING AND INSTALLING WET CONNECTION SLEEVE ON 12-INCH WATER MAIN PIPE WITH VARIOUS OUTLETS  65.11BR  FURNISHING, DELIVERING AND INSTALLING BANDS, RODS, WASHERS, ETC., COMPLETE, FOR RESTRAINING JOINTS  65.21PS  825.00   | 64.12ESEG  EXTENDING HOUSE SERVICE WATER CONNECTIONS (EQUAL TO OR GREATER THAN 3-INCH DIAMETER)  64.13WC12  GAL13WC12  FURNISHING, DELIVERING AND INSTALLING WET CONNECTION SLEEVE ON 12-INCH WATER MAIN PIPE WITH VARIOUS OUTLETS  65.11BR  FURNISHING, DELIVERING AND INSTALLING BANDS, RODS, WASHERS, ETC., COMPLETE, FOR RESTRAINING JOINTS  65.21PS  66.21PS  825.00  | CUTTING AND OFFSETTING HOUSE SERVICE WATER CONNECTIONS  (EQUAL TO OR GREATER THAN 3-INCH DIAMETER)  64.12ESEG  EXTENDING HOUSE SERVICE WATER CONNECTIONS (EQUAL TO OR GREATER THAN 3-INCH DIAMETER)  64.13WC12  FURNISHING, DELIVERING AND INSTALLING WET CONNECTION SLEEVE ON 12-INCH WATER MAIN PIPE WITH VARIOUS OUTLETS  65.11BR  FURNISHING, DELIVERING AND INSTALLING BANDS, RODS, WASHERS, ETC., COMPLETE, FOR RESTRAINING JOINTS  65.21PS  825.00  
   | CUTTING AND OFFSETTING HOUSE SERVICE WATER CONNECTIONS  (EQUAL TO OR GREATER THAN 3-INCH DIAMETER)  (A4.12ESEG  EXTENDING HOUSE SERVICE WATER CONNECTIONS (EQUAL TO OR GREATER THAN 3-INCH DIAMETER)  (A4.13WC12  EVENISHING, DELIVERING AND INSTALLING WET CONNECTION SLEEVE ON 12-INCH WATER MAIN PIPE WITH VARIOUS OUTLETS  (A5.11BR  EURNISHING, DELIVERING AND INSTALLING BANDS, RODS, WASHERS, ETC., COMPLETE, FOR RESTRAINING JOINTS  (A5.21PS)  (A6.21PS)  (A6.21PS)  (A6.21PS)  (A6.21PS)  (A6.21PS)  | CUTTING AND OFFSETTING HOUSE SERVICE WATER CONNECTIONS  (EQUAL TO OR GREATER THAN 3-INCH DIAMETER)  64.12ESEG  EXTENDING HOUSE SERVICE WATER CONNECTIONS (EQUAL TO OR GREATER THAN 3-INCH DIAMETER)  64.13WC12  64.13WC12  64.13WC12  65.11BR  65.11BR  65.11BR  65.11BR  65.11BR  66.21PS  66.21PS  68.21PS   | CUTTING AND OFFSETTING HOUSE SERVICE WATER CONNECTIONS  (EQUAL TO OR GREATER THAN 3-INCH DIAMETER)  (EXALIZESEG  (EQUAL TO OR GREATER THAN 3-INCH DIAMETER)  (EXALIZEMENT THAN 3-INCH DIAMETER)  (EALIZEMENT THAN 3-INCH DIAMETER)  (EALIZEMENT THAN 3-INCH DIAMETER)  (EALIZEMENT THAN 3-INCH DIAMETER)  (EQUAL TO OR  (EQU | 63.11VC         FURNISHING AND DELIVERING VARIOUS CASTINGS         15.00         TONS           64.11EL         5.00         EACH         EACH           64.12COEG         L.F.         25.00         L.F.           64.12COEG         CUTING AND REPLACING HOUSE SERVICES USING 1-1/2-         25.00         L.F.           64.12COEG         CUTING AND OFFSETTING HOUSE SERVICE WATER CONNECTIONS (EQUAL TO OR GREATER THAN 3-INCH DAMETER)         10.00         L.F.           64.12ESEG         EXENDING HOUSE SERVICE WATER CONNECTIONS (EQUAL TO OR GREATER THAN 3-INCH DIAMETER)         3.00         L.F.           64.13WC12         SERVICE WATER CONNECTIONS (EQUAL TO OR GREATER THAN 3-INCH DIAMETER)         3.00         L.F.           65.11BR         HUNISHING, DELIVERING AND INSTALLING WET CONNECTION SIEDES TRAINING JOINTS         1,000.00         L.BS.           FURNISHING, DELIVERING AND INSTALLING BANDS, RODS, WASHERS, FICE, COMPLETE, FOR RESTRAINING JOINTS         425.00         L.F.           66.21PS         L.F.         L.F.         L.F.   | 63.11VC FURNISHING AND DELIVERING VARIOUS CASTINGS  64.11EL WITHDRAWING AND DELIVERING VARIOUS CASTINGS  64.12COEG  64.12COEG  64.12COEG  64.12COEG  64.12COEG  64.12COEG  64.12COEG  64.12COEG  64.13WC12  64.13WC12  65.00  64.17ESEG  64.13WC12  65.00  65.11BR  66.11BR  66.11BR  66.11BR  66.11BR  66.21PS  67.00PULETARING AND INSTALLING BANDS, RODS, WASHERS, FICE, COMPLETE, FOR RESTRAINING JOINTS MASHERS, FICE, FIRESTRAINING JOINTS MASHERS, FICE, FIRESTRAINING JOINTS MASHERS, FICE, FIRESTRAINING JOINTS MASHERS, FICE, FIRESTRAINING JOINTS MASHERS, FILESTRAINING JOINTS MASHERS, FILESTRAINING JOINTS MASHERS, FILESTRAINING JOINTS | 64.11EL WITHOUNG HOUSE SERVICE USING 1-1/2- INCH OR GREATER THAN 3-INCH DIAMETER) EXTING AND DELIVERING AND INSTALLING BANDS, RODS, EACH  WITHORAWING AND DELIVERING VARIOUS CASTINGS  64.12EOG CUTTING AND DELIVERING HOUSE SERVICE USING 1-1/2- INCH OR CARGER SCREW TAPS CUTTING AND OFFSETTING HOUSE SERVICE WATER CONNECTIONS (EQUAL TO OR GREATER THAN 3-INCH DIAMETER) EXTENDING HOUSE SERVICE WATER CONNECTIONS (EQUAL TO OR EXCHANGING DELIVERING AND INSTALLING BANDS, RODS, WASSHERS, ETC., COMPLETE, FOR RESTRANNING JOINTS (66.21PS)  |
|  | FURNISHING, DELIVERING AND INSTALLING BANDS, RODS, WASHERS, ETC., COMPLETE, FOR RESTRAINING JOINTS  65.21PS FURNISHING AND PLACING POLYETHYLENE SLEEVE   | 65.11BR FURNISHING, DELIVERING AND INSTALLING BANDS, RODS, WASHERS, ETC., COMPLETE, FOR RESTRAINING JOINTS 65.21PS FURNISHING AND PLACING POLYETHYLENE SLEEVE  | FURNISHING, DELIVERING AND INSTALLING WET CONNECTION SLEEVE ON 12-INCH WATER MAIN PIPE WITH VARIOUS OUTLETS  65.11BR FURNISHING, DELIVERING AND INSTALLING BANDS, RODS, WASHERS, ETC., COMPLETE, FOR RESTRAINING JOINTS  65.21PS FURNISHING AND PLACING POLYETHYLENE SLEEVE  | FURNISHING, DELIVERING AND INSTALLING WET CONNECTION SLEEVE ON 12-INCH WATER MAIN PIPE WITH VARIOUS OUTLETS  65.11BR FURNISHING, DELIVERING AND INSTALLING BANDS, RODS, WASHERS, ETC., COMPLETE, FOR RESTRAINING JOINTS  65.21PS FURNISHING AND PLACING POLYETHYLENE SLEEVE  
   | 64.13WC12  FURNISHING, DELIVERING AND INSTALLING WET CONNECTION SLEEVE ON 12-INCH WATER MAIN PIPE WITH VARIOUS OUTLETS  65.11BR  FURNISHING, DELIVERING AND INSTALLING BANDS, RODS, WASHERS, ETC., COMPLETE, FOR RESTRAINING JOINTS  65.21PS  FURNISHING AND PLACING POLYETHYLENE SLEEVE   | 64.13WC12  FURNISHING, DELIVERING AND INSTALLING WET CONNECTION SLEEVE ON 12-INCH WATER MAIN PIPE WITH VARIOUS OUTLETS  65.11BR FURNISHING, DELIVERING AND INSTALLING BANDS, RODS, WASHERS, ETC., COMPLETE, FOR RESTRAINING JOINTS  65.21PS FURNISHING AND PLACING POLYETHYLENE SLEEVE   | 64.13WC12 FURNISHING, DELIVERING AND INSTALLING WET CONNECTION SLEEVE ON 12-INCH WATER MAIN PIPE WITH VARIOUS OUTLETS  65.11BR FURNISHING, DELIVERING AND INSTALLING BANDS, RODS, WASHERS, ETC., COMPLETE, FOR RESTRAINING JOINTS  65.21PS FURNISHING AND PLACING POLYETHYLENE SLEEVE  | 64.13WC12  FURNISHING, DELIVERING AND INSTALLING WET CONNECTION SLEEVE ON 12-INCH WATER MAIN PIPE WITH VARIOUS OUTLETS  65.11BR  FURNISHING, DELIVERING AND INSTALLING BANDS, RODS, WASHERS, ETC., COMPLETE, FOR RESTRAINING JOINTS  65.21PS  FURNISHING AND PLACING POLYETHYLENE SLEEVE   | 64.13WC12  FURNISHING, DELIVERING AND INSTALLING WET CONNECTION SLEEVE ON 12-INCH WATER MAIN PIPE WITH VARIOUS OUTLETS  65.11BR FURNISHING, DELIVERING AND INSTALLING BANDS, RODS, WASHERS, ETC., COMPLETE, FOR RESTRAINING JOINTS  65.21PS FURNISHING AND PLACING POLYETHYLENE SLEEVE  
  | 64.13WC12 FURNISHING, DELIVERING AND INSTALLING WET CONNECTION SLEEVE ON 12-INCH WATER MAIN PIPE WITH VARIOUS OUTLETS 65.11BR FURNISHING, DELIVERING AND INSTALLING BANDS, RODS, WASHERS, ETC., COMPLETE, FOR RESTRAINING JOINTS 65.21PS FURNISHING AND PLACING POLYETHYLENE SLEEVE  | GA.13WC12  FURNISHING, DELIVERING AND INSTALLING WET CONNECTION SLEEVE ON 12-INCH WATER MAIN PIPE WITH VARIOUS OUTLETS  65.11BR  FURNISHING, DELIVERING AND INSTALLING BANDS, RODS, WASHERS, ETC., COMPLETE, FOR RESTRAINING JOINTS  65.21PS  FURNISHING AND PLACING POLYETHYLENE SLEEVE   | GREATER THAN 3-INCH DIAMETER)  64.13WC12  FURNISHING, DELIVERING AND INSTALLING WET CONNECTION SLEEVE ON 12-INCH WATER MAIN PIPE WITH VARIOUS OUTLETS  65.11BR  FURNISHING, DELIVERING AND INSTALLING BANDS, RODS, WASHERS, ETC., COMPLETE, FOR RESTRAINING JOINTS  65.21PS  FURNISHING AND PLACING POLYETHYLENE SLEEVE  
   | EXTENDING HOUSE SERVICE WATER CONNECTIONS (EQUAL TO OR GREATER THAN 3-INCH DIAMETER)  64.13WC12  FURNISHING, DELIVERING AND INSTALLING WET
CONNECTION SLEEVE ON 12-INCH WATER MAIN PIPE WITH VARIOUS OUTLETS  65.11BR  FURNISHING, DELIVERING AND INSTALLING BANDS, RODS, WASHERS, ETC., COMPLETE, FOR RESTRAINING JOINTS  65.21PS  FURNISHING AND PLACING POLYETHYLENE SLEEVE   | EXTENDING HOUSE SERVICE WATER CONNECTIONS (EQUAL TO OR GREATER THAN 3-INCH DIAMETER)  64.13WC12  FURNISHING, DELIVERING AND INSTALLING WET CONNECTION SLEEVE ON 12-INCH WATER MAIN PIPE WITH VARIOUS OUTLETS  65.11BR  65.11BR  FURNISHING, DELIVERING AND INSTALLING BANDS, RODS, WASHERS, ETC., COMPLETE, FOR RESTRAINING JOINTS  65.21PS  FURNISHING AND PLACING POLYETHYLENE SLEEVE  | EXTENDING HOUSE SERVICE WATER CONNECTIONS (EQUAL TO OR GREATER THAN 3-INCH DIAMETER)  64.13WC12  FURNISHING, DELIVERING AND INSTALLING WET CONNECTION SLEEVE ON 12-INCH WATER MAIN PIPE WITH VARIOUS OUTLETS  65.11BR  FURNISHING, DELIVERING AND INSTALLING BANDS, RODS, WASHERS, ETC., COMPLETE, FOR RESTRAINING JOINTS  65.21PS  FURNISHING AND PLACING POLYETHYLENE SLEEVE   | 64.12ESEG  EXTENDING HOUSE SERVICE WATER CONNECTIONS (EQUAL TO OR GREATER THAN 3-INCH DIAMETER)  64.13WC12  FURNISHING, DELIVERING AND INSTALLING WET CONNECTION  SLEEVE ON 12-INCH WATER MAIN PIPE WITH VARIOUS OUTLETS  65.11BR  FURNISHING, DELIVERING AND INSTALLING BANDS, RODS, WASHERS, ETC., COMPLETE, FOR RESTRAINING JOINTS  65.21PS  FURNISHING AND PLACING POLYETHYLENE SLEEVE  62.21PS  825.00  
  | 64.12ESEG EXTENDING HOUSE SERVICE WATER CONNECTIONS (EQUAL TO OR GREATER THAN 3-INCH DIAMETER)  64.13WC12 FURNISHING, DELIVERING AND INSTALLING WET CONNECTION SLEEVE ON 12-INCH WATER MAIN PIPE WITH VARIOUS OUTLETS  65.11BR FURNISHING, DELIVERING AND INSTALLING BANDS, RODS, WASHERS, ETC., COMPLETE, FOR RESTRAINING JOINTS  65.21PS FURNISHING AND PLACING POLYETHYLENE SLEEVE  7.000   
   | 64.12ESEG  EXTENDING HOUSE SERVICE WATER CONNECTIONS (EQUAL TO OR GREATER THAN 3-INCH DIAMETER)  64.13WC12  FURNISHING, DELIVERING AND INSTALLING WET CONNECTION SLEEVE ON 12-INCH WATER MAIN PIPE WITH VARIOUS OUTLETS  65.11BR  FURNISHING, DELIVERING AND INSTALLING BANDS, RODS, WASHERS, ETC., COMPLETE, FOR RESTRAINING JOINTS  65.21PS  FURNISHING AND PLACING POLYETHYLENE SLEEVE  70.00  825.00   | 64.12ESEG  EXTENDING HOUSE SERVICE WATER CONNECTIONS (EQUAL TO OR GREATER THAN 3-INCH DIAMETER)  64.13WC12  FURNISHING, DELIVERING AND INSTALLING WET CONNECTION SLEEVE ON 12-INCH WATER MAIN PIPE WITH VARIOUS OUTLETS  65.11BR  FURNISHING, DELIVERING AND INSTALLING BANDS, RODS, WASHERS, ETC., COMPLETE, FOR RESTRAINING JOINTS  65.21PS  FURNISHING AND PLACING POLYETHYLENE SLEEVE  65.21PS  FURNISHING AND PLACING POLYETHYLENE SLEEVE   | 64.12ESEG  EXTENDING HOUSE SERVICE WATER CONNECTIONS (EQUAL TO OR GREATER THAN 3-INCH DIAMETER)  64.13WC12  FURNISHING, DELIVERING AND INSTALLING WET CONNECTION SLEEVE ON 12-INCH WATER MAIN PIPE WITH VARIOUS OUTLETS  65.11BR  FURNISHING, DELIVERING AND INSTALLING BANDS, RODS, WASHERS, ETC., COMPLETE, FOR RESTRAINING JOINTS  65.21PS  FURNISHING AND PLACING POLYETHYLENE SLEEVE  7.000  
  | 64.12ESEG  EXTENDING HOUSE SERVICE WATER CONNECTIONS (EQUAL TO OR GREATER THAN 3-INCH DIAMETER)  64.13WC12  FURNISHING, DELIVERING AND INSTALLING WET CONNECTION SLEEVE ON 12-INCH WATER MAIN PIPE WITH VARIOUS OUTLETS  65.11BR  FURNISHING, DELIVERING AND INSTALLING BANDS, RODS, WASHERS, ETC., COMPLETE, FOR RESTRAINING JOINTS  65.21PS  FURNISHING AND PLACING POLYETHYLENE SLEEVE  64.12ESEG   | 64.12ESEG EXTENDING HOUSE SERVICE WATER CONNECTIONS (EQUAL TO OR GREATER THAN 3-INCH DIAMETER) GA.13WC12 EVENISHING, DELIVERING AND INSTALLING WET CONNECTION SLEEVE ON 12-INCH WATER MAIN PIPE WITH VARIOUS OUTLETS G5.11BR FURNISHING, DELIVERING AND INSTALLING BANDS, RODS, WASHERS, ETC., COMPLETE, FOR RESTRAINING JOINTS G5.21PS FURNISHING AND PLACING POLYETHYLENE SLEEVE FURNISHING AND PLACING POLYETHYLENE SLEEVE  | (EQUAL TO OR GREATER THAN 3-INCH DIAMETER)  64.12ESEG  EXTENDING HOUSE SERVICE WATER CONNECTIONS (EQUAL TO OR GREATER THAN 3-INCH DIAMETER)  64.13WC12  GAL13WC12  FURNISHING, DELIVERING AND INSTALLING WET CONNECTION SLEEVE ON 12-INCH WATER MAIN PIPE WITH VARIOUS OUTLETS  65.11BR  FURNISHING, DELIVERING AND INSTALLING BANDS, RODS, WASHERS, ETC., COMPLETE, FOR RESTRAINING JOINTS  65.21PS  65.21PS  FURNISHING AND PLACING POLYETHYLENE SLEEVE  | 64.12ESEG EXTENDING HOUSE SERVICE WATER CONNECTIONS GREATER THAN 3-INCH DIAMETER) GA.13WC12 FURNISHING, DELIVERING AND INSTALLING WET CONNECTION SLEEVE ON 12-INCH WATER MAIN PIPE WITH VARIOUS OUTLETS GS.11BR FURNISHING, DELIVERING AND INSTALLING BANDS, RODS, WASHERS, ETC., COMPLETE, FOR RESTRAINING JOINTS GS.21PS FURNISHING AND PLACING POLYETHYLENE SLEEVE GS.21PS  GA.12ESEG  1,000.00  1,000.00  1,000.00  1,000.00  65.21PS  65.21PS  65.21PS  65.21PS  65.21PS  | CUTTING AND OFFSETTING HOUSE SERVICE WATER CONNECTIONS (EQUAL TO OR GREATER THAN 3-INCH DIAMETER)  64.12ESEG  EXTENDING HOUSE SERVICE WATER CONNECTIONS (EQUAL TO OR GREATER THAN 3-INCH DIAMETER)  64.13WC12  FURNISHING, DELIVERING AND INSTALLING WET CONNECTION SLEEVE ON 12-INCH WATER MAIN PIPE WITH VARIOUS OUTLETS  65.11BR  65.11BR  65.21PS  65.21PS  FURNISHING AND PLACING POLYETHYLENE SLEEVE  65.21PS  65.21PS   
   | CUTTING AND OFFSETTING HOUSE SERVICE WATER CONNECTIONS  (EQUAL TO OR GREATER THAN 3-INCH DIAMETER)  (A4.12ESEG  EXTENDING HOUSE SERVICE WATER CONNECTIONS (EQUAL TO OR GREATER THAN 3-INCH DIAMETER)  (A4.13WC12  EVENISHING, DELIVERING AND INSTALLING WET CONNECTION SLEEVE ON 12-INCH WATER MAIN PIPE WITH VARIOUS OUTLETS  (A5.11BR  EURNISHING, DELIVERING AND INSTALLING BANDS, RODS, WASHERS, ETC., COMPLETE, FOR RESTRAINING JOINTS  (A5.21PS)  EVENISHING AND PLACING POLYETHYLENE SLEEVE  FURNISHING AND PLACING POLYETHYLENE SLEEVE   | CUTTING AND OFFSETTING HOUSE SERVICE WATER CONNECTIONS  (EQUAL TO OR GREATER THAN 3-INCH DIAMETER)  64.12ESEG  EXTENDING HOUSE SERVICE WATER CONNECTIONS (EQUAL TO OR GREATER THAN 3-INCH DIAMETER)  64.13WC12  64.13WC12  FURNISHING, DELIVERING AND INSTALLING WET CONNECTION  SLEEVE ON 12-INCH WATER MAIN PIPE WITH VARIOUS OUTLETS  65.11BR  65.11BR  65.21PS  65.21PS  66.21PS  RADIO PACING POLYETHYLENE SLEEVE  68.21PS  68.21PS  68.21PS  | CUTTING AND OFFSETTING HOUSE SERVICE WATER CONNECTIONS (EQUAL TO OR GREATER THAN 3-INCH DIAMETER)  64.12ESEG  EXTENDING HOUSE SERVICE WATER CONNECTIONS (EQUAL TO OR GREATER THAN 3-INCH DIAMETER)  64.13WC12  64.13WC12  FURNISHING, DELIVERING AND INSTALLING WET CONNECTION SLEEVE ON 12-INCH WATER MAIN PIPE WITH VARIOUS OUTLETS  65.11BR  65.21PS  66.21PS  FURNISHING AND PLACING POLYETHYLENE SLEEVE  68.21PS  FURNISHING AND PLACING POLYETHYLENE SLEEVE  | 63.11VC FURNISHING AND DELIVERING VARIOUS CASTINGS FURNISHING AND DELIVERING VARIOUS CASTINGS FURNISHING AND DELIVERING VARIOUS CASTINGS  64.11EL WITHDRAWING AND REPLACING HOUSE SERVICES USING 1-1/2. WITHDRAWING AND REPLACING HOUSE SERVICE WATER CONNECTIONS (EQUAL TO OR GREATER THAN 3-HICH DIAMETER)  64.12ESEG EXTENDING HOUSE SERVICE WATER CONNECTIONS (EQUAL TO OR GREATER THAN 3-HICH DIAMETER)  64.12ESEG EXTENDING HOUSE SERVICE WATER CONNECTIONS (EQUAL TO OR GREATER THAN 3-HICH DIAMETER)  64.13WC12 FURNISHING, DELIVERING AND INSTALLING WET CONNECTION SLEEVE ON 12-HICH WATER MAIN PIPE WITH VARIOUS OUTLETS  65.11BR FURNISHING, DELIVERING AND INSTALLING BANDS, RODS, WASHERS, ETC., COMPLETE, FOR RESTRANNING JOINTS  66.21PS FURNISHING AND PLACING POLYFEHYLENE SLEEVE FURNISHING AND PLACING POLYFEHYLENE SLEEVE   | 63.11VC EJATUNC EJATUNC EJATUNC ELIBRISHING AND DELIVERING VARIOUS CASTINGS  64.11EL  WICH DELIVERING VARIOUS CASTINGS  EVENDING HURSER SCREW TAPS  64.12COEG  COUTHING AND REPLACING HOUSE SERVICES USING 1-1/2.  64.12COEG  COUTHING AND OFFETTING HOUSE SERVICE WATER CONNECTIONS  (COUTHING AND OFFETTING HOUSE SERVICE WATER CONNECTIONS (EQUAL TO OR GREATER THAN 3-INCH DIAMETER))  64.12CSEG  EXTENDING HOUSE SERVICE WATER CONNECTIONS (EQUAL TO OR GREATER THAN 3-INCH DIAMETER))  64.13CSEG  EXTENDING HOUSE SERVICE WATER CONNECTIONS (EQUAL TO OR GREATER THAN 3-INCH DIAMETER))  64.13WC12  FURNISHING, DELIVERING AND INSTALLING BANDS, RODS, WASHERS, ETC., COMPLETE, FOR RESTRAINING JOINTS.  65.11BR  FURNISHING, DELIVERING AND INSTALLING BANDS, RODS, WASHERS, ETC., COMPLETE, FOR RESTRAINING JOINTS.  66.21PS  FURNISHING AND PLACING POLYFEHYLENE SLEEVE  FURNISHING AND PLACING POLYFEHYLENE SLEEVE  
  | 63.11VC FURNISHING AND DELIVERING VARIOUS CASTINGS FURNISHING AND DELIVERING AND DISPERING FOR THE CONNECTIONS FOR ALL'SCOEG CUTTING AND OFFSETTING HOUSE SERVICE WATER CONNECTIONS FOR ALL'SCOEG CUTTING AND OFFSETTING HOUSE SERVICE WATER CONNECTIONS FOR ALL'SCOEG CUTTING AND OFFSETTING HOUSE SERVICE WATER CONNECTIONS FOR ALL'SCOEG CUTTING AND OFFSETTING HOUSE SERVICE WATER CONNECTIONS FOR ALL'SCOEG CUTTING AND OFFSETTING WET CONNECTIONS FOR ALL'SCOEG FOR ALL'SCOEG CUTTING AND DELIVERING AND INSTALLING BANDS, ROOS, WASHERS, ETC., COMPLETE, FOR RESTRAINING JOINT'S FURNISHING, DELIVERING AND INSTALLING BANDS, ROOS, WASHERS, ETC., COMPLETE, FOR RESTRAINING JOINT'S FURNISHING AND PLACING POLYETHYLENE SLEEVE FURNISHING AND PLACING POLYETHYLENE SLEEVE  |
|  | FURNISHING, DELIVERING AND INSTALLING BANDS, RODS, WASHERS, ETC., COMPLETE, FOR RESTRAINING JOINTS  65.21PS FURNISHING AND PLACING POLYETHYLENE SLEEVE   | 65.11BR FURNISHING, DELIVERING AND INSTALLING BANDS, RODS, WASHERS, ETC., COMPLETE, FOR RESTRAINING JOINTS 65.21PS FURNISHING AND PLACING POLYETHYLENE SLEEVE  | FURNISHING, DELIVERING AND INSTALLING WET CONNECTION SLEEVE ON 12-INCH WATER MAIN PIPE WITH VARIOUS OUTLETS  65.11BR FURNISHING, DELIVERING AND INSTALLING BANDS, RODS, WASHERS, ETC., COMPLETE, FOR RESTRAINING JOINTS  65.21PS FURNISHING AND PLACING POLYETHYLENE SLEEVE  | FURNISHING, DELIVERING AND INSTALLING WET CONNECTION SLEEVE ON 12-INCH WATER MAIN PIPE WITH VARIOUS OUTLETS  65.11BR FURNISHING, DELIVERING AND INSTALLING BANDS, RODS, WASHERS, ETC., COMPLETE, FOR RESTRAINING JOINTS  65.21PS FURNISHING AND PLACING POLYETHYLENE SLEEVE  825.00  
   | 64.13WC12  FURNISHING, DELIVERING AND INSTALLING WET CONNECTION SLEEVE ON 12-INCH WATER MAIN PIPE WITH VARIOUS OUTLETS  65.11BR  FURNISHING, DELIVERING AND INSTALLING BANDS, RODS, WASHERS, ETC., COMPLETE, FOR RESTRAINING JOINTS  65.21PS  FURNISHING AND PLACING POLYETHYLENE SLEEVE   | 64.13WC12  FURNISHING, DELIVERING AND INSTALLING WET CONNECTION SLEEVE ON 12-INCH WATER MAIN PIPE WITH VARIOUS OUTLETS  65.11BR FURNISHING, DELIVERING AND INSTALLING BANDS, RODS, WASHERS, ETC., COMPLETE, FOR RESTRAINING JOINTS  65.21PS FURNISHING AND PLACING POLYETHYLENE SLEEVE  8.25.00  | 64.13WC12 FURNISHING, DELIVERING AND INSTALLING WET CONNECTION SLEEVE ON 12-INCH WATER MAIN PIPE WITH VARIOUS OUTLETS 65.11BR FURNISHING, DELIVERING AND INSTALLING BANDS, RODS, WASHERS, ETC., COMPLETE, FOR RESTRAINING JOINTS 65.21PS FURNISHING AND PLACING POLYETHYLENE SLEEVE  | 64.13WC12 FURNISHING, DELIVERING AND INSTALLING WET CONNECTION SLEEVE ON 12-INCH WATER MAIN PIPE WITH VARIOUS OUTLETS  65.11BR FURNISHING, DELIVERING AND INSTALLING BANDS, RODS, WASHERS, ETC., COMPLETE, FOR RESTRAINING JOINTS  65.21PS FURNISHING AND PLACING POLYETHYLENE SLEEVE  825.00  | 64.13WC12 FURNISHING, DELIVERING AND INSTALLING WET CONNECTION SLEEVE ON 12-INCH WATER MAIN PIPE WITH VARIOUS OUTLETS 65.11BR FURNISHING, DELIVERING AND INSTALLING BANDS, RODS, WASHERS, ETC., COMPLETE, FOR RESTRAINING JOINTS 65.21PS FURNISHING AND PLACING POLYETHYLENE SLEEVE   
  | 64.13WC12 FURNISHING, DELIVERING AND INSTALLING WET CONNECTION SLEEVE ON 12-INCH WATER MAIN PIPE WITH VARIOUS OUTLETS 65.11BR FURNISHING, DELIVERING AND INSTALLING BANDS, RODS, WASHERS, ETC., COMPLETE, FOR RESTRAINING JOINTS 65.21PS FURNISHING AND PLACING POLYETHYLENE SLEEVE  | GA.13WC12  64.13WC12  FURNISHING, DELIVERING AND INSTALLING WET CONNECTION SLEEVE ON 12-INCH WATER MAIN PIPE WITH VARIOUS OUTLETS  65.11BR  FURNISHING, DELIVERING AND INSTALLING BANDS, RODS, WASHERS, ETC., COMPLETE, FOR RESTRAINING JOINTS  65.21PS  FURNISHING AND PLACING POLYETHYLENE SLEEVE  66.21PS  FURNISHING AND PLACING POLYETHYLENE SLEEVE   | GREATER THAN 3-INCH DIAMETER)  64.13WC12 FURNISHING, DELIVERING AND INSTALLING WET CONNECTION SLEEVE ON 12-INCH WATER MAIN PIPE WITH VARIOUS OUTLETS  65.11BR FURNISHING, DELIVERING AND INSTALLING BANDS, RODS, WASHERS, ETC., COMPLETE, FOR RESTRAINING JOINTS  65.21PS FURNISHING AND PLACING POLYETHYLENE SLEEVE   
   | 64.13WC12 64.13WC12 64.13WC12 FURNISHING, DELIVERING AND INSTALLING WET CONNECTION SLEEVE ON 12-INCH WATER MAIN PIPE WITH VARIOUS OUTLETS 65.11BR
FURNISHING, DELIVERING AND INSTALLING BANDS, RODS, WASHERS, ETC., COMPLETE, FOR RESTRAINING JOINTS 65.21PS FURNISHING AND PLACING POLYETHYLENE SLEEVE 66.21PS FURNISHING AND PLACING POLYETHYLENE SLEEVE   | EXTENDING HOUSE SERVICE WATER CONNECTIONS (EQUAL TO OR GREATER THAN 3-INCH DIAMETER)  64.13WC12 FURNISHING, DELIVERING AND INSTALLING WET CONNECTION SLEEVE ON 12-INCH WATER MAIN PIPE WITH VARIOUS OUTLETS  65.11BR FURNISHING, DELIVERING AND INSTALLING BANDS, RODS, WASHERS, ETC., COMPLETE, FOR RESTRAINING JOINTS  66.21PS FURNISHING AND PLACING POLYETHYLENE SLEEVE  825.00  | EXTENDING HOUSE SERVICE WATER CONNECTIONS (EQUAL TO OR GREATER THAN 3-INCH DIAMETER)  64.13WC12  FURNISHING, DELIVERING AND INSTALLING WET CONNECTION SLEEVE ON 12-INCH WATER MAIN PIPE WITH VARIOUS OUTLETS  65.11BR  FURNISHING, DELIVERING AND INSTALLING BANDS, RODS, WASHERS, ETC., COMPLETE, FOR RESTRAINING JOINTS  65.21PS  FURNISHING AND PLACING POLYETHYLENE SLEEVE  825.00   | 64.12ESEG EXTENDING HOUSE SERVICE WATER CONNECTIONS (EQUAL TO OR GREATER THAN 3-INCH DIAMETER)  64.13WC12 FURNISHING, DELIVERING AND INSTALLING WET CONNECTION SLEEVE ON 12-INCH WATER MAIN PIPE WITH VARIOUS OUTLETS  65.11BR FURNISHING, DELIVERING AND INSTALLING BANDS, RODS, WASHERS, ETC., COMPLETE, FOR RESTRAINING JOINTS  65.21PS FURNISHING AND PLACING POLYETHYLENE SLEEVE  825.00   
   | 64.12ESEG EXTENDING HOUSE SERVICE WATER CONNECTIONS (EQUAL TO OR GREATER THAN 3-INCH DIAMETER)  64.13WC12 FURNISHING, DELIVERING AND INSTALLING WET CONNECTION SLEEVE ON 12-INCH WATER MAIN PIPE WITH VARIOUS OUTLETS 65.11BR FURNISHING, DELIVERING AND INSTALLING BANDS, RODS, WASHERS, ETC., COMPLETE, FOR RESTRAINING JOINTS 65.21PS FURNISHING AND PLACING POLYETHYLENE SLEEVE  64.13WC12  10.0000  10.0000  10.0000  10.0000  10.0000  10.0000  10.0000   
  | 64.12ESEG  EXTENDING HOUSE SERVICE WATER CONNECTIONS (EQUAL TO OR GREATER THAN 3-INCH DIAMETER)  64.13WC12  FURNISHING, DELIVERING AND INSTALLING WET CONNECTION SLEEVE ON 12-INCH WATER MAIN PIPE WITH VARIOUS OUTLETS  65.11BR  FURNISHING, DELIVERING AND INSTALLING BANDS, RODS, WASHERS, ETC., COMPLETE, FOR RESTRAINING JOINTS  65.21PS  FURNISHING AND PLACING POLYETHYLENE SLEEVE  7.000   | 64.12ESEG EXTENDING HOUSE SERVICE WATER CONNECTIONS (EQUAL TO OR GREATER THAN 3-INCH DIAMETER)  64.13WC12 FURNISHING, DELIVERING AND INSTALLING WET CONNECTION SLEEVE ON 12-INCH WATER MAIN PIPE WITH VARIOUS OUTLETS  65.11BR FURNISHING, DELIVERING AND INSTALLING BANDS, RODS, WASHERS, ETC., COMPLETE, FOR RESTRAINING JOINTS  65.21PS FURNISHING AND PLACING POLYETHYLENE SLEEVE  62.21PS FURNISHING AND PLACING POLYETHYLENE SLEEVE  | 64.12ESEG EXTENDING HOUSE SERVICE WATER CONNECTIONS (EQUAL TO OR GREATER THAN 3-INCH DIAMETER)  64.13WC12 FURNISHING, DELIVERING AND INSTALLING WET CONNECTION SLEEVE ON 12-INCH WATER MAIN PIPE WITH VARIOUS OUTLETS 65.11BR FURNISHING, DELIVERING AND INSTALLING BANDS, RODS, WASHERS, ETC., COMPLETE, FOR RESTRAINING JOINTS 65.21PS FURNISHING AND PLACING POLYETHYLENE SLEEVE FURNISHING AND PLACING POLYETHYLENE SLEEVE   
   | 64.12ESEG  EXTENDING HOUSE SERVICE WATER CONNECTIONS (EQUAL TO OR GREATER THAN 3-INCH DIAMETER)  64.13WC12  FURNISHING, DELIVERING AND INSTALLING WET CONNECTION SLEEVE ON 12-INCH WATER MAIN PIPE WITH VARIOUS OUTLETS  65.11BR  FURNISHING, DELIVERING AND INSTALLING BANDS, RODS, WASHERS, ETC., COMPLETE, FOR RESTRAINING JOINTS  66.21PS  FURNISHING AND PLACING POLYETHYLENE SLEEVE  825.00  | 64.12ESEG EXTENDING HOUSE SERVICE WATER CONNECTIONS (EQUAL TO OR GREATER THAN 3-INCH DIAMETER) 64.13WC12 64.13WC12 FURNISHING, DELIVERING AND INSTALLING WET CONNECTION SLEEVE ON 12-INCH WATER MAIN PIPE WITH VARIOUS OUTLETS 65.11BR 65.21PS FURNISHING, DELIVERING AND INSTALLING BANDS, RODS, WASHERS, ETC., COMPLETE, FOR RESTRAINING JOINTS 65.21PS FURNISHING AND PLACING POLYETHYLENE SLEEVE 65.21PS FURNISHING AND PLACING POLYETHYLENE SLEEVE  | (EQUAL TO OR GREATER THAN 3-INCH DIAMETER)  64.12ESEG  EXTENDING HOUSE SERVICE WATER CONNECTIONS (EQUAL TO OR GREATER THAN 3-INCH DIAMETER)  64.13WC12  FURNISHING, DELIVERING AND INSTALLING WET CONNECTION SLEEVE ON 12-INCH WATER MAIN PIPE WITH VARIOUS OUTLETS  65.11BR  FURNISHING, DELIVERING AND INSTALLING BANDS, RODS, WASHERS, ETC., COMPLETE, FOR RESTRAINING JOINTS  65.21PS  FURNISHING AND PLACING POLYETHYLENE SLEEVE  65.21PS  FURNISHING AND PLACING POLYETHYLENE SLEEVE   | 64.12ESEG EXTENDING HOUSE SERVICE WATER CONNECTIONS (EQUAL TO OR GREATER THAN 3-INCH DIAMETER)  64.12ESEG EXTENDING HOUSE SERVICE WATER CONNECTIONS (EQUAL TO OR GREATER THAN 3-INCH DIAMETER)  64.13WC12 FURNISHING, DELIVERING AND INSTALLING WET CONNECTION SLEEVE ON 12-INCH WATER MAIN PIPE WITH VARIOUS OUTLETS  65.11BR FURNISHING, DELIVERING AND INSTALLING BANDS, RODS, WASHERS, ETC., COMPLETE, FOR RESTRAINING JOINTS  65.21PS FURNISHING AND PLACING POLYETHYLENE SLEEVE  66.21PS FURNISHING AND PLACING POLYETHYLENE SLEEVE  | CUTTING AND OFFSETTING HOUSE SERVICE WATER CONNECTIONS (EQUAL TO OR GREATER THAN 3-INCH DIAMETER)  64.12ESEG  EXTENDING HOUSE SERVICE WATER CONNECTIONS (EQUAL TO OR GREATER THAN 3-INCH DIAMETER)  64.13WC12  64.13WC12  FURNISHING, DELIVERING AND INSTALLING WET CONNECTION SLEEVE ON 12-INCH WATER MAIN PIPE WITH VARIOUS OUTLETS  65.11BR  65.21PS  FURNISHING, DELIVERING AND INSTALLING BANDS, RODS, WASHERS, ETC., COMPLETE, FOR RESTRAINING JOINTS  65.21PS  FURNISHING AND PLACING POLYETHYLENE SLEEVE  
  | CUTTING AND OFFSETTING HOUSE SERVICE WATER CONNECTIONS  64.12ESEG  EXTENDING HOUSE SERVICE WATER CONNECTIONS (EQUAL TO OR GREATER THAN 3-INCH DIAMETER)  64.13WC12  GAL13WC12  FURNISHING, DELIVERING AND INSTALLING WET CONNECTION SLEEVE ON 12-INCH WATER MAIN PIPE WITH VARIOUS OUTLETS  65.11BR  65.11BR  FURNISHING, DELIVERING AND INSTALLING BANDS, RODS, WASHERS, ETC., COMPLETE, FOR RESTRAINING JOINTS  66.21PS  FURNISHING AND PLACING POLYETHYLENE SLEEVE  66.21PS  FURNISHING AND PLACING POLYETHYLENE SLEEVE   | CUTTING AND OFFSETTING HOUSE SERVICE WATER CONNECTIONS  (EQUAL TO OR GREATER THAN 3-INCH DIAMETER)  (B4.12ESEG  EXTENDING HOUSE SERVICE WATER CONNECTIONS (EQUAL TO OR GREATER THAN 3-INCH DIAMETER)  (B4.13WC12  GA.13WC12  FURNISHING, DELIVERING AND INSTALLING WET CONNECTION  SLEEVE ON 12-INCH WATER MAIN PIPE WITH VARIOUS OUTLETS  (B5.11BR  FURNISHING, DELIVERING AND INSTALLING BANDS, RODS, WASHERS, ETC., COMPLETE, FOR RESTRAINING JOINTS  (B6.21PS)  FURNISHING AND PLACING POLYETHYLENE SLEEVE  (B6.21PS)  | CUTTING AND OFFSETTING HOUSE SERVICE WATER CONNECTIONS (EQUAL TO OR GREATER THAN 3-INCH DIAMETER)  64.12ESEG  EXTENDING HOUSE SERVICE WATER CONNECTIONS (EQUAL TO OR GREATER THAN 3-INCH DIAMETER)  64.13WC12  64.13WC12  FURNISHING, DELIVERING AND INSTALLING WET CONNECTION SLEEVE ON 12-INCH WATER MAIN PIPE WITH VARIOUS OUTLETS  65.11BR  65.21PS  FURNISHING, DELIVERING AND INSTALLING BANDS, RODS, WASHERS, ETC., COMPLETE, FOR RESTRAINING JOINTS  66.21PS  FURNISHING AND PLACING POLYETHYLENE SLEEVE   | 64.11EL WITHORAWING AND DELIVERING VARIOUS CASTINGS 64.11EL WITHORAWING AND DELIVERING VARIOUS CASTINGS 64.12COEG CUTTING AND OFFSETTING HOUSE SERVICES USING 1-12. GUITING AND OFFSETTING HOUSE SERVICE WATER CONNECTIONS (EQUAL TO OR GREATER THAN 3-INCH DIAMETER) 64.12ESEG EXTENDING HOUSE SERVICE WATER CONNECTIONS (EQUAL TO OR GREATER THAN 3-INCH DIAMETER) 64.13WC12 EXTENDING HOUSE SERVICE WATER CONNECTIONS (EQUAL TO OR GREATER THAN 3-INCH DIAMETER) 64.13WC12 EXTENDING HOUSE SERVICE WATER CONNECTIONS (EQUAL TO OR GREATER THAN 3-INCH DIAMETER) 64.13WC12 FURNISHING, DELIVERING AND INSTALLING WET CONNECTIONS 65.11BR FURNISHING, DELIVERING AND INSTALLING BANDS, RODGS, WASHERS, ETC., COMPLETE, FOR RESTRAINING JOINTS 65.21PS FURNISHING AND PLACING POLYTHYMENE SLEEVE   | 63.11VC         15.00         TONS         CIST           FURNISHING AND DELIVERING VARIOUS CASTINGS         15.00         TONS         CACH           64.11EL         5.00         EACH         EACH           64.12COFEG         CUTING AND DELIVERING HOUSE SERVICE WATER CONNECTIONS         25.00         L.F.           64.12COFEG         CUTING AND OFFSETTING HOUSE SERVICE WATER CONNECTIONS (EQUAL TO OR GREATER THAN SHICH DIAMETER)         10.00         L.F.           64.12ESEG         EXTENDING HOUSE SERVICE WATER CONNECTIONS (EQUAL TO OR GREATER THAN SHICH DIAMETER)         3.00         EACH           64.13WC12         STENDING HOUSE SERVICE WATER CONNECTIONS (EQUAL TO OR GREATER THAN SHICH DIAMETER)         3.00         EACH           66.11BR         FURNISHING, DELIVERING AND INSTALLING WET CONNECTION         3.00         L.F.           FURNISHING, DELIVERING AND INSTALLING BANDS, RODS, WASHERS, ETC., COMPLETE, FOR RESTRAINING JOINTS         4.6.           FURNISHING AND PLACING POLYFHYMENE SLEEVE         825.00         L.F.  
   | 63.11VC FURNISHING AND DELIVERING AND DELIVERING AND DELIVERING AND DELIVERING VARIOUS CASTINGS  64.11EL WITHDRAWING AND DELIVERING VARIOUS CASTINGS  64.11EL WITHDRAWING AND DELIVERING AND DELIVERING AND DELIVERING AND DELIVERING HOUSE SERVICES USING 1-1/2.  64.12COEG CUTTING AND OFFSETTING HOUSE SERVICE WATER CONNECTIONS (EQUAL TO OR GREATER THAN 3-INCH DIAMETER)  64.12ESEG EXTENDING HOUSE SERVICE WATER CONNECTIONS (EQUAL TO OR GREATER THAN 3-INCH DIAMETER)  64.13WC12  FURNISHING, DELIVERING AND INSTALLING BANDS, RODS, WASHERS, ETC., COMPLETE, FOR RESTRAINING JOINTS  66.11BR FURNISHING, DELIVERING AND INSTALLING BANDS, RODS, WASHERS, ETC., COMPLETE, FOR RESTRAINING JOINTS  66.21PS FURNISHING AND PLACING POLYFITM LENE SLEEVE  FURNISHING AND PLACING POLYFITM LENE SLEEVE  |
|  | FURNISHING, DELIVERING AND INSTALLING BANDS, RODS, WASHERS, ETC., COMPLETE, FOR RESTRAINING JOINTS  65.21PS FURNISHING AND PLACING POLYETHYLENE SLEEVE   | 65.11BR FURNISHING, DELIVERING AND INSTALLING BANDS, RODS, WASHERS, ETC., COMPLETE, FOR RESTRAINING JOINTS 65.21PS FURNISHING AND PLACING POLYETHYLENE SLEEVE  | FURNISHING, DELIVERING AND INSTALLING WET CONNECTION SLEEVE ON 12-INCH WATER MAIN PIPE WITH VARIOUS OUTLETS  65.11BR FURNISHING, DELIVERING AND INSTALLING BANDS, RODS, WASHERS, ETC., COMPLETE, FOR RESTRAINING JOINTS  65.21PS FURNISHING AND PLACING POLYETHYLENE SLEEVE  | FURNISHING, DELIVERING AND INSTALLING WET CONNECTION SLEEVE ON 12-INCH WATER MAIN PIPE WITH VARIOUS OUTLETS  65.11BR FURNISHING, DELIVERING AND INSTALLING BANDS, RODS, WASHERS, ETC., COMPLETE, FOR RESTRAINING JOINTS  65.21PS FURNISHING AND PLACING POLYETHYLENE SLEEVE  825.00  
   | 64.13WC12  FURNISHING, DELIVERING AND INSTALLING WET CONNECTION SLEEVE ON 12-INCH WATER MAIN PIPE WITH VARIOUS OUTLETS  65.11BR  FURNISHING, DELIVERING AND INSTALLING BANDS, RODS, WASHERS, ETC., COMPLETE, FOR RESTRAINING JOINTS  65.21PS  FURNISHING AND PLACING POLYETHYLENE SLEEVE   | 64.13WC12  FURNISHING, DELIVERING AND INSTALLING WET CONNECTION SLEEVE ON 12-INCH WATER MAIN PIPE WITH VARIOUS OUTLETS  65.11BR  FURNISHING, DELIVERING AND INSTALLING BANDS, RODS, WASHERS, ETC., COMPLETE, FOR RESTRAINING JOINTS  65.21PS  FURNISHING AND PLACING POLYETHYLENE SLEEVE  8.25.00  | 64.13WC12 FURNISHING, DELIVERING AND INSTALLING WET CONNECTION SLEEVE ON 12-INCH WATER MAIN PIPE WITH VARIOUS OUTLETS 65.11BR FURNISHING, DELIVERING AND INSTALLING BANDS, RODS, WASHERS, ETC., COMPLETE, FOR RESTRAINING JOINTS 65.21PS FURNISHING AND PLACING POLYETHYLENE SLEEVE  | 64.13WC12 FURNISHING, DELIVERING AND INSTALLING WET CONNECTION SLEEVE ON 12-INCH WATER MAIN PIPE WITH VARIOUS OUTLETS  65.11BR FURNISHING, DELIVERING AND INSTALLING BANDS, RODS, WASHERS, ETC., COMPLETE, FOR RESTRAINING JOINTS  65.21PS FURNISHING AND PLACING POLYETHYLENE SLEEVE  | 64.13WC12 FURNISHING, DELIVERING AND INSTALLING WET CONNECTION SLEEVE ON 12-INCH WATER MAIN PIPE WITH VARIOUS OUTLETS  65.11BR FURNISHING, DELIVERING AND INSTALLING BANDS, RODS, WASHERS, ETC., COMPLETE, FOR RESTRAINING JOINTS  65.21PS FURNISHING AND PLACING POLYETHYLENE SLEEVE   
  | 64.13WC12 FURNISHING, DELIVERING AND INSTALLING WET CONNECTION SLEEVE ON 12-INCH WATER MAIN PIPE WITH VARIOUS OUTLETS 65.11BR FURNISHING, DELIVERING AND INSTALLING BANDS, RODS, WASHERS, ETC., COMPLETE, FOR RESTRAINING JOINTS 65.21PS FURNISHING AND PLACING POLYETHYLENE SLEEVE  | GA.13WC12  64.13WC12  FURNISHING, DELIVERING AND INSTALLING WET CONNECTION SLEEVE ON 12-INCH WATER MAIN PIPE WITH VARIOUS OUTLETS  65.11BR  FURNISHING, DELIVERING AND INSTALLING BANDS, RODS, WASHERS, ETC., COMPLETE, FOR RESTRAINING JOINTS  65.21PS  FURNISHING AND PLACING POLYETHYLENE SLEEVE  66.21PS  FURNISHING AND PLACING POLYETHYLENE SLEEVE   | GREATER THAN 3-INCH DIAMETER)  64.13WC12 FURNISHING, DELIVERING AND INSTALLING WET CONNECTION SLEEVE ON 12-INCH WATER MAIN PIPE WITH VARIOUS OUTLETS  65.11BR FURNISHING, DELIVERING AND INSTALLING BANDS, RODS, WASHERS, ETC., COMPLETE, FOR RESTRAINING JOINTS  65.21PS FURNISHING AND PLACING POLYETHYLENE SLEEVE   
   | 64.13WC12 64.13WC12 64.13WC12 FURNISHING, DELIVERING AND INSTALLING WET CONNECTION SLEEVE ON 12-INCH WATER MAIN PIPE WITH VARIOUS OUTLETS 65.11BR
FURNISHING, DELIVERING AND INSTALLING BANDS, RODS, WASHERS, ETC., COMPLETE, FOR RESTRAINING JOINTS 65.21PS FURNISHING AND PLACING POLYETHYLENE SLEEVE 66.21PS FURNISHING AND PLACING POLYETHYLENE SLEEVE   | EXTENDING HOUSE SERVICE WATER CONNECTIONS (EQUAL TO OR GREATER THAN 3-INCH DIAMETER)  64.13WC12 FURNISHING, DELIVERING AND INSTALLING WET CONNECTION SLEEVE ON 12-INCH WATER MAIN PIPE WITH VARIOUS OUTLETS  65.11BR FURNISHING, DELIVERING AND INSTALLING BANDS, RODS, WASHERS, ETC., COMPLETE, FOR RESTRAINING JOINTS  65.21PS FURNISHING AND PLACING POLYETHYLENE SLEEVE  825.00  | EXTENDING HOUSE SERVICE WATER CONNECTIONS (EQUAL TO OR GREATER THAN 3-INCH DIAMETER)  64.13WC12  FURNISHING, DELIVERING AND INSTALLING WET CONNECTION SLEEVE ON 12-INCH WATER MAIN PIPE WITH VARIOUS OUTLETS  65.11BR  FURNISHING, DELIVERING AND INSTALLING BANDS, RODS, WASHERS, ETC., COMPLETE, FOR RESTRAINING JOINTS  65.21PS  FURNISHING AND PLACING POLYETHYLENE SLEEVE  825.00   | 64.12ESEG EXTENDING HOUSE SERVICE WATER CONNECTIONS (EQUAL TO OR GREATER THAN 3-INCH DIAMETER)  64.13WC12 FURNISHING, DELIVERING AND INSTALLING WET CONNECTION SLEEVE ON 12-INCH WATER MAIN PIPE WITH VARIOUS OUTLETS  65.11BR FURNISHING, DELIVERING AND INSTALLING BANDS, RODS, WASHERS, ETC., COMPLETE, FOR RESTRAINING JOINTS  65.21PS FURNISHING AND PLACING POLYETHYLENE SLEEVE  825.00   
   | 64.12ESEG  EXTENDING HOUSE SERVICE WATER CONNECTIONS (EQUAL TO OR GREATER THAN 3-INCH DIAMETER)  64.13WC12  FURNISHING, DELIVERING AND INSTALLING WET CONNECTION SLEEVE ON 12-INCH WATER MAIN PIPE WITH VARIOUS OUTLETS  65.11BR  FURNISHING, DELIVERING AND INSTALLING BANDS, RODS, WASHERS, ETC., COMPLETE, FOR RESTRAINING JOINTS  65.21PS  FURNISHING AND PLACING POLYETHYLENE SLEEVE  7.000  
  | 64.12ESEG  EXTENDING HOUSE SERVICE WATER CONNECTIONS (EQUAL TO OR GREATER THAN 3-INCH DIAMETER)  64.13WC12  FURNISHING, DELIVERING AND INSTALLING WET CONNECTION SLEEVE ON 12-INCH WATER MAIN PIPE WITH VARIOUS OUTLETS  65.11BR  FURNISHING, DELIVERING AND INSTALLING BANDS, RODS, WASHERS, ETC., COMPLETE, FOR RESTRAINING JOINTS  65.21PS  FURNISHING AND PLACING POLYETHYLENE SLEEVE  7.000   | 64.12ESEG EXTENDING HOUSE SERVICE WATER CONNECTIONS (EQUAL TO OR GREATER THAN 3-INCH DIAMETER)  64.13WC12 FURNISHING, DELIVERING AND INSTALLING WET CONNECTION SLEEVE ON 12-INCH WATER MAIN PIPE WITH VARIOUS OUTLETS  65.11BR FURNISHING, DELIVERING AND INSTALLING BANDS, RODS, WASHERS, ETC., COMPLETE, FOR RESTRAINING JOINTS  65.21PS FURNISHING AND PLACING POLYETHYLENE SLEEVE  66.21PS FURNISHING AND PLACING POLYETHYLENE SLEEVE  | 64.12ESEG EXTENDING HOUSE SERVICE WATER CONNECTIONS (EQUAL TO OR GREATER THAN 3-INCH DIAMETER.)  64.13WC12 FURNISHING, DELIVERING AND INSTALLING WET CONNECTION SLEEVE ON 12-INCH WATER MAIN PIPE WITH VARIOUS OUTLETS  65.11BR FURNISHING, DELIVERING AND INSTALLING BANDS, RODS, WASHERS, ETC., COMPLETE, FOR RESTRAINING JOINTS  65.21PS FURNISHING AND PLACING POLYETHYLENE SLEEVE  7.000  
   | 64.12ESEG  EXTENDING HOUSE SERVICE WATER CONNECTIONS (EQUAL TO OR GREATER THAN 3-INCH DIAMETER)  64.13WC12  64.13WC12  FURNISHING, DELIVERING AND INSTALLING WET CONNECTION SLEEVE ON 12-INCH WATER MAIN PIPE WITH VARIOUS OUTLETS  65.11BR  65.11BR  FURNISHING, DELIVERING AND INSTALLING BANDS, RODS, WASHERS, ETC., COMPLETE, FOR RESTRAINING JOINTS  66.21PS  FURNISHING AND PLACING POLYETHYLENE SLEEVE  825.00  | 64.12ESEG EXTENDING HOUSE SERVICE WATER CONNECTIONS (EQUAL TO OR GREATER THAN 3-INCH DIAMETER) 64.13WC12 64.13WC12 FURNISHING, DELIVERING AND INSTALLING WET CONNECTION SLEEVE ON 12-INCH WATER MAIN PIPE WITH VARIOUS OUTLETS 65.11BR 65.11BR 65.21PS FURNISHING AND PLACING POLYETHYLENE SLEEVE 66.21PS FURNISHING AND PLACING POLYETHYLENE SLEEVE   | (EQUAL TO OR GREATER THAN 3-INCH DIAMETER)  64.12ESEG  EXTENDING HOUSE SERVICE WATER CONNECTIONS (EQUAL TO OR GREATER THAN 3-INCH DIAMETER)  64.13WC12  FURNISHING, DELIVERING AND INSTALLING WET CONNECTION SLEEVE ON 12-INCH WATER MAIN PIPE WITH VARIOUS OUTLETS  65.11BR  65.21PS  FURNISHING AND PLACING POLYETHYLENE SLEEVE  65.21PS  FURNISHING AND PLACING POLYETHYLENE SLEEVE   | 64.12ESEG EXTENDING HOUSE SERVICE WATER CONNECTIONS (EQUAL TO OR GREATER THAN 3-INCH DIAMETER)  64.12ESEG EXTENDING HOUSE SERVICE WATER CONNECTIONS (EQUAL TO OR GREATER THAN 3-INCH DIAMETER)  64.13WC12 64.13WC12 FURNISHING, DELIVERING AND INSTALLING WET CONNECTION SLEEVE ON 12-INCH WATER MAIN PIPE WITH VARIOUS OUTLETS  65.11BR FURNISHING, DELIVERING AND INSTALLING BANDS, RODS, WASHERS, ETC., COMPLETE, FOR RESTRAINING JOINTS  65.21PS FURNISHING AND PLACING POLYETHYLENE SLEEVE  66.21PS FURNISHING AND PLACING POLYETHYLENE SLEEVE  | CUTTING AND OFFSETTING HOUSE SERVICE WATER CONNECTIONS  (EQUAL TO OR GREATER THAN 3-INCH DIAMETER)  (EQUAL TO OR GREATER THAN 3-INCH DIAMETER THAN 3-INCH DIAMETER)  (EQUAL TO OR GREATER THAN 3-INCH DIAMETER THAN 3-INCH DIAMETER)  (EQUAL TO OR GREATER THAN 3-INCH DIAMETER THAN 3-INCH DIAMETER)  (EQUAL TO OR GREATER THAN 3-INCH DIAMETER THAN 3-INCH DIAMETER)  (EQUAL TO OR GREATER THAN 3-INCH DIAMETER THAN 3-INCH DIAMETER)  (EQUAL THAN 3-INCH DIAMETER THAN 3-INCH DIAMETER)  (EQUAL TO OR GREATER THAN 3-INCH DIAMETER | CUTTING AND OFFSETTING HOUSE SERVICE WATER CONNECTIONS  64.12ESEG  EXTENDING HOUSE SERVICE WATER CONNECTIONS (EQUAL TO OR GREATER THAN 3-INCH DIAMETER)  64.13WC12  64.13WC12  FURNISHING, DELIVERING AND INSTALLING WET CONNECTION  SLEEVE ON 12-INCH WATER MAIN PIPE WITH VARIOUS OUTLETS  65.11BR  65.21PS  FURNISHING, DELIVERING AND INSTALLING BANDS, RODS, WASHERS, ETC., COMPLETE, FOR RESTRAINING JOINTS  65.21PS  FURNISHING AND PLACING POLYETHYLENE SLEEVE  65.21PS   
  | CUTTING AND OFFSETTING HOUSE SERVICE WATER CONNECTIONS  (EQUAL TO OR GREATER THAN 3-INCH DIAMETER)  64.12ESEG  EXTENDING HOUSE SERVICE WATER CONNECTIONS (EQUAL TO OR GREATER THAN 3-INCH DIAMETER)  64.13WC12  64.13WC12  64.13WC12  FURNISHING, DELIVERING AND INSTALLING WET CONNECTION SLEEVE ON 12-INCH WATER MAIN PIPE WITH VARIOUS OUTLETS  65.11BR  65.21PS  FURNISHING, DELIVERING AND INSTALLING BANDS, RODS, WASHERS, ETC., COMPLETE, FOR RESTRAINING JOINTS  65.21PS  FURNISHING AND PLACING POLYETHYLENE SLEEVE   | CUTTING AND OFFSETTING HOUSE SERVICE WATER CONNECTIONS (EQUAL TO OR GREATER THAN 3-INCH DIAMETER)  64.12ESEG  EXTENDING HOUSE SERVICE WATER CONNECTIONS (EQUAL TO OR GREATER THAN 3-INCH DIAMETER)  64.13WC12  64.13WC12  FURNISHING, DELIVERING AND INSTALLING WET CONNECTION SLEEVE ON 12-INCH WATER MAIN PIPE WITH VARIOUS OUTLETS  65.11BR  65.11BR  65.21PS  FURNISHING, DELIVERING AND INSTALLING BANDS, RODS, WASHERS, ETC., COMPLETE, FOR RESTRAINING JOINTS  66.21PS  FURNISHING AND PLACING POLYETHYLENE SLEEVE  | 64.11EL WITHORAWING AND DELIVERING VARIOUS CASTINGS 64.11EL WITHORAWING AND DELIVERING VARIOUS CASTINGS 64.11EL WITHORAWING AND DELIVERING HOUSE SERVICES USING 1-12.  64.12COEG CUTTING AND OFFSETTING HOUSE SERVICE WATER CONNECTIONS (EQUAL TO OR GREATER THAN 3-INCH DIAMETER)  64.12ESEG EXTENDING HOUSE SERVICE WATER CONNECTIONS (EQUAL TO OR GREATER THAN 3-INCH DIAMETER)  64.13WC12 EXTENDING HOUSE SERVICE WATER CONNECTIONS (EQUAL TO OR GREATER THAN 3-INCH DIAMETER)  64.13WC12 FURNISHING, DELIVERING AND INSTALLING WET CONNECTION SLEEVE ON 12-INCH WATER MAIN PIPE WITH VARIOUS OUTLETS  65.11BR FURNISHING, DELIVERING AND INSTALLING BANDS, RODS, WASHERS, ETC., COMPLETE, FOR RESTRANING JOINTS  65.21PS FURNISHING AND PLACING POLYTHYMENE SLEEVE FURNISHING AND PLACING POLYTHYMENE SLEEVE  | 64.12COEG EVENING AND DELIVERING AND USE SERVICE WATER CONNECTIONS (EQUAL TO OR GREATER THAN SHICH DIAMETER) EVENING HURSHING, AND INSTALLING BANDS, RODS, WASHERS, ETC., COMPLETE, FOR RESTRAINING, JOINTS  65.11BR  64.12COEG CUTING AND DEPERATING HOUSE SERVICE WATER CONNECTIONS (EQUAL TO OR GREATER THAN SHICH DIAMETER)  64.12COEG CUTING AND OFFSETTING HOUSE SERVICE WATER CONNECTIONS (EQUAL TO OR GREATER THAN SHICH DIAMETER)  64.12COEG EXTENDING HOUSE SERVICE WATER CONNECTIONS (EQUAL TO OR GREATER THAN SHICH DIAMETER)  64.13COEG EXTENDING HOUSE SERVICE WATER CONNECTIONS (EQUAL TO OR GREATER THAN SHICH DIAMETER)  64.13COEG EXTENDING HOUSE SERVICE WATER CONNECTIONS (EQUAL TO OR GREATER THAN SHICH DIAMETER)  65.11BR FURNISHING, DELIVERING AND INSTALLING BANDS, RODS, WASHERS, ETC., COMPLETE, FOR RESTRAINING JOINTS (65.21PS) FURNISHING AND PLACING POLYTHYMENE SLEEVE  | 63.11VC FURNISHING AND DELIVERING VARIOUS CASTINGS FURNISHING AND DELIVERING AND DISPERIOR OF SETTING HOUSE SERVICES USING 1-1/2.  64.12COEG CUTTING AND OFFSETTING HOUSE SERVICE WATER CONNECTIONS FOUND OFFSETTING HOUSE SERVICE HOUSE SERVICE HOUSE SERVICE HOUSE SERVICE HOUSE SERVICE HOUSE SERVICE HOUSE SER |
|  | FURNISHING, DELIVERING AND INSTALLING BANDS, RODS, WASHERS, ETC., COMPLETE, FOR RESTRAINING JOINTS  65.21PS FURNISHING AND PLACING POLYETHYLENE SLEEVE   | 65.11BR FURNISHING, DELIVERING AND INSTALLING BANDS, RODS, WASHERS, ETC., COMPLETE, FOR RESTRAINING JOINTS 65.21PS FURNISHING AND PLACING POLYETHYLENE SLEEVE  | FURNISHING, DELIVERING AND INSTALLING WET CONNECTION SLEEVE ON 12-INCH WATER MAIN PIPE WITH VARIOUS OUTLETS  65.11BR FURNISHING, DELIVERING AND INSTALLING BANDS, RODS, WASHERS, ETC., COMPLETE, FOR RESTRAINING JOINTS  65.21PS FURNISHING AND PLACING POLYETHYLENE SLEEVE  | FURNISHING, DELIVERING AND INSTALLING WET CONNECTION SLEEVE ON 12-INCH WATER MAIN PIPE WITH VARIOUS OUTLETS  65.11BR FURNISHING, DELIVERING AND INSTALLING BANDS, RODS, WASHERS, ETC., COMPLETE, FOR RESTRAINING JOINTS  65.21PS FURNISHING AND PLACING POLYETHYLENE SLEEVE  825.00  
   | 64.13WC12  FURNISHING, DELIVERING AND INSTALLING WET CONNECTION SLEEVE ON 12-INCH WATER MAIN PIPE WITH VARIOUS OUTLETS  65.11BR  FURNISHING, DELIVERING AND INSTALLING BANDS, RODS, WASHERS, ETC., COMPLETE, FOR RESTRAINING JOINTS  65.21PS  FURNISHING AND PLACING POLYETHYLENE SLEEVE   | 64.13WC12  FURNISHING, DELIVERING AND INSTALLING WET CONNECTION SLEEVE ON 12-INCH WATER MAIN PIPE WITH VARIOUS OUTLETS  65.11BR FURNISHING, DELIVERING AND INSTALLING BANDS, RODS, WASHERS, ETC., COMPLETE, FOR RESTRAINING JOINTS  65.21PS FURNISHING AND PLACING POLYETHYLENE SLEEVE  8.25.00  | 64.13WC12 FURNISHING, DELIVERING AND INSTALLING WET CONNECTION SLEEVE ON 12-INCH WATER MAIN PIPE WITH VARIOUS OUTLETS 65.11BR FURNISHING, DELIVERING AND INSTALLING BANDS, RODS, WASHERS, ETC., COMPLETE, FOR RESTRAINING JOINTS 65.21PS FURNISHING AND PLACING POLYETHYLENE SLEEVE  | 64.13WC12 FURNISHING, DELIVERING AND INSTALLING WET CONNECTION SLEEVE ON 12-INCH WATER MAIN PIPE WITH VARIOUS OUTLETS  65.11BR FURNISHING, DELIVERING AND INSTALLING BANDS, RODS, WASHERS, ETC., COMPLETE, FOR RESTRAINING JOINTS  65.21PS FURNISHING AND PLACING POLYETHYLENE SLEEVE  825.00  | 64.13WC12 FURNISHING, DELIVERING AND INSTALLING WET CONNECTION SLEEVE ON 12-INCH WATER MAIN PIPE WITH VARIOUS OUTLETS 65.11BR FURNISHING, DELIVERING AND INSTALLING BANDS, RODS, WASHERS, ETC., COMPLETE, FOR RESTRAINING JOINTS 65.21PS FURNISHING AND PLACING POLYETHYLENE SLEEVE   
  | 64.13WC12 FURNISHING, DELIVERING AND INSTALLING WET CONNECTION SLEEVE ON 12-INCH WATER MAIN PIPE WITH VARIOUS OUTLETS 65.11BR FURNISHING, DELIVERING AND INSTALLING BANDS, RODS, WASHERS, ETC., COMPLETE, FOR RESTRAINING JOINTS 65.21PS FURNISHING AND PLACING POLYETHYLENE SLEEVE  | GA.13WC12  64.13WC12  FURNISHING, DELIVERING AND INSTALLING WET CONNECTION SLEEVE ON 12-INCH WATER MAIN PIPE WITH VARIOUS OUTLETS  65.11BR  FURNISHING, DELIVERING AND INSTALLING BANDS, RODS, WASHERS, ETC., COMPLETE, FOR RESTRAINING JOINTS  65.21PS  FURNISHING AND PLACING POLYETHYLENE SLEEVE  66.21PS  FURNISHING AND PLACING POLYETHYLENE SLEEVE   | GREATER THAN 3-INCH DIAMETER)  64.13WC12 FURNISHING, DELIVERING AND INSTALLING WET CONNECTION SLEEVE ON 12-INCH WATER MAIN PIPE WITH VARIOUS OUTLETS  65.11BR FURNISHING, DELIVERING AND INSTALLING BANDS, RODS, WASHERS, ETC., COMPLETE, FOR RESTRAINING JOINTS  65.21PS FURNISHING AND PLACING POLYETHYLENE SLEEVE   
   | 64.13WC12 64.13WC12 64.13WC12 FURNISHING, DELIVERING AND INSTALLING WET CONNECTION SLEEVE ON 12-INCH WATER MAIN PIPE WITH VARIOUS OUTLETS 65.11BR
FURNISHING, DELIVERING AND INSTALLING BANDS, RODS, WASHERS, ETC., COMPLETE, FOR RESTRAINING JOINTS 65.21PS FURNISHING AND PLACING POLYETHYLENE SLEEVE 66.21PS FURNISHING AND PLACING POLYETHYLENE SLEEVE   | EXTENDING HOUSE SERVICE WATER CONNECTIONS (EQUAL TO OR GREATER THAN 3-INCH DIAMETER)  64.13WC12 FURNISHING, DELIVERING AND INSTALLING WET CONNECTION SLEEVE ON 12-INCH WATER MAIN PIPE WITH VARIOUS OUTLETS  65.11BR FURNISHING, DELIVERING AND INSTALLING BANDS, RODS, WASHERS, ETC., COMPLETE, FOR RESTRAINING JOINTS  66.21PS FURNISHING AND PLACING POLYETHYLENE SLEEVE  825.00  | EXTENDING HOUSE SERVICE WATER CONNECTIONS (EQUAL TO OR GREATER THAN 3-INCH DIAMETER)  64.13WC12  FURNISHING, DELIVERING AND INSTALLING WET CONNECTION SLEEVE ON 12-INCH WATER MAIN PIPE WITH VARIOUS OUTLETS  65.11BR  FURNISHING, DELIVERING AND INSTALLING BANDS, RODS, WASHERS, ETC., COMPLETE, FOR RESTRAINING JOINTS  65.21PS  FURNISHING AND PLACING POLYETHYLENE SLEEVE  825.00   | 64.12ESEG EXTENDING HOUSE SERVICE WATER CONNECTIONS (EQUAL TO OR GREATER THAN 3-INCH DIAMETER)  64.13WC12 FURNISHING, DELIVERING AND INSTALLING WET CONNECTION SLEEVE ON 12-INCH WATER MAIN PIPE WITH VARIOUS OUTLETS  65.11BR FURNISHING, DELIVERING AND INSTALLING BANDS, RODS, WASHERS, ETC., COMPLETE, FOR RESTRAINING JOINTS  65.21PS FURNISHING AND PLACING POLYETHYLENE SLEEVE  825.00   
   | 64.12ESEG EXTENDING HOUSE SERVICE WATER CONNECTIONS (EQUAL TO OR GREATER THAN 3-INCH DIAMETER) 64.13WC12 FURNISHING, DELIVERING AND INSTALLING WET CONNECTION SLEEVE ON 12-INCH WATER MAIN PIPE WITH VARIOUS OUTLETS 65.11BR FURNISHING, DELIVERING AND INSTALLING BANDS, RODS, WASHERS, ETC., COMPLETE, FOR RESTRAINING JOINTS 65.21PS FURNISHING AND PLACING POLYETHYLENE SLEEVE 66.21PS FURNISHING AND PLACING POLYETHYLENE SLEEVE   
  | 64.12ESEG  EXTENDING HOUSE SERVICE WATER CONNECTIONS (EQUAL TO OR GREATER THAN 3-INCH DIAMETER)  64.13WC12  FURNISHING, DELIVERING AND INSTALLING WET CONNECTION SLEEVE ON 12-INCH WATER MAIN PIPE WITH VARIOUS OUTLETS  65.11BR  FURNISHING, DELIVERING AND INSTALLING BANDS, RODS, WASHERS, ETC., COMPLETE, FOR RESTRAINING JOINTS  65.21PS  FURNISHING AND PLACING POLYETHYLENE SLEEVE  7.000   | 64.12ESEG EXTENDING HOUSE SERVICE WATER CONNECTIONS (EQUAL TO OR GREATER THAN 3-INCH DIAMETER)  64.13WC12 FURNISHING, DELIVERING AND INSTALLING WET CONNECTION SLEEVE ON 12-INCH WATER MAIN PIPE WITH VARIOUS OUTLETS  65.11BR FURNISHING, DELIVERING AND INSTALLING BANDS, RODS, WASHERS, ETC., COMPLETE, FOR RESTRAINING JOINTS  65.21PS FURNISHING AND PLACING POLYETHYLENE SLEEVE  62.21PS FURNISHING AND PLACING POLYETHYLENE SLEEVE  | 64.12ESEG EXTENDING HOUSE SERVICE WATER CONNECTIONS (EQUAL TO OR GREATER THAN 3-INCH DIAMETER)  64.13WC12 FURNISHING, DELIVERING AND INSTALLING WET CONNECTION SLEEVE ON 12-INCH WATER MAIN PIPE WITH VARIOUS OUTLETS 65.11BR FURNISHING, DELIVERING AND INSTALLING BANDS, RODS, WASHERS, ETC., COMPLETE, FOR RESTRAINING JOINTS 65.21PS FURNISHING AND PLACING POLYETHYLENE SLEEVE FURNISHING AND PLACING POLYETHYLENE SLEEVE   
   | 64.12ESEG  EXTENDING HOUSE SERVICE WATER CONNECTIONS (EQUAL TO OR GREATER THAN 3-INCH DIAMETER)  64.13WC12  FURNISHING, DELIVERING AND INSTALLING WET CONNECTION SLEEVE ON 12-INCH WATER MAIN PIPE WITH VARIOUS OUTLETS  65.11BR  FURNISHING, DELIVERING AND INSTALLING BANDS, RODS, WASHERS, ETC., COMPLETE, FOR RESTRAINING JOINTS  66.21PS  FURNISHING AND PLACING POLYETHYLENE SLEEVE  825.00  | 64.12ESEG EXTENDING HOUSE SERVICE WATER CONNECTIONS (EQUAL TO OR GREATER THAN 3-INCH DIAMETER) 64.13WC12 64.13WC12 FURNISHING, DELIVERING AND INSTALLING WET CONNECTION SLEEVE ON 12-INCH WATER MAIN PIPE WITH VARIOUS OUTLETS 65.11BR 65.21PS FURNISHING, DELIVERING AND INSTALLING BANDS, RODS, WASHERS, ETC., COMPLETE, FOR RESTRAINING JOINTS 65.21PS FURNISHING AND PLACING POLYETHYLENE SLEEVE 65.21PS FURNISHING AND PLACING POLYETHYLENE SLEEVE  | (EQUAL TO OR GREATER THAN 3-INCH DIAMETER)  64.12ESEG  EXTENDING HOUSE SERVICE WATER CONNECTIONS (EQUAL TO OR GREATER THAN 3-INCH DIAMETER)  64.13WC12  FURNISHING, DELIVERING AND INSTALLING WET CONNECTION SLEEVE ON 12-INCH WATER MAIN PIPE WITH VARIOUS OUTLETS  65.11BR  FURNISHING, DELIVERING AND INSTALLING BANDS, RODS, WASHERS, ETC., COMPLETE, FOR RESTRAINING JOINTS  65.21PS  FURNISHING AND PLACING POLYETHYLENE SLEEVE  65.21PS  FURNISHING AND PLACING POLYETHYLENE SLEEVE   | 64.12ESEG EXTENDING HOUSE SERVICE WATER CONNECTIONS (EQUAL TO OR GREATER THAN 3-INCH DIAMETER)  64.12ESEG EXTENDING HOUSE SERVICE WATER CONNECTIONS (EQUAL TO OR GREATER THAN 3-INCH DIAMETER)  64.13WC12 FURNISHING, DELIVERING AND INSTALLING WET CONNECTION SLEEVE ON 12-INCH WATER MAIN PIPE WITH VARIOUS OUTLETS  65.11BR FURNISHING, DELIVERING AND INSTALLING BANDS, RODS, WASHERS, ETC., COMPLETE, FOR RESTRAINING JOINTS  65.21PS FURNISHING AND PLACING POLYETHYLENE SLEEVE  66.21PS FURNISHING AND PLACING POLYETHYLENE SLEEVE  | CUTTING AND OFFSETTING HOUSE SERVICE WATER CONNECTIONS (EQUAL TO OR GREATER THAN 3-INCH DIAMETER)  64.12ESEG  EXTENDING HOUSE SERVICE WATER CONNECTIONS (EQUAL TO OR GREATER THAN 3-INCH DIAMETER)  64.13WC12  64.13WC12  FURNISHING, DELIVERING AND INSTALLING WET CONNECTION SLEEVE ON 12-INCH WATER MAIN PIPE WITH VARIOUS OUTLETS  65.11BR  65.21PS  FURNISHING, DELIVERING AND INSTALLING BANDS, RODS, WASHERS, ETC., COMPLETE, FOR RESTRAINING JOINTS  65.21PS  FURNISHING AND PLACING POLYETHYLENE SLEEVE  
  | CUTTING AND OFFSETTING HOUSE SERVICE WATER CONNECTIONS  64.12ESEG  EXTENDING HOUSE SERVICE WATER CONNECTIONS (EQUAL TO OR GREATER THAN 3-INCH DIAMETER)  64.13WC12  GAL13WC12  FURNISHING, DELIVERING AND INSTALLING WET CONNECTION SLEEVE ON 12-INCH WATER MAIN PIPE WITH VARIOUS OUTLETS  65.11BR  65.11BR  FURNISHING, DELIVERING AND INSTALLING BANDS, RODS, WASHERS, ETC., COMPLETE, FOR RESTRAINING JOINTS  66.21PS  FURNISHING AND PLACING POLYETHYLENE SLEEVE  66.21PS  FURNISHING AND PLACING POLYETHYLENE SLEEVE   | CUTTING AND OFFSETTING HOUSE SERVICE WATER CONNECTIONS  (EQUAL TO OR GREATER THAN 3-INCH DIAMETER)  (B4.12ESEG  EXTENDING HOUSE SERVICE WATER CONNECTIONS (EQUAL TO OR GREATER THAN 3-INCH DIAMETER)  (B4.13WC12  GA.13WC12  FURNISHING, DELIVERING AND INSTALLING WET CONNECTION  SLEEVE ON 12-INCH WATER MAIN PIPE WITH VARIOUS OUTLETS  (B5.11BR  FURNISHING, DELIVERING AND INSTALLING BANDS, RODS, WASHERS, ETC., COMPLETE, FOR RESTRAINING JOINTS  (B6.21PS)  FURNISHING AND PLACING POLYETHYLENE SLEEVE  (B6.21PS)  | CUTTING AND OFFSETTING HOUSE SERVICE WATER CONNECTIONS (EQUAL TO OR GREATER THAN 3-INCH DIAMETER)  64.12ESEG  EXTENDING HOUSE SERVICE WATER CONNECTIONS (EQUAL TO OR GREATER THAN 3-INCH DIAMETER)  64.13WC12  64.13WC12  FURNISHING, DELIVERING AND INSTALLING WET CONNECTION SLEEVE ON 12-INCH WATER MAIN PIPE WITH VARIOUS OUTLETS  65.11BR  65.21PS  FURNISHING, DELIVERING AND INSTALLING BANDS, RODS, WASHERS, ETC., COMPLETE, FOR RESTRAINING JOINTS  66.21PS  FURNISHING AND PLACING POLYETHYLENE SLEEVE   | 64.11EL WITHORAWING AND DELIVERING VARIOUS CASTINGS 64.11EL WITHORAWING AND DELIVERING VARIOUS CASTINGS 64.12COEG CUTTING AND OFFSETTING HOUSE SERVICES USING 1-12. GUITING AND OFFSETTING HOUSE SERVICE WATER CONNECTIONS (EQUAL TO OR GREATER THAN 3-INCH DIAMETER) 64.12ESEG EXTENDING HOUSE SERVICE WATER CONNECTIONS (EQUAL TO OR GREATER THAN 3-INCH DIAMETER) 64.13WC12 EXTENDING HOUSE SERVICE WATER CONNECTIONS (EQUAL TO OR GREATER THAN 3-INCH DIAMETER) 64.13WC12 EXTENDING HOUSE SERVICE WATER CONNECTIONS (EQUAL TO OR GREATER THAN 3-INCH DIAMETER) 64.13WC12 FURNISHING, DELIVERING AND INSTALLING WET CONNECTIONS 65.11BR FURNISHING, DELIVERING AND INSTALLING BANDS, RODGS, WASHERS, ETC., COMPLETE, FOR RESTRAINING JOINTS 65.21PS FURNISHING AND PLACING POLYTHYMENE SLEEVE   | 63.11VC         15.00         TONS         CIST           FURNISHING AND DELIVERING VARIOUS CASTINGS         15.00         TONS         CACH           64.11EL         5.00         EACH         EACH           64.12COFEG         CUTING AND DELIVERING HOUSE SERVICE WATER CONNECTIONS         25.00         L.F.           64.12COFEG         CUTING AND OFFSETTING HOUSE SERVICE WATER CONNECTIONS (EQUAL TO OR GREATER THAN SHICH DIAMETER)         10.00         L.F.           64.12ESEG         EXTENDING HOUSE SERVICE WATER CONNECTIONS (EQUAL TO OR GREATER THAN SHICH DIAMETER)         3.00         EACH           64.13WC12         STENDING HOUSE SERVICE WATER CONNECTIONS (EQUAL TO OR GREATER THAN SHICH DIAMETER)         3.00         EACH           66.11BR         FURNISHING, DELIVERING AND INSTALLING WET CONNECTION         3.00         L.F.           FURNISHING, DELIVERING AND INSTALLING BANDS, RODS, WASHERS, ETC., COMPLETE, FOR RESTRAINING JOINTS         4.6.           FURNISHING AND PLACING POLYFHYMENE SLEEVE         825.00         L.F.  
   | 63.11VC FURNISHING AND DELIVERING AND DELIVERING AND DELIVERING AND DELIVERING VARIOUS CASTINGS  64.11EL WITHDRAWING AND DELIVERING VARIOUS CASTINGS  64.11EL WITHDRAWING AND DELIVERING AND DELIVERING AND DELIVERING AND DELIVERING HOUSE SERVICES USING 1-1/2.  64.12COEG CUTTING AND OFFSETTING HOUSE SERVICE WATER CONNECTIONS (EQUAL TO OR GREATER THAN 3-INCH DIAMETER)  64.12ESEG EXTENDING HOUSE SERVICE WATER CONNECTIONS (EQUAL TO OR GREATER THAN 3-INCH DIAMETER)  64.13WC12  FURNISHING, DELIVERING AND INSTALLING BANDS, RODS, WASHERS, ETC., COMPLETE, FOR RESTRAINING JOINTS  66.11BR FURNISHING, DELIVERING AND INSTALLING BANDS, RODS, WASHERS, ETC., COMPLETE, FOR RESTRAINING JOINTS  66.21PS FURNISHING AND PLACING POLYFITM LENE SLEEVE  FURNISHING AND PLACING POLYFITM LENE SLEEVE  |
|  | FURNISHING, DELIVERING AND INSTALLING BANDS, RODS, WASHERS, ETC., COMPLETE, FOR RESTRAINING JOINTS  65.21 PS FURNISHING AND PLACING POLYETHYLENE SLEEVE  | 65.11BR FURNISHING, DELIVERING AND INSTALLING BANDS, RODS, WASHERS, ETC., COMPLETE, FOR RESTRAINING JOINTS 65.21PS FURNISHING AND PLACING POLYETHYLENE SLEEVE  | FURNISHING, DELIVERING AND INSTALLING WET CONNECTION SLEEVE ON 12-INCH WATER MAIN PIPE WITH VARIOUS OUTLETS  65.11BR FURNISHING, DELIVERING AND INSTALLING BANDS, RODS, WASHERS, ETC., COMPLETE, FOR RESTRAINING JOINTS  65.21PS FURNISHING AND PLACING POLYETHYLENE SLEEVE  | FURNISHING, DELIVERING AND INSTALLING WET CONNECTION SLEEVE ON 12-INCH WATER MAIN PIPE WITH VARIOUS OUTLETS  65.11BR FURNISHING, DELIVERING AND INSTALLING BANDS, RODS, WASHERS, ETC., COMPLETE, FOR RESTRAINING JOINTS  65.21PS FURNISHING AND PLACING POLYETHYLENE SLEEVE  825.00  
   | 64.13WC12  FURNISHING, DELIVERING AND INSTALLING WET CONNECTION SLEEVE ON 12-INCH WATER MAIN PIPE WITH VARIOUS OUTLETS  65.11BR  FURNISHING, DELIVERING AND INSTALLING BANDS, RODS, WASHERS, ETC., COMPLETE, FOR RESTRAINING JOINTS  65.21PS  FURNISHING AND PLACING POLYETHYLENE SLEEVE   | 64.13WC12 FURNISHING, DELIVERING AND INSTALLING WET CONNECTION SLEEVE ON 12-INCH WATER MAIN PIPE WITH VARIOUS OUTLETS 65.11BR FURNISHING, DELIVERING AND INSTALLING BANDS, RODS, WASHERS, ETC., COMPLETE, FOR RESTRAINING JOINTS 65.21PS FURNISHING AND PLACING POLYETHYLENE SLEEVE  | 64.13WC12 FURNISHING, DELIVERING AND INSTALLING WET CONNECTION SLEEVE ON 12-INCH WATER MAIN PIPE WITH VARIOUS OUTLETS 65.11BR FURNISHING, DELIVERING AND INSTALLING BANDS, RODS, WASHERS, ETC., COMPLETE, FOR RESTRAINING JOINTS 65.21PS FURNISHING AND PLACING POLYETHYLENE SLEEVE  | 64.13WC12 FURNISHING, DELIVERING AND INSTALLING WET CONNECTION SLEEVE ON 12-INCH WATER MAIN PIPE WITH VARIOUS OUTLETS  65.11BR FURNISHING, DELIVERING AND INSTALLING BANDS, RODS, WASHERS, ETC., COMPLETE, FOR RESTRAINING JOINTS  65.21PS FURNISHING AND PLACING POLYETHYLENE SLEEVE  | 64.13WC12 FURNISHING, DELIVERING AND INSTALLING WET CONNECTION SLEEVE ON 12-INCH WATER MAIN PIPE WITH VARIOUS OUTLETS  65.11BR FURNISHING, DELIVERING AND INSTALLING BANDS, RODS, WASHERS, ETC., COMPLETE, FOR RESTRAINING JOINTS  65.21PS FURNISHING AND PLACING POLYETHYLENE SLEEVE   
  | 64.13WC12 FURNISHING, DELIVERING AND INSTALLING WET CONNECTION SLEEVE ON 12-INCH WATER MAIN PIPE WITH VARIOUS OUTLETS 65.11BR FURNISHING, DELIVERING AND INSTALLING BANDS, RODS, WASHERS, ETC., COMPLETE, FOR RESTRAINING JOINTS 65.21PS FURNISHING AND PLACING POLYETHYLENE SLEEVE  | GA.13WC12  64.13WC12  FURNISHING, DELIVERING AND INSTALLING WET CONNECTION SLEEVE ON 12-INCH WATER MAIN PIPE WITH VARIOUS OUTLETS  65.11BR  FURNISHING, DELIVERING AND INSTALLING BANDS, RODS, WASHERS, ETC., COMPLETE, FOR RESTRAINING JOINTS  65.21PS  FURNISHING AND PLACING POLYETHYLENE SLEEVE  825.00  | GREATER THAN 3-INCH DIAMETER)  64.13WC12  FURNISHING, DELIVERING AND INSTALLING WET CONNECTION SLEEVE ON 12-INCH WATER MAIN PIPE WITH VARIOUS OUTLETS  65.11BR  FURNISHING, DELIVERING AND INSTALLING BANDS, RODS, WASHERS, ETC., COMPLETE, FOR RESTRAINING JOINTS  65.21PS  FURNISHING AND PLACING POLYETHYLENE SLEEVE  
   | EXTENDING HOUSE SERVICE WATER CONNECTIONS (EQUAL TO OR GREATER THAN 3-INCH DIAMETER)  64.13WC12  FURNISHING, DELIVERING AND INSTALLING WET
CONNECTION SLEEVE ON 12-INCH WATER MAIN PIPE WITH VARIOUS OUTLETS  65.11BR  FURNISHING, DELIVERING AND INSTALLING BANDS, RODS, WASHERS, ETC., COMPLETE, FOR RESTRAINING JOINTS  65.21PS  FURNISHING AND PLACING POLYETHYLENE SLEEVE   | EXTENDING HOUSE SERVICE WATER CONNECTIONS (EQUAL TO OR GREATER THAN 3-INCH DIAMETER)  64.13WC12  FURNISHING, DELIVERING AND INSTALLING WET CONNECTION SLEEVE ON 12-INCH WATER MAIN PIPE WITH VARIOUS OUTLETS  65.11BR  FURNISHING, DELIVERING AND INSTALLING BANDS, RODS, WASHERS, ETC., COMPLETE, FOR RESTRAINING JOINTS  66.21PS  FURNISHING AND PLACING POLYETHYLENE SLEEVE  825.00   | EXTENDING HOUSE SERVICE WATER CONNECTIONS (EQUAL TO OR GREATER THAN 3-INCH DIAMETER)  64.13WC12  FURNISHING, DELIVERING AND INSTALLING WET CONNECTION SLEEVE ON 12-INCH WATER MAIN PIPE WITH VARIOUS OUTLETS  65.11BR  FURNISHING, DELIVERING AND INSTALLING BANDS, RODS, WASHERS, ETC., COMPLETE, FOR RESTRAINING JOINTS  65.21PS  FURNISHING AND PLACING POLYETHYLENE SLEEVE  825.00   | 64.12ESEG EXTENDING HOUSE SERVICE WATER CONNECTIONS (EQUAL TO OR GREATER THAN 3-INCH DIAMETER)  64.13WC12 FURNISHING, DELIVERING AND INSTALLING WET CONNECTION SLEEVE ON 12-INCH WATER MAIN PIPE WITH VARIOUS OUTLETS  65.11BR FURNISHING, DELIVERING AND INSTALLING BANDS, RODS, WASHERS, ETC., COMPLETE, FOR RESTRAINING JOINTS  65.21PS FURNISHING AND PLACING POLYETHYLENE SLEEVE  825.00  
  | 64.12ESEG  EXTENDING HOUSE SERVICE WATER CONNECTIONS (EQUAL TO OR GREATER THAN 3-INCH DIAMETER)  64.13WC12  FURNISHING, DELIVERING AND INSTALLING WET CONNECTION SLEEVE ON 12-INCH WATER MAIN PIPE WITH VARIOUS OUTLETS  65.11BR  FURNISHING, DELIVERING AND INSTALLING BANDS, RODS, WASHERS, ETC., COMPLETE, FOR RESTRAINING JOINTS  66.21PS  FURNISHING AND PLACING POLYETHYLENE SLEEVE  62.21PS  FURNISHING AND PLACING POLYETHYLENE SLEEVE   
   | 64.12ESEG  EXTENDING HOUSE SERVICE WATER CONNECTIONS (EQUAL TO OR GREATER THAN 3-INCH DIAMETER)  64.13WC12  FURNISHING, DELIVERING AND INSTALLING WET CONNECTION SLEEVE ON 12-INCH WATER MAIN PIPE WITH VARIOUS OUTLETS  65.11BR  FURNISHING, DELIVERING AND INSTALLING BANDS, RODS, WASHERS, ETC., COMPLETE, FOR RESTRAINING JOINTS  65.21PS  FURNISHING AND PLACING POLYETHYLENE SLEEVE  7.000   | 64.12ESEG EXTENDING HOUSE SERVICE WATER CONNECTIONS (EQUAL TO OR GREATER THAN 3-INCH DIAMETER)  64.13WC12 FURNISHING, DELIVERING AND INSTALLING WET CONNECTION SLEEVE ON 12-INCH WATER MAIN PIPE WITH VARIOUS OUTLETS  65.11BR FURNISHING, DELIVERING AND INSTALLING BANDS, RODS, WASHERS, ETC., COMPLETE, FOR RESTRAINING JOINTS  66.21PS FURNISHING AND PLACING POLYETHYLENE SLEEVE  62.21PS FURNISHING AND PLACING POLYETHYLENE SLEEVE  | 64.12ESEG EXTENDING HOUSE SERVICE WATER CONNECTIONS (EQUAL TO OR GREATER THAN 3-INCH DIAMETER)  64.13WC12 FURNISHING, DELIVERING AND INSTALLING WET CONNECTION SLEEVE ON 12-INCH WATER MAIN PIPE WITH VARIOUS OUTLETS 65.11BR FURNISHING, DELIVERING AND INSTALLING BANDS, RODS, WASHERS, ETC., COMPLETE, FOR RESTRAINING JOINTS 66.21PS FURNISHING AND PLACING POLYETHYLENE SLEEVE FURNISHING AND PLACING POLYETHYLENE SLEEVE  
  | 64.12ESEG  EXTENDING HOUSE SERVICE WATER CONNECTIONS (EQUAL TO OR GREATER THAN 3-INCH DIAMETER)  64.13WC12  FURNISHING, DELIVERING AND INSTALLING WET CONNECTION SLEEVE ON 12-INCH WATER MAIN PIPE WITH VARIOUS OUTLETS  65.11BR  65.11BR  65.21PS  66.21PS  FURNISHING AND PLACING POLYETHYLENE SLEEVE  68.21PS  FURNISHING AND PLACING POLYETHYLENE SLEEVE   | 64.12ESEG EXTENDING HOUSE SERVICE WATER CONNECTIONS (EQUAL TO OR GREATER THAN 3-INCH DIAMETER) 64.13WC12 64.13WC12 FURNISHING, DELIVERING AND INSTALLING WET CONNECTION SLEEVE ON 12-INCH WATER MAIN PIPE WITH VARIOUS OUTLETS 65.11BR 65.21PS FURNISHING, DELIVERING AND INSTALLING BANDS, RODS, WASHERS, ETC., COMPLETE, FOR RESTRAINING JOINTS 65.21PS FURNISHING AND PLACING POLYETHYLENE SLEEVE 66.21PS FURNISHING AND PLACING POLYETHYLENE SLEEVE  | (EQUAL TO OR GREATER THAN 3-INCH DIAMETER)  64.12ESEG  EXTENDING HOUSE SERVICE WATER CONNECTIONS (EQUAL TO OR GREATER THAN 3-INCH DIAMETER)  64.13WC12  FURNISHING, DELIVERING AND INSTALLING WET CONNECTION SLEEVE ON 12-INCH WATER MAIN PIPE WITH VARIOUS OUTLETS  65.11BR  FURNISHING, DELIVERING AND INSTALLING BANDS, RODS, WASHERS, ETC., COMPLETE, FOR RESTRAINING JOINTS  66.21PS  FURNISHING AND PLACING POLYETHYLENE SLEEVE  68.21PS  FURNISHING AND PLACING POLYETHYLENE SLEEVE   | 64.12ESEG  EXTENDING HOUSE SERVICE WATER CONNECTIONS (EQUAL TO OR GREATER THAN 3-INCH DIAMETER)  64.12ESEG  EXTENDING HOUSE SERVICE WATER CONNECTIONS (EQUAL TO OR GREATER THAN 3-INCH DIAMETER)  64.13WC12  64.13WC12  FURNISHING, DELIVERING AND INSTALLING WET CONNECTION SLEEVE ON 12-INCH WATER MAIN PIPE WITH VARIOUS OUTLETS  65.11BR  65.21PS  65.21PS  FURNISHING AND PLACING POLYETHYLENE SLEEVE  66.21PS  FURNISHING AND PLACING POLYETHYLENE SLEEVE  | CUTTING AND OFFSETTING HOUSE SERVICE WATER CONNECTIONS (EQUAL TO OR GREATER THAN 3-INCH DIAMETER)  64.12ESEG  EXTENDING HOUSE SERVICE WATER CONNECTIONS (EQUAL TO OR GREATER THAN 3-INCH DIAMETER)  64.13WC12  64.13WC12  FURNISHING, DELIVERING AND INSTALLING WET CONNECTION SLEEVE ON 12-INCH WATER MAIN PIPE WITH VARIOUS OUTLETS  65.11BR  65.11BR  65.21PS  FURNISHING AND PLACING POLYETHYLENE SLEEVE  66.21PS  FURNISHING AND PLACING POLYETHYLENE SLEEVE  
   | CUTTING AND OFFSETTING HOUSE SERVICE WATER CONNECTIONS  (EQUAL TO OR GREATER THAN 3-INCH DIAMETER)  (A4.12ESEG  EXTENDING HOUSE SERVICE WATER CONNECTIONS (EQUAL TO OR GREATER THAN 3-INCH DIAMETER)  (A4.13WC12  EXTENDING HOUSE SERVICE WATER CONNECTIONS (EQUAL TO OR GREATER THAN 3-INCH DIAMETER)  (A4.13WC12  FURNISHING, DELIVERING AND INSTALLING WET CONNECTION  SLEEVE ON 12-INCH WATER MAIN PIPE WITH VARIOUS OUTLETS  (A5.11BR  FURNISHING, DELIVERING AND INSTALLING BANDS, RODS, WASHERS, ETC., COMPLETE, FOR RESTRAINING JOINTS  (A5.21PS  FURNISHING AND PLACING POLYETHYLENE SLEEVE  FURNISHING AND PLACING POLYETHYLENE SLEEVE   | CUTTING AND OFFSETTING HOUSE SERVICE WATER CONNECTIONS  (EQUAL TO OR GREATER THAN 3-INCH DIAMETER)  (B4.12ESEG  EXTENDING HOUSE SERVICE WATER CONNECTIONS (EQUAL TO OR GREATER THAN 3-INCH DIAMETER)  (B4.13WC12  GASTIBR  G5.11BR  G5.11BR  G5.11BR  FURNISHING, DELIVERING AND INSTALLING BANDS, RODS, WASHERS, ETC., COMPLETE, FOR RESTRAINING JOINTS  (B6.21PS)  FURNISHING AND PLACING POLYETHYLENE SLEEVE  (B7.00)   | CUTTING AND OFFSETTING HOUSE SERVICE WATER CONNECTIONS (EQUAL TO OR GREATER THAN 3-INCH DIAMETER)  64.12ESEG  EXTENDING HOUSE SERVICE WATER CONNECTIONS (EQUAL TO OR GREATER THAN 3-INCH DIAMETER)  64.13WC12  64.13WC12  64.13WC12  FURNISHING, DELIVERING AND INSTALLING WET CONNECTION SLEEVE ON 12-INCH WATER MAIN PIPE WITH VARIOUS OUTLETS  65.11BR  65.21PS  FURNISHING, DELIVERING AND INSTALLING BANDS, RODS, WASHERS, ETC., COMPLETE, FOR RESTRAINING JOINTS  65.21PS  FURNISHING AND PLACING POLYETHYLENE SLEEVE  | 64.11EL WITHORAWING AND DELIVERING VARIOUS CASTINGS  64.11EL WITHORAWING AND DELIVERING VARIOUS CASTINGS  64.12COEG CUTTING AND OFFSETTING HOUSE SERVICES USING 1-12.  GATION OR LARGER SCREW TAPS  64.12COEG CUTTING AND OFFSETTING HOUSE SERVICE WATER CONNECTIONS  (EQUAL TO OR GREATER THAN 3-INCH DIAMETER)  64.12ESEG EXTENDING HOUSE SERVICE WATER CONNECTIONS (EQUAL TO OR GREATER THAN 3-INCH DIAMETER)  64.13WC12  EXTENDING HOUSE SERVICE WATER CONNECTIONS (EQUAL TO OR GREATER THAN 3-INCH DIAMETER)  64.13WC12  FURNISHING, DELIVERING AND INSTALLING WET CONNECTION  SLEEVE ON 12-INCH WATER MAIN PIPE WITH VARIOUS OUTLETS  65.11BR  FURNISHING, DELIVERING AND INSTALLING BANDS, RODS, WASHERS, ETC., COMPLETE, FOR RESTRAINING JOINTS  66.21PS  FURNISHING AND PLACING POLYTHATENES SLEEVE  FURNISHING AND PLACING POLYTHATENES SLEEVE   | 64.12COEG CUTING AND DELIVERING AND USE SERVICE WATER CONNECTIONS (EQUAL TO OR GREATER THAN SHICH DIAMETER) SETENDING HOUSE SERVICE WATER CONNECTIONS (EQUAL TO OR GREATER THAN SHICH DIAMETER) SETENDING HOUSE SERVICE WATER CONNECTIONS (EQUAL TO OR GREATER THAN SHICH DIAMETER) SETENDING HOUSE SERVICE WATER CONNECTIONS (EQUAL TO OR GREATER THAN SHICH DIAMETER) SETENDING HOUSE SERVICE WATER CONNECTIONS (EQUAL TO OR GREATER THAN SHICH DIAMETER) SETENDING HOUSE SERVICE WATER CONNECTIONS (EQUAL TO OR GREATER THAN SHICH DIAMETER) SETENDING HOUSE SERVICE WATER CONNECTIONS (EQUAL TO OR GREATER THAN SHICH DIAMETER) SETENDING HOUSE SERVICE WATER CONNECTIONS (EQUAL TO OR GREATER THAN SHICH DIAMETER) SETENDING HOUSE SERVICE WATER CONNECTIONS (EQUAL TO OR GREATER THAN SHICH DIAMETER) SETENDING HOUSE SERVICE WATER CONNECTIONS (EQUAL TO OR GREATER THAN SHICH DIAMETER) SETENDING HOUSE SERVICE WATER CONNECTIONS (EQUAL TO OR GREATER THAN SHICH DIAMETER) SETENDING HOUSE SERVICE WATER CONNECTIONS (EQUAL TO OR GREATER THAN SHICH DIAMETER) SETENDING HOUSE SERVICE WATER CONNECTIONS (EQUAL TO OR GREATER THAN SHICH DIAMETER) SETENDING HOUSE SERVICE WATER CONNECTIONS (EQUAL TO OR GREATER THAN SHICH DIAMETER) SETENDING HOUSE SERVICE WATER CONNECTIONS (EQUAL TO OR GREATER THAN SHICH DIAMETER) SETENDING HOUSE SERVICE WATER CONNECTIONS (EQUAL TO OR GREATER THAN SHICH DIAMETER) SETENDING HOUSE SERVICE WATER CONNECTIONS (EQUAL TO OR GREATER THAN SHICH DIAMETER) SETENDING
HOUSE SERVICE WATER CONNECTIONS (EQUAL TO OR GREATER THAN SHICH DIAMETER) SETENDING HOUSE SERVICE WATER CONNECTIONS (EQUAL TO OR GREATER THAN SHICH DIAMETER) SETENDING HOUSE SERVICE WATER CONNECTIONS (EQUAL TO OR GREATER THAN SHICH DIAMETER) SETENDING HOUSE SERVICE WATER CONNECTIONS (EQUAL TO OR GREATER THAN SHICH DIAMETER) SETENDING HOUSE SERVICE WATER CONNECTIONS (EQUAL TO OR GREATER THAN SHICH DIAMETER) SETENDING HOUSE SERVICE WATER CONNECTIONS (EQUAL TO OR GREATER THAN SHICH DIAMETER THAN SHICH DIAMETER THAN SHICH DIAMETER THAN SHICH DIAMETER DIAMETER THAN SHICH DIAMETER DI | 63.11VC FURNISHING AND DELIVERING VARIOUS CASTINGS FURNISHING AND DELIVERING AND DELIVERING AND DELIVERING HOUSE SERVICES USING 1-1/2.  64.12CDEG CUTTING AND DEPLACING HOUSE SERVICE WATER CONNECTIONS FOR ALTABESEG EACH TON GREATER THAN 3-INCH DIAMETER) FURNISHING, DELIVERING AND INSTALLING BANDS, RODS, WASHERS, ETC., COMPLETE, FOR RESTRAINING, JOINTS FURNISHING, DELIVERING AND INSTALLING BANDS, RODS, WASHERS, ETC., COMPLETE, FOR RESTRAINING, JOINTS FURNISHING AND PLACING POLYETHYLENE SLEEVE FURNISHING AND PLACING POLYETHYLENE SLEEVE FURNISHING AND PLACING POLYETHYLENE SLEEVE  |
|  | FURNISHING, DELIVERING AND INSTALLING BANDS, RODS, WASHERS, ETC., COMPLETE, FOR RESTRAINING JOINTS  65.21 PS FURNISHING AND PLACING POLYETHYLENE SLEEVE  | 65.11BR FURNISHING, DELIVERING AND INSTALLING BANDS, RODS, WASHERS, ETC., COMPLETE, FOR RESTRAINING JOINTS 65.21PS FURNISHING AND PLACING POLYETHYLENE SLEEVE  | FURNISHING, DELIVERING AND INSTALLING WET CONNECTION SLEEVE ON 12-INCH WATER MAIN PIPE WITH VARIOUS OUTLETS  65.11BR FURNISHING, DELIVERING AND INSTALLING BANDS, RODS, WASHERS, ETC., COMPLETE, FOR RESTRAINING JOINTS  65.21PS FURNISHING AND PLACING POLYETHYLENE SLEEVE  | FURNISHING, DELIVERING AND INSTALLING WET CONNECTION SLEEVE ON 12-INCH WATER MAIN PIPE WITH VARIOUS OUTLETS  65.11BR FURNISHING, DELIVERING AND INSTALLING BANDS, RODS, WASHERS, ETC., COMPLETE, FOR RESTRAINING JOINTS  65.21PS FURNISHING AND PLACING POLYETHYLENE SLEEVE  
   | 64.13WC12  FURNISHING, DELIVERING AND INSTALLING WET CONNECTION SLEEVE ON 12-INCH WATER MAIN PIPE WITH VARIOUS OUTLETS  65.11BR  FURNISHING, DELIVERING AND INSTALLING BANDS, RODS, WASHERS, ETC., COMPLETE, FOR RESTRAINING JOINTS  65.21PS  FURNISHING AND PLACING POLYETHYLENE SLEEVE   | 64.13WC12 FURNISHING, DELIVERING AND INSTALLING WET CONNECTION SLEEVE ON 12-INCH WATER MAIN PIPE WITH VARIOUS OUTLETS  65.11BR FURNISHING, DELIVERING AND INSTALLING BANDS, RODS, WASHERS, ETC., COMPLETE, FOR RESTRAINING JOINTS  65.21PS FURNISHING AND PLACING POLYETHYLENE SLEEVE  | 64.13WC12  FURNISHING, DELIVERING AND INSTALLING WET CONNECTION SLEEVE ON 12-INCH WATER MAIN PIPE WITH VARIOUS OUTLETS  65.11BR FURNISHING, DELIVERING AND INSTALLING BANDS, RODS, WASHERS, ETC., COMPLETE, FOR RESTRAINING JOINTS  65.21PS FURNISHING AND PLACING POLYETHYLENE SLEEVE   | 64.13WC12 FURNISHING, DELIVERING AND INSTALLING WET CONNECTION SLEEVE ON 12-INCH WATER MAIN PIPE WITH VARIOUS OUTLETS  65.11BR FURNISHING, DELIVERING AND INSTALLING BANDS, RODS, WASHERS, ETC., COMPLETE, FOR RESTRAINING JOINTS  65.21PS FURNISHING AND PLACING POLYETHYLENE SLEEVE  | 64.13WC12 FURNISHING, DELIVERING AND INSTALLING WET CONNECTION SLEEVE ON 12-INCH WATER MAIN PIPE WITH VARIOUS OUTLETS 65.11BR FURNISHING, DELIVERING AND INSTALLING BANDS, RODS, WASHERS, ETC., COMPLETE, FOR RESTRAINING JOINTS 65.21PS FURNISHING AND PLACING POLYETHYLENE SLEEVE   
  | 64.13WC12 FURNISHING, DELIVERING AND INSTALLING WET CONNECTION SLEEVE ON 12-INCH WATER MAIN PIPE WITH VARIOUS OUTLETS 65.11BR FURNISHING, DELIVERING AND INSTALLING BANDS, RODS, WASHERS, ETC., COMPLETE, FOR RESTRAINING JOINTS 65.21PS FURNISHING AND PLACING POLYETHYLENE SLEEVE  | GA.13WC12  FURNISHING, DELIVERING AND INSTALLING WET CONNECTION SLEEVE ON 12-INCH WATER MAIN PIPE WITH VARIOUS OUTLETS  G5.11BR  FURNISHING, DELIVERING AND INSTALLING BANDS, RODS, WASHERS, ETC., COMPLETE, FOR RESTRAINING JOINTS  G5.21PS  FURNISHING AND PLACING POLYETHYLENE SLEEVE   | GREATER THAN 3-INCH DIAMETER)  64.13WC12  FURNISHING, DELIVERING AND INSTALLING WET CONNECTION SLEEVE ON 12-INCH WATER MAIN PIPE WITH VARIOUS OUTLETS  65.11BR  FURNISHING, DELIVERING AND INSTALLING BANDS, RODS, WASHERS, ETC., COMPLETE, FOR RESTRAINING JOINTS  65.21PS  FURNISHING AND PLACING POLYETHYLENE SLEEVE  
   | EXTENDING HOUSE SERVICE WATER CONNECTIONS (EQUAL TO OR GREATER THAN 3-INCH DIAMETER)  64.13WC12  FURNISHING, DELIVERING AND INSTALLING WET
CONNECTION SLEEVE ON 12-INCH WATER MAIN PIPE WITH VARIOUS OUTLETS  65.11BR  FURNISHING, DELIVERING AND INSTALLING BANDS, RODS, WASHERS, ETC., COMPLETE, FOR RESTRAINING JOINTS  65.21PS  FURNISHING AND PLACING POLYETHYLENE SLEEVE   | EXTENDING HOUSE SERVICE WATER CONNECTIONS (EQUAL TO OR GREATER THAN 3-INCH DIAMETER)  64.13WC12  FURNISHING, DELIVERING AND INSTALLING WET CONNECTION SLEEVE ON 12-INCH WATER MAIN PIPE WITH VARIOUS OUTLETS  65.11BR FURNISHING, DELIVERING AND INSTALLING BANDS, RODS, WASHERS, ETC., COMPLETE, FOR RESTRAINING JOINTS  66.21PS FURNISHING AND PLACING POLYETHYLENE SLEEVE  825.00   | EXTENDING HOUSE SERVICE WATER CONNECTIONS (EQUAL TO OR GREATER THAN 3-INCH DIAMETER)  64.13WC12  FURNISHING, DELIVERING AND INSTALLING WET CONNECTION SLEEVE ON 12-INCH WATER MAIN PIPE WITH VARIOUS OUTLETS  65.11BR  FURNISHING, DELIVERING AND INSTALLING BANDS, RODS, WASHERS, ETC., COMPLETE, FOR RESTRAINING JOINTS  66.21PS  FURNISHING AND PLACING POLYETHYLENE SLEEVE   | 64.12ESEG EXTENDING HOUSE SERVICE WATER CONNECTIONS (EQUAL TO OR GREATER THAN 3-INCH DIAMETER)  64.13WC12 FURNISHING, DELIVERING AND INSTALLING WET CONNECTION SLEEVE ON 12-INCH WATER MAIN PIPE WITH VARIOUS OUTLETS 65.11BR FURNISHING, DELIVERING AND INSTALLING BANDS, RODS, WASHERS, ETC., COMPLETE, FOR RESTRAINING JOINTS 65.21PS FURNISHING AND PLACING POLYETHYLENE SLEEVE  64.13WC12  1,000.00 FURNISHING AND PLACING POLYETHYLENE SLEEVE  
  | 64.12ESEG EXTENDING HOUSE SERVICE WATER CONNECTIONS (EQUAL TO OR GREATER THAN 3-INCH DIAMETER)  64.13WC12 FURNISHING, DELIVERING AND INSTALLING WET CONNECTION SLEEVE ON 12-INCH WATER MAIN PIPE WITH VARIOUS OUTLETS 65.11BR FURNISHING, DELIVERING AND INSTALLING BANDS, RODS, WASHERS, ETC., COMPLETE, FOR RESTRAINING JOINTS 66.21PS FURNISHING AND PLACING POLYETHYLENE SLEEVE FURNISHING AND PLACING POLYETHYLENE SLEEVE   
   | 64.12ESEG  EXTENDING HOUSE SERVICE WATER CONNECTIONS (EQUAL TO OR GREATER THAN 3-INCH DIAMETER)  64.13WC12  FURNISHING, DELIVERING AND INSTALLING WET CONNECTION SLEEVE ON 12-INCH WATER MAIN PIPE WITH VARIOUS OUTLETS  65.11BR  FURNISHING, DELIVERING AND INSTALLING BANDS, RODS, WASHERS, ETC., COMPLETE, FOR RESTRAINING JOINTS  66.21PS  FURNISHING AND PLACING POLYETHYLENE SLEEVE  66.21PS  FURNISHING AND PLACING POLYETHYLENE SLEEVE   | 64.12ESEG  EXTENDING HOUSE SERVICE WATER CONNECTIONS (EQUAL TO OR GREATER THAN 3-INCH DIAMETER)  64.13WC12  FURNISHING, DELIVERING AND INSTALLING WET CONNECTION SLEEVE ON 12-INCH WATER MAIN PIPE WITH VARIOUS OUTLETS  65.11BR  FURNISHING, DELIVERING AND INSTALLING BANDS, RODS, WASHERS, ETC., COMPLETE, FOR RESTRAINING JOINTS  65.21PS  FURNISHING AND PLACING POLYETHYLENE SLEEVE  66.21PS  FURNISHING AND PLACING POLYETHYLENE SLEEVE   | 64.12ESEG  EXTENDING HOUSE SERVICE WATER CONNECTIONS (EQUAL TO OR GREATER THAN 3-INCH DIAMETER)  64.13WC12  FURNISHING, DELIVERING AND INSTALLING WET CONNECTION SLEEVE ON 12-INCH WATER MAIN PIPE WITH VARIOUS OUTLETS  65.11BR  FURNISHING, DELIVERING AND INSTALLING BANDS, RODS, WASHERS, ETC., COMPLETE, FOR RESTRAINING JOINTS  65.21PS  FURNISHING AND PLACING POLYETHYLENE SLEEVE  7.000  
  | 64.12ESEG EXTENDING HOUSE SERVICE WATER CONNECTIONS (EQUAL TO OR GREATER THAN 3-INCH DIAMETER)  64.13WC12 FURNISHING, DELIVERING AND INSTALLING WET CONNECTION SLEEVE ON 12-INCH WATER MAIN PIPE WITH VARIOUS OUTLETS  65.11BR FURNISHING, DELIVERING AND INSTALLING BANDS, RODS, WASHERS, ETC., COMPLETE, FOR RESTRAINING JOINTS  65.21PS FURNISHING AND PLACING POLYETHYLENE SLEEVE  | 64.12ESEG  EXTENDING HOUSE SERVICE WATER CONNECTIONS (EQUAL TO OR GREATER THAN 3-INCH DIAMETER)  64.13WC12  64.13WC12  FURNISHING, DELIVERING AND INSTALLING WET CONNECTION SLEEVE ON 12-INCH WATER MAIN PIPE WITH VARIOUS OUTLETS  65.11BR  65.21PS  FURNISHING, DELIVERING AND INSTALLING BANDS, RODS, WASHERS, ETC., COMPLETE, FOR RESTRAINING JOINTS  66.21PS  FURNISHING AND PLACING POLYETHYLENE SLEEVE  67.11BR  68.21PS  FURNISHING AND PLACING POLYETHYLENE SLEEVE  | (EQUAL TO OR GREATER THAN 3-INCH DIAMETER)  64.12ESEG  EXTENDING HOUSE SERVICE WATER CONNECTIONS (EQUAL TO OR GREATER THAN 3-INCH DIAMETER)  64.13WC12  FURNISHING, DELIVERING AND INSTALLING WET CONNECTION SLEEVE ON 12-INCH WATER MAIN PIPE WITH VARIOUS OUTLETS  65.11BR  65.11BR  FURNISHING, DELIVERING AND INSTALLING BANDS, RODS, WASHERS, ETC., COMPLETE, FOR RESTRAINING JOINTS  66.21PS  FURNISHING AND PLACING POLYETHYLENE SLEEVE  FURNISHING AND PLACING POLYETHYLENE SLEEVE   | 64.12ESEG EXTENDING HOUSE SERVICE WATER CONNECTIONS GREATER THAN 3-INCH DIAMETER) GA.13WC12 FURNISHING, DELIVERING AND INSTALLING WET CONNECTION SLEEVE ON 12-INCH WATER MAIN PIPE WITH VARIOUS OUTLETS GS.11BR FURNISHING, DELIVERING AND INSTALLING BANDS, RODS, WASHERS, ETC., COMPLETE, FOR RESTRAINING JOINTS GS.21PS FURNISHING AND PLACING POLYETHYLENE SLEEVE FURNISHING AND PLACING POLYETHYLENE SLEEVE   | CUTTING AND OFFSETTING HOUSE SERVICE WATER CONNECTIONS (EQUAL TO OR GREATER THAN 3-INCH DIAMETER)  64.12ESEG  EXTENDING HOUSE SERVICE WATER CONNECTIONS (EQUAL TO OR GREATER THAN 3-INCH DIAMETER)  64.13WC12  64.13WC12  FURNISHING, DELIVERING AND INSTALLING WET CONNECTION SLEEVE ON 12-INCH WATER MAIN PIPE WITH VARIOUS OUTLETS  65.11BR  65.21PS  FURNISHING, DELIVERING AND INSTALLING BANDS, RODS, WASHERS, ETC., COMPLETE, FOR RESTRAINING JOINTS  65.21PS  FURNISHING AND PLACING POLYETHYLENE SLEEVE   
   | CUTTING AND OFFSETTING HOUSE SERVICE WATER CONNECTIONS  (EQUAL TO OR GREATER THAN 3-INCH DIAMETER)  (A4.12ESEG  EXTENDING HOUSE SERVICE WATER CONNECTIONS (EQUAL TO OR GREATER THAN 3-INCH DIAMETER)  (A4.13WC12  EXTENDING HOUSE SERVICE WATER CONNECTIONS (EQUAL TO OR GREATER THAN 3-INCH DIAMETER)  (A4.13WC12  EVENISHING, DELIVERING AND INSTALLING WET CONNECTION SLEEVE ON 12-INCH WATER MAIN PIPE WITH VARIOUS OUTLETS  (A5.11BR  EURNISHING, DELIVERING AND INSTALLING BANDS, RODS, WASHERS, ETC., COMPLETE, FOR RESTRAINING JOINTS  (A5.21PS)  FURNISHING AND PLACING POLYETHYLENE SLEEVE  FURNISHING AND PLACING POLYETHYLENE SLEEVE   | CUTTING AND OFFSETTING HOUSE SERVICE WATER CONNECTIONS  (EQUAL TO OR GREATER THAN 3-INCH DIAMETER)  64.12ESEG  EXTENDING HOUSE SERVICE WATER CONNECTIONS (EQUAL TO OR GREATER THAN 3-INCH DIAMETER)  64.13WC12  FURNISHING, DELIVERING AND INSTALLING WET CONNECTION  SLEEVE ON 12-INCH WATER MAIN PIPE WITH VARIOUS OUTLETS  65.11BR  65.11BR  FURNISHING, DELIVERING AND INSTALLING BANDS, RODS, WASHERS, ETC., COMPLETE, FOR RESTRAINING JOINTS  66.21PS  FURNISHING AND PLACING POLYETHYLENE SLEEVE  67.00   | CUTTING AND OFFSETTING HOUSE SERVICE WATER CONNECTIONS (EQUAL TO OR GREATER THAN 3-INCH DIAMETER)  64.12ESEG  EXTENDING HOUSE SERVICE WATER CONNECTIONS (EQUAL TO OR GREATER THAN 3-INCH DIAMETER)  64.13WC12  64.13WC12  FURNISHING, DELIVERING AND INSTALLING WET CONNECTION SLEEVE ON 12-INCH WATER MAIN PIPE WITH VARIOUS OUTLETS  65.11BR  65.21PS  FURNISHING, DELIVERING AND INSTALLING BANDS, RODS, WASHERS, ETC., COMPLETE, FOR RESTRAINING JOINTS  66.21PS  FURNISHING AND PLACING POLYETHYLENE SLEEVE   | 63.11VC FURNISHING AND DELIVERING VARIOUS CASTINGS FURNISHING AND DELIVERING VARIOUS CASTINGS FURNISHING AND DELIVERING VARIOUS CASTINGS  64.11EL WITHDRAWING AND DELIVERING HOUSE SERVICES USING 1-172- WITHDRAWING AND DESCRIPTIONE HOUSE SERVICE WATER CONNECTIONS (EQUAL TO OR GREATER THAN 3-INCH DIAMETER)  64.12ESEG EXTENDING HOUSE SERVICE WATER CONNECTIONS (EQUAL TO OR GREATER THAN 3-INCH DIAMETER)  64.12ESEG EXTENDING HOUSE SERVICE WATER CONNECTIONS (EQUAL TO OR GREATER THAN 3-INCH DIAMETER)  64.13WC12 FURNISHING, DELIVERING AND INSTALLING WET CONNECTION SLEEVE ON 12-INCH WATER MAIN PIPE WITH VARIOUS OUTLETS  65.11BR FURNISHING, DELIVERING AND INSTALLING BANDS, RODS, WASHERS, ETC., COMPLETE, FOR RESTRAINING JOINTS  66.21PS FURNISHING AND PLACING POLYFRYTENE SLEEVE FURNISHING AND PLACING POLYFRYTENE SLEEVE   | 64.12ESEG EXTENDING HOUSE SERVICE WATER CONNECTIONS (EQUAL TO OR GREATER THAN 3-INCH DAMETER) 64.13ESEG EXTENDING HOUSE SERVICE WATER CONNECTIONS (EQUAL TO OR GREATER THAN 3-INCH DAMETER) 64.13ESEG EXTENDING HOUSE SERVICE WATER CONNECTIONS (EQUAL TO OR GREATER THAN 3-INCH DAMETER) 64.12ESEG EXTENDING HOUSE SERVICE WATER CONNECTIONS (EQUAL TO OR GREATER THAN 3-INCH DAMETER) 64.13ESEG EXTENDING HOUSE SERVICE WATER CONNECTIONS (EQUAL TO OR GREATER THAN 3-INCH DAMETER) 64.13ESEG EXTENDING HOUSE SERVICE WATER CONNECTIONS (EQUAL TO OR GREATER THAN 3-INCH DAMETER) 65.11BR FULLISHING AND INSTALLING BANDS, RODS, WASHERS, ETC., COMPLETE, FOR RESTRAINING JOINTS 65.21PS FURNISHING AND PLACING POLYERY/LENE SLEENE   
  | 63.11VC FURNISHING AND DELIVERING VARIOUS CASTINGS FURNISHING AND DELIVERING AND DELIVERING AND DELIVERING AND DETECTIONS FURNISHING AND OFFSETTING HOUSE SERVICE WATER CONNECTIONS FOR 1.3 WC12 FURNISHING, DELIVERING AND INSTALLING WET CONNECTIONS FURNISHING, DELIVERING AND INSTALLING BANDS, RODS, WASHERS, ETC., COMPLETE, FOR RESTRAINING JOINTS FURNISHING, DELIVERING AND INSTALLING BANDS, RODS, WASHERS, ETC., COMPLETE, FOR RESTRAINING JOINTS FURNISHING AND PLACING POLYETHYLENE SLEEVE FURNISHING AND PLACING POLYETHYLENE SLEEVE   |
|  | FURNISHING, DELIVERING AND INSTALLING BANDS, RODS, WASHERS, ETC., COMPLETE, FOR RESTRAINING JOINTS  65.21 PS  EURNISHING AND PLACING POLYETHY FINESI FEVE  | 65.21PS  FURNISHING, DELIVERING AND INSTALLING BANDS, RODS, WASHERS, ETC., COMPLETE, FOR RESTRAINING JOINTS  65.21PS  FURNISHING AND PLACING POLYETHY FINESI FEVE  | FURNISHING, DELIVERING AND INSTALLING WET CONNECTION SLEEVE ON 12-INCH WATER MAIN PIPE WITH VARIOUS OUTLETS  65.11BR FURNISHING, DELIVERING AND INSTALLING BANDS, RODS, WASHERS, ETC., COMPLETE, FOR RESTRAINING JOINTS  65.21PS FURNISHING AND PLACING POLYETHYLENESIEFYE   | FURNISHING, DELIVERING AND INSTALLING WET CONNECTION SLEEVE ON 12-INCH WATER MAIN PIPE WITH VARIOUS OUTLETS  65.11BR FURNISHING, DELIVERING AND INSTALLING BANDS, RODS, WASHERS, ETC., COMPLETE, FOR RESTRAINING JOINTS  65.21PS FURNISHING AND PLACING POLYETHYLENESIEFYER  FURNISH PLACING POLYETHYLENESIEFYER  FURNISH PLACING POL | 64.13WC12 SLEEVE ON 12-INCH WATER MAIN PIPE WITH VARIOUS OUTLETS 65.11BR FURNISHING, DELIVERING AND INSTALLING BANDS, RODS, WASHERS, ETC., COMPLETE, FOR RESTRAINING JOINTS 65.21PS FURNISHING AND PLACING POLYETHY FINESI FEVE  
   | 64.13WC12  FURNISHING, DELIVERING AND INSTALLING WET CONNECTION SLEEVE ON 12-INCH WATER MAIN PIPE WITH VARIOUS OUTLETS  65.11BR  FURNISHING, DELIVERING AND INSTALLING BANDS, RODS, WASHERS, ETC., COMPLETE, FOR RESTRAINING JOINTS  65.21PS  FURNISHING AND PLACING POLYETHY ENESIEEVE  | 64.13WC12 FURNISHING, DELIVERING AND INSTALLING WET CONNECTION SLEEVE ON 12-INCH WATER MAIN PIPE WITH VARIOUS OUTLETS 65.11BR FURNISHING, DELIVERING AND INSTALLING BANDS, RODS, WASHERS, ETC., COMPLETE, FOR RESTRAINING JOINTS 65.21PS 65.21PS FURNISHING AND PLACING POLYETHY ENESTED ENTER   | 64.13WC12 FURNISHING, DELIVERING AND INSTALLING WET CONNECTION SLEEVE ON 12-INCH WATER MAIN PIPE WITH VARIOUS OUTLETS 65.11BR FURNISHING, DELIVERING AND INSTALLING BANDS, RODS, WASHERS, ETC., COMPLETE, FOR RESTRAINING JOINTS 65.21PS 65.21PS FURNISHING AND PLACING POLYETHY ENESTED ENTER   | 64.13WC12  FURNISHING, DELIVERING AND INSTALLING WET CONNECTION SLEEVE ON 12-INCH WATER MAIN PIPE WITH VARIOUS OUTLETS  65.11BR FURNISHING, DELIVERING AND INSTALLING BANDS, RODS, WASHERS, ETC., COMPLETE, FOR RESTRAINING JOINTS  65.21PS FURNISHING AND PLACING POLYETHY ENESS ENFOR  | 64.13WC12 FURNISHING, DELIVERING AND INSTALLING WET CONNECTION SLEEVE ON 12-INCH WATER MAIN PIPE WITH VARIOUS OUTLETS 65.11BR FURNISHING, DELIVERING AND INSTALLING BANDS, RODS, WASHERS, ETC., COMPLETE, FOR RESTRAINING JOINTS 65.21PS FURNISHING AND PLACING POLYETHY FINE SLEVE   
  | GAL13WC12 FURNISHING, DELIVERING AND INSTALLING WET CONNECTION SLEEVE ON 12-INCH WATER MAIN PIPE WITH VARIOUS OUTLETS G5.11BR FURNISHING, DELIVERING AND INSTALLING BANDS, RODS, WASHERS, ETC., COMPLETE, FOR RESTRAINING JOINTS G5.21PS FURNISHING AND PLACING POLYETHY FINE SLEVE FURNISHING AND PLACING POLYETHY FINE SLEVE   | GREATER THAN 3-INCH DIAMETER)  64.13WC12  FURNISHING, DELIVERING AND INSTALLING WET CONNECTION SLEEVE ON 12-INCH WATER MAIN PIPE WITH VARIOUS OUTLETS  65.11BR  FURNISHING, DELIVERING AND INSTALLING BANDS, RODS, WASHERS, ETC., COMPLETE, FOR RESTRAINING JOINTS  65.21PS  65.21PS  FURNISHING AND PLACING POLYETHY ENESTEDE  
  | EXTENDING HOUSE SERVICE WATER CONNECTIONS (EQUAL TO OR GREATER THAN 3-INCH DIAMETER)  64.13WC12  FURNISHING, DELIVERING AND INSTALLING WET CONNECTION SLEEVE ON 12-INCH WATER MAIN PIPE WITH VARIOUS OUTLETS  65.11BR  FURNISHING, DELIVERING AND INSTALLING BANDS, RODS, WASHERS, ETC., COMPLETE, FOR RESTRAINING JOINTS  65.21PS  FURNISHING AND PLACING POLYETHY ENESS ENFOR  
   | EXTENDING HOUSE SERVICE WATER CONNECTIONS (EQUAL TO OR GREATER THAN 3-INCH DIAMETER)  64.13WC12 FURNISHING, DELIVERING AND INSTALLING WET CONNECTION SLEEVE ON 12-INCH WATER MAIN PIPE WITH VARIOUS OUTLETS  65.11BR FURNISHING, DELIVERING AND INSTALLING BANDS, RODS, WASHERS, ETC., COMPLETE, FOR RESTRAINING JOINTS  65.21PS FURNISHING AND PLACING POLYETHYLENESIEFYER  66.21PS  66.21PS  66.21PS  66.21PS  67.00  68.21PS  68.21PS  68.21PS  68.21PS   | EXTENDING HOUSE SERVICE WATER CONNECTIONS (EQUAL TO OR GREATER THAN 3-INCH DIAMETER)  64.13WC12 FURNISHING, DELIVERING AND INSTALLING WET CONNECTION SLEEVE ON 12-INCH WATER MAIN PIPE WITH VARIOUS OUTLETS  65.11BR FURNISHING, DELIVERING AND INSTALLING BANDS, RODS, WASHERS, ETC., COMPLETE, FOR RESTRAINING JOINTS  65.21PS FURNISHING AND PLACING POLYETHYLENESIEFYER  66.21PS FURNISHING AND PLACING POLYETHYLENESIEFYER  67.1000.00 FURNISHING AND PLACING POLYETHYLENESIEFYER  68.21PS FURNISHING AND PLACING POLYETHYLENESIEFYER  68.21PS  | 64.12ESEG  EXTENDING HOUSE SERVICE WATER CONNECTIONS (EQUAL TO OR GREATER THAN 3-INCH DIAMETER)  64.13WC12  FURNISHING, DELIVERING AND INSTALLING WET CONNECTION SLEEVE ON 12-INCH WATER MAIN PIPE WITH VARIOUS OUTLETS  65.11BR  65.11BR  65.21PS  66.21PS  FURNISHING AND PLACING POLYETHYLENES I EDJE  68.21PS  68.21PS  68.21PS  68.21PS  68.21PS   
   | 64.12ESEG EXTENDING HOUSE SERVICE WATER CONNECTIONS (EQUAL TO OR GREATER THAN 3-INCH DIAMETER)  64.13WC12 FURNISHING, DELIVERING AND INSTALLING WET CONNECTION SLEEVE ON 12-INCH WATER MAIN PIPE WITH VARIOUS OUTLETS 65.11BR FURNISHING, DELIVERING AND INSTALLING BANDS, RODS, WASHERS, ETC., COMPLETE, FOR RESTRAINING JOINTS 65.21PS FURNISHING AND PLACING POLYETHYLENESIEFYER  64.13WC12  1.000.00  1.000.00  825.00  
  | 64.12ESEG  EXTENDING HOUSE SERVICE WATER CONNECTIONS (EQUAL TO OR GREATER THAN 3-INCH DIAMETER)  64.13WC12  FURNISHING, DELIVERING AND INSTALLING WET CONNECTION SLEEVE ON 12-INCH WATER MAIN PIPE WITH VARIOUS OUTLETS  65.11BR  65.11BR  65.21PS  66.21PS  FURNISHING AND PLACING POLYETHYLENES FEVE  65.21PS  66.21PS  67.000 PLACING POLYETHYLENES FEVE  68.21PS  68.21PS  68.21PS  69.21PS  | 64.12ESEG  EXTENDING HOUSE SERVICE WATER CONNECTIONS (EQUAL TO OR GREATER THAN 3-INCH DIAMETER)  64.13WC12  FURNISHING, DELIVERING AND INSTALLING WET CONNECTION SLEEVE ON 12-INCH WATER MAIN PIPE WITH VARIOUS OUTLETS  65.11BR  FURNISHING, DELIVERING AND INSTALLING BANDS, RODS, WASHERS, ETC., COMPLETE, FOR RESTRAINING JOINTS  65.21PS  65.21PS  FURNISHING AND PLACING POLYETHYLENES I EDJE  FURNISHING AND PLACING POLYETHYLENES I EDJE  FURNISHING AND PLACING POLYETHYLENES I EDJE  | 64.12ESEG EXTENDING HOUSE SERVICE WATER CONNECTIONS (EQUAL TO OR GREATER THAN 3-INCH DIAMETER) 64.13WC12 FURNISHING, DELIVERING AND INSTALLING WET CONNECTION SLEEVE ON 12-INCH WATER MAIN PIPE WITH VARIOUS OUTLETS 65.11BR FURNISHING, DELIVERING AND INSTALLING BANDS, RODS, WASHERS, ETC., COMPLETE, FOR RESTRAINING JOINTS 65.21PS FURNISHING AND PLACING POLYETHYLENESIEFYER 65.21PS FURNISHING AND PLACING POLYETHYLENESIEFYER 66.11BR  | 64.12ESEG  EXTENDING HOUSE SERVICE WATER CONNECTIONS (EQUAL TO OR GREATER THAN 3-INCH DIAMETER)  64.13WC12  FURNISHING, DELIVERING AND INSTALLING WET CONNECTION SLEEVE ON 12-INCH WATER MAIN PIPE WITH VARIOUS OUTLETS  65.11BR  65.11BR  65.21PS  66.21PS  FURNISHING AND PLACING POLYETHYLENES FEVE  65.21PS  66.21PS  68.21PS  69.21PS  
  | 64.12ESEG  EXTENDING HOUSE SERVICE WATER CONNECTIONS (EQUAL TO OR GREATER THAN 3-INCH DIAMETER)  64.13WC12  64.13WC12  FURNISHING, DELIVERING AND INSTALLING WET CONNECTION SLEEVE ON 12-INCH WATER MAIN PIPE WITH VARIOUS OUTLETS  65.11BR  65.11BR  65.21PS  65.21PS  FURNISHING AND PLACING POLYETHYLENES I ENFERT  | (EQUAL TO OR GREATER THAN 3-INCH DIAMETER)  64.12ESEG  EXTENDING HOUSE SERVICE WATER CONNECTIONS (EQUAL TO OR GREATER THAN 3-INCH DIAMETER)  64.13WC12  FURNISHING, DELIVERING AND INSTALLING WET CONNECTION SLEEVE ON 12-INCH WATER MAIN PIPE WITH VARIOUS OUTLETS  65.11BR  65.11BR  65.21PS  65.21PS  FURNISHING AND PLACING POLYETHYLENES I EDJE   | 64.12ESEG  EXTENDING HOUSE SERVICE WATER CONNECTIONS  GREATER THAN 3-INCH DIAMETER)  GREATER THAN 3-INCH DIAMETER THAN 5 I FOVE  GREATER THAN 5 INCH DIAMETER THAN 5 I FOVE  GREATER THAN 5 INCH DIAMETER THAN 5 I FOVE  GREATER THAN 5 INCH DIAMETER THAN 5 I FOVE  GREATER THAN 5 INCH DIAMETER THAN 5 I FOVE  GREATER THAN 5 INCH DIAMETER THAN 5 I FOVE  GREATER THAN 5 INCH DIAMETER THAN 5 I FOVE  GREATER THAN 5 INCH DIAM | CUTTING AND OFFSETTING HOUSE SERVICE WATER CONNECTIONS  (EQUAL TO OR GREATER THAN 3-INCH DIAMETER)  (EQUAL TO OR GREATER THAN 3-INCH DIAMETER THAN 3-INCH DIAMETER)  (EQUAL TO OR GREATER THAN 3-INCH DIAMETER THAN 3-INCH DIAMETER)  (EQUAL TO OR GREATER THAN 3-INCH DIAMETER THAN 3-INCH DIAMETER)  (EQUAL TO OR GREATER THAN 3-INCH DIAMETER THAN 3-INCH DIAMETER)  (EQUAL TO OR GREATER THAN 3-INCH DIAMETER THAN 3-INCH DIAMETER)  (EQUAL TO OR GREATER THAN 3-INCH DIAMETER THAN 3-INCH DIAMETER)  (EQUAL TO OR GREATER THAN 3-INCH DIAMETER THAN 3-INCH DIAMETER)  (EQUAL TO OR GREATER THAN 3-INCH DIAMETER THAN 3-INCH DIAMETER)  (EQUAL THAN 3-INCH DIAMETER THAN 3-INCH DIAM | CUTTING AND OFFSETTING HOUSE SERVICE WATER CONNECTIONS  (EQUAL TO OR GREATER THAN 3-INCH DIAMETER)  (64.12ESEG  EXTENDING HOUSE SERVICE WATER CONNECTIONS (EQUAL TO OR GREATER THAN 3-INCH DIAMETER)  (64.13WC12  FURNISHING, DELIVERING AND INSTALLING WET CONNECTION SLEEVE ON 12-INCH WATER MAIN PIPE WITH VARIOUS OUTLETS  (65.11BR  FURNISHING, DELIVERING AND INSTALLING BANDS, RODS, WASHERS, ETC., COMPLETE, FOR RESTRAINING JOINTS  (65.21PS  FURNISHING AND PLACING POLYETHYLENESIERVE   | CUTTING AND OFFSETTING HOUSE SERVICE WATER CONNECTIONS  (EQUAL TO OR GREATER THAN 3-INCH DIAMETER)  64.12ESEG  EXTENDING HOUSE SERVICE WATER CONNECTIONS (EQUAL TO OR GREATER THAN 3-INCH DIAMETER)  64.13WC12  64.13WC12  64.13WC12  64.13WC12  64.13WC12  65.11BR  65.11BR  65.11BR  65.11BR  65.21PS  65.21PS  65.21PS  65.21PS  66.21PS  68.12 FOR RESTRAINING JOINTS  68.21PS  68.21PS  68.21PS  68.21PS  68.21PS  68.21PS  68.21PS  68.21PS  68.21PS   | CUTTING AND OFFSETTING HOUSE SERVICE WATER CONNECTIONS (EQUAL TO OR GREATER THAN 3-INCH DIAMETER)  64.12ESEG  EXTENDING HOUSE SERVICE WATER CONNECTIONS (EQUAL TO OR GREATER THAN 3-INCH DIAMETER)  64.13WC12  64.13WC12  64.13WC12  64.13WC12  65.11BR  65.11BR  65.11BR  65.21PS  65.21PS  65.21PS  66.21PS  68.13WC3  69.13WC12  69.10WC12  69.10W | 64.11EL WITHORAWING AND DELIVERING VARIOUS CASTINGS  64.11EL WITHORAWING AND DELIVERING VARIOUS CASTINGS  64.12COGG CUTTING AND DEPLACING HOUSE SERVICES USING 1-1/2.  64.12COGG CUTTING AND OFSETTING HOUSE SERVICE WATER
CONNECTIONS (EQUAL TO OR GREATER THAN SHICH DIAMETER)  64.12ESEG EXTENDING HOUSE SERVICE WATER CONNECTIONS (EQUAL TO OR GREATER THAN SHICH DIAMETER)  64.12ESEG EXTENDING HOUSE SERVICE WATER CONNECTIONS (EQUAL TO OR GREATER THAN SHICH DIAMETER)  64.13ESEG EXTENDING HOUSE SERVICE WATER CONNECTIONS (EQUAL TO OR GREATER THAN SHICH DIAMETER)  64.13ESEG EXTENDING HOUSE SERVICE WATER CONNECTIONS (EQUAL TO OR GREATER THAN SHICH DIAMETER)  65.11BR FURNISHING, DELIVERING AND INSTALLING BANDS, RODS, WASHERS, ETC., COMPLETE, FOR RESTRAINING JOINTS.  66.21PS  66.21PS  66.21PS  66.21PS  66.21PS  66.21PS  66.21PS  67.0000  67.000  67.000  67.000  67.000  67.000  67.000  67.000  67. | 64.12ESEG EXTINCE EXAMINENTED AND DELIVERING VARIOUS CASTINGS EVALUESEGG EXTENDING HOUSE SERVICE WATER CONNECTIONS (EQUAL TO OR GREATER THAN 3-INCH DIAMETER) EXERCIDING HOUSE SERVICE WATER CONNECTIONS (EQUAL TO OR GREATER THAN 3-INCH DIAMETER) EXERCIDING HOUSE SERVICE WATER CONNECTIONS (EQUAL TO OR GREATER THAN 3-INCH DIAMETER) EXERCIDING HOUSE SERVICE WATER CONNECTIONS (EQUAL TO OR GREATER THAN 3-INCH DIAMETER) EXERCIDING HOUSE SERVICE WATER CONNECTIONS (EQUAL TO OR GREATER THAN 3-INCH DIAMETER) EXERCIDING HOUSE SERVICE WATER CONNECTIONS (EQUAL TO OR GREATER THAN 3-INCH DIAMETER) EXERCIDING HOUSE SERVICE WATER CONNECTIONS (EQUAL TO OR GREATER THAN 3-INCH DIAMETER) EXERCIDING HOUSE SERVICE WATER CONNECTIONS (EQUAL TO OR GREATER THAN 3-INCH DIAMETER)  EXERCIDING HOUSE SERVICE WATER CONNECTIONS (EQUAL TO OR GREATER THAN 3-INCH DIAMETER)  EXERCIDING HOUSE SERVICE WATER CONNECTIONS (EQUAL TO OR GREATER THAN 3-INCH DIAMETER)  EXERCIDING HOUSE SERVICE WATER CONNECTIONS (EQUAL TO OR GREATER THAN 3-INCH DIAMETER)  EXERCIDING HOUSE SERVICE WATER CONNECTIONS (EQUAL TO OR GREATER THAN 3-INCH DIAMETER)  EXERCIDING HOUSE SERVICE WATER CONNECTIONS (EQUAL TO OR GREATER THAN 3-INCH DIAMETER)  EXERCIDING HOUSE SERVICE WATER CONNECTIONS (EQUAL TO OR GREATER THAN 3-INCH DIAMETER)  EXERCIDING HOUSE SERVICE WATER CONNECTIONS (EQUAL TO OR GREATER THAN 3-INCH DIAMETER)  EXERCIDING HOUSE SERVICE WATER CONNECTIONS (EQUAL TO OR GREATER THAN 3-INCH DIAMETER)  EXERCIDING HOUSE SERVICE WATER CONNECTIONS (EQUAL TO OR GREATER THAN 3-INCH DIAMETER)  EXERCIDING HOUSE SERVICE WATER CONNECTIONS (EQUAL TO OR GREATER THAN 3-INCH DIAMETER)  EXERCIDING HOUSE SERVICE WATER CONNECTIONS (EQUAL TO OR GREATER THAN 3-INCH DIAMETER)  EXERCIDING HOUSE SERVICE WATER CONNECTIONS (EQUAL TO OR GREATER THAN 3-INCH DIAMETER)  EXERCIDING HOUSE SERVICE WATER CONNECTIONS (EQUAL TO OR GREATER THAN 3-INCH DIAMETER)  EXERCITED HOUSE SERVICE WATER CONNECTIONS (EQUAL TO OR GREATER THAN 3-INCH DIAMETER)  EXERCIDING HOUSE SERVICE WATER CONNECTIONS (EQUAL TO OR GREATER THAN | 63.11VC FURNISHING, DELIVERING AND DELIVERING HOUSE SERVICES USING 1-1/2.  64.11EL WITHORAWING AND DELIVERING VARIOUS CASTINGS  64.11EL WITHORAWING AND DELIVERING HOUSE SERVICES USING 1-1/2.  64.12COEG CUTTING AND OFFSETTING HOUSE SERVICES USING 1-1/2.  64.12COEG CUTTING AND OFFSETTING HOUSE SERVICES USING 1-1/2.  64.12ESEG CUTTING AND OFFSETTING HOUSE SERVICE WATER CONNECTIONS (EQUAL TO OR GREATER THAN 3-INCH DIAMETER)  64.12ESEG CUTTING AND OFFSETTING WET CONNECTIONS (EQUAL TO OR GREATER THAN 3-INCH DIAMETER)  64.13WC12  FURNISHING, DELIVERING AND INSTALLING WET CONNECTION SIEEVE ON 12-INCH WATER MAIN PIPE WITH VARIOUS OUTLETS (65.11BR FURNISHING, DELIVERING AND INSTALLING BANDS, RODS, WASHERS, ETC., COMPLETE, FOR RESTRAINING, JOHN TO SELVER AND PLACING POLYETHY ENESS ETC.  66.21PS  66.21PS  66.21PS  66.21PS  66.21PS  67.00  67.00  66.21PS  66.21PS  67.00  |
| LORINGAING AND PLACING POLITION SCHEVE   | FURNISHING, DELIVERING AND INSTALLING BANDS, RODS, WASHERS, ETC., COMPLETE, FOR RESTRAINING JOINTS  65.21 PS  65.21 PS  65.21 PS  65.21 PS  65.21 PS   | 65.21PS 65.11BR FURNISHING, DELIVERING AND INSTALLING BANDS, RODS, WASHERS, ETC., COMPLETE, FOR RESTRAINING JOINTS 65.21PS 65.21PS 65.21PS 65.21PS 65.21PS   | FURNISHING, DELIVERING AND INSTALLING WET CONNECTION SLEEVE ON 12-INCH WATER MAIN PIPE WITH VARIOUS OUTLETS  65.11BR FURNISHING, DELIVERING AND INSTALLING BANDS, RODS, WASHERS, ETC., COMPLETE, FOR RESTRAINING JOINTS 65.21PS 65.21PS 825.00   | FURNISHING, DELIVERING AND INSTALLING WET CONNECTION SLEEVE ON 12-INCH WATER MAIN PIPE WITH VARIOUS OUTLETS  65.11BR FURNISHING, DELIVERING AND INSTALLING BANDS, RODS, WASHERS, ETC., COMPLETE, FOR RESTRAINING JOINTS 65.21PS 65.21PS 825.00   
   | 65.21PS  64.13WC12  SLEVE ON 12-INCH WATER MAIN PIPE WITH VARIOUS OUTLETS  65.11BR  FURNISHING, DELIVERING AND INSTALLING BANDS, RODS, WASHERS, ETC., COMPLETE, FOR RESTRAINING JOINTS  65.21PS  65.21PS  825.00   | 64.13WC12  FURNISHING, DELIVERING AND INSTALLING WET CONNECTION SLEEVE ON 12-INCH WATER MAIN PIPE WITH VARIOUS OUTLETS  65.11BR  FURNISHING, DELIVERING AND INSTALLING BANDS, RODS, WASHERS, ETC., COMPLETE, FOR RESTRAINING JOINTS  65.21PS  65.21PS  825.00  | 64.13WC12 FURNISHING, DELIVERING AND INSTALLING WET CONNECTION SLEEVE ON 12-INCH WATER MAIN PIPE WITH VARIOUS OUTLETS  65.11BR FURNISHING, DELIVERING AND INSTALLING BANDS, RODS, WASHERS, ETC., COMPLETE, FOR RESTRAINING JOINTS 65.21PS 65.21PS 825.00   | 64.13WC12 FURNISHING, DELIVERING AND INSTALLING WET CONNECTION SLEEVE ON 12-INCH WATER MAIN PIPE WITH VARIOUS OUTLETS 65.11BR FURNISHING, DELIVERING AND INSTALLING BANDS, RODS, WASHERS, ETC., COMPLETE, FOR RESTRAINING JOINTS 65.21PS 65.21PS 825.00  | 64.13WC12  FURNISHING, DELIVERING AND INSTALLING WET CONNECTION SLEEVE ON 12-INCH WATER MAIN PIPE WITH VARIOUS OUTLETS  65.11BR  FURNISHING, DELIVERING AND INSTALLING BANDS, RODS, WASHERS, ETC., COMPLETE, FOR RESTRAINING JOINTS  65.21PS  65.21PS  825.00   
  | 64.13WC12 FURNISHING, DELIVERING AND INSTALLING WET CONNECTION SLEEVE ON 12-INCH WATER MAIN PIPE WITH VARIOUS OUTLETS 65.11BR FURNISHING, DELIVERING AND INSTALLING BANDS, RODS, WASHERS, ETC., COMPLETE, FOR RESTRAINING JOINTS 65.21PS 65.21PS 65.21PS 825.00  | GA.13WC12 FURNISHING, DELIVERING AND INSTALLING WET CONNECTION SLEEVE ON 12-INCH WATER MAIN PIPE WITH VARIOUS OUTLETS  65.11BR FURNISHING, DELIVERING AND INSTALLING BANDS, RODS, WASHERS, ETC., COMPLETE, FOR RESTRAINING JOINTS 65.21PS 65.21PS 65.21PS 66.21PS 66.21PS  | GREATER THAN 3-INCH DIAMETER)  64.13WC12  FURNISHING, DELIVERING AND INSTALLING WET CONNECTION SLEEVE ON 12-INCH WATER MAIN PIPE WITH VARIOUS OUTLETS  65.11BR  FURNISHING, DELIVERING AND INSTALLING BANDS, RODS, WASHERS, ETC., COMPLETE, FOR RESTRAINING JOINTS  65.21PS  65.21PS  65.21PS  65.21PS  65.21PS  65.21PS  65.21PS  65.21PS   
   | EXTENDING HOUSE SERVICE WATER CONNECTIONS (EQUAL TO OR GREATER THAN 3-INCH DIAMETER)  64.13WC12  FURNISHING, DELIVERING AND INSTALLING WET
CONNECTION SLEEVE ON 12-INCH WATER MAIN PIPE WITH VARIOUS OUTLETS  65.11BR  65.11BR  65.21PS   | EXTENDING HOUSE SERVICE WATER CONNECTIONS (EQUAL TO OR GREATER THAN 3-INCH DIAMETER)  64.13WC12 FURNISHING, DELIVERING AND INSTALLING WET CONNECTION SLEEVE ON 12-INCH WATER MAIN PIPE WITH VARIOUS OUTLETS  65.11BR FURNISHING, DELIVERING AND INSTALLING BANDS, RODS, WASHERS, ETC., COMPLETE, FOR RESTRAINING JOINTS  65.21PS   | EXTENDING HOUSE SERVICE WATER CONNECTIONS (EQUAL TO OR GREATER THAN 3-INCH DIAMETER)  64.13WC12 FURNISHING, DELIVERING AND INSTALLING WET CONNECTION SLEEVE ON 12-INCH WATER MAIN PIPE WITH VARIOUS OUTLETS  65.11BR FURNISHING, DELIVERING AND INSTALLING BANDS, RODS, WASHERS, ETC., COMPLETE, FOR RESTRAINING JOINTS  65.21PS  65.21PS  65.21PS  66.21PS  66.21PS  66.21PS  66.21PS  66.21PS  66.21PS  66.21PS  66.21PS  66.21PS  | 64.12ESEG  EXTENDING HOUSE SERVICE WATER CONNECTIONS (EQUAL TO OR GREATER THAN 3-INCH DIAMETER)  64.13WC12  FURNISHING, DELIVERING AND INSTALLING WET CONNECTION SLEEVE ON 12-INCH WATER MAIN PIPE WITH VARIOUS OUTLETS  65.11BR  65.11BR  65.21PS  
   | 64.12ESEG EXTENDING HOUSE SERVICE WATER CONNECTIONS (EQUAL TO OR GREATER THAN 3-INCH DIAMETER)  64.13WC12 FURNISHING, DELIVERING AND INSTALLING WET CONNECTION SLEEVE ON 12-INCH WATER MAIN PIPE WITH VARIOUS OUTLETS  65.11BR 65.11BR 65.21PS 66.21PS  
  | 64.12ESEG  EXTENDING HOUSE SERVICE WATER CONNECTIONS (EQUAL TO OR GREATER THAN 3-INCH DIAMETER)  64.13WC12  FURNISHING, DELIVERING AND INSTALLING WET CONNECTION SLEEVE ON 12-INCH WATER MAIN PIPE WITH VARIOUS OUTLETS  65.11BR  65.11BR  65.21PS  66.21PS  66.21PS  66.21PS  68.21PS  68.21PS  | 64.12ESEG EXTENDING HOUSE SERVICE WATER CONNECTIONS (EQUAL TO OR GREATER THAN 3-INCH DIAMETER) 64.13WC12 FURNISHING, DELIVERING AND INSTALLING WET CONNECTION SLEEVE ON 12-INCH WATER MAIN PIPE WITH VARIOUS OUTLETS 65.11BR 65.11BR 65.11BR 65.21PS 66.21PS   | 64.12ESEG EXTENDING HOUSE SERVICE WATER CONNECTIONS (EQUAL TO OR GREATER THAN 3-INCH DIAMETER)  64.13WC12 FURNISHING, DELIVERING AND INSTALLING WET CONNECTION SLEEVE ON 12-INCH WATER MAIN PIPE WITH VARIOUS OUTLETS  65.11BR 65.11BR 65.21PS 66.21PS | 64.12ESEG  EXTENDING HOUSE SERVICE WATER CONNECTIONS (EQUAL TO OR GREATER THAN 3-INCH DIAMETER)  64.13WC12  FURNISHING, DELIVERING AND INSTALLING WET CONNECTION SLEEVE ON 12-INCH WATER MAIN PIPE WITH VARIOUS OUTLETS  65.11BR  65.11BR  65.21PS  66.21PS  66.21PS  66.21PS  68.21PS  68.21PS  68.21PS  68.21PS  68.21PS  68.21PS  68.21PS  68.21PS  | 64.12ESEG EXTENDING HOUSE SERVICE WATER CONNECTIONS (EQUAL TO OR GREATER THAN 3-INCH DIAMETER) 64.13WC12 GAL13WC12 FURNISHING, DELIVERING AND INSTALLING WET CONNECTION SLEEVE ON 12-INCH WATER MAIN PIPE WITH VARIOUS OUTLETS 65.11BR FURNISHING, DELIVERING AND INSTALLING BANDS, RODS, WASHERS, ETC., COMPLETE, FOR RESTRAINING JOINTS 65.21PS 65.21PS 66.21PS  | 64.12ESEG EXTENDING HOUSE SERVICE WATER CONNECTIONS (EQUAL TO OR GREATER THAN 3-INCH DIAMETER) GAL13WC12 FURNISHING, DELIVERING AND INSTALLING WET CONNECTION SLEEVE ON 12-INCH WATER MAIN PIPE WITH VARIOUS OUTLETS G5.11BR HURNISHING, DELIVERING AND INSTALLING BANDS, RODS, WASHERS, ETC., COMPLETE, FOR RESTRAINING JOINTS G5.21PS G5.21PS G6.21PS G6.21P | 64.12ESEG  EXTENDING HOUSE SERVICE WATER CONNECTIONS (EQUAL TO OR GREATER THAN 3-INCH DIAMETER)  64.13WC12  GALT3WC12  FURNISHING, DELIVERING AND INSTALLING WET CONNECTION SLEEVE ON 12-INCH WATER MAIN PIPE WITH VARIOUS OUTLETS  65.11BR  65.11BR  66.21PS  66.21PS  68.21PS  
   | CUTTING AND OFFSETTING HOUSE SERVICE WATER CONNECTIONS  (EQUAL TO OR GREATER THAN 3-INCH DIAMETER)  (A4.12ESEG  EXTENDING HOUSE SERVICE WATER CONNECTIONS (EQUAL TO OR GREATER THAN 3-INCH DIAMETER)  (A4.13WC12  FURNISHING, DELIVERING AND INSTALLING WET CONNECTION SLEEVE ON 12-INCH WATER MAIN PIPE WITH VARIOUS OUTLETS  (A5.11BR  (A5.11BR  EURNISHING, DELIVERING AND INSTALLING BANDS, RODS, WASHERS, ETC., COMPLETE, FOR RESTRAINING JOINTS  (A5.21PS)  (A6.21PS)  (A6.12ESEG  (A6.13WC12  (A6.11WC12  (A6.11WC12  (A6.11WC12  (A6.11WC12  (A6.11WC12  (A6.11WC12  (A6.11WC12  (A6.11WC12  ( | CUTTING AND OFFSETTING HOUSE SERVICE WATER CONNECTIONS  (EQUAL TO OR GREATER THAN 3-INCH DIAMETER)  (A4.12ESEG  EXTENDING HOUSE SERVICE WATER CONNECTIONS (EQUAL TO OR GREATER THAN 3-INCH DIAMETER)  (A4.13WC12  EVENISHING, DELIVERING AND INSTALLING WET CONNECTION SLEEVE ON 12-INCH WATER MAIN PIPE WITH VARIOUS OUTLETS  (A5.11BR  EURNISHING, DELIVERING AND INSTALLING BANDS, RODS, WASHERS, ETC., COMPLETE, FOR RESTRAINING JOINTS  (A5.21PS)  (A6.12ESEG  10.000  10.000  11.000.00  11.000.00  11.000.00  11.000.00  11.000.00  11.000.00  11.000.00  11.000.00  11.000.00  11.000.00  11.000.00  11.000.00  11.000.00  11.000.00   | CUTTING AND OFFSETTING HOUSE SERVICE WATER CONNECTIONS  (EQUAL TO OR GREATER THAN 3-INCH DIAMETER)  64.12ESEG  EXTENDING HOUSE SERVICE WATER CONNECTIONS (EQUAL TO OR GREATER THAN 3-INCH DIAMETER)  64.13WC12  64.13WC12  64.13WC12  65.11BR  65.11BR  65.11BR  65.11BR  65.11BR  66.21PS  66.21PS  66.21PS  68.21PS   | CUTTING AND OFFSETTING HOUSE SERVICE WATER CONNECTIONS  (EQUAL TO OR GREATER THAN 3-INCH DIAMETER)  (EXAMPLE SERVICE WATER CONNECTIONS (EQUAL TO OR GREATER THAN 3-INCH DIAMETER)  (EXAMPLE SERVICE WATER CONNECTIONS (EQUAL TO OR GREATER THAN 3-INCH DIAMETER)  (EVALISHING, DELIVERING AND INSTALLING WET CONNECTION SLEEVE ON 12-INCH WATER MAIN PIPE WITH VARIOUS OUTLETS  (EXAMPLERS, ETC., COMPLETE, FOR RESTRAINING JOINTS  (EXAMPLERS, ETC., COMPLETE, FOR RESTRAINING JOINTS  (EXAMPLERS, ETC., COMPLETE, FOR RESTRAINING JOINTS  (EQUAL TO OR GREATER THAN 3-INCH DIAMETER)  (EQUAL TO OR GREATER THAN 3-INCH DIAMETER)  (EQUAL TO OR GREATER THAN 3-INCH DIAMETER)  (A)  | 64.11EL WITHORAWING AND DELIVERING VARIOUS CASTINGS  64.11EL WITHORAWING AND DELIVERING VARIOUS CASTINGS  64.12COPEG CUTING AND REPLACING HOUSE SERVICES USING 1-1/2.  64.12COPEG CUTING AND OFFSETTING HOUSE SERVICE WATER CONNECTIONS (EQUAL TO OR GREATER THAN 3-INCH DIAMETER))  64.12ESEG EXTENDING HOUSE SERVICE WATER CONNECTIONS (EQUAL TO OR GREATER THAN 3-INCH DIAMETER))  64.13ENCIA EXTENDING HOUSE SERVICE WATER CONNECTIONS (EQUAL TO OR GREATER THAN 3-INCH DIAMETER))  64.13WC12 FURNISHING, DELIVERING AND INSTALLING WET CONNECTION SLEEVE ON 12-INCH WATER MAIN PIPE WITH VARIOUS OUTLETS  65.11BR FURNISHING, DELIVERING AND INSTALLING BANDS, RODS, WASHERS, ETC., COMPLETE, POR RESTRAINING, JOINTS (WASHERS, ETC., COMPLETE, POR RESTRAINING, JOINTS)  66.21PS  66.21PS  66.21PS  66.21PS  66.21PS   | 64.11EL WITHOUSHING AND DELIVERING VARIOUS CASTINGS  64.11EL WITHORAWING AND DELIVERING VARIOUS CASTINGS  64.11EL WITHORAWING AND DELIVERING VARIOUS CASTINGS  64.12COEG  64.12COEG  64.12COEG  64.12COEG  64.12COEG  64.12COEG  64.13COEG  64.13COEG  64.13COUTING AND DELIVERING HOUSE SERVICES USING 1-1/2.  64.13COEG  64.13COEG  64.13WC12  64.13WC12  65.11BR  65.11BR  65.11BR  66.21PS  
   | 63.11VC FURNISHING AND DELIVERING VARIOUS CASTINGS FURNISHING AND DELIVERING AND DELIVERING AND DELIVERING FOR GREATER THAN 3-INCH DIAMETER)  64.12EDEG CUITING AND OFFSETTING HOUSE SERVICE WATER CONNECTIONS FOUNT TO OR GREATER THAN 3-INCH DIAMETER) 64.12EDEG CUITING AND OFFSETTING WATER CONNECTIONS FOUNT FOR GREATER THAN 3-INCH DIAMETER) 64.12EDEG CUITING AND OFFSETTING WATER CONNECTIONS FOUNT FOR GREATER THAN 3-INCH DIAMETER) 64.13EDEG EXTENDING HOUSE SERVICE WATER CONNECTIONS FOUNT FOR GREATER THAN 3-INCH DIAMETER) 64.13EDEG EXTENDING HOUSE SERVICE WATER CONNECTIONS FOUNT FOR GREATER THAN 3-INCH DIAMETER) 66.11BR FURNISHING, DELIVERING AND INSTALLING BANDS, RODS, WASHERS, ETC., COMPLETE, FOR RESTRAINING JOINTS FURNISHING, DELIVERING AND INSTALLING BANDS, RODS, WASHERS, ETC., COMPLETE, FOR RESTRAINING JOINTS FURNISHING, DELIVERING AND INSTALLING BANDS, RODS, WASHERS, ETC., COMPLETE, FOR RESTRAINING JOINTS FURNISHING, DELIVERING AND INSTALLING BANDS, RODS, BUSINGS, COMPLETE, FOR RESTRAINING JOINTS FURNISHING, DELIVERING AND INSTALLING BANDS, RODS, BUSINGS,  |
| I FURNISHING AND PLACING POLYETHYLENE SLEEVE   | FURNISHING, DELIVERING AND INSTALLING BANDS, RODS, WASHERS, ETC., COMPLETE, FOR RESTRAINING JOINTS  65.21PS  825.00  | 65.11BR FURNISHING, DELIVERING AND INSTALLING BANDS, RODS, WASHERS, ETC., COMPLETE, FOR RESTRAINING JOINTS 65.21PS 825.00  | FURNISHING, DELIVERING AND INSTALLING WET CONNECTION SLEEVE ON 12-INCH WATER MAIN PIPE WITH VARIOUS OUTLETS  65.11BR FURNISHING, DELIVERING AND INSTALLING BANDS, RODS, WASHERS, ETC., COMPLETE, FOR RESTRAINING JOINTS  65.21PS  825.00   | FURNISHING, DELIVERING AND INSTALLING WET CONNECTION SLEEVE ON 12-INCH WATER MAIN PIPE WITH VARIOUS OUTLETS  65.11BR FURNISHING, DELIVERING AND INSTALLING BANDS, RODS, WASHERS, ETC., COMPLETE, FOR RESTRAINING JOINTS  65.21PS  825.00   
   | 64.13WC12  FURNISHING, DELIVERING AND INSTALLING WET CONNECTION SLEEVE ON 12-INCH WATER MAIN PIPE WITH VARIOUS OUTLETS  65.11BR FURNISHING, DELIVERING AND INSTALLING BANDS, RODS, WASHERS, ETC., COMPLETE, FOR RESTRAINING JOINTS  65.21PS  825.00  | 64.13WC12  FURNISHING, DELIVERING AND INSTALLING WET CONNECTION SLEEVE ON 12-INCH WATER MAIN PIPE WITH VARIOUS OUTLETS  65.11BR  FURNISHING, DELIVERING AND INSTALLING BANDS, RODS, WASHERS, ETC., COMPLETE, FOR RESTRAINING JOINTS  65.21PS  825.00   | 64.13WC12 FURNISHING, DELIVERING AND INSTALLING WET CONNECTION SLEEVE ON 12-INCH WATER MAIN PIPE WITH VARIOUS OUTLETS 65.11BR FURNISHING, DELIVERING AND INSTALLING BANDS, RODS, WASHERS, ETC., COMPLETE, FOR RESTRAINING JOINTS 65.21PS 825.00  | 64.13WC12 FURNISHING, DELIVERING AND INSTALLING WET CONNECTION SLEEVE ON 12-INCH WATER MAIN PIPE WITH VARIOUS OUTLETS 65.11BR FURNISHING, DELIVERING AND INSTALLING BANDS, RODS, WASHERS, ETC., COMPLETE, FOR RESTRAINING JOINTS 65.21PS 825.00  | 64.13WC12  FURNISHING, DELIVERING AND INSTALLING WET CONNECTION SLEEVE ON 12-INCH WATER MAIN PIPE WITH VARIOUS OUTLETS  65.11BR FURNISHING, DELIVERING AND INSTALLING BANDS, RODS, WASHERS, ETC., COMPLETE, FOR RESTRAINING JOINTS  65.21PS  825.00   
  | 64.13WC12 FURNISHING, DELIVERING AND INSTALLING WET CONNECTION SLEVE ON 12-INCH WATER MAIN PIPE WITH VARIOUS OUTLETS  65.11BR FURNISHING, DELIVERING AND INSTALLING BANDS, RODS, WASHERS, ETC., COMPLETE, FOR RESTRAINING JOINTS  65.21PS  825.00  | GREATER THAN 3-INCH DIAMETER)  64.13WC12 FURNISHING, DELIVERING AND INSTALLING WET CONNECTION SLEEVE ON 12-INCH WATER MAIN PIPE WITH VARIOUS OUTLETS  65.11BR FURNISHING, DELIVERING AND INSTALLING BANDS, RODS, WASHERS, ETC., COMPLETE, FOR RESTRAINING JOINTS  65.21PS  825.00  | GREATER THAN 3-INCH DIAMETER)  64.13WC12 FURNISHING, DELIVERING AND INSTALLING WET CONNECTION SLEEVE ON 12-INCH WATER MAIN PIPE WITH VARIOUS OUTLETS  65.11BR FURNISHING, DELIVERING AND INSTALLING BANDS, RODS, WASHERS, ETC., COMPLETE, FOR RESTRAINING JOINTS  65.21PS  825.00  
   | 64.13WC12 FURNISHING, DELIVERING AND INSTALLING BANDS, RODS, WASHERS, ETC., COMPLETE, FOR RESTRAINING JOINTS  65.21PS  EXTENDING HOUSE SERVICE
WATER CONNECTION STEEVE ON 12-INCH WATER MAIN PIPE WITH VARIOUS OUTLETS  65.11BR  1,000.00  1,000.00  65.21PS  825.00   | EXTENDING HOUSE SERVICE WATER CONNECTIONS (EQUAL TO OR GREATER THAN 3-INCH DIAMETER)  64.13WC12 FURNISHING, DELIVERING AND INSTALLING WET CONNECTION SLEEVE ON 12-INCH WATER MAIN PIPE WITH VARIOUS OUTLETS  65.11BR FURNISHING, DELIVERING AND INSTALLING BANDS, RODS, WASHERS, ETC., COMPLETE, FOR RESTRAINING JOINTS  65.21PS  86.21PS  825.00  | EXTENDING HOUSE SERVICE WATER CONNECTIONS (EQUAL TO OR GREATER THAN 3-INCH DIAMETER)  64.13WC12 FURNISHING, DELIVERING AND INSTALLING WET CONNECTION SLEEVE ON 12-INCH WATER MAIN PIPE WITH VARIOUS OUTLETS  65.11BR FURNISHING, DELIVERING AND INSTALLING BANDS, RODS, WASHERS, ETC., COMPLETE, FOR RESTRAINING JOINTS  65.21PS  86.21PS  825.00  | 64.13WC12  GAL13WC12  FURNISHING, DELIVERING AND INSTALLING BANDS, RODS, WASHERS, ETC., COMPLETE, FOR RESTRAINING JOINTS  65.21PS  10.0000  10.0000  10.0000  10.0000  10.00000  10.000000  10.0000000  10.00000000  
  | 64.12ESEG EXTENDING HOUSE SERVICE WATER CONNECTIONS (EQUAL TO OR GREATER THAN 3-INCH DIAMETER)  64.13WC12 FURNISHING, DELIVERING AND INSTALLING WET CONNECTION SLEEVE ON 12-INCH WATER MAIN PIPE WITH VARIOUS OUTLETS  65.11BR FURNISHING, DELIVERING AND INSTALLING BANDS, RODS, WASHERS, ETC., COMPLETE, FOR RESTRAINING JOINTS  65.21PS  86.21PS  825.00  
   | 64.12ESEG  EXTENDING HOUSE SERVICE WATER CONNECTIONS (EQUAL TO OR GREATER THAN 3-INCH DIAMETER)  64.13WC12  FURNISHING, DELIVERING AND INSTALLING WET CONNECTION SLEEVE ON 12-INCH WATER MAIN PIPE WITH VARIOUS OUTLETS  65.11BR  FURNISHING, DELIVERING AND INSTALLING BANDS, RODS, WASHERS, ETC., COMPLETE, FOR RESTRAINING JOINTS  65.21PS  86.21PS  825.00   | 64.12ESEG EXTENDING HOUSE SERVICE WATER CONNECTIONS (EQUAL TO OR GREATER THAN 3-INCH DIAMETER) 64.13WC12 FURNISHING, DELIVERING AND INSTALLING WET CONNECTION SLEEVE ON 12-INCH WATER MAIN PIPE WITH VARIOUS OUTLETS 65.11BR FURNISHING, DELIVERING AND INSTALLING BANDS, RODS, WASHERS, ETC., COMPLETE, FOR RESTRAINING JOINTS 65.21PS 825.00   | 64.12ESEG EXTENDING HOUSE SERVICE WATER CONNECTIONS (EQUAL TO OR GREATER THAN 3-INCH DIAMETER) 64.13WC12 FURNISHING, DELIVERING AND INSTALLING WET CONNECTION SLEEVE ON 12-INCH WATER MAIN PIPE WITH VARIOUS OUTLETS 65.11BR 65.11BR 65.21PS 86.21PS 825.00   
  | 64.12ESEG  EXTENDING HOUSE SERVICE WATER CONNECTIONS (EQUAL TO OR GREATER THAN 3-INCH DIAMETER)  64.13WC12  FURNISHING, DELIVERING AND INSTALLING WET CONNECTION SLEEVE ON 12-INCH WATER MAIN PIPE WITH VARIOUS OUTLETS  65.11BR  FURNISHING, DELIVERING AND INSTALLING BANDS, RODS, WASHERS, ETC., COMPLETE, FOR RESTRAINING JOINTS  65.21PS  86.21PS  825.00   | 64.12ESEG EXTENDING HOUSE SERVICE WATER CONNECTIONS (EQUAL TO OR GREATER THAN 3-INCH DIAMETER) 64.13WC12 FURNISHING, DELIVERING AND INSTALLING WET CONNECTION SLEEVE ON 12-INCH WATER MAIN PIPE WITH VARIOUS OUTLETS 65.11BR 65.11BR FURNISHING, DELIVERING AND INSTALLING BANDS, RODS, WASHERS, ETC., COMPLETE, FOR RESTRAINING JOINTS 65.21PS 86.21PS 825.00   | (EQUAL TO OR GREATER THAN 3-INCH DIAMETER)  64.12ESEG  EXTENDING HOUSE SERVICE WATER CONNECTIONS (EQUAL TO OR GREATER THAN 3-INCH DIAMETER)  64.13WC12  64.13WC12  FURNISHING, DELIVERING AND INSTALLING WET CONNECTION SLEEVE ON 12-INCH WATER MAIN PIPE WITH VARIOUS OUTLETS  65.11BR  FURNISHING, DELIVERING AND INSTALLING BANDS, RODS, WASHERS, ETC., COMPLETE, FOR RESTRAINING JOINTS  65.21PS  825.00   | 64.12ESEG  EXTENDING HOUSE SERVICE WATER CONNECTIONS (EQUAL TO OR GREATER THAN 3-INCH DIAMETER)  64.13WC12  GAL13WC12  FURNISHING, DELIVERING AND INSTALLING WET CONNECTION SLEEVE ON 12-INCH WATER MAIN PIPE WITH VARIOUS OUTLETS  65.11BR  FURNISHING, DELIVERING AND INSTALLING BANDS, RODS, WASHERS, ETC., COMPLETE, FOR RESTRAINING JOINTS  65.21PS  66.21PS  825.00  | CUTTING AND OFFSETTING HOUSE SERVICE WATER CONNECTIONS  (EQUAL TO OR GREATER THAN 3-INCH DIAMETER)  64.12ESEG  EXTENDING HOUSE SERVICE WATER CONNECTIONS (EQUAL TO OR GREATER THAN 3-INCH DIAMETER)  64.13WC12  FURNISHING, DELIVERING AND INSTALLING WET CONNECTION SLEEVE ON 12-INCH WATER MAIN PIPE WITH VARIOUS OUTLETS  65.11BR  FURNISHING, DELIVERING AND INSTALLING BANDS, RODS, WASHERS, ETC., COMPLETE, FOR RESTRAINING JOINTS  65.21PS  825.00  
   | CUTTING AND OFFSETTING HOUSE SERVICE WATER CONNECTIONS  (EQUAL TO OR GREATER THAN 3-INCH DIAMETER)  (A4.12ESEG  EXTENDING HOUSE SERVICE WATER CONNECTIONS (EQUAL TO OR GREATER THAN 3-INCH DIAMETER)  (A4.13WC12  EVENISHING, DELIVERING AND INSTALLING WET CONNECTION SLEEVE ON 12-INCH WATER MAIN PIPE WITH VARIOUS OUTLETS  (A5.11BR  EURNISHING, DELIVERING AND INSTALLING BANDS, RODS, WASHERS, ETC., COMPLETE, FOR RESTRAINING JOINTS  (A5.21PS)  (A6.21PS)  (A6.21PS)  (A6.21PS)  (A6.21PS)  (A6.21PS)  | CUTTING AND OFFSETTING HOUSE SERVICE WATER CONNECTIONS  (EQUAL TO OR GREATER THAN 3-INCH DIAMETER)  64.12ESEG  EXTENDING HOUSE SERVICE WATER CONNECTIONS (EQUAL TO OR GREATER THAN 3-INCH DIAMETER)  64.13WC12  64.13WC12  64.13WC12  65.11BR  65.11BR  65.11BR  65.11BR  65.11BR  66.21PS  66.21PS  68.21PS   | CUTTING AND OFFSETTING HOUSE SERVICE WATER CONNECTIONS  (EQUAL TO OR GREATER THAN 3-INCH DIAMETER)  (EXALIZESEG  (EQUAL TO OR GREATER THAN 3-INCH DIAMETER)  (EXALIZEMENT THAN 3-INCH DIAMETER)  (EALIZEMENT THAN 3-INCH DIAMETER)  (EALIZEMENT THAN 3-INCH DIAMETER)  (EALIZEMENT THAN 3-INCH DIAMETER)  (EQUAL TO OR  (EQU | 63.11VC         FURNISHING AND DELIVERING VARIOUS CASTINGS         15.00         TONS           64.11EL         5.00         EACH         EACH           64.12COEG         L.F.         25.00         L.F.           64.12COEG         CUTING AND REPLACING HOUSE SERVICES USING 1-1/2-         25.00         L.F.           64.12COEG         CUTING AND OFFSETTING HOUSE SERVICE WATER CONNECTIONS (EQUAL TO OR GREATER THAN 3-INCH DAMETER)         10.00         L.F.           64.12ESEG         EXENDING HOUSE SERVICE WATER CONNECTIONS (EQUAL TO OR GREATER THAN 3-INCH DIAMETER)         3.00         L.F.           64.13WC12         SERVICE WATER CONNECTIONS (EQUAL TO OR GREATER THAN 3-INCH DIAMETER)         3.00         L.F.           65.11BR         HUNISHING, DELIVERING AND INSTALLING WET CONNECTION SIEDES TRAINING JOINTS         1,000.00         L.BS.           FURNISHING, DELIVERING AND INSTALLING BANDS, RODS, WASHERS, FICE, COMPLETE, FOR RESTRAINING JOINTS         425.00         L.F.           66.21PS         L.F.         L.F.         L.F.   | 63.11VC FURNISHING AND DELIVERING VARIOUS CASTINGS  64.11EL WITHDRAWING AND DELIVERING VARIOUS CASTINGS  64.12COEG  64.12COEG  64.12COEG  64.12COEG  64.12COEG  64.12COEG  64.12COEG  64.12COEG  64.13WC12  64.13WC12  65.00  64.17ESEG  64.13WC12  65.00  65.11BR  66.11BR  66.11BR  66.11BR  66.11BR  66.21PS  67.00PULETARING AND INSTALLING BANDS, RODS, WASHERS, FICE, COMPLETE, FOR RESTRAINING JOINTS MASHERS, FICE, FIRESTRAINING JOINTS MASHERS, FICE, FIRESTRAINING JOINTS MASHERS, FICE, FIRESTRAINING JOINTS MASHERS, FICE, FIRESTRAINING JOINTS MASHERS, FILESTRAINING JOINTS MASHERS, FILESTRAINING JOINTS MASHERS, FILESTRAINING JOINTS | ### CONTING AND DELIVERING VARIOUS CASTINGS  ### CONTING AND DELIVERING AND DELIVERING HOUSE SERVICES USING 1-12.  ### CONTING AND DELIVERING HOUSE SERVICES USING 1-12.  ### CONTING AND DELIVERING HOUSE SERVICE WATER CONNECTIONS  ### CONTING AND DELIVERING AND INSTALLING WET CONNECTIONS  ### CONTING AND DELIVERING AND INSTALLING WET CONNECTIONS  ### CONTING AND DELIVERING AND INSTALLING BANDS, RODS,  ### CONTING AND DELIVERING AND INSTALLING AND DELIVERING AND |
|  | FURNISHING, DELIVERING AND INSTALLING BANDS, RODS, WASHERS, ETC., COMPLETE, FOR RESTRAINING JOINTS  65.21PS  825.00  | 65.21PS  65.11BR  1,000.00 | FURNISHING, DELIVERING AND INSTALLING WET CONNECTION SLEEVE ON 12-INCH WATER MAIN PIPE WITH VARIOUS OUTLETS  65.11BR FURNISHING, DELIVERING AND INSTALLING BANDS, RODS, WASHERS, ETC., COMPLETE, FOR RESTRAINING JOINTS  65.21PS  825.00   | FURNISHING, DELIVERING AND INSTALLING WET CONNECTION SLEEVE ON 12-INCH WATER MAIN PIPE WITH VARIOUS OUTLETS  65.11BR FURNISHING, DELIVERING AND INSTALLING BANDS, RODS, WASHERS, ETC., COMPLETE, FOR RESTRAINING JOINTS  65.21PS 825.00  
   | 64.13WC12  FURNISHING, DELIVERING AND INSTALLING WET CONNECTION SLEEVE ON 12-INCH WATER MAIN PIPE WITH VARIOUS OUTLETS  65.11BR  FURNISHING, DELIVERING AND INSTALLING BANDS, RODS, WASHERS, ETC., COMPLETE, FOR RESTRAINING JOINTS  65.21PS  825.00   | 64.13WC12  FURNISHING, DELIVERING AND INSTALLING WET CONNECTION SLEEVE ON 12-INCH WATER MAIN PIPE WITH VARIOUS OUTLETS  65.11BR  FURNISHING, DELIVERING AND INSTALLING BANDS, RODS, WASHERS, ETC., COMPLETE, FOR RESTRAINING JOINTS  65.21PS  825.00   | 64.13WC12 FURNISHING, DELIVERING AND INSTALLING WET CONNECTION SLEEVE ON 12-INCH WATER MAIN PIPE WITH VARIOUS OUTLETS 65.11BR FURNISHING, DELIVERING AND INSTALLING BANDS, RODS, WASHERS, ETC., COMPLETE, FOR RESTRAINING JOINTS 65.21PS 825.00  | 64.13WC12 FURNISHING, DELIVERING AND INSTALLING WET CONNECTION SLEEVE ON 12-INCH WATER MAIN PIPE WITH VARIOUS OUTLETS  65.11BR FURNISHING, DELIVERING AND INSTALLING BANDS, RODS, WASHERS, ETC., COMPLETE, FOR RESTRAINING JOINTS  65.21PS  825.00   | 64.13WC12 FURNISHING, DELIVERING AND INSTALLING WET CONNECTION SLEEVE ON 12-INCH WATER MAIN PIPE WITH VARIOUS OUTLETS 65.11BR FURNISHING, DELIVERING AND INSTALLING BANDS, RODS, WASHERS, ETC., COMPLETE, FOR RESTRAINING JOINTS 65.21PS 825.00   
  | 64.13WC12 FURNISHING, DELIVERING AND INSTALLING WET CONNECTION SLEEVE ON 12-INCH WATER MAIN PIPE WITH VARIOUS OUTLETS 65.11BR FURNISHING, DELIVERING AND INSTALLING BANDS, RODS, WASHERS, ETC., COMPLETE, FOR RESTRAINING JOINTS 65.21PS 825.00  | GA.13WC12  64.13WC12  FURNISHING, DELIVERING AND INSTALLING WET CONNECTION SLEEVE ON 12-INCH WATER MAIN PIPE WITH VARIOUS OUTLETS  65.11BR  FURNISHING, DELIVERING AND INSTALLING BANDS, RODS, WASHERS, ETC., COMPLETE, FOR RESTRAINING JOINTS  65.21PS  825.00  | GREATER THAN 3-INCH DIAMETER)  64.13WC12 FURNISHING, DELIVERING AND INSTALLING WET CONNECTION SLEEVE ON 12-INCH WATER MAIN PIPE WITH VARIOUS OUTLETS 65.11BR FURNISHING, DELIVERING AND INSTALLING BANDS, RODS, WASHERS, ETC., COMPLETE, FOR RESTRAINING JOINTS 65.21PS 825.00   
   | 64.13WC12 64.13WC12 65.11BR 65.11BR 65.21PS 66.21PS  EXTENDING HOUSE SERVICE WATER CONNECTIONS (EQUAL TO OR GREATER THAN 3-INCH DIAMETER) 3.00
3.00 1.000.00 1.000.00 1.000.00 1.000.00 825.00   | EXTENDING HOUSE SERVICE WATER CONNECTIONS (EQUAL TO OR GREATER THAN 3-INCH DIAMETER.)  64.13WC12  FURNISHING, DELIVERING AND INSTALLING WET CONNECTION SLEEVE ON 12-INCH WATER MAIN PIPE WITH VARIOUS OUTLETS  65.11BR  FURNISHING, DELIVERING AND INSTALLING BANDS, RODS, WASHERS, ETC., COMPLETE, FOR RESTRAINING JOINTS  65.21PS  825.00  | EXTENDING HOUSE SERVICE WATER CONNECTIONS (EQUAL TO OR GREATER THAN 3-INCH DIAMETER)  64.13WC12 FURNISHING, DELIVERING AND INSTALLING WET CONNECTION SLEEVE ON 12-INCH WATER MAIN PIPE WITH VARIOUS OUTLETS  65.11BR FURNISHING, DELIVERING AND INSTALLING BANDS, RODS, WASHERS, ETC., COMPLETE, FOR RESTRAINING JOINTS  65.21PS  825.00   | 64.12ESEG EXTENDING HOUSE SERVICE WATER CONNECTIONS (EQUAL TO OR GREATER THAN 3-INCH DIAMETER)  64.13WC12 FURNISHING, DELIVERING AND INSTALLING WET CONNECTION SLEEVE ON 12-INCH WATER MAIN PIPE WITH VARIOUS OUTLETS  65.11BR FURNISHING, DELIVERING AND INSTALLING BANDS, RODS, WASHERS, ETC., COMPLETE, FOR RESTRAINING JOINTS  66.21PS  825.00   
  | 64.12ESEG EXTENDING HOUSE SERVICE WATER CONNECTIONS (EQUAL TO OR GREATER THAN 3-INCH DIAMETER) 64.13WC12 FURNISHING, DELIVERING AND INSTALLING WET CONNECTION SLEEVE ON 12-INCH WATER MAIN PIPE WITH VARIOUS OUTLETS 65.11BR HURNISHING, DELIVERING AND INSTALLING BANDS, RODS, WASHERS, ETC., COMPLETE, FOR RESTRAINING JOINTS 65.21PS 825.00   
   | 64.12ESEG  EXTENDING HOUSE SERVICE WATER CONNECTIONS (EQUAL TO OR GREATER THAN 3-INCH DIAMETER)  64.13WC12  FURNISHING, DELIVERING AND INSTALLING WET CONNECTION SLEEVE ON 12-INCH WATER MAIN PIPE WITH VARIOUS OUTLETS  65.11BR  FURNISHING, DELIVERING AND INSTALLING BANDS, RODS, WASHERS, ETC., COMPLETE, FOR RESTRAINING JOINTS  66.21PS  825.00  | 64.12ESEG EXTENDING HOUSE SERVICE WATER CONNECTIONS (EQUAL TO OR GREATER THAN 3-INCH DIAMETER)  64.13WC12 FURNISHING, DELIVERING AND INSTALLING WET CONNECTION SLEEVE ON 12-INCH WATER MAIN PIPE WITH VARIOUS OUTLETS  65.11BR FURNISHING, DELIVERING AND INSTALLING BANDS, RODS, WASHERS, ETC., COMPLETE, FOR RESTRAINING JOINTS  66.21PS  825.00   | 64.12ESEG EXTENDING HOUSE SERVICE WATER CONNECTIONS (EQUAL TO OR GREATER THAN 3-INCH DIAMETER)  64.13WC12 FURNISHING, DELIVERING AND INSTALLING WET CONNECTION SLEEVE ON 12-INCH WATER MAIN PIPE WITH VARIOUS OUTLETS  65.11BR FURNISHING, DELIVERING AND INSTALLING BANDS, RODS, WASHERS, ETC., COMPLETE, FOR RESTRAINING JOINTS  66.21PS  825.00  
  | 64.12ESEG  EXTENDING HOUSE SERVICE WATER CONNECTIONS (EQUAL TO OR GREATER THAN 3-INCH DIAMETER)  64.13WC12  FURNISHING, DELIVERING AND INSTALLING WET CONNECTION SLEEVE ON 12-INCH WATER MAIN PIPE WITH VARIOUS OUTLETS  65.11BR  FURNISHING, DELIVERING AND INSTALLING BANDS, RODS, WASHERS, ETC., COMPLETE, FOR RESTRAINING JOINTS  65.21PS  825.00  | 64.12ESEG EXTENDING HOUSE SERVICE WATER CONNECTIONS (EQUAL TO OR GREATER THAN 3-INCH DIAMETER) 64.13WC12 64.13WC12 FURNISHING, DELIVERING AND INSTALLING WET CONNECTION SLEEVE ON 12-INCH WATER MAIN PIPE WITH VARIOUS OUTLETS 65.11BR FURNISHING, DELIVERING AND INSTALLING BANDS, RODS, WASHERS, ETC., COMPLETE, FOR RESTRAINING JOINTS 66.21PS 825.00   | (EQUAL TO OR GREATER THAN 3-INCH DIAMETER)  64.12ESEG  EXTENDING HOUSE SERVICE WATER CONNECTIONS (EQUAL TO OR GREATER THAN 3-INCH DIAMETER)  64.13WC12  FURNISHING, DELIVERING AND INSTALLING WET CONNECTION SLEEVE ON 12-INCH WATER MAIN PIPE WITH VARIOUS OUTLETS  65.11BR  65.11BR  66.21PS  825.00   | 64.12ESEG EXTENDING HOUSE SERVICE WATER CONNECTIONS (EQUAL TO OR GREATER THAN 3-INCH DIAMETER)  64.12ESEG EXTENDING HOUSE SERVICE WATER CONNECTIONS (EQUAL TO OR GREATER THAN 3-INCH DIAMETER)  64.13WC12 FURNISHING, DELIVERING AND INSTALLING WET CONNECTION SLEEVE ON 12-INCH WATER MAIN PIPE WITH VARIOUS OUTLETS  65.11BR FURNISHING, DELIVERING AND INSTALLING BANDS, RODS, WASHERS, ETC., COMPLETE, FOR RESTRAINING JOINTS  66.21PS  825.00   | CUTTING AND OFFSETTING HOUSE SERVICE WATER CONNECTIONS  (EQUAL TO OR GREATER THAN 3-INCH DIAMETER)  (EQUAL TO OR GREATER THAN 3-INCH DIAMETER)  EXTENDING HOUSE SERVICE WATER CONNECTIONS (EQUAL TO OR GREATER THAN 3-INCH DIAMETER)  (EQUAL THAN 3-INCH DIAMETER THAN 3-INCH DIAMETER)   | CUTTING AND OFFSETTING HOUSE SERVICE WATER CONNECTIONS  64.12ESEG  EXTENDING HOUSE SERVICE WATER CONNECTIONS (EQUAL TO OR GREATER THAN 3-INCH DIAMETER)  64.13WC12  FURNISHING, DELIVERING AND INSTALLING WET CONNECTION SLEEVE ON 12-INCH WATER MAIN PIPE WITH VARIOUS OUTLETS  65.11BR  65.21PS  CUTTING AND OFFSETTING HOUSE SERVICE WATER THAN 3-INCH DIAMETER)  1,000.00  FURNISHING, DELIVERING AND INSTALLING BANDS, RODS, WASHERS, ETC., COMPLETE, FOR RESTRAINING JOINTS  65.21PS  825.00   
   | CUTTING AND OFFSETTING HOUSE SERVICE WATER CONNECTIONS  64.12ESEG  EXTENDING HOUSE SERVICE WATER CONNECTIONS (EQUAL TO OR GREATER THAN 3-INCH DIAMETER)  64.13WC12  64.13WC12  64.13WC12  64.13WC12  65.11BR  65.11BR  65.21PS  CUTTING AND INSTALLING WET CONNECTION  1,000.00  FURNISHING, DELIVERING AND INSTALLING BANDS, RODS, WASHERS, ETC., COMPLETE, FOR RESTRAINING JOINTS  65.21PS  825.00   | CUTTING AND OFFSETTING HOUSE SERVICE WATER CONNECTIONS (EQUAL TO OR GREATER THAN 3-INCH DIAMETER)  64.12ESEG  EXTENDING HOUSE SERVICE WATER CONNECTIONS (EQUAL TO OR GREATER THAN 3-INCH DIAMETER)  64.13WC12  64.13WC12  FURNISHING, DELIVERING AND INSTALLING WET CONNECTION SLEEVE ON 12-INCH WATER MAIN PIPE WITH VARIOUS OUTLETS  65.11BR  65.21PS  66.21PS  825.00   | 63.11VC         FURNISHING AND DELIVERING VARIOUS CASTINGS         15.00         TONS           64.11EL         5.00         EACH         EACH           WITH DRAWING AND REPLACING HOUSE SERVICES USING 1-1/2-         25.00         L.F.           64.12COEG         25.00         L.F.           COLTINIG AND OFFSETTING HOUSE SERVICE WATER CONNECTIONS         10.00         L.F.           COLTINIG AND OFFSETTING HOUSE SERVICE WATER CONNECTIONS         10.00         L.F.           COLTINIG AND OFFSETTING HOUSE SERVICE WATER CONNECTIONS (EQUAL TO OR GREATER THAN 3-INCH DIAMETER)         10.00         L.F.           64.12ESEG         BATISHING HOUSE SERVICE WATER CONNECTIONS (EQUAL TO OR GREATER THAN 3-INCH DIAMETER)         3.00         EACH           64.13WC12         SHEVE ON 12-INCH WATER MAIN PIPE WITH VARIOUS OUTLETS         1,000.00         L.BS.           65.11BR         FURNISHING, DELIVERING AND INSTALLING BANDS, RODS, WASHERS, ETC., COMPLETE, FOR RESTRAINING JOINTS         1,000.00         L.F.   | 63.11VC FURNISHING AND DELIVERING VARIOUS CASTINGS  64.11EL WITHORAWING AND DELIVERING VARIOUS CASTINGS  64.12COEG CUTTING AND OFFSETTING HOUSE SERVICES USING 1-17- CUTTING AND OFFSETTING HOUSE SERVICE WATER CONNECTIONS CALTURED CA | ### CONTRICT |
|  | FURNISHING, DELIVERING AND INSTALLING BANDS, RODS, WASHERS, ETC., COMPLETE, FOR RESTRAINING JOINTS 65.21PS 825.00  | 65.11BR FURNISHING, DELIVERING AND INSTALLING BANDS, RODS, WASHERS, ETC., COMPLETE, FOR RESTRAINING JOINTS 65.21PS 825.00  | FURNISHING, DELIVERING AND INSTALLING WET CONNECTION SLEEVE ON 12-INCH WATER MAIN PIPE WITH VARIOUS OUTLETS  65.11BR FURNISHING, DELIVERING AND INSTALLING BANDS, RODS, WASHERS, ETC., COMPLETE, FOR RESTRAINING JOINTS  65.21PS 825.00  | FURNISHING, DELIVERING AND INSTALLING WET CONNECTION SLEEVE ON 12-INCH WATER MAIN PIPE WITH VARIOUS OUTLETS  65.11BR FURNISHING, DELIVERING AND INSTALLING BANDS, RODS, WASHERS, ETC., COMPLETE, FOR RESTRAINING JOINTS  65.21PS  825.00   
   | 64.13WC12  FURNISHING, DELIVERING AND INSTALLING WET CONNECTION SLEEVE ON 12-INCH WATER MAIN PIPE WITH VARIOUS OUTLETS  65.11BR  FURNISHING, DELIVERING AND INSTALLING BANDS, RODS, WASHERS, ETC., COMPLETE, FOR RESTRAINING JOINTS  65.21PS  825.00   | 64.13WC12 FURNISHING, DELIVERING AND INSTALLING WET CONNECTION SLEEVE ON 12-INCH WATER MAIN PIPE WITH VARIOUS OUTLETS 65.11BR FURNISHING, DELIVERING AND INSTALLING BANDS, RODS, WASHERS, ETC., COMPLETE, FOR RESTRAINING JOINTS 65.21PS 825.00  | 64.13WC12 FURNISHING, DELIVERING AND INSTALLING WET CONNECTION SLEEVE ON 12-INCH WATER MAIN PIPE WITH VARIOUS OUTLETS 65.11BR FURNISHING, DELIVERING AND INSTALLING BANDS, RODS, WASHERS, ETC., COMPLETE, FOR RESTRAINING JOINTS 65.21PS 825.00  | 64.13WC12 FURNISHING, DELIVERING AND INSTALLING WET CONNECTION SLEEVE ON 12-INCH WATER MAIN PIPE WITH VARIOUS OUTLETS 65.11BR FURNISHING, DELIVERING AND INSTALLING BANDS, RODS, WASHERS, ETC., COMPLETE, FOR RESTRAINING JOINTS 65.21PS 825.00  | 64.13WC12 FURNISHING, DELIVERING AND INSTALLING WET CONNECTION SLEEVE ON 12-INCH WATER MAIN PIPE WITH VARIOUS OUTLETS 65.11BR FURNISHING, DELIVERING AND INSTALLING BANDS, RODS, WASHERS, ETC., COMPLETE, FOR RESTRAINING JOINTS 65.21PS 825.00   
  | 64.13WC12 FURNISHING, DELIVERING AND INSTALLING WET CONNECTION SLEEVE ON 12-INCH WATER MAIN PIPE WITH VARIOUS OUTLETS 65.11BR FURNISHING, DELIVERING AND INSTALLING BANDS, RODS, WASHERS, ETC., COMPLETE, FOR RESTRAINING JOINTS 65.21PS 825.00  | GA.13WC12  GA.13WC12  FURNISHING, DELIVERING AND INSTALLING WET CONNECTION SLEEVE ON 12-INCH WATER MAIN PIPE WITH VARIOUS OUTLETS  G5.11BR  FURNISHING, DELIVERING AND INSTALLING BANDS, RODS, WASHERS, ETC., COMPLETE, FOR RESTRAINING JOINTS  G5.21PS  G6.21PS  G8.21PS  | GREATER THAN 3-INCH DIAMETER)  64.13WC12  FURNISHING, DELIVERING AND INSTALLING WET CONNECTION SLEEVE ON 12-INCH WATER MAIN PIPE WITH VARIOUS OUTLETS  65.11BR  FURNISHING, DELIVERING AND INSTALLING BANDS, RODS, WASHERS, ETC., COMPLETE, FOR RESTRAINING JOINTS  65.21PS  825.00  
   | EXTENDING HOUSE SERVICE WATER CONNECTIONS (EQUAL TO OR GREATER THAN 3-INCH DIAMETER)  64.13WC12  FURNISHING, DELIVERING AND INSTALLING WET
CONNECTION SLEEVE ON 12-INCH WATER MAIN PIPE WITH VARIOUS OUTLETS  65.11BR FURNISHING, DELIVERING AND INSTALLING BANDS, RODS, WASHERS, ETC., COMPLETE, FOR RESTRAINING JOINTS  65.21PS  825.00  | EXTENDING HOUSE SERVICE WATER CONNECTIONS (EQUAL TO OR GREATER THAN 3-INCH DIAMETER)  64.13WC12  FURNISHING, DELIVERING AND INSTALLING WET CONNECTION SLEEVE ON 12-INCH WATER MAIN PIPE WITH VARIOUS OUTLETS  65.11BR FURNISHING, DELIVERING AND INSTALLING BANDS, RODS, WASHERS, ETC., COMPLETE, FOR RESTRAINING JOINTS  66.21PS  825.00  | EXTENDING HOUSE SERVICE WATER CONNECTIONS (EQUAL TO OR GREATER THAN 3-INCH DIAMETER)  64.13WC12  FURNISHING, DELIVERING AND INSTALLING WET CONNECTION SLEEVE ON 12-INCH WATER MAIN PIPE WITH VARIOUS OUTLETS  65.11BR  FURNISHING, DELIVERING AND INSTALLING BANDS, RODS, WASHERS, ETC., COMPLETE, FOR RESTRAINING JOINTS  66.21PS  825.00   | 64.12ESEG EXTENDING HOUSE SERVICE WATER CONNECTIONS (EQUAL TO OR GREATER THAN 3-INCH DIAMETER)  64.13WC12 FURNISHING, DELIVERING AND INSTALLING WET CONNECTION SLEEVE ON 12-INCH WATER MAIN PIPE WITH VARIOUS OUTLETS  65.11BR FURNISHING, DELIVERING AND INSTALLING BANDS, RODS, WASHERS, ETC., COMPLETE, FOR RESTRAINING JOINTS  66.21PS  825.00   
  | 64.12ESEG EXTENDING HOUSE SERVICE WATER CONNECTIONS (EQUAL TO OR GREATER THAN 3-INCH DIAMETER)  64.13WC12 FURNISHING, DELIVERING AND INSTALLING WET CONNECTION SLEEVE ON 12-INCH WATER MAIN PIPE WITH VARIOUS OUTLETS 65.11BR FURNISHING, DELIVERING AND INSTALLING BANDS, RODS, WASHERS, ETC., COMPLETE, FOR RESTRAINING JOINTS 66.21PS 825.00  
   | 64.12ESEG  EXTENDING HOUSE SERVICE WATER CONNECTIONS (EQUAL TO OR GREATER THAN 3-INCH DIAMETER)  64.13WC12  FURNISHING, DELIVERING AND INSTALLING WET CONNECTION SLEEVE ON 12-INCH WATER MAIN PIPE WITH VARIOUS OUTLETS  65.11BR  FURNISHING, DELIVERING AND INSTALLING BANDS, RODS, WASHERS, ETC., COMPLETE, FOR RESTRAINING JOINTS  66.21PS  825.00  | 64.12ESEG EXTENDING HOUSE SERVICE WATER CONNECTIONS (EQUAL TO OR GREATER THAN 3-INCH DIAMETER)  64.13WC12 FURNISHING, DELIVERING AND INSTALLING WET CONNECTION SLEEVE ON 12-INCH WATER MAIN PIPE WITH VARIOUS OUTLETS  65.11BR FURNISHING, DELIVERING AND INSTALLING BANDS, RODS, WASHERS, ETC., COMPLETE, FOR RESTRAINING JOINTS  66.21PS  825.00   | 64.12ESEG EXTENDING HOUSE SERVICE WATER CONNECTIONS (EQUAL TO OR GREATER THAN 3-INCH DIAMETER)  64.13WC12 FURNISHING, DELIVERING AND INSTALLING WET CONNECTION SLEEVE ON 12-INCH WATER MAIN PIPE WITH VARIOUS OUTLETS 65.11BR FURNISHING, DELIVERING AND INSTALLING BANDS, RODS, WASHERS, ETC., COMPLETE, FOR RESTRAINING JOINTS 66.21PS  825.00  
  | 64.12ESEG EXTENDING HOUSE SERVICE WATER CONNECTIONS (EQUAL TO OR GREATER THAN 3-INCH DIAMETER)  64.13WC12 FURNISHING, DELIVERING AND INSTALLING WET CONNECTION SLEEVE ON 12-INCH WATER MAIN PIPE WITH VARIOUS OUTLETS  65.11BR FURNISHING, DELIVERING AND INSTALLING BANDS, RODS, WASHERS, ETC., COMPLETE, FOR RESTRAINING JOINTS  66.21PS  825.00   | 64.12ESEG EXTENDING HOUSE SERVICE WATER CONNECTIONS (EQUAL TO OR GREATER THAN 3-INCH DIAMETER) 64.13WC12 64.13WC12 FURNISHING, DELIVERING AND INSTALLING WET CONNECTION SLEEVE ON 12-INCH WATER MAIN PIPE WITH VARIOUS OUTLETS 65.11BR FURNISHING, DELIVERING AND INSTALLING BANDS, RODS, WASHERS, ETC., COMPLETE, FOR RESTRAINING JOINTS 66.21PS 825.00   | (EQUAL TO OR GREATER THAN 3-INCH DIAMETER)  64.12ESEG  EXTENDING HOUSE SERVICE WATER CONNECTIONS (EQUAL TO OR GREATER THAN 3-INCH DIAMETER)  64.13WC12  FURNISHING, DELIVERING AND INSTALLING WET CONNECTION SLEEVE ON 12-INCH WATER MAIN PIPE WITH VARIOUS OUTLETS  65.11BR  FURNISHING, DELIVERING AND INSTALLING BANDS, RODS, WASHERS, ETC., COMPLETE, FOR RESTRAINING JOINTS  66.21PS  825.00  | 64.12ESEG EXTENDING HOUSE SERVICE WATER CONNECTIONS GREATER THAN 3-INCH DIAMETER) GA.13WC12 FURNISHING, DELIVERING AND INSTALLING WET CONNECTION SLEEVE ON 12-INCH WATER MAIN PIPE WITH VARIOUS OUTLETS GS.11BR FURNISHING, DELIVERING AND INSTALLING BANDS, RODS, WASHERS, ETC., COMPLETE, FOR RESTRAINING JOINTS GS.21PS GS.21PS  GA.12ESEG 10.00  10.0 | CUTTING AND OFFSETTING HOUSE SERVICE WATER CONNECTIONS  (EQUAL TO OR GREATER THAN 3-INCH DIAMETER)  (EQUAL TO OR GREATER THAN 3-INCH DIAMETER)  EXTENDING HOUSE SERVICE WATER CONNECTIONS (EQUAL TO OR GREATER THAN 3-INCH DIAMETER)  (EQUAL THAN 3-INCH DIAMETER)  (EQUAL THAN 3-INCH DIAMETER THAN 3-INCH DIAMETER)  (EQUAL THAN 3-INCH DIAMETER)  (EQUAL THAN 3-INCH DIAMETER THAN 3-INCH DIAMETER)  (EQUAL THAN 3-INCH DIAMETER)  (E | CUTTING AND OFFSETTING HOUSE SERVICE WATER CONNECTIONS  64.12ESEG  EXTENDING HOUSE SERVICE WATER CONNECTIONS (EQUAL TO OR GREATER THAN 3-INCH DIAMETER)  64.13WC12  GAEATER THAN 3-INCH DIAMETER)  64.13WC12  FURNISHING, DELIVERING AND INSTALLING WET CONNECTION SLEEVE ON 12-INCH WATER MAIN PIPE WITH VARIOUS OUTLETS  65.11BR  65.11BR  FURNISHING, DELIVERING AND INSTALLING BANDS, RODS, WASHERS, ETC., COMPLETE, FOR RESTRAINING JOINTS  66.21PS  825.00  
  | CUTTING AND OFFSETTING HOUSE SERVICE WATER CONNECTIONS  (EQUAL TO OR GREATER THAN 3-INCH DIAMETER)  64.12ESEG  EXTENDING HOUSE SERVICE WATER CONNECTIONS (EQUAL TO OR GREATER THAN 3-INCH DIAMETER)  64.13WC12  64.13WC12  FURNISHING, DELIVERING AND INSTALLING WET CONNECTION  SLEEVE ON 12-INCH WATER MAIN PIPE WITH VARIOUS OUTLETS  65.11BR  65.11BR  FURNISHING, DELIVERING AND INSTALLING BANDS, RODS, WASHERS, ETC., COMPLETE, FOR RESTRAINING JOINTS  66.21PS  825.00   | CUTTING AND OFFSETTING HOUSE SERVICE WATER CONNECTIONS (EQUAL TO OR GREATER THAN 3-INCH DIAMETER)  64.12ESEG  EXTENDING HOUSE SERVICE WATER CONNECTIONS (EQUAL TO OR GREATER THAN 3-INCH DIAMETER)  64.13WC12  64.13WC12  FURNISHING, DELIVERING AND INSTALLING WAT CONNECTION SLEEVE ON 12-INCH WATER MAIN PIPE WITH VARIOUS OUTLETS  65.11BR  65.11BR  66.21PS  825.00   | 63.11VC         FURNISHING AND DELIVERING VARIOUS CASTINGS         15.00         FOACH           64.11EL         5.00         EACH         EACH           WITH DRAWING AND REPLACING HOUSE SERVICES USING 1-1/2-INCH OR LANGER SCREW TAPS         25.00         L.F.           64.12COEG         CUTTING AND OFFSETTING HOUSE SERVICE WATER CONNECTIONS         10.00         L.F.           CUTTING AND OFFSETTING HOUSE SERVICE WATER CONNECTIONS         10.00         L.F.           GA.12ESEG         EXTENDING HOUSE SERVICE WATER CONNECTIONS (EQUAL TO OR GREATER THAN 3-INCH DIAMETER)         3.00         EACH           BA.13ESEG         EXTENDING HOUSE SERVICE WATER CONNECTIONS (EQUAL TO OR GREATER THAN 3-INCH DIAMETER)         3.00         EACH           64.13WC12         FURNISHING, DELIVERING AND INSTALLING WET CONNECTION         1,000.00         LBS.           65.11BR         FURNISHING, DELIVERING AND INSTALLING BANDS, RODS, WASSIERS, ETC., COMPLETE, FOR RESTRAINING JOINTS         1,000.00         L.F.  | ### 15.00 TONS  ### 12.00 EACH  ### 13.00 EACH | ### CONTINUE OF COLUMNITY CONTINUE OF COLUMNITY COLOR COLUMNITY COLOR COLUMNITY COLOR COLUMNITY COLOR  |
|  | FURNISHING, DELIVERING AND INSTALLING BANDS, RODS, WASHERS, ETC., COMPLETE, FOR RESTRAINING JOINTS  65.21PS  825.00  | 65.21PS  65.11BR  1,000.00 | FURNISHING, DELIVERING AND INSTALLING WET CONNECTION SLEEVE ON 12-INCH WATER MAIN PIPE WITH VARIOUS OUTLETS  65.11BR FURNISHING, DELIVERING AND INSTALLING BANDS, RODS, WASHERS, ETC., COMPLETE, FOR RESTRAINING JOINTS  65.21PS  825.00   | FURNISHING, DELIVERING AND INSTALLING WET CONNECTION SLEEVE ON 12-INCH WATER MAIN PIPE WITH VARIOUS OUTLETS  65.11BR FURNISHING, DELIVERING AND INSTALLING BANDS, RODS, WASHERS, ETC., COMPLETE, FOR RESTRAINING JOINTS  65.21PS  825.00   
   | 64.13WC12 SLEEVE ON 12-INCH WATER MAIN PIPE WITH VARIOUS OUTLETS 65.11BR FURNISHING, DELIVERING AND INSTALLING BANDS, RODS, WASHERS, ETC., COMPLETE, FOR RESTRAINING JOINTS 65.21PS 825.00   | 64.13WC12 FURNISHING, DELIVERING AND INSTALLING WET CONNECTION SLEEVE ON 12-INCH WATER MAIN PIPE WITH VARIOUS OUTLETS  65.11BR FURNISHING, DELIVERING AND INSTALLING BANDS, RODS, WASHERS, ETC., COMPLETE, FOR RESTRAINING JOINTS  65.21PS  825.00   | 64.13WC12 FURNISHING, DELIVERING AND INSTALLING WET CONNECTION SLEEVE ON 12-INCH WATER MAIN PIPE WITH VARIOUS OUTLETS 65.11BR FURNISHING, DELIVERING AND INSTALLING BANDS, RODS, WASHERS, ETC., COMPLETE, FOR RESTRAINING JOINTS 65.21PS 825.00  | 64.13WC12 FURNISHING, DELIVERING AND INSTALLING WET CONNECTION SLEEVE ON 12-INCH WATER MAIN PIPE WITH VARIOUS OUTLETS 65.11BR FURNISHING, DELIVERING AND INSTALLING BANDS, RODS, WASHERS, ETC., COMPLETE, FOR RESTRAINING JOINTS 65.21PS 825.00  | 64.13WC12  FURNISHING, DELIVERING AND INSTALLING WET CONNECTION SLEEVE ON 12-INCH WATER MAIN PIPE WITH VARIOUS OUTLETS  65.11BR FURNISHING, DELIVERING AND INSTALLING BANDS, RODS, WASHERS, ETC., COMPLETE, FOR RESTRAINING JOINTS  65.21PS  825.00   
  | 64.13WC12 FURNISHING, DELIVERING AND INSTALLING WET CONNECTION SLEEVE ON 12-INCH WATER MAIN PIPE WITH VARIOUS OUTLETS 65.11BR FURNISHING, DELIVERING AND INSTALLING BANDS, RODS, WASHERS, ETC., COMPLETE, FOR RESTRAINING JOINTS 65.21PS 825.00  | GA.13WC12  64.13WC12  FURNISHING, DELIVERING AND INSTALLING WET CONNECTION SLEEVE ON 12-INCH WATER MAIN PIPE WITH VARIOUS OUTLETS  65.11BR  FURNISHING, DELIVERING AND INSTALLING BANDS, RODS, WASHERS, ETC., COMPLETE, FOR RESTRAINING JOINTS  65.21PS  825.00  | GREATER THAN 3-INCH DIAMETER)  64.13WC12  FURNISHING, DELIVERING AND INSTALLING WET CONNECTION SLEEVE ON 12-INCH WATER MAIN PIPE WITH VARIOUS OUTLETS  65.11BR  FURNISHING, DELIVERING AND INSTALLING BANDS, RODS, WASHERS, ETC., COMPLETE, FOR RESTRAINING JOINTS  65.21PS  825.00  
   | EXTENDING HOUSE SERVICE WATER CONNECTIONS (EQUAL TO OR GREATER THAN 3-INCH DIAMETER)  64.13WC12  FURNISHING, DELIVERING AND INSTALLING WET
CONNECTION SLEEVE ON 12-INCH WATER MAIN PIPE WITH VARIOUS OUTLETS  65.11BR  FURNISHING, DELIVERING AND INSTALLING BANDS, RODS, WASHERS, ETC., COMPLETE, FOR RESTRAINING JOINTS  65.21PS  825.00   | EXTENDING HOUSE SERVICE WATER CONNECTIONS (EQUAL TO OR GREATER THAN 3-INCH DIAMETER)  64.13WC12 FURNISHING, DELIVERING AND INSTALLING WET CONNECTION SLEEVE ON 12-INCH WATER MAIN PIPE WITH VARIOUS OUTLETS  65.11BR FURNISHING, DELIVERING AND INSTALLING BANDS, RODS, WASHERS, ETC., COMPLETE, FOR RESTRAINING JOINTS  65.21PS  825.00   | EXTENDING HOUSE SERVICE WATER CONNECTIONS (EQUAL TO OR GREATER THAN 3-INCH DIAMETER)  64.13WC12 FURNISHING, DELIVERING AND INSTALLING WET CONNECTION SLEEVE ON 12-INCH WATER MAIN PIPE WITH VARIOUS OUTLETS  65.11BR FURNISHING, DELIVERING AND INSTALLING BANDS, RODS, WASHERS, ETC., COMPLETE, FOR RESTRAINING JOINTS  65.21PS  825.00   | 64.12ESEG EXTENDING HOUSE SERVICE WATER CONNECTIONS (EQUAL TO OR GREATER THAN 3-INCH DIAMETER)  64.13WC12 FURNISHING, DELIVERING AND INSTALLING WET CONNECTION SLEEVE ON 12-INCH WATER MAIN PIPE WITH VARIOUS OUTLETS  65.11BR FURNISHING, DELIVERING AND INSTALLING BANDS, RODS, WASHERS, ETC., COMPLETE, FOR RESTRAINING JOINTS  65.21PS  825.00   
  | 64.12ESEG EXTENDING HOUSE SERVICE WATER CONNECTIONS (EQUAL TO OR GREATER THAN 3-INCH DIAMETER)  64.13WC12 FURNISHING, DELIVERING AND INSTALLING WET CONNECTION SLEEVE ON 12-INCH WATER MAIN PIPE WITH VARIOUS OUTLETS  65.11BR FURNISHING, DELIVERING AND INSTALLING BANDS, RODS, WASHERS, ETC., COMPLETE, FOR RESTRAINING JOINTS  65.21PS  825.00   
   | 64.12ESEG  EXTENDING HOUSE SERVICE WATER CONNECTIONS (EQUAL TO OR GREATER THAN 3-INCH DIAMETER)  64.13WC12  FURNISHING, DELIVERING AND INSTALLING WET CONNECTION SLEEVE ON 12-INCH WATER MAIN PIPE WITH VARIOUS OUTLETS  65.11BR  65.11BR  FURNISHING, DELIVERING AND INSTALLING BANDS, RODS, WASHERS, ETC., COMPLETE, FOR RESTRAINING JOINTS  66.21PS  825.00   | 64.12ESEG EXTENDING HOUSE SERVICE WATER CONNECTIONS (EQUAL TO OR GREATER THAN 3-INCH DIAMETER)  64.13WC12 FURNISHING, DELIVERING AND INSTALLING WET CONNECTION SLEEVE ON 12-INCH WATER MAIN PIPE WITH VARIOUS OUTLETS 65.11BR FURNISHING, DELIVERING AND INSTALLING BANDS, RODS, WASHERS, ETC., COMPLETE, FOR RESTRAINING JOINTS 65.21PS  825.00   | 64.12ESEG EXTENDING HOUSE SERVICE WATER CONNECTIONS (EQUAL TO OR GREATER THAN 3-INCH DIAMETER)  64.13WC12 FURNISHING, DELIVERING AND INSTALLING WET CONNECTION SLEEVE ON 12-INCH WATER MAIN PIPE WITH VARIOUS OUTLETS  65.11BR FURNISHING, DELIVERING AND INSTALLING BANDS, RODS, WASHERS, ETC., COMPLETE, FOR RESTRAINING JOINTS  65.21PS  825.00  
  | 64.12ESEG  EXTENDING HOUSE SERVICE WATER CONNECTIONS (EQUAL TO OR GREATER THAN 3-INCH DIAMETER)  64.13WC12  FURNISHING, DELIVERING AND INSTALLING WET CONNECTION SLEEVE ON 12-INCH WATER MAIN PIPE WITH VARIOUS OUTLETS  65.11BR  FURNISHING, DELIVERING AND INSTALLING BANDS, RODS, WASHERS, ETC., COMPLETE, FOR RESTRAINING JOINTS  65.21PS  825.00  | 64.12ESEG EXTENDING HOUSE SERVICE WATER CONNECTIONS (EQUAL TO OR GREATER THAN 3-INCH DIAMETER) 64.13WC12 64.13WC12 FURNISHING, DELIVERING AND INSTALLING WET CONNECTION SLEEVE ON 12-INCH WATER MAIN PIPE WITH VARIOUS OUTLETS 65.11BR FURNISHING, DELIVERING AND INSTALLING BANDS, RODS, WASHERS, ETC., COMPLETE, FOR RESTRAINING JOINTS 65.21PS 825.00   | (EQUAL TO OR GREATER THAN 3-INCH DIAMETER)  64.12ESEG  EXTENDING HOUSE SERVICE WATER CONNECTIONS (EQUAL TO OR GREATER THAN 3-INCH DIAMETER)  64.13WC12  FURNISHING, DELIVERING AND INSTALLING WET CONNECTION SLEEVE ON 12-INCH WATER MAIN PIPE WITH VARIOUS OUTLETS  65.11BR  65.11BR  FURNISHING, DELIVERING AND INSTALLING BANDS, RODS, WASHERS, ETC., COMPLETE, FOR RESTRAINING JOINTS  66.21PS  825.00   | 64.12ESEG EXTENDING HOUSE SERVICE WATER CONNECTIONS GREATER THAN 3-INCH DIAMETER) GREATER THAN 3-INCH DIAMETER THAN 3-INCH DIAMETER) GREATER THAN 3-INCH DIAMETER THAN 3-INCH DIAMET | CUTTING AND OFFSETTING HOUSE SERVICE WATER CONNECTIONS  (EQUAL TO OR GREATER THAN 3-INCH DIAMETER)  (EQUAL TO OR GREATER)  (EQUAL TO OR GREATER THAN 3-INCH DIAMETER)  (EQUAL THAN 3-INCH DIAMETER)  (EQUAL TO OR GREATER THAN 3-INCH DIAMETER)  (EQUAL  | CUTTING AND OFFSETTING HOUSE SERVICE WATER CONNECTIONS  64.12ESEG  EXTENDING HOUSE SERVICE WATER CONNECTIONS (EQUAL TO OR GREATER THAN 3-INCH DIAMETER)  64.13WC12  GREATER THAN 3-INCH DIAMETER)  64.13WC12  FURNISHING, DELIVERING AND INSTALLING WET CONNECTION  SLEEVE ON 12-INCH WATER MAIN PIPE WITH VARIOUS OUTLETS  65.11BR  FURNISHING, DELIVERING AND INSTALLING BANDS, RODS, WASHERS, ETC., COMPLETE, FOR RESTRAINING JOINTS  65.21PS  825.00   | CUTTING AND OFFSETTING HOUSE SERVICE WATER CONNECTIONS  (EQUAL TO OR GREATER THAN 3-INCH DIAMETER)  64.12ESEG  EXTENDING HOUSE SERVICE WATER CONNECTIONS (EQUAL TO OR GREATER THAN 3-INCH DIAMETER)  64.13WC12  64.13WC12  FURNISHING, DELIVERING AND INSTALLING WET CONNECTION SLEEVE ON 12-INCH WATER MAIN PIPE WITH VARIOUS OUTLETS  65.11BR  65.11BR  65.21PS  66.21PS  825.00   
   | CUTTING AND OFFSETTING HOUSE SERVICE WATER CONNECTIONS (EQUAL TO OR GREATER THAN 3-INCH DIAMETER)  64.12ESEG  EXTENDING HOUSE SERVICE WATER CONNECTIONS (EQUAL TO OR GREATER THAN 3-INCH DIAMETER)  64.13WC12  64.13WC12  64.13WC12  65.11BR  65.11BR  65.11BR  65.11BR  65.21PS  66.21PS  68.13WC12  68.11BR  68.11BR  68.11BR  68.11BR  68.11BR  68.11BR  68.11BR   | 63.11VC         FURNISHING AND DELIVERING VARIOUS CASTINGS         15.00         FACH           64.11EL         5.00         EACH         EACH           with DR LANGER SCREW TAPS         25.00         L.F.           64.12COEG         CUTTING AND OFFSETTING HOUSE SERVICE WATER CONNECTIONS         25.00         L.F.           CUTTING AND OFFSETTING HOUSE SERVICE WATER CONNECTIONS         10.00         L.F.           GAL12ESEG         EXTENDING HOUSE SERVICE WATER CONNECTIONS (EQUAL TO OR GREATER THAN 3-INCH DIAMETER)         10.00         L.F.           EXTENDING HOUSE SERVICE WATER CONNECTIONS (EQUAL TO OR GREATER THAN 3-INCH DIAMETER)         3.00         EACH           64.13WC12         SEENE ON 12-INCH WATER MAIN PIPE WITH VARIOUS OUTLETS         1,000.00         L.BS.           65.11BR         HURNISHING, DELIVERING AND INSTALLING BANDS, RODS, WASHERS, ETC., COMPLETE, FOR RESTRAINING JOINTS         1,000.00         L.F.           65.21PS         R.E. FIG.         L.F.         1,000.00         L.F.  | 64.12ESEG EXTINCA LIBRARING AND DELIVERING AND DELIVERING AND DELIVERING HOUSE SERVICE WATER CONNECTIONS (EQUAL TO OR GREATER THAN 3-INCH DIAMETER) EXTENDING AND OFFSETTING AND OFFSETTIN | ### CONTRING AND DELIVERING AND DELIVERING AND DELIVERING AND DELIVERING AND DELIVERING AND DELIVERING VARIOUS CASTINGS  #### CATTLE   |
|  | FURNISHING, DELIVERING AND INSTALLING BANDS, RODS, WASHERS, ETC., COMPLETE, FOR RESTRAINING JOINTS  65.21 PS  825.00   | 65.11BR FURNISHING, DELIVERING AND INSTALLING BANDS, RODS, WASHERS, ETC., COMPLETE, FOR RESTRAINING JOINTS 65.21PS 825.00  | FURNISHING, DELIVERING AND INSTALLING WET CONNECTION SLEEVE ON 12-INCH WATER MAIN PIPE WITH VARIOUS OUTLETS  65.11BR FURNISHING, DELIVERING AND INSTALLING BANDS, RODS, WASHERS, ETC., COMPLETE, FOR RESTRAINING JOINTS  65.21PS  825.00   | FURNISHING, DELIVERING AND INSTALLING WET CONNECTION SLEEVE ON 12-INCH WATER MAIN PIPE WITH VARIOUS OUTLETS  65.11BR FURNISHING, DELIVERING AND INSTALLING BANDS, RODS, WASHERS, ETC., COMPLETE, FOR RESTRAINING JOINTS  65.21PS  825.00   
   | 64.13WC12  FURNISHING, DELIVERING AND INSTALLING WET CONNECTION SLEEVE ON 12-INCH WATER MAIN PIPE WITH VARIOUS OUTLETS  65.11BR FURNISHING, DELIVERING AND INSTALLING BANDS, RODS, WASHERS, ETC., COMPLETE, FOR RESTRAINING JOINTS  65.21PS  825.00  | 64.13WC12  FURNISHING, DELIVERING AND INSTALLING WET CONNECTION SLEEVE ON 12-INCH WATER MAIN PIPE WITH VARIOUS OUTLETS  65.11BR  FURNISHING, DELIVERING AND INSTALLING BANDS, RODS, WASHERS, ETC., COMPLETE, FOR RESTRAINING JOINTS  65.21PS  825.00   | 64.13WC12 FURNISHING, DELIVERING AND INSTALLING WET CONNECTION SLEEVE ON 12-INCH WATER MAIN PIPE WITH VARIOUS OUTLETS 65.11BR FURNISHING, DELIVERING AND INSTALLING BANDS, RODS, WASHERS, ETC., COMPLETE, FOR RESTRAINING JOINTS 65.21PS 825.00  | 64.13WC12 FURNISHING, DELIVERING AND INSTALLING WET CONNECTION SLEEVE ON 12-INCH WATER MAIN PIPE WITH VARIOUS OUTLETS 65.11BR FURNISHING, DELIVERING AND INSTALLING BANDS, RODS, WASHERS, ETC., COMPLETE, FOR RESTRAINING JOINTS 65.21PS 825.00  | 64.13WC12  FURNISHING, DELIVERING AND INSTALLING WET CONNECTION SLEEVE ON 12-INCH WATER MAIN PIPE WITH VARIOUS OUTLETS  65.11BR  FURNISHING, DELIVERING AND INSTALLING BANDS, RODS, WASHERS, ETC., COMPLETE, FOR RESTRAINING JOINTS  65.21PS  825.00  
  | 64.13WC12 FURNISHING, DELIVERING AND INSTALLING WET CONNECTION SLEEVE ON 12-INCH WATER MAIN PIPE WITH VARIOUS OUTLETS 65.11BR FURNISHING, DELIVERING AND INSTALLING BANDS, RODS, WASHERS, ETC., COMPLETE, FOR RESTRAINING JOINTS 65.21PS 825.00  | GREATER THAN 3-INCH DIAMETER)  64.13WC12 FURNISHING, DELIVERING AND INSTALLING WET CONNECTION SLEEVE ON 12-INCH WATER MAIN PIPE WITH VARIOUS OUTLETS  65.11BR FURNISHING, DELIVERING AND INSTALLING BANDS, RODS, WASHERS, ETC., COMPLETE, FOR RESTRAINING JOINTS  65.21PS  825.00  | GREATER THAN 3-INCH DIAMETER)  64.13WC12  FURNISHING, DELIVERING AND INSTALLING WET CONNECTION SLEEVE ON 12-INCH WATER MAIN PIPE WITH VARIOUS OUTLETS  65.11BR  FURNISHING, DELIVERING AND INSTALLING BANDS, RODS, WASHERS, ETC., COMPLETE, FOR RESTRAINING JOINTS  65.21PS  825.00  
   | EXTENDING HOUSE SERVICE WATER CONNECTIONS (EQUAL TO OR GREATER THAN 3-INCH DIAMETER)  64.13WC12  FURNISHING, DELIVERING AND INSTALLING WET
CONNECTION SLEEVE ON 12-INCH WATER MAIN PIPE WITH VARIOUS OUTLETS  65.11BR  FURNISHING, DELIVERING AND INSTALLING BANDS, RODS, WASHERS, ETC., COMPLETE, FOR RESTRAINING JOINTS  65.21PS  825.00   | EXTENDING HOUSE SERVICE WATER CONNECTIONS (EQUAL TO OR GREATER THAN 3-INCH DIAMETER)  64.13WC12  FURNISHING, DELIVERING AND INSTALLING WET CONNECTION SLEEVE ON 12-INCH WATER MAIN PIPE WITH VARIOUS OUTLETS  65.11BR  FURNISHING, DELIVERING AND INSTALLING BANDS, RODS, WASHERS, ETC., COMPLETE, FOR RESTRAINING JOINTS  65.21PS  825.00   | EXTENDING HOUSE SERVICE WATER CONNECTIONS (EQUAL TO OR GREATER THAN 3-INCH DIAMETER)  64.13WC12 FURNISHING, DELIVERING AND INSTALLING WET CONNECTION SLEEVE ON 12-INCH WATER MAIN PIPE WITH VARIOUS OUTLETS  65.11BR FURNISHING, DELIVERING AND INSTALLING BANDS, RODS, WASHERS, ETC., COMPLETE, FOR RESTRAINING JOINTS  65.21PS  825.00   | 64.12ESEG EXTENDING HOUSE SERVICE WATER CONNECTIONS (EQUAL TO OR GREATER THAN 3-INCH DIAMETER)  64.13WC12 FURNISHING, DELIVERING AND INSTALLING WET CONNECTION SLEEVE ON 12-INCH WATER MAIN PIPE WITH VARIOUS OUTLETS  65.11BR FURNISHING, DELIVERING AND INSTALLING BANDS, RODS, WASHERS, ETC., COMPLETE, FOR RESTRAINING JOINTS  65.21PS  825.00   
  | 64.12ESEG EXTENDING HOUSE SERVICE WATER CONNECTIONS (EQUAL TO OR GREATER THAN 3-INCH DIAMETER)  64.13WC12 FURNISHING, DELIVERING AND INSTALLING WET CONNECTION SLEEVE ON 12-INCH WATER MAIN PIPE WITH VARIOUS OUTLETS  65.11BR FURNISHING, DELIVERING AND INSTALLING BANDS, RODS, WASHERS, ETC., COMPLETE, FOR RESTRAINING JOINTS  65.21PS  825.00   
   | 64.12ESEG  EXTENDING HOUSE SERVICE WATER CONNECTIONS (EQUAL TO OR GREATER THAN 3-INCH DIAMETER)  64.13WC12  FURNISHING, DELIVERING AND INSTALLING WET CONNECTION SLEEVE ON 12-INCH WATER MAIN PIPE WITH VARIOUS OUTLETS  65.11BR  65.11BR  FURNISHING, DELIVERING AND INSTALLING BANDS, RODS, WASHERS, ETC., COMPLETE, FOR RESTRAINING JOINTS  65.21PS  825.00   | 64.12ESEG EXTENDING HOUSE SERVICE WATER CONNECTIONS (EQUAL TO OR GREATER THAN 3-INCH DIAMETER) 64.13WC12 FURNISHING, DELIVERING AND INSTALLING WET CONNECTION SLEEVE ON 12-INCH WATER MAIN PIPE WITH VARIOUS OUTLETS 65.11BR 65.11BR FURNISHING, DELIVERING AND INSTALLING BANDS, RODS, WASHERS, ETC., COMPLETE, FOR RESTRAINING JOINTS 65.21PS 66.21PS  | 64.12ESEG EXTENDING HOUSE SERVICE WATER CONNECTIONS (EQUAL TO OR GREATER THAN 3-INCH DIAMETER)  64.13WC12 FURNISHING, DELIVERING AND INSTALLING WET CONNECTION SLEEVE ON 12-INCH WATER MAIN PIPE WITH VARIOUS OUTLETS  65.11BR 65.11BR 65.21PS 825.00   
  | 64.12ESEG  EXTENDING HOUSE SERVICE WATER CONNECTIONS (EQUAL TO OR GREATER THAN 3-INCH DIAMETER)  64.13WC12  FURNISHING, DELIVERING AND INSTALLING WET CONNECTION SLEEVE ON 12-INCH WATER MAIN PIPE WITH VARIOUS OUTLETS  65.11BR  65.11BR  65.21PS  825.00   | 64.12ESEG EXTENDING HOUSE SERVICE WATER CONNECTIONS (EQUAL TO OR GREATER THAN 3-INCH DIAMETER) 64.13WC12 64.13WC12 FURNISHING, DELIVERING AND INSTALLING WET CONNECTION SLEEVE ON 12-INCH WATER MAIN PIPE WITH VARIOUS OUTLETS 65.11BR 65.11BR FURNISHING, DELIVERING AND INSTALLING BANDS, RODS, WASHERS, ETC., COMPLETE, FOR RESTRAINING JOINTS 65.21PS  66.21PS   | 64.12ESEG EXTENDING HOUSE SERVICE WATER CONNECTIONS (EQUAL TO OR GREATER THAN 3-INCH DIAMETER) GREATER THAN 3-INCH DIAMETER) 64.13WC12 FURNISHING, DELIVERING AND INSTALLING WET CONNECTION SLEEVE ON 12-INCH WATER MAIN PIPE WITH VARIOUS OUTLETS 65.11BR 65.11BR 65.21PS 825.00  | 64.12ESEG  EXTENDING HOUSE SERVICE WATER CONNECTIONS (EQUAL TO OR GREATER THAN 3-INCH DIAMETER)  64.13WC12  GAL13WC12  FURNISHING, DELIVERING AND INSTALLING WET CONNECTION  SLEEVE ON 12-INCH WATER MAIN PIPE WITH VARIOUS OUTLETS  65.11BR  FURNISHING, DELIVERING AND INSTALLING BANDS, RODS, WASHERS, ETC., COMPLETE, FOR RESTRAINING JOINTS  66.21PS   | CUTTING AND OFFSETTING HOUSE SERVICE WATER CONNECTIONS (EQUAL TO OR GREATER THAN 3-INCH DIAMETER)  64.12ESEG  EXTENDING HOUSE SERVICE WATER CONNECTIONS (EQUAL TO OR GREATER THAN 3-INCH DIAMETER)  64.13WC12  FURNISHING, DELIVERING AND INSTALLING WET CONNECTION SLEEVE ON 12-INCH WATER MAIN PIPE WITH VARIOUS OUTLETS  65.11BR  65.11BR  FURNISHING, DELIVERING AND INSTALLING BANDS, RODS, WASHERS, ETC., COMPLETE, FOR RESTRAINING JOINTS  66.21PS  66.21PS  
  | CUTTING AND OFFSETTING HOUSE SERVICE WATER CONNECTIONS  (EQUAL TO OR GREATER THAN 3-INCH DIAMETER)  (A4.12ESEG  EXTENDING HOUSE SERVICE WATER CONNECTIONS (EQUAL TO OR GREATER THAN 3-INCH DIAMETER)  (A4.13WC12  EVALIBING, DELIVERING AND INSTALLING WET CONNECTION SLEEVE ON 12-INCH WATER MAIN PIPE WITH VARIOUS OUTLETS  (A5.11BR  EURNISHING, DELIVERING AND INSTALLING BANDS, RODS, WASHERS, ETC., COMPLETE, FOR RESTRAINING JOINTS  (A5.21PS)  | CUTTING AND OFFSETTING HOUSE SERVICE WATER CONNECTIONS  (EQUAL TO OR GREATER THAN 3-INCH DIAMETER)  64.12ESEG  EXTENDING HOUSE SERVICE WATER CONNECTIONS (EQUAL TO OR GREATER THAN 3-INCH DIAMETER)  64.13WC12  64.13WC12  64.13WC12  65.11BR  65.11BR  65.11BR  65.11BR  65.21PS  66.21PS  66.21PS  68.22PS  | 64.12ESEG EXTENDING AND OFFSETTING HOUSE SERVICE WATER CONNECTIONS (EQUAL TO OR GREATER THAN 3-INCH DIAMETER)  EXTENDING HOUSE SERVICE WATER CONNECTIONS (EQUAL TO OR GREATER THAN 3-INCH DIAMETER)  64.13WC12  64.13WC12  FURNISHING, DELIVERING AND INSTALLING WET CONNECTION SLEEVE ON 12-INCH WATER MAIN PIPE WITH VARIOUS OUTLETS  65.11BR  FURNISHING, DELIVERING AND INSTALLING BANDS, RODS, WASHERS, ETC., COMPLETE, FOR RESTRANING JOINTS  66.21PS  66.21PS  66.21PS  66.21PS   | 63.11VC FURNISHING AND DELIVERING VARIOUS CASTINGS FURNISHING AND DELIVERING VARIOUS CASTINGS  64.11EL WITHDRAWING AND REPLACING HOUSE SERVICES USING 1-1/2. WITHDRAWING AND REPLACING HOUSE SERVICE WATER CONNECTIONS (EQUAL TO OR GREATER THAN 3-INCH DIAMETER)  64.12ESEG EXTENDING HOUSE SERVICE WATER CONNECTIONS (EQUAL TO OR GREATER THAN 3-INCH DIAMETER)  64.12ESEG EXTENDING HOUSE SERVICE WATER CONNECTIONS (EQUAL TO OR GREATER THAN 3-INCH DIAMETER)  64.13WC12 FURNISHING, DELIVERING AND INSTALLING WET CONNECTION SLEVE ON 12-INCH WATER MAIN PIPE WITH VARIOUS OUTLETS (65.11BR FURNISHING, DELIVERING AND INSTALLING BANDS, RODS, WASHERS, ETC., COMPLETE, FOR RESTRAINING JOINTS  65.21PS  66.21PS  | 64.12COEG CUTING AND DELIVERING VARIOUS CASTINGS 64.12COEG CUTING AND OFSETTING HOUSE SERVICE WATER CONNECTIONS (COULTING AND OFSETTING WATER CONNECTIONS (COULTING AND OFSETTING WATER WAIN PIPE WITH VARIOUS OUTLETS) (64.13WC12 FURNISHING, DELIVERING AND INSTALLING BANDS, RODS, WASHERS, ETC., COMPLETE, FOR RESTRAINING JOINTS (65.21PS)  | ### CONTING AND DELIVERING AND REPLACING HOUSE SERVICES USING 1-1/2.  #### CHAINSHING AND
DELIVERING AND INSTALLING WATER CONNECTIONS (EQUAL TO OR GREATER THAN 3-INCH DIAMETER)  ### CHAINSHING, DELIVERING AND INSTALLING WATER CONNECTIONS  ### CHAINSHING, DELIVERING AND INSTALLING BANDS, RODS, WASHERS, ETC., COMPLETE, FOR RESTRAINING JOINTS  #### CHAINSHING, DELIVERING AND INSTALLING BANDS, RODS, WASHERS, ETC., COMPLETE, FOR RESTRAINING JOINTS  #### CHAINSHING, DELIVERING AND INSTALLING BANDS, RODS, WASHERS, ETC., COMPLETE, FOR RESTRAINING JOINTS  #### CHAINSHING, DELIVERING AND INSTALLING BANDS, RODS, WASHERS, ETC., COMPLETE, FOR RESTRAINING JOINTS  #### CHAINSHING, DELIVERING AND INSTALLING BANDS, RODS, WASHERS, ETC., COMPLETE, FOR RESTRAINING JOINTS  #### CHAINSHING, DELIVERING AND INSTALLING BANDS, RODS, WASHERS, ETC., COMPLETE, FOR RESTRAINING JOINTS  #### CHAINSHING, DELIVERING AND INSTALLING BANDS, RODS, WASHERS, ETC., COMPLETE, FOR RESTRAINING JOINTS  #### CHAINSHING, DELIVERING AND INSTALLING BANDS, RODS, WASHERS, ETC., COMPLETE, FOR RESTRAINING JOINTS  #### CHAINSHING, DELIVERING AND INSTALLING BANDS, RODS, WASHERS, ETC., COMPLETE, FOR RESTRAINING JOINTS  #### CHAINSHING, DELIVERING AND INSTALLING BANDS, RODS, WASHERS, ETC., COMPLETE, FOR RESTRAINING JOINTS  #### CHAINSHING, DELIVERING AND INSTALLING BANDS, RODS, WASHERS, ETC., COMPLETE, FOR RESTRAINING JOINTS  #### CHAINSHING AND INSTALLING BANDS, RODS, WASHERS, ETC., COMPLETE, FOR RESTRAINING JOINTS  #### CHAINSHING AND INSTALLING BANDS, RODS, WASHERS, ETC., COMPLETE, FOR RESTRAINING JOINTS  #### CHAINSHING AND INSTALLING BANDS, RODS, WASHERS, ETC., COMPLETE, FOR RESTRAINING JOINTS  #### CHAINSHING AND INSTALLING BANDS, RODS, RODS, WASHERS, ETC., COMPLETE, FOR RESTRAINING JOINTS  #### CHAINSHING AND INSTALLING AND INSTALLING AND INSTALLING AND INSTALLING AND  |
|  | FURNISHING, DELIVERING AND INSTALLING BANDS, RODS, WASHERS, ETC., COMPLETE, FOR RESTRAINING JOINTS  65.21PS  | 65.11BR 1,000.00 FURNISHING, DELIVERING AND INSTALLING BANDS, RODS, WASHERS, ETC., COMPLETE, FOR RESTRAINING JOINTS 65.21PS 825.00   | FURNISHING, DELIVERING AND INSTALLING WET CONNECTION SLEEVE ON 12-INCH WATER MAIN PIPE WITH VARIOUS OUTLETS  65.11BR FURNISHING, DELIVERING AND INSTALLING BANDS, RODS, WASHERS, ETC., COMPLETE, FOR RESTRAINING JOINTS  65.21DS.  | FURNISHING, DELIVERING AND INSTALLING WET CONNECTION SLEEVE ON 12-INCH WATER MAIN PIPE WITH VARIOUS OUTLETS  65.11BR FURNISHING, DELIVERING AND INSTALLING BANDS, RODS, WASHERS, ETC., COMPLETE, FOR RESTRAINING JOINTS  65.21DS   
   | 64.13WC12  FURNISHING, DELIVERING AND INSTALLING WET CONNECTION SLEEVE ON 12-INCH WATER MAIN PIPE WITH VARIOUS OUTLETS  65.11BR FURNISHING, DELIVERING AND INSTALLING BANDS, RODS, WASHERS, ETC., COMPLETE, FOR RESTRAINING JOINTS  65.11PS  | 64.13WC12  FURNISHING, DELIVERING AND INSTALLING WET CONNECTION SLEEVE ON 12-INCH WATER MAIN PIPE WITH VARIOUS OUTLETS  65.11BR  FURNISHING, DELIVERING AND INSTALLING BANDS, RODS, WASHERS, ETC., COMPLETE, FOR RESTRAINING JOINTS  65.71DS   | 64.13WC12 FURNISHING, DELIVERING AND INSTALLING WET CONNECTION SLEEVE ON 12-INCH WATER MAIN PIPE WITH VARIOUS OUTLETS 65.11BR FURNISHING, DELIVERING AND INSTALLING BANDS, RODS, WASHERS, ETC., COMPLETE, FOR RESTRAINING JOINTS 65.21DS   | 64.13WC12 FURNISHING, DELIVERING AND INSTALLING WET CONNECTION SLEEVE ON 12-INCH WATER MAIN PIPE WITH VARIOUS OUTLETS 65.11BR FURNISHING, DELIVERING AND INSTALLING BANDS, RODS, WASHERS, ETC., COMPLETE, FOR RESTRAINING JOINTS 65.21DS   | 64.13WC12 FURNISHING, DELIVERING AND INSTALLING WET CONNECTION SLEEVE ON 12-INCH WATER MAIN PIPE WITH VARIOUS OUTLETS 65.11BR FURNISHING, DELIVERING AND INSTALLING BANDS, RODS, WASHERS, ETC., COMPLETE, FOR RESTRAINING JOINTS 65.11PS  
  | 64.13WC12 FURNISHING, DELIVERING AND INSTALLING WET CONNECTION SLEEVE ON 12-INCH WATER MAIN PIPE WITH VARIOUS OUTLETS 65.11BR FURNISHING, DELIVERING AND INSTALLING BANDS, RODS, WASHERS, ETC., COMPLETE, FOR RESTRAINING JOINTS 65.21DS   | GREATER THAN 3-INCH DIAMETER)  64.13WC12 FURNISHING, DELIVERING AND INSTALLING WET CONNECTION SLEEVE ON 12-INCH WATER MAIN PIPE WITH VARIOUS OUTLETS  65.11BR FURNISHING, DELIVERING AND INSTALLING BANDS, RODS, WASHERS, ETC., COMPLETE, FOR RESTRAINING JOINTS  65.21PS  | GREATER THAN 3-INCH DIAMETER)  64.13WC12  FURNISHING, DELIVERING AND INSTALLING WET CONNECTION SLEEVE ON 12-INCH WATER MAIN PIPE WITH VARIOUS OUTLETS  65.11BR  FURNISHING, DELIVERING AND INSTALLING BANDS, RODS, WASHERS, ETC., COMPLETE, FOR RESTRAINING JOINTS  65.11DS  
   | 64.13WC12 FURNISHING, DELIVERING AND INSTALLING BANDS, RODS, WASHERS, ETC., COMPLETE, FOR RESTRAINING JOINTS  EXTERNISHING, DELIVERING AND
INSTALLING BANDS, RODS, WASHERS, ETC., COMPLETE, FOR RESTRAINING JOINTS  EXTERNISH AND INSTALLING BANDS, RODS, WASHERS, ETC., COMPLETE, FOR RESTRAINING JOINTS  EXTERNISH AND RODS AND RODS AND RODS AND  | EXTENDING HOUSE SERVICE WATER CONNECTIONS (EQUAL TO OR GREATER THAN 3-INCH DIAMETER)  64.13WC12  FURNISHING, DELIVERING AND INSTALLING WET CONNECTION SLEEVE ON 12-INCH WATER MAIN PIPE WITH VARIOUS OUTLETS  65.11BR  FURNISHING, DELIVERING AND INSTALLING BANDS, RODS, WASHERS, ETC., COMPLETE, FOR RESTRAINING JOINTS  65.21PS   | EXTENDING HOUSE SERVICE WATER CONNECTIONS (EQUAL TO OR GREATER THAN 3-INCH DIAMETER)  64.13WC12  FURNISHING, DELIVERING AND INSTALLING WET CONNECTION SLEEVE ON 12-INCH WATER MAIN PIPE WITH VARIOUS OUTLETS  65.11BR  65.11BR  FURNISHING, DELIVERING AND INSTALLING BANDS, RODS, WASHERS, ETC., COMPLETE, FOR RESTRAINING JOINTS  65.21PS  | 64.13WC12  GAL13WC12  FURNISHING, DELIVERING AND INSTALLING BANDS, RODS, WASHERS, ETC., COMPLETE, FOR RESTRAINING JOINTS  64.12ESEG  64.13WC12  64.13WC12  3.00  FURNISHING, DELIVERING AND INSTALLING WET CONNECTION SLEEVE ON 12-INCH WATER MAIN PIPE WITH VARIOUS OUTLETS  65.11BR  65.11BR  65.11BR  65.11BR  65.11BR  65.11BR   
  | 64.12ESEG EXTENDING HOUSE SERVICE WATER CONNECTIONS (EQUAL TO OR GREATER THAN 3-INCH DIAMETER)  64.13WC12 FURNISHING, DELIVERING AND INSTALLING WET CONNECTION SLEEVE ON 12-INCH WATER MAIN PIPE WITH VARIOUS OUTLETS  65.11BR FURNISHING, DELIVERING AND INSTALLING BANDS, RODS, WASHERS, ETC., COMPLETE, FOR RESTRAINING JOINTS  65.21PS   
   | 64.12ESEG  EXTENDING HOUSE SERVICE WATER CONNECTIONS (EQUAL TO OR GREATER THAN 3-INCH DIAMETER)  64.13WC12  FURNISHING, DELIVERING AND INSTALLING WET CONNECTION SLEEVE ON 12-INCH WATER MAIN PIPE WITH VARIOUS OUTLETS  65.11BR  65.11BR  FURNISHING, DELIVERING AND INSTALLING BANDS, RODS, WASHERS, ETC., COMPLETE, FOR RESTRAINING JOINTS  65.21PS   | 64.12ESEG EXTENDING HOUSE SERVICE WATER CONNECTIONS (EQUAL TO OR GREATER THAN 3-INCH DIAMETER) 64.13WC12 FURNISHING, DELIVERING AND INSTALLING WET CONNECTION SLEEVE ON 12-INCH WATER MAIN PIPE WITH VARIOUS OUTLETS 65.11BR FURNISHING, DELIVERING AND INSTALLING BANDS, RODS, WASHERS, ETC., COMPLETE, FOR RESTRAINING JOINTS 65.21PS  | 64.12ESEG EXTENDING HOUSE SERVICE WATER CONNECTIONS (EQUAL TO OR GREATER THAN 3-INCH DIAMETER)  64.13WC12 FURNISHING, DELIVERING AND INSTALLING WET CONNECTION SLEEVE ON 12-INCH WATER MAIN PIPE WITH VARIOUS OUTLETS  65.11BR FURNISHING, DELIVERING AND INSTALLING BANDS, RODS, WASHERS, ETC., COMPLETE, FOR RESTRAINING JOINTS  65.21PS  
  | 64.12ESEG  EXTENDING HOUSE SERVICE WATER CONNECTIONS (EQUAL TO OR GREATER THAN 3-INCH DIAMETER)  64.13WC12  FURNISHING, DELIVERING AND INSTALLING WET CONNECTION SLEEVE ON 12-INCH WATER MAIN PIPE WITH VARIOUS OUTLETS  65.11BR  65.11BR  FURNISHING, DELIVERING AND INSTALLING BANDS, RODS, WASHERS, ETC., COMPLETE, FOR RESTRAINING JOINTS  65.21PS   | 64.12ESEG EXTENDING HOUSE SERVICE WATER CONNECTIONS (EQUAL TO OR GREATER THAN 3-INCH DIAMETER) 64.13WC12 FURNISHING, DELIVERING AND INSTALLING WET CONNECTION SLEEVE ON 12-INCH WATER MAIN PIPE WITH VARIOUS OUTLETS 65.11BR 65.11BR FURNISHING, DELIVERING AND INSTALLING BANDS, RODS, WASHERS, ETC., COMPLETE, FOR RESTRAINING JOINTS 65.21PS  | (EQUAL TO OR GREATER THAN 3-INCH DIAMETER)  64.12ESEG  EXTENDING HOUSE SERVICE WATER CONNECTIONS (EQUAL TO OR GREATER THAN 3-INCH DIAMETER)  64.13WC12  64.13WC12  FURNISHING, DELIVERING AND INSTALLING WET CONNECTION SLEEVE ON 12-INCH WATER MAIN PIPE WITH VARIOUS OUTLETS  65.11BR  FURNISHING, DELIVERING AND INSTALLING BANDS, RODS, WASHERS, ETC., COMPLETE, FOR RESTRAINING JOINTS  65.21PS   | 64.12ESEG  EXTENDING HOUSE SERVICE WATER CONNECTIONS (EQUAL TO OR GREATER THAN 3-INCH DIAMETER)  64.12ESEG  EXTENDING HOUSE SERVICE WATER CONNECTIONS (EQUAL TO OR GREATER THAN 3-INCH DIAMETER)  64.13WC12  64.13WC12  FURNISHING, DELIVERING AND INSTALLING WET CONNECTION SLEEVE ON 12-INCH WATER MAIN PIPE WITH VARIOUS OUTLETS  65.11BR  | CUTTING AND OFFSETTING HOUSE SERVICE WATER CONNECTIONS (EQUAL TO OR GREATER THAN 3-INCH DIAMETER)  64.12ESEG  EXTENDING HOUSE SERVICE WATER CONNECTIONS (EQUAL TO OR GREATER THAN 3-INCH DIAMETER)  64.13WC12  64.13WC12  FURNISHING, DELIVERING AND INSTALLING WET CONNECTION SLEEVE ON 12-INCH WATER MAIN PIPE WITH VARIOUS OUTLETS  65.11BR  65.11BR  FURNISHING, DELIVERING AND INSTALLING BANDS, RODS, WASHERS, ETC., COMPLETE, FOR RESTRAINING JOINTS  65.11BS  
  | CUTTING AND OFFSETTING HOUSE SERVICE WATER CONNECTIONS  (EQUAL TO OR GREATER THAN 3-INCH DIAMETER)  (A4.12ESEG  EXTENDING HOUSE SERVICE WATER CONNECTIONS (EQUAL TO OR GREATER THAN 3-INCH DIAMETER)  (A4.13WC12  EVENISHING, DELIVERING AND INSTALLING WET CONNECTION SLEEVE ON 12-INCH WATER MAIN PIPE WITH VARIOUS OUTLETS  (A5.11BR  EURNISHING, DELIVERING AND INSTALLING BANDS, RODS, WASHERS, ETC., COMPLETE, FOR RESTRAINING JOINTS  (A5.21PS)   | CUTTING AND OFFSETTING HOUSE SERVICE WATER CONNECTIONS  (EQUAL TO OR GREATER THAN 3-INCH DIAMETER)  64.12ESEG  EXTENDING HOUSE SERVICE WATER CONNECTIONS (EQUAL TO OR GREATER THAN 3-INCH DIAMETER)  64.13WC12  64.13WC12  64.13WC12  65.11BR   | CUTTING AND OFFSETTING HOUSE SERVICE WATER CONNECTIONS (EQUAL TO OR GREATER THAN 3-INCH DIAMETER)  64.12ESEG  EXTENDING HOUSE SERVICE WATER CONNECTIONS (EQUAL TO OR GREATER THAN 3-INCH DIAMETER)  64.13WC12  64.13WC12  FURNISHING, DELIVERING AND INSTALLING WET CONNECTION SLEEVE ON 12-INCH WATER MAIN PIPE WITH VARIOUS OUTLETS  65.11BR   | 64.11EL WITHORAWING AND DELIVERING VARIOUS CASTINGS  64.11EL WITHORAWING AND DELIVERING VARIOUS CASTINGS  64.12COEG CUTING AND OFFSETTING HOUSE SERVICE WATER CONNECTIONS (EQUAL TO OR GREATER THAN 3-INCH DIAMETER)  64.12ESEG EXTENDING HOUSE SERVICE WATER CONNECTIONS (EQUAL TO OR GREATER THAN 3-INCH DIAMETER)  64.12ESEG EXTENDING HOUSE SERVICE WATER CONNECTIONS (EQUAL TO OR GREATER THAN 3-INCH DIAMETER)  64.13WC12 EXTENDING HOUSE SERVICE WATER CONNECTIONS (EQUAL TO OR GREATER THAN 3-INCH DIAMETER)  64.13WC12 EXTENDING HOUSE SERVICE WATER CONNECTIONS (EQUAL TO OR GREATER THAN 3-INCH DIAMETER)  65.11BR  FURNISHING, DELIVERING AND INSTALLING BANDS, RODS, WASHERS, ETC., COMPLETE, FOR RESTRAINING JOINTS  65.11BR  FURNISHING, DELIVERING AND INSTALLING BANDS, RODS, WASHERS, ETC., COMPLETE, FOR RESTRAINING JOINTS  65.00  L.F.  10.00  L | ### CANDELINE AND DELIVERING VARIOUS CASTINGS  ###################################   | ### CONTRICT |
|  | FURNISHING, DELIVERING AND INSTALLING BANDS, RODS, WASHERS, ETC., COMPLETE, FOR RESTRAINING JOINTS AF 21DC   | 65.11BR 1,000.00 FURNISHING, DELIVERING AND INSTALLING BANDS, RODS, WASHERS, ETC., COMPLETE, FOR RESTRAINING JOINTS AF 21DC  | FURNISHING, DELIVERING AND INSTALLING WET CONNECTION SLEEVE ON 12-INCH WATER MAIN PIPE WITH VARIOUS OUTLETS 65.11BR FURNISHING, DELIVERING AND INSTALLING BANDS, RODS, WASHERS, ETC., COMPLETE, FOR RESTRAINING JOINTS   | FURNISHING, DELIVERING AND INSTALLING WET CONNECTION SLEEVE ON 12-INCH WATER MAIN PIPE WITH VARIOUS OUTLETS  65.11BR FURNISHING, DELIVERING AND INSTALLING BANDS, RODS, WASHERS, ETC., COMPLETE, FOR RESTRAINING JOINTS  65.10C  
   | 64.13WC12  FURNISHING, DELIVERING AND INSTALLING WET CONNECTION SLEEVE ON 12-INCH WATER MAIN PIPE WITH VARIOUS OUTLETS  65.11BR  FURNISHING, DELIVERING AND INSTALLING BANDS, RODS, WASHERS, ETC., COMPLETE, FOR RESTRAINING JOINTS  AS 21DC   | 64.13WC12  FURNISHING, DELIVERING AND INSTALLING WET CONNECTION SLEEVE ON 12-INCH WATER MAIN PIPE WITH VARIOUS OUTLETS  65.11BR  FURNISHING, DELIVERING AND INSTALLING BANDS, RODS, WASHERS, ETC., COMPLETE, FOR RESTRAINING JOINTS  | 64.13WC12 FURNISHING, DELIVERING AND INSTALLING WET CONNECTION SLEEVE ON 12-INCH WATER MAIN PIPE WITH VARIOUS OUTLETS 65.11BR FURNISHING, DELIVERING AND INSTALLING BANDS, RODS, WASHERS, ETC., COMPLETE, FOR RESTRAINING JOINTS   | 64.13WC12 FURNISHING, DELIVERING AND INSTALLING WET CONNECTION SLEEVE ON 12-INCH WATER MAIN PIPE WITH VARIOUS OUTLETS 65.11BR FURNISHING, DELIVERING AND INSTALLING BANDS, RODS, WASHERS, ETC., COMPLETE, FOR RESTRAINING JOINTS   | 64.13WC12 FURNISHING, DELIVERING AND INSTALLING WET CONNECTION SLEEVE ON 12-INCH WATER MAIN PIPE WITH VARIOUS OUTLETS 65.11BR FURNISHING, DELIVERING AND INSTALLING BANDS, RODS, WASHERS, ETC., COMPLETE, FOR RESTRAINING JOINTS  
  | 64.13WC12 FURNISHING, DELIVERING AND INSTALLING WET CONNECTION SLEEVE ON 12-INCH WATER MAIN PIPE WITH VARIOUS OUTLETS 65.11BR FURNISHING, DELIVERING AND INSTALLING BANDS, RODS, WASHERS, ETC., COMPLETE, FOR RESTRAINING JOINTS   | GA.13WC12  64.13WC12  FURNISHING, DELIVERING AND INSTALLING WET CONNECTION SLEEVE ON 12-INCH WATER MAIN PIPE WITH VARIOUS OUTLETS  65.11BR  FURNISHING, DELIVERING AND INSTALLING BANDS, RODS, WASHERS, ETC., COMPLETE, FOR RESTRAINING JOINTS  AS 21DC  | GREATER THAN 3-INCH DIAMETER)  64.13WC12 FURNISHING, DELIVERING AND INSTALLING WET CONNECTION SLEEVE ON 12-INCH WATER MAIN PIPE WITH VARIOUS OUTLETS 65.11BR FURNISHING, DELIVERING AND INSTALLING BANDS, RODS, WASHERS, ETC., COMPLETE, FOR RESTRAINING JOINTS  
   | 64.13WC12 64.13WC12 65.11BR 65.11BR 65.11BR 65.11C. COMPLETE, FOR RESTRAINING JOINTS 65.10C.  
  | EXTENDING HOUSE SERVICE WATER CONNECTIONS (EQUAL TO OR GREATER THAN 3-INCH DIAMETER.)  64.13WC12  FURNISHING, DELIVERING AND INSTALLING WET CONNECTION SLEEVE ON 12-INCH WATER MAIN PIPE WITH VARIOUS OUTLETS  65.11BR  FURNISHING, DELIVERING AND INSTALLING BANDS, RODS, WASHERS, ETC., COMPLETE, FOR RESTRAINING JOINTS   | EXTENDING HOUSE SERVICE WATER CONNECTIONS (EQUAL TO OR GREATER THAN 3-INCH DIAMETER)  64.13WC12  FURNISHING, DELIVERING AND INSTALLING WET CONNECTION SLEEVE ON 12-INCH WATER MAIN PIPE WITH VARIOUS OUTLETS  65.11BR  FURNISHING, DELIVERING AND INSTALLING BANDS, RODS, WASHERS, ETC., COMPLETE, FOR RESTRAINING JOINTS  | 64.12ESEG EXTENDING HOUSE SERVICE WATER CONNECTIONS (EQUAL TO OR GREATER THAN 3-INCH DIAMETER)  64.13WC12 FURNISHING, DELIVERING AND INSTALLING WET CONNECTION SLEEVE ON 12-INCH WATER MAIN PIPE WITH VARIOUS OUTLETS  65.11BR FURNISHING, DELIVERING AND INSTALLING BANDS, RODS, WASHERS, ETC., COMPLETE, FOR RESTRAINING JOINTS  
  | 64.12ESEG EXTENDING HOUSE SERVICE WATER CONNECTIONS (EQUAL TO OR GREATER THAN 3-INCH DIAMETER) 64.13WC12 FURNISHING, DELIVERING AND INSTALLING WET CONNECTION SLEEVE ON 12-INCH WATER MAIN PIPE WITH VARIOUS OUTLETS 65.11BR 65.11BR HURNISHING, DELIVERING AND INSTALLING BANDS, RODS, WASHERS, ETC., COMPLETE, FOR RESTRAINING JOINTS  
   | 64.12ESEG  EXTENDING HOUSE SERVICE WATER CONNECTIONS (EQUAL TO OR GREATER THAN 3-INCH DIAMETER)  64.13WC12  FURNISHING, DELIVERING AND INSTALLING WET CONNECTION SLEEVE ON 12-INCH WATER MAIN PIPE WITH VARIOUS OUTLETS  65.11BR  FURNISHING, DELIVERING AND INSTALLING BANDS, RODS, WASHERS, ETC., COMPLETE, FOR RESTRAINING JOINTS   | 64.12ESEG EXTENDING HOUSE SERVICE WATER CONNECTIONS (EQUAL TO OR GREATER THAN 3-INCH DIAMETER)  64.13WC12 FURNISHING, DELIVERING AND INSTALLING WET CONNECTION SLEEVE ON 12-INCH WATER MAIN PIPE WITH VARIOUS OUTLETS  65.11BR FURNISHING, DELIVERING AND INSTALLING BANDS, RODS, WASHERS, ETC., COMPLETE, FOR RESTRAINING JOINTS  | 64.12ESEG EXTENDING HOUSE SERVICE WATER CONNECTIONS (EQUAL TO OR GREATER THAN 3-INCH DIAMETER)  64.13WC12 FURNISHING, DELIVERING AND INSTALLING WET CONNECTION SLEEVE ON 12-INCH WATER MAIN PIPE WITH VARIOUS OUTLETS  65.11BR FURNISHING, DELIVERING AND INSTALLING BANDS, RODS, WASHERS, ETC., COMPLETE, FOR RESTRAINING JOINTS   
  | 64.12ESEG  EXTENDING HOUSE SERVICE WATER CONNECTIONS (EQUAL TO OR GREATER THAN 3-INCH DIAMETER)  64.13WC12  FURNISHING, DELIVERING AND INSTALLING WET CONNECTION SLEEVE ON 12-INCH WATER MAIN PIPE WITH VARIOUS OUTLETS  65.11BR  FURNISHING, DELIVERING AND INSTALLING BANDS, RODS, WASHERS, ETC., COMPLETE, FOR RESTRAINING JOINTS   | 64.12ESEG EXTENDING HOUSE SERVICE WATER CONNECTIONS (EQUAL TO OR GREATER THAN 3-INCH DIAMETER) 64.13WC12 64.13WC12 FURNISHING, DELIVERING AND INSTALLING WET CONNECTION SLEEVE ON 12-INCH WATER MAIN PIPE WITH VARIOUS OUTLETS 65.11BR FURNISHING, DELIVERING AND INSTALLING BANDS, RODS, WASHERS, ETC., COMPLETE, FOR RESTRAINING JOINTS  | (EQUAL TO OR GREATER THAN 3-INCH DIAMETER)  64.12ESEG  EXTENDING HOUSE SERVICE WATER CONNECTIONS (EQUAL TO OR GREATER THAN 3-INCH DIAMETER)  64.13WC12  FURNISHING, DELIVERING AND INSTALLING WET CONNECTION SLEEVE ON 12-INCH WATER MAIN PIPE WITH VARIOUS OUTLETS  65.11BR  65.11BR  FURNISHING, DELIVERING AND INSTALLING BANDS, RODS, WASHERS, ETC., COMPLETE, FOR RESTRAINING JOINTS  | 64.12ESEG EXTENDING HOUSE SERVICE WATER CONNECTIONS (EQUAL TO OR GREATER THAN 3-INCH DIAMETER)  64.12ESEG EXTENDING HOUSE SERVICE WATER CONNECTIONS (EQUAL TO OR GREATER THAN 3-INCH DIAMETER)  64.13WC12 FURNISHING, DELIVERING AND INSTALLING WET CONNECTION SLEEVE ON 12-INCH WATER MAIN PIPE WITH VARIOUS OUTLETS  65.11BR FURNISHING, DELIVERING AND INSTALLING BANDS, RODS, WASHERS, ETC., COMPLETE, FOR RESTRAINING JOINTS  | CUTTING AND OFFSETTING HOUSE SERVICE WATER CONNECTIONS (EQUAL TO OR GREATER THAN 3-INCH DIAMETER)  64.12ESEG  EXTENDING HOUSE SERVICE WATER CONNECTIONS (EQUAL TO OR GREATER THAN 3-INCH DIAMETER)  64.13WC12  64.13WC12  FURNISHING, DELIVERING AND INSTALLING WET CONNECTION SLEEVE ON 12-INCH WATER MAIN PIPE WITH VARIOUS OUTLETS  65.11BR  65.11BR  65.11BR  65.11BR  65.11BR  65.11CONNECTION SANDS, RODS, WASHERS, ETC., COMPLETE, FOR RESTRAINING JOINTS   
   | CUTTING AND OFFSETTING HOUSE SERVICE WATER CONNECTIONS  (EQUAL TO OR GREATER THAN 3-INCH DIAMETER)  (A4.12ESEG  EXTENDING HOUSE SERVICE WATER CONNECTIONS (EQUAL TO OR GREATER THAN 3-INCH DIAMETER)  (A4.13WC12  EVENISHING, DELIVERING AND INSTALLING WET CONNECTION SLEEVE ON 12-INCH WATER MAIN PIPE WITH VARIOUS OUTLETS  (A5.11BR  EURNISHING, DELIVERING AND INSTALLING BANDS, RODS, WASHERS, ETC., COMPLETE, FOR RESTRAINING JOINTS  | CUTTING AND OFFSETTING HOUSE SERVICE WATER CONNECTIONS  (EQUAL TO OR GREATER THAN 3-INCH DIAMETER)  64.12ESEG  EXTENDING HOUSE SERVICE WATER CONNECTIONS (EQUAL TO OR GREATER THAN 3-INCH DIAMETER)  64.13WC12  64.13WC12  64.13WC12  65.11BR  65.11BR  65.11BR  65.11BR  65.11BR  65.11BR  65.11COMPLETE, FOR RESTRAINING JOINTS  66.11COMPLETE, FOR RESTRAINING JOINTS   | CUTTING AND OFFSETTING HOUSE SERVICE WATER CONNECTIONS (EQUAL TO OR GREATER THAN 3-INCH DIAMETER)  64.12ESEG  EXTENDING HOUSE SERVICE WATER CONNECTIONS (EQUAL TO OR GREATER THAN 3-INCH DIAMETER)  64.13WC12  64.13WC12  FURNISHING, DELIVERING AND INSTALLING WET CONNECTION SLEEVE ON 12-INCH WATER MAIN PIPE WITH VARIOUS OUTLETS  65.11BR  65.11BR  65.11BR  65.11BR  65.11BR  65.11BR  65.11BR  65.11BR  65.11BR   | 64.11EL WITHDRAWING AND DELIVERING VARIOUS CASTINGS  64.11EL WITHDRAWING AND DELIVERING VARIOUS CASTINGS  64.12COEG CULTING AND OFFSETTING HOUSE SERVICES USING 1-1/2.  64.12COEG CULTING AND OFFSETTING HOUSE SERVICE WATER CONNECTIONS (EQUIAL TO OR GREATER THAN 3-INCH DIAMETER)  64.12ESEG EXTENDING HOUSE SERVICE WATER CONNECTIONS (EQUIAL TO OR GREATER THAN 3-INCH DIAMETER)  64.13ESEG EXTENDING HOUSE SERVICE WATER CONNECTIONS (EQUIAL TO OR GREATER THAN 3-INCH DIAMETER)  64.13WC12 FURNISHING, DELIVERING AND INSTALLING WET CONNECTION SLEVE ON 12-INCH WATER MAIN PIPE WITH VARIOUS OUTLETS  65.11BR FURNISHING, DELIVERING AND INSTALLING BANDS, RODS, WASHERS, ETC., COMPLETE, FOR RESTRAINING JOINTS  65.11BR FURNISHING, DELIVERING AND INSTALLING BANDS, RODS, WASHERS, ETC., COMPLETE, FOR RESTRAINING JOINTS  65.00  CACH FURNISHING, DELIVERING AND INSTALLING BANDS, RODS, WASHERS, ETC., COMPLETE, FOR RESTRAINING JOINTS  65.11BR FURNISHING, DELIVERING AND INSTALLING BANDS, RODS, WASHERS, ETC., COMPLETE, FOR RESTRAINING JOINTS  66.11BR FURNISHING, DELIVERING AND INSTALLING BANDS, RODS, WASHERS, ETC., COMPLETE, FOR RESTRAINING JOINTS  67.11BC  | 64.11EM NUMBER AND DELIVERING VARIOUS CASTINGS  FURNISHING AND DELIVERING VARIOUS CASTINGS  64.11EL  WITHDRAWING AND DELIVERING VARIOUS CASTINGS  64.12COEG  CULTING AND OFFSETTING HOUSE SERVICES USING 1-1/2-  INCH OR CAREATER THAN 3-INCH DIAMETER)  64.12ESEG  EXTENDING HOUSE SERVICE WATER CONNECTIONS  64.12ESEG  EXTENDING HOUSE SERVICE WATER CONNECTIONS  64.13ESEG  EXTENDING HOUSE SERVICE WATER CONNECTIONS  64.13WC12  EXTENDING HOUSE SERVICE WATER CONNECTIONS  66.11BR  FURNISHING, DELIVERING AND INSTALLING WET CONNECTIONS  FURNISHING, DELIVERING AND INSTALLING BANDS, RODS, WASSIERS, ETC., COMPLETE, FOR RESTRAINING, JOINEY RODS, RESTRAINING, JOINEY RODS, WASSIERS, ETC., COMPLETE, FOR RESTRAINING, JOINEY RODS, RESTRAINING, JOINEY RODS, REAL PROPERTY RODS, RESTRAINING, JOINEY RODS, RESTRAINING, JOINE | E3.11VC FURNISHING AND DELIVERING WEIGHTON  E4.11EL WITHDRAWING AND DELIVERING VARIOUS CASTINGS  E4.11EL WITHDRAWING AND DELIVERING VARIOUS CASTINGS  E4.12COEG CUTING OR VERATER THAN 3-INCH DAMETER)  E4.12COEG CUTING OR OREATER THAN 3-INCH DAMETER)  E4.12COEG CUTING AND OFFSETTING HOUSE SERVICE WATER CONNECTIONS (EQUAL TO OR GREATER THAN 3-INCH DAMETER)  E4.12COEG CUTING AND OFFSETTING HOUSE SERVICE WATER CONNECTIONS (EQUAL TO OR GREATER THAN 3-INCH DAMETER)  E4.13COEG EXTENDING HOUSE SERVICE WATER CONNECTIONS (EQUAL TO OR GREATER THAN 3-INCH DAMETER)  E4.13WC12 FURNISHING, DELIVERING AND INSTALLING WET CONNECTION SLEEVE ON 12-INCH WATER MAIN PIPE WITH
VARIOUS OUTLETS  E5.00  EACH  1,000.00  L.F. FURNISHING, DELIVERING AND INSTALLING BANDS, RODS, WASHERS, ETC., COMPLETE, FOR RESTRAINING JOINTS.  E4.13WC12  EACH ON 12-INCH WATER MAIN PIPE WITH VARIOUS OUTLETS  E5.00  EACH  1,000.00  L.F. FURNISHING, DELIVERING AND INSTALLING BANDS, RODS, WASHERS, ETC., COMPLETE, FOR RESTRAINING JOINTS.  E4.13WC12  EACH OF THE STANDARD RODS, WASHERS, ETC., COMPLETE, FOR RESTRAINING JOINTS.  E5.00  EACH  1,000.00  EACH   |
|  | FURNISHING, DELIVERING AND INSTALLING BANDS, RODS, WASHERS, ETC., COMPLETE, FOR RESTRAINING JOINTS   | 65.11BR 1,000.00 FURNISHING, DELIVERING AND INSTALLING BANDS, RODS, WASHERS, ETC., COMPLETE, FOR RESTRAINING JOINTS  | FURNISHING, DELIVERING AND INSTALLING WET CONNECTION SLEEVE ON 12-INCH WATER MAIN PIPE WITH VARIOUS OUTLETS 65.11BR FURNISHING, DELIVERING AND INSTALLING BANDS, RODS, WASHERS, ETC., COMPLETE, FOR RESTRAINING JOINTS   | FURNISHING, DELIVERING AND INSTALLING WET CONNECTION SLEEVE ON 12-INCH WATER MAIN PIPE WITH VARIOUS OUTLETS  65.11BR FURNISHING, DELIVERING AND INSTALLING BANDS, RODS, WASHERS, ETC., COMPLETE, FOR RESTRAINING JOINTS  
   | 64.13WC12  FURNISHING, DELIVERING AND INSTALLING WET CONNECTION SLEEVE ON 12-INCH WATER MAIN PIPE WITH VARIOUS OUTLETS  65.11BR  FURNISHING, DELIVERING AND INSTALLING BANDS, RODS, WASHERS, ETC., COMPLETE, FOR RESTRAINING JOINTS  | 64.13WC12  FURNISHING, DELIVERING AND INSTALLING WET CONNECTION  SLEEVE ON 12-INCH WATER MAIN PIPE WITH VARIOUS OUTLETS  65.11BR  FURNISHING, DELIVERING AND INSTALLING BANDS, RODS, WASHERS, ETC., COMPLETE, FOR RESTRAINING JOINTS   | 64.13WC12 FURNISHING, DELIVERING AND INSTALLING WET CONNECTION SLEEVE ON 12-INCH WATER MAIN PIPE WITH VARIOUS OUTLETS 65.11BR FURNISHING, DELIVERING AND INSTALLING BANDS, RODS, WASHERS, ETC., COMPLETE, FOR RESTRAINING JOINTS   | 64.13WC12  FURNISHING, DELIVERING AND INSTALLING WET CONNECTION SLEEVE ON 12-INCH WATER MAIN PIPE WITH VARIOUS OUTLETS  65.11BR  FURNISHING, DELIVERING AND INSTALLING BANDS, RODS, WASHERS, ETC., COMPLETE, FOR RESTRAINING JOINTS  | 64.13WC12  FURNISHING, DELIVERING AND INSTALLING WET CONNECTION SLEEVE ON 12-INCH WATER MAIN PIPE WITH VARIOUS OUTLETS  65.11BR  FURNISHING, DELIVERING AND INSTALLING BANDS, RODS, WASHERS, ETC., COMPLETE, FOR RESTRAINING JOINTS   
  | 64.13WC12 FURNISHING, DELIVERING AND INSTALLING WET CONNECTION SLEEVE ON 12-INCH WATER MAIN PIPE WITH VARIOUS OUTLETS 65.11BR FURNISHING, DELIVERING AND INSTALLING BANDS, RODS, WASHERS, ETC., COMPLETE, FOR RESTRAINING JOINTS   | GA.13WC12  64.13WC12  FURNISHING, DELIVERING AND INSTALLING WET CONNECTION SLEEVE ON 12-INCH WATER MAIN PIPE WITH VARIOUS OUTLETS  65.11BR  FURNISHING, DELIVERING AND INSTALLING BANDS, RODS, WASHERS, ETC., COMPLETE, FOR RESTRAINING JOINTS   | GREATER THAN 3-INCH DIAMETER)  64.13WC12  FURNISHING, DELIVERING AND INSTALLING WET CONNECTION SLEEVE ON 12-INCH WATER MAIN PIPE WITH VARIOUS OUTLETS  65.11BR  FURNISHING, DELIVERING AND INSTALLING BANDS, RODS, WASHERS, ETC., COMPLETE, FOR RESTRAINING JOINTS   
   | EXTENDING HOUSE SERVICE WATER CONNECTIONS (EQUAL TO OR GREATER THAN 3-INCH DIAMETER)  64.13WC12  FURNISHING, DELIVERING AND INSTALLING WET
CONNECTION SLEEVE ON 12-INCH WATER MAIN PIPE WITH VARIOUS OUTLETS  65.11BR  FURNISHING, DELIVERING AND INSTALLING BANDS, RODS, WASHERS, ETC., COMPLETE, FOR RESTRAINING JOINTS  | EXTENDING HOUSE SERVICE WATER CONNECTIONS (EQUAL TO OR GREATER THAN 3-INCH DIAMETER)  64.13WC12  FURNISHING, DELIVERING AND INSTALLING WET CONNECTION SLEEVE ON 12-INCH WATER MAIN PIPE WITH VARIOUS OUTLETS  65.11BR  FURNISHING, DELIVERING AND INSTALLING BANDS, RODS, WASHERS, ETC., COMPLETE, FOR RESTRAINING JOINTS  | EXTENDING HOUSE SERVICE WATER CONNECTIONS (EQUAL TO OR GREATER THAN 3-INCH DIAMETER)  64.13WC12  FURNISHING, DELIVERING AND INSTALLING WET CONNECTION SLEEVE ON 12-INCH WATER MAIN PIPE WITH VARIOUS OUTLETS  65.11BR  FURNISHING, DELIVERING AND INSTALLING BANDS, RODS, WASHERS, ETC., COMPLETE, FOR RESTRAINING JOINTS  | 64.13WC12  64.13WC12  64.13WC12  FURNISHING, DELIVERING AND INSTALLING WATER CONNECTION SLEEVE ON 12-INCH WATER MAIN PIPE WITH VARIOUS OUTLETS  65.11BR  FURNISHING, DELIVERING AND INSTALLING BANDS, RODS, WASHERS, ETC., COMPLETE, FOR RESTRAINING JOINTS  
  | 64.12ESEG EXTENDING HOUSE SERVICE WATER CONNECTIONS (EQUAL TO OR GREATER THAN 3-INCH DIAMETER) 64.13WC12 FURNISHING, DELIVERING AND INSTALLING WET CONNECTION SLEEVE ON 12-INCH WATER MAIN PIPE WITH VARIOUS OUTLETS 65.11BR FURNISHING, DELIVERING AND INSTALLING BANDS, RODS, WASHERS, ETC., COMPLETE, FOR RESTRAINING JOINTS  
   | 64.12ESEG  EXTENDING HOUSE SERVICE WATER CONNECTIONS (EQUAL TO OR GREATER THAN 3-INCH DIAMETER)  64.13WC12  FURNISHING, DELIVERING AND INSTALLING WET CONNECTION SLEEVE ON 12-INCH WATER MAIN PIPE WITH VARIOUS OUTLETS  65.11BR  FURNISHING, DELIVERING AND INSTALLING BANDS, RODS, WASHERS, ETC., COMPLETE, FOR RESTRAINING JOINTS   | 64.12ESEG EXTENDING HOUSE SERVICE WATER CONNECTIONS (EQUAL TO OR GREATER THAN 3-INCH DIAMETER)  64.13WC12 FURNISHING, DELIVERING AND INSTALLING WET CONNECTION SLEEVE ON 12-INCH WATER MAIN PIPE WITH VARIOUS OUTLETS  65.11BR FURNISHING, DELIVERING AND INSTALLING BANDS, RODS, WASHERS, ETC., COMPLETE, FOR RESTRAINING JOINTS  | 64.12ESEG EXTENDING HOUSE SERVICE WATER CONNECTIONS (EQUAL TO OR GREATER THAN 3-INCH DIAMETER)  64.13WC12 FURNISHING, DELIVERING AND INSTALLING WET CONNECTION SLEEVE ON 12-INCH WATER MAIN PIPE WITH VARIOUS OUTLETS 65.11BR FURNISHING, DELIVERING AND INSTALLING BANDS, RODS, WASHERS, ETC., COMPLETE, FOR RESTRAINING JOINTS  
  | 64.12ESEG EXTENDING HOUSE SERVICE WATER CONNECTIONS (EQUAL TO OR GREATER THAN 3-INCH DIAMETER)  64.13WC12 FURNISHING, DELIVERING AND INSTALLING WET CONNECTION SLEEVE ON 12-INCH WATER MAIN PIPE WITH VARIOUS OUTLETS 65.11BR FURNISHING, DELIVERING AND INSTALLING BANDS, RODS, WASHERS, ETC., COMPLETE, FOR RESTRAINING JOINTS   | 64.12ESEG EXTENDING HOUSE SERVICE WATER CONNECTIONS (EQUAL TO OR GREATER THAN 3-INCH DIAMETER) 64.13WC12 64.13WC12 FURNISHING, DELIVERING AND INSTALLING WET CONNECTION SLEEVE ON 12-INCH WATER MAIN PIPE WITH VARIOUS OUTLETS 65.11BR FURNISHING, DELIVERING AND INSTALLING BANDS, RODS, WASHERS, ETC., COMPLETE, FOR RESTRAINING JOINTS  | (EQUAL TO OR GREATER THAN 3-INCH DIAMETER)  64.12ESEG  EXTENDING HOUSE SERVICE WATER CONNECTIONS (EQUAL TO OR GREATER THAN 3-INCH DIAMETER)  64.13WC12  FURNISHING, DELIVERING AND INSTALLING WET CONNECTION  SLEEVE ON 12-INCH WATER MAIN PIPE WITH VARIOUS OUTLETS  65.11BR  FURNISHING, DELIVERING AND INSTALLING BANDS, RODS, WASHERS, ETC., COMPLETE, FOR RESTRAINING JOINTS  | 64.12ESEG  EXTENDING HOUSE SERVICE WATER CONNECTIONS (EQUAL TO OR GREATER THAN 3-INCH DIAMETER)  EXTENDING HOUSE SERVICE WATER CONNECTIONS (EQUAL TO OR GREATER THAN 3-INCH DIAMETER)  64.13WC12  FURNISHING, DELIVERING AND INSTALLING WET CONNECTION SLEEVE ON 12-INCH WATER MAIN PIPE WITH VARIOUS OUTLETS  65.11BR  FURNISHING, DELIVERING AND INSTALLING BANDS, RODS, WASHERS, ETC., COMPLETE, FOR RESTRAINING JOINTS   | CUTTING AND OFFSETTING HOUSE SERVICE WATER CONNECTIONS (EQUAL TO OR GREATER THAN 3-INCH DIAMETER)  64.12ESEG  EXTENDING HOUSE SERVICE WATER CONNECTIONS (EQUAL TO OR GREATER THAN 3-INCH DIAMETER)  64.13WC12  64.13WC12  FURNISHING, DELIVERING AND INSTALLING WET CONNECTION SLEEVE ON 12-INCH WATER MAIN PIPE WITH VARIOUS OUTLETS  65.11BR  65.11BR  FURNISHING, DELIVERING AND INSTALLING BANDS, RODS, WASHERS, ETC., COMPLETE, FOR RESTRAINING JOINTS  
   | CUTTING AND OFFSETTING HOUSE SERVICE WATER CONNECTIONS (EQUAL TO OR GREATER THAN 3-INCH DIAMETER)  64.12ESEG  EXTENDING HOUSE SERVICE WATER CONNECTIONS (EQUAL TO OR GREATER THAN 3-INCH DIAMETER)  64.13WC12  FURNISHING, DELIVERING AND INSTALLING WET CONNECTION SLEEVE ON 12-INCH WATER MAIN PIPE WITH VARIOUS OUTLETS  65.11BR  65.11BR  FURNISHING, DELIVERING AND INSTALLING BANDS, RODS, WASHERS, ETC., COMPLETE, FOR RESTRAINING JOINTS   | CUTTING AND OFFSETTING HOUSE SERVICE WATER CONNECTIONS  (EQUAL TO OR GREATER THAN 3-INCH DIAMETER)  (B4.12ESEG  EXTENDING HOUSE SERVICE WATER CONNECTIONS (EQUAL TO OR GREATER THAN 3-INCH DIAMETER)  (B4.13WC12  G4.13WC12  G4.13WC12  G5.11BR  G5.11BR  G5.11BR  FURNISHING, DELIVERING AND INSTALLING BANDS, RODS, WASHERS, ETC., COMPLETE, FOR RESTRAINING JOINTS  | CUTTING AND OFFSETTING HOUSE SERVICE WATER CONNECTIONS (EQUAL TO OR GREATER THAN 3-INCH DIAMETER)  64.12ESEG  EXTENDING HOUSE SERVICE WATER CONNECTIONS (EQUAL TO OR GREATER THAN 3-INCH DIAMETER)  64.13WC12  64.13WC12  FURNISHING, DELIVERING AND INSTALLING WET CONNECTION SLEEVE ON 12-INCH WATER MAIN PIPE WITH VARIOUS OUTLETS  65.11BR  FURNISHING, DELIVERING AND INSTALLING BANDS, RODS, WASHERS, ETC., COMPLETE, FOR RESTRAINING JOINTS   | 64.11EL WITHDRAWING AND DELIVERING VARIOUS CASTINGS  64.11EL WITHDRAWING AND DELIVERING VARIOUS CASTINGS  64.12COEG CULTING AND OFFSETTING HOUSE SERVICES USING 1-1/2.  64.12COEG CULTING AND OFFSETTING HOUSE SERVICE WATER CONNECTIONS (CQUIAL TO OR GREATER THAN 3-INCH DIAMETER)  64.12ESEG EXTENDING HOUSE SERVICE WATER CONNECTIONS (EQUIAL TO OR GREATER THAN 3-INCH DIAMETER)  64.13WC12 FURNISHING, DELIVERING AND INSTALLING WET CONNECTIONS (EACH 13WC12 FURNISHING, DELIVERING AND INSTALLING WET CONNECTIONS (EACH 13WC12 FURNISHING, DELIVERING AND INSTALLING BANDS, RODS, WASHERS, ETC., COMPLETE, FOR RESTRAINING JOINTS  65.11BR  FURNISHING, DELIVERING AND INSTALLING BANDS, RODS, WASHERS, ETC., COMPLETE, FOR RESTRAINING JOINTS  FURNISHING, DELIVERING AND INSTALLING BANDS, RODS, WASHERS, ETC., COMPLETE, FOR RESTRAINING JOINTS  FURNISHING, DELIVERING AND INSTALLING BANDS, RODS, WASHERS, ETC., COMPLETE, FOR RESTRAINING JOINTS  FURNISHING, DELIVERING AND INSTALLING BANDS, RODS, WASHERS, ETC., COMPLETE, FOR RESTRAINING JOINTS  FURNISHING, DELIVERING AND INSTALLING BANDS, RODS, WASHERS, ETC., COMPLETE, FOR RESTRAINING JOINTS  FURNISHING, DELIVERING AND INSTALLING BANDS, RODS, WASHERS, ETC., COMPLETE, FOR RESTRAINING JOINTS  FURNISHING, DELIVERING AND INSTALLING BANDS, RODS, WASHERS, ETC., COMPLETE, FOR RESTRAINING JOINTS   | 63.11VC FURNISHING AND DELIVERING VARIOUS CASTINGS FURNISHING AND DELIVERING AND INSTALLING WET CONNECTIONS FURNISHING, DELIVERING AND INSTALLING WAT CONNECTIONS FURNISHING, DELIVERING AND INSTALLING WAT CONNECTIONS FURNISHING, DELIVERING AND INSTALLING WAT CONNECTIONS FURNISHING, DELIVERING AND INSTALLING BANDS, RODS, WASHERS, ETC., COMPLETE, FOR RESTRAINING JOINTS FURNISHING, DELIVERING AND INSTALLING BANDS, RODS, WASHERS, ETC., COMPLETE, FOR RESTRAINING JOINTS FURNISHING, DELIVERING AND INSTALLING BANDS, RODS, WASHERS, ETC., COMPLETE, FOR RESTRAINING JOINTS FURNISHING, DELIVERING AND INSTALLING BANDS, RODS, WASHERS, ETC., COMPLETE, FOR RESTRAINING JOINTS FURNISHING, DELIVERING AND INSTALLING BANDS, RODS, WASHERS, ETC., COMPLETE, FOR RESTRAINING JOINTS FURNISHING, DELIVERING AND INSTALLING BANDS, RODS, WASHERS, ETC., COMPLETE, FOR RESTRAINING JOINTS FURNISHING, DELIVERING AND INSTALLING BANDS, RODS, WASHERS, ETC., COMPLETE, FOR RESTRAINING JOINTS FURNISHING, DELIVERING AND INSTALLING BANDS, RODS, WASHERS, ETC., COMPLETE, FOR RESTRAINING JOINTS   
   | E3.11VC FURNISHING AND DELIVERING VARIOUS CASTINGS E4.11EL WITHDRAWING AND DELIVERING VARIOUS CASTINGS E4.11EL WITHDRAWING AND DELIVERING VARIOUS CASTINGS E4.11EL WITHDRAWING AND DELIVERING VARIOUS CASTINGS E4.12COEG CUTTING AND OFFSETTING HOUSE SERVICES USING 1-12.  E4.12COEG CUTTING AND OFFSETTING HOUSE SERVICE WATER CONNECTIONS (EQUAL TO OR GREATER THAN 3-INCH DIAMETER) COUTING AND OFFSETTING HOUSE SERVICE WATER CONNECTIONS (EQUAL TO OR GREATER THAN 3-INCH DIAMETER) COUTING AND OFFSETTING WET CONNECTIONS (EQUAL TO OR GREATER THAN 3-INCH DIAMETER) COUTING OF GREATER THAN 3-INCH DIAMETER THAN 3-INCH |
|  | FURNISHING, DELIVERING AND INSTALLING BANDS, RODS, WASHERS, ETC., COMPLETE, FOR RESTRAINING JOINTS   | 65.11BR FURNISHING, DELIVERING AND INSTALLING BANDS, RODS, WASHERS, ETC., COMPLETE, FOR RESTRAINING JOINTS   | FURNISHING, DELIVERING AND INSTALLING WET CONNECTION SLEEVE ON 12-INCH WATER MAIN PIPE WITH VARIOUS OUTLETS 65.11BR FURNISHING, DELIVERING AND INSTALLING BANDS, RODS, WASHERS, ETC., COMPLETE, FOR RESTRAINING JOINTS   | FURNISHING, DELIVERING AND INSTALLING WET CONNECTION SLEEVE ON 12-INCH WATER MAIN PIPE WITH VARIOUS OUTLETS  65.11BR FURNISHING, DELIVERING AND INSTALLING BANDS, RODS, WASHERS, ETC., COMPLETE, FOR RESTRAINING JOINTS  
   | 64.13WC12  FURNISHING, DELIVERING AND INSTALLING WET CONNECTION SLEEVE ON 12-INCH WATER MAIN PIPE WITH VARIOUS OUTLETS  65.11BR FURNISHING, DELIVERING AND INSTALLING BANDS, RODS, WASHERS, ETC., COMPLETE, FOR RESTRAINING JOINTS   | 64.13WC12 FURNISHING, DELIVERING AND INSTALLING WET CONNECTION SLEEVE ON 12-INCH WATER MAIN PIPE WITH VARIOUS OUTLETS 65.11BR FURNISHING, DELIVERING AND INSTALLING BANDS, RODS, WASHERS, ETC., COMPLETE, FOR RESTRAINING JOINTS   | 64.13WC12 FURNISHING, DELIVERING AND INSTALLING WET CONNECTION SLEEVE ON 12-INCH WATER MAIN PIPE WITH VARIOUS OUTLETS 65.11BR FURNISHING, DELIVERING AND INSTALLING BANDS, RODS, WASHERS, ETC., COMPLETE, FOR RESTRAINING JOINTS   | 64.13WC12  FURNISHING, DELIVERING AND INSTALLING WET CONNECTION SLEEVE ON 12-INCH WATER MAIN PIPE WITH VARIOUS OUTLETS  65.11BR  FURNISHING, DELIVERING AND INSTALLING BANDS, RODS, WASHERS, ETC., COMPLETE, FOR RESTRAINING JOINTS  | 64.13WC12  FURNISHING, DELIVERING AND INSTALLING WET CONNECTION SLEEVE ON 12-INCH WATER MAIN PIPE WITH VARIOUS OUTLETS  65.11BR FURNISHING, DELIVERING AND INSTALLING BANDS, RODS, WASHERS, ETC., COMPLETE, FOR RESTRAINING JOINTS  
  | 64.13WC12 FURNISHING, DELIVERING AND INSTALLING WET CONNECTION SLEEVE ON 12-INCH WATER MAIN PIPE WITH VARIOUS OUTLETS 65.11BR FURNISHING, DELIVERING AND INSTALLING BANDS, RODS, WASHERS, ETC., COMPLETE, FOR RESTRAINING JOINTS   | GA.13WC12  64.13WC12  FURNISHING, DELIVERING AND INSTALLING WET CONNECTION SLEEVE ON 12-INCH WATER MAIN PIPE WITH VARIOUS OUTLETS  65.11BR  FURNISHING, DELIVERING AND INSTALLING BANDS, RODS, WASHERS, ETC., COMPLETE, FOR RESTRAINING JOINTS   | GREATER THAN 3-INCH DIAMETER)  64.13WC12  FURNISHING, DELIVERING AND INSTALLING WET CONNECTION SLEEVE ON 12-INCH WATER MAIN PIPE WITH VARIOUS OUTLETS  65.11BR  FURNISHING, DELIVERING AND INSTALLING BANDS, RODS, WASHERS, ETC., COMPLETE, FOR RESTRAINING JOINTS   
   | EXTENDING HOUSE SERVICE WATER CONNECTIONS (EQUAL TO OR GREATER THAN 3-INCH DIAMETER)  64.13WC12  FURNISHING, DELIVERING AND INSTALLING WET
CONNECTION SLEEVE ON 12-INCH WATER MAIN PIPE WITH VARIOUS OUTLETS  65.11BR  FURNISHING, DELIVERING AND INSTALLING BANDS, RODS, WASHERS, ETC., COMPLETE, FOR RESTRAINING JOINTS  | EXTENDING HOUSE SERVICE WATER CONNECTIONS (EQUAL TO OR GREATER THAN 3-INCH DIAMETER)  64.13WC12  FURNISHING, DELIVERING AND INSTALLING WET CONNECTION SLEEVE ON 12-INCH WATER MAIN PIPE WITH VARIOUS OUTLETS  65.11BR  FURNISHING, DELIVERING AND INSTALLING BANDS, RODS, WASHERS, ETC., COMPLETE, FOR RESTRAINING JOINTS  | EXTENDING HOUSE SERVICE WATER CONNECTIONS (EQUAL TO OR GREATER THAN 3-INCH DIAMETER)  64.13WC12  FURNISHING, DELIVERING AND INSTALLING WET CONNECTION SLEEVE ON 12-INCH WATER MAIN PIPE WITH VARIOUS OUTLETS  65.11BR  FURNISHING, DELIVERING AND INSTALLING BANDS, RODS, WASHERS, ETC., COMPLETE, FOR RESTRAINING JOINTS  | 64.12ESEG  EXTENDING HOUSE SERVICE WATER CONNECTIONS (EQUAL TO OR GREATER THAN 3-INCH DIAMETER)  64.13WC12  FURNISHING, DELIVERING AND INSTALLING WET CONNECTION  SLEEVE ON 12-INCH WATER MAIN PIPE WITH VARIOUS OUTLETS  65.11BR  FURNISHING, DELIVERING AND INSTALLING BANDS, RODS, WASHERS, ETC., COMPLETE, FOR RESTRAINING JOINTS  
  | 64.12ESEG EXTENDING HOUSE SERVICE WATER CONNECTIONS (EQUAL TO OR GREATER THAN 3-INCH DIAMETER)  64.13WC12 FURNISHING, DELIVERING AND INSTALLING WET CONNECTION SLEEVE ON 12-INCH WATER MAIN PIPE WITH VARIOUS OUTLETS  65.11BR FURNISHING, DELIVERING AND INSTALLING BANDS, RODS, WASHERS, ETC., COMPLETE, FOR RESTRAINING JOINTS  
   | 64.12ESEG  EXTENDING HOUSE SERVICE WATER CONNECTIONS (EQUAL TO OR GREATER THAN 3-INCH DIAMETER)  64.13WC12  FURNISHING, DELIVERING AND INSTALLING WET CONNECTION SLEVE ON 12-INCH WATER MAIN PIPE WITH VARIOUS OUTLETS  65.11BR  FURNISHING, DELIVERING AND INSTALLING BANDS, RODS, WASHERS, ETC., COMPLETE, FOR RESTRAINING JOINTS  | 64.12ESEG  EXTENDING HOUSE SERVICE WATER CONNECTIONS (EQUAL TO OR GREATER THAN 3-INCH DIAMETER)  64.13WC12  FURNISHING, DELIVERING AND INSTALLING WET CONNECTION SLEEVE ON 12-INCH WATER MAIN PIPE WITH VARIOUS OUTLETS  65.11BR  FURNISHING, DELIVERING AND INSTALLING BANDS, RODS, WASHERS, ETC., COMPLETE, FOR RESTRAINING JOINTS   | 64.12ESEG EXTENDING HOUSE SERVICE WATER CONNECTIONS (EQUAL TO OR GREATER THAN 3-INCH DIAMETER) 64.13WC12 FURNISHING, DELIVERING AND INSTALLING WET CONNECTION SLEEVE ON 12-INCH WATER MAIN PIPE WITH VARIOUS OUTLETS 65.11BR FURNISHING, DELIVERING AND INSTALLING BANDS, RODS, WASHERS, ETC., COMPLETE, FOR RESTRAINING JOINTS   
  | 64.12ESEG EXTENDING HOUSE SERVICE WATER CONNECTIONS (EQUAL TO OR GREATER THAN 3-INCH DIAMETER)  64.13WC12 FURNISHING, DELIVERING AND INSTALLING WET CONNECTION SLEEVE ON 12-INCH WATER MAIN PIPE WITH VARIOUS OUTLETS  65.11BR FURNISHING, DELIVERING AND INSTALLING BANDS, RODS, WASHERS, ETC., COMPLETE, FOR RESTRAINING JOINTS  | 64.12ESEG  EXTENDING HOUSE SERVICE WATER CONNECTIONS (EQUAL TO OR GREATER THAN 3-INCH DIAMETER)  64.13WC12  64.13WC12  FURNISHING, DELIVERING AND INSTALLING WET CONNECTION SLEEVE ON 12-INCH WATER MAIN PIPE WITH VARIOUS OUTLETS  65.11BR  FURNISHING, DELIVERING AND INSTALLING BANDS, RODS, WASHERS, ETC., COMPLETE, FOR RESTRAINING JOINTS  | (EQUAL TO OR GREATER THAN 3-INCH DIAMETER)  64.12ESEG  EXTENDING HOUSE SERVICE WATER CONNECTIONS (EQUAL TO OR GREATER THAN 3-INCH DIAMETER)  64.13WC12  FURNISHING, DELIVERING AND INSTALLING WET CONNECTION SLEEVE ON 12-INCH WATER MAIN PIPE WITH VARIOUS OUTLETS  65.11BR  FURNISHING, DELIVERING AND INSTALLING BANDS, RODS, WASHERS, ETC., COMPLETE, FOR RESTRAINING JOINTS   | 64.12ESEG EXTENDING HOUSE SERVICE WATER CONNECTIONS GREATER THAN 3-INCH DIAMETER) GA.13WC12 FURNISHING, DELIVERING AND INSTALLING WET CONNECTION SLEEVE ON 12-INCH WATER MAIN PIPE WITH VARIOUS OUTLETS G5.11BR FURNISHING, DELIVERING AND INSTALLING BANDS, RODS, WASHERS, ETC., COMPLETE, FOR RESTRAINING JOINTS   | CUTTING AND OFFSETTING HOUSE SERVICE WATER CONNECTIONS (EQUAL TO OR GREATER THAN 3-INCH DIAMETER)  64.12ESEG  EXTENDING HOUSE SERVICE WATER CONNECTIONS (EQUAL TO OR GREATER THAN 3-INCH DIAMETER)  64.13WC12  FURNISHING, DELIVERING AND INSTALLING WET CONNECTION SLEEVE ON 12-INCH WATER MAIN PIPE WITH VARIOUS OUTLETS  65.11BR  FURNISHING, DELIVERING AND INSTALLING BANDS, RODS, WASHERS, ETC., COMPLETE, FOR RESTRAINING JOINTS  
   | CUTTING AND OFFSETTING HOUSE SERVICE WATER CONNECTIONS (EQUAL TO OR GREATER THAN 3-INCH DIAMETER)  64.12ESEG  EXTENDING HOUSE SERVICE WATER CONNECTIONS (EQUAL TO OR GREATER THAN 3-INCH DIAMETER)  64.13WC12  FURNISHING, DELIVERING AND INSTALLING WET CONNECTION SLEEVE ON 12-INCH WATER MAIN PIPE WITH VARIOUS OUTLETS  65.11BR  FURNISHING, DELIVERING AND INSTALLING BANDS, RODS, WASHERS, ETC., COMPLETE, FOR RESTRAINING JOINTS  | CUTTING AND OFFSETTING HOUSE SERVICE WATER CONNECTIONS  (EQUAL TO OR GREATER THAN 3-INCH DIAMETER)  64.12ESEG  EXTENDING HOUSE SERVICE WATER CONNECTIONS (EQUAL TO OR GREATER THAN 3-INCH DIAMETER)  64.13WC12  FURNISHING, DELIVERING AND INSTALLING WET CONNECTION  SLEEVE ON 12-INCH WATER MAIN PIPE WITH VARIOUS OUTLETS  65.11BR  FURNISHING, DELIVERING AND INSTALLING BANDS, RODS, WASHERS, ETC., COMPLETE, FOR RESTRAINING JOINTS  | CUTTING AND OFFSETTING HOUSE SERVICE WATER CONNECTIONS (EQUAL TO OR GREATER THAN 3-INCH DIAMETER)  64.12ESEG  EXTENDING HOUSE SERVICE WATER CONNECTIONS (EQUAL TO OR GREATER THAN 3-INCH DIAMETER)  64.13WC12  64.13WC12  FURNISHING, DELIVERING AND INSTALLING WET CONNECTION SLEEVE ON 12-INCH WATER MAIN PIPE WITH VARIOUS OUTLETS  65.11BR  FURNISHING, DELIVERING AND INSTALLING BANDS, RODS, WASHERS, ETC., COMPLETE, FOR RESTRAINING JOINTS   | ### 15.00 TONS  FURNISHING AND DELIVERING VARIOUS CASTINGS  #### 17.00  #### 17.00  #### 17.00  #### 17.00  #### 17.00  #### 17.00  #### 17.00  #### 17.00  #### 17.00  #### 17.00  #### 17.00  #### 17.00  #### 17.00  #### 17.00  #### 17.00  #### 17.00  #### 17.00  ##### 17.00  ##### 17.00  ##### 17.00  ##### 17.00  ##################################   | 63.11VC FURNISHING AND DELIVERING VARIOUS CASTINGS FURNISHING AND DELIVERING VARIOUS CASTINGS FURNISHING AND DELIVERING VARIOUS CASTINGS  64.11EC 64.12COEG 64.13WC12 FURNISHING, DELIVERING AND INSTALLING WET CONNECTION 64.13WC12 FURNISHING, DELIVERING AND INSTALLING WET CONNECTION 66.11BR 66 | E3.11VC FURNISHING AND DELIVERING AND DELIVERING WATER CONNECTIONS  E4.11EL WITHDRAWING AND DELIVERING VARIOUS CASTINGS  E4.11EL WITHDRAWING AND DELIVERING VARIOUS CASTINGS  E4.11EL WITHDRAWING AND DELIVERING VARIOUS CASTINGS  E4.12EOFG  E4.12EOFG  E4.12EOFG  E4.12EOFG  E4.13WC12  E5.00  EACH  E4.12EOFG  E4.13WC12  E5.00  EACH  E4.12EOFG  E4.13WC12  E5.00  EACH  E5.11BR   
   |
| DY:230   | FURNISHING, DELIVERING AND INSTALLING BANDS, RODS, WASHERS, ETC., COMPLETE, FOR RESTRAINING JOINTS   | 65.11BR FURNISHING, DELIVERING AND INSTALLING BANDS, RODS, WASHERS, ETC., COMPLETE, FOR RESTRAINING JOINTS   | FURNISHING, DELIVERING AND INSTALLING WET CONNECTION SLEEVE ON 12-INCH WATER MAIN PIPE WITH VARIOUS OUTLETS  65.11BR FURNISHING, DELIVERING AND INSTALLING BANDS, RODS, WASHERS, ETC., COMPLETE, FOR RESTRAINING JOINTS  | FURNISHING, DELIVERING AND INSTALLING WET CONNECTION SLEEVE ON 12-INCH WATER MAIN PIPE WITH VARIOUS OUTLETS  65.11BR FURNISHING, DELIVERING AND INSTALLING BANDS, RODS, WASHERS, ETC., COMPLETE, FOR RESTRAINING JOINTS  
   | 64.13WC12  FURNISHING, DELIVERING AND INSTALLING WET CONNECTION SLEEVE ON 12-INCH WATER MAIN PIPE WITH VARIOUS OUTLETS  65.11BR FURNISHING, DELIVERING AND INSTALLING BANDS, RODS, WASHERS, ETC., COMPLETE, FOR RESTRAINING JOINTS   | 64.13WC12 FURNISHING, DELIVERING AND INSTALLING WET CONNECTION SLEEVE ON 12-INCH WATER MAIN PIPE WITH VARIOUS OUTLETS 65.11BR FURNISHING, DELIVERING AND INSTALLING BANDS, RODS, WASHERS, ETC., COMPLETE, FOR RESTRAINING JOINTS   | 64.13WC12 FURNISHING, DELIVERING AND INSTALLING WET CONNECTION SLEEVE ON 12-INCH WATER MAIN PIPE WITH VARIOUS OUTLETS 65.11BR FURNISHING, DELIVERING AND INSTALLING BANDS, RODS, WASHERS, ETC., COMPLETE, FOR RESTRAINING JOINTS   | 64.13WC12  FURNISHING, DELIVERING AND INSTALLING WET CONNECTION SLEEVE ON 12-INCH WATER MAIN PIPE WITH VARIOUS OUTLETS  65.11BR FURNISHING, DELIVERING AND INSTALLING BANDS, RODS, WASHERS, ETC., COMPLETE, FOR RESTRAINING JOINTS   | 64.13WC12  FURNISHING, DELIVERING AND INSTALLING WET CONNECTION SLEEVE ON 12-INCH WATER MAIN PIPE WITH VARIOUS OUTLETS  65.11BR FURNISHING, DELIVERING AND INSTALLING BANDS, RODS, WASHERS, ETC., COMPLETE, FOR RESTRAINING JOINTS  
  | 64.13WC12 FURNISHING, DELIVERING AND INSTALLING WET CONNECTION SLEEVE ON 12-INCH WATER MAIN PIPE WITH VARIOUS OUTLETS 65.11BR FURNISHING, DELIVERING AND INSTALLING BANDS, RODS, WASHERS, ETC., COMPLETE, FOR RESTRAINING JOINTS   | GA.13WC12 SLEEVE ON 12-INCH DIAMETER)  64.13WC12 FURNISHING, DELIVERING AND INSTALLING WET CONNECTION SLEEVE ON 12-INCH WATER MAIN PIPE WITH VARIOUS OUTLETS  65.11BR FURNISHING, DELIVERING AND INSTALLING BANDS, RODS, WASHERS, ETC., COMPLETE, FOR RESTRAINING JOINTS   | GREATER THAN 3-INCH DIAMETER)  64.13WC12  FURNISHING, DELIVERING AND INSTALLING WET CONNECTION SLEEVE ON 12-INCH WATER MAIN PIPE WITH VARIOUS OUTLETS  65.11BR  FURNISHING, DELIVERING AND INSTALLING BANDS, RODS, WASHERS, ETC., COMPLETE, FOR RESTRAINING JOINTS   
   | EXTENDING HOUSE SERVICE WATER CONNECTIONS (EQUAL TO OR GREATER THAN 3-INCH DIAMETER)  64.13WC12  FURNISHING, DELIVERING AND INSTALLING WET
CONNECTION SLEEVE ON 12-INCH WATER MAIN PIPE WITH VARIOUS OUTLETS  65.11BR  FURNISHING, DELIVERING AND INSTALLING BANDS, RODS, WASHERS, ETC., COMPLETE, FOR RESTRAINING JOINTS  | EXTENDING HOUSE SERVICE WATER CONNECTIONS (EQUAL TO OR GREATER THAN 3-INCH DIAMETER)  64.13WC12 FURNISHING, DELIVERING AND INSTALLING WET CONNECTION SLEEVE ON 12-INCH WATER MAIN PIPE WITH VARIOUS OUTLETS  65.11BR FURNISHING, DELIVERING AND INSTALLING BANDS, RODS, WASHERS, ETC., COMPLETE, FOR RESTRAINING JOINTS  | EXTENDING HOUSE SERVICE WATER CONNECTIONS (EQUAL TO OR GREATER THAN 3-INCH DIAMETER)  64.13WC12  FURNISHING, DELIVERING AND INSTALLING WET CONNECTION SLEEVE ON 12-INCH WATER MAIN PIPE WITH VARIOUS OUTLETS  65.11BR  FURNISHING, DELIVERING AND INSTALLING BANDS, RODS, WASHERS, ETC., COMPLETE, FOR RESTRAINING JOINTS  | 64.12ESEG EXTENDING HOUSE SERVICE WATER CONNECTIONS (EQUAL TO OR GREATER THAN 3-INCH DIAMETER)  64.13WC12 FURNISHING, DELIVERING AND INSTALLING WET CONNECTION SLEEVE ON 12-INCH WATER MAIN PIPE WITH VARIOUS OUTLETS  65.11BR FURNISHING, DELIVERING AND INSTALLING BANDS, RODS, WASHERS, ETC., COMPLETE, FOR RESTRAINING JOINTS  
  | 64.12ESEG EXTENDING HOUSE SERVICE WATER CONNECTIONS (EQUAL TO OR GREATER THAN 3-INCH DIAMETER)  64.13WC12 FURNISHING, DELIVERING AND INSTALLING WET CONNECTION SLEEVE ON 12-INCH WATER MAIN PIPE WITH VARIOUS OUTLETS  65.11BR FURNISHING, DELIVERING AND INSTALLING BANDS, RODS, WASHERS, ETC., COMPLETE, FOR RESTRAINING JOINTS  
   | 64.12ESEG  EXTENDING HOUSE SERVICE WATER CONNECTIONS (EQUAL TO OR GREATER THAN 3-INCH DIAMETER)  64.13WC12  FURNISHING, DELIVERING AND INSTALLING WET CONNECTION SLEEVE ON 12-INCH WATER MAIN PIPE WITH VARIOUS OUTLETS  65.11BR  FURNISHING, DELIVERING AND INSTALLING BANDS, RODS, WASHERS, ETC., COMPLETE, FOR RESTRAINING JOINTS   | 64.12ESEG  EXTENDING HOUSE SERVICE WATER CONNECTIONS (EQUAL TO OR GREATER THAN 3-INCH DIAMETER)  64.13WC12  FURNISHING, DELIVERING AND INSTALLING WET CONNECTION SLEEVE ON 12-INCH WATER MAIN PIPE WITH VARIOUS OUTLETS  65.11BR  FURNISHING, DELIVERING AND INSTALLING BANDS, RODS, WASHERS, ETC., COMPLETE, FOR RESTRAINING JOINTS   | 64.12ESEG EXTENDING HOUSE SERVICE WATER CONNECTIONS (EQUAL TO OR GREATER THAN 3-INCH DIAMETER)  64.13WC12 FURNISHING, DELIVERING AND INSTALLING WET CONNECTION SLEEVE ON 12-INCH WATER MAIN PIPE WITH VARIOUS OUTLETS  65.11BR FURNISHING, DELIVERING AND INSTALLING BANDS, RODS, WASHERS, ETC., COMPLETE, FOR RESTRAINING JOINTS   
  | 64.12ESEG EXTENDING HOUSE SERVICE WATER CONNECTIONS (EQUAL TO OR GREATER THAN 3-INCH DIAMETER) 64.13WC12 FURNISHING, DELIVERING AND INSTALLING WET CONNECTION SLEEVE ON 12-INCH WATER MAIN PIPE WITH VARIOUS OUTLETS 65.11BR FURNISHING, DELIVERING AND INSTALLING BANDS, RODS, WASHERS, ETC., COMPLETE, FOR RESTRAINING JOINTS  | 64.12ESEG EXTENDING HOUSE SERVICE WATER CONNECTIONS (EQUAL TO OR GREATER THAN 3-INCH DIAMETER) 64.13WC12 64.13WC12 FURNISHING, DELIVERING AND INSTALLING WET CONNECTION SLEEVE ON 12-INCH WATER MAIN PIPE WITH VARIOUS OUTLETS 65.11BR FURNISHING, DELIVERING AND INSTALLING BANDS, RODS, WASHERS, ETC., COMPLETE, FOR RESTRAINING JOINTS  | (EQUAL TO OR GREATER THAN 3-INCH DIAMETER)  64.12ESEG  EXTENDING HOUSE SERVICE WATER CONNECTIONS (EQUAL TO OR GREATER THAN 3-INCH DIAMETER)  64.13WC12  FURNISHING, DELIVERING AND INSTALLING WET CONNECTION SLEEVE ON 12-INCH WATER MAIN PIPE WITH VARIOUS OUTLETS  65.11BR  FURNISHING, DELIVERING AND INSTALLING BANDS, RODS, WASHERS, ETC., COMPLETE, FOR RESTRAINING JOINTS   | 64.12ESEG EXTENDING HOUSE SERVICE WATER CONNECTIONS GREATER THAN 3-INCH DIAMETER)  64.13WC12  64.13WC12  64.13WC12  64.13WC12  FURNISHING, DELIVERING AND INSTALLING WET CONNECTION SLEEVE ON 12-INCH WATER MAIN PIPE WITH VARIOUS OUTLETS  65.11BR  65.11BR  FURNISHING, DELIVERING AND INSTALLING BANDS, RODS, WASHERS, ETC., COMPLETE, FOR RESTRAINING JOINTS   | CUTTING AND OFFSETTING HOUSE SERVICE WATER CONNECTIONS  (EQUAL TO OR GREATER THAN 3-INCH DIAMETER)  (EQUAL THAN 3-INCH DIAMETER)  (EQUAL THAN 3-INCH DIAMETER)  (EQUAL TO OR GREATER THAN 3-INCH DIAMETER)  (EQUAL THAN 3-INCH DIAMETER)   | CUTTING AND OFFSETTING HOUSE SERVICE WATER CONNECTIONS  (EQUAL TO OR GREATER THAN 3-INCH DIAMETER)  (A4.12ESEG  EXTENDING HOUSE SERVICE WATER CONNECTIONS (EQUAL TO OR GREATER THAN 3-INCH DIAMETER)  (A4.13WC12  FURNISHING, DELIVERING AND INSTALLING WET CONNECTION SLEEVE ON 12-INCH WATER MAIN PIPE WITH VARIOUS OUTLETS  (A5.11BR  FURNISHING, DELIVERING AND INSTALLING BANDS, RODS, WASHERS, ETC., COMPLETE, FOR RESTRAINING JOINTS   
  | CUTTING AND OFFSETTING HOUSE SERVICE WATER CONNECTIONS  (EQUAL TO OR GREATER THAN 3-INCH DIAMETER)  64.12ESEG  EXTENDING HOUSE SERVICE WATER CONNECTIONS (EQUAL TO OR GREATER THAN 3-INCH DIAMETER)  64.13WC12  64.13WC12  FURNISHING, DELIVERING AND INSTALLING WET CONNECTION SLEEVE ON 12-INCH WATER MAIN PIPE WITH VARIOUS OUTLETS  65.11BR  65.11BR  FURNISHING, DELIVERING AND INSTALLING BANDS, RODS, WASHERS, ETC., COMPLETE, FOR RESTRAINING JOINTS   | CUTTING AND OFFSETTING HOUSE SERVICE WATER CONNECTIONS (EQUAL TO OR GREATER THAN 3-INCH DIAMETER)  64.12ESEG  EXTENDING HOUSE SERVICE WATER CONNECTIONS (EQUAL TO OR GREATER THAN 3-INCH DIAMETER)  64.13WC12  64.13WC12  64.13WC12  FURNISHING, DELIVERING AND INSTALLING WET CONNECTION SLEEVE ON 12-INCH WATER MAIN PIPE WITH VARIOUS OUTLETS  65.11BR  65.11BR  FURNISHING, DELIVERING AND INSTALLING BANDS, RODS, WASHERS, ETC., COMPLETE, FOR RESTRAINING JOINTS   | 63.11VC         FURNISHING AND DELIVERING VARIOUS CASTINGS         15.00         TONS           64.11EL         5.00         EACH         EACH           64.12COEG         25.00         L.F.         EACH           64.12COEG         25.00         L.F.         EACH           64.12COEG         0.1.F.         10.00         L.F.           64.12COEG         0.1.F.         10.00         L.F.           64.12COEG         0.1.F.         0.1.F.         0.1.F.         0.1.F.           64.12COEG         0.1.F.         0.1.F.         0.1.F.         0.1.F.         0.1.F.           64.12COEG         0.1.F.         0.1.F.         0.1.F.         0.1.F.         0.1.F.         0.1.F.           64.12COEG         0.1.F.   | 63.11VC FURNISHING AND DELIVERING VARIOUS CASTINGS FURNISHING AND DELIVERING VARIOUS CASTINGS FURNISHING AND DELIVERING VARIOUS CASTINGS FURNISHING AND DELIVERING AND DELIVERING VARIOUS CASTINGS FURNISHING AND DELIVERING AND INSTALLING WET CONNECTIONS FURNISHING, DELIVERING AND INSTALLING BANDS, RODS, WASSHERS, ETC., COMPLETE, FOR RESTRAINING JOINTS  63.11VC FACH FURNISHING, DELIVERING AND INSTALLING WET CONNECTION FURNISHING, DELIVERING AND INSTALLING BANDS, RODS, WASSHERS, ETC., COMPLETE, FOR RESTRAINING JOINTS  FURNISHING, DELIVERING AND INSTALLING BANDS, RODS, WASSHERS, ETC., COMPLETE, FOR RESTRAINING JOINTS  | E3.11VC E3.11VC E4.11EL WITHOUGHER AND DELIVERING VARIOUS CASTINGS E4.11EL WITHOUGH AND SEPACHEM TO BE SERVICES USING 1-1/2- WITHOUGH AND SEPACH AND SERVICES USING 1-1/2- WITHOUGH AND SEPACH AND SERVICES USING 1-1/2- WITHOUGH AND SEPACH AND SERVICE WATER CONNECTIONS COUTTING AND OFFSETTING HOUSE SERVICE WATER CONNECTIONS COUTTING AND OFFSETTING HOUSE SERVICE WATER CONNECTIONS COUTTING AND OFFSETTING WET CONNECTIONS GARATER THAN 3-INCH DIAMETER) GARATER THAN 3-INCH DIAMETER THAN 3-I |
| 100.628  | FURNISHING, DELIVERING AND INSTALLING BANDS, RODS, WASHERS, ETC., COMPLETE, FOR RESTRAINING JOINTS   | 65.11BR 1,000.00 FURNISHING, DELIVERING AND INSTALLING BANDS, RODS, WASHERS, ETC., COMPLETE, FOR RESTRAINING JOINTS  | FURNISHING, DELIVERING AND INSTALLING WET CONNECTION SLEEVE ON 12-INCH WATER MAIN PIPE WITH VARIOUS OUTLETS  65.11BR FURNISHING, DELIVERING AND INSTALLING BANDS, RODS, WASHERS, ETC., COMPLETE, FOR RESTRAINING JOINTS  | FURNISHING, DELIVERING AND INSTALLING WET CONNECTION SLEEVE ON 12-INCH WATER MAIN PIPE WITH VARIOUS OUTLETS  65.11BR FURNISHING, DELIVERING AND INSTALLING BANDS, RODS, WASHERS, ETC., COMPLETE, FOR RESTRAINING JOINTS  
   | 64.13WC12  FURNISHING, DELIVERING AND INSTALLING WET CONNECTION SLEEVE ON 12-INCH WATER MAIN PIPE WITH VARIOUS OUTLETS  65.11BR FURNISHING, DELIVERING AND INSTALLING BANDS, RODS, WASHERS, ETC., COMPLETE, FOR RESTRAINING JOINTS   | 64.13WC12  FURNISHING, DELIVERING AND INSTALLING WET CONNECTION SLEEVE ON 12-INCH WATER MAIN PIPE WITH VARIOUS OUTLETS  65.11BR  FURNISHING, DELIVERING AND INSTALLING BANDS, RODS, WASHERS, ETC., COMPLETE, FOR RESTRAINING JOINTS  | 64.13WC12 FURNISHING, DELIVERING AND INSTALLING WET CONNECTION SLEEVE ON 12-INCH WATER MAIN PIPE WITH VARIOUS OUTLETS 65.11BR FURNISHING, DELIVERING AND INSTALLING BANDS, RODS, WASHERS, ETC., COMPLETE, FOR RESTRAINING JOINTS   | 64.13WC12 FURNISHING, DELIVERING AND INSTALLING WET CONNECTION SLEEVE ON 12-INCH WATER MAIN PIPE WITH VARIOUS OUTLETS 65.11BR FURNISHING, DELIVERING AND INSTALLING BANDS, RODS, WASHERS, ETC., COMPLETE, FOR RESTRAINING JOINTS   | 64.13WC12  FURNISHING, DELIVERING AND INSTALLING WET CONNECTION SLEEVE ON 12-INCH WATER MAIN PIPE WITH VARIOUS OUTLETS  65.11BR  FURNISHING, DELIVERING AND INSTALLING BANDS, RODS, WASHERS, ETC., COMPLETE, FOR RESTRAINING JOINTS   
  | 64.13WC12 FURNISHING, DELIVERING AND INSTALLING WET CONNECTION SLEEVE ON 12-INCH WATER MAIN PIPE WITH VARIOUS OUTLETS 65.11BR FURNISHING, DELIVERING AND INSTALLING BANDS, RODS, WASHERS, ETC., COMPLETE, FOR RESTRAINING JOINTS   | GREATER THAN 3-INCH DIAMETER)  64.13WC12 FURNISHING, DELIVERING AND INSTALLING WET CONNECTION SLEEVE ON 12-INCH WATER MAIN PIPE WITH VARIOUS OUTLETS  65.11BR FURNISHING, DELIVERING AND INSTALLING BANDS, RODS, WASHERS, ETC., COMPLETE, FOR RESTRAINING JOINTS   | GREATER THAN 3-INCH DIAMETER)  64.13WC12  FURNISHING, DELIVERING AND INSTALLING WET CONNECTION SLEEVE ON 12-INCH WATER MAIN PIPE WITH VARIOUS OUTLETS  65.11BR  FURNISHING, DELIVERING AND INSTALLING BANDS, RODS, WASHERS, ETC., COMPLETE, FOR RESTRAINING JOINTS   
   | EXTENDING HOUSE SERVICE WATER CONNECTIONS (EQUAL TO OR GREATER THAN 3-INCH DIAMETER)  64.13WC12  FURNISHING, DELIVERING AND INSTALLING WET
CONNECTION SLEEVE ON 12-INCH WATER MAIN PIPE WITH VARIOUS OUTLETS  65.11BR  FURNISHING, DELIVERING AND INSTALLING BANDS, RODS, WASHERS, ETC., COMPLETE, FOR RESTRAINING JOINTS  | EXTENDING HOUSE SERVICE WATER CONNECTIONS (EQUAL TO OR GREATER THAN 3-INCH DIAMETER)  64.13WC12  FURNISHING, DELIVERING AND INSTALLING WET CONNECTION SLEEVE ON 12-INCH WATER MAIN PIPE WITH VARIOUS OUTLETS  65.11BR  FURNISHING, DELIVERING AND INSTALLING BANDS, RODS, WASHERS, ETC., COMPLETE, FOR RESTRAINING JOINTS  | EXTENDING HOUSE SERVICE WATER CONNECTIONS (EQUAL TO OR GREATER THAN 3-INCH DIAMETER)  64.13WC12 FURNISHING, DELIVERING AND INSTALLING WET CONNECTION SLEEVE ON 12-INCH WATER MAIN PIPE WITH VARIOUS OUTLETS  65.11BR FURNISHING, DELIVERING AND INSTALLING BANDS, RODS, WASHERS, ETC., COMPLETE, FOR RESTRAINING JOINTS  | 64.12ESEG EXTENDING HOUSE SERVICE WATER CONNECTIONS (EQUAL TO OR GREATER THAN 3-INCH DIAMETER)  64.13WC12 FURNISHING, DELIVERING AND INSTALLING WET CONNECTION SLEEVE ON 12-INCH WATER MAIN PIPE WITH VARIOUS OUTLETS  65.11BR FURNISHING, DELIVERING AND INSTALLING BANDS, RODS, WASHERS, ETC., COMPLETE, FOR RESTRAINING JOINTS  
  | 64.12ESEG EXTENDING HOUSE SERVICE WATER CONNECTIONS (EQUAL TO OR GREATER THAN 3-INCH DIAMETER)  64.13WC12 FURNISHING, DELIVERING AND INSTALLING WET CONNECTION SLEEVE ON 12-INCH WATER MAIN PIPE WITH VARIOUS OUTLETS  65.11BR FURNISHING, DELIVERING AND INSTALLING BANDS, RODS, WASHERS, ETC., COMPLETE, FOR RESTRAINING JOINTS  
   | 64.12ESEG  EXTENDING HOUSE SERVICE WATER CONNECTIONS (EQUAL TO OR GREATER THAN 3-INCH DIAMETER)  64.13WC12  FURNISHING, DELIVERING AND INSTALLING WET CONNECTION SLEEVE ON 12-INCH WATER MAIN PIPE WITH VARIOUS OUTLETS  65.11BR  65.11BR  HJ000.00  FURNISHING, DELIVERING AND INSTALLING BANDS, RODS, WASHERS, ETC., COMPLETE, FOR RESTRAINING JOINTS  | 64.12ESEG EXTENDING HOUSE SERVICE WATER CONNECTIONS (EQUAL TO OR GREATER THAN 3-INCH DIAMETER)  64.13WC12 FURNISHING, DELIVERING AND INSTALLING WET CONNECTION SLEEVE ON 12-INCH WATER MAIN PIPE WITH VARIOUS OUTLETS  65.11BR FURNISHING, DELIVERING AND INSTALLING BANDS, RODS, WASHERS, ETC., COMPLETE, FOR RESTRAINING JOINTS  | 64.12ESEG EXTENDING HOUSE SERVICE WATER CONNECTIONS (EQUAL TO OR GREATER THAN 3-INCH DIAMETER) 64.13WC12 FURNISHING, DELIVERING AND INSTALLING WET CONNECTION SLEEVE ON 12-INCH WATER MAIN PIPE WITH VARIOUS OUTLETS 65.11BR 65.11BR HURNISHING, DELIVERING AND INSTALLING BANDS, RODS, WASHERS, ETC., COMPLETE, FOR RESTRAINING JOINTS   
  | 64.12ESEG  EXTENDING HOUSE SERVICE WATER CONNECTIONS (EQUAL TO OR GREATER THAN 3-INCH DIAMETER)  64.13WC12  FURNISHING, DELIVERING AND INSTALLING WET CONNECTION SLEEVE ON 12-INCH WATER MAIN PIPE WITH VARIOUS OUTLETS  65.11BR  FURNISHING, DELIVERING AND INSTALLING BANDS, RODS, WASHERS, ETC., COMPLETE, FOR RESTRAINING JOINTS   | 64.12ESEG EXTENDING HOUSE SERVICE WATER CONNECTIONS (EQUAL TO OR GREATER THAN 3-INCH DIAMETER) G4.13WC12 FURNISHING, DELIVERING AND INSTALLING WET CONNECTION SLEEVE ON 12-INCH WATER MAIN PIPE WITH VARIOUS OUTLETS G5.11BR FURNISHING, DELIVERING AND INSTALLING BANDS, RODS, WASHERS, ETC., COMPLETE, FOR RESTRAINING JOINTS  | (EQUAL TO OR GREATER THAN 3-INCH DIAMETER)  64.12ESEG  EXTENDING HOUSE SERVICE WATER CONNECTIONS (EQUAL TO OR GREATER THAN 3-INCH DIAMETER)  64.13WC12  FURNISHING, DELIVERING AND INSTALLING WET CONNECTION SLEEVE ON 12-INCH WATER MAIN PIPE WITH VARIOUS OUTLETS  65.11BR  65.11BR  HURNISHING, DELIVERING AND INSTALLING BANDS, RODS, WASHERS, ETC., COMPLETE, FOR RESTRAINING JOINTS  | 64.12ESEG  EXTENDING HOUSE SERVICE WATER CONNECTIONS  GALT3WC12  GALT3WC12  GALT3WC12  GALT3WC12  GALT3WC12  GALT3WC12  GALT3WC12  FURNISHING, DELIVERING AND INSTALLING WET CONNECTION  SLEEVE ON 12-INCH WATER MAIN PIPE WITH VARIOUS OUTLETS  GALTIBR  GALTBR  GALTBR  T,000.00  FURNISHING, DELIVERING AND INSTALLING BANDS, RODS, WASHERS, ETC., COMPLETE, FOR RESTRAINING JOINTS   | CUTTING AND OFFSETTING HOUSE SERVICE WATER CONNECTIONS  (EQUAL TO OR GREATER THAN 3-INCH DIAMETER)  (EQUAL TO OR GREATER THAN 3-INCH DIAMETER)  EXTENDING HOUSE SERVICE WATER CONNECTIONS (EQUAL TO OR GREATER THAN 3-INCH DIAMETER)  (EQUAL TO OR GREATER THAN 3-INCH DIAMETER)  (EQUAL TO OR GREATER THAN 3-INCH DIAMETER)  (EXTENDING HOUSE SERVICE WATER CONNECTIONS (EQUAL TO OR FURNISHING, DELIVERING AND INSTALLING WET CONNECTION SLEEVE ON 12-INCH WATER MAIN PIPE WITH VARIOUS OUTLETS  (EQUAL TO OR GREATER THAN 3-INCH DIAMETER)  (EQUAL THAN 3-INCH DIAMETER)  (EQUAL THAN 3-INCH DIAMETER)  (EQUAL THAN 3-INCH DIAMETER THAN 3-I | CUTTING AND OFFSETTING HOUSE SERVICE WATER CONNECTIONS  (EQUAL TO OR GREATER THAN 3-INCH DIAMETER)  (A4.12ESEG  EXTENDING HOUSE SERVICE WATER CONNECTIONS (EQUAL TO OR GREATER THAN 3-INCH DIAMETER)  (A4.13WC12  EVALUATE THAN 3-INCH DIAMETER)  (A4.13WC12  FURNISHING, DELIVERING AND INSTALLING WET CONNECTION SLEVE ON 12-INCH WATER MAIN PIPE WITH VARIOUS OUTLETS  (A5.11BR  EVALUATE ON 12-INCH WATER MAIN PIPE WITH VARIOUS OUTLETS  WASHERS, ETC., COMPLETE, FOR RESTRAINING JOINTS  
   | CUTTING AND OFFSETTING HOUSE SERVICE WATER CONNECTIONS  (EQUAL TO OR GREATER THAN 3-INCH DIAMETER)  64.12ESEG  EXTENDING HOUSE SERVICE WATER CONNECTIONS (EQUAL TO OR GREATER THAN 3-INCH DIAMETER)  64.13WC12  64.13WC12  64.13WC12  65.11BR  65.11BR  65.11BR  65.11BR  1,000.00   | 64.12ESEG EXTENDING AND OFFSETTING HOUSE SERVICE WATER CONNECTIONS (EQUAL TO OR GREATER THAN 3-INCH DIAMETER)  EXTENDING HOUSE SERVICE WATER CONNECTIONS (EQUAL TO OR GREATER THAN 3-INCH DIAMETER)  64.13WC12  64.13WC12  64.13WC12  FURNISHING, DELIVERING AND INSTALLING WET CONNECTION SLEEVE ON 12-INCH WATER MAIN PIPE WITH VARIOUS OUTLETS  65.11BR  FURNISHING, DELIVERING AND INSTALLING BANDS, RODS, WASHERS, ETC., COMPLETE, FOR RESTRANING JOINTS  | 64.11EL  64.11EL  64.11EL  64.11EL  64.11EL  64.11EL  64.11EL  64.12COEG  64.13WC12  64.13WC12  64.13WC12  64.13WC12  65.00  66.1F.  70.00.00  66.11ER  66.11 | 63.11VC FURNISHING AND DELIVERING VARIOUS CASTINGS  64.11EL WITHDRAWING AND DELIVERING VARIOUS CASTINGS  64.11EL WITHDRAWING AND DELIVERING VARIOUS CASTINGS  64.12COEG CUTTING AND OFFSETTING HOUSE SERVICES USING 1-1/2- INCH OR LARGER SCREW TAPS  64.12COEG CUTTING AND OFFSETTING HOUSE SERVICE WATER CONNECTIONS  64.12ESEG CUTTING AND OFFSETTING HOUSE SERVICE WATER CONNECTIONS  64.13WC12  64.13WC12  64.13WC12  65.11BR  1,000.00  1BS. FIGURALING BRAIDS RODS  WASHERS, ETC., COMPLETE, FOR RESTRAINING JOINTS   | ### CACH PARTIES AND DELIVERING HOUSE SERVICES USING 1-1/2-  ### CACH STAND OF SETTING HOUSE SERVICES USING 1-1/2-  ### CACH SETTING HOUSE SERVICE WATER CONNECTIONS  ### CACH SETTING HOUSE SERVICE WATER WAN PAYER CONNECTIONS  ### CACH SETTING HOUSE SERVICE WATER WAN PAYER CONNECTIONS  ### CACH SETTING HOUSE SERVICE WATER CONNECTIONS  ### CACH SETTING HOUSE SERVICE WATER CONNECTIONS  ### CACH SETTING HOUSE SERVICE WATER WASHERS.  ### CACH SETTING HOUSE SERVICE WATER CONNECTIONS  ### CACH SETTING HOUSE  |
| 65.2 FS  | FURNISHING, DELIVERING AND INSTALLING BANDS, RODS, WASHERS, ETC., COMPLETE, FOR RESTRAINING JOINTS   | 65.11BR 1,000.00 FURNISHING, DELIVERING AND INSTALLING BANDS, RODS, WASHERS, ETC., COMPLETE, FOR RESTRAINING JOINTS  | FURNISHING, DELIVERING AND INSTALLING WET CONNECTION SLEEVE ON 12-INCH WATER MAIN PIPE WITH VARIOUS OUTLETS  65.11BR FURNISHING, DELIVERING AND INSTALLING BANDS, RODS, WASHERS, ETC., COMPLETE, FOR RESTRAINING JOINTS  | FURNISHING, DELIVERING AND INSTALLING WET CONNECTION SLEEVE ON 12-INCH WATER MAIN PIPE WITH VARIOUS OUTLETS  65.11BR FURNISHING, DELIVERING AND INSTALLING BANDS, RODS, WASHERS, ETC., COMPLETE, FOR RESTRAINING JOINTS  
   | 64.13WC12  FURNISHING, DELIVERING AND INSTALLING WET CONNECTION SLEEVE ON 12-INCH WATER MAIN PIPE WITH VARIOUS OUTLETS  65.11BR  FURNISHING, DELIVERING AND INSTALLING BANDS, RODS, WASHERS, ETC., COMPLETE, FOR RESTRAINING JOINTS  | 64.13WC12 FURNISHING, DELIVERING AND INSTALLING WET CONNECTION SLEEVE ON 12-INCH WATER MAIN PIPE WITH VARIOUS OUTLETS 65.11BR FURNISHING, DELIVERING AND INSTALLING BANDS, RODS, WASHERS, ETC., COMPLETE, FOR RESTRAINING JOINTS   | 64.13WC12 FURNISHING, DELIVERING AND INSTALLING WET CONNECTION SLEEVE ON 12-INCH WATER MAIN PIPE WITH VARIOUS OUTLETS 65.11BR FURNISHING, DELIVERING AND INSTALLING BANDS, RODS, WASHERS, ETC., COMPLETE, FOR RESTRAINING JOINTS   | 64.13WC12 FURNISHING, DELIVERING AND INSTALLING WET CONNECTION SLEEVE ON 12-INCH WATER MAIN PIPE WITH VARIOUS OUTLETS 65.11BR FURNISHING, DELIVERING AND INSTALLING BANDS, RODS, WASHERS, ETC., COMPLETE, FOR RESTRAINING JOINTS   | 64.13WC12 FURNISHING, DELIVERING AND INSTALLING WET CONNECTION SLEEVE ON 12-INCH WATER MAIN PIPE WITH VARIOUS OUTLETS 65.11BR FURNISHING, DELIVERING AND INSTALLING BANDS, RODS, WASHERS, ETC., COMPLETE, FOR RESTRAINING JOINTS  
  | 64.13WC12 FURNISHING, DELIVERING AND INSTALLING WET CONNECTION SLEEVE ON 12-INCH WATER MAIN PIPE WITH VARIOUS OUTLETS 65.11BR FURNISHING, DELIVERING AND INSTALLING BANDS, RODS, WASHERS, ETC., COMPLETE, FOR RESTRAINING JOINTS   | GREATER THAN 3-INCH DIAMETER)  64.13WC12 FURNISHING, DELIVERING AND INSTALLING WET CONNECTION SLEVE ON 12-INCH WATER MAIN PIPE WITH VARIOUS OUTLETS  65.11BR FURNISHING, DELIVERING AND INSTALLING BANDS, RODS, WASHERS, ETC., COMPLETE, FOR RESTRAINING JOINTS  | GREATER THAN 3-INCH DIAMETER)  64.13WC12  FURNISHING, DELIVERING AND INSTALLING WET CONNECTION SLEEVE ON 12-INCH WATER MAIN PIPE WITH VARIOUS OUTLETS  65.11BR  FURNISHING, DELIVERING AND INSTALLING BANDS, RODS, WASHERS, ETC., COMPLETE, FOR RESTRAINING JOINTS   
   | 64.13WC12 FURNISHING, DELIVERING AND INSTALLING BANDS, RODS, WASHERS, ETC., COMPLETE, FOR RESTRAINING JOINTS  EXTENDED  1,000.00  1,000.00        
  | EXTENDING HOUSE SERVICE WATER CONNECTIONS (EQUAL TO OR GREATER THAN 3-INCH DIAMETER)  64.13WC12  FURNISHING, DELIVERING AND INSTALLING WET CONNECTION SLEEVE ON 12-INCH WATER MAIN PIPE WITH VARIOUS OUTLETS  65.11BR  FURNISHING, DELIVERING AND INSTALLING BANDS, RODS, WASHERS, ETC., COMPLETE, FOR RESTRAINING JOINTS  | EXTENDING HOUSE SERVICE WATER CONNECTIONS (EQUAL TO OR GREATER THAN 3-INCH DIAMETER)  64.13WC12  FURNISHING, DELIVERING AND INSTALLING WET CONNECTION SLEEVE ON 12-INCH WATER MAIN PIPE WITH VARIOUS OUTLETS  65.11BR  FURNISHING, DELIVERING AND INSTALLING BANDS, RODS, WASHERS, ETC., COMPLETE, FOR RESTRAINING JOINTS  | 64.13WC12  EXTENDING HOUSE SERVICE WATER CONNECTIONS (EQUAL TO OR GREATER THAN 3-INCH DIAMETER)  64.13WC12  FURNISHING, DELIVERING AND INSTALLING WET CONNECTION SLEEVE ON 12-INCH WATER MAIN PIPE WITH VARIOUS OUTLETS  65.11BR  FURNISHING, DELIVERING AND INSTALLING BANDS, RODS, WASHERS, ETC., COMPLETE, FOR RESTRAINING JOINTS   
  | 64.12ESEG EXTENDING HOUSE SERVICE WATER CONNECTIONS (EQUAL TO OR GREATER THAN 3-INCH DIAMETER)  64.13WC12 FURNISHING, DELIVERING AND INSTALLING WET CONNECTION SLEEVE ON 12-INCH WATER MAIN PIPE WITH VARIOUS OUTLETS  65.11BR FURNISHING, DELIVERING AND INSTALLING BANDS, RODS, WASHERS, ETC., COMPLETE, FOR RESTRAINING JOINTS  
   | 64.12ESEG  EXTENDING HOUSE SERVICE WATER CONNECTIONS (EQUAL TO OR GREATER THAN 3-INCH DIAMETER)  64.13WC12  FURNISHING, DELIVERING AND INSTALLING WET CONNECTION SLEEVE ON 12-INCH WATER MAIN PIPE WITH VARIOUS OUTLETS  65.11BR  FURNISHING, DELIVERING AND INSTALLING BANDS, RODS, WASHERS, ETC., COMPLETE, FOR RESTRAINING JOINTS   | 64.12ESEG EXTENDING HOUSE SERVICE WATER CONNECTIONS (EQUAL TO OR GREATER THAN 3-INCH DIAMETER) 64.13WC12 FURNISHING, DELIVERING AND INSTALLING WET CONNECTION SLEEVE ON 12-INCH WATER MAIN PIPE WITH VARIOUS OUTLETS 65.11BR FURNISHING, DELIVERING AND INSTALLING BANDS, RODS, WASHERS, ETC., COMPLETE, FOR RESTRAINING JOINTS  | 64.12ESEG EXTENDING HOUSE SERVICE WATER CONNECTIONS (EQUAL TO OR GREATER THAN 3-INCH DIAMETER)  64.13WC12 FURNISHING, DELIVERING AND INSTALLING WET CONNECTION SLEEVE ON 12-INCH WATER MAIN PIPE WITH VARIOUS OUTLETS  65.11BR FURNISHING, DELIVERING AND INSTALLING BANDS, RODS, WASHERS, ETC., COMPLETE, FOR RESTRAINING JOINTS   
  | 64.12ESEG  EXTENDING HOUSE SERVICE WATER CONNECTIONS (EQUAL TO OR GREATER THAN 3-INCH DIAMETER)  64.13WC12  FURNISHING, DELIVERING AND INSTALLING WET CONNECTION SLEEVE ON 12-INCH WATER MAIN PIPE WITH VARIOUS OUTLETS  65.11BR  65.11BR  FURNISHING, DELIVERING AND INSTALLING BANDS, RODS, WASHERS, ETC., COMPLETE, FOR RESTRAINING JOINTS  | 64.12ESEG EXTENDING HOUSE SERVICE WATER CONNECTIONS (EQUAL TO OR GREATER THAN 3-INCH DIAMETER) 64.13WC12 FURNISHING, DELIVERING AND INSTALLING WET CONNECTION SLEEVE ON 12-INCH WATER MAIN PIPE WITH VARIOUS OUTLETS 65.11BR FURNISHING, DELIVERING AND INSTALLING BANDS, RODS, WASHERS, ETC., COMPLETE, FOR RESTRAINING JOINTS  | (EQUAL TO OR GREATER THAN 3-INCH DIAMETER)  64.12ESEG  EXTENDING HOUSE SERVICE WATER CONNECTIONS (EQUAL TO OR GREATER THAN 3-INCH DIAMETER)  64.13WC12  64.13WC12  FURNISHING, DELIVERING AND INSTALLING WET CONNECTION SLEEVE ON 12-INCH WATER MAIN PIPE WITH VARIOUS OUTLETS  65.11BR  FURNISHING, DELIVERING AND INSTALLING BANDS, RODS, WASHERS, ETC., COMPLETE, FOR RESTRAINING JOINTS  | 64.12ESEG EXTENDING HOUSE SERVICE WATER CONNECTIONS (EQUAL TO OR GREATER THAN 3-INCH DIAMETER)  64.12ESEG EXTENDING HOUSE SERVICE WATER CONNECTIONS (EQUAL TO OR GREATER THAN 3-INCH DIAMETER)  64.13WC12 FURNISHING, DELIVERING AND INSTALLING WET CONNECTION SLEEVE ON 12-INCH WATER MAIN PIPE WITH VARIOUS OUTLETS  65.11BR FURNISHING, DELIVERING AND INSTALLING BANDS, RODS, WASHERS, ETC., COMPLETE, FOR RESTRAINING JOINTS  | CUTTING AND OFFSETTING HOUSE SERVICE WATER CONNECTIONS (EQUAL TO OR GREATER THAN 3-INCH DIAMETER)  64.12ESEG  EXTENDING HOUSE SERVICE WATER CONNECTIONS (EQUAL TO OR GREATER THAN 3-INCH DIAMETER)  64.13WC12  64.13WC12  FURNISHING, DELIVERING AND INSTALLING WET CONNECTION SLEEVE ON 12-INCH WATER MAIN PIPE WITH VARIOUS OUTLETS  65.11BR  FURNISHING, DELIVERING AND INSTALLING BANDS, RODS, WASHERS, ETC., COMPLETE, FOR RESTRAINING JOINTS   
   | CUTTING AND OFFSETTING HOUSE SERVICE WATER CONNECTIONS  (EQUAL TO OR GREATER THAN 3-INCH DIAMETER)  (A4.12ESEG  EXTENDING HOUSE SERVICE WATER CONNECTIONS (EQUAL TO OR GREATER THAN 3-INCH DIAMETER)  (A4.13WC12  EVENISHING, DELIVERING AND INSTALLING WET CONNECTION SLEEVE ON 12-INCH WATER MAIN PIPE WITH VARIOUS OUTLETS  (A5.11BR  EURNISHING, DELIVERING AND INSTALLING BANDS, RODS, WASHERS, ETC., COMPLETE, FOR RESTRAINING JOINTS  | CUTTING AND OFFSETTING HOUSE SERVICE WATER CONNECTIONS  (EQUAL TO OR GREATER THAN 3-INCH DIAMETER)  64.12ESEG  EXTENDING HOUSE SERVICE WATER CONNECTIONS (EQUAL TO OR GREATER THAN 3-INCH DIAMETER)  64.13WC12  64.13WC12  65.11BR  65.11BR  65.11BR  FURNISHING, DELIVERING AND INSTALLING WET CONNECTION SLEEVE ON 12-INCH WATER MAIN PIPE WITH VARIOUS OUTLETS  65.11BR  FURNISHING, DELIVERING AND INSTALLING BANDS, RODS, WASHERS, ETC., COMPLETE, FOR RESTRAINING JOINTS   | CUTTING AND OFFSETTING HOUSE SERVICE WATER CONNECTIONS (EQUAL TO OR GREATER THAN 3-INCH DIAMETER)  64.12ESEG  EXTENDING HOUSE SERVICE WATER CONNECTIONS (EQUAL TO OR GREATER THAN 3-INCH DIAMETER)  64.13WC12  64.13WC12  FURNISHING, DELIVERING AND INSTALLING WET CONNECTION SLEEVE ON 12-INCH WATER MAIN PIPE WITH VARIOUS OUTLETS  65.11BR  65.11BR  FURNISHING, DELIVERING AND INSTALLING BANDS, RODS, WASHERS, ETC., COMPLETE, FOR RESTRAINING JOINTS  | 64.11EL  WITH DEALMING AND DELINERING VARIOUS CASTINGS  64.11EL  WITH DEALMING AND REPLACING HOUSE SERVICES USING 1-1/2.  64.12COEG  CUITING AND OFFSETTING HOUSE SERVICE WATER CONNECTIONS  GRATIES THAN 3-INCH DIAMETER)  64.13WC12  FURNISHING, DELINCH WATER MAIN PIPE WITH VARIOUS OUTLETS  65.11BR  1,000.00  1.F.  64.13WC12  65.11BR  FURNISHING, DELINCH WATER MAIN PIPE WITH VARIOUS OUTLETS  65.11BR  1,000.00  1.BS.   | ### ### ### #### #### #### #### #### ####   
  | ### HEAM NUMBER and DESCRIPTION  ### CALL  ### NUMBER and DESCRIPTION  ### FURNISHING AND DELIVERING VARIOUS CASTINGS  #### FURNISHING AND DELIVERING VARIOUS COUNECTIONS  #### FURNISHING AND DELIVERING AND DELIVERING WATER CONNECTIONS  #### FURNISHING AND DELIVERING AND INSTALLING WET CONNECTIONS  #### FURNISHING, DELIVERING AND INSTALLING WET CONNECTION  #### FURNISHING, DELIVERING AND INSTALLING WET CONNECTION  ##### #### #### ####################   |
| 65.21PS  | FURNISHING, DELIVERING AND INSTALLING BANDS, RODS, WASHERS, ETC., COMPLETE, FOR RESTRAINING JOINTS   | 65.11BR 1,000.00 FURNISHING, DELIVERING AND INSTALLING BANDS, RODS, WASHERS, ETC., COMPLETE, FOR RESTRAINING JOINTS  | FURNISHING, DELIVERING AND INSTALLING WET CONNECTION SLEEVE ON 12-INCH WATER MAIN PIPE WITH VARIOUS OUTLETS 65.11BR FURNISHING, DELIVERING AND INSTALLING BANDS, RODS, WASHERS, ETC., COMPLETE, FOR RESTRAINING JOINTS   | FURNISHING, DELIVERING AND INSTALLING WET CONNECTION SLEEVE ON 12-INCH WATER MAIN PIPE WITH VARIOUS OUTLETS  65.11BR FURNISHING, DELIVERING AND INSTALLING BANDS, RODS, WASHERS, ETC., COMPLETE, FOR RESTRAINING JOINTS  
   | 64.13WC12  FURNISHING, DELIVERING AND INSTALLING WET CONNECTION SLEEVE ON 12-INCH WATER MAIN PIPE WITH VARIOUS OUTLETS  65.11BR  FURNISHING, DELIVERING AND INSTALLING BANDS, RODS, WASHERS, ETC., COMPLETE, FOR RESTRAINING JOINTS  | 64.13WC12  FURNISHING, DELIVERING AND INSTALLING WET CONNECTION SLEEVE ON 12-INCH WATER MAIN PIPE WITH VARIOUS OUTLETS  65.11BR  FURNISHING, DELIVERING AND INSTALLING BANDS, RODS, WASHERS, ETC., COMPLETE, FOR RESTRAINING JOINTS  | 64.13WC12 FURNISHING, DELIVERING AND INSTALLING WET CONNECTION SLEEVE ON 12-INCH WATER MAIN PIPE WITH VARIOUS OUTLETS  65.11BR FURNISHING, DELIVERING AND INSTALLING BANDS, RODS, WASHERS, ETC., COMPLETE, FOR RESTRAINING JOINTS  | 64.13WC12 FURNISHING, DELIVERING AND INSTALLING WET CONNECTION SLEEVE ON 12-INCH WATER MAIN PIPE WITH VARIOUS OUTLETS 65.11BR FURNISHING, DELIVERING AND INSTALLING BANDS, RODS, WASHERS, ETC., COMPLETE, FOR RESTRAINING JOINTS   | 64.13WC12 FURNISHING, DELIVERING AND INSTALLING WET CONNECTION SLEEVE ON 12-INCH WATER MAIN PIPE WITH VARIOUS OUTLETS 65.11BR FURNISHING, DELIVERING AND INSTALLING BANDS, RODS, WASHERS, ETC., COMPLETE, FOR RESTRAINING JOINTS  
  | 64.13WC12 FURNISHING, DELIVERING AND INSTALLING WET CONNECTION SLEEVE ON 12-INCH WATER MAIN PIPE WITH VARIOUS OUTLETS 65.11BR FURNISHING, DELIVERING AND INSTALLING BANDS, RODS, WASHERS, ETC., COMPLETE, FOR RESTRAINING JOINTS   | GA.13WC12  64.13WC12  FURNISHING, DELIVERING AND INSTALLING WET CONNECTION SLEEVE ON 12-INCH WATER MAIN PIPE WITH VARIOUS OUTLETS  65.11BR  FURNISHING, DELIVERING AND INSTALLING BANDS, RODS, WASHERS, ETC., COMPLETE, FOR RESTRAINING JOINTS   | GREATER THAN 3-INCH DIAMETER)  64.13WC12  FURNISHING, DELIVERING AND INSTALLING WET CONNECTION SLEEVE ON 12-INCH WATER MAIN PIPE WITH VARIOUS OUTLETS  65.11BR  FURNISHING, DELIVERING AND INSTALLING BANDS, RODS, WASHERS, ETC., COMPLETE, FOR RESTRAINING JOINTS   
   | EXTENDING HOUSE SERVICE WATER CONNECTIONS (EQUAL TO OR GREATER THAN 3-INCH DIAMETER)  64.13WC12  FURNISHING, DELIVERING AND INSTALLING WET
CONNECTION SLEEVE ON 12-INCH WATER MAIN PIPE WITH VARIOUS OUTLETS  65.11BR  FURNISHING, DELIVERING AND INSTALLING BANDS, RODS, WASHERS, ETC., COMPLETE, FOR RESTRAINING JOINTS  | EXTENDING HOUSE SERVICE WATER CONNECTIONS (EQUAL TO OR GREATER THAN 3-INCH DIAMETER)  64.13WC12  FURNISHING, DELIVERING AND INSTALLING WET CONNECTION SLEEVE ON 12-INCH WATER MAIN PIPE WITH VARIOUS OUTLETS  65.11BR  FURNISHING, DELIVERING AND INSTALLING BANDS, RODS, WASHERS, ETC., COMPLETE, FOR RESTRAINING JOINTS  | EXTENDING HOUSE SERVICE WATER CONNECTIONS (EQUAL TO OR GREATER THAN 3-INCH DIAMETER)  64.13WC12  FURNISHING, DELIVERING AND INSTALLING WET CONNECTION SLEEVE ON 12-INCH WATER MAIN PIPE WITH VARIOUS OUTLETS  65.11BR  FURNISHING, DELIVERING AND INSTALLING BANDS, RODS, WASHERS, ETC., COMPLETE, FOR RESTRAINING JOINTS  | 64.12ESEG EXTENDING HOUSE SERVICE WATER CONNECTIONS (EQUAL TO OR GREATER THAN 3-INCH DIAMETER)  64.13WC12 FURNISHING, DELIVERING AND INSTALLING WET CONNECTION SLEEVE ON 12-INCH WATER MAIN PIPE WITH VARIOUS OUTLETS  65.11BR FURNISHING, DELIVERING AND INSTALLING BANDS, RODS, WASHERS, ETC., COMPLETE, FOR RESTRAINING JOINTS  
  | 64.12ESEG EXTENDING HOUSE SERVICE WATER CONNECTIONS (EQUAL TO OR GREATER THAN 3-INCH DIAMETER)  64.13WC12 FURNISHING, DELIVERING AND INSTALLING WET CONNECTION SLEEVE ON 12-INCH WATER MAIN PIPE WITH VARIOUS OUTLETS  65.11BR HURNISHING, DELIVERING AND INSTALLING BANDS, RODS, WASHERS, ETC., COMPLETE, FOR RESTRAINING JOINTS  
   | 64.12ESEG  EXTENDING HOUSE SERVICE WATER CONNECTIONS (EQUAL TO OR GREATER THAN 3-INCH DIAMETER)  64.13WC12  FURNISHING, DELIVERING AND INSTALLING WET CONNECTION SLEEVE ON 12-INCH WATER MAIN PIPE WITH VARIOUS OUTLETS  65.11BR  FURNISHING, DELIVERING AND INSTALLING BANDS, RODS, WASHERS, ETC., COMPLETE, FOR RESTRAINING JOINTS   | 64.12ESEG EXTENDING HOUSE SERVICE WATER CONNECTIONS (EQUAL TO OR GREATER THAN 3-INCH DIAMETER)  64.13WC12 FURNISHING, DELIVERING AND INSTALLING WET CONNECTION SLEEVE ON 12-INCH WATER MAIN PIPE WITH VARIOUS OUTLETS  65.11BR FURNISHING, DELIVERING AND INSTALLING BANDS, RODS, WASHERS, ETC., COMPLETE, FOR RESTRAINING JOINTS  | 64.12ESEG EXTENDING HOUSE SERVICE WATER CONNECTIONS (EQUAL TO OR GREATER THAN 3-INCH DIAMETER.)  64.13WC12 FURNISHING, DELIVERING AND INSTALLING WET CONNECTION SLEEVE ON 12-INCH WATER MAIN PIPE WITH VARIOUS OUTLETS  65.11BR FURNISHING, DELIVERING AND INSTALLING BANDS, RODS, WASHERS, ETC., COMPLETE, FOR RESTRAINING JOINTS  
  | 64.12ESEG  EXTENDING HOUSE SERVICE WATER CONNECTIONS (EQUAL TO OR GREATER THAN 3-INCH DIAMETER)  64.13WC12  FURNISHING, DELIVERING AND INSTALLING WET CONNECTION SLEEVE ON 12-INCH WATER MAIN PIPE WITH VARIOUS OUTLETS  65.11BR  FURNISHING, DELIVERING AND INSTALLING BANDS, RODS, WASHERS, ETC., COMPLETE, FOR RESTRAINING JOINTS   | 64.12ESEG EXTENDING HOUSE SERVICE WATER CONNECTIONS (EQUAL TO OR GREATER THAN 3-INCH DIAMETER) 64.13WC12 64.13WC12 FURNISHING, DELIVERING AND INSTALLING WET CONNECTION SLEEVE ON 12-INCH WATER MAIN PIPE WITH VARIOUS OUTLETS 65.11BR FURNISHING, DELIVERING AND INSTALLING BANDS, RODS, WASHERS, ETC., COMPLETE, FOR RESTRAINING JOINTS  | (EQUAL TO OR GREATER THAN 3-INCH DIAMETER)  64.12ESEG  EXTENDING HOUSE SERVICE WATER CONNECTIONS (EQUAL TO OR GREATER THAN 3-INCH DIAMETER)  64.13WC12  FURNISHING, DELIVERING AND INSTALLING WET CONNECTION SLEEVE ON 12-INCH WATER MAIN PIPE WITH VARIOUS OUTLETS  65.11BR  65.11BR  HURNISHING, DELIVERING AND INSTALLING BANDS, RODS, WASHERS, ETC., COMPLETE, FOR RESTRAINING JOINTS  | 64.12ESEG  EXTENDING HOUSE SERVICE WATER CONNECTIONS  (EQUAL TO OR GREATER THAN 3-INCH DIAMETER)  EXTENDING HOUSE SERVICE WATER CONNECTIONS (EQUAL TO OR GREATER THAN 3-INCH DIAMETER)  64.13WC12  FURNISHING, DELIVERING AND INSTALLING WET CONNECTION SLEEVE ON 12-INCH WATER MAIN PIPE WITH VARIOUS OUTLETS  65.11BR  FURNISHING, DELIVERING AND INSTALLING BANDS, RODS, WASHERS, ETC., COMPLETE, FOR RESTRAINING JOINTS  | CUTTING AND OFFSETTING HOUSE SERVICE WATER CONNECTIONS (EQUAL TO OR GREATER THAN 3-INCH DIAMETER)  64.12ESEG  EXTENDING HOUSE SERVICE WATER CONNECTIONS (EQUAL TO OR GREATER THAN 3-INCH DIAMETER)  64.13WC12  64.13WC12  FURNISHING, DELIVERING AND INSTALLING WET CONNECTION SLEEVE ON 12-INCH WATER MAIN PIPE WITH VARIOUS OUTLETS  65.11BR  FURNISHING, DELIVERING AND INSTALLING BANDS, RODS, WASHERS, ETC., COMPLETE, FOR RESTRAINING JOINTS   
   | CUTTING AND OFFSETTING HOUSE SERVICE WATER CONNECTIONS  (EQUAL TO OR GREATER THAN 3-INCH DIAMETER)  (A4.12ESEG  EXTENDING HOUSE SERVICE WATER CONNECTIONS (EQUAL TO OR GREATER THAN 3-INCH DIAMETER)  (A4.13WC12  EXTENDING HOUSE SERVICE WATER CONNECTIONS (EQUAL TO OR GREATER THAN 3-INCH DIAMETER)  (A4.13WC12  EVENISHING, DELIVERING AND INSTALLING WET CONNECTION SLEEVE ON 12-INCH WATER MAIN PIPE WITH VARIOUS OUTLETS  (A5.11BR  ELRNISHING, DELIVERING AND INSTALLING BANDS, RODS, WASHERS, ETC., COMPLETE, FOR RESTRAINING JOINTS  | CUTTING AND OFFSETTING HOUSE SERVICE WATER CONNECTIONS  (EQUAL TO OR GREATER THAN 3-INCH DIAMETER)  64.12ESEG  EXTENDING HOUSE SERVICE WATER CONNECTIONS (EQUAL TO OR GREATER THAN 3-INCH DIAMETER)  64.13WC12  64.13WC12  FURNISHING, DELIVERING AND INSTALLING WET CONNECTION SLEEVE ON 12-INCH WATER MAIN PIPE WITH VARIOUS OUTLETS  65.11BR  65.11BR  FURNISHING, DELIVERING AND INSTALLING BANDS, RODS, WASHERS, ETC., COMPLETE, FOR RESTRAINING JOINTS   | CUTTING AND OFFSETTING HOUSE SERVICE WATER CONNECTIONS (EQUAL TO OR GREATER THAN 3-INCH DIAMETER)  64.12ESEG  EXTENDING HOUSE SERVICE WATER CONNECTIONS (EQUAL TO OR GREATER THAN 3-INCH DIAMETER)  64.13WC12  64.13WC12  FURNISHING, DELIVERING AND INSTALLING WET CONNECTION SLEEVE ON 12-INCH WATER MAIN PIPE WITH VARIOUS OUTLETS  65.11BR  65.11BR  FURNISHING, DELIVERING AND INSTALLING BANDS, RODS, WASHERS, ETC., COMPLETE, FOR RESTRAINING JOINTS  | 64.11EL  WITH DEAWING AND DELIVERING VARIOUS CASTINGS  64.11EL  WITH DEAWING AND REPLACING HOUSE SERVICES USING 1-1/2-  WITH DEAWING AND REPLACING HOUSE SERVICE WATER CONNECTIONS  64.12COEG  CUITING AND OFFSETTING HOUSE SERVICE WATER CONNECTIONS  CUITING AND OFFSETTING HOUSE SERVICE WATER CONNECTIONS  CUITING AND OFFSETTING HOUSE SERVICE WATER CONNECTIONS (EQUAL TO OR GREATER THAN 3-INCH DIAMETER))  64.12ESEG  EXTENDING HOUSE SERVICE WATER CONNECTIONS (EQUAL TO OR GREATER THAN 3-INCH DIAMETER))  64.13WC12  FURNISHING, DELIVERING AND INSTALLING WET CONNECTIONS  65.11BR  FURNISHING, DELIVERING AND INSTALLING BANDS, RODS, WASHERS, ETC., COMPLETE, FOR RESTRAINING JOINTS   | 63.11VC         TONS         TONS           FURNISHING AND DELIVERING VARIOUS CASTINGS         5.00         EACH           64.11EL         5.00         EACH           WITHDRAWING AND REPLACING HOUSE SERVICES USING 1-1/2- INCH OR LARGER SCREW TAPS         25.00         L.F.           64.12COEG         CUTTING AND OFFSETTING HOUSE SERVICE WATER CONNECTIONS         COUNTING AND OFFSETTING HOUSE SERVICE WATER CONNECTIONS (EQUAL TO OR GREATER THAN 3-INCH DIAMETER)         10.00         L.F.           64.12ESEG         EXTENDING HOUSE SERVICE WATER CONNECTIONS (EQUAL TO OR GREATER THAN 3-INCH DIAMETER)         3.00         EACH           64.13WC12         3.00         EACH         6.00           FURNISHING, DELIVERING AND INSTALLING BANDS, RODS, WASHERS, ETC., COMPLETE, FOR RESTRAINING JOINTS         1,000.00         LBS.   
  | ### HEAM NUMBER and DESCRIPTION   15.00   TONS    ### FURNISHING AND DELIVERING VARIOUS CASTINGS    ### FURNISHING AND DELIVERING WATER CONNECTIONS (EQUAL TO OR GREATER THAN 3-INCH DIAMETER)    ### FURNISHING, DELIVERING AND INSTALLING WET CONNECTIONS (EQUAL TO OR GREATER THAN 3-INCH DIAMETER)    ### ### FURNISHING, DELIVERING AND INSTALLING WET CONNECTIONS (EQUAL TO OR GREATER THAN 3-INCH DIAMETER)    #### ### ### FURNISHING, DELIVERING AND INSTALLING WATER WAIN PIPE WITH VARIOUS OUTLETS    #### ### ### FURNISHING, DELIVERING AND INSTALLING BANDS, RODS, WASHERS, ETC., COMPLETE, FOR RESTRAINING, JOINTS    #### FURNISHING, DELIVERING AND INSTALLING BANDS, RODS, WASHERS, ETC., COMPLETE, FOR RESTRAINING, JOINTS    #### FURNISHING, DELIVERING AND INSTALLING BANDS, RODS, WASHERS, ETC., COMPLETE, FOR RESTRAINING, JOINTS    #### FURNISHING, DELIVERING AND INSTALLING BANDS, RODS, WASHERS, ETC., COMPLETE, FOR RESTRAINING, JOINTS    #### FURNISHING, DELIVERING AND INSTALLING BANDS, RODS, WASHERS, ETC., COMPLETE, FOR RESTRAINING, JOINTS    #### FURNISHING, DELIVERING AND INSTALLING BANDS, RODS, WASHERS, ETC., COMPLETE, FOR RESTRAINING, JOINTS    #### FURNISHING, DELIVERING AND INSTALLING BANDS, RODS, WASHERS, ETC., COMPLETE, FOR RESTRAINING, JOINTS    #### FURNISHING, DELIVERING AND INSTALLING BANDS, RODS, WASHERS, ETC., COMPLETE, FOR RESTRAINING, JOINTS    #### FURNISHING, DELIVERING AND INSTALLING BANDS, RODS, WASHERS, ETC., COMPLETE, FOR RESTRAINING, JOINTS    #### FURNISHING, PROPERTY AND INSTALLING BANDS, RODS, WASHERS, ETC., COMPLETE, FOR RESTRAINING, JOINTS    #### FURNISHING, PROPERTY AND INSTALLING BANDS, RODS, WASHERS, ETC., COMPLETE, FOR RESTRAINING, JOINTS    #### FURNISH HIGHT AND INSTALLING BANDS, RODS, WASHERS, ETC., COMPLETE, FOR RESTRAINING, JOINTS    #### FURNISH HIGHT AND INSTALLING BANDS RODS, WASHERS, ETC |
| 65.21PS 825.00   | FURNISHING, DELIVERING AND INSTALLING BANDS, RODS, WASHERS, ETC., COMPLETE, FOR RESTRAINING JOINTS   | 65.11BR 1,000.00 FURNISHING, DELIVERING AND INSTALLING BANDS, RODS, WASHERS, ETC., COMPLETE, FOR RESTRAINING JOINTS  | FURNISHING, DELIVERING AND INSTALLING WET CONNECTION SLEEVE ON 12-INCH WATER MAIN PIPE WITH VARIOUS OUTLETS  65.11BR FURNISHING, DELIVERING AND INSTALLING BANDS, RODS, WASHERS, ETC., COMPLETE, FOR RESTRAINING JOINTS  | FURNISHING, DELIVERING AND INSTALLING WET CONNECTION SLEEVE ON 12-INCH WATER MAIN PIPE WITH VARIOUS OUTLETS  65.11BR FURNISHING, DELIVERING AND INSTALLING BANDS, RODS, WASHERS, ETC., COMPLETE, FOR RESTRAINING JOINTS  
   | 64.13WC12 SLEEVE ON 12-INCH WATER MAIN PIPE WITH VARIOUS OUTLETS 65.11BR FURNISHING, DELIVERING AND INSTALLING BANDS, RODS, WASHERS, ETC., COMPLETE, FOR RESTRAINING JOINTS  | 64.13WC12 FURNISHING, DELIVERING AND INSTALLING WET CONNECTION SLEEVE ON 12-INCH WATER MAIN PIPE WITH VARIOUS OUTLETS 65.11BR FURNISHING, DELIVERING AND INSTALLING BANDS, RODS, WASHERS, ETC., COMPLETE, FOR RESTRAINING JOINTS   | 64.13WC12 FURNISHING, DELIVERING AND INSTALLING WET CONNECTION SLEEVE ON 12-INCH WATER MAIN PIPE WITH VARIOUS OUTLETS  65.11BR FURNISHING, DELIVERING AND INSTALLING BANDS, RODS, WASHERS, ETC., COMPLETE, FOR RESTRAINING JOINTS  | 64.13WC12 FURNISHING, DELIVERING AND INSTALLING WET CONNECTION SLEEVE ON 12-INCH WATER MAIN PIPE WITH VARIOUS OUTLETS 65.11BR FURNISHING, DELIVERING AND INSTALLING BANDS, RODS, WASHERS, ETC., COMPLETE, FOR RESTRAINING JOINTS   | 64.13WC12  FURNISHING, DELIVERING AND INSTALLING WET CONNECTION SLEEVE ON 12-INCH WATER MAIN PIPE WITH VARIOUS OUTLETS  65.11BR FURNISHING, DELIVERING AND INSTALLING BANDS, RODS, WASHERS, ETC., COMPLETE, FOR RESTRAINING JOINTS  
  | 64.13WC12 FURNISHING, DELIVERING AND INSTALLING WET CONNECTION SLEEVE ON 12-INCH WATER MAIN PIPE WITH VARIOUS OUTLETS 65.11BR FURNISHING, DELIVERING AND INSTALLING BANDS, RODS, WASHERS, ETC., COMPLETE, FOR RESTRAINING JOINTS   | GA.13WC12 SLEEVE ON 12-INCH DIAMETER)  64.13WC12 FURNISHING, DELIVERING AND INSTALLING WET CONNECTION SLEEVE ON 12-INCH WATER MAIN PIPE WITH VARIOUS OUTLETS  65.11BR FURNISHING, DELIVERING AND INSTALLING BANDS, RODS, WASHERS, ETC., COMPLETE, FOR RESTRAINING JOINTS   | GREATER THAN 3-INCH DIAMETER)  64.13WC12 FURNISHING, DELIVERING AND INSTALLING WET CONNECTION SLEEVE ON 12-INCH WATER MAIN PIPE WITH VARIOUS OUTLETS  65.11BR FURNISHING, DELIVERING AND INSTALLING BANDS, RODS, WASHERS, ETC., COMPLETE, FOR RESTRAINING JOINTS   
   | EXTENDING HOUSE SERVICE WATER CONNECTIONS (EQUAL TO OR GREATER THAN 3-INCH DIAMETER)  64.13WC12  FURNISHING, DELIVERING AND INSTALLING WET
CONNECTION SLEEVE ON 12-INCH WATER MAIN PIPE WITH VARIOUS OUTLETS  65.11BR  FURNISHING, DELIVERING AND INSTALLING BANDS, RODS, WASHERS, ETC., COMPLETE, FOR RESTRAINING JOINTS  | EXTENDING HOUSE SERVICE WATER CONNECTIONS (EQUAL TO OR GREATER THAN 3-INCH DIAMETER)  64.13WC12  FURNISHING, DELIVERING AND INSTALLING WET CONNECTION SLEEVE ON 12-INCH WATER MAIN PIPE WITH VARIOUS OUTLETS  65.11BR  FURNISHING, DELIVERING AND INSTALLING BANDS, RODS, WASHERS, ETC., COMPLETE, FOR RESTRAINING JOINTS  | EXTENDING HOUSE SERVICE WATER CONNECTIONS (EQUAL TO OR GREATER THAN 3-INCH DIAMETER)  64.13WC12  FURNISHING, DELIVERING AND INSTALLING WET CONNECTION SLEEVE ON 12-INCH WATER MAIN PIPE WITH VARIOUS OUTLETS  65.11BR  FURNISHING, DELIVERING AND INSTALLING BANDS, RODS, WASHERS, ETC., COMPLETE, FOR RESTRAINING JOINTS  | 64.12ESEG EXTENDING HOUSE SERVICE WATER CONNECTIONS (EQUAL TO OR GREATER THAN 3-INCH DIAMETER)  64.13WC12 FURNISHING, DELIVERING AND INSTALLING WET CONNECTION SLEEVE ON 12-INCH WATER MAIN PIPE WITH VARIOUS OUTLETS  65.11BR FURNISHING, DELIVERING AND INSTALLING BANDS, RODS, WASHERS, ETC., COMPLETE, FOR RESTRAINING JOINTS  
  | 64.12ESEG EXTENDING HOUSE SERVICE WATER CONNECTIONS (EQUAL TO OR GREATER THAN 3-INCH DIAMETER)  64.13WC12 FURNISHING, DELIVERING AND INSTALLING WET CONNECTION SLEEVE ON 12-INCH WATER MAIN PIPE WITH VARIOUS OUTLETS  65.11BR FURNISHING, DELIVERING AND INSTALLING BANDS, RODS, WASHERS, ETC., COMPLETE, FOR RESTRAINING JOINTS  
   | 64.12ESEG  EXTENDING HOUSE SERVICE WATER CONNECTIONS (EQUAL TO OR GREATER THAN 3-INCH DIAMETER)  64.13WC12  FURNISHING, DELIVERING AND INSTALLING WET CONNECTION SLEEVE ON 12-INCH WATER MAIN PIPE WITH VARIOUS OUTLETS  65.11BR  FURNISHING, DELIVERING AND INSTALLING BANDS, RODS, WASHERS, ETC., COMPLETE, FOR RESTRAINING JOINTS   | 64.12ESEG EXTENDING HOUSE SERVICE WATER CONNECTIONS (EQUAL TO OR GREATER THAN 3-INCH DIAMETER)  64.13WC12 FURNISHING, DELIVERING AND INSTALLING WET CONNECTION SLEEVE ON 12-INCH WATER MAIN PIPE WITH VARIOUS OUTLETS  65.11BR FURNISHING, DELIVERING AND INSTALLING BANDS, RODS, WASHERS, ETC., COMPLETE, FOR RESTRAINING JOINTS  | 64.12ESEG EXTENDING HOUSE SERVICE WATER CONNECTIONS (EQUAL TO OR GREATER THAN 3-INCH DIAMETER)  64.13WC12 FURNISHING, DELIVERING AND INSTALLING WET CONNECTION SLEEVE ON 12-INCH WATER MAIN PIPE WITH VARIOUS OUTLETS  65.11BR FURNISHING, DELIVERING AND INSTALLING BANDS, RODS, WASHERS, ETC., COMPLETE, FOR RESTRAINING JOINTS   
  | 64.12ESEG EXTENDING HOUSE SERVICE WATER CONNECTIONS (EQUAL TO OR GREATER THAN 3-INCH DIAMETER) 64.13WC12 FURNISHING, DELIVERING AND INSTALLING WET CONNECTION SLEEVE ON 12-INCH WATER MAIN PIPE WITH VARIOUS OUTLETS 65.11BR FURNISHING, DELIVERING AND INSTALLING BANDS, RODS, WASHERS, ETC., COMPLETE, FOR RESTRAINING JOINTS  | 64.12ESEG EXTENDING HOUSE SERVICE WATER CONNECTIONS (EQUAL TO OR GREATER THAN 3-INCH DIAMETER) 64.13WC12 64.13WC12 FURNISHING, DELIVERING AND INSTALLING WET CONNECTION SLEEVE ON 12-INCH WATER MAIN PIPE WITH VARIOUS OUTLETS 65.11BR FURNISHING, DELIVERING AND INSTALLING BANDS, RODS, WASHERS, ETC., COMPLETE, FOR RESTRAINING JOINTS  | (EQUAL TO OR GREATER THAN 3-INCH DIAMETER)  64.12ESEG  EXTENDING HOUSE SERVICE WATER CONNECTIONS (EQUAL TO OR GREATER THAN 3-INCH DIAMETER)  64.13WC12  FURNISHING, DELIVERING AND INSTALLING WET CONNECTION SLEEVE ON 12-INCH WATER MAIN PIPE WITH VARIOUS OUTLETS  65.11BR  FURNISHING, DELIVERING AND INSTALLING BANDS, RODS, WASHERS, ETC., COMPLETE, FOR RESTRAINING JOINTS   | 64.12ESEG EXTENDING HOUSE SERVICE WATER CONNECTIONS GREATER THAN 3-INCH DIAMETER)  64.12ESEG EXTENDING HOUSE SERVICE WATER CONNECTIONS (EQUAL TO OR GREATER THAN 3-INCH DIAMETER)  64.13WC12 FURNISHING, DELIVERING AND INSTALLING WET CONNECTION SLEEVE ON 12-INCH WATER MAIN PIPE WITH VARIOUS OUTLETS 65.11BR FURNISHING, DELIVERING AND INSTALLING BANDS, RODS, WASHERS, ETC., COMPLETE, FOR RESTRAINING JOINTS  | CUTTING AND OFFSETTING HOUSE SERVICE WATER CONNECTIONS  (EQUAL TO OR GREATER THAN 3-INCH DIAMETER)  (EQUAL THA | CUTTING AND OFFSETTING HOUSE SERVICE WATER CONNECTIONS  (EQUAL TO OR GREATER THAN 3-INCH DIAMETER)  (64.12ESEG  EXTENDING HOUSE SERVICE WATER CONNECTIONS (EQUAL TO OR GREATER THAN 3-INCH DIAMETER)  (64.13WC12  FURNISHING, DELIVERING AND INSTALLING WET CONNECTION SLEEVE ON 12-INCH WATER MAIN PIPE WITH VARIOUS OUTLETS  (65.11BR  FURNISHING, DELIVERING AND INSTALLING BANDS, RODS, WASHERS, ETC., COMPLETE, FOR RESTRAINING JOINTS   
  | CUTTING AND OFFSETTING HOUSE SERVICE WATER CONNECTIONS  (EQUAL TO OR GREATER THAN 3-INCH DIAMETER)  64.12ESEG  EXTENDING HOUSE SERVICE WATER CONNECTIONS (EQUAL TO OR GREATER THAN 3-INCH DIAMETER)  64.13WC12  64.13WC12  FURNISHING, DELIVERING AND INSTALLING WET CONNECTION  SLEEVE ON 12-INCH WATER MAIN PIPE WITH VARIOUS OUTLETS  65.11BR  65.11BR  FURNISHING, DELIVERING AND INSTALLING BANDS, RODS, WASHERS, ETC., COMPLETE, FOR RESTRAINING JOINTS  | CUTTING AND OFFSETTING HOUSE SERVICE WATER CONNECTIONS (EQUAL TO OR GREATER THAN 3-INCH DIAMETER)  64.12ESEG  EXTENDING HOUSE SERVICE WATER CONNECTIONS (EQUAL TO OR GREATER THAN 3-INCH DIAMETER)  64.13WC12  64.13WC12  FURNISHING, DELIVERING AND INSTALLING WET CONNECTION SLEEVE ON 12-INCH WATER MAIN PIPE WITH VARIOUS OUTLETS  65.11BR  FURNISHING, DELIVERING AND INSTALLING BANDS, RODS, WASHERS, ETC., COMPLETE, FOR RESTRAINING JOINTS   | 63.11VC FURNISHING AND DELIVERING VARIOUS CASTINGS  64.11EL WITHDRAWING AND REPLACING HOUSE SERVICES USING 1-1/2- WITHDRAWING AND OFFSETTING HOUSE SERVICE WATER CONNECTIONS (64.12COPEG CUTTING AND OFFSETTING HOUSE SERVICE WATER CONNECTIONS (64.12ESEG EXTENDING HOUSE SERVICE WATER CONNECTIONS (EQUAL TO OR GREATER THAN 3-INCH DIAMETER)  64.13WC12  64.13WC12  65.11BR FURNISHING, DELIVERING AND INSTALLING WET CONNECTION SLEEVE ON 12-INCH WATER MAIN PIPE WITH VARIOUS OUTLETS (65.11BR FURNISHING, DELIVERING AND INSTALLING BANDS, RODS, WASHERS, ETC., COMPLETE, FOR RESTRAINING, JOINTS  | 64.12COEG CUTTING AND DELIVERING HOUSE SERVICES USING 1-1/2.  WITHDRAWING AND REPLACING HOUSE SERVICES USING 1-1/2.  WITHDRAWING AND REPLACING HOUSE SERVICE WATER CONNECTIONS (EQUAL TO OR GREATER THAN 3-INCH DIAMETER)  64.12COEG CUTTING AND OFFSETTING HOUSE SERVICE WATER CONNECTIONS (EQUAL TO OR GREATER THAN 3-INCH DIAMETER)  64.13WC12  FURNISHING, DELIVERING AND INSTALLING WET CONNECTION SLEEVE ON 12-INCH WATER MAIN PIPE WITH VARIOUS OUTLETS  65.11BR FURNISHING, DELIVERING AND INSTALLING BANDS, RODS, WASHERS, ETC., COMPLETE, FOR RESTRAINING, JOINTS.   | 64.11EL WITHOUSE SERVICE USING 1-12.  64.12ESEG EXTENDIGH HOUSE SERVICE WATER CONNECTIONS GEALTH HAN 3-INCH DIAMETER) 64.13WC12 EVENINGHING, DELIVERING AND INSTALLING WATER CONNECTIONS GEALT HAN 3-INCH DIAMETER) 64.12ESEG EXTENDING HOUSE SERVICE WATER CONNECTIONS GEALTER THAN 3-INCH DIAMETER) 64.13WC12 EVENINGHING, DELIVERING AND INSTALLING WET CONNECTIONS GEALTBR 65.11BR FURNISHING, DELIVERING AND INSTALLING WATER CONNECTIONS GEALTBR 65.11BR FURNISHING, DELIVERING AND INSTALLING BANDS, RODS, WASHERS, ETC., COMPLETE, FOR RESTRAINING, DELIVERING AND INSTALLING BANDS, RODS, WASHERS, ETC., COMPLETE, FOR RESTRAINING, DELIVERING AND INSTALLING BANDS, RODS, WASHERS, ETC., COMPLETE, FOR RESTRAINING, DELIVERING, BELIVERING, DELIVERING AND INSTALLING BANDS, RODS, WASHERS, ETC., COMPLETE, FOR RESTRAINING, DELIVERING, BETTER FOR THE STRAINING, JOHNTS.   
   |
| 65.21PS 825.00   | FURNISHING, DELIVERING AND INSTALLING BANDS, RODS, WASHERS, ETC., COMPLETE, FOR RESTRAINING JOINTS   | 65.11BR 1,000.00 FURNISHING, DELIVERING AND INSTALLING BANDS, RODS, WASHERS, ETC., COMPLETE, FOR RESTRAINING JOINTS  | FURNISHING, DELIVERING AND INSTALLING WET CONNECTION SLEEVE ON 12-INCH WATER MAIN PIPE WITH VARIOUS OUTLETS  65.11BR FURNISHING, DELIVERING AND INSTALLING BANDS, RODS, WASHERS, ETC., COMPLETE, FOR RESTRAINING JOINTS  | FURNISHING, DELIVERING AND INSTALLING WET CONNECTION SLEEVE ON 12-INCH WATER MAIN PIPE WITH VARIOUS OUTLETS 65.11BR FURNISHING, DELIVERING AND INSTALLING BANDS, RODS, WASHERS, ETC., COMPLETE, FOR RESTRAINING JOINTS   
   | 64.13WC12  FURNISHING, DELIVERING AND INSTALLING WET CONNECTION SLEEVE ON 12-INCH WATER MAIN PIPE WITH VARIOUS OUTLETS  65.11BR FURNISHING, DELIVERING AND INSTALLING BANDS, RODS, WASHERS, ETC., COMPLETE, FOR RESTRAINING JOINTS   | 64.13WC12  FURNISHING, DELIVERING AND INSTALLING WET CONNECTION SLEEVE ON 12-INCH WATER MAIN PIPE WITH VARIOUS OUTLETS  65.11BR  FURNISHING, DELIVERING AND INSTALLING BANDS, RODS, WASHERS, ETC., COMPLETE, FOR RESTRAINING JOINTS  | 64.13WC12 FURNISHING, DELIVERING AND INSTALLING WET CONNECTION SLEEVE ON 12-INCH WATER MAIN PIPE WITH VARIOUS OUTLETS 65.11BR FURNISHING, DELIVERING AND INSTALLING BANDS, RODS, WASHERS, ETC., COMPLETE, FOR RESTRAINING JOINTS   | 64.13WC12 FURNISHING, DELIVERING AND INSTALLING WET CONNECTION SLEEVE ON 12-INCH WATER MAIN PIPE WITH VARIOUS OUTLETS 65.11BR FURNISHING, DELIVERING AND INSTALLING BANDS, RODS, WASHERS, ETC., COMPLETE, FOR RESTRAINING JOINTS   | 64.13WC12 FURNISHING, DELIVERING AND INSTALLING WET CONNECTION SLEEVE ON 12-INCH WATER MAIN PIPE WITH VARIOUS OUTLETS 65.11BR FURNISHING, DELIVERING AND INSTALLING BANDS, RODS, WASHERS, ETC., COMPLETE, FOR RESTRAINING JOINTS  
  | 64.13WC12 FURNISHING, DELIVERING AND INSTALLING WET CONNECTION SLEEVE ON 12-INCH WATER MAIN PIPE WITH VARIOUS OUTLETS 65.11BR FURNISHING, DELIVERING AND INSTALLING BANDS, RODS, WASHERS, ETC., COMPLETE, FOR RESTRAINING JOINTS   | GREATER THAN 3-INCH DIAMETER)  64.13WC12 FURNISHING, DELIVERING AND INSTALLING WET CONNECTION SLEEVE ON 12-INCH WATER MAIN PIPE WITH VARIOUS OUTLETS  65.11BR FURNISHING, DELIVERING AND INSTALLING BANDS, RODS, WASHERS, ETC., COMPLETE, FOR RESTRAINING JOINTS   | GREATER THAN 3-INCH DIAMETER)  64.13WC12  FURNISHING, DELIVERING AND INSTALLING WET CONNECTION SLEEVE ON 12-INCH WATER MAIN PIPE WITH VARIOUS OUTLETS  65.11BR  FURNISHING, DELIVERING AND INSTALLING BANDS, RODS, WASHERS, ETC., COMPLETE, FOR RESTRAINING JOINTS   
   | EXTENDING HOUSE SERVICE WATER CONNECTIONS (EQUAL TO OR GREATER THAN 3-INCH DIAMETER)  64.13WC12  FURNISHING, DELIVERING AND INSTALLING WET
CONNECTION SLEEVE ON 12-INCH WATER MAIN PIPE WITH VARIOUS OUTLETS  65.11BR  FURNISHING, DELIVERING AND INSTALLING BANDS, RODS, WASHERS, ETC., COMPLETE, FOR RESTRAINING JOINTS  | EXTENDING HOUSE SERVICE WATER CONNECTIONS (EQUAL TO OR GREATER THAN 3-INCH DIAMETER)  64.13WC12  FURNISHING, DELIVERING AND INSTALLING WET CONNECTION SLEEVE ON 12-INCH WATER MAIN PIPE WITH VARIOUS OUTLETS  65.11BR  FURNISHING, DELIVERING AND INSTALLING BANDS, RODS, WASHERS, ETC., COMPLETE, FOR RESTRAINING JOINTS  | EXTENDING HOUSE SERVICE WATER CONNECTIONS (EQUAL TO OR GREATER THAN 3-INCH DIAMETER)  64.13WC12 FURNISHING, DELIVERING AND INSTALLING WET CONNECTION SLEEVE ON 12-INCH WATER MAIN PIPE WITH VARIOUS OUTLETS  65.11BR FURNISHING, DELIVERING AND INSTALLING BANDS, RODS, WASHERS, ETC., COMPLETE, FOR RESTRAINING JOINTS  | 64.12ESEG  EXTENDING HOUSE SERVICE WATER CONNECTIONS (EQUAL TO OR GREATER THAN 3-INCH DIAMETER.)  64.13WC12  FURNISHING, DELIVERING AND INSTALLING WET CONNECTION SLEEVE ON 12-INCH WATER MAIN PIPE WITH VARIOUS OUTLETS  65.11BR  FURNISHING, DELIVERING AND INSTALLING BANDS, RODS, WASHERS, ETC., COMPLETE, FOR RESTRAINING JOINTS  
  | 64.12ESEG  EXTENDING HOUSE SERVICE WATER CONNECTIONS (EQUAL TO OR GREATER THAN 3-INCH DIAMETER)  64.13WC12  FURNISHING, DELIVERING AND INSTALLING WET CONNECTION SLEEVE ON 12-INCH WATER MAIN PIPE WITH VARIOUS OUTLETS  65.11BR  FURNISHING, DELIVERING AND INSTALLING BANDS, RODS, WASHERS, ETC., COMPLETE, FOR RESTRAINING JOINTS   
   | 64.12ESEG  EXTENDING HOUSE SERVICE WATER CONNECTIONS (EQUAL TO OR GREATER THAN 3-INCH DIAMETER)  64.13WC12  FURNISHING, DELIVERING AND INSTALLING WET CONNECTION SLEEVE ON 12-INCH WATER MAIN PIPE WITH VARIOUS OUTLETS  65.11BR  FURNISHING, DELIVERING AND INSTALLING BANDS, RODS, WASHERS, ETC., COMPLETE, FOR RESTRAINING JOINTS   | 64.12ESEG EXTENDING HOUSE SERVICE WATER CONNECTIONS (EQUAL TO OR GREATER THAN 3-INCH DIAMETER.)  64.13WC12 FURNISHING, DELIVERING AND INSTALLING WET CONNECTION SLEEVE ON 12-INCH WATER MAIN PIPE WITH VARIOUS OUTLETS  65.11BR FURNISHING, DELIVERING AND INSTALLING BANDS, RODS, WASHERS, ETC., COMPLETE, FOR RESTRAINING JOINTS   | 64.12ESEG EXTENDING HOUSE SERVICE WATER CONNECTIONS (EQUAL TO OR GREATER THAN 3-INCH DIAMETER) 64.13WC12 FURNISHING, DELIVERING AND INSTALLING WET CONNECTION SLEEVE ON 12-INCH WATER MAIN PIPE WITH VARIOUS OUTLETS 65.11BR 65.11BR HURNISHING, DELIVERING AND INSTALLING BANDS, RODS, WASHERS, ETC., COMPLETE, FOR RESTRAINING JOINTS   
  | 64.12ESEG  EXTENDING HOUSE SERVICE WATER CONNECTIONS (EQUAL TO OR GREATER THAN 3-INCH DIAMETER)  64.13WC12  FURNISHING, DELIVERING AND INSTALLING WET CONNECTION SLEEVE ON 12-INCH WATER MAIN PIPE WITH VARIOUS OUTLETS  65.11BR  FURNISHING, DELIVERING AND INSTALLING BANDS, RODS, WASHERS, ETC., COMPLETE, FOR RESTRAINING JOINTS   | 64.12ESEG EXTENDING HOUSE SERVICE WATER CONNECTIONS (EQUAL TO OR GREATER THAN 3-INCH DIAMETER) 64.13WC12 FURNISHING, DELIVERING AND INSTALLING WET CONNECTION SLEEVE ON 12-INCH WATER MAIN PIPE WITH VARIOUS OUTLETS 65.11BR FURNISHING, DELIVERING AND INSTALLING BANDS, RODS, WASHERS, ETC., COMPLETE, FOR RESTRAINING JOINTS  | (EQUAL TO OR GREATER THAN 3-INCH DIAMETER)  64.12ESEG  EXTENDING HOUSE SERVICE WATER CONNECTIONS (EQUAL TO OR GREATER THAN 3-INCH DIAMETER)  64.13WC12  FURNISHING, DELIVERING AND INSTALLING WET CONNECTION SLEEVE ON 12-INCH WATER MAIN PIPE WITH VARIOUS OUTLETS  65.11BR  65.11BR  HURNISHING, DELIVERING AND INSTALLING BANDS, RODS, WASHERS, ETC., COMPLETE, FOR RESTRAINING JOINTS  | 64.12ESEG  EXTENDING HOUSE SERVICE WATER CONNECTIONS  GAEATER THAN 3-INCH DIAMETER)  GA.13WC12  FURNISHING, DELIVERING AND INSTALLING WET CONNECTION  GENERALS ON 12-INCH WATER MAIN PIPE WITH VARIOUS OUTLETS  GA.13WC12  FURNISHING, DELIVERING AND INSTALLING BANDS, RODS, WASHERS, ETC., COMPLETE, FOR RESTRAINING JOINTS  | CUTTING AND OFFSETTING HOUSE SERVICE WATER CONNECTIONS (EQUAL TO OR GREATER THAN 3-INCH DIAMETER)  64.12ESEG  EXTENDING HOUSE SERVICE WATER CONNECTIONS (EQUAL TO OR GREATER THAN 3-INCH DIAMETER)  64.13WC12  FURNISHING, DELIVERING AND INSTALLING WET CONNECTION SLEEVE ON 12-INCH WATER MAIN PIPE WITH VARIOUS OUTLETS  65.11BR  65.11BR  HURNISHING, DELIVERING AND INSTALLING BANDS, RODS, WASHERS, ETC., COMPLETE, FOR RESTRAINING JOINTS   
   | CUTTING AND OFFSETTING HOUSE SERVICE WATER CONNECTIONS (EQUAL TO OR GREATER THAN 3-INCH DIAMETER)  64.12ESEG  EXTENDING HOUSE SERVICE WATER CONNECTIONS (EQUAL TO OR GREATER THAN 3-INCH DIAMETER)  64.13WC12  64.13WC12  FURNISHING, DELIVERING AND INSTALLING WET CONNECTION SLEEVE ON 12-INCH WATER MAIN PIPE WITH VARIOUS OUTLETS  65.11BR  65.11BR  1,000.00  FURNISHING, DELIVERING AND INSTALLING BANDS, RODS, WASHERS, ETC., COMPLETE, FOR RESTRAINING JOINTS  | CUTTING AND OFFSETTING HOUSE SERVICE WATER CONNECTIONS  (EQUAL TO OR GREATER THAN 3-INCH DIAMETER)  64.12ESEG  EXTENDING HOUSE SERVICE WATER CONNECTIONS (EQUAL TO OR GREATER THAN 3-INCH DIAMETER)  64.13WC12  64.13WC12  FURNISHING, DELIVERING AND INSTALLING WET CONNECTION SLEEVE ON 12-INCH WATER MAIN PIPE WITH VARIOUS OUTLETS  65.11BR  65.11BR  HJ000.00  FURNISHING, DELIVERING AND INSTALLING BANDS, RODS, WASHERS, ETC., COMPLETE, POR RESTRANING JOINTS  | CUTTING AND OFFSETTING HOUSE SERVICE WATER CONNECTIONS (EQUAL TO OR GREATER THAN 3-INCH DIAMETER)  64.12ESEG  EXTENDING HOUSE SERVICE WATER CONNECTIONS (EQUAL TO OR GREATER THAN 3-INCH DIAMETER)  64.13WC12  64.13WC12  64.13WC12  65.11BR  65.11BR  65.11BR  1,000.00  FURNISHING, DELIVERING AND INSTALLING BANDS, RODS, WASHERS, ETC., COMPLETE, POR RESTRANING JOINTS  | 63.11VC         15.00         TONS           FURNISHING AND DELIVERING VARIOUS CASTINGS         5.00         EACH           64.11EL         5.00         EACH           WITH DRAWING AND REPLACING HOUSE SERVICES USING 1-1/2- INCH OR LARGER SCREW TAPS         25.00         L.F.           GUTTING AND OFFSETTING HOUSE SERVICE WATER CONNECTIONS (EQUAL TO OR GREATER THAN 3-INCH DIAMETER)         10.00         L.F.           GOUTTING AND OFFSETTING HOUSE SERVICE WATER CONNECTIONS (EQUAL TO OR GREATER THAN 3-INCH DIAMETER)         3.00         L.F.           EXTENDING HOUSE SERVICE WATER CONNECTIONS (EQUAL TO OR GREATER THAN 3-INCH DIAMETER)         3.00         EACH           GREATER THAN 3-INCH DIAMETER)         3.00         EACH           FURNISHING, DELIVERING AND INSTALLING BANDS, RODS, WASSHERS, ETC., COMPLETE, FOR RESTRAINING JOINTS         1,000.00  | 64.12ESEG EXTINC TONS EACH TO RESTRING AND DELIVERING AND DELIVERING VARIOUS CASTINGS  64.12ESEG CUTTING AND OFFSETTING HOUSE SERVICES USING 1-1/2.  64.12ESEG EXTENDING HOUSE SERVICE WATER CONNECTIONS  64.12ESEG EXTENDING HOUSE SERVICE WATER CONNECTIONS  64.13WC12  64.13WC12  65.00  CLF.  66.11BR  64.13WC12  66.11BR  66.11BR  66.11BR  66.11BR  67.00PLIVERING AND INSTALLING BANDS, RODS, WASHERS, ETC., COMPLETE, FOR RESTRANNING JOINTS  
  | E3.11VC FURNISHING AND DELIVERING VARIOUS CASTINGS E4.11EL WITH DRAWING AND DELIVERING VARIOUS CASTINGS E4.11EL WITH DRAWING AND DELIVERING VARIOUS CASTINGS E4.12COCEG CULTING AND OFFSETTING HOUSE SERVICES USING 1-1/2- INCH OR GREATER THAN 3-INCH DIAMETER) E4.12COCEG CULTING AND OFFSETTING HOUSE SERVICE WATER CONNECTIONS (EQUILAT TO OR GREATER THAN 3-INCH DIAMETER) E4.13COCEG CULTING AND OFFSETTING WET CONNECTIONS (EQUILAT TO OR GREATER THAN 3-INCH DIAMETER) E4.13WC12 FURNISHING, DELIVERING AND INSTALLING WET CONNECTIONS (E6.11BR FURNISHING, DELIVERING AND INSTALLING BANDS, RODS, WASHERS, ETC., COMPLETE, FOC., FOR FESTIVATING METALS.  FURNISHING AND TRANSPIRED AND INSTALLING BANDS, RODS, WASHERS, FIC., COMPLETE, FOC., COMPLETE, FOC., COMPLETE, FOC., COMPLETE, FOC., COMPLETE, FOC., FOR FESTIVATING METALS.  FURNISHING FOR FOR FESTIVATING METALS.  FURNISHING FOR FOR FESTIVATING METALS.  FURNISHING FOC., FOR FESTIVATING METALS.  FURNISHING FOR FOR FESTIVATING METALS.  FURNISHING FOR FOR FESTIVATING FOR FESTIVATING FOR FESTIVATING FOR FESTIVATING FOR FESTIVATING FOR FOR FESTIVATING  |
| 65.21PS 825.00   | FURNISHING, DELIVERING AND INSTALLING BANDS, RODS, WASSHEDS FT. COMPLETE FOOD DESTDAINING JOINTS   | 65.11BR 1,000.00 FURNISHING, DELIVERING AND INSTALLING BANDS, RODS, WASHEDS FT. COMPLETE FOR DESTRAINING JOINTS  | FURNISHING, DELIVERING AND INSTALLING WET CONNECTION SLEEVE ON 12-INCH WATER MAIN PIPE WITH VARIOUS OUTLETS  65.11BR FURNISHING, DELIVERING AND INSTALLING BANDS, RODS, WASHEDS ETC. COMPLETE EXPRESSIBILITY OF DESTREAMING OF DESTREAMING OF THE COMPLETE EXPRESSIBILITY OF THE COMPLETE EXPRESSIBLE OF THE C | FURNISHING, DELIVERING AND INSTALLING WET CONNECTION SLEEVE ON 12-INCH WATER MAIN PIPE WITH VARIOUS OUTLETS  65.11BR FURNISHING, DELIVERING AND INSTALLING BANDS, RODS, WASHEDE ETC. COMP. ETE EDD BESTEAMING, DINTES  | 64.13WC12  FURNISHING, DELIVERING AND INSTALLING WET CONNECTION SLEEVE ON 12-INCH WATER MAIN PIPE WITH VARIOUS OUTLETS  65.11BR FURNISHING, DELIVERING AND INSTALLING BANDS, RODS, WASHER STO, COMP. FTE EDB BESTEAMING, CONT.  
  | 64.13WC12 FURNISHING, DELIVERING AND INSTALLING WET CONNECTION SLEEVE ON 12-INCH WATER MAIN PIPE WITH VARIOUS OUTLETS 65.11BR FURNISHING, DELIVERING AND INSTALLING BANDS, RODS, WASHEDE ETC. COMPLETE EDD BESTDAMING DINTS.   | 64.13WC12 FURNISHING, DELIVERING AND INSTALLING WET CONNECTION SLEEVE ON 12-INCH WATER MAIN PIPE WITH VARIOUS OUTLETS 65.11BR FURNISHING, DELIVERING AND INSTALLING BANDS, RODS, WASHEDE, ETC. COMP. ETC. ECO. BESTDAINING, DINTES.  | 64.13WC12 FURNISHING, DELIVERING AND INSTALLING WET CONNECTION SLEEVE ON 12-INCH WATER MAIN PIPE WITH VARIOUS OUTLETS 65.11BR FURNISHING, DELIVERING AND INSTALLING BANDS, RODS, WASHER BY COMPLETE EDD BESTDANING, DINTES   | 64.13WC12 FURNISHING, DELIVERING AND INSTALLING WET CONNECTION SLEEVE ON 12-INCH WATER MAIN PIPE WITH VARIOUS OUTLETS 65.11BR FURNISHING, DELIVERING AND INSTALLING BANDS, RODS, WASHER BY THE COURT OF BETTER BANDS, COURT OF THE | 64.13WC12 FURNISHING, DELIVERING AND INSTALLING WET CONNECTION SLEEVE ON 12-INCH WATER MAIN PIPE WITH VARIOUS OUTLETS 65.11BR FURNISHING, DELIVERING AND INSTALLING BANDS, RODS, WASHEDE ETC. COMP. ETC. ECO. BESTDANING, DINTES.  | 64.13WC12  64.13WC12  FURNISHING, DELIVERING AND INSTALLING WET CONNECTION SLEEVE ON 12-INCH WATER MAIN PIPE WITH VARIOUS OUTLETS  65.11BR  FURNISHING, DELIVERING AND INSTALLING BANDS, RODS, WASHEDE ETC, COMP. ETC. ED. BESTEAMING, DINTES.  
  | GREATER THAN 3-INCH DIAMETER)  64.13WC12  FURNISHING, DELIVERING AND INSTALLING WET CONNECTION SLEEVE ON 12-INCH WATER MAIN PIPE WITH VARIOUS OUTLETS  65.11BR  FURNISHING, DELIVERING AND INSTALLING BANDS, RODS, WASHER BY COMPUTED FOR COMPUTED CONTROLLY.  
   | 64.13WC12  64.13WC12  FURNISHING, DELIVERING AND INSTALLING WET CONNECTION SLEEVE ON 12-INCH WATER MAIN PIPE WITH VARIOUS OUTLETS  65.11BR  FURNISHING, DELIVERING AND INSTALLING BANDS, RODS, WASHEDS, ETC. COMBINE ED BESTDANING, DINTES.  | GREATER THAN 3-INCH DIAMETER)  GREATER THAN 3-INCH DIAMETER)  64.13WC12  FURNISHING, DELIVERING AND INSTALLING WET CONNECTION SLEEVE ON 12-INCH WATER MAIN PIPE WITH VARIOUS OUTLETS  65.11BR  FURNISHING, DELIVERING AND INSTALLING BANDS, RODS, WASHEDS, ETC. COMP. ETC. ECO. BESTEAMING, DIAMES.  
   | EXTENDING HOUSE SERVICE WATER CONNECTIONS (EQUAL TO OR GREATER THAN 3-INCH DIAMETER)  64.13WC12  FURNISHING, DELIVERING AND INSTALLING WET CONNECTION SLEEVE ON 12-INCH WATER MAIN PIPE WITH VARIOUS OUTLETS  65.11BR  FURNISHING, DELIVERING AND INSTALLING BANDS, RODS, WASHEDS, ETC. COMP. ETC. EDD BESTEAMING, DIAMES.   | 64.13WC12  EXTENDING HOUSE SERVICE WATER CONNECTIONS (EQUAL TO OR GREATER THAN 3-INCH DIAMETER)  64.13WC12  FURNISHING, DELIVERING AND INSTALLING WET CONNECTION SLEEVE ON 12-INCH WATER MAIN PIPE WITH VARIOUS OUTLETS  65.11BR  FURNISHING, DELIVERING AND INSTALLING BANDS, RODS, WASHERS ETC. COMPLETE EXPRESSIONAL CONTRESS.  
  | 64.12ESEG EXTENDING HOUSE SERVICE WATER CONNECTIONS (EQUAL TO OR GREATER THAN 3-INCH DIAMETER)  64.13WC12 FURNISHING, DELIVERING AND INSTALLING WET CONNECTION SLEEVE ON 12-INCH WATER MAIN PIPE WITH VARIOUS OUTLETS  65.11BR FURNISHING, DELIVERING AND INSTALLING BANDS, RODS, WASHEDE ETC. COMPLETE EXPERIENCE OUTLETS   
   | 64.12ESEG  EXTENDING HOUSE SERVICE WATER CONNECTIONS (EQUAL TO OR GREATER THAN 3-INCH DIAMETER)  64.13WC12  FURNISHING, DELIVERING AND INSTALLING WET CONNECTION SLEEVE ON 12-INCH WATER MAIN PIPE WITH VARIOUS OUTLETS  65.11BR  FURNISHING, DELIVERING AND INSTALLING BANDS, RODS, WASHEDS, ETC. COMP. ETC. ECO. BESTEAMING, DIAMES.   | 64.12ESEG  EXTENDING HOUSE SERVICE WATER CONNECTIONS (EQUAL TO OR GREATER THAN 3-INCH DIAMETER)  64.13WC12  FURNISHING, DELIVERING AND INSTALLING WET CONNECTION SLEEVE ON 12-INCH WATER MAIN PIPE WITH VARIOUS OUTLETS  65.11BR  FURNISHING, DELIVERING AND INSTALLING BANDS, RODS, WASHER BY COMPUTE EDD BESTEAMING, DIAMES.   | 64.12ESEG  EXTENDING HOUSE SERVICE WATER CONNECTIONS (EQUAL TO OR GREATER THAN 3-INCH DIAMETER)  64.13WC12  FURNISHING, DELIVERING AND INSTALLING WET CONNECTION SLEEVE ON 12-INCH WATER MAIN PIPE WITH VARIOUS OUTLETS  65.11BR  FURNISHING, DELIVERING AND INSTALLING BANDS, RODS, WASHEDS, ETC. COMP. ETC. EDD BESTEAMING, DIAMES.  | 64.12ESEG  EXTENDING HOUSE SERVICE WATER CONNECTIONS (EQUAL TO OR GREATER THAN 3-INCH DIAMETER)  64.13WC12  FURNISHING, DELIVERING AND INSTALLING WET CONNECTION SLEEVE ON 12-INCH WATER MAIN PIPE WITH VARIOUS OUTLETS  65.11BR  FURNISHING, DELIVERING AND INSTALLING BANDS, RODS, WASHEDS, ETC. COMP. ETC. ECO. BESTEAMING, DIAMES.   | 64.12ESEG  EXTENDING HOUSE SERVICE WATER CONNECTIONS (EQUAL TO OR GREATER THAN 3-INCH DIAMETER)  64.13WC12  FURNISHING, DELIVERING AND INSTALLING WET CONNECTION SLEEVE ON 12-INCH WATER MAIN PIPE WITH VARIOUS OUTLETS  65.11BR  FURNISHING, DELIVERING AND INSTALLING BANDS, RODS, WASHED FT, COMPINE FT, COMPIN | 64.12ESEG EXTENDING HOUSE SERVICE WATER CONNECTIONS (EQUAL TO OR GREATER THAN 3-INCH DIAMETER)  64.13WC12 EVENISHING, DELIVERING AND INSTALLING WET CONNECTION SLEEVE ON 12-INCH WATER MAIN PIPE WITH VARIOUS OUTLETS  65.11BR FURNISHING, DELIVERING AND INSTALLING BANDS, RODS, WASHERS ETC. COMPILETE EXPRESSIONAL CONNECTIONS.   
   | 64.12ESEG  EXTENDING HOUSE SERVICE WATER CONNECTIONS (EQUAL TO OR GREATER THAN 3-INCH DIAMETER)  64.12ESEG  EXTENDING HOUSE SERVICE WATER CONNECTIONS (EQUAL TO OR GREATER THAN 3-INCH DIAMETER)  64.13WC12  FURNISHING, DELIVERING AND INSTALLING WET CONNECTION SLEEVE ON 12-INCH WATER MAIN PIPE WITH VARIOUS OUTLETS  65.11BR  FURNISHING, DELIVERING AND INSTALLING BANDS, RODS, WASHEDE ETC. COMP. ETC. E.O. BESTEAMING, DIAMES.   | CUTTING AND OFFSETTING HOUSE SERVICE WATER CONNECTIONS (EQUAL TO OR GREATER THAN 3-INCH DIAMETER)  64.12ESEG  EXTENDING HOUSE SERVICE WATER CONNECTIONS (EQUAL TO OR GREATER THAN 3-INCH DIAMETER)  64.13WC12  FURNISHING, DELIVERING AND INSTALLING WET CONNECTION SLEEVE ON 12-INCH WATER MAIN PIPE WITH VARIOUS OUTLETS  65.11BR  FURNISHING, DELIVERING AND INSTALLING BANDS, RODS, WASHERS ETC. COMP. ETC. E.O. BESTEAMING, DIAMES.   | CUTTING AND OFFSETTING HOUSE SERVICE WATER CONNECTIONS (EQUAL TO OR GREATER THAN 3-INCH DIAMETER)  64.12ESEG  EXTENDING HOUSE SERVICE WATER CONNECTIONS (EQUAL TO OR GREATER THAN 3-INCH DIAMETER)  64.13WC12  FURNISHING, DELIVERING AND INSTALLING WET CONNECTION  SLEEVE ON 12-INCH WATER MAIN PIPE WITH VARIOUS OUTLETS  65.11BR  FURNISHING, DELIVERING AND INSTALLING BANDS, RODS, WASHERS ETC. COMP. ETC. E.O.B. DESTEAMING, DIAMES.  | CUTTING AND OFFSETTING HOUSE SERVICE WATER CONNECTIONS  (EQUAL TO OR GREATER THAN 3-INCH DIAMETER)  64.12ESEG  EXTENDING HOUSE SERVICE WATER CONNECTIONS (EQUAL TO OR GREATER THAN 3-INCH DIAMETER)  64.13WC12  64.13WC12  FURNISHING, DELIVERING AND INSTALLING WET CONNECTION SLEEVE ON 12-INCH WATER MAIN PIPE WITH VARIOUS OUTLETS  65.11BR  FURNISHING, DELIVERING AND INSTALLING BANDS, RODS, WASSHEDS, ETC. COMP. ETC. E.O. BESTEAMING, DIAMES.   | CUTTING AND OFFSETTING HOUSE SERVICE WATER CONNECTIONS (EQUAL TO OR GREATER THAN 3-INCH DIAMETER)  64.12ESEG  EXTENDING HOUSE SERVICE WATER CONNECTIONS (EQUAL TO OR GREATER THAN 3-INCH DIAMETER)  64.13WC12  64.13WC12  FURNISHING, DELIVERING AND INSTALLING WET CONNECTION SLEEVE ON 12-INCH WATER MAIN PIPE WITH VARIOUS OUTLETS  65.11BR  65.11BR  65.11BR  FURNISHING, DELIVERING AND INSTALLING BANDS, RODS, WASSHEDS, ETC. COMP. ETC. E.O. BESTEAMING, DINTEG.   
  | 63.11VC         15.00         TONS           FURNISHING AND DELIVERING VARIOUS CASTINGS         5.00         EACH           64.11EL         5.00         EACH           WITHDRAWING AND REPLACING HOUSE SERVICES USING 1-1/2         25.00         L.F.           64.12COEG         25.00         L.F.           64.12CSEG         10.00         L.F.           64.12ESEG         10.00         L.F.           64.12ESEG         3.00         EACH           64.12ESEG         3.00         EACH           64.12ESEG         3.00         EACH           64.13WC12         3.00         EACH           64.13WC12         3.00         EACH           64.13WC12         3.00         EACH           65.11BR         1,000.00         L.F.           65.11BR         1,000.00         L.BS.  | 64.12ESEG EXTENDIAL HANS-INCHERING AND INSTALLING BANDS, NO. 15.00 TONS FURNISHING, DELIVERING AND INSTALLING BANDS, NO. 15.00 EACH  WITHDRAWING AND DELIVERING VARIOUS CASTINGS  64.12ESEG EXTENDIAL HOUSE SERVICES USING 1-1/2.  64.12ESEG EXTENDIAL HOUSE SERVICE WATER CONNECTIONS  64.12ESEG EXTENDIAL HOUSE SERVICE WATER CONNECTIONS  64.13WC12  FURNISHING, DELIVERING AND INSTALLING BANDS, RODS, WASSERS FOR CONNECTIONS  65.11BR  65.11BR   | ### NUMBER and DESCRIPTION   15.00   TONS    #### NUMBER and DESCRIPTION   15.00   TONS    ###################################   |
| 65.21PS 825.00   | FURNISHING, DELIVERING AND INSTALLING BANDS, RODS,   | 65.11BR 1,000.00 FURNISHING, DELIVERING AND INSTALLING BANDS, RODS,  | FURNISHING, DELIVERING AND INSTALLING WET CONNECTION SLEEVE ON 12-INCH WATER MAIN PIPE WITH VARIOUS OUTLETS 65.11BR FURNISHING, DELIVERING AND INSTALLING BANDS, RODS,   | FURNISHING, DELIVERING AND INSTALLING WET CONNECTION SLEEVE ON 12-INCH WATER MAIN PIPE WITH VARIOUS OUTLETS  65.11BR FURNISHING, DELIVERING AND INSTALLING BANDS, RODS,  
   | 64.13WC12 SLEEVE ON 12-INCH WATER MAIN PIPE WITH VARIOUS OUTLETS 65.11BR FURNISHING, DELIVERING AND INSTALLING BANDS, RODS, 1,000.00   | 64.13WC12 FURNISHING, DELIVERING AND INSTALLING WET CONNECTION SLEEVE ON 12-INCH WATER MAIN PIPE WITH VARIOUS OUTLETS 65.11BR FURNISHING, DELIVERING AND INSTALLING BANDS, RODS,   | 64.13WC12 FURNISHING, DELIVERING AND INSTALLING WET CONNECTION SLEEVE ON 12-INCH WATER MAIN PIPE WITH VARIOUS OUTLETS 65.11BR FURNISHING, DELIVERING AND INSTALLING BANDS, RODS,   | 64.13WC12 FURNISHING, DELIVERING AND INSTALLING WET CONNECTION SLEEVE ON 12-INCH WATER MAIN PIPE WITH VARIOUS OUTLETS 65.11BR FURNISHING, DELIVERING AND INSTALLING BANDS, RODS,   | 64.13WC12  FURNISHING, DELIVERING AND INSTALLING WET CONNECTION SLEEVE ON 12-INCH WATER MAIN PIPE WITH VARIOUS OUTLETS 65.11BR FURNISHING, DELIVERING AND INSTALLING BANDS, RODS,   
  | 64.13WC12 FURNISHING, DELIVERING AND INSTALLING WET CONNECTION SLEEVE ON 12-INCH WATER MAIN PIPE WITH VARIOUS OUTLETS 65.11BR FURNISHING, DELIVERING AND INSTALLING BANDS, RODS,   | GA.13WC12 SLEEVE ON 12-INCH DIAMETER)  64.13WC12 FURNISHING, DELIVERING AND INSTALLING WET CONNECTION SLEEVE ON 12-INCH WATER MAIN PIPE WITH VARIOUS OUTLETS  65.11BR FURNISHING, DELIVERING AND INSTALLING BANDS, RODS,   | GREATER THAN 3-INCH DIAMETER)  64.13WC12 FURNISHING, DELIVERING AND INSTALLING WET CONNECTION SLEEVE ON 12-INCH WATER MAIN PIPE WITH VARIOUS OUTLETS  65.11BR FURNISHING, DELIVERING AND INSTALLING BANDS, RODS,   
   | EXTENDING HOUSE SERVICE WATER CONNECTIONS (EQUAL TO OR GREATER THAN 3-INCH DIAMETER)  64.13WC12  FURNISHING, DELIVERING AND INSTALLING WET
CONNECTION  SLEEVE ON 12-INCH WATER MAIN PIPE WITH VARIOUS OUTLETS  65.11BR  FURNISHING, DELIVERING AND INSTALLING BANDS, RODS,   | EXTENDING HOUSE SERVICE WATER CONNECTIONS (EQUAL TO OR GREATER THAN 3-INCH DIAMETER)  64.13WC12  FURNISHING, DELIVERING AND INSTALLING WET CONNECTION SLEEVE ON 12-INCH WATER MAIN PIPE WITH VARIOUS OUTLETS  65.11BR  FURNISHING, DELIVERING AND INSTALLING BANDS, RODS,  | EXTENDING HOUSE SERVICE WATER CONNECTIONS (EQUAL TO OR GREATER THAN 3-INCH DIAMETER)  64.13WC12  FURNISHING, DELIVERING AND INSTALLING WET CONNECTION SLEEVE ON 12-INCH WATER MAIN PIPE WITH VARIOUS OUTLETS  65.11BR  FURNISHING, DELIVERING AND INSTALLING BANDS, RODS,  1,000.00  | 64.12ESEG EXTENDING HOUSE SERVICE WATER CONNECTIONS (EQUAL TO OR GREATER THAN 3-INCH DIAMETER)  64.13WC12 FURNISHING, DELIVERING AND INSTALLING WET CONNECTION SLEEVE ON 12-INCH WATER MAIN PIPE WITH VARIOUS OUTLETS  65.11BR FURNISHING, DELIVERING AND INSTALLING BANDS, RODS,  
  | 64.12ESEG EXTENDING HOUSE SERVICE WATER CONNECTIONS (EQUAL TO OR GREATER THAN 3-INCH DIAMETER)  64.13WC12 FURNISHING, DELIVERING AND INSTALLING WET CONNECTION SLEEVE ON 12-INCH WATER MAIN PIPE WITH VARIOUS OUTLETS  65.11BR FURNISHING, DELIVERING AND INSTALLING BANDS, RODS,  
   | 64.12ESEG  EXTENDING HOUSE SERVICE WATER CONNECTIONS (EQUAL TO OR GREATER THAN 3-INCH DIAMETER)  64.13WC12  FURNISHING, DELIVERING AND INSTALLING WET CONNECTION SLEEVE ON 12-INCH WATER MAIN PIPE WITH VARIOUS OUTLETS  65.11BR  FURNISHING, DELIVERING AND INSTALLING BANDS, RODS,  1,000.00   | 64.12ESEG EXTENDING HOUSE SERVICE WATER CONNECTIONS (EQUAL TO OR GREATER THAN 3-INCH DIAMETER)  64.13WC12 FURNISHING, DELIVERING AND INSTALLING WET CONNECTION SLEEVE ON 12-INCH WATER MAIN PIPE WITH VARIOUS OUTLETS  65.11BR FURNISHING, DELIVERING AND INSTALLING BANDS, RODS,  | 64.12ESEG EXTENDING HOUSE SERVICE WATER CONNECTIONS (EQUAL TO OR GREATER THAN 3-INCH DIAMETER) 64.13WC12 FURNISHING, DELIVERING AND INSTALLING WET CONNECTION SLEEVE ON 12-INCH WATER MAIN PIPE WITH VARIOUS OUTLETS 65.11BR FURNISHING, DELIVERING AND INSTALLING BANDS, RODS,   
  | 64.12ESEG EXTENDING HOUSE SERVICE WATER CONNECTIONS (EQUAL TO OR GREATER THAN 3-INCH DIAMETER) 64.13WC12 FURNISHING, DELIVERING AND INSTALLING WET CONNECTION SLEEVE ON 12-INCH WATER MAIN PIPE WITH VARIOUS OUTLETS 65.11BR FURNISHING, DELIVERING AND INSTALLING BANDS, RODS,  | 64.12ESEG EXTENDING HOUSE SERVICE WATER CONNECTIONS (EQUAL TO OR GREATER THAN 3-INCH DIAMETER) 64.13WC12 64.13WC12 FURNISHING, DELIVERING AND INSTALLING WET CONNECTION SLEEVE ON 12-INCH WATER MAIN PIPE WITH VARIOUS OUTLETS 65.11BR FURNISHING, DELIVERING AND INSTALLING BANDS, RODS, 1,000.00   | (EQUAL TO OR GREATER THAN 3-INCH DIAMETER)  64.12ESEG  EXTENDING HOUSE SERVICE WATER CONNECTIONS (EQUAL TO OR GREATER THAN 3-INCH DIAMETER)  64.13WC12  FURNISHING, DELIVERING AND INSTALLING WET CONNECTION  SLEEVE ON 12-INCH WATER MAIN PIPE WITH VARIOUS OUTLETS  65.11BR  FURNISHING, DELIVERING AND INSTALLING BANDS, RODS,  1,000.00  | 64.12ESEG EXTENDING HOUSE SERVICE WATER CONNECTIONS GREATER THAN 3-INCH DIAMETER)  64.12ESEG EXTENDING HOUSE SERVICE WATER CONNECTIONS (EQUAL TO OR GREATER THAN 3-INCH DIAMETER)  64.13WC12 FURNISHING, DELIVERING AND INSTALLING WET CONNECTION SLEEVE ON 12-INCH WATER MAIN PIPE WITH VARIOUS OUTLETS  65.11BR FURNISHING, DELIVERING AND INSTALLING BANDS, RODS,   | CUTTING AND OFFSETTING HOUSE SERVICE WATER CONNECTIONS (EQUAL TO OR GREATER THAN 3-INCH DIAMETER)  64.12ESEG  EXTENDING HOUSE SERVICE WATER CONNECTIONS (EQUAL TO OR GREATER THAN 3-INCH DIAMETER)  64.13WC12  FURNISHING, DELIVERING AND INSTALLING WET CONNECTION SLEEVE ON 12-INCH WATER MAIN PIPE WITH VARIOUS OUTLETS  65.11BR  FURNISHING, DELIVERING AND INSTALLING BANDS, RODS,  1,000.00  
   | CUTTING AND OFFSETTING HOUSE SERVICE WATER CONNECTIONS  (EQUAL TO OR GREATER THAN 3-INCH DIAMETER)  (A4.12ESEG  EXTENDING HOUSE SERVICE WATER CONNECTIONS (EQUAL TO OR GREATER THAN 3-INCH DIAMETER)  (A4.13WC12  EVENISHING, DELIVERING AND INSTALLING WET CONNECTION SLEEVE ON 12-INCH WATER MAIN PIPE WITH VARIOUS OUTLETS  (A5.11BR  EURNISHING, DELIVERING AND INSTALLING BANDS, RODS,  | CUTTING AND OFFSETTING HOUSE SERVICE WATER CONNECTIONS  (EQUAL TO OR GREATER THAN 3-INCH DIAMETER)  64.12ESEG  EXTENDING HOUSE SERVICE WATER CONNECTIONS (EQUAL TO OR GREATER THAN 3-INCH DIAMETER)  64.13WC12  FURNISHING, DELIVERING AND INSTALLING WET CONNECTION  SLEEVE ON 12-INCH WATER MAIN PIPE WITH VARIOUS OUTLETS  65.11BR  65.11BR  FURNISHING, DELIVERING AND INSTALLING BANDS, RODS,   | CUTTING AND OFFSETTING HOUSE SERVICE WATER CONNECTIONS (EQUAL TO OR GREATER THAN 3-INCH DIAMETER)  64.12ESEG  EXTENDING HOUSE SERVICE WATER CONNECTIONS (EQUAL TO OR GREATER THAN 3-INCH DIAMETER)  64.13WC12  64.13WC12  FURNISHING, DELIVERING AND INSTALLING WET CONNECTION SLEEVE ON 12-INCH WATER MAIN PIPE WITH VARIOUS OUTLETS  65.11BR  65.11BR  1,000.00  | 63.11VC         15.00         TONS           FURNISHING AND DELIVERING VARIOUS CASTINGS         5.00         EACH           64.11EL         5.00         EACH           WITH DRAWING AND REPLACINA HOUSE SERVICES USING 1-1/2-         25.00         L.F.           64.12COEG         25.00         L.F.           CUTING AND OFFSETTING HOUSE SERVICE WATER CONNECTIONS (EQUAL TO OR GREATER THAN 3-INCH DIAMETER)         10.00         L.F.           BAT 12ESEG         5.00         L.F.         CACH           EACH SEAVICE WATER CONNECTIONS (EQUAL TO OR GREATER THAN 3-INCH DIAMETER)         3.00         EACH           EACH STALLING WET CONNECTION         3.00         EACH         CACH           FURNISHING, DELIVERING AND INSTALLING WET CONNECTION         3.00         EACH         CACH           FURNISHING, DELIVERING AND INSTALLING BANDS, RODS,         1,000.00         LBS.         FACH   | ### 17000 ### 17000 ### 17000 ### 17000 ### 17000 ### 17000 ### 17000 ### 17000 ### 17000 ### 17000 ### 17000 ### 17000 ### 17000 ### 170000 ### 170000 ### 170000 ### 170000 ### 170000 ### 170000 ### 170000 ### 170000 ### 170000 ### 170000 ### 170000 ### 1700000 ### 1700000 ### 1700000 ### 170000 ### 170000 ### 170000 ### 170000 ### 170000 ### 170000 ### 170000 ### 170000 ### 170000 ### 170000 ### 170000 ### 170000 ### 170000 ### 170000 ### 170000 ### 170000 ###
170000 ### 170000 ### 170000 ### 170000 ### 170000 ### 170000 ### 170000 ### 170000 ### 170000 ### 170000 ### 170000 ### 170000 ### 1700000 ### 170000 #### 170000 ### 170000 ### 170000 ### 170000 #### 170000 ### 170000 ### 170000 #### 170000 ####  #### ###  #### ### #### #  | ### ITEM NUMBER and DESCRIPTION   OF QUANTITY   OF QUANTITY    #### CB3.11VC    FURNISHING AND DELIVERING VARIOUS CASTINGS   |
| WASHERS, ETC., COMPLETE, FOR RESTRAINING JOINTS  65.21PS 825.00  | EURNISHING DEI MERING AND INSTALL ING BANDS RODS   | 65.11BR 1,000.00 1,000.00 EURNISHING DEI MERING AND INSTALLING BANDS RODS  | FURNISHING, DELIVERING AND INSTALLING WET CONNECTION SLEEVE ON 12-INCH WATER MAIN PIPE WITH VARIOUS OUTLETS 65.11BR FURNISHING DEI IVERING AND INSTALL ING RANDS RODS  | FURNISHING, DELIVERING AND INSTALLING WET CONNECTION SLEEVE ON 12-INCH WATER MAIN PIPE WITH VARIOUS OUTLETS 65.11BR EJRNISHING DEI IVERING AND INSTALL ING RANDS RODS  
   | 65.11BR 65.11BR 65.11BR 64.13WC12 3.00 3.00 5.00 5.00 5.00 5.00 64.13WC12 5.00 5.00 65.11BR 65.11BR  | 64.13WC12  FURNISHING, DELIVERING AND INSTALLING WET CONNECTION SLEEVE ON 12-INCH WATER MAIN PIPE WITH VARIOUS OUTLETS  65.11BR  FURNISHING DELIVERING AND INSTALL INGRANDS RODS   | 64.13WC12 FURNISHING, DELIVERING AND INSTALLING WET CONNECTION SLEEVE ON 12-INCH WATER MAIN PIPE WITH VARIOUS OUTLETS 65.11BR EURNISHING DEI IVERING AND INSTALL ING RANDS RODS  | 64.13WC12 FURNISHING, DELIVERING AND INSTALLING WET CONNECTION SLEEVE ON 12-INCH WATER MAIN PIPE WITH VARIOUS OUTLETS 65.11BR EJRNISHING DEI IVERING AND INSTALL ING RANDS RODS  | 64.13WC12 FURNISHING, DELIVERING AND INSTALLING WET CONNECTION SLEEVE ON 12-INCH WATER MAIN PIPE WITH VARIOUS OUTLETS 65.11BR EURNISHING DELIVERING AND INSTALLING RANDS RODS   
  | 64.13WC12 FURNISHING, DELIVERING AND INSTALLING WET CONNECTION SLEEVE ON 12-INCH WATER MAIN PIPE WITH VARIOUS OUTLETS 65.11BR FURNISHING DEI IVERING AND INSTALL ING RANDS RODS  | GREATER THAN 3-INCH DIAMETER)  64.13WC12 FURNISHING, DELIVERING AND INSTALLING WET CONNECTION SLEEVE ON 12-INCH WATER MAIN PIPE WITH VARIOUS OUTLETS  65.11BR EJRNISHING, DELIVERING AND INSTALL INGRANDS, RODS  FURNISHING, DELIVERING AND INSTALL INGRANDS, RODS   | GREATER THAN 3-INCH DIAMETER)  64.13WC12  FURNISHING, DELIVERING AND INSTALLING WET CONNECTION SLEEVE ON 12-INCH WATER MAIN PIPE WITH VARIOUS OUTLETS  65.11BR  FURNISHING DELIVERING AND INSTALLING RANDS RODS  
   | EXTENDING HOUSE SERVICE WATER CONNECTIONS (EQUAL TO OR GREATER THAN 3-INCH DIAMETER)  64.13WC12  FURNISHING, DELIVERING AND INSTALLING WET
CONNECTION SLEEVE ON 12-INCH WATER MAIN PIPE WITH VARIOUS OUTLETS  65.11BR  65.11BR  61.000.00  | EXTENDING HOUSE SERVICE WATER CONNECTIONS (EQUAL TO OR GREATER THAN 3-INCH DIAMETER)  64.13WC12  FURNISHING, DELIVERING AND INSTALLING WET CONNECTION SLEEVE ON 12-INCH WATER MAIN PIPE WITH VARIOUS OUTLETS  65.11BR  FURNISHING DELIVERING AND INSTALL INGRANDS RODS  FURNISHING DELIVERING AND INSTALL INGRANDS RODS  | EXTENDING HOUSE SERVICE WATER CONNECTIONS (EQUAL TO OR GREATER THAN 3-INCH DIAMETER)  64.13WC12  FURNISHING, DELIVERING AND INSTALLING WET CONNECTION SLEEVE ON 12-INCH WATER MAIN PIPE WITH VARIOUS OUTLETS  65.11BR  FURNISHING, DELIVERING AND INSTALL INGRANDS RODS  FURNISHING, DELIVERING AND INSTALL INGRANDS RODS  | 64.12ESEG EXTENDING HOUSE SERVICE WATER CONNECTIONS (EQUAL TO OR GREATER THAN 3-INCH DIAMETER)  64.13WC12 FURNISHING, DELIVERING AND INSTALLING WET CONNECTION SLEEVE ON 12-INCH WATER MAIN PIPE WITH VARIOUS OUTLETS 65.11BR 65.11BR 61.000.00  
  | 64.12ESEG EXTENDING HOUSE SERVICE WATER CONNECTIONS (EQUAL TO OR GREATER THAN 3-INCH DIAMETER)  64.13WC12 FURNISHING, DELIVERING AND INSTALLING WET CONNECTION SLEEVE ON 12-INCH WATER MAIN PIPE WITH VARIOUS OUTLETS  65.11BR  61.000.00  
   | 64.12ESEG  EXTENDING HOUSE SERVICE WATER CONNECTIONS (EQUAL TO OR GREATER THAN 3-INCH DIAMETER)  64.13WC12  FURNISHING, DELIVERING AND INSTALLING WET CONNECTION SLEEVE ON 12-INCH WATER MAIN PIPE WITH VARIOUS OUTLETS  65.11BR  64.12ESEG  64.12ESEG  1,000.00   | 64.12ESEG EXTENDING HOUSE SERVICE WATER CONNECTIONS (EQUAL TO OR GREATER THAN 3-INCH DIAMETER.)  64.13WC12 FURNISHING, DELIVERING AND INSTALLING WET CONNECTION SLEEVE ON 12-INCH WATER MAIN PIPE WITH VARIOUS OUTLETS 65.11BR 65.11BR 61.000.00   | 64.12ESEG EXTENDING HOUSE SERVICE WATER CONNECTIONS (EQUAL TO OR GREATER THAN 3-INCH DIAMETER) 64.13WC12 FURNISHING, DELIVERING AND INSTALLING WET CONNECTION SLEEVE ON 12-INCH WATER MAIN PIPE WITH VARIOUS OUTLETS 65.11BR 65.11BR 61.000.00  
  | 64.12ESEG  EXTENDING HOUSE SERVICE WATER CONNECTIONS (EQUAL TO OR GREATER THAN 3-INCH DIAMETER)  64.13WC12  FURNISHING, DELIVERING AND INSTALLING WET CONNECTION SLEEVE ON 12-INCH WATER MAIN PIPE WITH VARIOUS OUTLETS  65.11BR  FURNISHING, DELIVERING AND INSTALL INGRANDS RODS  FURNISHING, DELIVERING AND INSTALL INGRANDS RODS   | 64.12ESEG  EXTENDING HOUSE SERVICE WATER CONNECTIONS (EQUAL TO OR GREATER THAN 3-INCH DIAMETER)  64.13WC12  64.13WC12  FURNISHING, DELIVERING AND INSTALLING WET CONNECTION SLEEVE ON 12-INCH WATER MAIN PIPE WITH VARIOUS OUTLETS  65.11BR  61.1000.00  | (EQUAL TO OR GREATER THAN 3-INCH DIAMETER)  64.12ESEG  EXTENDING HOUSE SERVICE WATER CONNECTIONS (EQUAL TO OR GREATER THAN 3-INCH DIAMETER)  64.13WC12  FURNISHING, DELIVERING AND INSTALLING WET CONNECTION SLEEVE ON 12-INCH WATER MAIN PIPE WITH VARIOUS OUTLETS  65.11BR  65.11BR  61.000.00   | 64.12ESEG  EXTENDING HOUSE SERVICE WATER CONNECTIONS  GALTSESEG  EXTENDING HOUSE SERVICE WATER CONNECTIONS (EQUAL TO OR GREATER THAN 3-INCH DIAMETER)  GALT3WC12  FURNISHING, DELIVERING AND INSTALLING WET CONNECTION  SLEEVE ON 12-INCH WATER MAIN PIPE WITH VARIOUS OUTLETS  G5.11BR  G1.000.00  FURNISHING, DELIVERING AND INSTALL INGRANDS RODS  FURNISHING, DELIVERING AND INSTALL INGRANDS RODS   | CUTTING AND OFFSETTING HOUSE SERVICE WATER CONNECTIONS (EQUAL TO OR GREATER THAN 3-INCH DIAMETER)  64.12ESEG  EXTENDING HOUSE SERVICE WATER CONNECTIONS (EQUAL TO OR GREATER THAN 3-INCH DIAMETER)  64.13WC12  FURNISHING, DELIVERING AND INSTALLING WET CONNECTION SLEEVE ON 12-INCH WATER MAIN PIPE WITH VARIOUS OUTLETS  65.11BR  65.11BR  61.000.00  
   | CUTTING AND OFFSETTING HOUSE SERVICE WATER CONNECTIONS (EQUAL TO OR GREATER THAN 3-INCH DIAMETER)  64.12ESEG  EXTENDING HOUSE SERVICE WATER CONNECTIONS (EQUAL TO OR GREATER THAN 3-INCH DIAMETER)  64.13WC12  64.13WC12  FURNISHING, DELIVERING AND INSTALLING WET CONNECTION SLEEVE ON 12-INCH WATER MAIN PIPE WITH VARIOUS OUTLETS  65.11BR  65.11BR  1,000.00  | CUTTING AND OFFSETTING HOUSE SERVICE WATER CONNECTIONS  (EQUAL TO OR GREATER THAN 3-INCH DIAMETER)  64.12ESEG  EXTENDING HOUSE SERVICE WATER CONNECTIONS (EQUAL TO OR GREATER THAN 3-INCH DIAMETER)  64.13WC12  64.13WC12  FURNISHING, DELIVERING AND INSTALLING WET CONNECTION SLEEVE ON 12-INCH WATER MAIN PIPE WITH VARIOUS OUTLETS  65.11BR  65.11BR  1,000.00   | CUTTING AND OFFSETTING HOUSE SERVICE WATER CONNECTIONS (EQUAL TO OR GREATER THAN 3-INCH DIAMETER)  64.12ESEG  EXTENDING HOUSE SERVICE WATER CONNECTIONS (EQUAL TO OR GREATER THAN 3-INCH DIAMETER)  64.13WC12  64.13WC12  64.13WC12  65.11BR  65.11BR  1,000.00  | 63.11VC         15.00         TONS           FURNISHING AND DELIVERING VARIOUS CASTINGS         5.00         EACH           WITH DELAWING AND REPLACINA HOUSE SERVICES USING 1-172-INCH OR LARGER SCREW TAPS         25.00         L.F.           64.11EL         25.00         L.F.           CUTTING AND OFFSETTING HOUSE SERVICE WATER CONNECTIONS         10.00         L.F.           GOLTENDING HOUSE SERVICE WATER CONNECTIONS (EQUAL TO OR GREATER THAN 3-INCH DIAMETER))         10.00         L.F.           64.13WC12         3.00         EACH           FURNISHING, DELIVERING AND INSTALLING WET CONNECTIONS SUELICES         3.00         EACH           FURNISHING, DELIVERING AND INSTALLING WET CONNECTIONS         3.00         EACH           FURNISHING, DELIVERING AND INSTALLING WET CONNECTIONS         1,000.00         LBS.  | ### ### ##############################  
  | 63.11VC E.3.11VC E.3. |
| WASHERS, ETC., COMPLETE, FOR RESTRAINING JOINTS  65.21PS  825.00   | William Company  | 65.11BR 1,000.00   | FURNISHING, DELIVERING AND INSTALLING WET CONNECTION SLEEVE ON 12-INCH WATER MAIN PIPE WITH VARIOUS OUTLETS  65.11BR  1,000.00   | FURNISHING, DELIVERING AND INSTALLING WET CONNECTION SLEEVE ON 12-INCH WATER MAIN PIPE WITH VARIOUS OUTLETS 65.11BR 1,000.00   
   | 64.13WC12 SUBSTANCE AND INSTALLING WET CONNECTION SUBSTANCE ON 12-INCH WATER MAIN PIPE WITH VARIOUS OUTLETS 65.11BR 1,000.00   | 64.13WC12 FURNISHING, DELIVERING AND INSTALLING WET CONNECTION SLEEVE ON 12-INCH WATER MAIN PIPE WITH VARIOUS OUTLETS 65.11BR 1,000.00   | 64.13WC12 FURNISHING, DELIVERING AND INSTALLING WET CONNECTION SLEEVE ON 12-INCH WATER MAIN PIPE WITH VARIOUS OUTLETS 65.11BR 1,000.00   | 64.13WC12 FURNISHING, DELIVERING AND INSTALLING WET CONNECTION SLEEVE ON 12-INCH WATER MAIN PIPE WITH VARIOUS OUTLETS 65.11BR 1,000.00   | 64.13WC12 FURNISHING, DELIVERING AND INSTALLING WET CONNECTION SLEEVE ON 12-INCH WATER MAIN PIPE WITH VARIOUS OUTLETS 65.11BR 1,000.00  
  | 64.13WC12 FURNISHING, DELIVERING AND INSTALLING WET CONNECTION SLEEVE ON 12-INCH WATER MAIN PIPE WITH VARIOUS OUTLETS 65.11BR 1,000.00   | GREATER THAN 3-INCH DIAMETER)  64.13WC12  FURNISHING, DELIVERING AND INSTALLING WET CONNECTION SLEEVE ON 12-INCH WATER MAIN PIPE WITH VARIOUS OUTLETS  65.11BR  1,000.00   | GREATER THAN 3-INCH DIAMETER)  64.13WC12  FURNISHING, DELIVERING AND INSTALLING WET CONNECTION SLEEVE ON 12-INCH WATER MAIN PIPE WITH VARIOUS OUTLETS  65.11BR  1,000.00   
   | GREATER THAN 3-INCH DIAMETER)  64.13WC12  FURNISHING, DELIVERING AND INSTALLING WET CONNECTION SLEEVE ON 12-INCH WATER MAIN PIPE WITH VARIOUS
OUTLETS  65.11BR  1,000.00   | GREATER THAN 3-INCH DIAMETER)  64.13WC12  FURNISHING, DELIVERING AND INSTALLING WET CONNECTION SLEEVE ON 12-INCH WATER MAIN PIPE WITH VARIOUS OUTLETS  65.11BR  1,000.00   | EXTENDING HOUSE SERVICE WATER CONNECTIONS (EQUAL TO OR GREATER THAN 3-INCH DIAMETER)  64.13WC12  FURNISHING, DELIVERING AND INSTALLING WET CONNECTION SLEEVE ON 12-INCH WATER MAIN PIPE WITH VARIOUS OUTLETS  65.11BR  1,000.00  | 64.13WC12 EVENING HOUSE SERVICE WATER CONNECTIONS (EQUAL TO OR GREATER THAN 3-INCH DIAMETER)  64.13WC12 FURNISHING, DELIVERING AND INSTALLING WET CONNECTION SLEEVE ON 12-INCH WATER MAIN PIPE WITH VARIOUS OUTLETS  65.11BR  1,000.00  
   | 64.12ESEG EXTENDING HOUSE SERVICE WATER CONNECTIONS (EQUAL TO OR GREATER THAN 3-INCH DIAMETER)  64.13WC12 FURNISHING, DELIVERING AND INSTALLING WET CONNECTION SLEEVE ON 12-INCH WATER MAIN PIPE WITH VARIOUS OUTLETS  65.11BR  1,000.00  
  | 64.12ESEG  EXTENDING HOUSE SERVICE WATER CONNECTIONS (EQUAL TO OR GREATER THAN 3-INCH DIAMETER)  64.13WC12  FURNISHING, DELIVERING AND INSTALLING WET CONNECTION SLEEVE ON 12-INCH WATER MAIN PIPE WITH VARIOUS OUTLETS  65.11BR  1,000.00   | 64.12ESEG EXTENDING HOUSE SERVICE WATER CONNECTIONS (EQUAL TO OR GREATER THAN 3-INCH DIAMETER) 64.13WC12 FURNISHING, DELIVERING AND INSTALLING WET CONNECTION SLEEVE ON 12-INCH WATER MAIN PIPE WITH VARIOUS OUTLETS 65.11BR 1,000.00  | 64.12ESEG EXTENDING HOUSE SERVICE WATER CONNECTIONS (EQUAL TO OR GREATER THAN 3-INCH DIAMETER)  64.13WC12 FURNISHING, DELIVERING AND INSTALLING WET CONNECTION SLEEVE ON 12-INCH WATER MAIN PIPE WITH VARIOUS OUTLETS  65.11BR  1,000.00   
   | 64.12ESEG  EXTENDING HOUSE SERVICE WATER CONNECTIONS (EQUAL TO OR GREATER THAN 3-INCH DIAMETER)  64.13WC12  FURNISHING, DELIVERING AND INSTALLING WET CONNECTION SLEEVE ON 12-INCH WATER MAIN PIPE WITH VARIOUS OUTLETS  65.11BR  1,000.00   | 64.12ESEG EXTENDING HOUSE SERVICE WATER CONNECTIONS (EQUAL TO OR GREATER THAN 3-INCH DIAMETER) 64.13WC12 FURNISHING, DELIVERING AND INSTALLING WET CONNECTION SLEEVE ON 12-INCH WATER MAIN PIPE WITH VARIOUS OUTLETS 65.11BR 66.11BR   | 64.12ESEG EXTENDING HOUSE SERVICE WATER CONNECTIONS (EQUAL TO OR GREATER THAN 3-INCH DIAMETER) 64.13WC12 64.13WC12 FURNISHING, DELIVERING AND INSTALLING WET CONNECTION SLEEVE ON 12-INCH WATER MAIN PIPE WITH VARIOUS OUTLETS 65.11BR 1,000.00  | 64.12ESEG EXTENDING HOUSE SERVICE WATER CONNECTIONS (EQUAL TO OR GREATER THAN 3-INCH DIAMETER)  64.12ESEG EXTENDING HOUSE SERVICE WATER CONNECTIONS (EQUAL TO OR GREATER THAN 3-INCH DIAMETER)  64.13WC12 FURNISHING, DELIVERING AND INSTALLING WET CONNECTION SLEEVE ON 12-INCH WATER MAIN PIPE WITH VARIOUS OUTLETS  65.11BR  1,000.00   | CUTTING AND OFFSETTING HOUSE SERVICE WATER CONNECTIONS (EQUAL TO OR GREATER THAN 3-INCH DIAMETER)  64.12ESEG  EXTENDING HOUSE SERVICE WATER CONNECTIONS (EQUAL TO OR GREATER THAN 3-INCH DIAMETER)  64.13WC12  FURNISHING, DELIVERING AND INSTALLING WET CONNECTION SLEEVE ON 12-INCH WATER MAIN PIPE WITH VARIOUS OUTLETS  65.11BR  1,000.00   
  | CUTTING AND OFFSETTING HOUSE SERVICE WATER CONNECTIONS  (EQUAL TO OR GREATER THAN 3-INCH DIAMETER)  (A. 12ESEG  EXTENDING HOUSE SERVICE WATER CONNECTIONS (EQUAL TO OR GREATER THAN 3-INCH DIAMETER)  (A. 13WC12  EVENISHING, DELIVERING AND INSTALLING WET CONNECTION SLEEVE ON 12-INCH WATER MAIN PIPE WITH VARIOUS OUTLETS  (A. 11BR)  (A. 11BR)  (A. 1000.00   | CUTTING AND OFFSETTING HOUSE SERVICE WATER CONNECTIONS  (EQUAL TO OR GREATER THAN 3-INCH DIAMETER)  64.12ESEG  EXTENDING HOUSE SERVICE WATER CONNECTIONS (EQUAL TO OR GREATER THAN 3-INCH DIAMETER)  64.13WC12  64.13WC12  FURNISHING, DELIVERING AND INSTALLING WET CONNECTION SLEEVE ON 12-INCH WATER MAIN PIPE WITH VARIOUS OUTLETS  65.11BR  65.11BR  1,000.00   | CUTTING AND OFFSETTING HOUSE SERVICE WATER CONNECTIONS (EQUAL TO OR GREATER THAN 3-INCH DIAMETER)  64.12ESEG  EXTENDING HOUSE SERVICE WATER CONNECTIONS (EQUAL TO OR GREATER THAN 3-INCH DIAMETER)  64.13WC12  64.13WC12  FURNISHING, DELIVERING AND INSTALLING WET CONNECTION SLEEVE ON 12-INCH WATER MAIN PIPE WITH VARIOUS OUTLETS  65.11BR  65.11BR  | 63.11VC         15.00         TONS           FURNISHING AND DELIVERING VARIOUS CASTINGS         5.00         EACH           64.11EL         5.00         EACH           WITH DELAWING AND REPLACING HOUSE SERVICES USING 1-172-INCH ON SERVICE WATER CONNECTIONS         25.00         L.F.           GUTTING AND OFFSETTING HOUSE SERVICE WATER CONNECTIONS         10.00         L.F.         CUTTING AND OFFSETTING HOUSE SERVICE WATER CONNECTIONS           GOUTTING AND OFFSETTING HOUSE SERVICE WATER CONNECTIONS (EQUAL TO OR GREATER THAN 3-INCH DIAMETER)         10.00         L.F.           GA-13WC12         3.00         EACH         CACH           FURNISHING, DELIVERING AND INSTALLING WET CONNECTIONS (EQUAL TO OR SLEEVE ON 12-INCH WATER MAIN PIPE WITH VARIOUS OUTLETS         3.00         EACH           66.11BR         1,000.00         LBS.         1,000.00   | ### ### #### #### #### #### #### #### ####   
   | 64.12ESEG EXTING AND DELIVERING HOUSE SERVICES USING 1-1/2- INCHINGHING AND DELIVERING WATER CONNECTIONS  64.12ESEG EXTENDING HOUSE SERVICE WATER CONNECTIONS  64.12ESEG EXTENDING HOUSE SERVICE WATER CONNECTIONS  64.13WC12  64.13WC12  65.01  CUTTING AND OFFSETTING HOUSE SERVICE WATER CONNECTIONS  66.13WC12  FURNISHING, DELIVERING AND INSTALLING WET CONNECTIONS  66.11BR  66.11BR  66.11BR  66.11BR  66.11BR   |
| WASHERS, ETC., COMPLETE, FOR RESTRAINING JOINTS  65.21PS  825.00   | 20.000,1   | 65.11BR 1,000.00   | FURNISHING, DELIVERING AND INSTALLING WET CONNECTION SLEEVE ON 12-INCH WATER MAIN PIPE WITH VARIOUS OUTLETS 65.11BR 1,000.00   | FURNISHING, DELIVERING AND INSTALLING WET CONNECTION SLEEVE ON 12-INCH WATER MAIN PIPE WITH VARIOUS OUTLETS  65.11BR  1,000.00   
   | 64.13WC12 SLEEVE ON 12-INCH WATER MAIN PIPE WITH VARIOUS OUTLETS 65.11BR 3.00 1,000.00   | 64.13WC12 FURNISHING, DELIVERING AND INSTALLING WET CONNECTION SLEEVE ON 12-INCH WATER MAIN PIPE WITH VARIOUS OUTLETS 65.11BR 1,000.00   | 64.13WC12 FURNISHING, DELIVERING AND INSTALLING WET CONNECTION SLEEVE ON 12-INCH WATER MAIN PIPE WITH VARIOUS OUTLETS 65.11BR 1,000.00   | 64.13WC12 FURNISHING, DELIVERING AND INSTALLING WET CONNECTION SLEEVE ON 12-INCH WATER MAIN PIPE WITH VARIOUS OUTLETS 65.11BR 1,000.00   | 64.13WC12  FURNISHING, DELIVERING AND INSTALLING WET CONNECTION SLEEVE ON 12-INCH WATER MAIN PIPE WITH VARIOUS OUTLETS 65.11BR  1,000.00  
  | 64.13WC12 FURNISHING, DELIVERING AND INSTALLING WET CONNECTION SLEEVE ON 12-INCH WATER MAIN PIPE WITH VARIOUS OUTLETS 65.11BR 1,000.00   | GREATER THAN 3-INCH DIAMETER)  64.13WC12  FURNISHING, DELIVERING AND INSTALLING WET CONNECTION SLEEVE ON 12-INCH WATER MAIN PIPE WITH VARIOUS OUTLETS  65.11BR  1,000.00   | GREATER THAN 3-INCH DIAMETER)  64.13WC12 FURNISHING, DELIVERING AND INSTALLING WET CONNECTION SLEEVE ON 12-INCH WATER MAIN PIPE WITH VARIOUS OUTLETS  65.11BR  1,000.00  
   | EXTENDING HOUSE SERVICE WATER CONNECTIONS (EQUAL TO OR GREATER THAN 3-INCH DIAMETER)  64.13WC12  FURNISHING, DELIVERING AND INSTALLING WET
CONNECTION SLEEVE ON 12-INCH WATER MAIN PIPE WITH VARIOUS OUTLETS  65.11BR  1,000.00  | EXTENDING HOUSE SERVICE WATER CONNECTIONS (EQUAL TO OR GREATER THAN 3-INCH DIAMETER)  64.13WC12 FURNISHING, DELIVERING AND INSTALLING WET CONNECTION SLEEVE ON 12-INCH WATER MAIN PIPE WITH VARIOUS OUTLETS  65.11BR  1,000.00   | EXTENDING HOUSE SERVICE WATER CONNECTIONS (EQUAL TO OR GREATER THAN 3-INCH DIAMETER)  64.13WC12  FURNISHING, DELIVERING AND INSTALLING WET CONNECTION SLEEVE ON 12-INCH WATER MAIN PIPE WITH VARIOUS OUTLETS  65.11BR  1,000.00  | 64.12ESEG EXTENDING HOUSE SERVICE WATER CONNECTIONS (EQUAL TO OR GREATER THAN 3-INCH DIAMETER)  64.13WC12 FURNISHING, DELIVERING AND INSTALLING WET CONNECTION SLEEVE ON 12-INCH WATER MAIN PIPE WITH VARIOUS OUTLETS  65.11BR 10.000.00   
  | 64.12ESEG EXTENDING HOUSE SERVICE WATER CONNECTIONS (EQUAL TO OR GREATER THAN 3-INCH DIAMETER)  64.13WC12 FURNISHING, DELIVERING AND INSTALLING WET CONNECTION SLEEVE ON 12-INCH WATER MAIN PIPE WITH VARIOUS OUTLETS  65.11BR 10.000  
   | 64.12ESEG  EXTENDING HOUSE SERVICE WATER CONNECTIONS (EQUAL TO OR GREATER THAN 3-INCH DIAMETER)  64.13WC12  FURNISHING, DELIVERING AND INSTALLING WET CONNECTION SLEEVE ON 12-INCH WATER MAIN PIPE WITH VARIOUS OUTLETS  65.11BR  10.000   | 64.12ESEG EXTENDING HOUSE SERVICE WATER CONNECTIONS (EQUAL TO OR GREATER THAN 3-INCH DIAMETER)  64.13WC12 FURNISHING, DELIVERING AND INSTALLING WET CONNECTION SLEEVE ON 12-INCH WATER MAIN PIPE WITH VARIOUS OUTLETS  65.11BR  1,000.00   | 64.12ESEG EXTENDING HOUSE SERVICE WATER CONNECTIONS (EQUAL TO OR GREATER THAN 3-INCH DIAMETER) 64.13WC12 FURNISHING, DELIVERING AND INSTALLING WET CONNECTION SLEEVE ON 12-INCH WATER MAIN PIPE WITH VARIOUS OUTLETS 65.11BR 10.000   
  | 64.12ESEG EXTENDING HOUSE SERVICE WATER CONNECTIONS (EQUAL TO OR GREATER THAN 3-INCH DIAMETER) 64.13WC12 FURNISHING, DELIVERING AND INSTALLING WET CONNECTION SLEEVE ON 12-INCH WATER MAIN PIPE WITH VARIOUS OUTLETS 65.11BR 10.000  | 64.12ESEG EXTENDING HOUSE SERVICE WATER CONNECTIONS (EQUAL TO OR GREATER THAN 3-INCH DIAMETER) 64.13WC12 64.13WC12 FURNISHING, DELIVERING AND INSTALLING WET CONNECTION SLEEVE ON 12-INCH WATER MAIN PIPE WITH VARIOUS OUTLETS 65.11BR 10.000  | (EQUAL TO OR GREATER THAN 3-INCH DIAMETER)  64.12ESEG  EXTENDING HOUSE SERVICE WATER CONNECTIONS (EQUAL TO OR GREATER THAN 3-INCH DIAMETER)  64.13WC12  FURNISHING, DELIVERING AND INSTALLING WET CONNECTION SLEEVE ON 12-INCH WATER MAIN PIPE WITH VARIOUS OUTLETS  65.11BR  10.000   | 64.12ESEG EXTENDING HOUSE SERVICE WATER CONNECTIONS GREATER THAN 3-INCH DIAMETER)  64.12ESEG EXTENDING HOUSE SERVICE WATER CONNECTIONS (EQUAL TO OR GREATER THAN 3-INCH DIAMETER)  64.13WC12 FURNISHING, DELIVERING AND INSTALLING WET CONNECTION SLEEVE ON 12-INCH WATER MAIN PIPE WITH VARIOUS OUTLETS  65.11BR  1,000.00  | CUTTING AND OFFSETTING HOUSE SERVICE WATER CONNECTIONS (EQUAL TO OR GREATER THAN 3-INCH DIAMETER)  64.12ESEG  EXTENDING HOUSE SERVICE WATER CONNECTIONS (EQUAL TO OR GREATER THAN 3-INCH DIAMETER)  64.13WC12  FURNISHING, DELIVERING AND INSTALLING WET CONNECTION SLEEVE ON 12-INCH WATER MAIN PIPE WITH VARIOUS OUTLETS  65.11BR  1,000.00  
   | CUTTING AND OFFSETTING HOUSE SERVICE WATER CONNECTIONS  (EQUAL TO OR GREATER THAN 3-INCH DIAMETER)  (A4.12ESEG  EXTENDING HOUSE SERVICE WATER CONNECTIONS (EQUAL TO OR GREATER THAN 3-INCH DIAMETER)  (A4.13WC12  FURNISHING, DELIVERING AND INSTALLING WET CONNECTION SLEEVE ON 12-INCH WATER MAIN PIPE WITH VARIOUS OUTLETS  (A5.11BR)   | CUTTING AND OFFSETTING HOUSE SERVICE WATER CONNECTIONS  (EQUAL TO OR GREATER THAN 3-INCH DIAMETER)  64.12ESEG  EXTENDING HOUSE SERVICE WATER CONNECTIONS (EQUAL TO OR GREATER THAN 3-INCH DIAMETER)  64.13WC12  FURNISHING, DELIVERING AND INSTALLING WET CONNECTION  SLEEVE ON 12-INCH WATER MAIN PIPE WITH VARIOUS OUTLETS  65.11BR  1,000.00  | CUTTING AND OFFSETTING HOUSE SERVICE WATER CONNECTIONS (EQUAL TO OR GREATER THAN 3-INCH DIAMETER)  64.12ESEG  EXTENDING HOUSE SERVICE WATER CONNECTIONS (EQUAL TO OR GREATER THAN 3-INCH DIAMETER)  64.13WC12  64.13WC12  FURNISHING, DELIVERING AND INSTALLING WET CONNECTION SLEEVE ON 12-INCH WATER MAIN PIPE WITH VARIOUS OUTLETS  65.11BR  1,000.00   | 63.11VC         15.00         TONS         FORMISHING AND DELIVERING VARIOUS CASTINGS         15.00         TONS           64.11EL         5.00         EACH         5.00         EACH           WITHDRAWING AND REPLACING HOUSE SERVICES USING 1-1/2-INCH ON ESETYING HOUSE SERVICE WATER CONNECTIONS         25.00         L.F.         64.12.           GUTTING AND OFFSETTING HOUSE SERVICE WATER CONNECTIONS (EQUAL TO OR GREATER THAN 3-INCH DIAMETER)         10.00         L.F.         64.12.           EXTENDING HOUSE SERVICE WATER CONNECTIONS (EQUAL TO OR GREATER THAN 3-INCH DIAMETER)         3.00         L.F.         64.13 WC12           FURNISHING, DELIVERING AND INSTALLING WET CONNECTION SLEEVE ON 12-INCH WATER MAIN PIPE WITH VARIOUS OUTLETS         3.00         EACH         65.11 BR  | 64.12ESEG         EACH         L.F.         EACH           EQ.13WC12         5.00         EACH         EACH           64.12ESEG         CUTING AND DEPARTING HOUSE SERVICES USING 1-1/R-         25.00         L.F.         EACH           64.12ESEG         CUTING AND OFFSETTING HOUSE SERVICE WATER CONNECTIONS (EQUAL TO OR GREATER THAN 3-INCH DIAMETER))         10.00         L.F.         EACH           64.12ESEG         EXTENDING HOUSE SERVICE WATER CONNECTIONS (EQUAL TO OR GREATER THAN 3-INCH DIAMETER))         10.00         L.F.         EACH           64.13WC12         SLEVE ON 12-INCH WATER MAIN PIPE WITH VARIOUS OUTLETS         3.00         EACH         EACH           65.11BR         1,000.00         LBS.         1,000.00         LBS.         1,000.00  
  | 64.12ESEG ECTENDING HOUSE SERVICE WATER CONNECTIONS EQUAL TO OR GREATER THAN 3-INCH DIAMETER) ECTENDING HOUSE SERVICE WITH VARIOUS OUTLETS  EACH WITHORAWING AND DELIVERING VARIOUS CASTINGS  EACH WITHORAWING AND DELIVERING HOUSE SERVICES USING 1-1/2- INCH OR LARGER SCREW TAPS  ECTENDING AND OFFSETTING HOUSE SERVICE WATER CONNECTIONS EQUAL TO OR GREATER THAN 3-INCH DIAMETER)  EXTENDING HOUSE SERVICE WATER CONNECTIONS (EQUAL TO OR GREATER THAN 3-INCH DIAMETER)  EXTENDING HOUSE SERVICE WATER CONNECTIONS EQUAL TO OR GREATER THAN 3-INCH DIAMETER)  EXTENDING HOUSE SERVICE WATER CONNECTIONS EQUAL TO OR GREATER THAN 3-INCH DIAMETER)  EXTENDING HOUSE SERVICE WATER CONNECTIONS EQUAL TO OR GREATER THAN 3-INCH DIAMETER)  EXTENDING HOUSE SERVICE WATER CONNECTIONS EQUAL TO OR GREATER THAN 3-INCH DIAMETER)  EXTENDING HOUSE SERVICE WATER CONNECTIONS EQUAL TO OR GREATER THAN 3-INCH DIAMETER)  EXTENDING HOUSE SERVICE WATER CONNECTIONS EACH EXAMPLE HAS SHOWN THAN 3-INCH DIAMETER)  EXTENDING HOUSE SERVICE WATER CONNECTIONS EACH EXAMPLE HAS SHOWN THAN 3-INCH DIAMETER)  EXTENDING HOUSE SERVICE WATER WAIN HOUSE WITH VARIOUS OUTLETS  EXERVE ON 12-INCH WATER WAIN HOPE WAIN VARIOUS OUTLETS  EXERCISE ON 12-INCH WATER WAIN HOPE WAIN VARIOUS OUTLETS  EXTENDING HOUSE SERVICE WATER WAIN HOPE WAIN VARIOUS OUTLETS  EXAMPLE THE PROPERTY OF THE WAIN HOPE WITH VARIOUS OUTLETS  EXAMPLE THE PROPERTY OF THE WAIN HOPE WAIN HOPE WAIN VARIOUS OUTLETS  EXAMPLE THE PROPERTY OF THE WAIN THE WAIN HOPE WAIN VARIOUS OUTLETS  EXAMPLE THE PROPERTY OF THE WAIN THE WAIN HOPE WAIN VARIOUS OUTLETS  EXAMPLE THE PROPERTY OF THE WAIN THE WAIN HOPE WAIN THE WAIN  |
| FURNISHING, DELIVERING AND INSTALLING BANDS, RODS, WASHERS, ETC., COMPLETE, FOR RESTRAINING JOINTS  65.21PS  825.00  | 100:000'1  | 65.11BR   1,000.00   | FURNISHING, DELIVERING AND INSTALLING WET CONNECTION SLEEVE ON 12-INCH WATER MAIN PIPE WITH VARIOUS OUTLETS  65.11BR 1,000.00  | FURNISHING, DELIVERING AND INSTALLING WET CONNECTION SLEEVE ON 12-INCH WATER MAIN PIPE WITH VARIOUS OUTLETS 65.11BR 1,000.00   
   | 64.13WC12  FURNISHING, DELIVERING AND INSTALLING WET CONNECTION SLEEVE ON 12-INCH WATER MAIN PIPE WITH VARIOUS OUTLETS  65.11BR  1,000.00  | 64.13WC12 FURNISHING, DELIVERING AND INSTALLING WET CONNECTION SLEEVE ON 12-INCH WATER MAIN PIPE WITH VARIOUS OUTLETS 65.11BR 1,000.00   | 64.13WC12 FURNISHING, DELIVERING AND INSTALLING WET CONNECTION SLEEVE ON 12-INCH WATER MAIN PIPE WITH VARIOUS OUTLETS 65.11BR 1,000.00   | 64.13WC12 FURNISHING, DELIVERING AND INSTALLING WET CONNECTION SLEEVE ON 12-INCH WATER MAIN PIPE WITH VARIOUS OUTLETS 65.11BR 1,000.00   | 64.13WC12 FURNISHING, DELIVERING AND INSTALLING WET CONNECTION SLEEVE ON 12-INCH WATER MAIN PIPE WITH VARIOUS OUTLETS 65.11BR 1,000.00  
  | 64.13WC12 FURNISHING, DELIVERING AND INSTALLING WET CONNECTION SLEEVE ON 12-INCH WATER MAIN PIPE WITH VARIOUS OUTLETS 65.11BR 1,000.00   | GREATER THAN 3-INCH DIAMETER)  64.13WC12 FURNISHING, DELIVERING AND INSTALLING WET CONNECTION SLEEVE ON 12-INCH WATER MAIN PIPE WITH VARIOUS OUTLETS  65.11BR 1,000.00   | GREATER THAN 3-INCH DIAMETER)  64.13WC12 FURNISHING, DELIVERING AND INSTALLING WET CONNECTION SLEEVE ON 12-INCH WATER MAIN PIPE WITH VARIOUS OUTLETS  65.11BR  1,000.00  
   | EXTENDING HOUSE SERVICE WATER CONNECTIONS (EQUAL TO OR GREATER THAN 3-INCH DIAMETER.)  64.13WC12 FURNISHING, DELIVERING AND INSTALLING WET
CONNECTION SLEEVE ON 12-INCH WATER MAIN PIPE WITH VARIOUS OUTLETS  65.11BR  1,000.00  | EXTENDING HOUSE SERVICE WATER CONNECTIONS (EQUAL TO OR GREATER THAN 3-INCH DIAMETER)  64.13WC12  FURNISHING, DELIVERING AND INSTALLING WET CONNECTION SLEEVE ON 12-INCH WATER MAIN PIPE WITH VARIOUS OUTLETS  65.11BR  1,000.00  | EXTENDING HOUSE SERVICE WATER CONNECTIONS (EQUAL TO OR GREATER THAN 3-INCH DIAMETER)  64.13WC12 FURNISHING, DELIVERING AND INSTALLING WET CONNECTION SLEEVE ON 12-INCH WATER MAIN PIPE WITH VARIOUS OUTLETS  65.11BR  1,000.00   | 64.12ESEG EXTENDING HOUSE SERVICE WATER CONNECTIONS (EQUAL TO OR GREATER THAN 3-INCH DIAMETER)  64.13WC12 FURNISHING, DELIVERING AND INSTALLING WET CONNECTION SLEEVE ON 12-INCH WATER MAIN PIPE WITH VARIOUS OUTLETS  65.11BR  1,000.00   
  | 64.12ESEG EXTENDING HOUSE SERVICE WATER CONNECTIONS (EQUAL TO OR GREATER THAN 3-INCH DIAMETER)  64.13WC12 FURNISHING, DELIVERING AND INSTALLING WET CONNECTION SLEEVE ON 12-INCH WATER MAIN PIPE WITH VARIOUS OUTLETS  65.11BR 1,000.00  
   | 64.12ESEG  EXTENDING HOUSE SERVICE WATER CONNECTIONS (EQUAL TO OR GREATER THAN 3-INCH DIAMETER)  64.13WC12  FURNISHING, DELIVERING AND INSTALLING WET CONNECTION SLEEVE ON 12-INCH WATER MAIN PIPE WITH VARIOUS OUTLETS  65.11BR  1,000.00   | 64.12ESEG EXTENDING HOUSE SERVICE WATER CONNECTIONS (EQUAL TO OR GREATER THAN 3-INCH DIAMETER.)  64.13WC12 FURNISHING, DELIVERING AND INSTALLING WET CONNECTION SLEEVE ON 12-INCH WATER MAIN PIPE WITH VARIOUS OUTLETS  65.11BR  1,000.00  | 64.12ESEG EXTENDING HOUSE SERVICE WATER CONNECTIONS (EQUAL TO OR GREATER THAN 3-INCH DIAMETER) 64.13WC12 FURNISHING, DELIVERING AND INSTALLING WET CONNECTION SLEEVE ON 12-INCH WATER MAIN PIPE WITH VARIOUS OUTLETS 65.11BR 10.000   
  | 64.12ESEG  EXTENDING HOUSE SERVICE WATER CONNECTIONS (EQUAL TO OR GREATER THAN 3-INCH DIAMETER)  64.13WC12  64.13WC12  FURNISHING, DELIVERING AND INSTALLING WET CONNECTION SLEEVE ON 12-INCH WATER MAIN PIPE WITH VARIOUS OUTLETS  65.11BR  1,000.00  | 64.12ESEG EXTENDING HOUSE SERVICE WATER CONNECTIONS (EQUAL TO OR GREATER THAN 3-INCH DIAMETER) 64.13WC12 FURNISHING, DELIVERING AND INSTALLING WET CONNECTION SLEEVE ON 12-INCH WATER MAIN PIPE WITH VARIOUS OUTLETS 1,000.00  | 64.12ESEG EXTENDING HOUSE SERVICE WATER CONNECTIONS (EQUAL TO OR GREATER THAN 3-INCH DIAMETER) GREATER THAN 3-INCH DIAMETER) 64.13WC12 FURNISHING, DELIVERING AND INSTALLING WET CONNECTION SLEEVE ON 12-INCH WATER MAIN PIPE WITH VARIOUS OUTLETS 65.11BR 1,000.00  | 64.12ESEG  EXTENDING HOUSE SERVICE WATER CONNECTIONS  GAEATER THAN 3-INCH DIAMETER)  64.13WC12  GA.13WC12  FURNISHING, DELIVERING AND INSTALLING WET CONNECTION  SLEEVE ON 12-INCH WATER MAIN PIPE WITH VARIOUS OUTLETS  1,000.00  1,000.00  | CUTTING AND OFFSETTING HOUSE SERVICE WATER CONNECTIONS (EQUAL TO OR GREATER THAN 3-INCH DIAMETER)  64.12ESEG  EXTENDING HOUSE SERVICE WATER CONNECTIONS (EQUAL TO OR GREATER THAN 3-INCH DIAMETER)  64.13WC12  FURNISHING, DELIVERING AND INSTALLING WET CONNECTION SLEEVE ON 12-INCH WATER MAIN PIPE WITH VARIOUS OUTLETS  65.11BR  1,000.00  
   | CUTTING AND OFFSETTING HOUSE SERVICE WATER CONNECTIONS  (EQUAL TO OR GREATER THAN 3-INCH DIAMETER)  (A4.12ESEG  EXTENDING HOUSE SERVICE WATER CONNECTIONS (EQUAL TO OR GREATER THAN 3-INCH DIAMETER)  (A4.13WC12  EVALUABLY OF THAN 3-INCH WATER MAIN PIPE WITH VARIOUS OUTLETS  (A5.13WC12  FURNISHING, DELIVERING AND INSTALLING WET CONNECTION SLEEVE ON 12-INCH WATER MAIN PIPE WITH VARIOUS OUTLETS  (A5.11BR)  | CUTTING AND OFFSETTING HOUSE SERVICE WATER CONNECTIONS  (EQUAL TO OR GREATER THAN 3-INCH DIAMETER)  64.12ESEG  EXTENDING HOUSE SERVICE WATER CONNECTIONS (EQUAL TO OR GREATER THAN 3-INCH DIAMETER)  64.13WC12  64.13WC12  FURNISHING, DELIVERING AND INSTALLING WET CONNECTION SLEEVE ON 12-INCH WATER MAIN PIPE WITH VARIOUS OUTLETS  65.11BR  1,000.00  | CUTTING AND OFFSETTING HOUSE SERVICE WATER CONNECTIONS (EQUAL TO OR GREATER THAN 3-INCH DIAMETER)  64.12ESEG  EXTENDING HOUSE SERVICE WATER CONNECTIONS (EQUAL TO OR GREATER THAN 3-INCH DIAMETER)  64.13WC12  64.13WC12  FURNISHING, DELIVERING AND INSTALLING WET CONNECTION SLEEVE ON 12-INCH WATER MAIN PIPE WITH VARIOUS OUTLETS  65.11BR  1,000.00   | 63.11VC         15.00         TONS           FURNISHING AND DELIVERING VARIOUS CASTINGS         5.00         EACH           64.11EL         5.00         EACH           WITHDRAWING AND REPLACING HOUSE SERVICES USING 1-1/2-         25.00         L.F.           INCH OR LARGERS SCREWITER CONNECTIONS         25.00         L.F.           CUTTING AND OFFSETTING HOUSE SERVICE WATER CONNECTIONS         10.00         L.F.           CUTTING AND OFFSETTING HOUSE SERVICE WATER CONNECTIONS (EQUAL TO OR GREATER THAN 3-INCH DIAMETER)         10.00         L.F.           64.12ESEG         EXCHADING HOUSE SERVICE WATER CONNECTIONS (EQUAL TO OR GREATER THAN 3-INCH DIAMETER)         3.00         L.F.           64.13WC12         3.00         EACH         10.00           FURNISHING, DELIVERING AND INSTALLING WET CONNECTION         3.00         EACH           FURNISHING, DELIVERING AND INSTALLING WET CONNECTION         3.00         EACH           FURNISHING, DELIVERING AND INSTALLING WET CONNECTION         3.00         EACH           FURNISHING, DELIVER MAIN PROPERTIES         1,000.00         LBS.   | ## 11/00 ## 15.00 ##
15.00 ##  | ### CONTING AND DELIVERING AND DESCRIPTION OF QUANTITY  ### CONTING AND DELIVERING VARIOUS CASTINGS  ### CONTING AND DELIVERING HOUSE SERVICES USING 1-1/2-  ### CONTING AND DELIVERING HOUSE SERVICE WATER CONNECTIONS  ### CONTING AND PREPLACING HOUSE SERVICE WATER CONNECTIONS  ### CONTING AND OFFICE THAT 3-INCH DIAMETER)  ### CONTING AND OFFICE THAT 3-INCH DIAMETER)  ### CONTING AND OFFICE SERVICE WATER CONNECTIONS (EQUAL TO OR GREATER THAN 3-INCH DIAMETER)  ### CONTING AND OFFICE SERVICE WATER CONNECTIONS (EQUAL TO OR GREATER THAN 3-INCH DIAMETER)  ### CONTING AND OFFICE SERVICE WATER CONNECTIONS (EQUAL TO OR GREATER THAN 3-INCH DIAMETER)  ### CONTING AND OFFICE SERVICE WATER CONNECTIONS (EQUAL TO OR GREATER THAN 3-INCH DIAMETER)  ### CONTING AND OFFICE SERVICE WATER CONNECTIONS (EQUAL TO OR GREATER THAN 3-INCH DIAMETER)  ### CONTING AND OFFICE SERVICE WATER CONNECTIONS (EQUAL TO OR GREATER THAN 3-INCH DIAMETER)  ### CONTING AND OFFICE SERVICE WATER CONNECTIONS (EQUAL TO OR GREATER THAN 3-INCH DIAMETER)  ### CONTING AND OFFICE SERVICE WATER CONNECTIONS (EQUAL TO OR GREATER THAN 3-INCH DIAMETER)  ### CONTING AND OFFICE SERVICE WATER CONNECTIONS (EQUAL TO OR GREATER THAN 3-INCH DIAMETER)  ### CONTING AND OFFICE SERVICE WATER CONNECTIONS (EQUAL TO OR GREATER THAN 3-INCH DIAMETER)  ### CONTING AND OFFICE SERVICE WATER CONNECTIONS (EQUAL TO OR GREATER THAN 3-INCH DIAMETER)  ### CONTING AND OFFICE SERVICE WATER CONNECTIONS (EQUAL TO OR GREATER THAN 3-INCH DIAMETER)  ### CONTING AND OFFICE SERVICE WATER CONNECTIONS (EQUAL TO OR GREATER THAN 3-INCH DIAMETER)  ### CONTING AND OFFICE SERVICE WATER CONNECTIONS (COUNTERS)  ### CONTING AND OFFICE SERVICE WATER WAIN PAGE OFFICE SERVICE WATER CONNECTIONS (COUNTERS)  ### CONTING AND OFFICE SERVICE WATER CONNECTIONS (COUNTERS)  ### CONTIN |
| FURNISHING, DELIVERING AND INSTALLING BANDS, RODS, WASHERS, ETC., COMPLETE, FOR RESTRAINING JOINTS 65.21PS 825.00  |  | 65.11BR  | FURNISHING, DELIVERING AND INSTALLING WET CONNECTION SLEEVE ON 12-INCH WATER MAIN PIPE WITH VARIOUS OUTLETS 65.11BR  | FURNISHING, DELIVERING AND INSTALLING WET CONNECTION SLEEVE ON 12-INCH WATER MAIN PIPE WITH VARIOUS OUTLETS 65.11BR  
   | 64.13WC12 SLEEVE ON 12-INCH WATER MAIN PIPE WITH VARIOUS OUTLETS 65.11BR 3.00 3.00 1.000.00  | 64.13WC12 FURNISHING, DELIVERING AND INSTALLING WET CONNECTION SLEEVE ON 12-INCH WATER MAIN PIPE WITH VARIOUS OUTLETS 65.11BR  | 64.13WC12 FURNISHING, DELIVERING AND INSTALLING WET CONNECTION SLEEVE ON 12-INCH WATER MAIN PIPE WITH VARIOUS OUTLETS 65.11BR  | 64.13WC12 FURNISHING, DELIVERING AND INSTALLING WET CONNECTION SLEEVE ON 12-INCH WATER MAIN PIPE WITH VARIOUS OUTLETS 65.11BR  | 64.13WC12 FURNISHING, DELIVERING AND INSTALLING WET CONNECTION SLEEVE ON 12-INCH WATER MAIN PIPE WITH VARIOUS OUTLETS 65.11BR   
  | 64.13WC12 FURNISHING, DELIVERING AND INSTALLING WET CONNECTION SLEEVE ON 12-INCH WATER MAIN PIPE WITH VARIOUS OUTLETS 65.11BR  | 64.13WC12 FURNISHING, DELIVERING AND INSTALLING WET CONNECTION SLEEVE ON 12-INCH WATER MAIN PIPE WITH VARIOUS OUTLETS 65.11BR  | GREATER THAN 3-INCH DIAMETER)  64.13WC12  FURNISHING, DELIVERING AND INSTALLING WET CONNECTION SLEEVE ON 12-INCH WATER MAIN PIPE WITH VARIOUS OUTLETS  65.11BR   
   | EXTENDING HOUSE SERVICE WATER CONNECTIONS (EQUAL TO OR GREATER THAN 3-INCH DIAMETER)  64.13WC12  FURNISHING, DELIVERING AND INSTALLING WET
CONNECTION SLEEVE ON 12-INCH WATER MAIN PIPE WITH VARIOUS OUTLETS  65.11BR  | GREATER THAN 3-INCH DIAMETER)  64.13WC12 FURNISHING, DELIVERING AND INSTALLING WET CONNECTION SLEEVE ON 12-INCH WATER MAIN PIPE WITH VARIOUS OUTLETS  65.11BR  | EXTENDING HOUSE SERVICE WATER CONNECTIONS (EQUAL TO OR GREATER THAN 3-INCH DIAMETER)  64.13WC12 FURNISHING, DELIVERING AND INSTALLING WET CONNECTION SLEEVE ON 12-INCH WATER MAIN PIPE WITH VARIOUS OUTLETS  65.11BR   | 64.12ESEG EXTENDING HOUSE SERVICE WATER CONNECTIONS (EQUAL TO OR GREATER THAN 3-INCH DIAMETER) 64.13WC12 FURNISHING, DELIVERING AND INSTALLING WET CONNECTION SLEEVE ON 12-INCH WATER MAIN PIPE WITH VARIOUS OUTLETS 65.11BR   
  | 64.12ESEG EXTENDING HOUSE SERVICE WATER CONNECTIONS (EQUAL TO OR GREATER THAN 3-INCH DIAMETER)  64.13WC12 FURNISHING, DELIVERING AND INSTALLING WET CONNECTION SLEEVE ON 12-INCH WATER MAIN PIPE WITH VARIOUS OUTLETS  65.11BR   
   | 64.12ESEG  EXTENDING HOUSE SERVICE WATER CONNECTIONS (EQUAL TO OR GREATER THAN 3-INCH DIAMETER)  64.13WC12  FURNISHING, DELIVERING AND INSTALLING WET CONNECTION SLEEVE ON 12-INCH WATER MAIN PIPE WITH VARIOUS OUTLETS  65.11BR  1.000.00   | 64.12ESEG EXTENDING HOUSE SERVICE WATER CONNECTIONS (EQUAL TO OR GREATER THAN 3-INCH DIAMETER) 64.13WC12 FURNISHING, DELIVERING AND INSTALLING WET CONNECTION SLEEVE ON 12-INCH WATER MAIN PIPE WITH VARIOUS OUTLETS 65.11BR   | 64.12ESEG EXTENDING HOUSE SERVICE WATER CONNECTIONS (EQUAL TO OR GREATER THAN 3-INCH DIAMETER)  64.13WC12 FURNISHING, DELIVERING AND INSTALLING WET CONNECTION SLEEVE ON 12-INCH WATER MAIN PIPE WITH VARIOUS OUTLETS  65.11BR  
  | 64.12ESEG  EXTENDING HOUSE SERVICE WATER CONNECTIONS (EQUAL TO OR GREATER THAN 3-INCH DIAMETER)  64.13WC12  FURNISHING, DELIVERING AND INSTALLING WET CONNECTION SLEEVE ON 12-INCH WATER MAIN PIPE WITH VARIOUS OUTLETS  1.000.00  | 64.12ESEG EXTENDING HOUSE SERVICE WATER CONNECTIONS (EQUAL TO OR GREATER THAN 3-INCH DIAMETER) 64.13WC12 FURNISHING, DELIVERING AND INSTALLING WET CONNECTION SLEEVE ON 12-INCH WATER MAIN PIPE WITH VARIOUS OUTLETS 65.11BR   | 64.12ESEG EXTENDING HOUSE SERVICE WATER CONNECTIONS (EQUAL TO OR GREATER THAN 3-INCH DIAMETER)  64.13WC12  64.13WC12  FURNISHING, DELIVERING AND INSTALLING WET CONNECTION SLEEVE ON 12-INCH WATER MAIN PIPE WITH VARIOUS OUTLETS  65.11BR  1.000.00   | 64.12ESEG  EXTENDING HOUSE SERVICE WATER CONNECTIONS  (EQUAL TO OR GREATER THAN 3-INCH DIAMETER)  EXTENDING HOUSE SERVICE WATER CONNECTIONS (EQUAL TO OR GREATER THAN 3-INCH DIAMETER)  64.13WC12  FURNISHING, DELIVERING AND INSTALLING WET CONNECTION SLEEVE ON 12-INCH WATER MAIN PIPE WITH VARIOUS OUTLETS  65.11BR  1.000.00  | CUTTING AND OFFSETTING HOUSE SERVICE WATER CONNECTIONS (EQUAL TO OR GREATER THAN 3-INCH DIAMETER)  64.12ESEG  EXTENDING HOUSE SERVICE WATER CONNECTIONS (EQUAL TO OR GREATER THAN 3-INCH DIAMETER)  64.13WC12  64.13WC12  FURNISHING, DELIVERING AND INSTALLING WET CONNECTION SLEEVE ON 12-INCH WATER MAIN PIPE WITH VARIOUS OUTLETS  65.11BR   
   | CUTTING AND OFFSETTING HOUSE SERVICE WATER CONNECTIONS  (EQUAL TO OR GREATER THAN 3-INCH DIAMETER)  64.12ESEG  EXTENDING HOUSE SERVICE WATER CONNECTIONS (EQUAL TO OR GREATER THAN 3-INCH DIAMETER)  64.13WC12  64.13WC12  FURNISHING, DELIVERING AND INSTALLING WET CONNECTION SLEEVE ON 12-INCH WATER MAIN PIPE WITH VARIOUS OUTLETS  65.11BR  | CUTTING AND OFFSETTING HOUSE SERVICE WATER CONNECTIONS (EQUAL TO OR GREATER THAN 3-INCH DIAMETER)  64.12ESEG  EXTENDING HOUSE SERVICE WATER CONNECTIONS (EQUAL TO OR GREATER THAN 3-INCH DIAMETER)  64.13WC12  64.13WC12  FURNISHING, DELIVERING AND INSTALLING WET CONNECTION SLEEVE ON 12-INCH WATER MAIN PIPE WITH VARIOUS OUTLETS  65.11BR  65.11BR  | CUTTING AND OFFSETTING HOUSE SERVICE WATER CONNECTIONS (EQUAL TO OR GREATER THAN 3-INCH DIAMETER)  64.12ESEG  EXTENDING HOUSE SERVICE WATER CONNECTIONS (EQUAL TO OR GREATER THAN 3-INCH DIAMETER)  64.13WC12  64.13WC12  FURNISHING, DELIVERING AND INSTALLING WET CONNECTION SLEEVE ON 12-INCH WATER MAIN PIPE WITH VARIOUS OUTLETS  65.11BR   | 63.11VC         15.00         TONS           FURNISHING AND DELIVERING VARIOUS CASTINGS         5.00         EACH           64.11EL         5.00         EACH           withdrawing and replacing house services using 1-1/2-         25.00         L.F.           inch or Largers schew Taps         25.00         L.F.           64.12COEG         CUTING AND OFFSETTING HOUSE SERVICE WATER CONNECTIONS (EQUAL TO OR GREATER THAN 3-INCH DIAMETER)         10.00           64.12ESEG         EXTENDING HOUSE SERVICE WATER CONNECTIONS (EQUAL TO OR GREATER THAN 3-INCH DIAMETER)         3.00         EACH           64.13WC12         3.00         EACH         EACH           FURNISHING, DELIVERING AND INSTALLING WET CONNECTION         3.00         EACH           FURNISHING, DELIVERING AND INSTALLING WET CONNECTION         3.00         LACH           FURNISHING, DELIVERING AND INSTALLING WET CONNECTION         3.00         LACH           FURNISHING, DELIVERING AND INSTALLING WET CONNECTION         3.00         LACH  | ### ### ##############################  
  | ### CONTING AND DELIVERING HOUSE SERVICE WATER CONNECTIONS  ### CONTING AND DELIVERING HOUSE SERVICE WATER CONNECTIONS  ### CONTING AND DESCRIPTION HOUSE SERVICE WATER WAIN PIPE WITH VARIOUS OUTLETS  ### CONTING AND DESCRIPTION HOUSE SERVICE WATER WAIN PIPE WITH VARIOUS OUTLETS  ### CONTING AND DESCRIPTION HOUSE SERVICE WATER CONNECTIONS  ### CONTING AND DESCRIPTION HOUSE SERVICE WATER WATER WAIN PRICE WATER WATER WATER WAIN PROPERTY HOUSE SERVICE WATER WATER WAIN PROPERTY HOUSE SERVICE WATER W |
| FURNISHING, DELIVERING AND INSTALLING BANDS, RODS, WASHERS, ETC., COMPLETE, FOR RESTRAINING JOINTS  65.21 PS  825.00   |  | - COUNTY - C | FURNISHING, DELIVERING AND INSTALLING WET CONNECTION SLEEVE ON 12-INCH WATER MAIN PIPE WITH VARIOUS OUTLETS AS 11 RB   | FURNISHING, DELIVERING AND INSTALLING WET CONNECTION SLEEVE ON 12-INCH WATER MAIN PIPE WITH VARIOUS OUTLETS 65.11RD  | 64.13WC12 SLEEVE ON 12-INCH WATER MAIN PIPE WITH VARIOUS OUTLETS 65.11RB  
  | 64.13WC12  FURNISHING, DELIVERING AND INSTALLING WET CONNECTION SLEEVE ON 12-INCH WATER MAIN PIPE WITH VARIOUS OUTLETS  65.11RB  | 64.13WC12 FURNISHING, DELIVERING AND INSTALLING WET CONNECTION SLEEVE ON 12-INCH WATER MAIN PIPE WITH VARIOUS OUTLETS 65.11RD  | 64.13WC12  FURNISHING, DELIVERING AND INSTALLING WET CONNECTION SLEEVE ON 12-INCH WATER MAIN PIPE WITH VARIOUS OUTLETS  65.11RD  | 64.13WC12  FURNISHING, DELIVERING AND INSTALLING WET CONNECTION SLEEVE ON 12-INCH WATER MAIN PIPE WITH VARIOUS OUTLETS A5.11RB   | 64.13WC12 FURNISHING, DELIVERING AND INSTALLING WET CONNECTION SLEEVE ON 12-INCH WATER MAIN PIPE WITH VARIOUS OUTLETS 65.11RD  
   | 64.13WC12 FURNISHING, DELIVERING AND INSTALLING WET CONNECTION SLEEVE ON 12-INCH WATER MAIN PIPE WITH VARIOUS OUTLETS 65.11RD  | GREATER THAN 3-INCH DIAMETER)  64.13WC12  FURNISHING, DELIVERING AND INSTALLING WET CONNECTION SLEEVE ON 12-INCH WATER MAIN PIPE WITH VARIOUS OUTLETS  65.11RB   
   | EXTENDING HOUSE SERVICE WATER CONNECTIONS (EQUAL TO OR GREATER THAN 3-INCH DIAMETER)  64.13WC12  FURNISHING, DELIVERING AND INSTALLING WET CONNECTION SLEEVE ON 12-INCH WATER MAIN PIPE WITH VARIOUS OUTLETS  65.11RB  | EXTENDING HOUSE SERVICE WATER CONNECTIONS (EQUAL TO OR GREATER THAN 3-INCH DIAMETER)  64.13WC12  FURNISHING, DELIVERING AND
INSTALLING WET CONNECTION SLEEVE ON 12-INCH WATER MAIN PIPE WITH VARIOUS OUTLETS  65.11RD  | EXTENDING HOUSE SERVICE WATER CONNECTIONS (EQUAL TO OR GREATER THAN 3-INCH DIAMETER)  64.13WC12  FURNISHING, DELIVERING AND INSTALLING WET CONNECTION SLEEVE ON 12-INCH WATER MAIN PIPE WITH VARIOUS OUTLETS  65.11RD  | 64.12ESEG EXTENDING HOUSE SERVICE WATER CONNECTIONS (EQUAL TO OR GREATER THAN 3-INCH DIAMETER) 64.13WC12 FURNISHING, DELIVERING AND INSTALLING WET CONNECTION SLEEVE ON 12-INCH WATER MAIN PIPE WITH VARIOUS OUTLETS 65.11RB   
  | 64.12ESEG EXTENDING HOUSE SERVICE WATER CONNECTIONS (EQUAL TO OR GREATER THAN 3-INCH DIAMETER) 64.13WC12 FURNISHING, DELIVERING AND INSTALLING WET CONNECTION SLEEVE ON 12-INCH WATER MAIN PIPE WITH VARIOUS OUTLETS 65.11RB   
   | 64.12ESEG  EXTENDING HOUSE SERVICE WATER CONNECTIONS (EQUAL TO OR GREATER THAN 3-INCH DIAMETER)  64.13WC12  FURNISHING, DELIVERING AND INSTALLING WET CONNECTION SLEEVE ON 12-INCH WATER MAIN PIPE WITH VARIOUS OUTLETS  65.11RB   | 64.12ESEG EXTENDING HOUSE SERVICE WATER CONNECTIONS (EQUAL TO OR GREATER THAN 3-INCH DIAMETER)  64.13WC12 FURNISHING, DELIVERING AND INSTALLING WET CONNECTION SLEEVE ON 12-INCH WATER MAIN PIPE WITH VARIOUS OUTLETS  65.11RD   | 64.12ESEG EXTENDING HOUSE SERVICE WATER CONNECTIONS (EQUAL TO OR GREATER THAN 3-INCH DIAMETER) 64.13WC12 FURNISHING, DELIVERING AND INSTALLING WET CONNECTION SLEEVE ON 12-INCH WATER MAIN PIPE WITH VARIOUS OUTLETS 65.11RB   | 64.12ESEG  EXTENDING HOUSE SERVICE WATER CONNECTIONS (EQUAL TO OR GREATER THAN 3-INCH DIAMETER)  64.13WC12  FURNISHING, DELIVERING AND INSTALLING WET CONNECTION SLEEVE ON 12-INCH WATER MAIN PIPE WITH VARIOUS OUTLETS  4.000.00  
   | 64.12ESEG EXTENDING HOUSE SERVICE WATER CONNECTIONS (EQUAL TO OR GREATER THAN 3-INCH DIAMETER) 64.13WC12 FURNISHING, DELIVERING AND INSTALLING WET CONNECTION SLEEVE ON 12-INCH WATER MAIN PIPE WITH VARIOUS OUTLETS 65.11RD   | 64.12ESEG EXTENDING HOUSE SERVICE WATER CONNECTIONS (EQUAL TO OR GREATER THAN 3-INCH DIAMETER)  64.13WC12  64.13WC12  FURNISHING, DELIVERING AND INSTALLING WET CONNECTION SLEEVE ON 12-INCH WATER MAIN PIPE WITH VARIOUS OUTLETS  65.11RB   | 64.12ESEG  EXAMINATION GREATER THAN 3-INCH DIAMETER)  64.12ESEG  EXTENDING HOUSE SERVICE WATER CONNECTIONS (EQUAL TO OR GREATER THAN 3-INCH DIAMETER)  64.13WC12  64.13WC12  FURNISHING, DELIVERING AND INSTALLING WET CONNECTION SLEEVE ON 12-INCH WATER MAIN PIPE WITH VARIOUS OUTLETS  65.11RB  | CUTTING AND OFFSETTING HOUSE SERVICE WATER CONNECTIONS (EQUAL TO OR GREATER THAN 3-INCH DIAMETER)  64.12ESEG  EXTENDING HOUSE SERVICE WATER CONNECTIONS (EQUAL TO OR GREATER THAN 3-INCH DIAMETER)  64.13WC12  FURNISHING, DELIVERING AND INSTALLING WET CONNECTION SLEEVE ON 12-INCH WATER MAIN PIPE WITH VARIOUS OUTLETS  65.11RB  | CUTTING AND OFFSETTING HOUSE SERVICE WATER CONNECTIONS (EQUAL TO OR GREATER THAN 3-INCH DIAMETER)  64.12ESEG  EXTENDING HOUSE SERVICE WATER CONNECTIONS (EQUAL TO OR GREATER THAN 3-INCH DIAMETER)  64.13WC12  FURNISHING, DELIVERING AND INSTALLING WET CONNECTION SLEEVE ON 12-INCH WATER MAIN PIPE WITH VARIOUS OUTLETS  65.11RB   
  | CUTTING AND OFFSETTING HOUSE SERVICE WATER CONNECTIONS (EQUAL TO OR GREATER THAN 3-INCH DIAMETER)  64.12ESEG  EXTENDING HOUSE SERVICE WATER CONNECTIONS (EQUAL TO OR GREATER THAN 3-INCH DIAMETER)  64.13WC12  64.13WC12  FURNISHING, DELIVERING AND INSTALLING WET CONNECTION SLEEVE ON 12-INCH WATER MAIN PIPE WITH VARIOUS OUTLETS  65.11RD   | CUTTING AND OFFSETTING HOUSE SERVICE WATER CONNECTIONS (EQUAL TO OR GREATER THAN 3-INCH DIAMETER)  64.12ESEG  EXTENDING HOUSE SERVICE WATER CONNECTIONS (EQUAL TO OR GREATER THAN 3-INCH DIAMETER)  64.13WC12  64.13WC12  FURNISHING, DELIVERING AND INSTALLING WET CONNECTION SLEEVE ON 12-INCH WATER MAIN PIPE WITH VARIOUS OUTLETS  65.11RD   | 63.11VC         15.00         TONS           FURNISHING AND DELIVERING VARIOUS CASTINGS         5.00         EACH           64.11EL         5.00         EACH           with Drawing and Replacing House Services using 1-1/2-         25.00         L.F.           inch or Largers schew Taps         25.00         L.F.           64.12COEG         CUTTING AND OFFSETTING HOUSE SERVICE WATER CONNECTIONS (EQUAL TO OR GREATER THAN 3-INCH DIAMETER)         10.00         L.F.           64.12ESEG         FKTENDING HOUSE SERVICE WATER CONNECTIONS (EQUAL TO OR GREATER THAN 3-INCH DIAMETER)         3.00         EACH           64.13WC12         3.00         EACH         FACH           FURNISHING, DELIVERING AND INSTALLING WET CONNECTION         3.00         EACH           FURNISHING, DELIVERING AND INSTALLING WET CONNECTION         3.00         EACH   | ### 1000 FACH  ### 1100 FACH  ### 1100 FACH  ### 1200 FACH  ### 12 | 63.11VC FURNISHING AND DELIVERING HOUSE SERVICES USING 1-1/2- EVALUESEG EXTENDING HOUSE SERVICE WATER CONNECTIONS (EQUAL TO OR GREATER THAN 3-INCH DIAMETER) EXTENDING HOUSE SERVICE WATER CONNECTIONS (EQUAL TO OR GREATER THAN 3-INCH DIAMETER) EXTENDING HOUSE SERVICE WATER CONNECTIONS (EQUAL TO OR GREATER THAN 3-INCH DIAMETER) EXTENDING HOUSE SERVICE WATER CONNECTIONS (EQUAL TO OR GREATER THAN 3-INCH DIAMETER) EXTENDING HOUSE SERVICE WATER CONNECTIONS (EQUAL TO OR GREATER THAN 3-INCH DIAMETER) EXTENDING HOUSE SERVICE WATER CONNECTIONS (EQUAL TO OR GREATER THAN 3-INCH DIAMETER) EXTENDING HOUSE SERVICE WATER CONNECTIONS (EQUAL TO OR GREATER THAN 3-INCH DIAMETER) SALEEVE ON 12-INCH WATER MAIN PIPE WITH VARIOUS OUTLETS  64.13WC12 FURNISHING, DELIVERING AND INSTALLING WET CONNECTION SLEEVE ON 12-INCH WATER MAIN PIPE WITH VARIOUS OUTLETS  |
| FURNISHING, DELIVERING AND INSTALLING BANDS, RODS, WASHERS, ETC., COMPLETE, FOR RESTRAINING JOINTS  65.21 PS  825.00   |  |  | FURNISHING, DELIVERING AND INSTALLING WET CONNECTION SLEEVE ON 12-INCH WATER MAIN PIPE WITH VARIOUS OUTLETS  | FURNISHING, DELIVERING AND INSTALLING WET CONNECTION SLEEVE ON 12-INCH WATER MAIN PIPE WITH VARIOUS OUTLETS  
   | 64.13WC12  FURNISHING, DELIVERING AND INSTALLING WET CONNECTION SLEEVE ON 12-INCH WATER MAIN PIPE WITH VARIOUS OUTLETS   | 64.13WC12 FURNISHING, DELIVERING AND INSTALLING WET CONNECTION SLEEVE ON 12-INCH WATER MAIN PIPE WITH VARIOUS OUTLETS  | 64.13WC12 FURNISHING, DELIVERING AND INSTALLING WET CONNECTION SLEEVE ON 12-INCH WATER MAIN PIPE WITH VARIOUS OUTLETS  | 64.13WC12 FURNISHING, DELIVERING AND INSTALLING WET CONNECTION SLEEVE ON 12-INCH WATER MAIN PIPE WITH VARIOUS OUTLETS  | 64.13WC12 FURNISHING, DELIVERING AND INSTALLING WET CONNECTION SLEEVE ON 12-INCH WATER MAIN PIPE WITH VARIOUS OUTLETS   
  | 64.13WC12 FURNISHING, DELIVERING AND INSTALLING WET CONNECTION SLEVE ON 12-INCH WATER MAIN PIPE WITH VARIOUS OUTLETS   | GREATER THAN 3-INCH DIAMETER)  64.13WC12 FURNISHING, DELIVERING AND INSTALLING WET CONNECTION SLEEVE ON 12-INCH WATER MAIN PIPE WITH VARIOUS OUTLETS   | GREATER THAN 3-INCH DIAMETER)  64.13WC12 FURNISHING, DELIVERING AND INSTALLING WET CONNECTION SLEEVE ON 12-INCH WATER MAIN PIPE WITH VARIOUS OUTLETS   
   | EXTENDING HOUSE SERVICE WATER CONNECTIONS (EQUAL TO OR GREATER THAN 3-INCH DIAMETER)  64.13WC12  FURNISHING, DELIVERING AND INSTALLING WET
CONNECTION SLEEVE ON 12-INCH WATER MAIN PIPE WITH VARIOUS OUTLETS   | EXTENDING HOUSE SERVICE WATER CONNECTIONS (EQUAL TO OR GREATER THAN 3-INCH DIAMETER)  64.13WC12  FURNISHING, DELIVERING AND INSTALLING WET CONNECTION SLEEVE ON 12-INCH WATER MAIN PIPE WITH VARIOUS OUTLETS   | EXTENDING HOUSE SERVICE WATER CONNECTIONS (EQUAL TO OR GREATER THAN 3-INCH DIAMETER)  64.13WC12  FURNISHING, DELIVERING AND INSTALLING WET CONNECTION SLEEVE ON 12-INCH WATER MAIN PIPE WITH VARIOUS OUTLETS   | 64.12ESEG EXTENDING HOUSE SERVICE WATER CONNECTIONS (EQUAL TO OR GREATER THAN 3-INCH DIAMETER) 64.13WC12 FURNISHING, DELIVERING AND INSTALLING WET CONNECTION SLEEVE ON 12-INCH WATER MAIN PIPE WITH VARIOUS OUTLETS   
  | 64.12ESEG EXTENDING HOUSE SERVICE WATER CONNECTIONS (EQUAL TO OR GREATER THAN 3-INCH DIAMETER) 64.13WC12 FURNISHING, DELIVERING AND INSTALLING WET CONNECTION SLEEVE ON 12-INCH WATER MAIN PIPE WITH VARIOUS OUTLETS   
   | 64.12ESEG  EXTENDING HOUSE SERVICE WATER CONNECTIONS (EQUAL TO OR GREATER THAN 3-INCH DIAMETER)  64.13WC12  FURNISHING, DELIVERING AND INSTALLING WET CONNECTION SLEEVE ON 12-INCH WATER MAIN PIPE WITH VARIOUS OUTLETS  | 64.12ESEG EXTENDING HOUSE SERVICE WATER CONNECTIONS (EQUAL TO OR GREATER THAN 3-INCH DIAMETER) 64.13WC12 FURNISHING, DELIVERING AND INSTALLING WET CONNECTION SLEEVE ON 12-INCH WATER MAIN PIPE WITH VARIOUS OUTLETS   | 64.12ESEG EXTENDING HOUSE SERVICE WATER CONNECTIONS (EQUAL TO OR GREATER THAN 3-INCH DIAMETER) 64.13WC12 FURNISHING, DELIVERING AND INSTALLING WET CONNECTION SLEEVE ON 12-INCH WATER MAIN PIPE WITH VARIOUS OUTLETS  
  | 64.12ESEG EXTENDING HOUSE SERVICE WATER CONNECTIONS (EQUAL TO OR GREATER THAN 3-INCH DIAMETER)  64.13WC12 FURNISHING, DELIVERING AND INSTALLING WET CONNECTION SLEEVE ON 12-INCH WATER MAIN PIPE WITH VARIOUS OUTLETS  | 64.12ESEG  EXTENDING HOUSE SERVICE WATER CONNECTIONS (EQUAL TO OR GREATER THAN 3-INCH DIAMETER)  64.13WC12  FURNISHING, DELIVERING AND INSTALLING WET CONNECTION  SLEEVE ON 12-INCH WATER MAIN PIPE WITH VARIOUS OUTLETS   | (EQUAL TO OR GREATER THAN 3-INCH DIAMETER)  64.12ESEG  EXTENDING HOUSE SERVICE WATER CONNECTIONS (EQUAL TO OR GREATER THAN 3-INCH DIAMETER)  64.13WC12  FURNISHING, DELIVERING AND INSTALLING WET CONNECTION SLEEVE ON 12-INCH WATER MAIN PIPE WITH VARIOUS OUTLETS  | 64.12ESEG  EXTENDING HOUSE SERVICE WATER CONNECTIONS  GREATER THAN 3-INCH DIAMETER)  S.00  FURNISHING, DELIVERING AND INSTALLING WET CONNECTION  SLEEVE ON 12-INCH WATER MAIN PIPE WITH VARIOUS OUTLETS  | CUTTING AND OFFSETTING HOUSE SERVICE WATER CONNECTIONS (EQUAL TO OR GREATER THAN 3-INCH DIAMETER)  64.12ESEG  EXTENDING HOUSE SERVICE WATER CONNECTIONS (EQUAL TO OR GREATER THAN 3-INCH DIAMETER)  64.13WC12  FURNISHING, DELIVERING AND INSTALLING WET CONNECTION SLEEVE ON 12-INCH WATER MAIN PIPE WITH VARIOUS OUTLETS   
   | CUTTING AND OFFSETTING HOUSE SERVICE WATER CONNECTIONS (EQUAL TO OR GREATER THAN 3-INCH DIAMETER)  64.12ESEG  EXTENDING HOUSE SERVICE WATER CONNECTIONS (EQUAL TO OR GREATER THAN 3-INCH DIAMETER)  64.13WC12  FURNISHING, DELIVERING AND INSTALLING WET CONNECTION SLEEVE ON 12-INCH WATER MAIN PIPE WITH VARIOUS OUTLETS   | CUTTING AND OFFSETTING HOUSE SERVICE WATER CONNECTIONS  (EQUAL TO OR GREATER THAN 3-INCH DIAMETER)  64.12ESEG  EXTENDING HOUSE SERVICE WATER CONNECTIONS (EQUAL TO OR GREATER THAN 3-INCH DIAMETER)  64.13WC12  FURNISHING, DELIVERING AND INSTALLING WET CONNECTION  SLEEVE ON 12-INCH WATER MAIN PIPE WITH VARIOUS OUTLETS   | CUTTING AND OFFSETTING HOUSE SERVICE WATER CONNECTIONS (EQUAL TO OR GREATER THAN 3-INCH DIAMETER)  64.12ESEG  EXTENDING HOUSE SERVICE WATER CONNECTIONS (EQUAL TO OR GREATER THAN 3-INCH DIAMETER)  64.13WC12  64.13WC12  FURNISHING, DELIVERING AND INSTALLING WET CONNECTION SLEEVE ON 12-INCH WATER MAIN PIPE WITH VARIOUS OUTLETS  | 64.11EL WITHDRAWING AND DELIVERING VARIOUS CASTINGS 64.11EL WITHDRAWING AND DELIVERING VARIOUS CASTINGS INCH OR LARGER SCREW TAPS GUTTING AND OFFSETTING HOUSE SERVICE WATER CONNECTIONS (EQUAL TO OR GREATER THAN 3-INCH DIAMETER) 64.12ESEG EXTENDING HOUSE SERVICE WATER CONNECTIONS (EQUAL TO OR GREATER THAN 3-INCH DIAMETER) 64.13WC12 EXTENDING HOUSE SERVICE WATER CONNECTIONS GREATER THAN 3-INCH DIAMETER) 64.13WC12 SLEVE ON 12-INCH WATER MAIN PIPE WITH VARIOUS OUTLETS  63.00  EACH  10.00  L.F.  3.00  EACH  FURNISHING, DELIVERING AND INSTALLING WET CONNECTION SLEEVE ON 12-INCH WATER MAIN PIPE WITH VARIOUS OUTLETS  | 63.11VC FURNISHING AND DELIVERING VARIOUS CASTINGS 64.11EL WITHDRAWING AND REPLACING HOUSE SERVICES USING 1-1/2- INCH OR LARGER SCREW TAPS 64.12COEG CUTTING AND OFFSETTING HOUSE SERVICE WATER CONNECTIONS (EQUAL TO OR GREATER THAN 3-INCH DIAMETER) 64.12ESEG EXTENDING HOUSE SERVICE WATER CONNECTIONS (EQUAL TO OR GREATER THAN 3-INCH DIAMETER) 64.13WC12  64.13WC12  SLOENE ON 12-INCH WATER MAIN PIPE WITH VARIOUS OUTLETS SLEENE ON 12-INCH WATER MAIN PIPE WITH VARIOUS OUTLETS   
   | 63.11VC FURNISHING AND DELIVERING VARIOUS CASTINGS FURNISHING AND PEPLACING HOUSE SERVICES USING 1-1/2- INCH OR LARGER SCREW TAPS FOUND OF SETTING HOUSE SERVICE WATER CONNECTIONS FOUND OF SETTING HOUSE SERVICE WATER WAIN PIPE WITH VARIOUS OUTLETS SECTION 12-INCH WATER WAIN PIPE WITH VARIOUS OUTLETS   |
| 65.11BR FURNISHING, DELIVERING AND INSTALLING BANDS, RODS, WASHERS, ETC., COMPLETE, FOR RESTRAINING JOINTS 65.21PS 825.00  |  |  | FURNISHING, DELIVERING AND INSTALLING WET CONNECTION SLEEVE ON 12-INCH WATER MAIN PIPE WITH VARIOUS OUTLETS  | FURNISHING, DELIVERING AND INSTALLING WET CONNECTION SLEEVE ON 12-INCH WATER MAIN PIPE WITH VARIOUS OUTLETS  
   | 64.13WC12 FURNISHING, DELIVERING AND INSTALLING WET CONNECTION SLEEVE ON 12-INCH WATER MAIN PIPE WITH VARIOUS OUTLETS  | 64.13WC12 FURNISHING, DELIVERING AND INSTALLING WET CONNECTION SLEEVE ON 12-INCH WATER MAIN PIPE WITH VARIOUS OUTLETS  | 64.13WC12 FURNISHING, DELIVERING AND INSTALLING WET CONNECTION SLEEVE ON 12-INCH WATER MAIN PIPE WITH VARIOUS OUTLETS  | 64.13WC12 FURNISHING, DELIVERING AND INSTALLING WET CONNECTION SLEEVE ON 12-INCH WATER MAIN PIPE WITH VARIOUS OUTLETS  | 64.13WC12 FURNISHING, DELIVERING AND INSTALLING WET CONNECTION SLEEVE ON 12-INCH WATER MAIN PIPE WITH VARIOUS OUTLETS   
  | 64.13WC12 FURNISHING, DELIVERING AND INSTALLING WET CONNECTION SLEEVE ON 12-INCH WATER MAIN PIPE WITH VARIOUS OUTLETS  | 64.13WC12 FURNISHING, DELIVERING AND INSTALLING WET CONNECTION SLEEVE ON 12-INCH WATER MAIN PIPE WITH VARIOUS OUTLETS  | GREATER THAN 3-INCH DIAMETER)  64.13WC12 FURNISHING, DELIVERING AND INSTALLING WET CONNECTION SLEEVE ON 12-INCH WATER MAIN PIPE WITH VARIOUS OUTLETS   
   | EXTENDING HOUSE SERVICE WATER CONNECTIONS (EQUAL TO OR GREATER THAN 3-INCH DIAMETER)  64.13WC12  FURNISHING, DELIVERING AND INSTALLING WET
CONNECTION SLEEVE ON 12-INCH WATER MAIN PIPE WITH VARIOUS OUTLETS   | EXTENDING HOUSE SERVICE WATER CONNECTIONS (EQUAL TO OR GREATER THAN 3-INCH DIAMETER)  64.13WC12  FURNISHING, DELIVERING AND INSTALLING WET CONNECTION SLEEVE ON 12-INCH WATER MAIN PIPE WITH VARIOUS OUTLETS   | EXTENDING HOUSE SERVICE WATER CONNECTIONS (EQUAL TO OR GREATER THAN 3-INCH DIAMETER)  64.13WC12  FURNISHING, DELIVERING AND INSTALLING WET CONNECTION SLEEVE ON 12-INCH WATER MAIN PIPE WITH VARIOUS OUTLETS   | 64.12ESEG EXTENDING HOUSE SERVICE WATER CONNECTIONS (EQUAL TO OR GREATER THAN 3-INCH DIAMETER) 64.13WC12 FURNISHING, DELIVERING AND INSTALLING WET CONNECTION SLEEVE ON 12-INCH WATER MAIN PIPE WITH VARIOUS OUTLETS   
  | 64.12ESEG EXTENDING HOUSE SERVICE WATER CONNECTIONS (EQUAL TO OR GREATER THAN 3-INCH DIAMETER) 64.13WC12 FURNISHING, DELIVERING AND INSTALLING WET CONNECTION SLEEVE ON 12-INCH WATER MAIN PIPE WITH VARIOUS OUTLETS   
   | 64.12ESEG  EXTENDING HOUSE SERVICE WATER CONNECTIONS (EQUAL TO OR GREATER THAN 3-INCH DIAMETER)  64.13WC12  FURNISHING, DELIVERING AND INSTALLING WET CONNECTION SLEEVE ON 12-INCH WATER MAIN PIPE WITH VARIOUS OUTLETS  10.00  3.00   | 64.12ESEG EXTENDING HOUSE SERVICE WATER CONNECTIONS (EQUAL TO OR GREATER THAN 3-INCH DIAMETER) 64.13WC12 FURNISHING, DELIVERING AND INSTALLING WET CONNECTION SLEEVE ON 12-INCH WATER MAIN PIPE WITH VARIOUS OUTLETS   | 64.12ESEG EXTENDING HOUSE SERVICE WATER CONNECTIONS (EQUAL TO OR GREATER THAN 3-INCH DIAMETER) 64.13WC12 FURNISHING, DELIVERING AND INSTALLING WET CONNECTION SLEEVE ON 12-INCH WATER MAIN PIPE WITH VARIOUS OUTLETS  
  | 64.12ESEG  EXTENDING HOUSE SERVICE WATER CONNECTIONS (EQUAL TO OR GREATER THAN 3-INCH DIAMETER)  64.13WC12  FURNISHING, DELIVERING AND INSTALLING WET CONNECTION SLEEVE ON 12-INCH WATER MAIN PIPE WITH VARIOUS OUTLETS  | 64.12ESEG  EXTENDING HOUSE SERVICE WATER CONNECTIONS (EQUAL TO OR GREATER THAN 3-INCH DIAMETER)  64.13WC12  FURNISHING, DELIVERING AND INSTALLING WET CONNECTION SLEEVE ON 12-INCH WATER MAIN PIPE WITH VARIOUS OUTLETS  | (EQUAL TO OR GREATER THAN 3-INCH DIAMETER)  64.12ESEG  EXTENDING HOUSE SERVICE WATER CONNECTIONS (EQUAL TO OR GREATER THAN 3-INCH DIAMETER)  64.13WC12  FURNISHING, DELIVERING AND INSTALLING WET CONNECTION SLEEVE ON 12-INCH WATER MAIN PIPE WITH VARIOUS OUTLETS  | 64.12ESEG  EXTENDING HOUSE SERVICE WATER CONNECTIONS  GA.12ESEG  EXTENDING HOUSE SERVICE WATER CONNECTIONS (EQUAL TO OR GREATER THAN 3-INCH DIAMETER)  64.13WC12  FURNISHING, DELIVERING AND INSTALLING WET CONNECTION  SLEEVE ON 12-INCH WATER MAIN PIPE WITH VARIOUS OUTLETS   | CUTTING AND OFFSETTING HOUSE SERVICE WATER CONNECTIONS (EQUAL TO OR GREATER THAN 3-INCH DIAMETER)  64.12ESEG  EXTENDING HOUSE SERVICE WATER CONNECTIONS (EQUAL TO OR GREATER THAN 3-INCH DIAMETER)  64.13WC12  64.13WC12  FURNISHING, DELIVERING AND INSTALLING WET CONNECTION SLEEVE ON 12-INCH WATER MAIN PIPE WITH VARIOUS OUTLETS  
   | CUTTING AND OFFSETTING HOUSE SERVICE WATER CONNECTIONS (EQUAL TO OR GREATER THAN 3-INCH DIAMETER)  64.12ESEG  EXTENDING HOUSE SERVICE WATER CONNECTIONS (EQUAL TO OR GREATER THAN 3-INCH DIAMETER)  64.13WC12  64.13WC12  FURNISHING, DELIVERING AND INSTALLING WET CONNECTION SLEEVE ON 12-INCH WATER MAIN PIPE WITH VARIOUS OUTLETS  | CUTTING AND OFFSETTING HOUSE SERVICE WATER CONNECTIONS (EQUAL TO OR GREATER THAN 3-INCH DIAMETER)  64.12ESEG  EXTENDING HOUSE SERVICE WATER CONNECTIONS (EQUAL TO OR GREATER THAN 3-INCH DIAMETER)  64.13WC12  64.13WC12  FURNISHING, DELIVERING AND INSTALLING WET CONNECTION SLEEVE ON 12-INCH WATER MAIN PIPE WITH VARIOUS OUTLETS  | CUTTING AND OFFSETTING HOUSE SERVICE WATER CONNECTIONS (EQUAL TO OR GREATER THAN 3-INCH DIAMETER)  64.12ESEG  EXTENDING HOUSE SERVICE WATER CONNECTIONS (EQUAL TO OR GREATER THAN 3-INCH DIAMETER)  64.13WC12  64.13WC12  FURNISHING, DELIVERING AND INSTALLING WET CONNECTION SLEEVE ON 12-INCH WATER MAIN PIPE WITH VARIOUS OUTLETS  | 64.12ESEG EXTRING HOUSE SERVICE WATER CONNECTIONS (EQUAL TO OR GREATER THAN 3-INCH DIAMETER) EXTENDING HOUSE SERVICE WATER CONNECTIONS (EQUAL TO OR GREATER THAN 3-INCH DIAMETER) EXTENDING HOUSE SERVICE WATER CONNECTIONS (EQUAL TO OR GREATER THAN 3-INCH DIAMETER)  64.12ESEG EXTENDING HOUSE SERVICE WATER CONNECTIONS (EQUAL TO OR GREATER THAN 3-INCH DIAMETER)  64.13WC12 EXTENDING HOUSE SERVICE WATER CONNECTIONS (EQUAL TO OR GREATER THAN 3-INCH DIAMETER)  64.13WC12 EXTENDING HOUSE SERVICE WATER CONNECTIONS (EQUAL TO OR GREATER THAN 3-INCH DIAMETER)  64.13WC12 EXTENDING HOUSE SERVICE WATER CONNECTIONS (EQUAL TO OR GREATER THAN 3-INCH DIAMETER)  84.12ESEG EXTENDING HOUSE SERVICE WATER CONNECTIONS (EQUAL TO OR GREATER THAN 3-INCH DIAMETER)  85.00  CL.F.  64.13WC12  S.00  EACH  | 64.11EL WITHDRAWING AND DELIVERING VARIOUS CASTINGS  64.12COEG CUTTING AND OFFSETTING HOUSE SERVICE WATER CONNECTIONS (EQUAL TO OR GREATER THAN 3-INCH DIAMETER)  64.12WC12  64.12ESEG  64.12ESEG  64.12ESEG  64.12COEG  CUTTING HOUSE SERVICE WATER CONNECTIONS (EQUAL TO OR GREATER THAN 3-INCH DIAMETER)  64.12WC12  64.13WC12  64.13WC12  64.13WC12  FURNISHING, DELIVERING AND INSTALLING WET CONNECTIONS SLEEVE ON 12-INCH WATER MAIN PIPE WITH VARIOUS OUTLETS  65.00  CACH  FURNISHING, DELIVERING AND INSTALLING WET CONNECTIONS SLEEVE ON 12-INCH WATER MAIN PIPE WITH VARIOUS OUTLETS  
  | 64.11EL WITHDRAWING AND DELIVERING VARIOUS CASTINGS  64.12COEG CUTING AND OFFSETTING HOUSE SERVICE WATER CONNECTIONS (EQUAL TO OR GREATER THAN 3-INCH DIAMETER)  64.13WC12  64.13WC12  64.13WC12  64.13WC12  64.13WC12  64.13WC12  64.13WC12  64.13WC12  65.00  66.1F.  66.13WC12  67.00  67. |
| 65.11BR FURNISHING, DELIVERING AND INSTALLING BANDS, RODS, WASHERS, ETC., COMPLETE, FOR RESTRAINING JOINTS 65.21PS 825.00  |  |  | FURNISHING, DELIVERING AND INSTALLING WET CONNECTION SLEVE ON 12-INCH WATER MAIN PIPE WITH VARIOLIS OLITIFIS   | FURNISHING, DELIVERING AND INSTALLING WET CONNECTION SEEVE ON 12-INCH WATER MAIN PIPE WITH VARIOUS OUT ETS   
   | 64.13WC12  FURNISHING, DELIVERING AND INSTALLING WET CONNECTION SI FEVE ON 12-INCH WATER MAIN PIPE WITH VARIOUS OF IT FTS  | 64.13WC12 FURNISHING, DELIVERING AND INSTALLING WET CONNECTION SLEVE ON 12-INCH WATER MAIN PIPE WITH VARIOLIS OLITIETS   | 64.13WC12  FURNISHING, DELIVERING AND INSTALLING WET CONNECTION SI FEVE ON 12-INCH WATER MAIN PIPE WITH VARIOUS OUT ETS  | 64.13WC12  FURNISHING, DELIVERING AND INSTALLING WET CONNECTION SI FEVE ON 12-INCH WATER MAIN PIPE WITH VARIOUS OF IT ETS  | 64.13WC12 3.00 FURNISHING, DELIVERING AND INSTALLING WET CONNECTION SI FEVE ON 12-INCH WATER MAIN PIPE WITH VARIOUS OF IT FTS   
  | 64.13WC12  FURNISHING, DELIVERING AND INSTALLING WET CONNECTION SI FEVE ON 12-INCH WATER MAIN PIPE WITH VARIOUS OUT ETS  | 64.13WC12 FURNISHING, DELIVERING AND INSTALLING WET CONNECTION SI FEVE ON 12-INCH WATER MAIN PIPE WITH VARIOUS OUT ETS   | GREATER THAN 3-INCH DIAMETER)  64.13WC12  FURNISHING, DELIVERING AND INSTALLING WET CONNECTION SI FEVE ON 12-INCH WATER MAIN PIPE WITH VARIOUS OF ITTERS   
   | EXTENDING HOUSE SERVICE WATER CONNECTIONS (EQUAL TO OR GREATER THAN 3-INCH DIAMETER)  64.13WC12  FURNISHING, DELIVERING AND INSTALLING WET
CONNECTION SI FEVE ON 12-INCH WATER MAIN PIPE WITH VARIOUS OF ITHERS.   | GREATER THAN 3-INCH DIAMETER)  64.13WC12  FURNISHING, DELIVERING AND INSTALLING WET CONNECTION SI FEVE ON 12-INCH WATER MAIN PIPE WITH VARIOUS OUT ETS   | EXTENDING HOUSE SERVICE WATER CONNECTIONS (EQUAL TO OR GREATER THAN 3-INCH DIAMETER)  64.13WC12  FURNISHING, DELIVERING AND INSTALLING WET CONNECTION SI FEVE ON 12-INCH WATER MAIN PIPE WITH VARIOUS OUT FTS.   | 64.13WC12  EVENINGHOUSE SERVICE WATER CONNECTIONS (EQUAL TO OR GREATER THAN 3-INCH DIAMETER)  64.13WC12  FURNISHING, DELIVERING AND INSTALLING WET CONNECTION SI FEVE ON 12-INCH WATER MAIN PIPE WITH VARIOUS OUT ETS  
  | 64.12ESEG  EXTENDING HOUSE SERVICE WATER CONNECTIONS (EQUAL TO OR GREATER THAN 3-INCH DIAMETER)  64.13WC12  FURNISHING, DELIVERING AND INSTALLING WET CONNECTION SI FEVE ON 12-INCH WATER MAIN PIPE WITH VARIOUS OUT ETS.  
   | 64.12ESEG  EXTENDING HOUSE SERVICE WATER CONNECTIONS (EQUAL TO OR GREATER THAN 3-INCH DIAMETER)  64.13WC12  FURNISHING, DELIVERING AND INSTALLING WET CONNECTION SI FEVE ON 12-INCH WATER MAIN PIPE WITH VARIOUS OUT ETS.  | 64.12ESEG EXTENDING HOUSE SERVICE WATER CONNECTIONS (EQUAL TO OR GREATER THAN 3-INCH DIAMETER) 64.13WC12 FURNISHING, DELIVERING AND INSTALLING WET CONNECTION SI FEVE ON 12-INCH WATER MAIN PIPE WITH VARIOUS OUT 17-INCH WATER WATER MAIN PIPE WITH VARIOUS OUT 17-INCH WATER WA | 64.12ESEG  EXTENDING HOUSE SERVICE WATER CONNECTIONS (EQUAL TO OR GREATER THAN 3-INCH DIAMETER)  64.13WC12  FURNISHING, DELIVERING AND INSTALLING WET CONNECTION SI FEVE ON 12-INCH WATER MAIN PIPE WITH VARIOUS OF ITHERS.  | 64.12ESEG  EXTENDING HOUSE SERVICE WATER CONNECTIONS (EQUAL TO OR GREATER THAN 3-INCH DIAMETER)  64.13WC12  FURNISHING, DELIVERING AND INSTALLING WET CONNECTION SI FEVE ON 12-INCH WATER MAIN PIPE WITH VARIOUS OUT FTS.   
  | 64.12ESEG EXTENDING HOUSE SERVICE WATER CONNECTIONS (EQUAL TO OR GREATER THAN 3-INCH DIAMETER) 64.13WC12 FURNISHING, DELIVERING AND INSTALLING WET CONNECTION SI FEVE ON 12-INCH WATER MAIN PIPE WITH VARIOUS OUT FTS  | 64.12ESEG EXTENDING HOUSE SERVICE WATER CONNECTIONS (EQUAL TO OR GREATER THAN 3-INCH DIAMETER) 64.13WC12 FURNISHING, DELIVERING AND INSTALLING WET CONNECTION SI FEVE ON 12-INCH WATER MAIN PIPE WITH VARIOUS OUT IFTS   | 64.12ESEG  EXTENDING HOUSE SERVICE WATER CONNECTIONS  (EQUAL TO OR GREATER THAN 3-INCH DIAMETER)  EXTENDING HOUSE SERVICE WATER CONNECTIONS (EQUAL TO OR GREATER THAN 3-INCH DIAMETER)  64.13WC12  FURNISHING, DELIVERING AND INSTALLING WET CONNECTION SI FEVE ON 12-INCH WATER MAIN PIPE WITH VARIOUS OUT 17-INCH WATER WAIN PIPE WITH VARIOUS OUT 17-INCH WATER W | CUTTING AND OFFSETTING HOUSE SERVICE WATER CONNECTIONS (EQUAL TO OR GREATER THAN 3-INCH DIAMETER.)  64.12ESEG  EXTENDING HOUSE SERVICE WATER CONNECTIONS (EQUAL TO OR GREATER THAN 3-INCH DIAMETER.)  64.13WC12  FURNISHING, DELIVERING AND INSTALLING WET CONNECTION SI FEVE ON 12-INCH WATER MAIN PIPE WITH VARIOUS OUT ITS  | CUTTING AND OFFSETTING HOUSE SERVICE WATER CONNECTIONS  (EQUAL TO OR GREATER THAN 3-INCH DIAMETER)  64.12ESEG  EXTENDING HOUSE SERVICE WATER CONNECTIONS (EQUAL TO OR GREATER THAN 3-INCH DIAMETER)  64.13WC12  64.13WC12  FURNISHING, DELIVERING AND INSTALLING WET CONNECTION SI FEVE ON 12-INCH WATER MAIN PIPE WITH VARIOUS OUT FTS  | CUTTING AND OFFSETTING HOUSE SERVICE WATER CONNECTIONS (EQUAL TO OR GREATER THAN 3-INCH DIAMETER)  64.12ESEG  EXTENDING HOUSE SERVICE WATER CONNECTIONS (EQUAL TO OR GREATER THAN 3-INCH DIAMETER)  64.13WC12  64.13WC12  FURNISHING, DELIVERING AND INSTALLING WET CONNECTION SI FEVE ON 12-INCH WATER WAIN PIPE WITH VARIOUS OUT ETS.   
  | CUTTING AND OFFSETTING HOUSE SERVICE WATER CONNECTIONS (EQUAL TO OR GREATER THAN 3-INCH DIAMETER)  64.12ESEG  EXTENDING HOUSE SERVICE WATER CONNECTIONS (EQUAL TO OR GREATER THAN 3-INCH DIAMETER)  64.13WC12  64.13WC12  FURNISHING, DELIVERING AND INSTALLING WET CONNECTION SI FEVE ON 12-INCH WATER WAIN PIPE WITH VARIOUS OUT ETS   | 63.11VC FURNISHING AND DELIVERING VARIOUS CASTINGS FURNISHING AND DELIVERING VARIOUS CASTINGS 64.11EL WITHDRAWING AND REPLACING HOUSE SERVICES USING 1-1/2- INCH OR LARGER SCREW TAPS 64.12COEG CUTTING AND OFFSETTING HOUSE SERVICE WATER CONNECTIONS (EQUAL TO OR GREATER THAN 3-INCH DIAMETER) 64.12ESEG EXTENDING HOUSE SERVICE WATER CONNECTIONS (EQUAL TO OR GREATER THAN 3-INCH DIAMETER) 64.13WC12 EXTENDING HOUSE SERVICE WATER CONNECTIONS GREATER THAN 3-INCH DIAMETER) 64.13WC12 SIRVE ON 12-INCH WATER MAIN BIPS WITH VARIOUS OFFITTING SITTINGS SIRVE ON 12-INCH WATER MAIN BIPS WITH VARIOUS OFFITTINGS SIRVE ON 12-INCH WATER MAIN BIPS WITH VARIOUS OFFITTINGS SIRVE ON 12-INCH WATER MAIN BIPS WITH VARIOUS OFFITTINGS SIRVE ON 12-INCH WATER MAIN BIPS WITH VARIOUS OFFITTINGS SIRVE ON 12-INCH WATER MAIN BIPS WITH VARIOUS OFFITTINGS   | 63.11VC FURNISHING AND DELIVERING VARIOUS CASTINGS FURNISHING AND DELIVERING VARIOUS CASTINGS FURNISHING AND DELIVERING VARIOUS CASTINGS FURNISHING AND DELIVERING AND REPLACING HOUSE SERVICES USING 1-1/2- INCH OR LARGER SCREW TAPS GATILL WITHDRAWING AND DELIVERING HOUSE SERVICES USING 1-1/2- INCH OR LARGER SCREW TAPS GATILL WITHDRAWING AND OFFSETTING HOUSE SERVICE WATER CONNECTIONS (EQUAL TO OR GREATER THAN 3-INCH DIAMETER)  GATILL  GATILL  64.12COEG  CUTTING AND OFFSETTING HOUSE SERVICE WATER CONNECTIONS (EQUAL TO OR GREATER THAN 3-INCH DIAMETER)  GATILL  GATILL  GATILL  10.00  L.F.  GATILL  GATILL  10.00  L.F.  GATILL  GATILL  10.00  GATILL  GA | 63.11VC FURNISHING AND DELIVERING VARIOUS CASTINGS FURNISHING AND DELIVERING AND OFFSETTING HOUSE SERVICES USING 1-1/2- INCH OR LARGERS SCREW TAPS GA. 12COEG CUTTING AND OFFSETTING HOUSE SERVICE WATER CONNECTIONS FEQUAL TO OR GREATER THAN 3-INCH DIAMETER) GA. 13WC12  GA. 13WC12  SA FEVE ON 12-INCH DIAMETER) SA FEVE ON 12-INCH DIAMETER) SA FEVE ON 12-INCH DIAMETER) SA FEVE ON 12-INCH WATER WAIN PIPE WITH VARIOUS OFFT INTS SA FEVE ON 12-INCH WATER WAIN PIPE WITH VARIOUS OFFT INTS SA FEVE ON 12-INCH WATER WAIN PIPE WITH VARIOUS OFFT INTS SA FEVE ON 12-INCH WATER WAIN PIPE WITH VARIOUS OFFT INTS SA FEVE ON 12-INCH WATER WAIN PIPE WITH VARIOUS OFFT INTS SA FEVE ON 12-INCH WATER WAIN PIPE WITH VARIOUS OFFT INTS SA FEVE ON 12-INCH WATER WAIN PIPE WITH VARIOUS OFFT INTS SA FEVE ON 12-INCH WATER WAIN PIPE WITH VARIOUS OFFT INTS SA FEVE ON 12-INCH WATER WAIN PIPE WITH VARIOUS OFFT INTS SA FEVE ON 12-INCH WATER WAIN PIPE WITH VARIOUS OFFT INTS SA FEVE ON 12-INCH WATER WAIN PIPE WITH VARIOUS OFFT INTS SA FEVE ON 12-INCH WATER WAIN PIPE WITH VARIOUS OFFT INTS SA FEVE ON 12-INCH WAINS WAIN PIPE WAIN VARIOUS OFFT INTS SA FEVE ON 12-INCH WAINS WAIN WAIN PIPE WAIN VARIOUS OFFT INTS SA FEVE ON 12-INCH WAINS WAIN PIPE WAIN VARIOUS OFFT INTS SA FEVE ON 12-INCH WAINS WAIN PIPE WAIN VARIOUS OFFT INTS SA FEVE ON 12-INCH WAINS WAIN PIPE WAIN VARIOUS OFFT INTS SA FEVE ON 12-INCH WAINS WAIN PIPE WAIN VARIOUS OFFT INTS SA FEVE ON 12-INCH WAINS WAIN PIPE WAIN VARIOUS OFFT INTS SA FEVE ON 12-INCH WAINS WAIN PIPE WAIN VARIOUS OFFT INTS SA FEVE ON 12-INCH WAINS WAIN PIPE WAIN VARIOUS OFFT INTS SA FEVE ON 12-INCH WAIN PIPE WAIN VARIOUS OFFT INTS SA FEVE ON 12-INCH WAIN PIPE WAIN VARIOUS OFFT INTS SA FEVE ON 12-INCH WAIN PIPE WAIN VARIOUS OFFT INTS SA FEVE ON 12-INCH WAIN PIPE WAIN VARIOUS OFFT INTS SA FEVE ON 12-INCH WAIN PIPE WAIN VARIOUS OFFT INTS SA FEVE ON 12-INCH WAIN  |
| 65.11BR FURNISHING, DELIVERING AND INSTALLING BANDS, RODS, WASHERS, ETC., COMPLETE, FOR RESTRAINING JOINTS 65.21PS 825.00  |  |  | FURNISHING, DELIVERING AND INSTALLING WET CONNECTION   | FURNISHING, DELIVERING AND INSTALLING WET CONNECTION   
   | 64.13WC12  FURNISHING, DELIVERING AND INSTALLING WET CONNECTION  | 64.13WC12  FURNISHING, DELIVERING AND INSTALLING WET CONNECTION  | 64.13WC12 3.00 FURNISHING, DELIVERING AND INSTALLING WET CONNECTION  | 64.13WC12 3.00 FURNISHING, DELIVERING AND INSTALLING WET CONNECTION  | 64.13WC12 3.00 FURNISHING, DELIVERING AND INSTALLING WET CONNECTION   
  | 64.13WC12 3.00 FURNISHING, DELIVERING AND INSTALLING WET CONNECTION  | 64.13WC12 3.00 FURNISHING, DELIVERING AND INSTALLING WET CONNECTION  | GREATER THAN 3-INCH DIAMETER)  64.13WC12  FURNISHING, DELIVERING AND INSTALLING WET CONNECTION   
   | EXTENDING HOUSE SERVICE WATER CONNECTIONS (EQUAL TO OR GREATER THAN 3-INCH DIAMETER)  64.13WC12  FURNISHING, DELIVERING AND INSTALLING WET
CONNECTION  | EXTENDING HOUSE SERVICE WATER CONNECTIONS (EQUAL TO OR GREATER THAN 3-INCH DIAMETER)  64.13WC12  FURNISHING, DELIVERING AND INSTALLING WET CONNECTION  | EXTENDING HOUSE SERVICE WATER CONNECTIONS (EQUAL TO OR GREATER THAN 3-INCH DIAMETER)  64.13WC12  FURNISHING, DELIVERING AND INSTALLING WET CONNECTION  | 64.12ESEG EXTENDING HOUSE SERVICE WATER CONNECTIONS (EQUAL TO OR GREATER THAN 3-INCH DIAMETER) 64.13WC12 FURNISHING, DELIVERING AND INSTALLING WET CONNECTION  
  | 64.12ESEG EXTENDING HOUSE SERVICE WATER CONNECTIONS (EQUAL TO OR GREATER THAN 3-INCH DIAMETER) 64.13WC12 FURNISHING, DELIVERING AND INSTALLING WET CONNECTION  
   | 64.12ESEG  EXTENDING HOUSE SERVICE WATER CONNECTIONS (EQUAL TO OR GREATER THAN 3-INCH DIAMETER)  64.13WC12  FURNISHING, DELIVERING AND INSTALLING WET CONNECTION   | 64.12ESEG EXTENDING HOUSE SERVICE WATER CONNECTIONS (EQUAL TO OR GREATER THAN 3-INCH DIAMETER) 64.13WC12 FURNISHING, DELIVERING AND INSTALLING WET CONNECTION  | 64.12ESEG EXTENDING HOUSE SERVICE WATER CONNECTIONS (EQUAL TO OR GREATER THAN 3-INCH DIAMETER) 64.13WC12 FURNISHING, DELIVERING AND INSTALLING WET CONNECTION   
  | 64.12ESEG EXTENDING HOUSE SERVICE WATER CONNECTIONS (EQUAL TO OR GREATER THAN 3-INCH DIAMETER) 64.13WC12 FURNISHING, DELIVERING AND INSTALLING WET CONNECTION  | 64.12ESEG EXTENDING HOUSE SERVICE WATER CONNECTIONS (EQUAL TO OR GREATER THAN 3-INCH DIAMETER) 64.13WC12 FURNISHING, DELIVERING AND INSTALLING WET CONNECTION  3.00  | 64.12ESEG EXTENDING HOUSE SERVICE WATER CONNECTIONS (EQUAL TO OR GREATER THAN 3-INCH DIAMETER) 64.13WC12 FURNISHING, DELIVERING AND INSTALLING WET CONNECTION  3.00  | 64.12ESEG  EXTENDING HOUSE SERVICE WATER CONNECTIONS  (EQUAL TO OR GREATER THAN 3-INCH DIAMETER)  EXTENDING HOUSE SERVICE WATER CONNECTIONS (EQUAL TO OR GREATER THAN 3-INCH DIAMETER)  64.13WC12  FURNISHING, DELIVERING AND INSTALLING WET CONNECTION  3.00  | CUTTING AND OFFSETTING HOUSE SERVICE WATER CONNECTIONS (EQUAL TO OR GREATER THAN 3-INCH DIAMETER)  64.12ESEG  EXTENDING HOUSE SERVICE WATER CONNECTIONS (EQUAL TO OR GREATER THAN 3-INCH DIAMETER)  64.13WC12  FURNISHING, DELIVERING AND INSTALLING WET CONNECTION  FURNISHING, DELIVERING AND INSTALLING WET CONNECTION  
   | CUTTING AND OFFSETTING HOUSE SERVICE WATER CONNECTIONS (EQUAL TO OR GREATER THAN 3-INCH DIAMETER)  64.12ESEG  EXTENDING HOUSE SERVICE WATER CONNECTIONS (EQUAL TO OR GREATER THAN 3-INCH DIAMETER)  64.13WC12  FURNISHING, DELIVERING AND INSTALLING WET CONNECTION  FURNISHING, DELIVERING AND INSTALLING WET CONNECTION  | CUTTING AND OFFSETTING HOUSE SERVICE WATER CONNECTIONS (EQUAL TO OR GREATER THAN 3-INCH DIAMETER)  64.12ESEG EXTENDING HOUSE SERVICE WATER CONNECTIONS (EQUAL TO OR GREATER THAN 3-INCH DIAMETER)  64.13WC12  GABOLYERING AND INSTALLING WET CONNECTION  FURNISHING, DELIVERING AND INSTALLING WET CONNECTION  | CUTTING AND OFFSETTING HOUSE SERVICE WATER CONNECTIONS (EQUAL TO OR GREATER THAN 3-INCH DIAMETER)  64.12ESEG EXTENDING HOUSE SERVICE WATER CONNECTIONS (EQUAL TO OR GREATER THAN 3-INCH DIAMETER)  64.13WC12 FURNISHING, DELIVERING AND INSTALLING WET CONNECTION  3.00  | 63.11VC FURNISHING AND DELIVERING VARIOUS CASTINGS FURNISHING AND DELIVERING VARIOUS CASTINGS 64.11EL WITHDRAWING AND REPLACING HOUSE SERVICES USING 1-1/2- INCH OR LARGER SCREW TAPS GUATING AND OFFSETTING HOUSE SERVICE WATER CONNECTIONS (EQUAL TO OR GREATER THAN 3-INCH DIAMETER) 64.12ESEG EXTENDING HOUSE SERVICE WATER CONNECTIONS (EQUAL TO OR GREATER THAN 3-INCH DIAMETER) 64.13WC12 64.13WC12 64.13WC12 64.13WC12 65.00 66.17 | 63.11VC FURNISHING AND DELIVERING VARIOUS CASTINGS FURNISHING AND DELIVERING VARIOUS CASTINGS FURNISHING AND DELIVERING VARIOUS CASTINGS FURNISHING AND DELIVERING WARTER CONNECTIONS FURNISHING AND DELIVERING WARTER CONNECTIONS FURNISHING, DELIVERING AND INSTALLING WET CONNECTION  63.11VC FURNISHING, DELIVERING AND INSTALLING WET CONNECTION  15.00 FACH  5.00 FACH  5.00 FACH  64.12COEG  CUTTING AND OFFSETTING HOUSE SERVICE WATER CONNECTIONS FOUNTING AND OFFSETTING HOUSE SERVICE WATER CONNECTIONS FOUNTING HAN 3-INCH DIAMETER)  64.13WC12 FURNISHING, DELIVERING AND INSTALLING WET CONNECTION  64.13WC12 FURNISHING, DELIVERING AND INSTALLING WET CONNECTION  
  | 64.12ESEG EXTING AND DELIVERING AND INSTALLING WET CONNECTION  64.13WITH DELIVERING AND INSTALLING WET CONNECTION  64.13WC12  64.13WC12  64.13WC12  64.13WC12  64.13WC12  64.13WC12  64.13WC12  65.00  66.00WITH DELIVERING AND INSTALLING WET CONNECTION  66.13WC12  |
| 65.11BR EURNISHING, DELIVERING AND INSTALLING BANDS, RODS, WASHERS, ETC., COMPLETE, FOR RESTRAINING JOINTS 65.21PS 825.00  | SCHEVE ON IZ-INCH WATER MAIN PIPE WITH VARIOUS COTTETS   | SCEEVE ON 12-INCH WAI ER MAIN PIPE WITH VARIOUS OUTETS   | FURNISHING, DELIVERING AND INSTALLING WET CONNECTION   | FURNISHING, DELIVERING AND INSTALLING WET CONNECTION   
   | 64.13WC12 SUBLIVERING AND INSTALLING WET CONNECTION  | 64.13WC12 SUBJUYERING AND INSTALLING WET CONNECTION  | 64.13WC12 3.00 FURNISHING, DELIVERING AND INSTALLING WET CONNECTION  | 64.13WC12 3.00 FURNISHING, DELIVERING AND INSTALLING WET CONNECTION  | 64.13WC12 3.00 FURNISHING, DELIVERING AND INSTALLING WET CONNECTION   
  | 64.13WC12 3.00 FURNISHING, DELIVERING AND INSTALLING WET CONNECTION  | 64.13WC12 3.00 FURNISHING, DELIVERING AND INSTALLING WET CONNECTION  | GREATER THAN 3-INCH DIAMETER)  64.13WC12 FURNISHING, DELIVERING AND INSTALLING WET CONNECTION  
   | EXTENDING HOUSE SERVICE WATER CONNECTIONS (EQUAL TO OR GREATER THAN 3-INCH DIAMETER)  64.13WC12  FURNISHING, DELIVERING AND INSTALLING WET
CONNECTION  | EXTENDING HOUSE SERVICE WATER CONNECTIONS (EQUAL TO OR GREATER THAN 3-INCH DIAMETER)  64.13WC12  FURNISHING, DELIVERING AND INSTALLING WET CONNECTION  | EXTENDING HOUSE SERVICE WATER CONNECTIONS (EQUAL TO OR GREATER THAN 3-INCH DIAMETER)  64.13WC12  FURNISHING, DELIVERING AND INSTALLING WET CONNECTION  | 64.12ESEG EXTENDING HOUSE SERVICE WATER CONNECTIONS (EQUAL TO OR GREATER THAN 3-INCH DIAMETER)  64.13WC12 FURNISHING, DELIVERING AND INSTALLING WET CONNECTION   
  | 64.12ESEG EXTENDING HOUSE SERVICE WATER CONNECTIONS (EQUAL TO OR GREATER THAN 3-INCH DIAMETER) 64.13WC12 FURNISHING, DELIVERING AND INSTALLING WET CONNECTION  
   | 64.12ESEG  EXTENDING HOUSE SERVICE WATER CONNECTIONS (EQUAL TO OR GREATER THAN 3-INCH DIAMETER)  64.13WC12  FURNISHING, DELIVERING AND INSTALLING WET CONNECTION   | 64.12ESEG EXTENDING HOUSE SERVICE WATER CONNECTIONS (EQUAL TO OR GREATER THAN 3-INCH DIAMETER) 64.13WC12 FURNISHING, DELIVERING AND INSTALLING WET CONNECTION  | 64.12ESEG EXTENDING HOUSE SERVICE WATER CONNECTIONS (EQUAL TO OR GREATER THAN 3-INCH DIAMETER) 64.13WC12 FURNISHING, DELIVERING AND INSTALLING WET CONNECTION   
  | 64.12ESEG  EXTENDING HOUSE SERVICE WATER CONNECTIONS (EQUAL TO OR GREATER THAN 3-INCH DIAMETER)  64.13WC12  FURNISHING, DELIVERING AND INSTALLING WET CONNECTION   | 64.12ESEG EXTENDING HOUSE SERVICE WATER CONNECTIONS (EQUAL TO OR GREATER THAN 3-INCH DIAMETER) 64.13WC12 FURNISHING, DELIVERING AND INSTALLING WET CONNECTION  | (EQUAL TO OR GREATER THAN 3-INCH DIAMETER)  64.12ESEG  EXTENDING HOUSE SERVICE WATER CONNECTIONS (EQUAL TO OR GREATER THAN 3-INCH DIAMETER)  64.13WC12  FURNISHING, DELIVERING AND INSTALLING WET CONNECTION   | 64.12ESEG  EXTENDING HOUSE SERVICE WATER CONNECTIONS  GREATER THAN 3-INCH DIAMETER)  64.13WC12  FURNISHING, DELIVERING AND INSTALLING WET CONNECTION  GREATER THAN 3-INCH DIAMETER)  3.00  | CUTTING AND OFFSETTING HOUSE SERVICE WATER CONNECTIONS (EQUAL TO OR GREATER THAN 3-INCH DIAMETER)  64.12ESEG  EXTENDING HOUSE SERVICE WATER CONNECTIONS (EQUAL TO OR GREATER THAN 3-INCH DIAMETER)  64.13WC12  FURNISHING, DELIVERING AND INSTALLING WET CONNECTION  
   | CUTTING AND OFFSETTING HOUSE SERVICE WATER CONNECTIONS (EQUAL TO OR GREATER THAN 3-INCH DIAMETER)  64.12ESEG  EXTENDING HOUSE SERVICE WATER CONNECTIONS (EQUAL TO OR GREATER THAN 3-INCH DIAMETER)  64.13WC12  FURNISHING, DELIVERING AND INSTALLING WET CONNECTION  | CUTTING AND OFFSETTING HOUSE SERVICE WATER CONNECTIONS (EQUAL TO OR GREATER THAN 3-INCH DIAMETER)  64.12ESEG  EXTENDING HOUSE SERVICE WATER CONNECTIONS (EQUAL TO OR GREATER THAN 3-INCH DIAMETER)  64.13WC12  FURNISHING, DELIVERING AND INSTALLING WET CONNECTION  | CUTTING AND OFFSETTING HOUSE SERVICE WATER CONNECTIONS (EQUAL TO OR GREATER THAN 3-INCH DIAMETER)  64.12ESEG  EXTENDING HOUSE SERVICE WATER CONNECTIONS (EQUAL TO OR GREATER THAN 3-INCH DIAMETER)  64.13WC12  FURNISHING, DELIVERING AND INSTALLING WET CONNECTION  | 64.11EL WITHDRAWING AND DELIVERING VARIOUS CASTINGS  64.11EL WITHDRAWING AND REPLACING HOUSE SERVICES USING 1-1/2- INCH DRAWING AND REPLACING HOUSE SERVICE WATER CONNECTIONS  64.12COEG CUTTING AND OFFSETTING HOUSE SERVICE WATER CONNECTIONS  (EQUAL TO OR GREATER THAN 3-INCH DIAMETER)  64.12ESEG EXTENDING HOUSE SERVICE WATER CONNECTIONS (EQUAL TO OR GREATER THAN 3-INCH DIAMETER)  64.13WC12  FURNISHING, DELIVERING AND INSTALLING WET CONNECTION  64.13WC12  FURNISHING, DELIVERING AND INSTALLING WET CONNECTION  | 63.11VC         15.00         TONS         CISS           FURNISHING AND DELIVERING VARIOUS CASTINGS         15.00         FACH         15.00         FACH           64.11EL         5.00         EACH         5.00         EACH         64.12E         64.13E         64.13B         64.13B <t< td=""><td>64.12COEG CUTING AND OF SETTING HOUSE SERVICE WITHOUT OR GREATER THAN 3-INCH DIAMETER) 64.12ESEG ECICLA IN OR GREATER THAN 3-INCH DIAMETER) 64.13WC12 EACH WITHOUT OR GREATER THAN 3-INCH DIAMETER) 64.13WC12 EACH WITHOUT OR GREATER THAN 3-INCH DIAMETER) 64.13WC12 EACH FURNISHING, DELIVERING AND INSTALLING WET CONNECTION FURNISHING, DELIVERING AND INSTALLING WET CONNECTION FURNISHING, DELIVERING AND INSTALLING WET CONNECTION</td></t<>   | 64.12COEG CUTING AND OF SETTING HOUSE SERVICE WITHOUT OR GREATER THAN 3-INCH DIAMETER) 64.12ESEG ECICLA IN OR GREATER THAN 3-INCH DIAMETER) 64.13WC12 EACH WITHOUT OR GREATER THAN 3-INCH DIAMETER) 64.13WC12 EACH WITHOUT OR GREATER THAN 3-INCH DIAMETER) 64.13WC12 EACH FURNISHING, DELIVERING AND INSTALLING WET CONNECTION FURNISHING, DELIVERING AND INSTALLING WET CONNECTION
FURNISHING, DELIVERING AND INSTALLING WET CONNECTION  |
| 65.11BR 1,000.00 EURNISHING, DELIVERING AND INSTALLING BANDS, RODS, WASHERS, ETC., COMPLETE, FOR RESTRAINING JOINTS 825.00 825.00  | SLEEVE ON 12-INCH WATER MAIN PIPE WITH VARIOUS OUTLETS   | SLEEVE ON 12-INCH WATER MAIN PIPE WITH VARIOUS OUTLETS   | MOITCHING ON LINE ON CALL ON C | ELIDMICHIA DEI MEDINO AND INSTALLING MET COMMECTION  | 64.13WC12 ELIDNISCHING DELINERATION AND INSTALLING MET COMMECTION   
  | 64.13WC12 SIDDING THE INFORMATION OF THE PROPERTY CONNECTION   | 64.13WC12 3.00   | GREATER THAN 3-INCH DIAMETER)  64.13WC12  ELIDAIRCHIAG DELIMEDIAG AND INSTALLING MET COMMECTION  
   | EXTENDING HOUSE SERVICE WATER CONNECTIONS (EQUAL TO OR GREATER THAN 3-INCH DIAMETER)  64.13WC12  64.13WC12  3.00  
  | GREATER THAN 3-INCH DIAMETER)  64.13WC12  64.00000000000000000000000000000000000   | EXTENDING HOUSE SERVICE WATER CONNECTIONS (EQUAL TO OR GREATER THAN 3-INCH DIAMETER)  64.13WC12  64.13WC12  64.00000000000000000000000000000000000   | 64.12ESEG EXTENDING HOUSE SERVICE WATER CONNECTIONS (EQUAL TO OR GREATER THAN 3-INCH DIAMETER) 64.13WC12 64.13WC12 65.000000000000000000000000000000000000   
  | 64.12ESEG  EXTENDING HOUSE SERVICE WATER CONNECTIONS (EQUAL TO OR GREATER THAN 3-INCH DIAMETER)  64.13WC12  64.13WC12  S.00  
   | 64.12ESEG  EXTENDING HOUSE SERVICE WATER CONNECTIONS (EQUAL TO OR GREATER THAN 3-INCH DIAMETER)  64.13WC12  64.13WC12  S.00  | 64.12ESEG EXTENDING HOUSE SERVICE WATER CONNECTIONS (EQUAL TO OR GREATER THAN 3-INCH DIAMETER) 64.13WC12 64.13WC12 64.13WC12 64.13WC12   | 64.12ESEG EXTENDING HOUSE SERVICE WATER CONNECTIONS (EQUAL TO OR GREATER THAN 3-INCH DIAMETER) 64.13WC12 64.13WC12 65.000000000000000000000000000000000000   | 64.12ESEG  EXTENDING HOUSE SERVICE WATER CONNECTIONS (EQUAL TO OR GREATER THAN 3-INCH DIAMETER)  64.13WC12  64.13WC12  S.00  
   | 64.12ESEG EXTENDING HOUSE SERVICE WATER CONNECTIONS (EQUAL TO OR GREATER THAN 3-INCH DIAMETER) 64.13WC12 64.13WC12 64.13WC12 64.13WC12   | 64.12ESEG EXTENDING HOUSE SERVICE WATER CONNECTIONS (EQUAL TO OR GREATER THAN 3-INCH DIAMETER) 64.13WC12 64.13WC12 65.000000000000000000000000000000000000   | 64.12ESEG  EXTENDING HOUSE SERVICE WATER CONNECTIONS  (EQUAL TO OR GREATER THAN 3-INCH DIAMETER)  EXTENDING HOUSE SERVICE WATER CONNECTIONS (EQUAL TO OR GREATER THAN 3-INCH DIAMETER)  64.13WC12  ELIDNISCHING DELIVEDING AND INSTALL INC. WET CONNECTION  3.00   | CUTTING AND OFFSETTING HOUSE SERVICE WATER CONNECTIONS (EQUAL TO OR GREATER THAN 3-INCH DIAMETER)  64.12ESEG  EXTENDING HOUSE SERVICE WATER CONNECTIONS (EQUAL TO OR GREATER THAN 3-INCH DIAMETER)  64.13WC12  64.13WC12  S.00   
   | CUTTING AND OFFSETTING HOUSE SERVICE WATER CONNECTIONS (EQUAL TO OR GREATER THAN 3-INCH DIAMETER)  64.12ESEG  EXTENDING HOUSE SERVICE WATER CONNECTIONS (EQUAL TO OR GREATER THAN 3-INCH DIAMETER)  64.13WC12  64.13WC12  S.00   | CUTTING AND OFFSETTING HOUSE SERVICE WATER CONNECTIONS (EQUAL TO OR GREATER THAN 3-INCH DIAMETER)  64.12ESEG  EXTENDING HOUSE SERVICE WATER CONNECTIONS (EQUAL TO OR GREATER THAN 3-INCH DIAMETER)  64.13WC12  64.13WC12  S.00   | CUTTING AND OFFSETTING HOUSE SERVICE WATER CONNECTIONS (EQUAL TO OR GREATER THAN 3-INCH DIAMETER)  64.12ESEG  EXTENDING HOUSE SERVICE WATER CONNECTIONS (EQUAL TO OR GREATER THAN 3-INCH DIAMETER)  64.13WC12  64.13WC12  S.00   | 63.11VC FURNISHING AND DELIVERING VARIOUS CASTINGS  64.11EL WITHDRAWING AND REPLACING HOUSE SERVICES USING 1-1/2- INCH OR LARGER SCREW TAPS  64.12COEG CUTTING AND OFFSETTING HOUSE SERVICE WATER CONNECTIONS (EQUAL TO OR GREATER THAN 3-INCH DIAMETER)  64.12ESEG EXTENDING HOUSE SERVICE WATER CONNECTIONS (EQUAL TO OR GREATER THAN 3-INCH DIAMETER)  64.12ESEG EXTENDING HOUSE SERVICE WATER CONNECTIONS (EQUAL TO OR GREATER THAN 3-INCH DIAMETER)  64.13WC12  64.13WC12  64.13WC12  | 63.11VC FURNISHING AND DELIVERING VARIOUS CASTINGS  64.11EL WITHDRAWING AND REPLACING HOUSE SERVICES USING 1-1/2- INCH OR LARGER SCREW TAPS  64.12COEG CUTTING AND OFFSETTING HOUSE SERVICE WATER CONNECTIONS (EQUAL TO OR GREATER THAN 3-INCH DIAMETER)  64.12ESEG  64.12ESEG  64.12ESEG  64.13WC12  64.13WC12  64.13WC12  64.13WC12   
  | 64.12COEG CUTING AND OFFSETING HOUSE SERVICE WATER CONNECTIONS (EQUAL TO OR GREATER THAN 3-INCH DIAMETER) EXTENDING HOUSE SERVICE WATER CONNECTIONS (EQUAL TO OR GREATER THAN 3-INCH DIAMETER) EXTENDING HOUSE SERVICE WATER CONNECTIONS (EQUAL TO OR GREATER THAN 3-INCH DIAMETER) EXTENDING HOUSE SERVICE WATER CONNECTIONS (EQUAL TO OR GREATER THAN 3-INCH DIAMETER) EXTENDING HOUSE SERVICE WATER CONNECTIONS (EQUAL TO OR GREATER THAN 3-INCH DIAMETER) EXTENDING HOUSE SERVICE WATER CONNECTIONS (EQUAL TO OR GREATER THAN 3-INCH DIAMETER)  64.13WC12  3.00  EACH  64.13WC12   |
| 65.21PS  FURNISHING, DELIVERING AND INSTALLING BANDS, RODS, WASHERS, ETC., COMPLETE, FOR RESTRAINING JOINTS  65.21PS  825.00   | SLEEVE ON 12-INCH WATER MAIN PIPE WITH VARIOUS OUTLETS   | SLEEVE ON 12-INCH WATER MAIN PIPE WITH VARIOUS OUTLETS   |  | 3.00   
   | 64.13WC12  | 64.13WC12  | 64.13WC12  | 64.13WC12 3.00   | 64.13WC12 3.00  
  | 64.13WC12 3.00   | GREATER THAN 3-INCH DIAMETER)  64.13WC12  3.00   | GREATER THAN 3-INCH DIAMETER)  64.13WC12  3.00   
   | EXTENDING HOUSE SERVICE WATER CONNECTIONS (EQUAL TO OR GREATER THAN 3-INCH DIAMETER)  64.13WC12  3.00   
  | EXTENDING HOUSE SERVICE WATER CONNECTIONS (EQUAL TO OR GREATER THAN 3-INCH DIAMETER)  64.13WC12  3.00  | EXTENDING HOUSE SERVICE WATER CONNECTIONS (EQUAL TO OR GREATER THAN 3-INCH DIAMETER)  64.13WC12  3.00  | 64.12ESEG EXTENDING HOUSE SERVICE WATER CONNECTIONS (EQUAL TO OR GREATER THAN 3-INCH DIAMETER) 64.13WC12 3.00  
  | 64.12ESEG EXTENDING HOUSE SERVICE WATER CONNECTIONS (EQUAL TO OR GREATER THAN 3-INCH DIAMETER) 64.13WC12 3.00  
   | 64.12ESEG EXTENDING HOUSE SERVICE WATER CONNECTIONS (EQUAL TO OR GREATER THAN 3-INCH DIAMETER) 64.13WC12 3.00  | 64.12ESEG EXTENDING HOUSE SERVICE WATER CONNECTIONS (EQUAL TO OR GREATER THAN 3-INCH DIAMETER) 64.13WC12 3.00  | 64.12ESEG EXTENDING HOUSE SERVICE WATER CONNECTIONS (EQUAL TO OR GREATER THAN 3-INCH DIAMETER) 64.13WC12 3.00   
  | 64.12ESEG EXTENDING HOUSE SERVICE WATER CONNECTIONS (EQUAL TO OR GREATER THAN 3-INCH DIAMETER) 64.13WC12 3.00  | 64.12ESEG EXTENDING HOUSE SERVICE WATER CONNECTIONS (EQUAL TO OR GREATER THAN 3-INCH DIAMETER) 64.13WC12 3.00  | (EQUAL TO OR GREATER THAN 3-INCH DIAMETER)  64.12ESEG  EXTENDING HOUSE SERVICE WATER CONNECTIONS (EQUAL TO OR GREATER THAN 3-INCH DIAMETER)  64.13WC12  3.00   | 64.12ESEG  EXTENDING HOUSE SERVICE WATER CONNECTIONS  64.12ESEG  EXTENDING HOUSE SERVICE WATER CONNECTIONS (EQUAL TO OR GREATER THAN 3-INCH DIAMETER)  64.13WC12  3.00   | CUTTING AND OFFSETTING HOUSE SERVICE WATER CONNECTIONS (EQUAL TO OR GREATER THAN 3-INCH DIAMETER)  64.12ESEG  EXTENDING HOUSE SERVICE WATER CONNECTIONS (EQUAL TO OR GREATER THAN 3-INCH DIAMETER)  64.13WC12  3.00  
   | CUTTING AND OFFSETTING HOUSE SERVICE WATER CONNECTIONS (EQUAL TO OR GREATER THAN 3-INCH DIAMETER)  64.12ESEG  EXTENDING HOUSE SERVICE WATER CONNECTIONS (EQUAL TO OR GREATER THAN 3-INCH DIAMETER)  64.13WC12  3.00  | CUTTING AND OFFSETTING HOUSE SERVICE WATER CONNECTIONS (EQUAL TO OR GREATER THAN 3-INCH DIAMETER)  64.12ESEG  EXTENDING HOUSE SERVICE WATER CONNECTIONS (EQUAL TO OR GREATER THAN 3-INCH DIAMETER)  64.13WC12  3.00  | CUTTING AND OFFSETTING HOUSE SERVICE WATER CONNECTIONS (EQUAL TO OR GREATER THAN 3-INCH DIAMETER)  64.12ESEG  EXTENDING HOUSE SERVICE WATER CONNECTIONS (EQUAL TO OR GREATER THAN 3-INCH DIAMETER)  64.13WC12  3.00  | 63.11VC         15.00         TONS           FURNISHING AND DELIVERING VARIOUS CASTINGS         5.00         EACH           64.11EL         5.00         EACH           WITHDRAWING AND REPLACING HOUSE SERVICES USING 1-1/2-INCH OR LARGER SCREW TAPS         25.00         L.F.           64.12COEG         CUTTING AND OFFSETTING HOUSE SERVICE WATER CONNECTIONS (EQUAL TO OR GREATER THAN 3-INCH DIAMETER)         10.00         L.F.           64.12ESEG         TOO GREATER THAN 3-INCH DIAMETER)         10.00         L.F.         EACH           64.13WC12         3.00         EACH         10.00         EACH  | 63.11VC         TONS         TONS         CIST           FURNISHING AND DELIVERING VARIOUS CASTINGS         5.00         EACH         EACH           64.11EL         5.00         EACH         EACH           WITH DRAWING AND REPLACING HOUSE SERVICES USING 1-1/2- INCH OR LARGER SCREW TAPS         25.00         L.F.           64.12COEG         CUTTING AND OFFSETTING HOUSE SERVICE WATER CONNECTIONS (EQUAL TO OR GREATER THAN 3-INCH DIAMETER)         10.00         L.F.           64.12ESEG         EXTENDING HOUSE SERVICE WATER CONNECTIONS (EQUAL TO OR GREATER THAN 3-INCH DIAMETER)         10.00         L.F.           64.13WC12         3.00         EACH         10.00  
  | 63.11VC         TEM NUMBER and DESCRIPTION         GF QUANTITY         LISTOR         TONS         CTS           63.11VC         FURNISHING AND DELIVERING VARIOUS CASTINGS         5.00         EACH         FACH         FACH           64.11EL         WITHDRAWING AND REPLACING HOUSE SERVICES USING 1-1/2- INCH OR LARGER SCREW TAPS         25.00         L.F.         FACH           64.12COEG         CUTTING AND OFSETTING HOUSE SERVICE WATER CONNECTIONS (EQUAL TO OR GREATER THAN 3-INCH DIAMETER)         10.00         L.F.         FACH           64.12ESEG         EXTENDING HOUSE SERVICE WATER CONNECTIONS (EQUAL TO OR GREATER THAN 3-INCH DIAMETER)         10.00         L.F.         FACH  |
| SLEEVE ON 12-INCH WATER MAIN PIPE WITH VARIOUS OUTLETS  65.11BR FURNISHING, DELIVERING AND INSTALLING BANDS, RODS, WASHERS, ETC., COMPLETE, FOR RESTRAINING JOINTS  65.21PS  825.00  | FURNISHING, DELIVERING AND INSTALLING WET CONNECTION SLEEVE ON 12-INCH WATER MAIN PIPE WITH VARIOUS OUTLETS  | FURNISHING, DELIVERING AND INSTALLING WET CONNECTION SLEEVE ON 12-INCH WATER MAIN PIPE WITH VARIOUS OUTLETS  |  | GF. ISWOIZ   
   | 64.13WC12  | 64.13WC12 3.00   | 64.13WC12  | 64.13WC12 3.00   | 64.13WC12 3.00  
  | 64.13WC12 3.00   | GREATER THAN 3-INCH DIAMETER)  64.13WC12  3.00   | GREATER THAN 3-INCH DIAMETER)  64.13WC12  3.00   
   | EXTENDING HOUSE SERVICE WATER CONNECTIONS (EQUAL TO OR GREATER THAN 3-INCH DIAMETER)  64.13WC12  3.00   
  | EXTENDING HOUSE SERVICE WATER CONNECTIONS (EQUAL TO OR GREATER THAN 3-INCH DIAMETER)  64.13WC12  3.00  | EXTENDING HOUSE SERVICE WATER CONNECTIONS (EQUAL TO OR GREATER THAN 3-INCH DIAMETER)  64.13WC12  3.00  | 64.13WC12  64.13WC12  10.00  10.00  10.00  10.00  10.00  
  | 64.12ESEG EXTENDING HOUSE SERVICE WATER CONNECTIONS (EQUAL TO OR GREATER THAN 3-INCH DIAMETER) 64.13WC12 3.00  
   | 64.12ESEG EXTENDING HOUSE SERVICE WATER CONNECTIONS (EQUAL TO OR GREATER THAN 3-INCH DIAMETER) 64.13WC12 3.00  | 64.12ESEG EXTENDING HOUSE SERVICE WATER CONNECTIONS (EQUAL TO OR GREATER THAN 3-INCH DIAMETER) 64.13WC12 3.00  | 64.12ESEG EXTENDING HOUSE SERVICE WATER CONNECTIONS (EQUAL TO OR GREATER THAN 3-INCH DIAMETER) 64.13WC12 3.00   
  | 64.12ESEG EXTENDING HOUSE SERVICE WATER CONNECTIONS (EQUAL TO OR GREATER THAN 3-INCH DIAMETER) 64.13WC12 3.00  | 64.12ESEG EXTENDING HOUSE SERVICE WATER CONNECTIONS (EQUAL TO OR GREATER THAN 3-INCH DIAMETER)  64.13WC12  3.00  | (EQUAL TO OR GREATER THAN 3-INCH DIAMETER)  64.12ESEG  EXTENDING HOUSE SERVICE WATER CONNECTIONS (EQUAL TO OR GREATER THAN 3-INCH DIAMETER)  64.13WC12  3.00   | 64.12ESEG  EXTENDING HOUSE SERVICE WATER CONNECTIONS  64.12ESEG  EXTENDING HOUSE SERVICE WATER CONNECTIONS (EQUAL TO OR GREATER THAN 3-INCH DIAMETER)  64.13WC12  3.00   | CUTTING AND OFFSETTING HOUSE SERVICE WATER CONNECTIONS (EQUAL TO OR GREATER THAN 3-INCH DIAMETER)  64.12ESEG  EXTENDING HOUSE SERVICE WATER CONNECTIONS (EQUAL TO OR GREATER THAN 3-INCH DIAMETER)  64.13WC12  3.00  
   | CUTTING AND OFFSETTING HOUSE SERVICE WATER CONNECTIONS (EQUAL TO OR GREATER THAN 3-INCH DIAMETER)  64.12ESEG  EXTENDING HOUSE SERVICE WATER CONNECTIONS (EQUAL TO OR GREATER THAN 3-INCH DIAMETER)  64.13WC12  3.00  | CUTTING AND OFFSETTING HOUSE SERVICE WATER CONNECTIONS (EQUAL TO OR GREATER THAN 3-INCH DIAMETER)  64.12ESEG  EXTENDING HOUSE SERVICE WATER CONNECTIONS (EQUAL TO OR GREATER THAN 3-INCH DIAMETER)  64.13WC12  3.00  | CUTTING AND OFFSETTING HOUSE SERVICE WATER CONNECTIONS (EQUAL TO OR GREATER THAN 3-INCH DIAMETER)  64.12ESEG  EXTENDING HOUSE SERVICE WATER CONNECTIONS (EQUAL TO OR GREATER THAN 3-INCH DIAMETER)  64.13WC12  3.00  | 63.11VC         15.00         TONS         FURINISHING AND DELIVERING VARIOUS CASTINGS         15.00         TONS         15.00         TONS         15.00         TONS         15.00         TONS         15.00   | 63.11VC         TONS         TONS         CIS           FURNISHING AND DELIVERING VARIOUS CASTINGS         5.00         FACH         FACH </td <td>63.11VC         TIEM NUMBER and DESCRIPTION         GF QUANTITY         LINIT         DOLLARS         CTS           63.11VC         FURNISHING AND DELIVERING VARIOUS CASTINGS         5.00         EACH         5.00         EACH           64.11EL         WITHDRAWING AND REPLACING HOUSE SERVICES USING 1-1/2- INCH OR LARGERS SCREWIZE WATER CONNECTIONS         25.00         L.F.         10.00           64.12COEG         CUTTING AND OFFSETTING HOUSE SERVICE WATER CONNECTIONS (EQUAL TO OR GREATER THAN 3-INCH DIAMETER)         10.00         L.F.         10.00           64.12ESEG         EXTENDING HOUSE SERVICE WATER CONNECTIONS (EQUAL TO OR GREATER THAN 3-INCH DIAMETER)         64.13ESEG         EACH         10.00           64.13WC12         3.00         EACH         10.00         L.F.         10.00</td>                           | 63.11VC         TIEM NUMBER and DESCRIPTION         GF QUANTITY         LINIT         DOLLARS         CTS           63.11VC         FURNISHING AND DELIVERING VARIOUS CASTINGS         5.00         EACH         5.00         EACH           64.11EL         WITHDRAWING AND REPLACING HOUSE SERVICES USING 1-1/2- INCH OR LARGERS SCREWIZE WATER CONNECTIONS         25.00         L.F.         10.00           64.12COEG         CUTTING AND OFFSETTING HOUSE SERVICE WATER CONNECTIONS (EQUAL TO OR
GREATER THAN 3-INCH DIAMETER)         10.00         L.F.         10.00           64.12ESEG         EXTENDING HOUSE SERVICE WATER CONNECTIONS (EQUAL TO OR GREATER THAN 3-INCH DIAMETER)         64.13ESEG         EACH         10.00           64.13WC12         3.00         EACH         10.00         L.F.         10.00   |
| FURNISHING, DELIVERING AND INSTALLING WET CONNECTION SLEEVE ON 12-INCH WATER MAIN PIPE WITH VARIOUS OUTLETS  65.11BR FURNISHING, DELIVERING AND INSTALLING BANDS, RODS, WASHERS, ETC., COMPLETE, FOR RESTRAINING JOINTS  65.21PS  825.00   | FURNISHING, DELIVERING AND INSTALLING WET CONNECTION SLEEVE ON 12-INCH WATER MAIN PIPE WITH VARIOUS OUTLETS  | FURNISHING, DELIVERING AND INSTALLING WET CONNECTION SLEEVE ON 12-INCH WATER MAIN PIPE WITH VARIOUS OUTLETS  |  | OF: ISACIZ   
   | 64.13WC12 3.00   | GREATER THAN 3-INCH DIAMETER)  64.13WC12 3.00  | GREATER THAN 3-INCH DIAMETER)  64.13WC12  3.00  
  | EXTENDING HOUSE SERVICE WATER CONNECTIONS (EQUAL TO OR GREATER THAN 3-INCH DIAMETER)  64.13WC12  3.00  
   | EXTENDING HOUSE SERVICE WATER CONNECTIONS (EQUAL TO OR GREATER THAN 3-INCH DIAMETER)  64.13WC12  3.00  | EXTENDING HOUSE SERVICE WATER CONNECTIONS (EQUAL TO OR GREATER THAN 3-INCH DIAMETER)  64.13WC12  3.00  | 64.12ESEG EXTENDING HOUSE SERVICE WATER CONNECTIONS (EQUAL TO OR GREATER THAN 3-INCH DIAMETER) 64.13WC12 3.00   
   | 64.12ESEG  EXTENDING HOUSE SERVICE WATER CONNECTIONS (EQUAL TO OR GREATER THAN 3-INCH DIAMETER)  64.13WC12  3.00  
  | 64.12ESEG  EXTENDING HOUSE SERVICE WATER CONNECTIONS (EQUAL TO OR GREATER THAN 3-INCH DIAMETER)  64.13WC12  3.00   | 64.12ESEG EXTENDING HOUSE SERVICE WATER CONNECTIONS (EQUAL TO OR GREATER THAN 3-INCH DIAMETER) 64.13WC12 3.00  | 64.12ESEG EXTENDING HOUSE SERVICE WATER CONNECTIONS (EQUAL TO OR GREATER THAN 3-INCH DIAMETER) 64.13WC12 3.00  | 64.12ESEG  EXTENDING HOUSE SERVICE WATER CONNECTIONS (EQUAL TO OR GREATER THAN 3-INCH DIAMETER)  64.13WC12  3.00  
  | 64.12ESEG EXTENDING HOUSE SERVICE WATER CONNECTIONS (EQUAL TO OR GREATER THAN 3-INCH DIAMETER) 64.13WC12 3.00  | (EQUAL TO OR GREATER THAN 3-INCH DIAMETER)  64.12ESEG  EXTENDING HOUSE SERVICE WATER CONNECTIONS (EQUAL TO OR GREATER THAN 3-INCH DIAMETER)  64.13WC12  3.00   | 64.13WC12  64.13WC12  64.13WC12  64.13WC12  64.13WC12  64.13WC12  64.13WC12  65.11MG AND OFFSET INMS AND   | CUTTING AND OFFSETTING HOUSE SERVICE WATER CONNECTIONS (EQUAL TO OR GREATER THAN 3-INCH DIAMETER.)  64.12ESEG  EXTENDING HOUSE SERVICE WATER CONNECTIONS (EQUAL TO OR GREATER THAN 3-INCH DIAMETER.)  64.13WC12  3.00   
  | CUTTING AND OFFSETTING HOUSE SERVICE WATER CONNECTIONS (EQUAL TO OR GREATER THAN 3-INCH DIAMETER)  64.12ESEG  EXTENDING HOUSE SERVICE WATER CONNECTIONS (EQUAL TO OR GREATER THAN 3-INCH DIAMETER)  64.13WC12  3.00  | CUTTING AND OFFSETTING HOUSE SERVICE WATER CONNECTIONS (EQUAL TO OR GREATER THAN 3-INCH DIAMETER)  64.12ESEG  EXTENDING HOUSE SERVICE WATER CONNECTIONS (EQUAL TO OR GREATER THAN 3-INCH DIAMETER)  64.13WC12  3.00  | CUTTING AND OFFSETTING HOUSE SERVICE WATER CONNECTIONS (EQUAL TO OR GREATER THAN 3-INCH DIAMETER)  64.12ESEG  EXTENDING HOUSE SERVICE WATER CONNECTIONS (EQUAL TO OR GREATER THAN 3-INCH DIAMETER)  64.13WC12  3.00  | 63.11VC         15.00         TONS         FURNISHING AND DELIVERING VARIOUS CASTINGS         15.00         TONS         15.00         TONS         15.00         TONS         15.00         TONS         15.00  | 63.11VC         TONS         TONS         CITS           FURNISHING AND DELIVERING VARIOUS CASTINGS         5.00         EACH         5.00         EACH           64.11EL         WITH DRAWING AND REPLACING HOUSE SERVICES USING 1-1/2- INCH OR LARGER SCREW TAPS         25.00         L.F.         6.4.12           64.12COEG         CUTTING AND OFFSETTING HOUSE SERVICE WATER CONNECTIONS (EQUAL TO OR GREATER THAN 3-INCH DIAMETER)         10.00         L.F.         6.4.12           64.12ESEG         EXTENDING HOUSE SERVICE WATER CONNECTIONS (EQUAL TO OR GREATER THAN 3-INCH DIAMETER)         10.00         L.F.         6.4.13           64.13WC12         3.00         EACH         6.4.13         6.4.13         6.4.13   
   | 63.11VC         TIEM NUMBER and DESCRIPTION         GF QUANTITY         LINIT         DOLLARS         CTS           63.11VC         15.00         TONS         TONS         CTS         C  |
| FURNISHING, DELIVERING AND INSTALLING WET CONNECTION SLEEVE ON 12-INCH WATER MAIN PIPE WITH VARIOUS OUTLETS  65.11BR FURNISHING, DELIVERING AND INSTALLING BANDS, RODS, WASHERS, ETC., COMPLETE, FOR RESTRAINING JOINTS  65.21PS  825.00   | FURNISHING, DELIVERING AND INSTALLING WET CONNECTION SLEEVE ON 12-INCH WATER MAIN PIPE WITH VARIOUS OUTLETS  | FURNISHING, DELIVERING AND INSTALLING WET CONNECTION SLEEVE ON 12-INCH WATER MAIN PIPE WITH VARIOUS OUTLETS  |  |  
   | 300-13WC12   | 64 13WC12  | 64.13WC12  | 64.13WC12  | 64.13WC12   
  | 64.13WC12 3.00   | GREATER THAN 3-INCH DIAMETER)  64.13WC12   | GREATER THAN 3-INCH DIAMETER)  64.13WC12   
   | EXTENDING HOUSE SERVICE WATER CONNECTIONS (EQUAL TO OR GREATER THAN 3-INCH DIAMETER)  64.13WC12   
  | EXTENDING HOUSE SERVICE WATER CONNECTIONS (EQUAL TO OR GREATER THAN 3-INCH DIAMETER)  64.13WC12  | EXTENDING HOUSE SERVICE WATER CONNECTIONS (EQUAL TO OR GREATER THAN 3-INCH DIAMETER)  64.13WC12  | 64.12ESEG EXTENDING HOUSE SERVICE WATER CONNECTIONS (EQUAL TO OR GREATER THAN 3-INCH DIAMETER) 64.13WC12   
  | 64.12ESEG EXTENDING HOUSE SERVICE WATER CONNECTIONS (EQUAL TO OR GREATER THAN 3-INCH DIAMETER) 64.13WC12   
   | 64.12ESEG EXTENDING HOUSE SERVICE WATER CONNECTIONS (EQUAL TO OR GREATER THAN 3-INCH DIAMETER)  64.13WC12  | 64.12ESEG EXTENDING HOUSE SERVICE WATER CONNECTIONS (EQUAL TO OR GREATER THAN 3-INCH DIAMETER) 64.13WC12   | 64.12ESEG EXTENDING HOUSE SERVICE WATER CONNECTIONS (EQUAL TO OR GREATER THAN 3-INCH DIAMETER) 64.13WC12  
  | 64.12ESEG EXTENDING HOUSE SERVICE WATER CONNECTIONS (EQUAL TO OR GREATER THAN 3-INCH DIAMETER) 3.00  | 64.12ESEG EXTENDING HOUSE SERVICE WATER CONNECTIONS (EQUAL TO OR GREATER THAN 3-INCH DIAMETER)  64.13WC12  | (EQUAL TO OR GREATER THAN 3-INCH DIAMETER)  64.12ESEG  EXTENDING HOUSE SERVICE WATER CONNECTIONS (EQUAL TO OR GREATER THAN 3-INCH DIAMETER)  64.13WC12   | 64.12ESEG  EXTENDING HOUSE SERVICE WATER CONNECTIONS  64.12ESEG  EXTENDING HOUSE SERVICE WATER CONNECTIONS (EQUAL TO OR GREATER THAN 3-INCH DIAMETER)  64.13WC12   | CUTTING AND OFFSETTING HOUSE SERVICE WATER CONNECTIONS (EQUAL TO OR GREATER THAN 3-INCH DIAMETER)  64.12ESEG  EXTENDING HOUSE SERVICE WATER CONNECTIONS (EQUAL TO OR GREATER THAN 3-INCH DIAMETER)  64.13WC12  
   | CUTTING AND OFFSETTING HOUSE SERVICE WATER CONNECTIONS (EQUAL TO OR GREATER THAN 3-INCH DIAMETER)  64.12ESEG  EXTENDING HOUSE SERVICE WATER CONNECTIONS (EQUAL TO OR GREATER THAN 3-INCH DIAMETER)  64.13WC12  | CUTTING AND OFFSETTING HOUSE SERVICE WATER CONNECTIONS (EQUAL TO OR GREATER THAN 3-INCH DIAMETER)  64.12ESEG  EXTENDING HOUSE SERVICE WATER CONNECTIONS (EQUAL TO OR GREATER THAN 3-INCH DIAMETER)  64.13WC12  | CUTTING AND OFFSETTING HOUSE SERVICE WATER CONNECTIONS (EQUAL TO OR GREATER THAN 3-INCH DIAMETER)  64.12ESEG EXTENDING HOUSE SERVICE WATER CONNECTIONS (EQUAL TO OR GREATER THAN 3-INCH DIAMETER)  64.13WC12   | 63.11VC FURNISHING AND DELIVERING VARIOUS CASTINGS  64.11EL WITHDRAWING AND REPLACING HOUSE SERVICES USING 1-1/2- INCH OR LARGER SCREW TAPS  64.12COEG CUTTING AND OFFSETTING HOUSE SERVICE WATER CONNECTIONS (EQUAL TO OR GREATER THAN 3-INCH DIAMETER)  64.12ESEG  EXTENDING HOUSE SERVICE WATER CONNECTIONS (EQUAL TO OR GREATER THAN 3-INCH DIAMETER)  64.12ESEG  EXTENDING HOUSE SERVICE WATER CONNECTIONS (EQUAL TO OR GREATER THAN 3-INCH DIAMETER)  64.12ESEG  EXTENDING HOUSE SERVICE WATER CONNECTIONS (EQUAL TO OR GREATER THAN 3-INCH DIAMETER)  64.13WC12  64.13WC12  | 63.11VC FURNISHING AND DELIVERING VARIOUS CASTINGS FURNISHING AND DELIVERING VARIOUS CASTINGS FURNISHING AND DELIVERING HOUSE SERVICES USING 1-1/2- INCH OR LARGER SCREW TAPS 64.12COEG CUTTING AND OFFSETTING HOUSE SERVICE WATER CONNECTIONS (EQUAL TO OR GREATER THAN 3-INCH DIAMETER) 64.12ESEG EXTENDING HOUSE SERVICE WATER CONNECTIONS (EQUAL TO OR GREATER THAN 3-INCH DIAMETER) 64.12ESEG EXTENDING HOUSE SERVICE WATER CONNECTIONS (EQUAL TO OR GREATER THAN 3-INCH DIAMETER) 64.13WC12 64.13WC12   
  | 63.11VC FURNISHING AND DELIVERING VARIOUS CASTINGS INCH OR LARGER SCREW TAPS FACTING AND OFFSETTING HOUSE SERVICE WATER CONNECTIONS FEQUAL TO OR GREATER THAN 3-INCH DIAMETER?  64.12ESEG EXTENDING HOUSE SERVICE WATER CONNECTIONS (EQUAL TO OR GREATER THAN 3-INCH DIAMETER)  64.12ESEG EXTENDING HOUSE SERVICE WATER CONNECTIONS (EQUAL TO OR GREATER THAN 3-INCH DIAMETER)  64.13WC12  64.13WC12  64.13WC12  |
| GREATER THAN 3-INCH DIAMETER)  64.13WC12  FURNISHING, DELIVERING AND INSTALLING WET CONNECTION  65.11BR  65.11BR  65.21PS  65.21PS  65.21PS  65.21PS  65.21PS  | GREATER THAN 3-INCH DIAMETER)  64.13WC12  FURNISHING, DELIVERING AND INSTALLING WET CONNECTION SLEEVE ON 12-INCH WATER MAIN PIPE WITH VARIOUS OUTLETS  | GREATER THAN 3-INCH DIAMETER)  64.13WC12  FURNISHING, DELIVERING AND INSTALLING WET CONNECTION  SLEEVE ON 12-INCH WATER MAIN PIPE WITH VARIOUS OUTLETS   | GREATER THAN 3-INCH DIAMETER)  |  
   | EXTENDING HOUSE SERVICE WATER CONNECTIONS (EQUAL TO OR GREATER THAN 3-INCH DIAMETER)   | EX ENDING HOUSE SERVICE WATER CONNECTIONS (EQUAL TO OR GREATER THAN 3-INCH DIAMETER)   | GREATER THAN 3-INCH DIAMETER)  | EXTENDING HOUSE SERVICE WATER CONNECTIONS (EQUAL TO OR GREATER THAN 3-INCH DIAMETER)   | CENTRED HOUSE SERVICE WATER CONNECTIONS (EQUAL TO OR  
  | EXTENDING HOUSE SERVICE WAI EX CONNECTIONS (EQUAL TO OR)   |  |  
   |   
  |  |  | 64.1ZESEG  
  | 64.12ESEG 10.00  
   | 64.12ESEG 10.00  | 64.12ESEG 10.00  | 64.12ESEG 10.00   
  | 64.12ESEG 10.00  | 64.12ESEG 10.00 GREATER THAN SHICH DIAMETER)   | (EQUAL TO OR GREATER THAN 3-INCH DIAMETER)  64.12ESEG 10.00  | (EQUAL TO OR GREATER THAN 3-INCH DIAMETER)  64.12ESEG  | CUTTING AND OFFSETTING HOUSE SERVICE WATER CONNECTIONS (EQUAL TO OR GREATER THAN 3-INCH DIAMETER)  64.12ESEG  10.00  
   | CUTTING AND OFFSETTING HOUSE SERVICE WATER CONNECTIONS (EQUAL TO OR GREATER THAN 3-INCH DIAMETER)  64.12ESEG  10.00  | CUTTING AND OFFSETTING HOUSE SERVICE WATER CONNECTIONS (EQUAL TO OR GREATER THAN 3-INCH DIAMETER)  64.12ESEG  10.00  | CUTTING AND OFFSETTING HOUSE SERVICE WATER CONNECTIONS (EQUAL TO OR GREATER THAN 3-INCH DIAMETER)  64.12ESEG 10.00   | 63.11VC FURNISHING AND DELIVERING VARIOUS CASTINGS FURNISHING AND DELIVERING VARIOUS CASTINGS  64.11EL WITHDRAWING AND REPLACING HOUSE SERVICES USING 1-1/2- INCH OR LARGER SCREW TAPS  64.12COEG CUTTING AND OFFSETTING HOUSE SERVICE WATER CONNECTIONS (EQUAL TO OR GREATER THAN 3-INCH DIAMETER)  64.12ESEG  15.00  16.00  16.00  17.00  16.00  17.00  18.00  19.00  19.00  19.00  10.00  | 63.11VC         TONS         TONS         CITIENT TOWNS           FURNISHING AND DELIVERING VARIOUS CASTINGS         5.00         EACH         EACH           64.11EL         5.00         EACH         EACH           WITHDRAWING AND REPLACING HOUSE SERVICES USING 1-1/2- INCH OR LARGER SCREW TAPS         25.00         L.F.           64.12COEG         CUTTING AND OFFSETTING HOUSE SERVICE WATER CONNECTIONS (EQUAL TO OR GREATER THAN 3-INCH DIAMETER)         L.F.         EACH           64.12ESEG         L.F.         L.F.         Inch.   
  | GS.11VC         TEAM NUMBER and DESCRIPTION         OF QUANTITY         JUNIT         DOBERTS         CFS         F           63.11VC         FURNISHING AND DELIVERING VARIOUS CASTINGS         15.00         TONS         TONS         CRACH         CACH  |
| 64.13WC12 FURNISHING, DELIVERING AND INSTALLING WET CONNECTION SLEEVE ON 12-INCH WATER MAIN PIPE WITH VARIOUS OUTLETS 65.11BR FURNISHING, DELIVERING AND INSTALLING BANDS, RODS, WASHERS, ETC., COMPLETE, FOR RESTRAINING JOINTS 65.21PS  66.21PS  825.00  | EXTENDING HOUSE SERVICE WATER CONNECTIONS (EQUAL TO OR GREATER THAN 3-INCH DIAMETER)  64.13WC12  FURNISHING, DELIVERING AND INSTALLING WET CONNECTION SLEEVE ON 12-INCH WATER MAIN PIPE WITH VARIOUS OUTLETS   | EXTENDING HOUSE SERVICE WATER CONNECTIONS (EQUAL TO OR GREATER THAN 3-INCH DIAMETER)  64.13WC12  FURNISHING, DELIVERING AND INSTALLING WET CONNECTION  SLEEVE ON 12-INCH WATER MAIN PIPE WITH VARIOUS OUTLETS  | GREATER THAN 3-INCH DIAMETER)  |  
   | EXTENDING HOUSE SERVICE WATER CONNECTIONS (EQUAL TO OR GREATER THAN 3-INCH DIAMETER)   | EXTENDING HOUSE SERVICE WATER CONNECTIONS (EQUAL TO OR GREATER THAN 3-INCH DIAMETER)   | EXTENDING HOUSE SERVICE WATER CONNECTIONS (EQUAL TO OR GREATER THAN 3-INCH DIAMETER)   | EXTENDING HOUSE SERVICE WATER CONNECTIONS (EQUAL TO OR GREATER THAN 3-INCH DIAMETER)   | EXTENDING HOUSE SERVICE WATER CONNECTIONS (EQUAL TO OR  
  | EXTENDING HOUSE SERVICE WATER CONNECTIONS (EQUAL TO OR   | EXTENDING LIGHT CONTRACT OF TAX TO DO IN THE TAX TO DO IN |   
  |  |   
  |  | 64.12ESEG 10.00   
   | 64.12ESEG 10.00   
  | 64.12ESEG 10.00  | 64.12ESEG 10.00  | 64.12ESEG 10.00  | 64.12ESEG 10.00   
  | 64.12ESEG 10.00 GREATER THAN SHINCH DIAMETER)  | (EQUAL TO OR GREATER THAN 3-INCH DIAMETER)  64.12ESEG 10.00  | (EQUAL TO OR GREATER THAN 3-INCH DIAMETER)  64.12ESEG  10.00   | CUTTING AND OFFSETTING HOUSE SERVICE WATER CONNECTIONS (EQUAL TO OR GREATER THAN 3-INCH DIAMETER)  64.12ESEG  10.00  | CUTTING AND OFFSETTING HOUSE SERVICE WATER CONNECTIONS (EQUAL TO OR GREATER THAN 3-INCH DIAMETER)  64.12ESEG 10.00   
   | CUTTING AND OFFSETTING HOUSE SERVICE WATER CONNECTIONS (EQUAL TO OR GREATER THAN 3-INCH DIAMETER)  64.12ESEG 10.00   | CUTTING AND OFFSETTING HOUSE SERVICE WATER CONNECTIONS (EQUAL TO OR GREATER THAN 3-INCH DIAMETER)  64.12ESEG 10.00   | 63.11VC         15.00         TONS           FURNISHING AND DELIVERING VARIOUS CASTINGS         5.00         EACH           64.11EL         5.00         EACH           with DRAWING AND REPLACING HOUSE SERVICES USING 1-1/2- INCH OR LARGER SCREW TAPS         25.00         L.F.           64.12COEG         25.00         L.F.         CUTTING AND OFFSETTING HOUSE SERVICE WATER CONNECTIONS (EQUAL TO OR GREATER THAN 3-INCH DIAMETER)         25.00         L.F.           64.12ESEG         L.F.         C.F.         C.F.   | 63.11VC         TONS         FORMITTE         CONS   | CS.11VC         TEAM NUMBER and DESCRIPTION         OF QUANTITY         JUNIT         DOBUMS         CFIS         F           CS.11VC         FURNISHING AND DELIVERING VARIOUS CASTINGS         15.00         FACH   |
| CUTTING AND OFFSETTING HOUSE SERVICE WATER CONNECTIONS  (EQUAL TO OR GREATER THAN 3-INCH DIAMETER)  64.12ESEG  EXTENDING HOUSE SERVICE WATER CONNECTIONS (EQUAL TO OR GREATER THAN 3-INCH DIAMETER)  64.13WC12  64.13WC12  FURNISHING, DELIVERING AND INSTALLING WET CONNECTION SLEEVE ON 12-INCH WATER MAIN PIPE WITH VARIOUS OUTLETS  65.11BR  65.11BR  65.21PS  66.21PS  66.21PS  66.21PS  68.21PS  | CUTTING AND OFFSETTING HOUSE SERVICE WATER CONNECTIONS  (EQUAL TO OR GREATER THAN 3-INCH DIAMETER)  64.12ESEG  EXTENDING HOUSE SERVICE WATER CONNECTIONS (EQUAL TO OR GREATER THAN 3-INCH DIAMETER)  64.13WC12  64.13WC12  FURNISHING, DELIVERING AND INSTALLING WET CONNECTION SLEEVE ON 12-INCH WATER MAIN PIPE WITH VARIOUS OUTLETS   | CUTTING AND OFFSETTING HOUSE SERVICE WATER CONNECTIONS (EQUAL TO OR GREATER THAN 3-INCH DIAMETER)  64.12ESEG  EXTENDING HOUSE SERVICE WATER CONNECTIONS (EQUAL TO OR GREATER THAN 3-INCH DIAMETER)  64.13WC12  FURNISHING, DELIVERING AND INSTALLING WET CONNECTION  SLEEVE ON 12-INCH WATER MAIN PIPE WITH VARIOUS OUTLETS  | CUTTING AND OFFSETTING HOUSE SERVICE WATER CONNECTIONS (EQUAL TO OR GREATER THAN 3-INCH DIAMETER)  64.12ESEG  EXTENDING HOUSE SERVICE WATER CONNECTIONS (EQUAL TO OR GREATER THAN 3-INCH DIAMETER)   | CUTTING AND OFFSETTING HOUSE SERVICE WATER CONNECTIONS (EQUAL TO OR GREATER THAN 3-INCH DIAMETER)  64.12ESEG  EXTENDING HOUSE SERVICE WATER CONNECTIONS (EQUAL TO OR GREATER THAN 3-INCH DIAMETER)   
   | CUTTING AND OFFSETTING HOUSE SERVICE WATER CONNECTIONS (EQUAL TO OR GREATER THAN 3-INCH DIAMETER)  64.12ESEG  EXTENDING HOUSE SERVICE WATER CONNECTIONS (EQUAL TO OR GREATER THAN 3-INCH DIAMETER)   | CUTTING AND OFFSETTING HOUSE SERVICE WATER CONNECTIONS (EQUAL TO OR GREATER THAN 3-INCH DIAMETER)  64.12ESEG  EXTENDING HOUSE SERVICE WATER CONNECTIONS (EQUAL TO OR GREATER THAN 3-INCH DIAMETER)   | CUTTING AND OFFSETTING HOUSE SERVICE WATER CONNECTIONS (EQUAL TO OR GREATER THAN 3-INCH DIAMETER)  64.12ESEG  EXTENDING HOUSE SERVICE WATER CONNECTIONS (EQUAL TO OR GREATER THAN 3-INCH DIAMETER)   | CUTTING AND OFFSETTING HOUSE SERVICE WATER CONNECTIONS (EQUAL TO OR GREATER THAN 3-INCH DIAMETER)  64.12ESEG  EXTENDING HOUSE SERVICE WATER CONNECTIONS (EQUAL TO OR GREATER THAN 3-INCH DIAMETER)   | CUTTING AND OFFSETTING HOUSE SERVICE WATER CONNECTIONS (EQUAL TO OR GREATER THAN 3-INCH DIAMETER)  64.12ESEG  EXTENDING HOUSE SERVICE WATER CONNECTIONS (EQUAL TO OR  
  | CUTTING AND OFFSETTING HOUSE SERVICE WATER CONNECTIONS (EQUAL TO OR GREATER THAN 3-INCH DIAMETER)  64.12ESEG  EXTENDING HOUSE SERVICE WATER CONNECTIONS (EQUAL TO OR   | CUTTING AND OFFSETTING HOUSE SERVICE WATER CONNECTIONS (EQUAL TO OR GREATER THAN 3-INCH DIAMETER)  64.12ESEG  EXTENDING LOUISE SERVICE WATER CONNECTIONS  10.00  | CUTTING AND OFFSETTING HOUSE SERVICE WATER CONNECTIONS (EQUAL TO OR GREATER THAN 3-INCH DIAMETER)  64.12ESEG  10.00  
   | CUTTING AND OFFSETTING HOUSE SERVICE WATER CONNECTIONS (EQUAL TO OR GREATER THAN 3-INCH DIAMETER)  64.12ESFG                                      
  | CUTTING AND OFFSETTING HOUSE SERVICE WATER CONNECTIONS (EQUAL TO OR GREATER THAN 3-INCH DIAMETER)  | CUTTING AND OFFSETTING HOUSE SERVICE WATER CONNECTIONS (EQUAL TO OR GREATER THAN 3-INCH DIAMETER)  | 64.12CUEG CUTTING AND OFFSETTING HOUSE SERVICE WATER CONNECTIONS (EQUAL TO OR GREATER THAN 3-INCH DIAMETER)  
  | CUTTING AND OFFSETTING HOUSE SERVICE WATER CONNECTIONS (EQUAL TO OR GREATER THAN 3-INCH DIAMETER)  
   | CUTTING AND OFFSETTING HOUSE SERVICE WATER CONNECTIONS (EQUAL TO OR GREATER THAN 3-INCH DIAMETER)  | CUTTING AND OFFSETTING HOUSE SERVICE WATER CONNECTIONS (EQUAL TO OR GREATER THAN 3-INCH DIAMETER)  | CUTTING AND OFFSETTING HOUSE SERVICE WATER CONNECTIONS  
  | CUTTING AND OFFSETTING HOUSE SERVICE WATER CONNECTIONS   | CUTTING AND OFFSETTING HOUSE SERVICE WATER CONNECTIONS   | 25.00  | 64.12CDEG  | 64.12COEG 25.00  
   | 25 (X)   |  |  | 63.11VC FURNISHING AND DELIVERING VARIOUS CASTINGS  64.11EL WITHDRAWING AND REPLACING HOUSE SERVICES USING 1-1/2- INCH OR LARGER SCREW TAPS  | 63.11VC TONS TONS TONS TONS FURBING AND DELIVERING VARIOUS CASTINGS 64.11EL 5.00 EACH 5.00 EACH INCH OR LARGER SCREW TAPS   
  | 63.11VC TONS OF QUANTITY DOBLEARS. CTS TOTAL NUMBER 64.11EL  |
| 64.12COEG  CUTTING AND OFFSETTING HOUSE SERVICE WATER CONNECTIONS  (EQUAL TO OR GREATER THAN 3-INCH DIAMETER)  64.12ESEG  EXTENDING HOUSE SERVICE WATER CONNECTIONS (EQUAL TO OR GREATER THAN 3-INCH DIAMETER)  64.13WC12  64.13WC12  64.13WC12  65.11BR  65.11BR  65.11BR  65.11BR  65.21PS  66.21PS  66.21PS  68.22PS  68.22PS  68.22PS  68.22PS  68.22PS  68.22PS  68.22PS  | 64.12COEG  CUTTING AND OFFSETTING HOUSE SERVICE WATER CONNECTIONS (EQUAL TO OR GREATER THAN 3-INCH DIAMETER)  64.12ESEG  EXTENDING HOUSE SERVICE WATER CONNECTIONS (EQUAL TO OR GREATER THAN 3-INCH DIAMETER)  64.13WC12  64.13WC12  FURNISHING, DELIVERING AND INSTALLING WET CONNECTION SLEEVE ON 12-INCH WATER MAIN PIPE WITH VARIOUS OUTLETS   | 64.12COEG  CUTTING AND OFFSETTING HOUSE SERVICE WATER CONNECTIONS (EQUAL TO OR GREATER THAN 3-INCH DIAMETER)  64.12ESEG  EXTENDING HOUSE SERVICE WATER CONNECTIONS (EQUAL TO OR GREATER THAN 3-INCH DIAMETER)  64.13WC12  FURNISHING, DELIVERING AND INSTALLING WET CONNECTION SLEEVE ON 12-INCH WATER MAIN PIPE WITH VARIOUS OUTLETS  3.00  | 64.12COEG  CUTTING AND OFFSETTING HOUSE SERVICE WATER CONNECTIONS (EQUAL TO OR GREATER THAN 3-INCH DIAMETER)  64.12ESEG  EXTENDING HOUSE SERVICE WATER CONNECTIONS (EQUAL TO OR GREATER THAN 3-INCH DIAMETER)  | 64.12COEG  CUTTING AND OFFSETTING HOUSE SERVICE WATER CONNECTIONS (EQUAL TO OR GREATER THAN 3-INCH DIAMETER)  64.12ESEG  EXTENDING HOUSE SERVICE WATER CONNECTIONS (EQUAL TO OR GREATER THAN 3-INCH DIAMETER)  
   | 64.12COEG  CUTTING AND OFFSETTING HOUSE SERVICE WATER CONNECTIONS (EQUAL TO OR GREATER THAN 3-INCH DIAMETER)  64.12ESEG  EXTENDING HOUSE SERVICE WATER CONNECTIONS (EQUAL TO OR GREATER THAN 3-INCH DIAMETER)  | 64.12COEG  CUTTING AND OFFSETTING HOUSE SERVICE WATER CONNECTIONS (EQUAL TO OR GREATER THAN 3-INCH DIAMETER)  64.12ESEG  EXTENDING HOUSE SERVICE WATER CONNECTIONS (EQUAL TO OR GREATER THAN 3-INCH DIAMETER)  | 64.12COEG  CUTTING AND OFFSETTING HOUSE SERVICE WATER CONNECTIONS (EQUAL TO OR GREATER THAN 3-INCH DIAMETER)  64.12ESEG  EXTENDING HOUSE SERVICE WATER CONNECTIONS (EQUAL TO OR GREATER THAN 3-INCH DIAMETER)  | 64.12COEG  CUTTING AND OFFSETTING HOUSE SERVICE WATER CONNECTIONS (EQUAL TO OR GREATER THAN 3-INCH DIAMETER)  64.12ESEG  EXTENDING HOUSE SERVICE WATER CONNECTIONS (EQUAL TO OR GREATER THAN 3-INCH DIAMETER)  | 64.12COEG  CUTTING AND OFFSETTING HOUSE SERVICE WATER CONNECTIONS (EQUAL TO OR GREATER THAN 3-INCH DIAMETER)  64.12ESEG  EXTENDING HOUSE SERVICE WATER CONNECTIONS (EQUAL TO OR   
  | 64.12COEG  CUTTING AND OFFSETTING HOUSE SERVICE WATER CONNECTIONS (EQUAL TO OR GREATER THAN 3-INCH DIAMETER)  64.12ESEG  EXTENDING HOUSE SERVICE WATER CONNECTIONS (EQUAL TO OR  | 64.12ESEG  64.12ESEG  64.12ESEG  64.12ESEG  64.12ESEG  65.00  66.1000  66.1 | 64.12COEG  CUTTING AND OFFSETTING HOUSE SERVICE WATER CONNECTIONS (EQUAL TO OR GREATER THAN 3-INCH DIAMETER)  64.12ESEG  10.00   
   | 64.12COEG  CUTTING AND OFFSETTING HOUSE SERVICE WATER CONNECTIONS (EQUAL TO OR GREATER THAN 3-INCH DIAMETER)  64.12FSFG                           
  | 64.12COEG  CUTTING AND OFFSETTING HOUSE SERVICE WATER CONNECTIONS (EQUAL TO OR GREATER THAN 3-INCH DIAMETER)   | 64.12COEG  CUTTING AND OFFSETTING HOUSE SERVICE WATER CONNECTIONS  (EQUAL TO OR GREATER THAN 3-INCH DIAMETER)  | 64.12COEG  CUTTING AND OFFSETTING HOUSE SERVICE WATER CONNECTIONS (EQUAL TO OR GREATER THAN 3-INCH DIAMETER)   
  | 64.12COEG  CUTTING AND OFFSETTING HOUSE SERVICE WATER CONNECTIONS (EQUAL TO OR GREATER THAN 3-INCH DIAMETER)   
   | 64.12COEG  CUTTING AND OFFSETTING HOUSE SERVICE WATER CONNECTIONS  (EQUAL TO OR GREATER THAN 3-INCH DIAMETER)  | 64.12COEG  CUTTING AND OFFSETTING HOUSE SERVICE WATER CONNECTIONS (EQUAL TO OR GREATER THAN 3-INCH DIAMETER)   | 64.12COEG CUTTING AND OFFSETTING HOUSE SERVICE WATER CONNECTIONS  
  | 64.12COEG CUTTING AND OFFSETTING HOUSE SERVICE WATER CONNECTIONS   | 64.12COEG CUTTING AND OFFSETTING HOUSE SERVICE WATER CONNECTIONS   | 64.12COEG  | 64.12COEG 25.00  | 64.12COEG 25.00  
   | 64.12COFG   25.00  | 64 12COEC  |  | 63.11VC FURNISHING AND DELIVERING VARIOUS CASTINGS 64.11EL WITHDRAWING AND REPLACING HOUSE SERVICES USING 1-1/2- INCH OR LARGER SCREW TAPS   | 63.11VC TONS TONS TONS TO TONS FURBING AND DELIVERING VARIOUS CASTINGS  64.11EL 5.00 EACH WITHDRAWING AND REPLACING HOUSE SERVICES USING 1-1/2- INCH OR LARGER SCREW TAPS   
  | CALLEL TIEM NUMBER ON DELIVETION OF QUANTITY OF QUANTI |
| 64.12COEG  CUTTING AND OFFSETTING HOUSE SERVICE WATER CONNECTIONS (EQUAL TO OR GREATER THAN 3-INCH DIAMETER)  64.12ESEG  EXTENDING HOUSE SERVICE WATER CONNECTIONS (EQUAL TO OR GREATER THAN 3-INCH DIAMETER)  64.13WC12  64.13WC12  64.13WC12  65.11BR  65.11BR  65.11BR  65.11BR  65.11BR  66.21PS  66.21PS  | 64.12COEG  CUTTING AND OFFSETTING HOUSE SERVICE WATER CONNECTIONS (EQUAL TO OR GREATER THAN 3-INCH DIAMETER)  64.12ESEG  EXTENDING HOUSE SERVICE WATER CONNECTIONS (EQUAL TO OR GREATER THAN 3-INCH DIAMETER)  64.13WC12  64.13WC12  FURNISHING, DELIVERING AND INSTALLING WET CONNECTION SLEEVE ON 12-INCH WATER MAIN PIPE WITH VARIOUS OUTLETS   | 64.12COEG  CUTTING AND OFFSETTING HOUSE SERVICE WATER CONNECTIONS (EQUAL TO OR GREATER THAN 3-INCH DIAMETER))  64.12ESEG  EXTENDING HOUSE SERVICE WATER CONNECTIONS (EQUAL TO OR GREATER THAN 3-INCH DIAMETER)  64.13WC12  64.13WC12  FURNISHING, DELIVERING AND INSTALLING WET CONNECTION  SLEEVE ON 12-INCH WATER MAIN PIPE WITH VARIOUS OUTLETS  3.00   | 64.12COEG  CUTTING AND OFFSETTING HOUSE SERVICE WATER CONNECTIONS (EQUAL TO OR GREATER THAN 3-INCH DIAMETER)  64.12ESEG  EXTENDING HOUSE SERVICE WATER CONNECTIONS (EQUAL TO OR GREATER THAN 3-INCH DIAMETER)  | 64.12COEG  CUTTING AND OFFSETTING HOUSE SERVICE WATER CONNECTIONS  (EQUAL TO OR GREATER THAN 3-INCH DIAMETER)  64.12ESEG  EXTENDING HOUSE SERVICE WATER CONNECTIONS (EQUAL TO OR GREATER THAN 3-INCH DIAMETER)   
   | 64.12COEG  CUTTING AND OFFSETTING HOUSE SERVICE WATER CONNECTIONS (EQUAL TO OR GREATER THAN 3-INCH DIAMETER)  64.12ESEG  EXTENDING HOUSE SERVICE WATER CONNECTIONS (EQUAL TO OR GREATER THAN 3-INCH DIAMETER)  | 64.12COEG  CUTTING AND OFFSETTING HOUSE SERVICE WATER CONNECTIONS (EQUAL TO OR GREATER THAN 3-INCH DIAMETER)  64.12ESEG  EXTENDING HOUSE SERVICE WATER CONNECTIONS (EQUAL TO OR GREATER THAN 3-INCH DIAMETER)  | 64.12COEG  CUTTING AND OFFSETTING HOUSE SERVICE WATER CONNECTIONS  (EQUAL TO OR GREATER THAN 3-INCH DIAMETER)  64.12ESEG  EXTENDING HOUSE SERVICE WATER CONNECTIONS (EQUAL TO OR GREATER THAN 3-INCH DIAMETER)   | 64.12COEG  CUTTING AND OFFSETTING HOUSE SERVICE WATER CONNECTIONS (EQUAL TO OR GREATER THAN 3-INCH DIAMETER)  64.12ESEG  EXTENDING HOUSE SERVICE WATER CONNECTIONS (EQUAL TO OR GREATER THAN 3-INCH DIAMETER)  | 64.12COEG  CUTTING AND OFFSETTING HOUSE SERVICE WATER CONNECTIONS (EQUAL TO OR GREATER THAN 3-INCH DIAMETER)  64.12ESEG  EXTENDING HOUSE SERVICE WATER CONNECTIONS (EQUAL TO OR   
  | 64.12COEG  CUTTING AND OFFSETTING HOUSE SERVICE WATER CONNECTIONS (EQUAL TO OR GREATER THAN 3-INCH DIAMETER)  64.12ESEG  EXTENDING HOUSE SERVICE WATER CONNECTIONS (EQUAL TO OR  | 64.12COEG  CUTTING AND OFFSETTING HOUSE SERVICE WATER CONNECTIONS (EQUAL TO OR GREATER THAN 3-INCH DIAMETER)  64.12ESEG  EXTENDING LOUISE SERVICE WATER CONNECTIONS  10.00   | 64.12COEG  CUTTING AND OFFSETTING HOUSE SERVICE WATER CONNECTIONS (EQUAL TO OR GREATER THAN 3-INCH DIAMETER)  64.12ESEG  10.00   
   | 64.12COEG  CUTTING AND OFFSETTING HOUSE SERVICE WATER CONNECTIONS (EQUAL TO OR GREATER THAN 3-INCH DIAMETER)  64.12ESFG                           
  | 64.12COEG  CUTTING AND OFFSETTING HOUSE SERVICE WATER CONNECTIONS (EQUAL TO OR GREATER THAN 3-INCH DIAMETER)   | 64.12COEG  CUTTING AND OFFSETTING HOUSE SERVICE WATER CONNECTIONS (EQUAL TO OR GREATER THAN 3-INCH DIAMETER)   | 64.12COEG  CUTTING AND OFFSETTING HOUSE SERVICE WATER CONNECTIONS (EQUAL TO OR GREATER THAN 3-INCH DIAMETER)   
  | 64.12COEG  CUTTING AND OFFSETTING HOUSE SERVICE WATER CONNECTIONS (EQUAL TO OR GREATER THAN 3-INCH DIAMETER)   
   | 64.12COEG  CUTTING AND OFFSETTING HOUSE SERVICE WATER CONNECTIONS (EQUAL TO OR GREATER THAN 3-INCH DIAMETER)   | 64.12COEG CUTTING AND OFFSETTING HOUSE SERVICE WATER CONNECTIONS (EQUAL TO OR GREATER THAN 3-INCH DIAMETER)  | 64.12COEG CUTTING AND OFFSETTING HOUSE SERVICE WATER CONNECTIONS  
  | 64.12COEG CUTTING AND OFFSETTING HOUSE SERVICE WATER CONNECTIONS   | 64.12COEG CUTTING AND OFFSETTING HOUSE SERVICE WATER CONNECTIONS   | 64.12COEG  | 64.12COEG 25.00  | 64.12COEG 25.00  
   | 64.12COFG  | CO 10  |  | 63.11VC FURNISHING AND DELIVERING VARIOUS CASTINGS 64.11EL WITHDRAWING AND REPLACING HOUSE SERVICES USING 1-1/2- INCH OR LARGER SCREW TAPS   | 63.11VC TONS TONS TONS TONS TONS TONS TONS TONS   
  | 63.11VC FURNISHING AND DELIVERING VARIOUS CASTINGS  64.11EL WITHDRAWING AND REPLACING HOUSE SERVICES USING 1-1/2- INCH OR LARGER SCREW TAPS  (FURNISHING AND REPLACING HOUSE SERVICES USING 1-1/2- INCH OR LARGER SCREW TAPS   |
| 64.12COEG  CUTTING AND OFFSETTING HOUSE SERVICE WATER CONNECTIONS (EQUAL TO OR GREATER THAN 3-INCH DIAMETER)  64.12ESEG  EXTENDING HOUSE SERVICE WATER CONNECTIONS (EQUAL TO OR GREATER THAN 3-INCH DIAMETER)  64.13WC12  64.13WC12  64.13WC12  65.11BR  65.11BR  65.11BR  65.11BR  65.11BR  66.21PS  66.21PS  66.21PS   | 64.12COEG CUTTING AND OFFSETTING HOUSE SERVICE WATER CONNECTIONS (EQUAL TO OR GREATER THAN 3-INCH DIAMETER)  64.12ESEG EXTENDING HOUSE SERVICE WATER CONNECTIONS (EQUAL TO OR GREATER THAN 3-INCH DIAMETER)  64.13WC12 64.13WC12 64.13WC12 SLEEVE ON 12-INCH WATER MAIN PIPE WITH VARIOUS OUTLETS  | 64.12COEG  CUTTING AND OFFSETTING HOUSE SERVICE WATER CONNECTIONS (EQUAL TO OR GREATER THAN 3-INCH DIAMETER))  64.12ESEG  EXTENDING HOUSE SERVICE WATER CONNECTIONS (EQUAL TO OR GREATER THAN 3-INCH DIAMETER)  64.13WC12  FURNISHING, DELIVERING AND INSTALLING WET CONNECTION SLEEVE ON 12-INCH WATER MAIN PIPE WITH VARIOUS OUTLETS  3.00   | 64.12COEG  CUTTING AND OFFSETTING HOUSE SERVICE WATER CONNECTIONS (EQUAL TO OR GREATER THAN 3-INCH DIAMETER)  64.12ESEG  EXTENDING HOUSE SERVICE WATER CONNECTIONS (EQUAL TO OR GREATER THAN 3-INCH DIAMETER)  | 64.12COEG  CUTTING AND OFFSETTING HOUSE SERVICE WATER CONNECTIONS (EQUAL TO OR GREATER THAN 3-INCH DIAMETER)  64.12ESEG  EXTENDING HOUSE SERVICE WATER CONNECTIONS (EQUAL TO OR GREATER THAN 3-INCH DIAMETER)  
   | 64.12COEG  CUTTING AND OFFSETTING HOUSE SERVICE WATER CONNECTIONS (EQUAL TO OR GREATER THAN 3-INCH DIAMETER)  64.12ESEG  EXTENDING HOUSE SERVICE WATER CONNECTIONS (EQUAL TO OR GREATER THAN 3-INCH DIAMETER)  | 64.12COEG  CUTTING AND OFFSETTING HOUSE SERVICE WATER CONNECTIONS (EQUAL TO OR GREATER THAN 3-INCH DIAMETER)  64.12ESEG  EXTENDING HOUSE SERVICE WATER CONNECTIONS (EQUAL TO OR GREATER THAN 3-INCH DIAMETER)  | 64.12COEG  CUTTING AND OFFSETTING HOUSE SERVICE WATER CONNECTIONS (EQUAL TO OR GREATER THAN 3-INCH DIAMETER)  64.12ESEG  EXTENDING HOUSE SERVICE WATER CONNECTIONS (EQUAL TO OR GREATER THAN 3-INCH DIAMETER)  | 64.12COEG  CUTTING AND OFFSETTING HOUSE SERVICE WATER CONNECTIONS (EQUAL TO OR GREATER THAN 3-INCH DIAMETER)  64.12ESEG  EXTENDING HOUSE SERVICE WATER CONNECTIONS (EQUAL TO OR GREATER THAN 3-INCH DIAMETER)  | 64.12COEG  CUTTING AND OFFSETTING HOUSE SERVICE WATER CONNECTIONS (EQUAL TO OR GREATER THAN 3-INCH DIAMETER)  64.12ESEG  EXTENDING HOUSE SERVICE WATER CONNECTIONS (EQUAL TO OR   
  | 64.12COEG  CUTTING AND OFFSETTING HOUSE SERVICE WATER CONNECTIONS (EQUAL TO OR GREATER THAN 3-INCH DIAMETER)  64.12ESEG  EXTENDING HOUSE SERVICE WATER CONNECTIONS (EQUAL TO OR  | 64.12COEG  CUTTING AND OFFSETTING HOUSE SERVICE WATER CONNECTIONS (EQUAL TO OR GREATER THAN 3-INCH DIAMETER)  64.12ESEG  EXTENDING LOUISE SERVICE WATER CONNECTIONS (10.00   | 64.12COEG  CUTTING AND OFFSETTING HOUSE SERVICE WATER CONNECTIONS (EQUAL TO OR GREATER THAN 3-INCH DIAMETER)  64.12ESEG  10.00   
   | 64.12COEG  CUTTING AND OFFSETTING HOUSE SERVICE WATER CONNECTIONS (EQUAL TO OR GREATER THAN 3-INCH DIAMETER)  64.12ESEG                           
  | 64.12COEG  CUTTING AND OFFSETTING HOUSE SERVICE WATER CONNECTIONS (EQUAL TO OR GREATER THAN 3-INCH DIAMETER)   | 64.12COEG  CUTTING AND OFFSETTING HOUSE SERVICE WATER CONNECTIONS (EQUAL TO OR GREATER THAN 3-INCH DIAMETER)   | 64.12COEG CUTTING AND OFFSETTING HOUSE SERVICE WATER CONNECTIONS (EQUAL TO OR GREATER THAN 3-INCH DIAMETER)  
  | 64.12COEG  CUTTING AND OFFSETTING HOUSE SERVICE WATER CONNECTIONS (EQUAL TO OR GREATER THAN 3-INCH DIAMETER)   
   | 64.12COEG  CUTTING AND OFFSETTING HOUSE SERVICE WATER CONNECTIONS (EQUAL TO OR GREATER THAN 3-INCH DIAMETER)   | 64.12COEG  CUTTING AND OFFSETTING HOUSE SERVICE WATER CONNECTIONS (EQUAL TO OR GREATER THAN 3-INCH DIAMETER)   | 64.12COEG CUTTING AND OFFSETTING HOUSE SERVICE WATER CONNECTIONS  
  | 64.12COEG CUTTING AND OFFSETTING HOUSE SERVICE WATER CONNECTIONS   | 64.12COEG CUTTING AND OFFSETTING HOUSE SERVICE WATER CONNECTIONS   | 64.12COEG 25.00  | 64.12COEG 25.00  | 64.12COEG 25.00  
   | 64.12COFG  | 07 10 10 10 10 10 10 10 10 10 10 10 10 10  |  | 63.11VC FURNISHING AND DELIVERING VARIOUS CASTINGS 64.11EL WITHDRAWING AND REPLACING HOUSE SERVICES USING 1-1/2- INCH OR LARGER SCREW TAPS   | 63.11VC TONS TONS TONS TONS TONS TO TO TONS TO  
  | 63.11VC TONS OF QUANTITY OF QUANTITY OF TONS OF QUANTITY OF TONS OF QUANTITY OF TONS O |
| 64.12COEG  CUTTING AND OFFSETTING HOUSE SERVICE WATER CONNECTIONS (EQUAL TO OR GREATER THAN 3-INCH DIAMETER)  64.12ESEG  EXTENDING HOUSE SERVICE WATER CONNECTIONS (EQUAL TO OR GREATER THAN 3-INCH DIAMETER)  64.13WC12  64.13WC12  64.13WC12  65.11BR  65.11BR  65.11BR  65.11BR  65.11BR  66.21PS  66.21PS  | 64.12COEG  CUTTING AND OFFSETTING HOUSE SERVICE WATER CONNECTIONS (EQUAL TO OR GREATER THAN 3-INCH DIAMETER)  64.12ESEG  EXTENDING HOUSE SERVICE WATER CONNECTIONS (EQUAL TO OR GREATER THAN 3-INCH DIAMETER)  64.13WC12  64.13WC12  FURNISHING, DELIVERING AND INSTALLING WET CONNECTION SLEEVE ON 12-INCH WATER MAIN PIPE WITH VARIOUS OUTLETS   | 64.12COEG  CUTTING AND OFFSETTING HOUSE SERVICE WATER CONNECTIONS (EQUAL TO OR GREATER THAN 3-INCH DIAMETER)  64.12ESEG  EXTENDING HOUSE SERVICE WATER CONNECTIONS (EQUAL TO OR GREATER THAN 3-INCH DIAMETER)  64.13WC12  FURNISHING, DELIVERING AND INSTALLING WET CONNECTION  SLEEVE ON 12-INCH WÄTER MAIN PIPE WITH VARIOUS OUTLETS  3.00   | 64.12COEG  CUTTING AND OFFSETTING HOUSE SERVICE WATER CONNECTIONS (EQUAL TO OR GREATER THAN 3-INCH DIAMETER)  64.12ESEG  EXTENDING HOUSE SERVICE WATER CONNECTIONS (EQUAL TO OR GREATER THAN 3-INCH DIAMETER)  | 64.12COEG  CUTTING AND OFFSETTING HOUSE SERVICE WATER CONNECTIONS (EQUAL TO OR GREATER THAN 3-INCH DIAMETER)  64.12ESEG  EXTENDING HOUSE SERVICE WATER CONNECTIONS (EQUAL TO OR GREATER THAN 3-INCH DIAMETER)  
   | 64.12COEG  CUTTING AND OFFSETTING HOUSE SERVICE WATER CONNECTIONS  (EQUAL TO OR GREATER THAN 3-INCH DIAMETER)  64.12ESEG  EXTENDING HOUSE SERVICE WATER CONNECTIONS (EQUAL TO OR GREATER THAN 3-INCH DIAMETER)   | 64.12COEG  CUTTING AND OFFSETTING HOUSE SERVICE WATER CONNECTIONS (EQUAL TO OR GREATER THAN 3-INCH DIAMETER)  64.12ESEG  EXTENDING HOUSE SERVICE WATER CONNECTIONS (EQUAL TO OR GREATER THAN 3-INCH DIAMETER)  | 64.12COEG  CUTTING AND OFFSETTING HOUSE SERVICE WATER CONNECTIONS (EQUAL TO OR GREATER THAN 3-INCH DIAMETER)  64.12ESEG  EXTENDING HOUSE SERVICE WATER CONNECTIONS (EQUAL TO OR GREATER THAN 3-INCH DIAMETER)  | 64.12COEG  CUTTING AND OFFSETTING HOUSE SERVICE WATER CONNECTIONS (EQUAL TO OR GREATER THAN 3-INCH DIAMETER)  64.12ESEG  EXTENDING HOUSE SERVICE WATER CONNECTIONS (EQUAL TO OR GREATER THAN 3-INCH DIAMETER)  | 64.12COEG  CUTTING AND OFFSETTING HOUSE SERVICE WATER CONNECTIONS (EQUAL TO OR GREATER THAN 3-INCH DIAMETER)  64.12ESEG  EXTENDING HOUSE SERVICE WATER CONNECTIONS (EQUAL TO OR   
  | 64.12COEG  CUTTING AND OFFSETTING HOUSE SERVICE WATER CONNECTIONS (EQUAL TO OR GREATER THAN 3-INCH DIAMETER)  64.12ESEG  EXTENDING HOUSE SERVICE WATER CONNECTIONS (EQUAL TO OR  | 64.12COEG  CUTTING AND OFFSETTING HOUSE SERVICE WATER CONNECTIONS (EQUAL TO OR GREATER THAN 3-INCH DIAMETER)  64.12ESEG  EXTENDING LOUISE SERVICE WATER CONNECTIONS (FIGURE TO OR GREATER THAN 3-INCH DIAMETER)  10.00   | 64.12COEG  CUTTING AND OFFSETTING HOUSE SERVICE WATER CONNECTIONS (EQUAL TO OR GREATER THAN 3-INCH DIAMETER)  64.12ESEG  10.00   
   | 64.12COEG  CUTTING AND OFFSETTING HOUSE SERVICE WATER CONNECTIONS (EQUAL TO OR GREATER THAN 3-INCH DIAMETER)  64.12FSFG                           
  | 64.12COEG  CUTTING AND OFFSETTING HOUSE SERVICE WATER CONNECTIONS (EQUAL TO OR GREATER THAN 3-INCH DIAMETER)   | 64.12COEG  CUTTING AND OFFSETTING HOUSE SERVICE WATER CONNECTIONS (EQUAL TO OR GREATER THAN 3-INCH DIAMETER)   | 64.12COEG  CUTTING AND OFFSETTING HOUSE SERVICE WATER CONNECTIONS (EQUAL TO OR GREATER THAN 3-INCH DIAMETER)   
  | 64.12COEG  CUTTING AND OFFSETTING HOUSE SERVICE WATER CONNECTIONS (EQUAL TO OR GREATER THAN 3-INCH DIAMETER)   
   | 64.12COEG  CUTTING AND OFFSETTING HOUSE SERVICE WATER CONNECTIONS (EQUAL TO OR GREATER THAN 3-INCH DIAMETER)   | 64.12COEG  CUTTING AND OFFSETTING HOUSE SERVICE WATER CONNECTIONS (EQUAL TO OR GREATER THAN 3-INCH DIAMETER)   | 64.12COEG CUTTING AND OFFSETTING HOUSE SERVICE WATER CONNECTIONS  
  | 64.12COEG CUTTING AND OFFSETTING HOUSE SERVICE WATER CONNECTIONS   | 64.12COEG CUTTING AND OFFSETTING HOUSE SERVICE WATER CONNECTIONS   | 64.12COEG 25.00  | 64.12COEG 25.00  | 64.12COEG 25.00  
   | 64.12COFG  | 07 10 NO 10  |  | 63.11VC FURNISHING AND DELIVERING VARIOUS CASTINGS 64.11EL WITHDRAWING AND REPLACING HOUSE SERVICES USING 1-1/2-   | 63.11VC TONS TONS TONS FURBING VARIOUS CASTINGS 64.11EL 5.00 EACH WITHDRAWING AND REPLACING HOUSE SERVICES USING 1-1/2-  | CAST INCENTIFICATIONS OF QUANTITY OF TONS OF QUANTITY OF TONS  |
| 64.12COEG CUTTING AND OFFSETTING HOUSE SERVICE WATER CONNECTIONS (EQUAL TO OR GREATER THAN 3-INCH DIAMETER)  64.12ESEG EXTENDING HOUSE SERVICE WATER CONNECTIONS (EQUAL TO OR GREATER THAN 3-INCH DIAMETER)  64.13WC12 64.13WC12 64.13WC12 65.11BR 65.11BR 65.11BR 65.21PS 66.21PS 67.00 | 64.12ESEG EXTENDING HOUSE SERVICE WATER CONNECTIONS (EQUAL TO OR GREATER THAN 3-INCH DIAMETER)  64.12ESEG EXTENDING HOUSE SERVICE WATER CONNECTIONS (EQUAL TO OR GREATER THAN 3-INCH DIAMETER)  64.13WC12 64.13WC12 FURNISHING, DELIVERING AND INSTALLING WET CONNECTION SLEEVE ON 12-INCH WATER MAIN PIPE WITH VARIOUS OUTLETS  | 64.12COEG  CUTTING AND OFFSETTING HOUSE SERVICE WATER CONNECTIONS (EQUAL TO OR GREATER THAN 3-INCH DIAMETER)  64.12ESEG  EXTENDING HOUSE SERVICE WATER CONNECTIONS (EQUAL TO OR GREATER THAN 3-INCH DIAMETER)  64.13WC12  64.13WC12  FURNISHING, DELIVERING AND INSTALLING WET CONNECTION  SLEEVE ON 12-INCH WATER MAIN PIPE WITH VARIOUS OUTLETS  | 64.12COEG CUTTING AND OFFSETTING HOUSE SERVICE WATER CONNECTIONS (EQUAL TO OR GREATER THAN 3-INCH DIAMETER)  64.12ESEG EXTENDING HOUSE SERVICE WATER CONNECTIONS (EQUAL TO OR GREATER THAN 3-INCH DIAMETER)  | 64.12ESEG  64.12ESEG  64.12ESEG  EXTENDING HOUSE SERVICE WATER CONNECTIONS  (EQUAL TO OR GREATER THAN 3-INCH DIAMETER)  10.00  EXTENDING HOUSE SERVICE WATER CONNECTIONS (EQUAL TO OR GREATER THAN 3-INCH DIAMETER)  | 64.12ESEG  EXTENDING HOUSE SERVICE WATER CONNECTIONS (EQUAL TO OR GREATER THAN 3-INCH DIAMETER)  64.12ESEG  EXTENDING
HOUSE SERVICE WATER CONNECTIONS (EQUAL TO OR GREATER THAN 3-INCH DIAMETER)   | 64.12COEG  CUTTING AND OFFSETTING HOUSE SERVICE WATER CONNECTIONS (EQUAL TO OR GREATER THAN 3-INCH DIAMETER)  64.12ESEG  EXTENDING HOUSE SERVICE WATER CONNECTIONS (EQUAL TO OR GREATER THAN 3-INCH DIAMETER)  | 64.12ESEG   | 64.12ESEG EXTENDING HOUSE SERVICE WATER CONNECTIONS (EQUAL TO OR GREATER THAN 3-INCH DIAMETER)  64.12ESEG EXTENDING HOUSE SERVICE WATER CONNECTIONS (EQUAL TO OR GREATER THAN 3-INCH DIAMETER)   | 64.12ESEG  EXTENDING HOUSE SERVICE WATER CONNECTIONS (EQUAL TO OR GREATER THAN 3-INCH DIAMETER)  64.12ESEG  EXTENDING HOUSE SERVICE WATER CONNECTIONS (EQUAL TO OR   | 64.12ESEG  64.12ESEG  64.12ESEG  64.12ESEG  64.12ESEG  64.12ESEG  64.12ESEG  64.12ESEG                                       
   | 64.12ESEG  64.12ESEG  64.12ESEG  64.12ESEG  64.12ESEG  64.12ESEG   | 64.12COEG CUTTING AND OFFSETTING HOUSE SERVICE WATER CONNECTIONS (EQUAL TO OR GREATER THAN 3-INCH DIAMETER) 64.12ESEG 10.00  
   | 64.12COEG  CUTTING AND OFFSETTING HOUSE SERVICE WATER CONNECTIONS (EQUAL TO OR GREATER THAN 3-INCH DIAMETER)  64.12ESFG   
  | 64.12COEG  CUTTING AND OFFSETTING HOUSE SERVICE WATER CONNECTIONS (EQUAL TO OR GREATER THAN 3-INCH DIAMETER)   | 64.12COEG  CUTTING AND OFFSETTING HOUSE SERVICE WATER CONNECTIONS (EQUAL TO OR GREATER THAN 3-INCH DIAMETER)   | 64.12COEG  CUTTING AND OFFSETTING HOUSE SERVICE WATER CONNECTIONS (EQUAL TO OR GREATER THAN 3-INCH DIAMETER)   
  | 64.12COEG  CUTTING AND OFFSETTING HOUSE SERVICE WATER CONNECTIONS (EQUAL TO OR GREATER THAN 3-INCH DIAMETER)   
   | 64.12COEG  CUTTING AND OFFSETTING HOUSE SERVICE WATER CONNECTIONS (EQUAL TO OR GREATER THAN 3-INCH DIAMETER)   | 64.12COEG  CUTTING AND OFFSETTING HOUSE SERVICE WATER CONNECTIONS (EQUAL TO OR GREATER THAN 3-INCH DIAMETER)   | 64.12COEG CUTTING AND OFFSETTING HOUSE SERVICE WATER CONNECTIONS   | 64.12COEG CUTTING AND OFFSETTING HOUSE SERVICE WATER CONNECTIONS   
   | 64.12COEG CUTTING AND OFFSETTING HOUSE SERVICE WATER CONNECTIONS   | 64.12COEG  | 64.12COEG 25.00  | 64.12COEG 25.00  | 64.12COFG   
  | CHOCK 19   |  | 63.11VC FURNISHING AND DELIVERING VARIOUS CASTINGS  64.11EL WITHDRAWING AND REPLACING HOUSE SERVICES USING 1-1/2-  | 63.11VC TONS TONS TONS FURTHER SOME TONS TONS FURTHER WITHOUSE SERVICES USING 1-1/2-   | CHARLES IN THEM NUMBER AND DESCRIPTION OF
QUANTITY DOLLARS COTS TO TONS FURNISHING AND DELIVERING VARIOUS CASTINGS 5.00 EACH 5.00 EACH EACH EVALUE OF THE COUNTY OF TONS TO  |
| 64.12COEG  CUTTING AND OFFSETTING HOUSE SERVICE WATER CONNECTIONS  (EQUAL TO OR GREATER THAN 3-INCH DIAMETER)  64.12ESEG  EXTENDING HOUSE SERVICE WATER CONNECTIONS (EQUAL TO OR GREATER THAN 3-INCH DIAMETER)  64.13WC12  64.13WC12  65.11BR  65.11BR  65.11BR  65.11BR  65.21PS  66.21PS  66.21PS  | 64.12COEG  CUTTING AND OFFSETTING HOUSE SERVICE WATER CONNECTIONS  (EQUAL TO OR GREATER THAN 3-INCH DIAMETER)  64.12ESEG  EXTENDING HOUSE SERVICE WATER CONNECTIONS (EQUAL TO OR GREATER THAN 3-INCH DIAMETER)  64.13WC12  64.13WC12  64.13WC12  SLEEVE ON 12-INCH WATER MAIN PIPE WITH VARIOUS OUTLETS  | 64.12COEG  CUTTING AND OFFSETTING HOUSE SERVICE WATER CONNECTIONS (EQUAL TO OR GREATER THAN 3-INCH DIAMETER)  64.12ESEG  EXTENDING HOUSE SERVICE WATER CONNECTIONS (EQUAL TO OR GREATER THAN 3-INCH DIAMETER)  64.13WC12  64.13WC12  FURNISHING, DELIVERING AND INSTALLING WET CONNECTION  SLEEVE ON 12-INCH WATER MAIN PIPE WITH VARIOUS OUTLETS  | 64.12COEG  CUTTING AND OFFSETTING HOUSE SERVICE WATER CONNECTIONS (EQUAL TO OR GREATER THAN 3-INCH DIAMETER)  64.12ESEG  EXTENDING HOUSE SERVICE WATER CONNECTIONS (EQUAL TO OR GREATER THAN 3-INCH DIAMETER)  | 64.12COEG  CUTTING AND OFFSETTING HOUSE SERVICE WATER CONNECTIONS  (EQUAL TO OR GREATER THAN 3-INCH DIAMETER)  64.12ESEG  EXTENDING HOUSE SERVICE WATER CONNECTIONS (EQUAL TO OR GREATER THAN 3-INCH DIAMETER)   
   | 64.12COEG  CUTTING AND OFFSETTING HOUSE SERVICE WATER CONNECTIONS (EQUAL TO OR GREATER THAN 3-INCH DIAMETER)  64.12ESEG  EXTENDING HOUSE SERVICE WATER CONNECTIONS (EQUAL TO OR GREATER THAN 3-INCH DIAMETER)  | 64.12COEG  CUTTING AND OFFSETTING HOUSE SERVICE WATER CONNECTIONS (EQUAL TO OR GREATER THAN 3-INCH DIAMETER)  64.12ESEG  EXTENDING HOUSE SERVICE WATER CONNECTIONS (EQUAL TO OR GREATER THAN 3-INCH DIAMETER)  | 64.12COEG  CUTTING AND OFFSETTING HOUSE SERVICE WATER CONNECTIONS  (EQUAL TO OR GREATER THAN 3-INCH DIAMETER)  64.12ESEG  EXTENDING HOUSE SERVICE WATER CONNECTIONS (EQUAL TO OR GREATER THAN 3-INCH DIAMETER)   | 64.12COEG  CUTTING AND OFFSETTING HOUSE SERVICE WATER CONNECTIONS (EQUAL TO OR GREATER THAN 3-INCH DIAMETER)  64.12ESEG  EXTENDING HOUSE SERVICE WATER CONNECTIONS (EQUAL TO OR GREATER THAN 3-INCH DIAMETER)  | 64.12COEG  CUTTING AND OFFSETTING HOUSE SERVICE WATER CONNECTIONS (EQUAL TO OR GREATER THAN 3-INCH DIAMETER)  64.12ESEG  EXTENDING HOUSE SERVICE WATER CONNECTIONS (EQUAL TO OR   
  | 64.12COEG  CUTTING AND OFFSETTING HOUSE SERVICE WATER CONNECTIONS  (EQUAL TO OR GREATER THAN 3-INCH DIAMETER)  64.12ESEG  EXTENDING HOUSE SERVICE WATER CONNECTIONS (EQUAL TO OR   | 64.12COEG CUTTING AND OFFSETTING HOUSE SERVICE WATER CONNECTIONS (EQUAL TO OR GREATER THAN 3-INCH DIAMETER) 64.12ESEG EXTENDING LOUISE SERVICE WATER CONNECTIONS (FOUR TO OR GREATER THAN 3-INCH DIAMETER) 64.12ESEG   | 64.12COEG CUTTING AND OFFSETTING HOUSE SERVICE WATER CONNECTIONS (EQUAL TO OR GREATER THAN 3-INCH DIAMETER) 64.12ESEG 10.00  
   | 64.12COEG  CUTTING AND OFFSETTING HOUSE SERVICE WATER CONNECTIONS (EQUAL TO OR GREATER THAN 3-INCH DIAMETER)  64.12ESFG                           
  | 64.12COEG  CUTTING AND OFFSETTING HOUSE SERVICE WATER CONNECTIONS (EQUAL TO OR GREATER THAN 3-INCH DIAMETER)   | 64.12COEG  CUTTING AND OFFSETTING HOUSE SERVICE WATER CONNECTIONS (EQUAL TO OR GREATER THAN 3-INCH DIAMETER)   | 64.12COEG  CUTTING AND OFFSETTING HOUSE SERVICE WATER CONNECTIONS (EQUAL TO OR GREATER THAN 3-INCH DIAMETER)   
  | 64.12COEG  CUTTING AND OFFSETTING HOUSE SERVICE WATER CONNECTIONS (EQUAL TO OR GREATER THAN 3-INCH DIAMETER)   
   | 64.12COEG  CUTTING AND OFFSETTING HOUSE SERVICE WATER CONNECTIONS (EQUAL TO OR GREATER THAN 3-INCH DIAMETER)   | 64.12COEG  CUTTING AND OFFSETTING HOUSE SERVICE WATER CONNECTIONS (EQUAL TO OR GREATER THAN 3-INCH DIAMETER)   | 64.12COEG CUTTING AND OFFSETTING HOUSE SERVICE WATER CONNECTIONS  
  | 64.12COEG CUTTING AND OFFSETTING HOUSE SERVICE WATER CONNECTIONS   | 64.12COEG CUTTING AND OFFSETTING HOUSE SERVICE WATER CONNECTIONS   | 64.12COEG 25.00  | 64.12COEG 25.00  | 64.12COEG 25.00  
   | 64.12COFG  | INCH OR LANGER SCREW LANG  | INCH OR LANGER SCREW LANG  | 63.11VC FURNISHING AND DELIVERING VARIOUS CASTINGS  64.11EL WITHDRAWING AND REPLACING HOUSE SERVICES USING 1-1/2-  | 63.11VC TONS TONS TONS TONS TO  
  | GRANING AND REPLACING HOUSE SERVICES USING 1-172.  |
| 64.12COEG CUTTING AND OFFSETTING HOUSE SERVICE WATER CONNECTIONS (EQUAL TO OR GREATER THAN 3-INCH DIAMETER)  64.12ESEG EXTENDING HOUSE SERVICE WATER CONNECTIONS (EQUAL TO OR GREATER THAN 3-INCH DIAMETER)  64.13WC12 64.13WC12 64.13WC12 65.11BR 65.11BR 65.11BR 65.11BR 65.21PS 66.21PS 66.21PS   | 64.12COEG CUTTING AND OFFSETTING HOUSE SERVICE WATER CONNECTIONS (EQUAL TO OR GREATER THAN 3-INCH DIAMETER) 64.12ESEG EXTENDING HOUSE SERVICE WATER CONNECTIONS (EQUAL TO OR GREATER THAN 3-INCH DIAMETER) 64.13WC12 64.13WC12 64.13WC12 64.13WC12 SLEEVE ON 12-INCH WATER MAIN PIPE WITH VARIOUS OUTLETS  | 64.12COEG  CUTTING AND OFFSETTING HOUSE SERVICE WATER CONNECTIONS (EQUAL TO OR GREATER THAN 3-INCH DIAMETER)  64.12ESEG  EXTENDING HOUSE SERVICE WATER CONNECTIONS (EQUAL TO OR GREATER THAN 3-INCH DIAMETER)  64.13WC12  FURNISHING, DELIVERING AND INSTALLING WET CONNECTION  SLEEVE ON 12-INCH WATER MAIN PIPE WITH VARIOUS OUTLETS  3.00   | 64.12COEG  CUTTING AND OFFSETTING HOUSE SERVICE WATER CONNECTIONS (EQUAL TO OR GREATER THAN 3-INCH DIAMETER)  64.12ESEG  EXTENDING HOUSE SERVICE WATER CONNECTIONS (EQUAL TO OR GREATER THAN 3-INCH DIAMETER)  | 64.12COEG CUTTING AND OFFSETTING HOUSE SERVICE WATER CONNECTIONS (EQUAL TO OR GREATER THAN 3-INCH DIAMETER) 64.12ESEG EXTENDING HOUSE SERVICE WATER CONNECTIONS (EQUAL TO OR GREATER THAN 3-INCH DIAMETER)   
   | 64.12COEG  CUTTING AND OFFSETTING HOUSE SERVICE WATER CONNECTIONS (EQUAL TO OR GREATER THAN 3-INCH DIAMETER)  64.12ESEG  EXTENDING HOUSE SERVICE WATER CONNECTIONS (EQUAL TO OR GREATER THAN 3-INCH DIAMETER)  | 64.12COEG CUTTING AND OFFSETTING HOUSE SERVICE WATER CONNECTIONS (EQUAL TO OR GREATER THAN 3-INCH DIAMETER)  64.12ESEG EXTENDING HOUSE SERVICE WATER CONNECTIONS (EQUAL TO OR GREATER THAN 3-INCH DIAMETER)  | 64.12ESEG  EXTENDING HOUSE SERVICE WATER CONNECTIONS (EQUAL TO OR GREATER THAN 3-INCH DIAMETER)  EXTENDING HOUSE SERVICE WATER CONNECTIONS (EQUAL TO OR GREATER THAN 3-INCH DIAMETER)  EXTENDING HOUSE SERVICE WATER CONNECTIONS (EQUAL TO OR GREATER THAN 3-INCH DIAMETER)  | 64.12COEG  CUTTING AND OFFSETTING HOUSE SERVICE WATER CONNECTIONS (EQUAL TO OR GREATER THAN 3-INCH DIAMETER)  64.12ESEG  EXTENDING HOUSE SERVICE WATER CONNECTIONS (GQUAL TO OR GREATER THAN 3-INCH DIAMETER)  10.00   | 64.12COEG  CUTTING AND OFFSETTING HOUSE SERVICE WATER CONNECTIONS (EQUAL TO OR GREATER THAN 3-INCH DIAMETER)  64.12ESEG  EXTENDING HOUSE SERVICE WATER CONNECTIONS (EQUAL TO OR GREATER THAN 3-INCH DIAMETER)   
  | 64.12ESEG  64.12ESEG  64.12ESEG  65.00  CUTTING AND OFFSETTING HOUSE SERVICE WATER CONNECTIONS (EQUAL TO OR GREATER THAN 3-INCH DIAMETER)  64.12ESEG  EXTENDING HOUSE SERVICE WATER CONNECTIONS (EQUAL TO OR   | 64.12COEG  CUTTING AND OFFSETTING HOUSE SERVICE WATER CONNECTIONS (EQUAL TO OR GREATER THAN 3-INCH DIAMETER)  64.12ESEG  EXTENDING LOUISE SERVICE WATER CONNECTIONS (FQUAL TO OR GREATER THAN 3-INCH DIAMETER)  10.00  | 64.12COEG CUTTING AND OFFSETTING HOUSE SERVICE WATER CONNECTIONS (EQUAL TO OR GREATER THAN 3-INCH DIAMETER) 64.12ESEG 10.00  
   | 64.12COEG CUTTING AND OFFSETTING HOUSE SERVICE WATER CONNECTIONS (EQUAL TO OR GREATER THAN 3-INCH DIAMETER)  64.12ESEG                            
  | 64.12COEG  CUTTING AND OFFSETTING HOUSE SERVICE WATER CONNECTIONS (EQUAL TO OR GREATER THAN 3-INCH DIAMETER)   | 64.12COEG CUTTING AND OFFSETTING HOUSE SERVICE WATER CONNECTIONS (EQUAL TO OR GREATER THAN 3-INCH DIAMETER)  | 64.12COEG CUTTING AND OFFSETTING HOUSE SERVICE WATER CONNECTIONS (EQUAL TO OR GREATER THAN 3-INCH DIAMETER)  
  | 64.12COEG CUTTING AND OFFSETTING HOUSE SERVICE WATER CONNECTIONS (EQUAL TO OR GREATER THAN 3-INCH DIAMETER)  
   | 64.12COEG  CUTTING AND OFFSETTING HOUSE SERVICE WATER CONNECTIONS (EQUAL TO OR GREATER THAN 3-INCH DIAMETER)   | 64.12COEG  CUTTING AND OFFSETTING HOUSE SERVICE WATER CONNECTIONS (EQUAL TO OR GREATER THAN 3-INCH DIAMETER)   | 64.12COEG CUTTING AND OFFSETTING HOUSE SERVICE WATER CONNECTIONS  
  | 64.12COEG CUTTING AND OFFSETTING HOUSE SERVICE WATER CONNECTIONS   | 64.12COEG CUITING AND OFFSETTING HOUSE SERVICE WATER CONNECTIONS   | 64.12COEG 25.00  | INCH OR LARGER SCREW TAPS           64.12COEG         25.00  | INCH OR LARGER SCREW TAPS   64.12COEG   25.00  
   | INCH OR LARGER SCREW TAPS  64.12COFG   | INCH OR LARGER SCREW TAPS  | INCH OR LARGER SCREW TAPS  | 63.11VC FURNISHING AND DELIVERING VARIOUS CASTINGS 64.11EL WITTING AND DELIVERING SCRIPTINGS 64.11EL WITTING AND DELIVERING SCRIPTINGS WITTING SCRIPTING SCRIPTI | 63.11VC TONS TONS FURNISHING AND DELIVERING VARIOUS CASTINGS 64.11EL 5.00 EACH   | 63.11VC TOWN TOWN OF QUANTITY OF QUANTITY OF GRAPHES)  FURNISHING AND DELIVERING VARIOUS CASTINGS 5.00 EACH  64.11EL 5.00 EACH   
   |
| 64.12COEG CUTTING AND OFFSETTING HOUSE SERVICE WATER CONNECTIONS (EQUAL TO OR GREATER THAN 3-INCH DIAMETER)  64.12ESEG EXTENDING HOUSE SERVICE WATER CONNECTIONS (EQUAL TO OR GREATER THAN 3-INCH DIAMETER)  64.13WC12 64.13WC12 64.13WC12 65.11BR 65.11BR 65.11BR 65.11BR 65.21PS 66.21PS 66.21PS   | 64.12ESEG EXTENDING HOUSE SERVICE WATER CONNECTIONS (EQUAL TO OR GREATER THAN 3-INCH DIAMETER)  64.12ESEG EXTENDING HOUSE SERVICE WATER CONNECTIONS (EQUAL TO OR GREATER THAN 3-INCH DIAMETER)  64.13WC12 64.13WC12 64.13WC12 FURNISHING, DELIVERING AND INSTALLING WET CONNECTION SLEEVE ON 12-INCH WATER MAIN PIPE WITH VARIOUS OUTLETS  | 64.12COEG CUTTING AND OFFSETTING HOUSE SERVICE WATER CONNECTIONS (EQUAL TO OR GREATER THAN 3-INCH DIAMETER) 64.12ESEG EXTENDING HOUSE SERVICE WATER CONNECTIONS (EQUAL TO OR GREATER THAN 3-INCH DIAMETER) 64.13WC12 FURNISHING, DELIVERING AND INSTALLING WET CONNECTION SLEEVE ON 12-INCH WATER MAIN PIPE WITH VARIOUS OUTLETS  64.12COEG FURNISHING, DELIVERING AND INSTALLING WET CONNECTION SLEEVE ON 12-INCH WATER MAIN PIPE WITH VARIOUS OUTLETS  | 64.12COEG CUTTING AND OFFSETTING HOUSE SERVICE WATER CONNECTIONS (EQUAL TO OR GREATER THAN 3-INCH DIAMETER) 64.12ESEG EXTENDING HOUSE SERVICE WATER CONNECTIONS (EQUAL TO OR GREATER THAN 3-INCH DIAMETER)   | 64.12ESEG   | 64.12COEG CUTTING AND OFFSETTING HOUSE SERVICE WATER CONNECTIONS (EQUAL TO OR GREATER THAN 3-INCH DIAMETER) EXTENDING HOUSE SERVICE WATER CONNECTIONS (EQUAL TO OR GREATER THAN 3-INCH DIAMETER)   
   | 64.12COEG CUTTING AND OFFSETTING HOUSE SERVICE WATER CONNECTIONS (EQUAL TO OR GREATER THAN 3-INCH DIAMETER)  64.12ESEG EXTENDING HOUSE SERVICE WATER CONNECTIONS (EQUAL TO OR GREATER THAN 3-INCH DIAMETER)  | 64.12COEG CUTTING AND OFFSETTING HOUSE SERVICE WATER CONNECTIONS (EQUAL TO OR GREATER THAN 3-INCH DIAMETER)  64.12ESEG EXTENDING HOUSE SERVICE WATER CONNECTIONS (EQUAL TO OR GREATER THAN 3-INCH DIAMETER)  | 64.12ESEG  EXTENDING HOUSE SERVICE WATER CONNECTIONS  (64.12ESEG  EXTENDING HOUSE SERVICE WATER CONNECTIONS  (64.12ESEG  EXTENDING HOUSE SERVICE WATER CONNECTIONS (EQUAL TO OR GREATER THAN 3-INCH DIAMETER)  | 64.12COEG CUTTING AND OFFSETTING HOUSE SERVICE WATER CONNECTIONS (EQUAL TO OR GREATER THAN 3-INCH DIAMETER)  64.12ESEG EXTENDING HOUSE SERVICE WATER CONNECTIONS (EQUAL TO OR  | 64.12COEG CUTTING AND OFFSETTING HOUSE SERVICE WATER CONNECTIONS (EQUAL TO OR GREATER THAN 3-INCH DIAMETER) 64.12ESEG EXTENDING HOUSE SERVICE WATER CONNECTIONS (EQUAL TO OR  
  | 64.12ESEG  64.12ESEG  64.12ESEG  64.12ESEG  64.12ESEG  64.12ESEG   | 64.12ESEG  64.12ESEG  64.12ESEG  64.12ESEG  64.12ESEG  64.12ESEG  
  | 64.12COEG CUTTING AND OFFSETTING HOUSE SERVICE WATER CONNECTIONS (EQUAL TO OR GREATER THAN 3-INCH DIAMETER)  | 64.12COEG CUTTING AND OFFSETTING HOUSE SERVICE WATER CONNECTIONS (EQUAL TO OR GREATER THAN 3-INCH DIAMETER)                         
  | 64.12COEG  CUTTING AND OFFSETTING HOUSE SERVICE WATER CONNECTIONS (EQUAL TO OR GREATER THAN 3-INCH DIAMETER)   | 64.12COEG  CUTTING AND OFFSETTING HOUSE SERVICE WATER CONNECTIONS  (EQUAL TO OR GREATER THAN 3-INCH DIAMETER)   
   | 64.12COEG CUTTING AND OFFSETTING HOUSE SERVICE WATER CONNECTIONS (EQUAL TO OR GREATER THAN 3-INCH DIAMETER)   
  | 64.12COEG  CUTTING AND OFFSETTING HOUSE SERVICE WATER CONNECTIONS (EQUAL TO OR GREATER THAN 3-INCH DIAMETER)   | 64.12COEG  CUTTING AND OFFSETTING HOUSE SERVICE WATER CONNECTIONS (EQUAL TO OR GREATER THAN 3-INCH DIAMETER)   | 64.12COEG CUTTING AND OFFSETTING HOUSE SERVICE WATER CONNECTIONS   | 64.12COEG CUTTING AND OFFSETTING HOUSE SERVICE WATER CONNECTIONS  
  | 64.12COEG CUTTING AND OFFSETTING HOUSE SERVICE WATER CONNECTIONS   | INCH OR LARGER SCREW TAPS  64.12COEG  25.00  | INCH OR LARGER SCREW TAPS  64.12COEG  25.00  | INCH OR LARGER SCREW TAPS  64.12COEG  25.00  | INCH OR LARGER SCREW TAPS  64.12COFG   
   | INCH OR LARGER SCREW TAPS  | INCH OR LARGER SCREW TAPS  | 63.11VC         TONS         TONS           FURNISHING AND DELIVERING VARIOUS CASTINGS         5.00         EACH   | 63.11VC TONS CASTINGS TONS TONS FURNISHING AND DELIVERING VARIOUS CASTINGS 64.11EL 5.00 EACH   | CHARLOWITE COLLARS CRIPTION OF QUANTITY COLLARS CTS TO TONS FURNISHING AND DELIVERING VARIOUS CASTINGS 5.00 EACH 5.00 EACH  
  |
| MITHURAWING AND REPLACING HOUSE SERVICES USING 1-1/2- INCH OR LARGER SCREW TAPS  64.12COEG  CUTTING AND OFFSETTING HOUSE SERVICE WATER CONNECTIONS (EQUAL TO OR GREATER THAN 3-INCH DIAMETER)  64.12ESEG  EXTENDING HOUSE SERVICE WATER CONNECTIONS (EQUAL TO OR GREATER THAN 3-INCH DIAMETER)  64.13WC12  64.13WC12  65.11BR  65.11BR  65.11BR  65.21PS  66.21PS  | MITHURAWING AND REPLACING HOUSE SERVICES USING 1-1/2- INCH OR LARGER SCREW TAPS  64.12COEG  CUTTING AND OFFSETTING HOUSE SERVICE WATER CONNECTIONS (EQUAL TO OR GREATER THAN 3-INCH DIAMETER)  64.12ESEG  EXTENDING HOUSE SERVICE WATER CONNECTIONS (EQUAL TO OR GREATER THAN 3-INCH DIAMETER)  64.13WC12  64.13WC12  FURNISHING, DELIVERING AND INSTALLING WET CONNECTION SLEEVE ON 12-INCH WATER MAIN PIPE WITH VARIOUS OUTLETS  | MITHURAWING AND REPLACING HOUSE SERVICES USING 1-1/2- INCH OR LARGER SCREW TAPS  64.12COEG  CUTTING AND OFFSETTING HOUSE SERVICE WATER CONNECTIONS (EQUAL TO OR GREATER THAN 3-INCH DIAMETER)  64.12ESEG  EXTENDING HOUSE SERVICE WATER CONNECTIONS (EQUAL TO OR GREATER THAN 3-INCH DIAMETER)  64.13WC12  64.13WC12  FURNISHING, DELIVERING AND INSTALLING WET CONNECTION  SLEEVE ON 12-INCH WATER MAIN PIPE WITH VARIOUS OUTLETS   | MITHURAWING AND REPLACING HOUSE SERVICES USING 1-1/2- INCH OR LARGER SCREW TAPS  64.12COEG  CUTTING AND OFFSETTING HOUSE SERVICE WATER CONNECTIONS (EQUAL TO OR GREATER THAN 3-INCH DIAMETER)  64.12ESEG  EXTENDING HOUSE SERVICE WATER CONNECTIONS (EQUAL TO OR GREATER THAN 3-INCH DIAMETER)   | MITHURAWING AND REPLACING HOUSE SERVICES USING 1-1/2- INCH OR LARGER SCREW TAPS  64.12COEG  CUTTING AND OFFSETTING HOUSE SERVICE WATER CONNECTIONS  (EQUAL TO OR GREATER THAN 3-INCH DIAMETER)  64.12ESEG  EXTENDING HOUSE SERVICE WATER CONNECTIONS (EQUAL TO OR GREATER THAN 3-INCH DIAMETER)  
   | MITHURAWING AND REPLACING HOUSE SERVICES USING 1-1/2- INCH OR LARGER SCREW TAPS  64.12COEG  CUTTING AND OFFSETTING HOUSE SERVICE WATER CONNECTIONS (EQUAL TO OR GREATER THAN 3-INCH DIAMETER)  64.12ESEG  EXTENDING HOUSE SERVICE WATER CONNECTIONS (EQUAL TO OR GREATER THAN 3-INCH DIAMETER)   | MITHURAWING AND REPLACING HOUSE SERVICES USING 1-1/2- INCH OR LARGER SCREW TAPS  64.12COEG  CUTTING AND OFFSETTING HOUSE SERVICE WATER CONNECTIONS  (EQUAL TO OR GREATER THAN 3-INCH DIAMETER)  64.12ESEG  EXTENDING HOUSE SERVICE WATER CONNECTIONS (EQUAL TO OR GREATER THAN 3-INCH DIAMETER)  | MITHURAWING AND REPLACING HOUSE SERVICES USING 1-1/2- INCH OR LARGER SCREW TAPS  64.12COEG  CUTTING AND OFFSETTING HOUSE SERVICE WATER CONNECTIONS  (EQUAL TO OR GREATER THAN 3-INCH DIAMETER)  64.12ESEG  EXTENDING HOUSE SERVICE WATER CONNECTIONS (EQUAL TO OR GREATER THAN 3-INCH DIAMETER)  | MITHURAWING AND REPLACING HOUSE SERVICES USING 1-1/2- INCH OR LARGER SCREW TAPS  64.12COEG  CUTTING AND OFFSETTING HOUSE SERVICE WATER CONNECTIONS  (EQUAL TO OR GREATER THAN 3-INCH DIAMETER)  64.12ESEG  EXTENDING HOUSE SERVICE WATER CONNECTIONS (EQUAL TO OR GREATER THAN 3-INCH DIAMETER)  | MITHURAWING AND REPLACING HOUSE SERVICES USING 1-1/2- INCH OR LARGER SCREW TAPS  64.12COEG  CUTTING AND OFFSETTING HOUSE SERVICE WATER CONNECTIONS  (EQUAL TO OR GREATER THAN 3-INCH DIAMETER)  64.12ESEG  EXTENDING HOUSE SERVICE WATER CONNECTIONS (EQUAL TO OR DIAMETER)   
  | MITHURAWING AND REPLACING HOUSE SERVICES USING 1-1/2- INCH OR LARGER SCREW TAPS  64.12COEG  CUTTING AND OFFSETTING HOUSE SERVICE WATER CONNECTIONS  (EQUAL TO OR GREATER THAN 3-INCH DIAMETER)  64.12ESEG  EXTENDING HOUSE SERVICE WATER CONNECTIONS (EQUAL TO OR  | MITHURAWING AND REPLACING HOUSE SERVICES USING 1-1/2- INCH OR LARGER SCREW TAPS  64.12COEG  CUTTING AND OFFSETTING HOUSE SERVICE WATER CONNECTIONS  (EQUAL TO OR GREATER THAN 3-INCH DIAMETER)  64.12ESEG  EXTENDING LOUISE SERVICE WATER CONNECTIONS  10.00   | MITHURAWING AND REPLACING HOUSE SERVICES USING 1-1/2- INCH OR LARGER SCREW TAPS  64.12COEG  CUTTING AND OFFSETTING HOUSE SERVICE WATER CONNECTIONS  (EQUAL TO OR GREATER THAN 3-INCH DIAMETER)  64.12ESEG  10.00   
   | MITHURAWING AND REPLACING HOUSE SERVICES USING 1-1/2- INCH OR LARGER SCREW TAPS  64.12COEG  CUTTING AND OFFSETTING HOUSE SERVICE WATER CONNECTIONS  (EQUAL TO OR GREATER THAN 3-INCH DIAMETER)  10.00   
  | WITH DHAWING AND REPLACING HOUSE SERVICES USING 1-1/2- INCH OR LARGER SCREW TAPS  64.12COEG  CUTTING AND OFFSETTING HOUSE SERVICE WATER CONNECTIONS  (EQUAL TO OR GREATER THAN 3-INCH DIAMETER)  | MITHURAWING AND REPLACING HOUSE SERVICES USING 1-1/2- INCH OR LARGER SCREW TAPS  64.12COEG  CUTTING AND OFFSETTING HOUSE SERVICE WATER CONNECTIONS  (EQUAL TO OR GREATER THAN 3-INCH DIAMETER)   | MITHURAWING AND REPLACING HOUSE SERVICES USING 1-1/2- INCH OR LARGER SCREW TAPS  64.12COEG  CUTTING AND OFFSETTING HOUSE SERVICE WATER CONNECTIONS  (EQUAL TO OR GREATER THAN 3-INCH DIAMETER)   
  | MITHURAWING AND REPLACING HOUSE SERVICES USING 1-1/2- INCH OR LARGER SCREW TAPS  64.12COEG  CUTTING AND OFFSETTING HOUSE SERVICE WATER CONNECTIONS  (EQUAL TO OR GREATER THAN 3-INCH DIAMETER)   
   | MITHURAWING AND REPLACING HOUSE SERVICES USING 1-1/2- INCH OR LARGER SCREW TAPS  64.12COEG  CUTTING AND OFFSETTING HOUSE SERVICE WATER CONNECTIONS (EQUAL TO OR GREATER THAN 3-INCH DIAMETER)  | MILIDHAWING AND REPLACING HOUSE SERVICES USING 1-1/2- INCH OR LARGER SCREW TAPS  64.12COEG  CUTTING AND OFFSETTING HOUSE SERVICE WATER CONNECTIONS (EQUAL TO OR GREATER THAN 3-INCH DIAMETER)  | MILIDHAWING AND REPLACING HOUSE SERVICES USING 1-1/2- INCH OR LARGER SCREW TAPS  64.12COEG  CUTTING AND OFFSETTING HOUSE SERVICE WATER CONNECTIONS   | INCH OR LARGER SCREW TAPS INCH OR LARGER SCREW TAPS  64.12COEG  CUTTING AND OFFSETTING HOUSE SERVICE WATER
CONNECTIONS   | MITHURAWING AND REPLACING HOUSE SERVICES USING 1-1/2- INCH OR LARGER SCREW TAPS  64.12COEG  CUTTING AND OFFSETTING HOUSE SERVICE WATER CONNECTIONS   | WILHDHAWING AND REPLACING HOUSE SERVICES USING 1-1/2- INCH OR LARGER SCREW TAPS  64.12COEG  25.00  | INCH OR LARGER SCREW TAPS  64.12COEG  25.00  | INCH OR LARGER SCREW TAPS  64.12COEG  25.00   
  | INCH OR LARGER SCREW TAPS  64.12COFG   | INCH OR LARGER SCREW TAPS  64 1200E0   | WILHDHAWING AND REPLACING HOUSE SERVICES USING 1-1/2- INCH OR LARGER SCREW TAPS  | 63.11VC         TONS         TONS           FURNISHING AND DELIVERING VARIOUS CASTINGS         5.00         EACH   | 63.11VC TONS TONS CASTINGS FURNISHING AND DELIVERING VARIOUS CASTINGS 64.11EL 5.00 EACH  
   | 63.11VC TEM NUMBER AND DELIVERING VARIOUS CASTINGS FURNISHING AND DELIVERING VARIOUS CASTINGS 5.00 EACH  |
| WITHDRAWING AND REPLACING HOUSE SERVICES USING 1-1/2- INCH OR LARGER SCREW TAPS  64.12COEG  CUTTING AND OFFSETTING HOUSE SERVICE WATER CONNECTIONS (EQUAL TO OR GREATER THAN 3-INCH DIAMETER)  64.12ESEG  EXTENDING HOUSE SERVICE WATER CONNECTIONS (EQUAL TO OR GREATER THAN 3-INCH DIAMETER)  64.13WC12  FURNISHING, DELIVERING AND INSTALLING WET CONNECTION SLEEVE ON 12-INCH WATER MAIN PIPE WITH VARIOUS OUTLETS  65.11BR  FURNISHING, DELIVERING AND INSTALLING BANDS, RODS, WASHERS, ETC., COMPLETE, FOR RESTRAINING JOINTS  66.21PS  66.21PS  | WITHDRAWING AND REPLACING HOUSE SERVICES USING 1-1/2- INCH OR LARGER SCREW TAPS  64.12COEG  CUTTING AND OFFSETTING HOUSE SERVICE WATER CONNECTIONS (EQUAL TO OR GREATER THAN 3-INCH DIAMETER)  64.12ESEG  EXTENDING HOUSE SERVICE WATER CONNECTIONS (EQUAL TO OR GREATER THAN 3-INCH DIAMETER)  64.13WC12  64.13WC12  64.13WC12  SLEEVE ON 12-INCH WATER MAIN PIPE WITH VARIOUS OUTLETS  | WITHDRAWING AND REPLACING HOUSE SERVICES USING 1-1/2- INCH OR LARGER SCREW TAPS  64.12COEG  CUTTING AND OFFSETTING HOUSE SERVICE WATER CONNECTIONS (EQUAL TO OR GREATER THAN 3-INCH DIAMETER)  64.12ESEG  EXTENDING HOUSE SERVICE WATER CONNECTIONS (EQUAL TO OR GREATER THAN 3-INCH DIAMETER)  64.13WC12  GAL13WC12  FURNISHING, DELIVERING AND INSTALLING WET CONNECTION  SLEEVE ON 12-INCH WATER MAIN PIPE WITH VARIOUS OUTLETS   | WITHDRAWING AND REPLACING HOUSE SERVICES USING 1-1/2- INCH OR LARGER SCREW TAPS  64.12COEG  CUTTING AND OFFSETTING HOUSE SERVICE WATER CONNECTIONS (EQUAL TO OR GREATER THAN 3-INCH DIAMETER)  64.12ESEG  EXTENDING HOUSE SERVICE WATER CONNECTIONS (EQUAL TO OR GREATER THAN 3-INCH DIAMETER)   | WITHDRAWING AND REPLACING HOUSE SERVICES USING 1-1/2- INCH OR LARGER SCREW TAPS  64.12COEG  CUTTING AND OFFSETTING HOUSE SERVICE WATER CONNECTIONS  (EQUAL TO OR GREATER THAN 3-INCH DIAMETER)  64.12ESEG  EXTENDING HOUSE SERVICE WATER CONNECTIONS (EQUAL TO OR GREATER THAN 3-INCH DIAMETER)  
   | WITHDRAWING AND REPLACING HOUSE SERVICES USING 1-1/2- INCH OR LARGER SCREW TAPS  64.12COEG  CUTTING AND OFFSETTING HOUSE SERVICE WATER CONNECTIONS  (EQUAL TO OR GREATER THAN 3-INCH DIAMETER)  64.12ESEG  EXTENDING HOUSE SERVICE WATER CONNECTIONS (EQUAL TO OR GREATER THAN 3-INCH DIAMETER)  | WITHDRAWING AND REPLACING HOUSE SERVICES USING 1-1/2- INCH OR LARGER SCREW TAPS  64.12COEG  CUTTING AND OFFSETTING HOUSE SERVICE WATER CONNECTIONS  (EQUAL TO OR GREATER THAN 3-INCH DIAMETER)  64.12ESEG  EXTENDING HOUSE SERVICE WATER CONNECTIONS (EQUAL TO OR GREATER THAN 3-INCH DIAMETER)  | WITHDRAWING AND REPLACING HOUSE SERVICES USING 1-1/2- INCH OR LARGER SCREW TAPS  64.12COEG  CUTTING AND OFFSETTING HOUSE SERVICE WATER CONNECTIONS  (EQUAL TO OR GREATER THAN 3-INCH DIAMETER)  64.12ESEG  EXTENDING HOUSE SERVICE WATER CONNECTIONS (EQUAL TO OR GREATER THAN 3-INCH DIAMETER)  | WITHDRAWING AND REPLACING HOUSE SERVICES USING 1-1/2- INCH OR LARGER SCREW TAPS  64.12COEG  CUTTING AND OFFSETTING HOUSE SERVICE WATER CONNECTIONS  (EQUAL TO OR GREATER THAN 3-INCH DIAMETER)  64.12ESEG  EXTENDING HOUSE SERVICE WATER CONNECTIONS (EQUAL TO OR GREATER THAN 3-INCH DIAMETER)  | WITHDRAWING AND REPLACING HOUSE SERVICES USING 1-1/2- INCH OR LARGER SCREW TAPS  64.12COEG  CUTTING AND OFFSETTING HOUSE SERVICE WATER CONNECTIONS (EQUAL TO OR GREATER THAN 3-INCH DIAMETER)  64.12ESEG  EXTENDING HOUSE SERVICE WATER CONNECTIONS (EQUAL TO OR GREATER THAN 3-INCH DIAMETER)  
  | WITHDRAWING AND REPLACING HOUSE SERVICES USING 1-1/2- INCH OR LARGER SCREW TAPS  64.12COEG  CUTTING AND OFFSETTING HOUSE SERVICE WATER CONNECTIONS  (EQUAL TO OR GREATER THAN 3-INCH DIAMETER)  64.12ESEG  EXTENDING HOUSE SERVICE WATER CONNECTIONS (EQUAL TO OR  | WITHDRAWING AND REPLACING HOUSE SERVICES USING 1-1/2- INCH OR LARGER SCREW TAPS  64.12COEG  CUTTING AND OFFSETTING HOUSE SERVICE WATER CONNECTIONS  (EQUAL TO OR GREATER THAN 3-INCH DIAMETER)  64.12ESEG  EXTENDING LOUISE SERVICE WATER CONNECTIONS  (EQUAL TO OR GREATER THAN 3-INCH DIAMETER)  10.00   | WITHDRAWING AND REPLACING HOUSE SERVICES USING 1-1/2- INCH OR LARGER SCREW TAPS  64.12COEG  CUTTING AND OFFSETTING HOUSE SERVICE WATER CONNECTIONS  (EQUAL TO OR GREATER THAN 3-INCH DIAMETER)  64.12ESEG  10.00   
   | WITHDRAWING AND REPLACING HOUSE SERVICES USING 1-1/2- INCH OR LARGER SCREW TAPS  64.12COEG  CUTTING AND OFFSETTING HOUSE SERVICE WATER CONNECTIONS
 (EQUAL TO OR GREATER THAN 3-INCH DIAMETER)  10.00  | WITHDRAWING AND REPLACING HOUSE SERVICES USING 1-1/2- INCH OR LARGER SCREW TAPS  64.12COEG  CUTTING AND OFFSETTING HOUSE SERVICE WATER CONNECTIONS  (EQUAL TO OR GREATER THAN 3-INCH DIAMETER)   | WITHDRAWING AND REPLACING HOUSE SERVICES USING 1-1/2- INCH OR LARGER SCREW TAPS  64.12COEG  CUTTING AND OFFSETTING HOUSE SERVICE WATER CONNECTIONS (EQUAL TO OR GREATER THAN 3-INCH DIAMETER)  | WITHDRAWING AND REPLACING HOUSE SERVICES USING 1-1/2- INCH OR LARGER SCREW TAPS  64.12COEG  CUTTING AND OFFSETTING HOUSE SERVICE WATER CONNECTIONS  (EQUAL TO OR GREATER THAN 3-INCH DIAMETER)   
  | WITHDRAWING AND REPLACING HOUSE SERVICES USING 1-1/2- INCH OR LARGER SCREW TAPS  64.12COEG  CUTTING AND OFFSETTING HOUSE SERVICE WATER CONNECTIONS  (EQUAL TO OR GREATER THAN 3-INCH DIAMETER)   
   | WITHDRAWING AND REPLACING HOUSE SERVICES USING 1-1/2- INCH OR LARGER SCREW TAPS  64.12COEG  CUTTING AND OFFSETTING HOUSE SERVICE WATER CONNECTIONS (EQUAL TO OR GREATER THAN 3-INCH DIAMETER)  | WITHDRAWING AND REPLACING HOUSE SERVICES USING 1-1/2- INCH OR LARGER SCREW TAPS  64.12COEG  CUTTING AND OFFSETTING HOUSE SERVICE WATER CONNECTIONS (EQUAL TO OR GREATER THAN 3-INCH DIAMETER)  | WITHDRAWING AND REPLACING HOUSE SERVICES USING 1-1/2- INCH OR LARGER SCREW TAPS  64.12COEG  CUTTING AND OFFSETTING HOUSE SERVICE WATER CONNECTIONS  
  | WITHDRAWING AND REPLACING HOUSE SERVICES USING 1-1/2- INCH OR LARGER SCREW TAPS  64.12COEG  CUTTING AND OFFSETTING HOUSE SERVICE WATER CONNECTIONS   | WITHDRAWING AND REPLACING HOUSE SERVICES USING 1-1/2- INCH OR LARGER SCREW TAPS  64.12COEG  CUTTING AND OFFSETTING HOUSE SERVICE WATER CONNECTIONS   | WITHDRAWING AND REPLACING HOUSE SERVICES USING 1-1/2- INCH OR LARGER SCREW TAPS  64.12COEG  25.00  | WITHDRAWING AND REPLACING HOUSE SERVICES USING 1-1/2- INCH OR LARGER SCREW TAPS  64.12COEG  25.00  | WITHDRAWING AND REPLACING HOUSE SERVICES USING 1-1/2- INCH OR LARGER SCREW TAPS 64.12COEG 25.00  
   | WITHDRAWING AND REPLACING HOUSE SERVICES USING 1-1/2- INCH OR LARGER SCREW TAPS 64.12COFG  | WITHDRAWING AND REPLACING HOUSE SERVICES USING 1-1/2- INCH OR LARGER SCREW TAPS 64 1200E0  | WITHDRAWING AND REPLACING HOUSE SERVICES USING 1-1/2- INCH OR LARGER SCREW TAPS  | 63.11VC         TONS         TONS           FURNISHING AND DELIVERING VARIOUS CASTINGS         5.00         EACH   | 63.11VC   
  | CHARLEM NUMBER ON DESCRIPTION OF QUANTITY DOLLARS CTS F FURNISHING AND DELIVERING VARIOUS CASTINGS 5.00 EACH 5.00  |
| WITHDRAWING AND REPLACING HOUSE SERVICES USING 1-1/2- INCH OR LARGER SCREW TAPS  64.12COEG  CUTTING AND OFFSETTING HOUSE SERVICE WATER CONNECTIONS (EQUAL TO OR GREATER THAN 3-INCH DIAMETER)  64.12ESEG  EXTENDING HOUSE SERVICE WATER CONNECTIONS (EQUAL TO OR GREATER THAN 3-INCH DIAMETER)  64.13WC12  64.13WC12  FURNISHING, DELIVERING AND INSTALLING WET CONNECTION SLEEVE ON 12-INCH WATER MAIN PIPE WITH VARIOUS OUTLETS  65.11BR  FURNISHING, DELIVERING AND INSTALLING BANDS, RODS, WASHERS, ETC., COMPLETE, FOR RESTRAINING JOINTS  66.21PS  66.21PS   | WITHDRAWING AND REPLACING HOUSE SERVICES USING 1-1/2- INCH OR LARGER SCREW TAPS  64.12COEG  CUTTING AND OFFSETTING HOUSE SERVICE WATER CONNECTIONS (EQUAL TO OR GREATER THAN 3-INCH DIAMETER)  64.12ESEG  EXTENDING HOUSE SERVICE WATER CONNECTIONS (EQUAL TO OR GREATER THAN 3-INCH DIAMETER)  64.13WC12  64.13WC12  FURNISHING, DELIVERING AND INSTALLING WET CONNECTION SLEEVE ON 12-INCH WATER MAIN PIPE WITH VARIOUS OUTLETS  | WITHDRAWING AND REPLACING HOUSE SERVICES USING 1-1/2- INCH OR LARGER SCREW TAPS  64.12COEG  CUTTING AND OFFSETTING HOUSE SERVICE WATER CONNECTIONS (EQUAL TO OR GREATER THAN 3-INCH DIAMETER)  64.12ESEG  EXTENDING HOUSE SERVICE WATER CONNECTIONS (EQUAL TO OR GREATER THAN 3-INCH DIAMETER)  64.13WC12  FURNISHING, DELIVERING AND INSTALLING WET CONNECTION  SLEEVE ON 12-INCH WÄTER MAIN PIPE WITH VARIOUS OUTLETS  SLEEVE ON 12-INCH WÄTER MAIN PIPE WITH VARIOUS OUTLETS  | WITHDRAWING AND REPLACING HOUSE SERVICES USING 1-1/2- INCH OR LARGER SCREW TAPS  64.12COEG  CUTTING AND OFFSETTING HOUSE SERVICE WATER CONNECTIONS  (EQUAL TO OR GREATER THAN 3-INCH DIAMETER)  64.12ESEG  EXTENDING HOUSE SERVICE WATER CONNECTIONS (EQUAL TO OR GREATER THAN 3-INCH DIAMETER)  | WITHDRAWING AND REPLACING HOUSE SERVICES USING 1-1/2- INCH OR LARGER SCREW TAPS  64.12COEG  CUTTING AND OFFSETTING HOUSE SERVICE WATER CONNECTIONS  (EQUAL TO OR GREATER THAN 3-INCH DIAMETER)  64.12ESEG  EXTENDING HOUSE SERVICE WATER CONNECTIONS (EQUAL TO OR GREATER THAN 3-INCH DIAMETER)  
   | WITHDRAWING AND REPLACING HOUSE SERVICES USING 1-1/2- INCH OR LARGER SCREW TAPS  64.12COEG  CUTTING AND OFFSETTING HOUSE SERVICE WATER CONNECTIONS (EQUAL TO OR GREATER THAN 3-INCH DIAMETER)  64.12ESEG  EXTENDING HOUSE SERVICE WATER CONNECTIONS (EQUAL TO OR GREATER THAN 3-INCH DIAMETER)   | WITHDRAWING AND REPLACING HOUSE SERVICES USING 1-1/2- INCH OR LARGER SCREW TAPS  64.12COEG  CUTTING AND OFFSETTING HOUSE SERVICE WATER CONNECTIONS (EQUAL TO OR GREATER THAN 3-INCH DIAMETER)  64.12ESEG  EXTENDING HOUSE SERVICE WATER CONNECTIONS (EQUAL TO OR GREATER THAN 3-INCH DIAMETER)   | WITHDRAWING AND REPLACING HOUSE SERVICES USING 1-1/2- INCH OR LARGER SCREW TAPS  64.12COEG  CUTTING AND OFFSETTING HOUSE SERVICE WATER CONNECTIONS  (EQUAL TO OR GREATER THAN 3-INCH DIAMETER)  64.12ESEG  EXTENDING HOUSE SERVICE WATER CONNECTIONS (EQUAL TO OR GREATER THAN 3-INCH DIAMETER)  | WITHDRAWING AND REPLACING HOUSE SERVICES USING 1-1/2- INCH OR LARGER SCREW TAPS  64.12COEG  CUTTING AND OFFSETTING HOUSE SERVICE WATER CONNECTIONS  (EQUAL TO OR GREATER THAN 3-INCH DIAMETER)  64.12ESEG  EXTENDING HOUSE SERVICE WATER CONNECTIONS (EQUAL TO OR GREATER THAN 3-INCH DIAMETER)  | WITHDRAWING AND REPLACING HOUSE SERVICES USING 1-1/2- INCH OR LARGER SCREW TAPS  64.12COEG  CUTTING AND OFFSETTING HOUSE SERVICE WATER CONNECTIONS  (EQUAL TO OR GREATER THAN 3-INCH DIAMETER)  64.12ESEG  EXTENDING HOUSE SERVICE WATER CONNECTIONS (EQUAL TO OR GREATER THAN 3-INCH DIAMETER)   
  | WITHDRAWING AND REPLACING HOUSE SERVICES USING 1-1/2- INCH OR LARGER SCREW TAPS  64.12COEG  CUTTING AND OFFSETTING HOUSE SERVICE WATER CONNECTIONS  (EQUAL TO OR GREATER THAN 3-INCH DIAMETER)  64.12ESEG  EXTENDING HOUSE SERVICE WATER CONNECTIONS (EQUAL TO OR  | WITHDRAWING AND REPLACING HOUSE SERVICES USING 1-1/2- INCH OR LARGER SCREW TAPS  64.12COEG  CUTTING AND OFFSETTING HOUSE SERVICE WATER CONNECTIONS  (EQUAL TO OR GREATER THAN 3-INCH DIAMETER)  64.12ESEG  EXTENDING LOUISE SERVICE WATER CONNECTIONS  (EQUAL TO OR GREATER THAN 3-INCH DIAMETER)  10.00   | WITHDRAWING AND REPLACING HOUSE SERVICES USING 1-1/2- INCH OR LARGER SCREW TAPS  64.12COEG  CUTTING AND OFFSETTING HOUSE SERVICE WATER CONNECTIONS  (EQUAL TO OR GREATER THAN 3-INCH DIAMETER)  64.12ESEG  10.00   
   | WITHDRAWING AND REPLACING HOUSE SERVICES USING 1-1/2- INCH OR LARGER SCREW TAPS  64.12COEG  CUTTING AND OFFSETTING HOUSE SERVICE WATER CONNECTIONS
 (EQUAL TO OR GREATER THAN 3-INCH DIAMETER)  10.00  | WITHDRAWING AND REPLACING HOUSE SERVICES USING 1-1/2- INCH OR LARGER SCREW TAPS  64.12COEG  CUTTING AND OFFSETTING HOUSE SERVICE WATER CONNECTIONS  (EQUAL TO OR GREATER THAN 3-INCH DIAMETER)   | WITHDRAWING AND REPLACING HOUSE SERVICES USING 1-1/2- INCH OR LARGER SCREW TAPS  64.12COEG  CUTTING AND OFFSETTING HOUSE SERVICE WATER CONNECTIONS  (EQUAL TO OR GREATER THAN 3-INCH DIAMETER)   | WITHDRAWING AND REPLACING HOUSE SERVICES USING 1-1/2- INCH OR LARGER SCREW TAPS  64.12COEG  CUTTING AND OFFSETTING HOUSE SERVICE WATER CONNECTIONS  (EQUAL TO OR GREATER THAN 3-INCH DIAMETER)   
  | WITHDRAWING AND REPLACING HOUSE SERVICES USING 1-1/2- INCH OR LARGER SCREW TAPS  64.12COEG  CUTTING AND OFFSETTING HOUSE SERVICE WATER CONNECTIONS  (EQUAL TO OR GREATER THAN 3-INCH DIAMETER)   
   | WITHDRAWING AND REPLACING HOUSE SERVICES USING 1-1/2- INCH OR LARGER SCREW TAPS  64.12COEG  CUTTING AND OFFSETTING HOUSE SERVICE WATER CONNECTIONS  (EQUAL TO OR GREATER THAN 3-INCH DIAMETER)   | WITHDRAWING AND REPLACING HOUSE SERVICES USING 1-1/2- INCH OR LARGER SCREW TAPS  64.12COEG  CUTTING AND OFFSETTING HOUSE SERVICE WATER CONNECTIONS (EQUAL TO OR GREATER THAN 3-INCH DIAMETER)  | WITHDRAWING AND REPLACING HOUSE SERVICES USING 1-1/2- INCH OR LARGER SCREW TAPS  64.12COEG  CUTTING AND OFFSETTING HOUSE SERVICE WATER CONNECTIONS  
  | WITHDRAWING AND REPLACING HOUSE SERVICES USING 1-1/2- INCH OR LARGER SCREW TAPS  64.12COEG  CUTTING AND OFFSETTING HOUSE SERVICE WATER CONNECTIONS   | WITHDRAWING AND REPLACING HOUSE SERVICES USING 1-1/2- INCH OR LARGER SCREW TAPS  64.12COEG  CUTTING AND OFFSETTING HOUSE SERVICE WATER CONNECTIONS   | WITHDRAWING AND REPLACING HOUSE SERVICES USING 1-1/2- INCH OR LARGER SCREW TAPS  64.12COEG  25.00  | WITHDRAWING AND REPLACING HOUSE SERVICES USING 1-1/2- INCH OR LARGER SCREW TAPS  64.12COEG  25.00  | WITHDRAWING AND REPLACING HOUSE SERVICES USING 1-1/2- INCH OR LARGER SCREW TAPS 64.12COEG 25.00  
   | WITHDRAWING AND REPLACING HOUSE SERVICES USING 1-1/2- INCH OR LARGER SCREW TAPS 64.12COFG  | WITHDRAWING AND REPLACING HOUSE SERVICES USING 1-1/2- INCH OR LARGER SCREW TAPS 64 1200E0  | WITHDRAWING AND REPLACING HOUSE SERVICES USING 1-1/2- INCH OR LARGER SCREW TAPS  | 63.11VC FURNISHING AND DELIVERING VARIOUS CASTINGS 5.00 FACH   | 63.11VC TONS CASTINGS TONS CASTINGS CAS | CHARLES OF QUANTITY CONSTITUTE OF COUNTY OF CO |
| WITHDRAWING AND REPLACING HOUSE SERVICES USING 1-1/2- INCH OR LARGER SCREW TAPS  64.12COEG  CUTTING AND OFFSETTING HOUSE SERVICE WATER CONNECTIONS (EQUAL TO OR GREATER THAN 3-INCH DIAMETER)  64.12ESEG  EXTENDING HOUSE SERVICE WATER CONNECTIONS (EQUAL TO OR GREATER THAN 3-INCH DIAMETER)  64.13WC12  64.13WC12  FURNISHING, DELIVERING AND INSTALLING WET CONNECTION SLEEVE ON 12-INCH WATER MAIN PIPE WITH VARIOUS OUTLETS  65.11BR  FURNISHING, DELIVERING AND INSTALLING BANDS, RODS, WASHERS, ETC., COMPLETE, FOR RESTRAINING JOINTS  66.21PS  66.21PS   | WITHDRAWING AND REPLACING HOUSE SERVICES USING 1-1/2- INCH OR LARGER SCREW TAPS  64.12COEG  CUTTING AND OFFSETTING HOUSE SERVICE WATER CONNECTIONS  (EQUAL TO OR GREATER THAN 3-INCH DIAMETER)  64.12ESEG  EXTENDING HOUSE SERVICE WATER CONNECTIONS (EQUAL TO OR GREATER THAN 3-INCH DIAMETER)  64.13WC12  64.13WC12  FURNISHING, DELIVERING AND INSTALLING WET CONNECTION SLEEVE ON 12-INCH WATER MAIN PIPE WITH VARIOUS OUTLETS   | WITHDRAWING AND REPLACING HOUSE SERVICES USING 1-1/2- INCH OR LARGER SCREW TAPS  64.12COEG  CUTTING AND OFFSETTING HOUSE SERVICE WATER CONNECTIONS (EQUAL TO OR GREATER THAN 3-INCH DIAMETER)  64.12ESEG  EXTENDING HOUSE SERVICE WATER CONNECTIONS (EQUAL TO OR GREATER THAN 3-INCH DIAMETER)  64.13WC12  FURNISHING, DELIVERING AND INSTALLING WET CONNECTION  SLEEVE ON 12-INCH WÄATER MAIN PIPE WITH VARIOUS OUTLETS  3.00   | WITHDRAWING AND REPLACING HOUSE SERVICES USING 1-1/2- INCH OR LARGER SCREW TAPS  64.12COEG  CUTTING AND OFFSETTING HOUSE SERVICE WATER CONNECTIONS (EQUAL TO OR GREATER THAN 3-INCH DIAMETER)  64.12ESEG  EXTENDING HOUSE SERVICE WATER CONNECTIONS (EQUAL TO OR GREATER THAN 3-INCH DIAMETER)   | WITHDRAWING AND REPLACING HOUSE SERVICES USING 1-1/2- INCH OR LARGER SCREW TAPS  64.12COEG  CUTTING AND OFFSETTING HOUSE SERVICE WATER CONNECTIONS (EQUAL TO OR GREATER THAN 3-INCH DIAMETER)  64.12ESEG  EXTENDING HOUSE SERVICE WATER CONNECTIONS (EQUAL TO OR GREATER THAN 3-INCH DIAMETER)   
   | WITHDRAWING AND REPLACING HOUSE SERVICES USING 1-1/2- INCH OR LARGER SCREW TAPS  64.12COEG  CUTTING AND OFFSETTING HOUSE SERVICE WATER CONNECTIONS (EQUAL TO OR GREATER THAN 3-INCH DIAMETER)  64.12ESEG  EXTENDING HOUSE SERVICE WATER CONNECTIONS (EQUAL TO OR GREATER THAN 3-INCH DIAMETER)   | WITHDRAWING AND REPLACING HOUSE SERVICES USING 1-1/2- INCH OR LARGER SCREW TAPS  64.12COEG  CUTTING AND OFFSETTING HOUSE SERVICE WATER CONNECTIONS (EQUAL TO OR GREATER THAN 3-INCH DIAMETER)  64.12ESEG  EXTENDING HOUSE SERVICE WATER CONNECTIONS (EQUAL TO OR GREATER THAN 3-INCH DIAMETER)   | WITHDRAWING AND REPLACING HOUSE SERVICES USING 1-1/2- INCH OR LARGER SCREW TAPS  64.12COEG  CUTTING AND OFFSETTING HOUSE SERVICE WATER CONNECTIONS (EQUAL TO OR GREATER THAN 3-INCH DIAMETER)  64.12ESEG  EXTENDING HOUSE SERVICE WATER CONNECTIONS (EQUAL TO OR GREATER THAN 3-INCH DIAMETER)   | WITHDRAWING AND REPLACING HOUSE SERVICES USING 1-1/2- INCH OR LARGER SCREW TAPS  64.12COEG  CUTTING AND OFFSETTING HOUSE SERVICE WATER CONNECTIONS  (EQUAL TO OR GREATER THAN 3-INCH DIAMETER)  64.12ESEG  EXTENDING HOUSE SERVICE WATER CONNECTIONS (EQUAL TO OR GREATER THAN 3-INCH DIAMETER)  | WITHDRAWING AND REPLACING HOUSE SERVICES USING 1-1/2- INCH OR LARGER SCREW TAPS  64.12COEG  CUTTING AND OFFSETTING HOUSE SERVICE WATER CONNECTIONS (EQUAL TO OR GREATER THAN 3-INCH DIAMETER)  64.12ESEG  EXTENDING HOUSE SERVICE WATER CONNECTIONS (EQUAL TO OR  
  | WITHDRAWING AND REPLACING HOUSE SERVICES USING 1-1/2- INCH OR LARGER SCREW TAPS  64.12COEG  CUTTING AND OFFSETTING HOUSE SERVICE WATER CONNECTIONS  (EQUAL TO OR GREATER THAN 3-INCH DIAMETER)  64.12ESEG  EXTENDING HOUSE SERVICE WATER CONNECTIONS (EQUAL TO OR  | WITHDRAWING AND REPLACING HOUSE SERVICES USING 1-1/2- INCH OR LARGER SCREW TAPS  64.12COEG  CUTTING AND OFFSETTING HOUSE SERVICE WATER CONNECTIONS  (EQUAL TO OR GREATER THAN 3-INCH DIAMETER)  64.12ESEG  EXTENDING LOUISE SERVICE WATER CONNECTIONS  (FOUR TO OR GREATER THAN 3-INCH DIAMETER)  10.00  | WITHDRAWING AND REPLACING HOUSE SERVICES USING 1-1/2- INCH OR LARGER SCREW TAPS  64.12COEG  CUTTING AND OFFSETTING HOUSE SERVICE WATER CONNECTIONS (EQUAL TO OR GREATER THAN 3-INCH DIAMETER)  64.12ESEG   
   | WITHDRAWING AND REPLACING HOUSE SERVICES USING 1-1/2- INCH OR LARGER SCREW TAPS  64.12COEG  CUTTING AND OFFSETTING HOUSE SERVICE WATER CONNECTIONS
(EQUAL TO OR GREATER THAN 3-INCH DIAMETER)  64.12ESEG   | WITHDRAWING AND REPLACING HOUSE SERVICES USING 1-1/2- INCH OR LARGER SCREW TAPS  64.12COEG  CUTTING AND OFFSETTING HOUSE SERVICE WATER CONNECTIONS  (EQUAL TO OR GREATER THAN 3-INCH DIAMETER)   | WITHDRAWING AND REPLACING HOUSE SERVICES USING 1-1/2- INCH OR LARGER SCREW TAPS  64.12COEG  CUTTING AND OFFSETTING HOUSE SERVICE WATER CONNECTIONS  (EQUAL TO OR GREATER THAN 3-INCH DIAMETER)   | WITHDRAWING AND REPLACING HOUSE SERVICES USING 1-1/2- INCH OR LARGER SCREW TAPS  64.12COEG  CUTTING AND OFFSETTING HOUSE SERVICE WATER CONNECTIONS (EQUAL TO OR GREATER THAN 3-INCH DIAMETER)  
  | WITHDRAWING AND REPLACING HOUSE SERVICES USING 1-1/2- INCH OR LARGER SCREW TAPS  64.12COEG  CUTTING AND OFFSETTING HOUSE SERVICE WATER CONNECTIONS (EQUAL TO OR GREATER THAN 3-INCH DIAMETER)  
   | WITHDRAWING AND REPLACING HOUSE SERVICES USING 1-1/2- INCH OR LARGER SCREW TAPS  64.12COEG  CUTTING AND OFFSETTING HOUSE SERVICE WATER CONNECTIONS  (EQUAL TO OR GREATER THAN 3-INCH DIAMETER)   | WITHDRAWING AND REPLACING HOUSE SERVICES USING 1-1/2- INCH OR LARGER SCREW TAPS  64.12COEG  CUTTING AND OFFSETTING HOUSE SERVICE WATER CONNECTIONS (EQUAL TO OR GREATER THAN 3-INCH DIAMETER)  | WITHDRAWING AND REPLACING HOUSE SERVICES USING 1-1/2- INCH OR LARGER SCREW TAPS  64.12COEG  CUTTING AND OFFSETTING HOUSE SERVICE WATER CONNECTIONS  COLUMN TO DO DEPARTED THAN 3 WICH FAMILY TO SERVICE WATER CONNECTIONS   
  | WITHDRAWING AND REPLACING HOUSE SERVICES USING 1-1/2- INCH OR LARGER SCREW TAPS  64.12COEG  CUTTING AND OFFSETTING HOUSE SERVICE WATER CONNECTIONS   | WITHDRAWING AND REPLACING HOUSE SERVICES USING 1-1/2- INCH OR LARGER SCREW TAPS  64.12COEG  CUTTING AND OFFSETTING HOUSE SERVICE WATER CONNECTIONS   | WITHDRAWING AND REPLACING HOUSE SERVICES USING 1-1/2- INCH OR LARGER SCREW TAPS  64.12COEG  25.00  | WITHDRAWING AND REPLACING HOUSE SERVICES USING 1-1/2- INCH OR LARGER SCREW TAPS  64.12COEG  25.00  | WITHDRAWING AND REPLACING HOUSE SERVICES USING 1-1/2- INCH OR LARGER SCREW TAPS  64.12COEG  25.00  
   | WITHDRAWING AND REPLACING HOUSE SERVICES USING 1-1/2- INCH OR LARGER SCREW TAPS 64.12COFG  | WITHDRAWING AND REPLACING HOUSE SERVICES USING 1-1/2- INCH OR LARGER SCREW TAPS 64 1200E0  | WITHDRAWING AND REPLACING HOUSE SERVICES USING 1-1/2- INCH OR LARGER SCREW TAPS  | 63.11VC FURNISHING AND DELIVERING VARIOUS CASTINGS FOR EACH  | 63.11VC TONS CASTINGS FURNISHING AND DELIVERING VARIOUS CASTINGS FURNISHING AND DELIVERING VARIOUS CASTINGS   
  | CTAINING AND DELIVERING VARIOUS CASTINGS  FURNISHING AND DELIVERING VARIOUS CASTINGS  FACTOR  CHARLES OF CAUAKITITY  TONS  FACTOR  FAC |
| WITHDRAWING AND REPLACING HOUSE SERVICES USING 1-1/2- INCH OR LARGER SCREW TAPS  64.12COEG  CUTTING AND OFFSETTING HOUSE SERVICE WATER CONNECTIONS (EQUAL TO OR GREATER THAN 3-INCH DIAMETER)  64.12ESEG  EXTENDING HOUSE SERVICE WATER CONNECTIONS (EQUAL TO OR GREATER THAN 3-INCH DIAMETER)  64.13WC12  64.13WC12  FURNISHING, DELIVERING AND INSTALLING WET CONNECTION SLEEVE ON 12-INCH WATER MAIN PIPE WITH VARIOUS OUTLETS  65.11BR  FURNISHING, DELIVERING AND INSTALLING BANDS, RODS, WASHERS, ETC., COMPLETE, FOR RESTRAINING JOINTS  66.21PS  66.21PS   | WITHDRAWING AND REPLACING HOUSE SERVICES USING 1-1/2- INCH OR LARGER SCREW TAPS  64.12COEG  CUTTING AND OFFSETTING HOUSE SERVICE WATER CONNECTIONS (EQUAL TO OR GREATER THAN 3-INCH DIAMETER)  64.12ESEG  EXTENDING HOUSE SERVICE WATER CONNECTIONS (EQUAL TO OR GREATER THAN 3-INCH DIAMETER)  64.13WC12  64.13WC12  FURNISHING, DELIVERING AND INSTALLING WET CONNECTION SLEEVE ON 12-INCH WATER MAIN PIPE WITH VARIOUS OUTLETS  | WITHDRAWING AND REPLACING HOUSE SERVICES USING 1-1/2- INCH OR LARGER SCREW TAPS  64.12COEG  CUTTING AND OFFSETTING HOUSE SERVICE WATER CONNECTIONS (EQUAL TO OR GREATER THAN 3-INCH DIAMETER)  64.12ESEG  EXTENDING HOUSE SERVICE WATER CONNECTIONS (EQUAL TO OR GREATER THAN 3-INCH DIAMETER)  64.13WC12  64.13WC12  FURNISHING, DELIVERING AND INSTALLING WET CONNECTION  SLEEVE ON 12-INCH WATER MAIN PIPE WITH VARIOUS OUTLETS  3.00   | WITHDRAWING AND REPLACING HOUSE SERVICES USING 1-1/2- INCH OR LARGER SCREW TAPS  64.12COEG  CUTTING AND OFFSETTING HOUSE SERVICE WATER CONNECTIONS (EQUAL TO OR GREATER THAN 3-INCH DIAMETER)  64.12ESEG  EXTENDING HOUSE SERVICE WATER CONNECTIONS (EQUAL TO OR GREATER THAN 3-INCH DIAMETER)   | WITHDRAWING AND REPLACING HOUSE SERVICES USING 1-1/2- INCH OR LARGER SCREW TAPS  64.12COEG  CUTTING AND OFFSETTING HOUSE SERVICE WATER CONNECTIONS (EQUAL TO OR GREATER THAN 3-INCH DIAMETER)  64.12ESEG  EXTENDING HOUSE SERVICE WATER CONNECTIONS (EQUAL TO OR GREATER THAN 3-INCH DIAMETER)   
   | WITHDRAWING AND REPLACING HOUSE SERVICES USING 1-1/2- INCH OR LARGER SCREW TAPS  64.12COEG  CUTTING AND OFFSETTING HOUSE SERVICE WATER CONNECTIONS (EQUAL TO OR GREATER THAN 3-INCH DIAMETER)  64.12ESEG  EXTENDING HOUSE SERVICE WATER CONNECTIONS (EQUAL TO OR GREATER THAN 3-INCH DIAMETER)   | WITHDRAWING AND REPLACING HOUSE SERVICES USING 1-1/2- INCH OR LARGER SCREW TAPS  64.12COEG  CUTTING AND OFFSETTING HOUSE SERVICE WATER CONNECTIONS (EQUAL TO OR GREATER THAN 3-INCH DIAMETER)  64.12ESEG  EXTENDING HOUSE SERVICE WATER CONNECTIONS (EQUAL TO OR GREATER THAN 3-INCH DIAMETER)   | WITHDRAWING AND REPLACING HOUSE SERVICES USING 1-1/2- INCH OR LARGER SCREW TAPS  64.12COEG  CUTTING AND OFFSETTING HOUSE SERVICE WATER CONNECTIONS (EQUAL TO OR GREATER THAN 3-INCH DIAMETER)  64.12ESEG  EXTENDING HOUSE SERVICE WATER CONNECTIONS (EQUAL TO OR GREATER THAN 3-INCH DIAMETER)   | WITHDRAWING AND REPLACING HOUSE SERVICES USING 1-1/2- INCH OR LARGER SCREW TAPS  64.12COEG  CUTTING AND OFFSETTING HOUSE SERVICE WATER CONNECTIONS (EQUAL TO OR GREATER THAN 3-INCH DIAMETER)  64.12ESEG  EXTENDING HOUSE SERVICE WATER CONNECTIONS (EQUAL TO OR GREATER THAN 3-INCH DIAMETER)   | WITHDRAWING AND REPLACING HOUSE SERVICES USING 1-1/2- INCH OR LARGER SCREW TAPS  64.12COEG  CUTTING AND OFFSETTING HOUSE SERVICE WATER CONNECTIONS (EQUAL TO OR GREATER THAN 3-INCH DIAMETER)  64.12ESEG  EXTENDING HOUSE SERVICE WATER CONNECTIONS (EQUAL TO OR EXTENDING HOUSE SERVICE WATER CONNECTIONS (EQUAL TO OR   
  | WITHDRAWING AND REPLACING HOUSE SERVICES USING 1-1/2- INCH OR LARGER SCREW TAPS  64.12COEG  CUTTING AND OFFSETTING HOUSE SERVICE WATER CONNECTIONS (EQUAL TO OR GREATER THAN 3-INCH DIAMETER)  64.12ESEG  EXTENDING HOUSE SERVICE WATER CONNECTIONS (EQUAL TO OR   | WITHDRAWING AND REPLACING HOUSE SERVICES USING 1-1/2- INCH OR LARGER SCREW TAPS  64.12COEG  CUTTING AND OFFSETTING HOUSE SERVICE WATER CONNECTIONS  (EQUAL TO OR GREATER THAN 3-INCH DIAMETER)  64.12ESEG  EXTENDING LOUISE SERVICE WATER CONNECTIONS  (FOUR TO OR GREATER THAN 3-INCH DIAMETER)  10.00  | WITHDRAWING AND REPLACING HOUSE SERVICES USING 1-1/2- INCH OR LARGER SCREW TAPS  64.12COEG  CUTTING AND OFFSETTING HOUSE SERVICE WATER CONNECTIONS (EQUAL TO OR GREATER THAN 3-INCH DIAMETER)  64.12ESEG  10.00  
   | WITHDRAWING AND REPLACING HOUSE SERVICES USING 1-1/2- INCH OR LARGER SCREW TAPS  64.12COEG  CUTTING AND OFFSETTING HOUSE SERVICE WATER CONNECTIONS
(EQUAL TO OR GREATER THAN 3-INCH DIAMETER)  64.12ESEG   | WITHDRAWING AND REPLACING HOUSE SERVICES USING 1-1/2- INCH OR LARGER SCREW TAPS  64.12COEG  CUTTING AND OFFSETTING HOUSE SERVICE WATER CONNECTIONS (EQUAL TO OR GREATER THAN 3-INCH DIAMETER)  | WITHDRAWING AND REPLACING HOUSE SERVICES USING 1-1/2- INCH OR LARGER SCREW TAPS  64.12COEG  CUTTING AND OFFSETTING HOUSE SERVICE WATER CONNECTIONS (EQUAL TO OR GREATER THAN 3-INCH DIAMETER)  | WITHDRAWING AND REPLACING HOUSE SERVICES USING 1-1/2- INCH OR LARGER SCREW TAPS  64.12COEG  CUTTING AND OFFSETTING HOUSE SERVICE WATER CONNECTIONS (EQUAL TO OR GREATER THAN 3-INCH DIAMETER)  
  | WITHDRAWING AND REPLACING HOUSE SERVICES USING 1-1/2- INCH OR LARGER SCREW TAPS  64.12COEG  CUTTING AND OFFSETTING HOUSE SERVICE WATER CONNECTIONS (EQUAL TO OR GREATER THAN 3-INCH DIAMETER)  
   | WITHDRAWING AND REPLACING HOUSE SERVICES USING 1-1/2- INCH OR LARGER SCREW TAPS  64.12COEG  CUTTING AND OFFSETTING HOUSE SERVICE WATER CONNECTIONS (EQUAL TO OR GREATER THAN 3-INCH DIAMETER)  | WITHDRAWING AND REPLACING HOUSE SERVICES USING 1-1/2- INCH OR LARGER SCREW TAPS  64.12COEG  CUTTING AND OFFSETTING HOUSE SERVICE WATER CONNECTIONS (EQUAL TO OR GREATER THAN 3-INCH DIAMETER)  | WITHDRAWING AND REPLACING HOUSE SERVICES USING 1-1/2- INCH OR LARGER SCREW TAPS  64.12COEG  CUTTING AND OFFSETTING HOUSE SERVICE WATER CONNECTIONS  COUNTY OF COMMENT AND SERVICE WATER CONNECTIONS   
  | WITHDRAWING AND REPLACING HOUSE SERVICES USING 1-1/2- INCH OR LARGER SCREW TAPS  64.12COEG  CUTTING AND OFFSETTING HOUSE SERVICE WATER CONNECTIONS   | WITHDRAWING AND REPLACING HOUSE SERVICES USING 1-1/2- INCH OR LARGER SCREW TAPS  64.12COEG  CUTTING AND OFFSETTING HOUSE SERVICE WATER CONNECTIONS   | WITHDRAWING AND REPLACING HOUSE SERVICES USING 1-1/2- INCH OR LARGER SCREW TAPS  64.12COEG  25.00  | WITHDRAWING AND REPLACING HOUSE SERVICES USING 1-1/2- INCH OR LARGER SCREW TAPS  64.12COEG   | WITHDRAWING AND REPLACING HOUSE SERVICES USING 1-1/2- INCH OR LARGER SCREW TAPS  64.12COEG  25.00  
   | WITHDRAWING AND REPLACING HOUSE SERVICES USING 1-1/2- INCH OR LARGER SCREW TAPS 64.12COFG  | WITHDRAWING AND REPLACING HOUSE SERVICES USING 1-1/2- INCH OR LARGER SCREW TAPS  | WITHDRAWING AND REPLACING HOUSE SERVICES USING 1-1/2- INCH OR LARGER SCREW TAPS  | 63.11VC FURNISHING AND DELIVERING VARIOUS CASTINGS   | 63.11VC TONS CASTINGS TONS CASTINGS CAS | CTS TEM NUMBER and DESCRIPTION OF QUARTITY ONLY TONS CTS FURNISHING AND DELIVERING VARIOUS CASTINGS   
  |
| WITHDRAWING AND REPLACING HOUSE SERVICES USING 1-1/2- INCH OR LARGER SCREW TAPS  64.12COEG  CUTTING AND OFFSETTING HOUSE SERVICE WATER CONNECTIONS  (EQUAL TO OR GREATER THAN 3-INCH DIAMETER)  64.12ESEG  EXTENDING HOUSE SERVICE WATER CONNECTIONS (EQUAL TO OR GREATER THAN 3-INCH DIAMETER)  64.13WC12  64.13WC12  FURNISHING, DELIVERING AND INSTALLING WET CONNECTION SLEEVE ON 12-INCH WATER MAIN PIPE WITH VARIOUS OUTLETS  65.11BR  FURNISHING, DELIVERING AND INSTALLING BANDS, RODS, WASHERS, ETC., COMPLETE, FOR RESTRAINING JOINTS  66.21PS  66.21PS  | WITHDRAWING AND REPLACING HOUSE SERVICES USING 1-1/2- INCH OR LARGER SCREW TAPS  64.12COEG  CUTTING AND OFFSETTING HOUSE SERVICE WATER CONNECTIONS  (EQUAL TO OR GREATER THAN 3-INCH DIAMETER)  64.12ESEG  EXTENDING HOUSE SERVICE WATER CONNECTIONS (EQUAL TO OR GREATER THAN 3-INCH DIAMETER)  64.13WC12  64.13WC12  FURNISHING, DELIVERING AND INSTALLING WET CONNECTION SLEEVE ON 12-INCH WATER MAIN PIPE WITH VARIOUS OUTLETS   | WITHDRAWING AND REPLACING HOUSE SERVICES USING 1-1/2- INCH OR LARGER SCREW TAPS  64.12COEG  CUTTING AND OFFSETTING HOUSE SERVICE WATER CONNECTIONS (EQUAL TO OR GREATER THAN 3-INCH DIAMETER)  64.12ESEG  EXTENDING HOUSE SERVICE WATER CONNECTIONS (EQUAL TO OR GREATER THAN 3-INCH DIAMETER)  64.13WC12  64.13WC12  FURNISHING, DELIVERING AND INSTALLING WET CONNECTION  SLEEVE ON 12-INCH WATER MAIN PIPE WITH VARIOUS OUTLETS  SLEEVE ON 12-INCH WATER MAIN PIPE WITH VARIOUS OUTLETS   | WITHDRAWING AND REPLACING HOUSE SERVICES USING 1-1/2- INCH OR LARGER SCREW TAPS  64.12COEG  CUTTING AND OFFSETTING HOUSE SERVICE WATER CONNECTIONS (EQUAL TO OR GREATER THAN 3-INCH DIAMETER)  64.12ESEG  EXTENDING HOUSE SERVICE WATER CONNECTIONS (EQUAL TO OR GREATER THAN 3-INCH DIAMETER)   | WITHDRAWING AND REPLACING HOUSE SERVICES USING 1-1/2- INCH OR LARGER SCREW TAPS  64.12COEG  CUTTING AND OFFSETTING HOUSE SERVICE WATER CONNECTIONS  (EQUAL TO OR GREATER THAN 3-INCH DIAMETER)  64.12ESEG  EXTENDING HOUSE SERVICE WATER CONNECTIONS (EQUAL TO OR GREATER THAN 3-INCH DIAMETER)  
   | WITHDRAWING AND REPLACING HOUSE SERVICES USING 1-1/2- INCH OR LARGER SCREW TAPS  64.12COEG  CUTTING AND OFFSETTING HOUSE SERVICE WATER CONNECTIONS (EQUAL TO OR GREATER THAN 3-INCH DIAMETER)  64.12ESEG  EXTENDING HOUSE SERVICE WATER CONNECTIONS (EQUAL TO OR GREATER THAN 3-INCH DIAMETER)   | WITHDRAWING AND REPLACING HOUSE SERVICES USING 1-1/2- INCH OR LARGER SCREW TAPS  64.12COEG  CUTTING AND OFFSETTING HOUSE SERVICE WATER CONNECTIONS (EQUAL TO OR GREATER THAN 3-INCH DIAMETER)  64.12ESEG  EXTENDING HOUSE SERVICE WATER CONNECTIONS (EQUAL TO OR GREATER THAN 3-INCH DIAMETER)   | WITHDRAWING AND REPLACING HOUSE SERVICES USING 1-1/2- INCH OR LARGER SCREW TAPS  64.12COEG  CUTTING AND OFFSETTING HOUSE SERVICE WATER CONNECTIONS  (EQUAL TO OR GREATER THAN 3-INCH DIAMETER)  64.12ESEG  EXTENDING HOUSE SERVICE WATER CONNECTIONS (EQUAL TO OR GREATER THAN 3-INCH DIAMETER)  | WITHDRAWING AND REPLACING HOUSE SERVICES USING 1-1/2- INCH OR LARGER SCREW TAPS  64.12COEG  CUTTING AND OFFSETTING HOUSE SERVICE WATER CONNECTIONS (EQUAL TO OR GREATER THAN 3-INCH DIAMETER)  64.12ESEG  EXTENDING HOUSE SERVICE WATER CONNECTIONS (EQUAL TO OR GREATER THAN 3-INCH DIAMETER)   | WITHDRAWING AND REPLACING HOUSE SERVICES USING 1-1/2- INCH OR LARGER SCREW TAPS  64.12COEG  CUTTING AND OFFSETTING HOUSE SERVICE WATER CONNECTIONS (EQUAL TO OR GREATER THAN 3-INCH DIAMETER)  64.12ESEG  EXTENDING HOUSE SERVICE WATER CONNECTIONS (EQUAL TO OR  
  | WITHDRAWING AND REPLACING HOUSE SERVICES USING 1-1/2- INCH OR LARGER SCREW TAPS  64.12COEG  CUTTING AND OFFSETTING HOUSE SERVICE WATER CONNECTIONS  (EQUAL TO OR GREATER THAN 3-INCH DIAMETER)  64.12ESEG  EXTENDING HOUSE SERVICE WATER CONNECTIONS (EQUAL TO OR  | WITHDRAWING AND REPLACING HOUSE SERVICES USING 1-1/2- INCH OR LARGER SCREW TAPS  64.12COEG  CUTTING AND OFFSETTING HOUSE SERVICE WATER CONNECTIONS (EQUAL TO OR GREATER THAN 3-INCH DIAMETER)  64.12ESEG  EXTENDING LOUISE SERVICE WATER CONNECTIONS (EQUAL TO OR GREATER THAN 3-INCH DIAMETER)  10.00   | WITHDRAWING AND REPLACING HOUSE SERVICES USING 1-1/2- INCH OR LARGER SCREW TAPS  64.12COEG  CUTTING AND OFFSETTING HOUSE SERVICE WATER CONNECTIONS (EQUAL TO OR GREATER THAN 3-INCH DIAMETER)  64.12ESEG   
   | WITHDRAWING AND REPLACING HOUSE SERVICES USING 1-1/2- INCH OR LARGER SCREW TAPS  64.12COEG  CUTTING AND OFFSETTING HOUSE SERVICE WATER CONNECTIONS
(EQUAL TO OR GREATER THAN 3-INCH DIAMETER)  64.12ESEG   | WITHDRAWING AND REPLACING HOUSE SERVICES USING 1-1/2- INCH OR LARGER SCREW TAPS  64.12COEG  CUTTING AND OFFSETTING HOUSE SERVICE WATER CONNECTIONS (EQUAL TO OR GREATER THAN 3-INCH DIAMETER)  | WITHDRAWING AND REPLACING HOUSE SERVICES USING 1-1/2- INCH OR LARGER SCREW TAPS  64.12COEG  CUTTING AND OFFSETTING HOUSE SERVICE WATER CONNECTIONS (EQUAL TO OR GREATER THAN 3-INCH DIAMETER)  | WITHDRAWING AND REPLACING HOUSE SERVICES USING 1-1/2- INCH OR LARGER SCREW TAPS  64.12COEG  CUTTING AND OFFSETTING HOUSE SERVICE WATER CONNECTIONS (EQUAL TO OR GREATER THAN 3-INCH DIAMETER)  
  | WITHDRAWING AND REPLACING HOUSE SERVICES USING 1-1/2- INCH OR LARGER SCREW TAPS  64.12COEG  CUTTING AND OFFSETTING HOUSE SERVICE WATER CONNECTIONS (EQUAL TO OR GREATER THAN 3-INCH DIAMETER)  
   | WITHDRAWING AND REPLACING HOUSE SERVICES USING 1-1/2- INCH OR LARGER SCREW TAPS  64.12COEG  CUTTING AND OFFSETTING HOUSE SERVICE WATER CONNECTIONS (EQUAL TO OR GREATER THAN 3-INCH DIAMETER)  | WITHDRAWING AND REPLACING HOUSE SERVICES USING 1-1/2- INCH OR LARGER SCREW TAPS  64.12COEG  CUTTING AND OFFSETTING HOUSE SERVICE WATER CONNECTIONS (EQUAL TO OR GREATER THAN 3-INCH DIAMETER)  | WITHDRAWING AND REPLACING HOUSE SERVICES USING 1-1/2- INCH OR LARGER SCREW TAPS  64.12COEG  CUTTING AND OFFSETTING HOUSE SERVICE WATER CONNECTIONS  
  | WITHDRAWING AND REPLACING HOUSE SERVICES USING 1-1/2- INCH OR LARGER SCREW TAPS  64.12COEG  CUTTING AND OFFSETTING HOUSE SERVICE WATER CONNECTIONS   | WITHDRAWING AND REPLACING HOUSE SERVICES USING 1-1/2- INCH OR LARGER SCREW TAPS  64.12COEG  CUTTING AND OFFSETTING HOUSE SERVICE WATER CONNECTIONS   | WITHDRAWING AND REPLACING HOUSE SERVICES USING 1-1/2- INCH OR LARGER SCREW TAPS  64.12COEG   | WITHDRAWING AND REPLACING HOUSE SERVICES USING 1-1/2- INCH OR LARGER SCREW TAPS  64.12COEG   | WITHDRAWING AND REPLACING HOUSE SERVICES USING 1-1/2- INCH OR LARGER SCREW TAPS  64.12COEG  25.00  
   | WITHDRAWING AND REPLACING HOUSE SERVICES USING 1-1/2- INCH OR LARGER SCREW TAPS 64.12COFG  | WITHDRAWING AND REPLACING HOUSE SERVICES USING 1-1/2- INCH OR LARGER SCREW TAPS  | WITHDRAWING AND REPLACING HOUSE SERVICES USING 1-1/2- INCH OR LARGER SCREW TAPS  | 63.11VC FURNISHING AND DELIVERING VARIOUS CASTINGS   | 63.11VC 15.00 TONS CASTINGS FURNISHING AND DELIVERING VARIOUS CASTINGS  
  | CHARLOWING CASTINGS  TIEM NUMBER 644 DESCRIPTION  GRANTITY  OF QUANTITY  TONS  FURNISHING AND DELIVERING VARIOUS CASTINGS  |
| WITHDRAWING AND REPLACING HOUSE SERVICES USING 1-1/2- INCH OR LARGER SCREW TAPS  64.12COEG  CUTTING AND OFFSETTING HOUSE SERVICE WATER CONNECTIONS (EQUAL TO OR GREATER THAN 3-INCH DIAMETER)  64.12ESEG  EXTENDING HOUSE SERVICE WATER CONNECTIONS (EQUAL TO OR GREATER THAN 3-INCH DIAMETER)  64.13WC12  FURNISHING, DELIVERING AND INSTALLING WET CONNECTION SLEEVE ON 12-INCH WATER MAIN PIPE WITH VARIOUS OUTLETS  65.11BR  FURNISHING, DELIVERING AND INSTALLING BANDS, RODS, WASHERS, ETC., COMPLETE, FOR RESTRAINING JOINTS  66.21PS  66.21PS  | WITHDRAWING AND REPLACING HOUSE SERVICES USING 1-1/2- INCH OR LARGER SCREW TAPS  64.12COEG  CUTTING AND OFFSETTING HOUSE SERVICE WATER CONNECTIONS (EQUAL TO OR GREATER THAN 3-INCH DIAMETER)  64.12ESEG  EXTENDING HOUSE SERVICE WATER CONNECTIONS (EQUAL TO OR GREATER THAN 3-INCH DIAMETER)  64.13WC12  64.13WC12  64.13WC12  SLEEVE ON 12-INCH WATER MAIN PIPE WITH VARIOUS OUTLETS  | WITHDRAWING AND REPLACING HOUSE SERVICES USING 1-1/2- INCH OR LARGER SCREW TAPS  64.12COEG  CUTTING AND OFFSETTING HOUSE SERVICE WATER CONNECTIONS (EQUAL TO OR GREATER THAN 3-INCH DIAMETER)  64.12ESEG  EXTENDING HOUSE SERVICE WATER CONNECTIONS (EQUAL TO OR GREATER THAN 3-INCH DIAMETER)  64.13WC12  FURNISHING, DELIVERING AND INSTALLING WET CONNECTION  SLEEVE ON 12-INCH WATER MAIN PIPE WITH VARIOUS OUTLETS  3.00  | WITHDRAWING AND REPLACING HOUSE SERVICES USING 1-1/2- INCH OR LARGER SCREW TAPS  64.12COEG  CUTTING AND OFFSETTING HOUSE SERVICE WATER CONNECTIONS (EQUAL TO OR GREATER THAN 3-INCH DIAMETER)  64.12ESEG  EXTENDING HOUSE SERVICE WATER CONNECTIONS (EQUAL TO OR GREATER THAN 3-INCH DIAMETER)   | WITHDRAWING AND REPLACING HOUSE SERVICES USING 1-1/2- INCH OR LARGER SCREW TAPS  64.12COEG  CUTTING AND OFFSETTING HOUSE SERVICE WATER CONNECTIONS (EQUAL TO OR GREATER THAN 3-INCH DIAMETER)  64.12ESEG  EXTENDING HOUSE SERVICE WATER CONNECTIONS (EQUAL TO OR GREATER THAN 3-INCH DIAMETER)   
   | WITHDRAWING AND REPLACING HOUSE SERVICES USING 1-1/2- INCH OR LARGER SCREW TAPS  64.12COEG  CUTTING AND OFFSETTING HOUSE SERVICE WATER CONNECTIONS (EQUAL TO OR GREATER THAN 3-INCH DIAMETER)  64.12ESEG  EXTENDING HOUSE SERVICE WATER CONNECTIONS (EQUAL TO OR GREATER THAN 3-INCH DIAMETER)   | WITHDRAWING AND REPLACING HOUSE SERVICES USING 1-1/2- INCH OR LARGER SCREW TAPS  64.12COEG  CUTTING AND OFFSETTING HOUSE SERVICE WATER CONNECTIONS (EQUAL TO OR GREATER THAN 3-INCH DIAMETER)  64.12ESEG  EXTENDING HOUSE SERVICE WATER CONNECTIONS (EQUAL TO OR GREATER THAN 3-INCH DIAMETER)   | WITHDRAWING AND REPLACING HOUSE SERVICES USING 1-1/2- INCH OR LARGER SCREW TAPS  64.12COEG  CUTTING AND OFFSETTING HOUSE SERVICE WATER CONNECTIONS (EQUAL TO OR GREATER THAN 3-INCH DIAMETER)  64.12ESEG  EXTENDING HOUSE SERVICE WATER CONNECTIONS (EQUAL TO OR GREATER THAN 3-INCH DIAMETER)   | WITHDRAWING AND REPLACING HOUSE SERVICES USING 1-1/2- INCH OR LARGER SCREW TAPS  64.12COEG  CUTTING AND OFFSETTING HOUSE SERVICE WATER CONNECTIONS (EQUAL TO OR GREATER THAN 3-INCH DIAMETER)  64.12ESEG  EXTENDING HOUSE SERVICE WATER CONNECTIONS (EQUAL TO OR GREATER THAN 3-INCH DIAMETER)   | WITHDRAWING AND REPLACING HOUSE SERVICES USING 1-1/2- INCH OR LARGER SCREW TAPS  64.12COEG  CUTTING AND OFFSETTING HOUSE SERVICE WATER CONNECTIONS (EQUAL TO OR GREATER THAN 3-INCH DIAMETER)  64.12ESEG  EXTENDING HOUSE SERVICE WATER CONNECTIONS (EQUAL TO OR EXTENDING HOUSE SERVICE WATER CONNECTIONS (EQUAL TO OR   
  | WITHDRAWING AND REPLACING HOUSE SERVICES USING 1-1/2- INCH OR LARGER SCREW TAPS  64.12COEG  CUTTING AND OFFSETTING HOUSE SERVICE WATER CONNECTIONS  (EQUAL TO OR GREATER THAN 3-INCH DIAMETER)  64.12ESEG  EXTENDING HOUSE SERVICE WATER CONNECTIONS (EQUAL TO OR  | WITHDRAWING AND REPLACING HOUSE SERVICES USING 1-1/2- INCH OR LARGER SCREW TAPS  64.12COEG  CUTTING AND OFFSETTING HOUSE SERVICE WATER CONNECTIONS (EQUAL TO OR GREATER THAN 3-INCH DIAMETER)  64.12ESEG  EXTENDING LOUISE SERVICE WATER CONNECTIONS (EQUAL TO OR GREATER THAN 3-INCH DIAMETER)  10.00   | WITHDRAWING AND REPLACING HOUSE SERVICES USING 1-1/2- INCH OR LARGER SCREW TAPS  64.12COEG  CUTTING AND OFFSETTING HOUSE SERVICE WATER CONNECTIONS (EQUAL TO OR GREATER THAN 3-INCH DIAMETER)  64.12ESEG  10.00  
   | WITHDRAWING AND REPLACING HOUSE SERVICES USING 1-1/2- INCH OR LARGER SCREW TAPS  64.12COEG  CUTTING AND OFFSETTING HOUSE SERVICE WATER CONNECTIONS
(EQUAL TO OR GREATER THAN 3-INCH DIAMETER)  64.12ESEG   | WITHDRAWING AND REPLACING HOUSE SERVICES USING 1-1/2- INCH OR LARGER SCREW TAPS  64.12COEG  CUTTING AND OFFSETTING HOUSE SERVICE WATER CONNECTIONS (EQUAL TO OR GREATER THAN 3-INCH DIAMETER)  | WITHDRAWING AND REPLACING HOUSE SERVICES USING 1-1/2- INCH OR LARGER SCREW TAPS  64.12COEG  CUTTING AND OFFSETTING HOUSE SERVICE WATER CONNECTIONS (EQUAL TO OR GREATER THAN 3-INCH DIAMETER)  | WITHDRAWING AND REPLACING HOUSE SERVICES USING 1-1/2- INCH OR LARGER SCREW TAPS  64.12COEG  CUTTING AND OFFSETTING HOUSE SERVICE WATER CONNECTIONS (EQUAL TO OR GREATER THAN 3-INCH DIAMETER)  
  | WITHDRAWING AND REPLACING HOUSE SERVICES USING 1-1/2- INCH OR LARGER SCREW TAPS  64.12COEG  CUTTING AND OFFSETTING HOUSE SERVICE WATER CONNECTIONS  (EQUAL TO OR GREATER THAN 3-INCH DIAMETER)   
   | WITHDRAWING AND REPLACING HOUSE SERVICES USING 1-1/2- INCH OR LARGER SCREW TAPS  64.12COEG  CUTTING AND OFFSETTING HOUSE SERVICE WATER CONNECTIONS (EQUAL TO OR GREATER THAN 3-INCH DIAMETER)  | WITHDRAWING AND REPLACING HOUSE SERVICES USING 1-1/2- INCH OR LARGER SCREW TAPS  64.12COEG  CUTTING AND OFFSETTING HOUSE SERVICE WATER CONNECTIONS (EQUAL TO OR GREATER THAN 3-INCH DIAMETER)  | WITHDRAWING AND REPLACING HOUSE SERVICES USING 1-1/2- INCH OR LARGER SCREW TAPS  64.12COEG  CUTTING AND OFFSETTING HOUSE SERVICE WATER CONNECTIONS  
  | WITHDRAWING AND REPLACING HOUSE SERVICES USING 1-1/2- INCH OR LARGER SCREW TAPS  64.12COEG  CUTTING AND OFFSETTING HOUSE SERVICE WATER CONNECTIONS   | WITHDRAWING AND REPLACING HOUSE SERVICES USING 1-1/2- INCH OR LARGER SCREW TAPS  64.12COEG  CUTTING AND OFFSETTING HOUSE SERVICE WATER CONNECTIONS   | WITHDRAWING AND REPLACING HOUSE SERVICES USING 1-1/2- INCH OR LARGER SCREW TAPS  64.12COEG   | WITHDRAWING AND REPLACING HOUSE SERVICES USING 1-1/2- INCH OR LARGER SCREW TAPS  64.12COEG   | WITHDRAWING AND REPLACING HOUSE SERVICES USING 1-1/2- INCH OR LARGER SCREW TAPS  64.12COEG  25.00  
   | WITHDRAWING AND REPLACING HOUSE SERVICES USING 1-1/2- INCH OR LARGER SCREW TAPS 64.12COFG  | WITHDRAWING AND REPLACING HOUSE SERVICES USING 1-1/2- INCH OR LARGER SCREW TAPS  | WITHDRAWING AND REPLACING HOUSE SERVICES USING 1-1/2- INCH OR LARGER SCREW TAPS  | 63.11VC FURNISHING AND DELIVERING VARIOUS CASTINGS   | 63.11VC 15.00 TONS CASTINGS FURNISHING AND DELIVERING VARIOUS CASTINGS  
  | TIEM NUMBER AND DESCRIPTION OF QUANTITY UNIT FOULTARS CTS TO TONS FURNISHING AND DELIVERING VARIOUS CASTINGS   |
| WITHDRAWING AND REPLACING HOUSE SERVICES USING 1-1/2- INCH OR LARGER SCREW TAPS  64.12COEG  CUTTING AND OFFSETTING HOUSE SERVICE WATER CONNECTIONS (EQUAL TO OR GREATER THAN 3-INCH DIAMETER)  64.12ESEG  EXTENDING HOUSE SERVICE WATER CONNECTIONS (EQUAL TO OR GREATER THAN 3-INCH DIAMETER)  64.13WC12  64.13WC12  FURNISHING, DELIVERING AND INSTALLING WET CONNECTION SLEEVE ON 12-INCH WATER MAIN PIPE WITH VARIOUS OUTLETS  65.11BR  FURNISHING, DELIVERING AND INSTALLING BANDS, RODS, WASHERS, ETC., COMPLETE, FOR RESTRAINING JOINTS  66.21PS  825.00  | WITHDRAWING AND REPLACING HOUSE SERVICES USING 1-1/2- INCH OR LARGER SCREW TAPS  64.12COEG  CUTTING AND OFFSETTING HOUSE SERVICE WATER CONNECTIONS (EQUAL TO OR GREATER THAN 3-INCH DIAMETER)  64.12ESEG  EXTENDING HOUSE SERVICE WATER CONNECTIONS (EQUAL TO OR GREATER THAN 3-INCH DIAMETER)  64.13WC12  64.13WC12  64.13WC12  SLEEVE ON 12-INCH WATER MAIN PIPE WITH VARIOUS OUTLETS  | WITHDRAWING AND REPLACING HOUSE SERVICES USING 1-1/2- INCH OR LARGER SCREW TAPS  64.12COEG  CUTTING AND OFFSETTING HOUSE SERVICE WATER CONNECTIONS (EQUAL TO OR GREATER THAN 3-INCH DIAMETER)  64.12ESEG  EXTENDING HOUSE SERVICE WATER CONNECTIONS (EQUAL TO OR GREATER THAN 3-INCH DIAMETER)  64.13WC12  FURNISHING, DELIVERING AND INSTALLING WET CONNECTION  SLEEVE ON 12-INCH WATER MAIN PIPE WITH VARIOUS OUTLETS  SLEEVE ON 12-INCH WATER MAIN PIPE WITH VARIOUS OUTLETS  | WITHDRAWING AND REPLACING HOUSE SERVICES USING 1-1/2- INCH OR LARGER SCREW TAPS  64.12COEG  CUTTING AND OFFSETTING HOUSE SERVICE WATER CONNECTIONS  (EQUAL TO OR GREATER THAN 3-INCH DIAMETER)  64.12ESEG  EXTENDING HOUSE SERVICE WATER CONNECTIONS (EQUAL TO OR GREATER THAN 3-INCH DIAMETER)  | WITHDRAWING AND REPLACING HOUSE SERVICES USING 1-1/2- INCH OR LARGER SCREW TAPS  64.12COEG  CUTTING AND OFFSETTING HOUSE SERVICE WATER CONNECTIONS (EQUAL TO OR GREATER THAN 3-INCH DIAMETER)  64.12ESEG  EXTENDING HOUSE SERVICE WATER CONNECTIONS (EQUAL TO OR GREATER THAN 3-INCH DIAMETER)   
   | WITHDRAWING AND REPLACING HOUSE SERVICES USING 1-1/2- INCH OR LARGER SCREW TAPS  64.12COEG  CUTTING AND OFFSETTING HOUSE SERVICE WATER CONNECTIONS (EQUAL TO OR GREATER THAN 3-INCH DIAMETER)  64.12ESEG  EXTENDING HOUSE SERVICE WATER CONNECTIONS (EQUAL TO OR GREATER THAN 3-INCH DIAMETER)   | WITHDRAWING AND REPLACING HOUSE SERVICES USING 1-1/2- INCH OR LARGER SCREW TAPS  64.12COEG  CUTTING AND OFFSETTING HOUSE SERVICE WATER CONNECTIONS  (EQUAL TO OR GREATER THAN 3-INCH DIAMETER)  64.12ESEG  EXTENDING HOUSE SERVICE WATER CONNECTIONS (EQUAL TO OR GREATER THAN 3-INCH DIAMETER)  | WITHDRAWING AND REPLACING HOUSE SERVICES USING 1-1/2- INCH OR LARGER SCREW TAPS  64.12COEG  CUTTING AND OFFSETTING HOUSE SERVICE WATER CONNECTIONS (EQUAL TO OR GREATER THAN 3-INCH DIAMETER)  64.12ESEG  EXTENDING HOUSE SERVICE WATER CONNECTIONS (EQUAL TO OR GREATER THAN 3-INCH DIAMETER)   | WITHDRAWING AND REPLACING HOUSE SERVICES USING 1-1/2- INCH OR LARGER SCREW TAPS  64.12COEG  CUTTING AND OFFSETTING HOUSE SERVICE WATER CONNECTIONS (EQUAL TO OR GREATER THAN 3-INCH DIAMETER)  64.12ESEG  EXTENDING HOUSE SERVICE WATER CONNECTIONS (EQUAL TO OR GREATER THAN 3-INCH DIAMETER)   | WITHDRAWING AND REPLACING HOUSE SERVICES USING 1-1/2- INCH OR LARGER SCREW TAPS  64.12COEG  CUTTING AND OFFSETTING HOUSE SERVICE WATER CONNECTIONS (EQUAL TO OR GREATER THAN 3-INCH DIAMETER)  64.12ESEG  EXTENDING HOUSE SERVICE WATER CONNECTIONS (EQUAL TO OR EXTENDING HOUSE SERVICE WATER CONNECTIONS (EQUAL TO OR   
  | WITHDRAWING AND REPLACING HOUSE SERVICES USING 1-1/2- INCH OR LARGER SCREW TAPS  64.12COEG  CUTTING AND OFFSETTING HOUSE SERVICE WATER CONNECTIONS (EQUAL TO OR GREATER THAN 3-INCH DIAMETER)  64.12ESEG  EXTENDING HOUSE SERVICE WATER CONNECTIONS (EQUAL TO OR   | WITHDRAWING AND REPLACING HOUSE SERVICES USING 1-1/2- INCH OR LARGER SCREW TAPS  64.12COEG  CUTTING AND OFFSETTING HOUSE SERVICE WATER CONNECTIONS  (EQUAL TO OR GREATER THAN 3-INCH DIAMETER)  64.12ESEG  EXTENDING LOUISE SERVICE WATER CONNECTIONS  (FOUR TO OR GREATER THAN 3-INCH DIAMETER)  (FOUR TO OR GREATER THAN 3-INCH DIAMETER)  | WITHDRAWING AND REPLACING HOUSE SERVICES USING 1-1/2- INCH OR LARGER SCREW TAPS  64.12COEG  CUTTING AND OFFSETTING HOUSE SERVICE WATER CONNECTIONS  (EQUAL TO OR GREATER THAN 3-INCH DIAMETER)  64.12ESEG  
   | WITHDRAWING AND REPLACING HOUSE SERVICES USING 1-1/2- INCH OR LARGER SCREW TAPS  64.12COEG  CUTTING AND OFFSETTING HOUSE SERVICE WATER CONNECTIONS
 (EQUAL TO OR GREATER THAN 3-INCH DIAMETER)  64.12ESEG  | WITHDRAWING AND REPLACING HOUSE SERVICES USING 1-1/2- INCH OR LARGER SCREW TAPS  64.12COEG  CUTTING AND OFFSETTING HOUSE SERVICE WATER CONNECTIONS  (EQUAL TO OR GREATER THAN 3-INCH DIAMETER)   | WITHDRAWING AND REPLACING HOUSE SERVICES USING 1-1/2- INCH OR LARGER SCREW TAPS  64.12COEG  CUTTING AND OFFSETTING HOUSE SERVICE WATER CONNECTIONS (EQUAL TO OR GREATER THAN 3-INCH DIAMETER)  | WITHDRAWING AND REPLACING HOUSE SERVICES USING 1-1/2- INCH OR LARGER SCREW TAPS  64.12COEG  CUTTING AND OFFSETTING HOUSE SERVICE WATER CONNECTIONS (EQUAL TO OR GREATER THAN 3-INCH DIAMETER)  
  | WITHDRAWING AND REPLACING HOUSE SERVICES USING 1-1/2- INCH OR LARGER SCREW TAPS  64.12COEG  CUTTING AND OFFSETTING HOUSE SERVICE WATER CONNECTIONS (EQUAL TO OR GREATER THAN 3-INCH DIAMETER)  
   | WITHDRAWING AND REPLACING HOUSE SERVICES USING 1-1/2- INCH OR LARGER SCREW TAPS  64.12COEG  CUTTING AND OFFSETTING HOUSE SERVICE WATER CONNECTIONS  (EQUAL TO OR GREATER THAN 3-INCH DIAMETER)   | WITHDRAWING AND REPLACING HOUSE SERVICES USING 1-1/2- INCH OR LARGER SCREW TAPS  64.12COEG  CUTTING AND OFFSETTING HOUSE SERVICE WATER CONNECTIONS (EQUAL TO OR GREATER THAN 3-INCH DIAMETER)  | WITHDRAWING AND REPLACING HOUSE SERVICES USING 1-1/2- INCH OR LARGER SCREW TAPS  64.12COEG  CUTTING AND OFFSETTING HOUSE SERVICE WATER CONNECTIONS  COLITING AND OFFSETTING HOUSE SERVICE WATER CONNECTIONS   
  | WITHDRAWING AND REPLACING HOUSE SERVICES USING 1-1/2- INCH OR LARGER SCREW TAPS  64.12COEG  CUTTING AND OFFSETTING HOUSE SERVICE WATER CONNECTIONS   | WITHDRAWING AND REPLACING HOUSE SERVICES USING 1-1/2- INCH OR LARGER SCREW TAPS  64.12COEG  CUTTING AND OFFSETTING HOUSE SERVICE WATER CONNECTIONS   | WITHDRAWING AND REPLACING HOUSE SERVICES USING 1-1/2- INCH OR LARGER SCREW TAPS  64.12COEG   | WITHDRAWING AND REPLACING HOUSE SERVICES USING 1-1/2- INCH OR LARGER SCREW TAPS  64.12COEG  25.00  | WITHDRAWING AND REPLACING HOUSE SERVICES USING 1-1/2- INCH OR LARGER SCREW TAPS 64.12COEG 25.00  
   | WITHDRAWING AND REPLACING HOUSE SERVICES USING 1-1/2- INCH OR LARGER SCREW TAPS 64.12COFG  | WITHDRAWING AND REPLACING HOUSE SERVICES USING 1-1/2- INCH OR LARGER SCREW TAPS  | WITHDRAWING AND REPLACING HOUSE SERVICES USING 1-1/2- INCH OR LARGER SCREW TAPS  | 63.11VC 15.00 TONS FURNISHING AND DELIVERING VARIOUS CASTINGS  | 63.11VC 15.00 TONS CASTINGS FURNISHING AND DELIVERING VARIOUS CASTINGS  
  | CTITEM NUMBER AND DESCRIPTION OF QUANTITY OF TONS  FURNISHING AND DELIVERING VARIOUS CASTINGS  COF QUANTITY  OF QUANTITY  TONS  TONS |
| WITHDRAWING AND REPLACING HOUSE SERVICES USING 1-1/2- INCH OR LARGER SCREW TAPS  64.12COEG  CUTTING AND OFFSETTING HOUSE SERVICE WATER CONNECTIONS  (EQUAL TO OR GREATER THAN 3-INCH DIAMETER)  64.12ESEG  EXTENDING HOUSE SERVICE WATER CONNECTIONS (EQUAL TO OR GREATER THAN 3-INCH DIAMETER)  64.13WC12  FURNISHING, DELIVERING AND INSTALLING WET CONNECTION SLEEVE ON 12-INCH WATER MAIN PIPE WITH VARIOUS OUTLETS  65.11BR  FURNISHING, DELIVERING AND INSTALLING BANDS, RODS, WASHERS, ETC., COMPLETE, FOR RESTRAINING JOINTS  65.21PS  65.21PS   | 64.12ESEG EXTENDING HOUSE SERVICES USING 1-1/2- INCH OR LARGER SCREW TAPS CUTTING AND OFFSETTING HOUSE SERVICE WATER CONNECTIONS (EQUAL TO OR GREATER THAN 3-INCH DIAMETER)  64.12ESEG EXTENDING HOUSE SERVICE WATER CONNECTIONS (EQUAL TO OR GREATER THAN 3-INCH DIAMETER)  64.13WC12 64.13WC12 64.13WC12 FURNISHING, DELIVERING AND INSTALLING WET CONNECTION SLEEVE ON 12-INCH WATER MAIN PIPE WITH VARIOUS OUTLETS   | WITHDRAWING AND REPLACING HOUSE SERVICES USING 1-1/2- INCH OR LARGER SCREW TAPS  64.12COEG  CUTTING AND OFFSETTING HOUSE SERVICE WATER CONNECTIONS (EQUAL TO OR GREATER THAN 3-INCH DIAMETER)  64.12ESEG  EXTENDING HOUSE SERVICE WATER CONNECTIONS (EQUAL TO OR GREATER THAN 3-INCH DIAMETER)  64.13WC12  FURNISHING, DELIVERING AND INSTALLING WET CONNECTION  SLEEVE ON 12-INCH WÄTER MAIN PIPE WITH VARIOUS OUTLETS  SLEEVE ON 12-INCH WÄTER MAIN PIPE WITH VARIOUS OUTLETS  | WITHDRAWING AND REPLACING HOUSE SERVICES USING 1-1/2- INCH OR LARGER SCREW TAPS  64.12COEG  CUTTING AND OFFSETTING HOUSE SERVICE WATER CONNECTIONS  (EQUAL TO OR GREATER THAN 3-INCH DIAMETER)  64.12ESEG  EXTENDING HOUSE SERVICE WATER CONNECTIONS (EQUAL TO OR GREATER THAN 3-INCH DIAMETER)  | WITHDRAWING AND REPLACING HOUSE SERVICES USING 1-1/2- INCH OR LARGER SCREW TAPS  64.12COEG  CUTTING AND OFFSETTING HOUSE SERVICE WATER CONNECTIONS  (EQUAL TO OR GREATER THAN 3-INCH DIAMETER)  64.12ESEG  EXTENDING HOUSE SERVICE WATER CONNECTIONS (EQUAL TO OR GREATER THAN 3-INCH DIAMETER)  
   | WITHDRAWING AND REPLACING HOUSE SERVICES USING 1-1/2- INCH OR LARGER SCREW TAPS  64.12COEG  CUTTING AND OFFSETTING HOUSE SERVICE WATER CONNECTIONS (EQUAL TO OR GREATER THAN 3-INCH DIAMETER)  64.12ESEG  EXTENDING HOUSE SERVICE WATER CONNECTIONS (EQUAL TO OR GREATER THAN 3-INCH DIAMETER)   | WITHDRAWING AND REPLACING HOUSE SERVICES USING 1-1/2- INCH OR LARGER SCREW TAPS  64.12COEG  CUTTING AND OFFSETTING HOUSE SERVICE WATER CONNECTIONS (EQUAL TO OR GREATER THAN 3-INCH DIAMETER)  64.12ESEG  EXTENDING HOUSE SERVICE WATER CONNECTIONS (EQUAL TO OR GREATER THAN 3-INCH DIAMETER)   | WITHDRAWING AND REPLACING HOUSE SERVICES USING 1-1/2- INCH OR LARGER SCREW TAPS  64.12COEG  CUTTING AND OFFSETTING HOUSE SERVICE WATER CONNECTIONS  (EQUAL TO OR GREATER THAN 3-INCH DIAMETER)  64.12ESEG  EXTENDING HOUSE SERVICE WATER CONNECTIONS (EQUAL TO OR GREATER THAN 3-INCH DIAMETER)  | WITHDRAWING AND REPLACING HOUSE SERVICES USING 1-1/2- INCH OR LARGER SCREW TAPS  64.12COEG  CUTTING AND OFFSETTING HOUSE SERVICE WATER CONNECTIONS  (EQUAL TO OR GREATER THAN 3-INCH DIAMETER)  64.12ESEG  EXTENDING HOUSE SERVICE WATER CONNECTIONS (EQUAL TO OR GREATER THAN 3-INCH DIAMETER)  | WITHDRAWING AND REPLACING HOUSE SERVICES USING 1-1/2- INCH OR LARGER SCREW TAPS  64.12COEG  CUTTING AND OFFSETTING HOUSE SERVICE WATER CONNECTIONS (EQUAL TO OR GREATER THAN 3-INCH DIAMETER)  64.12ESEG  EXTENDING HOUSE SERVICE WATER CONNECTIONS (EQUAL TO OR EXTENDING HOUSE SERVICE WATER CONNECTIONS (EQUAL TO OR   
  | WITHDRAWING AND REPLACING HOUSE SERVICES USING 1-1/2- INCH OR LARGER SCREW TAPS  64.12COEG  CUTTING AND OFFSETTING HOUSE SERVICE WATER CONNECTIONS  (EQUAL TO OR GREATER THAN 3-INCH DIAMETER)  64.12ESEG  EXTENDING HOUSE SERVICE WATER CONNECTIONS (EQUAL TO OR  | WITHDRAWING AND REPLACING HOUSE SERVICES USING 1-1/2- INCH OR LARGER SCREW TAPS  64.12COEG  CUTTING AND OFFSETTING HOUSE SERVICE WATER CONNECTIONS  (EQUAL TO OR GREATER THAN 3-INCH DIAMETER)  64.12ESEG  EXTENDING LOUISE SERVICE WATER CONNECTIONS  (FOUR LOUISE SERVICE WATER CONNECTIONS (FOUR LOUISE WATER CONNECTIONS (FOUR LOUISE SERVICE WATER CONNECTIONS (FOUR LOUISE WATER CONN | WITHDRAWING AND REPLACING HOUSE SERVICES USING 1-1/2- INCH OR LARGER SCREW TAPS  64.12COEG  CUTTING AND OFFSETTING HOUSE SERVICE WATER CONNECTIONS (EQUAL TO OR GREATER THAN 3-INCH DIAMETER)  64.12ESEG  
  | WITHDRAWING AND REPLACING HOUSE SERVICES USING 1-1/2- INCH OR LARGER SCREW TAPS  64.12COEG  CUTTING AND OFFSETTING HOUSE SERVICE WATER CONNECTIONS  (EQUAL TO OR GREATER THAN 3-INCH DIAMETER)  64.12ESEG  
   | WITHDRAWING AND REPLACING HOUSE SERVICES USING 1-1/2- INCH OR LARGER SCREW TAPS  64.12COEG  CUTTING AND OFFSETTING HOUSE SERVICE WATER CONNECTIONS  (EQUAL TO OR GREATER THAN 3-INCH DIAMETER)   | WITHDRAWING AND REPLACING HOUSE SERVICES USING 1-1/2- INCH OR LARGER SCREW TAPS  64.12COEG  CUTTING AND OFFSETTING HOUSE SERVICE WATER CONNECTIONS  (EQUAL TO OR GREATER THAN 3-INCH DIAMETER)   | WITHDRAWING AND REPLACING HOUSE SERVICES USING 1-1/2- INCH OR LARGER SCREW TAPS  64.12COEG  CUTTING AND OFFSETTING HOUSE SERVICE WATER CONNECTIONS  (EQUAL TO OR GREATER THAN 3-INCH DIAMETER)  
   | WITHDRAWING AND REPLACING HOUSE SERVICES USING 1-1/2- INCH OR LARGER SCREW TAPS  64.12COEG  CUTTING AND OFFSETTING HOUSE SERVICE WATER CONNECTIONS  (EQUAL TO OR GREATER THAN 3-INCH DIAMETER)  
  | 64.12COEG CUTTING AND OFFSETTING HOUSE SERVICES USING 1-1/2-  64.12COEG CUTTING AND OFFSETTING HOUSE SERVICE WATER CONNECTIONS (EQUAL TO OR GREATER THAN 3-INCH DIAMETER)  | WITHDRAWING AND REPLACING HOUSE SERVICES USING 1-1/2- INCH OR LARGER SCREW TAPS  64.12COEG  CUTTING AND OFFSETTING HOUSE SERVICE WATER CONNECTIONS (EQUAL TO OR GREATER THAN 3-INCH DIAMETER)  | WITHDRAWING AND REPLACING HOUSE SERVICES USING 1-1/2- INCH OR LARGER SCREW TAPS  64.12COEG  CUTTING AND OFFSETTING HOUSE SERVICE WATER CONNECTIONS  COLUMN TO DO DEPARTED THAN 3 MONE TAXAS  | 64.12COEG CUTTING AND OFFSETTING HOUSE SERVICES USING 1-1/2-  64.12COEG CUTTING AND OFFSETTING HOUSE SERVICE WATER CONNECTIONS  
  | 64.12COEG  64.12COEG  CUTTING AND OFFSETTING HOUSE SERVICES USING 1-1/2-  64.12COEG  CUTTING AND OFFSETTING HOUSE SERVICE WATER CONNECTIONS  | 64.12COEG  64.12COEG  64.12COEG  65.00  5.00  5.00   | 64.12COEG  64.12COEG  64.12COEG  5.00  5.00  5.00  64.12COEG   | WITHDRAWING AND REPLACING HOUSE SERVICES USING 1-1/2- INCH OR LARGER SCREW TAPS 64.12COEG 25.00  | 64.11EL
5.00 WITHDRAWING AND REPLACING HOUSE SERVICES USING 1-1/2- INCH OR LARGER SCREW TAPS 64.12COFG   | WITHDRAWING AND REPLACING HOUSE SERVICES USING 1-1/2- INCH OR LARGER SCREW TAPS  | 64.11EL WITHDRAWING AND REPLACING HOUSE SERVICES USING 1-1/2- INCH OR LARGER SCREW TAPS  | 63.11VC FURNISHING AND DELIVERING VARIOUS CASTINGS   | 63.11VC 15.00 TONS CASTINGS FURNISHING AND DELIVERING VARIOUS CASTINGS   
   | CTAIN NUMBER AND DELIVERING VARIOUS CASTINGS  TONS  (TITEM NUMBER AND DELIVERING VARIOUS CASTINGS  (TONS  TONS  (TONS  TONS  TONS  (TONS  TONS  TONS  TONS  TONS   |
| WITHDRAWING AND REPLACING HOUSE SERVICES USING 1-1/2- INCH OR LARGER SCREW TAPS  64.12COEG  CUTTING AND OFFSETTING HOUSE SERVICE WATER CONNECTIONS  (EQUAL TO OR GREATER THAN 3-INCH DIAMETER)  64.12ESEG  EXTENDING HOUSE SERVICE WATER CONNECTIONS (EQUAL TO OR GREATER THAN 3-INCH DIAMETER)  64.13WC12  EURNISHING, DELIVERING AND INSTALLING WET CONNECTION SLEEVE ON 12-INCH WATER MAIN PIPE WITH VARIOUS OUTLETS  65.11BR  FURNISHING, DELIVERING AND INSTALLING BANDS, RODS, WASHERS, ETC., COMPLETE, FOR RESTRAINING JOINTS  65.21PS  65.21PS   | 64.11EL WITHDRAWING AND REPLACING HOUSE SERVICES USING 1-1/2- INCH OR LARGER SCREW TAPS  64.12COEG  CUTTING AND OFFSETTING HOUSE SERVICE WATER CONNECTIONS (EQUAL TO OR GREATER THAN 3-INCH DIAMETER))  64.12ESEG  EXTENDING HOUSE SERVICE WATER CONNECTIONS (EQUAL TO OR GREATER THAN 3-INCH DIAMETER)  64.13WC12  64.13WC12  FURNISHING, DELIVERING AND INSTALLING WET CONNECTION SLEEVE ON 12-INCH WATER MAIN PIPE WITH VARIOUS OUTLETS  SLEEVE ON 12-INCH WATER MAIN PIPE WITH VARIOUS OUTLETS   | 64.12COEG CUTTING AND OFFSETTING HOUSE SERVICES USING 1-1/2- INCH OR LARGER SCREW TAPS  64.12COEG CUTTING AND OFFSETTING HOUSE SERVICE WATER CONNECTIONS (EQUAL TO OR GREATER THAN 3-INCH DIAMETER)  64.12ESEG EXTENDING HOUSE SERVICE WATER CONNECTIONS (EQUAL TO OR GREATER THAN 3-INCH DIAMETER)  64.13WC12 EXTENDING HOUSE SERVICE WATER CONNECTIONS (EQUAL TO OR GREATER THAN 3-INCH DIAMETER)  64.13WC12 FURNISHING, DELIVERING AND INSTALLING WET CONNECTION SLEEVE ON 12-INCH WATER MAIN PIPE WITH VARIOUS OUTLETS  3.00   | 64.11EL WITHDRAWING AND REPLACING HOUSE SERVICES USING 1-1/2- INCH OR LARGER SCREW TAPS  64.12COEG CUTTING AND OFFSETTING HOUSE SERVICE WATER CONNECTIONS (EQUAL TO OR GREATER THAN 3-INCH DIAMETER)  64.12ESEG EXTENDING HOUSE SERVICE WATER CONNECTIONS (EQUAL TO OR GREATER THAN 3-INCH DIAMETER)   | 64.12COEG  CUTTING AND OFFSETTING HOUSE SERVICES USING 1-1/2-  INCH OR LARGER SCREW TAPS  64.12COEG  CUTTING AND OFFSETTING HOUSE SERVICE WATER CONNECTIONS  (EQUAL TO OR GREATER THAN 3-INCH DIAMETER)  64.12ESEG  EXTENDING HOUSE SERVICE WATER CONNECTIONS (EQUAL TO OR GREATER THAN 3-INCH DIAMETER)   
   | 64.12EOEG CUTTING AND OFFSETTING HOUSE SERVICES USING 1-1/2- INCH OR LARGER SCREW TAPS 64.12COEG CUTTING AND OFFSETTING HOUSE SERVICE WATER CONNECTIONS (EQUAL TO OR GREATER THAN 3-INCH DIAMETER) 64.12ESEG EXTENDING HOUSE SERVICE WATER CONNECTIONS (EQUAL TO OR GREATER THAN 3-INCH DIAMETER)  | WITHDRAWING AND REPLACING HOUSE SERVICES USING 1-1/2- INCH OR LARGER SCREW TAPS  64.12COEG  CUTTING AND OFFSETTING HOUSE SERVICE WATER CONNECTIONS (EQUAL TO OR GREATER THAN 3-INCH DIAMETER)  64.12ESEG  EXTENDING HOUSE SERVICE WATER CONNECTIONS (EQUAL TO OR GREATER THAN 3-INCH DIAMETER)   | 64.11EL WITHDRAWING AND REPLACING HOUSE SERVICES USING 1-1/2- INCH OR LARGER SCREW TAPS  64.12COEG  CUTTING AND OFFSETTING HOUSE SERVICE WATER CONNECTIONS (EQUAL TO OR GREATER THAN 3-INCH DIAMETER)  64.12ESEG  EXTENDING HOUSE SERVICE WATER CONNECTIONS (EQUAL TO OR GREATER THAN 3-INCH DIAMETER)   | 64.12COEG CUTTING AND OFFSETTING HOUSE SERVICES USING 1-1/2- INCH OR LARGER SCREW TAPS 64.12COEG CUTTING AND OFFSETTING HOUSE SERVICE WATER CONNECTIONS (EQUAL TO OR GREATER THAN 3-INCH DIAMETER) 64.12ESEG EXTENDING HOUSE SERVICE WATER CONNECTIONS (EQUAL TO OR GREATER THAN 3-INCH DIAMETER)  | WITHDRAWING AND REPLACING HOUSE SERVICES USING 1-1/2- INCH OR LARGER SCREW TAPS  64.12COEG  CUTTING AND OFFSETTING HOUSE SERVICE WATER CONNECTIONS (EQUAL TO OR GREATER THAN 3-INCH DIAMETER)  64.12ESEG  EXTENDING HOUSE SERVICE WATER CONNECTIONS (EQUAL TO OR EXTENDING HOUSE SERVICE WATER | 64.11EL WITHDRAWING AND REPLACING HOUSE SERVICES USING 1-1/2- INCH OR LARGER SCREW TAPS  64.12COEG CUTTING AND OFFSETTING HOUSE SERVICE WATER CONNECTIONS (EQUAL TO OR GREATER THAN 3-INCH DIAMETER)  64.12ESEG EXTENDING HOUSE SERVICE WATER CONNECTIONS (EQUAL TO OR   
   | 64.12ESEG  64.12ESEG  64.12ESEG  64.12ESEG  64.12ESEG  64.12ESEG  64.10ESESERVICE WATER CONNECTIONS  64.12ESEG  64.10ESEG  64.10ESEG  64.10ESEGG  65.00  66.10ESETTING HOUSE SERVICE WATER CONNECTIONS  66.10ESEGG  67.00   | WITHDRAWING AND REPLACING HOUSE SERVICES USING 1-1/2- INCH OR LARGER SCREW TAPS  64.12COEG  CUTTING AND OFFSETTING HOUSE SERVICE WATER CONNECTIONS (EQUAL TO OR GREATER THAN 3-INCH DIAMETER)  64.12ESEG  7.00  64.12ESEG  
   | WITHDRAWING AND REPLACING HOUSE SERVICES USING 1-1/2- INCH OR LARGER SCREW TAPS  64.12COEG  CUTTING AND OFFSETTING HOUSE SERVICE WATER CONNECTIONS (EQUAL TO OR GREATER THAN 3-INCH DIAMETER)  64.12ESEG  
  | 64.11EL WITHDRAWING AND REPLACING HOUSE SERVICES USING 1-1/2- INCH OR LARGER SCREW TAPS 64.12COEG CUTTING AND OFFSETTING HOUSE SERVICE WATER CONNECTIONS (EQUAL TO OR GREATER THAN 3-INCH DIAMETER)  | 64.11EL WITHDRAWING AND REPLACING HOUSE SERVICES USING 1-1/2- INCH OR LARGER SCREW TAPS 64.12COEG CUTTING AND OFFSETTING HOUSE SERVICE WATER CONNECTIONS (EQUAL TO OR GREATER THAN 3-INCH DIAMETER)  | WITHDRAWING AND REPLACING HOUSE SERVICES USING 1-1/2- INCH OR LARGER SCREW TAPS  64.12COEG  CUTTING AND OFFSETTING HOUSE SERVICE WATER CONNECTIONS (EQUAL TO OR GREATER THAN 3-INCH DIAMETER)  
  | 64.11EL WITHDRAWING AND REPLACING HOUSE SERVICES USING 1-1/2- INCH OR LARGER SCREW TAPS 64.12COEG CUTTING AND OFFSETTING HOUSE SERVICE WATER CONNECTIONS (EQUAL TO OR GREATER THAN 3-INCH DIAMETER)  
   | WITHDRAWING AND REPLACING HOUSE SERVICES USING 1-1/2- INCH OR LARGER SCREW TAPS  64.12COEG  CUTTING AND OFFSETTING HOUSE SERVICE WATER CONNECTIONS (EQUAL TO OR GREATER THAN 3-INCH DIAMETER)  | WITHDRAWING AND REPLACING HOUSE SERVICES USING 1-1/2- INCH OR LARGER SCREW TAPS  64.12COEG  CUTTING AND OFFSETTING HOUSE SERVICE WATER CONNECTIONS (EQUAL TO OR GREATER THAN 3-INCH DIAMETER)  | 64.11EL WITHDRAWING AND REPLACING HOUSE SERVICES USING 1-1/2- INCH OR LARGER SCREW TAPS 64.12COEG CUTTING AND OFFSETTING HOUSE SERVICE WATER CONNECTIONS 60.11 TO DO COEGATED TAXAS THE CONNECTIONS  | 64.11EL WITHDRAWING AND REPLACING HOUSE SERVICES USING 1-1/2- INCH OR LARGER SCREW TAPS 64.12COEG CUTTING AND OFFSETTING HOUSE SERVICE WATER CONNECTIONS   
   | WITHDRAWING AND REPLACING HOUSE SERVICES USING 1-1/2- INCH OR LARGER SCREW TAPS  64.12COEG  CUTTING AND OFFSETTING HOUSE SERVICE WATER CONNECTIONS   | WITHDRAWING AND REPLACING HOUSE SERVICES USING 1-1/2- INCH OR LARGER SCREW TAPS  64.12COEG  25.00  | 64.12COEG 5.00   | WITHDRAWING AND REPLACING HOUSE SERVICES USING 1-1/2- INCH OR LARGER SCREW TAPS 64.12COEG 25.00  | 64.11EL WITHDRAWING AND REPLACING HOUSE SERVICES USING 1-1/2- INCH OR LARGER SCREW TAPS 64.12COFG   
  | WITHDRAWING AND REPLACING HOUSE SERVICES USING 1-1/2- INCH OR LARGER SCREW TAPS  | 64.11EL WITHDRAWING AND REPLACING HOUSE SERVICES USING 1-1/2- INCH OR LARGER SCREW TAPS  | 63.11VC 15.00 TONS FURNISHING AND DELIVERING VARIOUS CASTINGS  | 63.11VC 15.00 TONS FURNISHING AND DELIVERING VARIOUS CASTINGS  | GE QUIANTITIFY DINIT FOR EXCRIPCION CASTINGS TO TONS TO TONS FURNISHING AND DELIVERING VARIOUS CASTINGS  
   |
| WITHDRAWING AND REPLACING HOUSE SERVICES USING 1-1/2- INCH OR LARGER SCREW TAPS  64.12COEG  CUTTING AND OFFSETTING HOUSE SERVICE WATER CONNECTIONS (EQUAL TO OR GREATER THAN 3-INCH DIAMETER)  64.12ESEG  EXTENDING HOUSE SERVICE WATER CONNECTIONS (EQUAL TO OR GREATER THAN 3-INCH DIAMETER)  64.12ESEG  EXTENDING HOUSE SERVICE WATER CONNECTIONS (EQUAL TO OR GREATER THAN 3-INCH DIAMETER)  64.13WC12  FURNISHING, DELIVERING AND INSTALLING WET CONNECTION SLEEVE ON 12-INCH WATER MAIN PIPE WITH VARIOUS OUTLETS  65.11BR  FURNISHING, DELIVERING AND INSTALLING BANDS, RODS, WASHERS, ETC., COMPLETE, FOR RESTRAINING JOINTS  65.21PS  66.21PS   | ### 64.11EL  WITHDRAWING AND REPLACING HOUSE SERVICES USING 1-1/2- INCH OR LARGER SCREW TAPS  64.12COEG  CUTTING AND OFFSETTING HOUSE SERVICE WATER CONNECTIONS  (EQUAL TO OR GREATER THAN 3-INCH DIAMETER)  64.12ESEG  EXTENDING HOUSE SERVICE WATER CONNECTIONS (EQUAL TO OR GREATER THAN 3-INCH DIAMETER)  64.13WC12  64.13WC12  64.13WC12  64.13WC12  64.13WC12  65.00  FURNISHING, DELIVERING AND INSTALLING WET CONNECTION  SLEEVE ON 12-INCH WATER MAIN PIPE WITH VARIOUS OUTLETS   | ### 64.11EL  WITHDRAWING AND REPLACING HOUSE SERVICES USING 1-1/2- INCH OR LARGER SCREW TAPS  64.12COEG  CUTTING AND OFFSETTING HOUSE SERVICE WATER CONNECTIONS (EQUAL TO OR GREATER THAN 3-INCH DIAMETER))  64.12ESEG  EXTENDING HOUSE SERVICE WATER CONNECTIONS (EQUAL TO OR GREATER THAN 3-INCH DIAMETER))  64.13WC12  FURNISHING, DELIVERING AND INSTALLING WET CONNECTION  FURNISHING, DELIVERING AND INSTALLING WET CONNECTION  SLEEVE ON 12-INCH WATER MAIN PIPE WITH VARIOUS OUTLETS  1.00  1. | 64.11EL WITHDRAWING AND REPLACING HOUSE SERVICES USING 1-1/2- INCH OR LARGER SCREW TAPS 64.12COEG CUTTING AND OFFSETTING HOUSE SERVICE WATER CONNECTIONS (EQUAL TO OR GREATER THAN 3-INCH DIAMETER) 64.12ESEG EXTENDING HOUSE SERVICE WATER CONNECTIONS (EQUAL TO OR GREATER THAN 3-INCH DIAMETER)   | WITHDRAWING AND REPLACING HOUSE SERVICES USING 1-1/2- INCH OR LARGER SCREW TAPS  64.12COEG  CUTTING AND OFFSETTING HOUSE SERVICE WATER CONNECTIONS (EQUAL TO OR GREATER THAN 3-INCH DIAMETER)  64.12ESEG  EXTENDING HOUSE SERVICE WATER CONNECTIONS (EQUAL TO OR GREATER THAN 3-INCH DIAMETER)   
   | WITHDRAWING AND REPLACING HOUSE SERVICES USING 1-1/2- INCH OR LARGER SCREW TAPS  64.12COEG  CUTTING AND OFFSETTING HOUSE SERVICE WATER CONNECTIONS (EQUAL TO OR GREATER THAN 3-INCH DIAMETER)  64.12ESEG  EXTENDING HOUSE SERVICE WATER CONNECTIONS (EQUAL TO OR GREATER THAN 3-INCH DIAMETER)   | WITHDRAWING AND REPLACING HOUSE SERVICES USING 1-1/2- INCH OR LARGER SCREW TAPS  64.12COEG  CUTTING AND OFFSETTING HOUSE SERVICE WATER CONNECTIONS  (EQUAL TO OR GREATER THAN 3-INCH DIAMETER)  64.12ESEG  EXTENDING HOUSE SERVICE WATER CONNECTIONS (EQUAL TO OR GREATER THAN 3-INCH DIAMETER)  | WITHDRAWING AND REPLACING HOUSE SERVICES USING 1-1/2- INCH OR LARGER SCREW TAPS  64.12COEG  CUTTING AND OFFSETTING HOUSE SERVICE WATER CONNECTIONS (EQUAL TO OR GREATER THAN 3-INCH DIAMETER)  64.12ESEG  EXTENDING HOUSE SERVICE WATER CONNECTIONS (EQUAL TO OR GREATER THAN 3-INCH DIAMETER)   | WITHDRAWING AND REPLACING HOUSE SERVICES USING 1-1/2- INCH OR LARGER SCREW TAPS  64.12COEG  CUTTING AND OFFSETTING HOUSE SERVICE WATER CONNECTIONS (EQUAL TO OR GREATER THAN 3-INCH DIAMETER)  64.12ESEG  EXTENDING HOUSE SERVICE WATER CONNECTIONS (EQUAL TO OR GREATER THAN 3-INCH DIAMETER)   | WITHDRAWING AND REPLACING HOUSE SERVICES USING 1-1/2- INCH OR LARGER SCREW TAPS  64.12COEG  CUTTING AND OFFSETTING HOUSE SERVICE WATER CONNECTIONS (EQUAL TO OR GREATER THAN 3-INCH DIAMETER)  64.12ESEG  EXTENDING HOUSE SERVICE WATER CONNECTIONS (EQUAL TO OR SERVICE WATER CONNECTIONS (EQUAL T | WITHDRAWING AND REPLACING HOUSE SERVICES USING 1-1/2- INCH OR LARGER SCREW TAPS  64.12COEG  CUTTING AND OFFSETTING HOUSE SERVICE WATER CONNECTIONS  (EQUAL TO OR GREATER THAN 3-INCH DIAMETER)  64.12ESEG  EXTENDING HOUSE SERVICE WATER CONNECTIONS (EQUAL TO OR   
  | WITHDRAWING AND REPLACING HOUSE SERVICES USING 1-1/2- INCH OR LARGER SCREW TAPS  64.12COEG  CUTTING AND OFFSETTING HOUSE SERVICE WATER CONNECTIONS  (EQUAL TO OR GREATER THAN 3-INCH DIAMETER)  64.12ESEG  EXTENDING LOUISE SERVICE WATER CONNECTIONS  (EQUAL TO OR GREATER THAN 3-INCH DIAMETER)  10.00   | WITHDRAWING AND REPLACING HOUSE SERVICES USING 1-1/2- INCH OR LARGER SCREW TAPS  64.12COEG  CUTTING AND OFFSETTING HOUSE SERVICE WATER CONNECTIONS (EQUAL TO OR GREATER THAN 3-INCH DIAMETER)  64.12ESEG  7.00  64.12ESEG   
  | WITHDRAWING AND REPLACING HOUSE SERVICES USING 1-1/2- INCH OR LARGER SCREW TAPS  64.12COEG  CUTTING AND OFFSETTING HOUSE SERVICE WATER CONNECTIONS (EQUAL TO OR GREATER THAN 3-INCH DIAMETER)  64.12ESEG   
   | WITHDRAWING AND REPLACING HOUSE SERVICES USING 1-1/2- INCH OR LARGER SCREW TAPS  64.12COEG  CUTTING AND OFFSETTING HOUSE SERVICE WATER CONNECTIONS (EQUAL TO OR GREATER THAN 3-INCH DIAMETER)  | WITHDRAWING AND REPLACING HOUSE SERVICES USING 1-1/2- INCH OR LARGER SCREW TAPS  64.12COEG  CUTTING AND OFFSETTING HOUSE SERVICE WATER CONNECTIONS (EQUAL TO OR GREATER THAN 3-INCH DIAMETER)  | WITHDRAWING AND REPLACING HOUSE SERVICES USING 1-1/2- INCH OR LARGER SCREW TAPS  64.12COEG  CUTTING AND OFFSETTING HOUSE SERVICE WATER CONNECTIONS (EQUAL TO OR GREATER THAN 3-INCH DIAMETER)   
   | WITHDRAWING AND REPLACING HOUSE SERVICES USING 1-1/2- INCH OR LARGER SCREW TAPS  64.12COEG  CUTTING AND OFFSETTING HOUSE SERVICE WATER CONNECTIONS (EQUAL TO OR GREATER THAN 3-INCH DIAMETER)   
  | WITHDRAWING AND REPLACING HOUSE SERVICES USING 1-1/2- INCH OR LARGER SCREW TAPS  64.12COEG  CUTTING AND OFFSETTING HOUSE SERVICE WATER CONNECTIONS (EQUAL TO OR GREATER THAN 3-INCH DIAMETER)  | WITHDRAWING AND REPLACING HOUSE SERVICES USING 1-1/2- INCH OR LARGER SCREW TAPS  64.12COEG  CUTTING AND OFFSETTING HOUSE SERVICE WATER CONNECTIONS (EQUAL TO OR GREATER THAN 3-INCH DIAMETER)  | WITHDRAWING AND REPLACING HOUSE SERVICES USING 1-1/2- INCH OR LARGER SCREW TAPS  64.12COFG  CUTTING AND OFFSETTING HOUSE SERVICE WATER CONNECTIONS  COUNTY OF COPERATED THAN 3 MOUSE SERVICE WATER CONNECTIONS   | 64.11EL WITHDRAWING AND REPLACING HOUSE SERVICES USING 1-1/2- INCH OR LARGER SCREW TAPS 64.12COEG CUTTING AND OFFSETTING HOUSE SERVICE WATER CONNECTIONS 25.00  
  | WITHDRAWING AND REPLACING HOUSE SERVICES USING 1-1/2- INCH OR LARGER SCREW TAPS  64.12COEG  CUTTING AND OFFSETTING HOUSE SERVICE WATER CONNECTIONS  25.00  | 64.11EL WITHDRAWING AND REPLACING HOUSE SERVICES USING 1-1/2- INCH OR LARGER SCREW TAPS 64.12COEG 25.00  | 64.11EL WITHDRAWING AND REPLACING HOUSE SERVICES USING 1-1/2- INCH OR LARGER SCREW TAPS 64.12COEG 25.00  | 64.11EL WITHDRAWING AND REPLACING HOUSE SERVICES USING 1-1/2- INCH OR LARGER SCREW TAPS 64.12COEG 25.00  | 64.11EL WITHDRAWING AND REPLACING HOUSE SERVICES USING 1-1/2- INCH OR LARGER SCREW TAPS 64.12COFG  
   | 64.11EL WITHDRAWING AND REPLACING HOUSE SERVICES USING 1-1/2- INCH OR LARGER SCREW TAPS  | 64.11EL 5.00 withdrawing and Replacing House Services Using 1-1/2- inch or larger screw Taps   | 63.11VC 15.00 TONS FURNISHING AND DELIVERING VARIOUS CASTINGS  | 63.11VC TONS FURNISHING AND DELIVERING VARIOUS CASTINGS  | CHARLOWING AND DELIVERING VARIOUS CASTINGS  TEM NUMBER 674 DESCRIPTION  GF QUANTITY  TONS  TONS  TONS  TONS  TONS   
  |
| WITHDRAWING AND REPLACING HOUSE SERVICES USING 1-1/2- INCH OR LARGER SCREW TAPS  64.12COEG  CUTTING AND OFFSETTING HOUSE SERVICE WATER CONNECTIONS (EQUAL TO OR GREATER THAN 3-INCH DIAMETER)  64.12ESEG  EXTENDING HOUSE SERVICE WATER CONNECTIONS (EQUAL TO OR GREATER THAN 3-INCH DIAMETER)  64.13WC12  64.13WC12  64.13WC12  65.11BR  FURNISHING, DELIVERING AND INSTALLING WET CONNECTION SLEEVE ON 12-INCH WATER MAIN PIPE WITH VARIOUS OUTLETS  65.11BR  FURNISHING, DELIVERING AND INSTALLING BANDS, RODS, WASHERS, ETC., COMPLETE, FOR RESTRAINING JOINTS  65.21PS  | 64.11EL WITHDRAWING AND REPLACING HOUSE SERVICES USING 1-1/2- INCH OR LARGER SCREW TAPS  64.12COEG CUTTING AND OFFSETTING HOUSE SERVICE WATER CONNECTIONS (EQUAL TO OR GREATER THAN 3-INCH DIAMETER)  64.12ESEG EXTENDING HOUSE SERVICE WATER CONNECTIONS (EQUAL TO OR GREATER THAN 3-INCH DIAMETER)  64.13WC12 64.13WC12 64.13WC12 FURRISHING, DELIVERING AND INSTALLING WET CONNECTION SLEEVE ON 12-INCH WATER MAIN PIPE WITH VARIOUS OUTLETS  | 64.11EL WITHDRAWING AND REPLACING HOUSE SERVICES USING 1-1/2- INCH OR LARGER SCREW TAPS 64.12COEG CUTTING AND OFFSETTING HOUSE SERVICE WATER CONNECTIONS (EQUAL TO OR GREATER THAN 3-INCH DIAMETER) 64.12ESEG EXTENDING HOUSE SERVICE WATER CONNECTIONS (EQUAL TO OR GREATER THAN 3-INCH DIAMETER) 64.13WC12 FURNISHING, DELIVERING AND INSTALLING WET CONNECTION SLEEVE ON 12-INCH WÄTER MAIN PIPE WITH VARIOUS OUTLETS  SLEEVE ON 12-INCH WÄTER MAIN PIPE WITH VARIOUS OUTLETS   | 64.11EL WITHDRAWING AND REPLACING HOUSE SERVICES USING 1-1/2- INCH OR LARGER SCREW TAPS 64.12COEG CUTTING AND OFFSETTING HOUSE SERVICE WATER CONNECTIONS (EQUAL TO OR GREATER THAN 3-INCH DIAMETER) 64.12ESEG EXTENDING HOUSE SERVICE WATER CONNECTIONS (EQUAL TO OR GREATER THAN 3-INCH DIAMETER)   | 64.11EL WITHDRAWING AND REPLACING HOUSE SERVICES USING 1-1/2- INCH OR LARGER SCREW TAPS 64.12COEG CUTTING AND OFFSETTING HOUSE SERVICE WATER CONNECTIONS (EQUAL TO OR GREATER THAN 3-INCH DIAMETER) 64.12ESEG EXTENDING HOUSE SERVICE WATER CONNECTIONS (EQUAL TO OR GREATER THAN 3-INCH DIAMETER)   
   | WITHDRAWING AND REPLACING HOUSE SERVICES USING 1-1/2- INCH OR LARGER SCREW TAPS  64.12COEG  CUTTING AND OFFSETTING HOUSE SERVICE WATER CONNECTIONS (EQUAL TO OR GREATER THAN 3-INCH DIAMETER)  64.12ESEG  EXTENDING HOUSE SERVICE WATER CONNECTIONS (EQUAL TO OR GREATER THAN 3-INCH DIAMETER)   | 64.11EL WITHDRAWING AND REPLACING HOUSE SERVICES USING 1-1/2- INCH OR LARGER SCREW TAPS 64.12COEG CUTTING AND OFFSETTING HOUSE SERVICE WATER CONNECTIONS (EQUAL TO OR GREATER THAN 3-INCH DIAMETER) 64.12ESEG EXTENDING HOUSE SERVICE WATER CONNECTIONS (EQUAL TO OR GREATER THAN 3-INCH DIAMETER)   | 64.11EL WITHDRAWING AND REPLACING HOUSE SERVICES USING 1-1/2- INCH OR LARGER SCREW TAPS 64.12COEG CUTTING AND OFFSETTING HOUSE SERVICE WATER CONNECTIONS (EQUAL TO OR GREATER THAN 3-INCH DIAMETER) 64.12ESEG EXTENDING HOUSE SERVICE WATER CONNECTIONS (EQUAL TO OR GREATER THAN 3-INCH DIAMETER) GREATER THAN 3-INCH DIAMETER)   | WITHDRAWING AND REPLACING HOUSE SERVICES USING 1-1/2- INCH OR LARGER SCREW TAPS  64.12COEG  CUTTING AND OFFSETTING HOUSE SERVICE WATER CONNECTIONS (EQUAL TO OR GREATER THAN 3-INCH DIAMETER)  64.12ESEG  EXTENDING HOUSE SERVICE WATER CONNECTIONS (EQUAL TO OR GREATER THAN 3-INCH DIAMETER)   | WITHDRAWING AND REPLACING HOUSE SERVICES USING 1-1/2- INCH OR LARGER SCREW TAPS  64.12COEG  CUTTING AND OFFSETTING HOUSE SERVICE WATER CONNECTIONS (EQUAL TO OR GREATER THAN 3-INCH DIAMETER)  64.12ESEG  EXTENDING HOUSE SERVICE WATER CONNECTIONS (EQUAL TO OR SERVICE WATER CONNECTIONS (EQUAL T | WITHDRAWING AND REPLACING HOUSE SERVICES USING 1-1/2- INCH OR LARGER SCREW TAPS  64.12COEG  CUTTING AND OFFSETTING HOUSE SERVICE WATER CONNECTIONS (EQUAL TO OR GREATER THAN 3-INCH DIAMETER)  64.12ESEG  EXTENDING HOUSE SERVICE WATER CONNECTIONS (EQUAL TO OR  
  | WITHDRAWING AND REPLACING HOUSE SERVICES USING 1-1/2- INCH OR LARGER SCREW TAPS  64.12COEG  CUTTING AND OFFSETTING HOUSE SERVICE WATER CONNECTIONS  (EQUAL TO OR GREATER THAN 3-INCH DIAMETER)  64.12ESEG  EXTENDING LOUISE SERVICE WATER CONNECTIONS  (EQUAL TO OR GREATER THAN 3-INCH DIAMETER)  10.00   | 64.11EL WITHDRAWING AND REPLACING HOUSE SERVICES USING 1-1/2- INCH OR LARGER SCREW TAPS 64.12COEG CUTTING AND OFFSETTING HOUSE SERVICE WATER CONNECTIONS (EQUAL TO OR GREATER THAN 3-INCH DIAMETER) 64.12ESEG 10.00   
  | WITHDRAWING AND REPLACING HOUSE SERVICES USING 1-1/2- INCH OR LARGER SCREW TAPS  64.12COEG  CUTTING AND OFFSETTING HOUSE SERVICE WATER CONNECTIONS (EQUAL TO OR GREATER THAN 3-INCH DIAMETER)  64.12ESEG   
   | 64.11EL WITHDRAWING AND REPLACING HOUSE SERVICES USING 1-1/2- INCH OR LARGER SCREW TAPS 64.12COEG CUTTING AND OFFSETTING HOUSE SERVICE WATER CONNECTIONS (EQUAL TO OR GREATER THAN 3-INCH DIAMETER)  | 64.11EL WITHDRAWING AND REPLACING HOUSE SERVICES USING 1-1/2- INCH OR LARGER SCREW TAPS  64.12COEG  CUTTING AND OFFSETTING HOUSE SERVICE WATER CONNECTIONS  (EQUAL TO OR GREATER THAN 3-INCH DIAMETER)   | WITHDRAWING AND REPLACING HOUSE SERVICES USING 1-1/2- INCH OR LARGER SCREW TAPS  64.12COEG  CUTTING AND OFFSETTING HOUSE SERVICE WATER CONNECTIONS (EQUAL TO OR GREATER THAN 3-INCH DIAMETER)   
   | 64.11EL WITHDRAWING AND REPLACING HOUSE SERVICES USING 1-1/2- INCH OR LARGER SCREW TAPS 64.12COEG CUTTING AND OFFSETTING HOUSE SERVICE WATER CONNECTIONS (EQUAL TO OR GREATER THAN 3-INCH DIAMETER)   
  | 64.11EL WITHDRAWING AND REPLACING HOUSE SERVICES USING 1-1/2- INCH OR LARGER SCREW TAPS 64.12COEG CUTTING AND OFFSETTING HOUSE SERVICE WATER CONNECTIONS (EQUAL TO OR GREATER THAN 3-INCH DIAMETER))   | WITHDRAWING AND REPLACING HOUSE SERVICES USING 1-1/2- INCH OR LARGER SCREW TAPS  64.12COEG  CUTTING AND OFFSETTING HOUSE SERVICE WATER CONNECTIONS (EQUAL TO OR GREATER THAN 3-INCH DIAMETER)  | 64.11EL WITHDRAWING AND REPLACING HOUSE SERVICES USING 1-1/2- INCH OR LARGER SCREW TAPS 64.12COEG CUTTING AND OFFSETTING HOUSE SERVICE WATER CONNECTIONS   | 64.11EL WITHDRAWING AND REPLACING HOUSE SERVICES USING 1-1/2- INCH OR LARGER SCREW TAPS 64.12COEG CUTTING AND OFFSETTING HOUSE SERVICE WATER CONNECTIONS 25.00  
  | 64.11EL WITHDRAWING AND REPLACING HOUSE SERVICES USING 1-1/2- INCH OR LARGER SCREW TAPS 64.12COEG CUTTING AND OFFSETTING HOUSE SERVICE WATER CONNECTIONS   | 64.11EL WITHDRAWING AND REPLACING HOUSE SERVICES USING 1-1/2- INCH OR LARGER SCREW TAPS 64.12COEG  | 64.11EL 5.00 withdrawing and Replacing House services using 1-1/2- inch or larger screw taps 64.12COEG 25.00   | 64.11EL WITHDRAWING AND REPLACING HOUSE SERVICES USING 1-1/2- INCH OR LARGER SCREW TAPS 64.12COEG 25.00  | 64.11EL WITHDRAWING AND REPLACING HOUSE SERVICES USING 1-1/2- INCH OR LARGER SCREW TAPS 64.12COFG  
   | 64.11EL 5.00 withdrawing and Replacing House Services Using 1-1/2- inch or larger screw Taps   | 64.11EL WITHDRAWING AND REPLACING HOUSE SERVICES USING 1-1/2- INCH OR LARGER SCREW TAPS  | 63.11VC 15.00 TONS FURNISHING AND DELIVERING VARIOUS CASTINGS  | 63.11VC TONS FURNISHING AND DELIVERING VARIOUS CASTINGS  | CTAN NUMBER AND DELIVERING VARIOUS CASTINGS  THEM NUMBER AND DELIVERING VARIOUS CASTINGS  TONS  TONS  TONS  TONS  TONS  TONS  
  |
| 64.11EL WITHDRAWING AND REPLACING HOUSE SERVICES USING 1-1/2- INCH OR LARGER SCREW TAPS  64.12COEG  CUTTING AND OFFSETTING HOUSE SERVICE WATER CONNECTIONS (EQUAL TO OR GREATER THAN 3-INCH DIAMETER)  64.12ESEG  EXTENDING HOUSE SERVICE WATER CONNECTIONS (EQUAL TO OR GREATER THAN 3-INCH DIAMETER)  64.13WC12  EXTENDING HOUSE SERVICE WATER CONNECTIONS (EQUAL TO OR GREATER THAN 3-INCH DIAMETER)  64.13WC12  FURNISHING, DELIVERING AND INSTALLING WET CONNECTION  SLEEVE ON 12-INCH WATER MAIN PIPE WITH VARIOUS OUTLETS  65.11BR  FURNISHING, DELIVERING AND INSTALLING BANDS, RODS, WASHERS, ETC., COMPLETE, FOR RESTRAINING, JOINTS  65.21PS  | 64.11EL WITHDRAWING AND REPLACING HOUSE SERVICES USING 1-1/2- INCH OR LARGER SCREW TAPS  64.12COEG CUTTING AND OFFSETTING HOUSE SERVICE WATER CONNECTIONS (EQUAL TO OR GREATER THAN 3-INCH DIAMETER)  64.12ESEG EXTENDING HOUSE SERVICE WATER CONNECTIONS (EQUAL TO OR GREATER THAN 3-INCH DIAMETER)  64.13WC12 64.13WC12 64.13WC12 FURNISHING, DELIVERING AND INSTALLING WET CONNECTION SLEEVE ON 12-INCH WATER MAIN PIPE WITH VARIOUS OUTLETS  | 64.11EL WITHDRAWING AND REPLACING HOUSE SERVICES USING 1-1/2- INCH OR LARGER SCREW TAPS  64.12COEG CUTTING AND OFFSETTING HOUSE SERVICE WATER CONNECTIONS (EQUAL TO OR GREATER THAN 3-INCH DIAMETER))  64.12ESEG EXTENDING HOUSE SERVICE WATER CONNECTIONS (EQUAL TO OR GREATER THAN 3-INCH DIAMETER))  64.13WC12 EXTENDING HOUSE SERVICE WATER CONNECTIONS (EQUAL TO OR GREATER THAN 3-INCH DIAMETER)  64.13WC12 FURNISHING, DELIVERING AND INSTALLING WET CONNECTION SLEEVE ON 12-INCH WATER MAIN PIPE WITH VARIOUS OUTLETS  SLEEVE ON 12-INCH WATER MAIN PIPE WITH VARIOUS OUTLETS  | 64.11EL WITHDRAWING AND REPLACING HOUSE SERVICES USING 1-1/2- INCH OR LARGER SCREW TAPS 64.12COEG CUTTING AND OFFSETTING HOUSE SERVICE WATER CONNECTIONS (EQUAL TO OR GREATER THAN 3-INCH DIAMETER)  64.12ESEG EXTENDING HOUSE SERVICE WATER CONNECTIONS (EQUAL TO OR GREATER THAN 3-INCH DIAMETER)  | 64.11EL WITHDRAWING AND REPLACING HOUSE SERVICES USING 1-1/2- INCH OR LARGER SCREW TAPS 64.12COEG CUTTING AND OFFSETTING HOUSE SERVICE WATER CONNECTIONS (EQUAL TO OR GREATER THAN 3-INCH DIAMETER) 64.12ESEG EXTENDING HOUSE SERVICE WATER CONNECTIONS (EQUAL TO OR GREATER THAN 3-INCH DIAMETER)   
   | 64.11EL WITHDRAWING AND REPLACING HOUSE SERVICES USING 1-1/2- INCH OR LARGER SCREW TAPS 64.12COEG CUTTING AND OFFSETTING HOUSE SERVICE WATER CONNECTIONS (EQUAL TO OR GREATER THAN 3-INCH DIAMETER) 64.12ESEG EXTENDING HOUSE SERVICE WATER CONNECTIONS (EQUAL TO OR GREATER THAN 3-INCH DIAMETER)   | 64.11EL WITHDRAWING AND REPLACING HOUSE SERVICES USING 1-1/2- INCH OR LARGER SCREW TAPS 64.12COEG CUTTING AND OFFSETTING HOUSE SERVICE WATER CONNECTIONS (EQUAL TO OR GREATER THAN 3-INCH DIAMETER)  64.12ESEG EXTENDING HOUSE SERVICE WATER CONNECTIONS (EQUAL TO OR GREATER THAN 3-INCH DIAMETER)  | 64.11EL WITHDRAWING AND REPLACING HOUSE SERVICES USING 1-1/2- INCH OR LARGER SCREW TAPS 64.12COEG CUTTING AND OFFSETTING HOUSE SERVICE WATER CONNECTIONS (EQUAL TO OR GREATER THAN 3-INCH DIAMETER)  64.12ESEG EXTENDING HOUSE SERVICE WATER CONNECTIONS (EQUAL TO OR GREATER THAN 3-INCH DIAMETER)  | 64.11EL WITHDRAWING AND REPLACING HOUSE SERVICES USING 1-1/2- INCH OR LARGER SCREW TAPS 64.12COEG CUTTING AND OFFSETTING HOUSE SERVICE WATER CONNECTIONS (EQUAL TO OR GREATER THAN 3-INCH DIAMETER) 64.12ESEG EXTENDING HOUSE SERVICE WATER CONNECTIONS (EQUAL TO OR GREATER THAN 3-INCH DIAMETER)   | 64.11EL WITHDRAWING AND REPLACING HOUSE SERVICES USING 1-1/2- INCH OR LARGER SCREW TAPS 64.12COEG CUTTING AND OFFSETTING HOUSE SERVICE WATER CONNECTIONS (EQUAL TO OR GREATER THAN 3-INCH DIAMETER) 64.12ESEG EXTENDING HOUSE SERVICE WATER CONNECTIONS (EQUAL TO OR EXTENDING HOUSE SERVICE WATER CONNECTIONS (EQUAL TO OR   
  | 64.11EL WITHDRAWING AND REPLACING HOUSE SERVICES USING 1-1/2- INCH OR LARGER SCREW TAPS 64.12COEG CUTTING AND OFFSETTING HOUSE SERVICE WATER CONNECTIONS (EQUAL TO OR GREATER THAN 3-INCH DIAMETER)  64.12ESEG EXTENDING HOUSE SERVICE WATER CONNECTIONS (EQUAL TO OR  | 64.11EL WITHDRAWING AND REPLACING HOUSE SERVICES USING 1-1/2- INCH OR LARGER SCREW TAPS  64.12COEG CUTTING AND OFFSETTING HOUSE SERVICE WATER CONNECTIONS (EQUAL TO OR GREATER THAN 3-INCH DIAMETER)  64.12ESEG  64.12ESEG  65.00  75.00  75.00  75.00  75.00  75.00   | 64.11EL WITHDRAWING AND REPLACING HOUSE SERVICES USING 1-1/2- INCH OR LARGER SCREW TAPS 64.12COEG CUTTING AND OFFSETTING HOUSE SERVICE WATER CONNECTIONS (EQUAL TO OR GREATER THAN 3-INCH DIAMETER) 64.12ESEG 10.00  
   | 64.11EL WITHDRAWING AND REPLACING HOUSE SERVICES USING 1-1/2- INCH OR LARGER SCREW TAPS 64.12COEG CUTTING AND OFFSETTING HOUSE SERVICE WATER
CONNECTIONS (EQUAL TO OR GREATER THAN 3-INCH DIAMETER) 64.12ESEG  | 64.11EL WITHDRAWING AND REPLACING HOUSE SERVICES USING 1-1/2- INCH OR LARGER SCREW TAPS 64.12COEG CUTTING AND OFFSETTING HOUSE SERVICE WATER CONNECTIONS (EQUAL TO OR GREATER THAN 3-INCH DIAMETER)  | 64.11EL WITHDRAWING AND REPLACING HOUSE SERVICES USING 1-1/2- INCH OR LARGER SCREW TAPS 64.12COEG CUTTING AND OFFSETTING HOUSE SERVICE WATER CONNECTIONS (EQUAL TO OR GREATER THAN 3-INCH DIAMETER)  | MITHDRAWING AND REPLACING HOUSE SERVICES USING 1-1/2- INCH OR LARGER SCREW TAPS      64.12COEG  CUTTING AND OFFSETTING HOUSE SERVICE WATER CONNECTIONS (EQUAL TO OR GREATER THAN 3-INCH DIAMETER)  
  | 64.11EL WITHDRAWING AND REPLACING HOUSE SERVICES USING 1-1/2- INCH OR LARGER SCREW TAPS 64.12COEG CUTTING AND OFFSETTING HOUSE SERVICE WATER CONNECTIONS (EQUAL TO OR GREATER THAN 3-INCH DIAMETER)  
   | 64.11EL WITHDRAWING AND REPLACING HOUSE SERVICES USING 1-1/2- INCH OR LARGER SCREW TAPS 64.12COEG CUTTING AND OFFSETTING HOUSE SERVICE WATER CONNECTIONS (EQUAL TO OR GREATER THAN 3-INCH DIAMETER)  | WITHDRAWING AND REPLACING HOUSE SERVICES USING 1-1/2- INCH OR LARGER SCREW TAPS      64.12COEG  CUTTING AND OFFSETTING HOUSE SERVICE WATER CONNECTIONS  (EQUAL TO OR GREATER THAN 3-INCH DIAMETER)   | 64.11EL WITHDRAWING AND REPLACING HOUSE SERVICES USING 1-1/2- INCH OR LARGER SCREW TAPS 64.12COEG CUTTING AND OFFSETTING HOUSE SERVICE WATER CONNECTIONS COUNTY OF COMMENT AND OFFSETTING HOUSE SERVICE WATER CONNECTIONS   
  | 64.11EL WITHDRAWING AND REPLACING HOUSE SERVICES USING 1-1/2- INCH OR LARGER SCREW TAPS 64.12COEG CUTTING AND OFFSETTING HOUSE SERVICE WATER CONNECTIONS  5.00 25.00   | 64.11EL WITHDRAWING AND REPLACING HOUSE SERVICES USING 1-1/2- INCH OR LARGER SCREW TAPS 64.12COEG CUTTING AND OFFSETTING HOUSE SERVICE WATER CONNECTIONS   | 64.11EL WITHDRAWING AND REPLACING HOUSE SERVICES USING 1-1/2- INCH OR LARGER SCREW TAPS 64.12COEG  | 64.11EL WITHDRAWING AND REPLACING HOUSE SERVICES USING 1-1/2- INCH OR LARGER SCREW TAPS 64.12COEG 25.00  | 64.12COEG 5.00 5.00 64.12COEG 5.00 5.00 5.00   
   | 64.11EL 5.00 WITHDRAWING AND REPLACING HOUSE SERVICES USING 1-1/2- INCH OR LARGER SCREW TAPS 64.12COFG   | 64.11EL WITHDRAWING AND REPLACING HOUSE SERVICES USING 1-1/2- INCH OR LARGER SCREW TAPS  | 64.11EL WITHDRAWING AND REPLACING HOUSE SERVICES USING 1-1/2- INCH OR LARGER SCREW TAPS  | 63.11VC TONS FURNISHING AND DELIVERING VARIOUS CASTINGS  | 63.11VC 15.00 TONS FURNISHING VARIOUS CASTINGS  
  | CTS TEM NUMBER and DESCRIPTION OF QUARTITY OF TONS CTS FURNISHING AND DELIVERING VARIOUS CASTINGS TO TONS TO TO TONS TO  |
| 64.11EL WITHDRAWING AND REPLACING HOUSE SERVICES USING 1-1/2- INCH OR LARGER SCREW TAPS  64.12COEG CUTTING AND OFFSETTING HOUSE SERVICE WATER CONNECTIONS (EQUAL TO OR GREATER THAN 3-INCH DIAMETER)  64.12ESEG EXTENDING HOUSE SERVICE WATER CONNECTIONS (EQUAL TO OR GREATER THAN 3-INCH DIAMETER)  64.13ESEG EXTENDING HOUSE SERVICE WATER CONNECTIONS (EQUAL TO OR GREATER THAN 3-INCH DIAMETER)  64.13WC12 FURNISHING, DELIVERING AND INSTALLING WET CONNECTION SLEEVE ON 12-INCH WATER MAIN PIPE WITH VARIOUS OUTLETS  65.11BR FURNISHING, DELIVERING AND INSTALLING BANDS, RODS, WASHERS, ETC., COMPLETE, FOR RESTRAINING, JOINTS  65.21PS  65.21PS   | 64.11EL WITHDRAWING AND REPLACING HOUSE SERVICES USING 1-1/2- INCH OR LARGER SCREW TAPS  64.12COEG  CUTTING AND OFFSETTING HOUSE SERVICE WATER CONNECTIONS (EQUAL TO OR GREATER THAN 3-INCH DIAMETER))  64.12ESEG  EXTENDING HOUSE SERVICE WATER CONNECTIONS (EQUAL TO OR GREATER THAN 3-INCH DIAMETER)  64.13WC12  64.13WC12  FURNISHING, DELIVERING AND INSTALLING WET CONNECTION SLEEVE ON 12-INCH WATER MAIN PIPE WITH VARIOUS OUTLETS   | 64.11EL WITHDRAWING AND REPLACING HOUSE SERVICES USING 1-1/2- INCH OR LARGER SCREW TAPS  64.12COEG CUTTING AND OFFSETTING HOUSE SERVICE WATER CONNECTIONS (EQUAL TO OR GREATER THAN 3-INCH DIAMETER)  64.12ESEG EXTENDING HOUSE SERVICE WATER CONNECTIONS (EQUAL TO OR GREATER THAN 3-INCH DIAMETER)  64.13WC12 FURNISHING, DELIVERING AND INSTALLING WET CONNECTION SLEEVE ON 12-INCH WATER MAIN PIPE WITH VARIOUS OUTLETS  3.00  | 64.11EL WITHDRAWING AND REPLACING HOUSE SERVICES USING 1-1/2- INCH OR LARGER SCREW TAPS 64.12COEG CUTTING AND OFFSETTING HOUSE SERVICE WATER CONNECTIONS (EQUAL TO OR GREATER THAN 3-INCH DIAMETER) 64.12ESEG EXTENDING HOUSE SERVICE WATER CONNECTIONS (EQUAL TO OR GREATER THAN 3-INCH DIAMETER)   | 64.11EL WITHDRAWING AND REPLACING HOUSE SERVICES USING 1-1/2- INCH OR LARGER SCREW TAPS 64.12COEG CUTTING AND OFFSETTING HOUSE SERVICE WATER CONNECTIONS (EQUAL TO OR GREATER THAN 3-INCH DIAMETER) 64.12ESEG EXTENDING HOUSE SERVICE WATER CONNECTIONS (EQUAL TO OR GREATER THAN 3-INCH DIAMETER)   
   | 64.11EL WITHDRAWING AND REPLACING HOUSE SERVICES USING 1-1/2- INCH OR LARGER SCREW TAPS  64.12COEG CUTTING AND OFFSETTING HOUSE SERVICE WATER CONNECTIONS (EQUAL TO OR GREATER THAN 3-INCH DIAMETER)  64.12ESEG EXTENDING HOUSE SERVICE WATER CONNECTIONS (EQUAL TO OR GREATER THAN 3-INCH DIAMETER)   | 64.11EL WITHDRAWING AND REPLACING HOUSE SERVICES USING 1-1/2- INCH OR LARGER SCREW TAPS 64.12COEG CUTTING AND OFFSETTING HOUSE SERVICE WATER CONNECTIONS (EQUAL TO OR GREATER THAN 3-INCH DIAMETER)  64.12ESEG EXTENDING HOUSE SERVICE WATER CONNECTIONS (EQUAL TO OR GREATER THAN 3-INCH DIAMETER)  | 64.11EL WITHDRAWING AND REPLACING HOUSE SERVICES USING 1-1/2- INCH OR LARGER SCREW TAPS 64.12COEG CUTTING AND OFFSETTING HOUSE SERVICE WATER CONNECTIONS (EQUAL TO OR GREATER THAN 3-INCH DIAMETER)  64.12ESEG EXTENDING HOUSE SERVICE WATER CONNECTIONS (EQUAL TO OR GREATER THAN 3-INCH DIAMETER)  | 64.11EL WITHDRAWING AND REPLACING HOUSE SERVICES USING 1-1/2- INCH OR LARGER SCREW TAPS 64.12COEG CUTTING AND OFFSETTING HOUSE SERVICE WATER CONNECTIONS (EQUAL TO OR GREATER THAN 3-INCH DIAMETER) 64.12ESEG EXTENDING HOUSE SERVICE WATER CONNECTIONS (EQUAL TO OR GREATER THAN 3-INCH DIAMETER)   | 64.12EA WITHDRAWING AND REPLACING HOUSE SERVICES USING 1-1/2- INCH OR LARGER SCREW TAPS  64.12COEG CUTTING AND OFFSETTING HOUSE SERVICE WATER CONNECTIONS (EQUAL TO OR GREATER THAN 3-INCH DIAMETER)  64.12ESEG EXTENDING HOUSE SERVICE WATER CONNECTIONS (EQUAL TO OR EXTENDING HOUSE SERVICE WATER CONNECTIONS (EQUAL TO OR EXTENDING HOUSE SERVICE WATER CONNECTIONS (EQUAL TO OR  
  | 64.11EL WITHDRAWING AND REPLACING HOUSE SERVICES USING 1-1/2- INCH OR LARGER SCREW TAPS 64.12COEG CUTTING AND OFFSETTING HOUSE SERVICE WATER CONNECTIONS (EQUAL TO OR GREATER THAN 3-INCH DIAMETER)  64.12ESEG EXTENDING HOUSE SERVICE WATER CONNECTIONS (EQUAL TO OR  | 64.12EA  WITHDRAWING AND REPLACING HOUSE SERVICES USING 1-1/2- INCH OR LARGER SCREW TAPS  64.12COEG  CUTTING AND OFFSETTING HOUSE SERVICE WATER CONNECTIONS (EQUAL TO OR GREATER THAN 3-INCH DIAMETER)  64.12ESEG  EXTENDING LOUISE SERVICE WATER CONNECTIONS (EQUAL TO OR GREATER THAN 3-INCH DIAMETER)  64.12ESEG  EXTENDING LOUISE SERVICE WATER CONNECTIONS (EQUAL TO OR GREATER THAN 3-INCH DIAMETER)   | WITHDRAWING AND REPLACING HOUSE SERVICES USING 1-1/2- INCH OR LARGER SCREW TAPS  64.12COEG  CUTTING AND OFFSETTING HOUSE SERVICE WATER CONNECTIONS (EQUAL TO OR GREATER THAN 3-INCH DIAMETER)  64.12ESEG  10.00  
   | WITHDRAWING AND REPLACING HOUSE SERVICES USING 1-1/2- INCH OR LARGER SCREW TAPS  64.12COEG  CUTTING AND OFFSETTING HOUSE SERVICE WATER CONNECTIONS
(EQUAL TO OR GREATER THAN 3-INCH DIAMETER)  64.12ESEG   | 64.11EL WITHDRAWING AND REPLACING HOUSE SERVICES USING 1-1/2- INCH OR LARGER SCREW TAPS 64.12COEG CUTTING AND OFFSETTING HOUSE SERVICE WATER CONNECTIONS (EQUAL TO OR GREATER THAN 3-INCH DIAMETER)  | 64.11EL WITHDRAWING AND REPLACING HOUSE SERVICES USING 1-1/2- INCH OR LARGER SCREW TAPS 64.12COEG CUTTING AND OFFSETTING HOUSE SERVICE WATER CONNECTIONS (EQUAL TO OR GREATER THAN 3-INCH DIAMETER)  | WITHDRAWING AND REPLACING HOUSE SERVICES USING 1-1/2- INCH OR LARGER SCREW TAPS  64.12COEG  CUTTING AND OFFSETTING HOUSE SERVICE WATER CONNECTIONS (EQUAL TO OR GREATER THAN 3-INCH DIAMETER)  
  | 64.11EL WITHDRAWING AND REPLACING HOUSE SERVICES USING 1-1/2- INCH OR LARGER SCREW TAPS 64.12COEG CUTTING AND OFFSETTING HOUSE SERVICE WATER CONNECTIONS (EQUAL TO OR GREATER THAN 3-INCH DIAMETER)  
   | 64.11EL WITHDRAWING AND REPLACING HOUSE SERVICES USING 1-1/2- INCH OR LARGER SCREW TAPS 64.12COEG CUTTING AND OFFSETTING HOUSE SERVICE WATER CONNECTIONS (EQUAL TO OR GREATER THAN 3-INCH DIAMETER)  | WITHDRAWING AND REPLACING HOUSE SERVICES USING 1-1/2- INCH OR LARGER SCREW TAPS  64.12COEG  CUTTING AND OFFSETTING HOUSE SERVICE WATER CONNECTIONS (EQUAL TO OR GREATER THAN 3-INCH DIAMETER)  | 64.11EL WITHDRAWING AND REPLACING HOUSE SERVICES USING 1-1/2- INCH OR LARGER SCREW TAPS 64.12COEG CUTTING AND OFFSETTING HOUSE SERVICE WATER CONNECTIONS 60.11 TO DO DEPART HAN 3 LEGISLARY TABLES CONNECTIONS  
  | 64.11EL WITHDRAWING AND REPLACING HOUSE SERVICES USING 1-1/2- INCH OR LARGER SCREW TAPS 64.12COEG CUTTING AND OFFSETTING HOUSE SERVICE WATER CONNECTIONS   | WITHDRAWING AND REPLACING HOUSE SERVICES USING 1-1/2- INCH OR LARGER SCREW TAPS  64.12COEG  CUTTING AND OFFSETTING HOUSE SERVICE WATER CONNECTIONS  CUTTING AND OFFSETTING HOUSE SERVICE WATER CONNECTIONS   | 64.11EL WITHDRAWING AND REPLACING HOUSE SERVICES USING 1-1/2- INCH OR LARGER SCREW TAPS 64.12COEG  | 64.11EL WITHDRAWING AND REPLACING HOUSE SERVICES USING 1-1/2- INCH OR LARGER SCREW TAPS 64.12COEG 25.00  | 64.12COEG 5.00 5.00 64.12COEG 5.00 5.00 5.00   
   | 64.11EL WITHDRAWING AND REPLACING HOUSE SERVICES USING 1-1/2- INCH OR LARGER SCREW TAPS 64.12COFG  | 64.11EL WITHDRAWING AND REPLACING HOUSE SERVICES USING 1-1/2- INCH OR LARGER SCREW TAPS  | 64.11EL WITHDRAWING AND REPLACING HOUSE SERVICES USING 1-1/2- INCH OR LARGER SCREW TAPS  | 63.11VC 15.00 TONS FURNISHING AND DELIVERING VARIOUS CASTINGS  | 63.11VC 15.00 TONS CASTINGS FURBING VARIOUS CASTINGS  
  | CTS INVITED TO THE MINIMBER AND DELIVERING VARIOUS CASTINGS TO TONS TO TONS FURNISHING AND DELIVERING VARIOUS CASTINGS   |
| 64.11EL WITHDRAWING AND REPLACING HOUSE SERVICES USING 1-1/2- INCH OR LARGER SCREW TAPS  64.12COEG  CUTTING AND OFFSETTING HOUSE SERVICE WATER CONNECTIONS (EQUAL TO OR GREATER THAN 3-INCH DIAMETER)  64.12ESEG  EXTENDING HOUSE SERVICE WATER CONNECTIONS (EQUAL TO OR GREATER THAN 3-INCH DIAMETER)  64.13WC12  FURNISHING, DELIVERING AND INSTALLING WET CONNECTION SLEEVE ON 12-INCH WATER MAIN PIPE WITH VARIOUS OUTLETS  65.11BR  65.11BR  65.21PS  65.21PS  825.00   | 64.12COEG CUTTING AND OFFSETTING HOUSE SERVICES USING 1-1/2- INCH OR LARGER SCREW TAPS 64.12COEG CUTTING AND OFFSETTING HOUSE SERVICE WATER CONNECTIONS (EQUAL TO OR GREATER THAN 3-INCH DIAMETER) 64.12ESEG EXTENDING HOUSE SERVICE WATER CONNECTIONS (EQUAL TO OR GREATER THAN 3-INCH DIAMETER) 64.13WC12 64.13WC12 FURNISHING, DELIVERING AND INSTALLING WET CONNECTION SLEEVE ON 12-INCH WATER MAIN PIPE WITH VARIOUS OUTLETS  | 64.12E.  WITHDRAWING AND REPLACING HOUSE SERVICES USING 1-1/2- INCH OR LARGER SCREW TAPS  64.12COEG  CUTTING AND OFFSETTING HOUSE SERVICE WATER CONNECTIONS (EQUAL TO OR GREATER THAN 3-INCH DIAMETER))  64.12ESEG  EXTENDING HOUSE SERVICE WATER CONNECTIONS (EQUAL TO OR GREATER THAN 3-INCH DIAMETER))  64.13WC12  FURNISHING, DELIVERING AND INSTALLING WET CONNECTION SLEEVE ON 12-INCH WATER MAIN PIPE WITH VARIOUS OUTLETS  SLEEVE ON 12-INCH WATER MAIN PIPE WITH VARIOUS OUTLETS  | 64.11EL WITHDRAWING AND REPLACING HOUSE SERVICES USING 1-1/2- INCH OR LARGER SCREW TAPS 64.12COEG CUTTING AND OFFSETTING HOUSE SERVICE WATER CONNECTIONS (EQUAL TO OR GREATER THAN 3-INCH DIAMETER) 64.12ESEG EXTENDING HOUSE SERVICE WATER CONNECTIONS (EQUAL TO OR GREATER THAN 3-INCH DIAMETER)   | 64.12COEG CUTTING AND OFFSETTING HOUSE SERVICES USING 1-1/2- INCH OR LARGER SCREW TAPS 64.12COEG CUTTING AND OFFSETTING HOUSE SERVICE WATER CONNECTIONS (EQUAL TO OR GREATER THAN 3-INCH DIAMETER) 64.12ESEG EXTENDING HOUSE SERVICE WATER CONNECTIONS (EQUAL TO OR GREATER THAN 3-INCH DIAMETER)  
   | 64.11EL WITHDRAWING AND REPLACING HOUSE SERVICES USING 1-1/2- INCH OR LARGER SCREW TAPS  64.12COEG CUTTING AND OFFSETTING HOUSE SERVICE WATER CONNECTIONS (EQUAL TO OR GREATER THAN 3-INCH DIAMETER)  64.12ESEG EXTENDING HOUSE SERVICE WATER CONNECTIONS (EQUAL TO OR GREATER THAN 3-INCH DIAMETER)   | 64.11EL WITHDRAWING AND REPLACING HOUSE SERVICES USING 1-1/2- INCH OR LARGER SCREW TAPS 64.12COEG CUTTING AND OFFSETTING HOUSE SERVICE WATER CONNECTIONS (EQUAL TO OR GREATER THAN 3-INCH DIAMETER) 64.12ESEG EXTENDING HOUSE SERVICE WATER CONNECTIONS (EQUAL TO OR GREATER THAN 3-INCH DIAMETER)   | 64.12COEG CUTTING AND OFFSETTING HOUSE SERVICES USING 1-1/2- INCH OR LARGER SCREW TAPS 64.12COEG CUTTING AND OFFSETTING HOUSE SERVICE WATER CONNECTIONS (EQUAL TO OR GREATER THAN 3-INCH DIAMETER) 64.12ESEG EXTENDING HOUSE SERVICE WATER CONNECTIONS (EQUAL TO OR GREATER THAN 3-INCH DIAMETER) GREATER THAN 3-INCH DIAMETER)  | 64.12EA WITHDRAWING AND REPLACING HOUSE SERVICES USING 1-1/2- INCH OR LARGER SCREW TAPS 64.12COEG CUTTING AND OFFSETTING HOUSE SERVICE WATER CONNECTIONS (EQUAL TO OR GREATER THAN 3-INCH DIAMETER) 64.12ESEG EXTENDING HOUSE SERVICE WATER CONNECTIONS (EQUAL TO OR GREATER THAN 3-INCH DIAMETER)   | 64.11EL WITHDRAWING AND REPLACING HOUSE SERVICES USING 1-1/2- INCH OR LARGER SCREW TAPS 64.12COEG CUTTING AND OFFSETTING HOUSE SERVICE WATER CONNECTIONS (EQUAL TO OR GREATER THAN 3-INCH DIAMETER) 64.12ESEG EXTENDING HOUSE SERVICE WATER CONNECTIONS (EQUAL TO OR EXTENDING HOUSE SERVICE WATER CONNECTIONS (EQUAL TO OR   
  | 64.12EACUTING AND OFFSETTING HOUSE SERVICES USING 1-1/2- INCH OR LARGER SCREW TAPS 64.12COEG CUTTING AND OFFSETTING HOUSE SERVICE WATER CONNECTIONS (EQUAL TO OR GREATER THAN 3-INCH DIAMETER) 64.12ESEG EXTENDING HOUSE SERVICE WATER CONNECTIONS (EQUAL TO OR  | WITHDRAWING AND REPLACING HOUSE SERVICES USING 1-1/2- INCH OR LARGER SCREW TAPS  64.12COEG  CUTTING AND OFFSETTING HOUSE SERVICE WATER CONNECTIONS (EQUAL TO OR GREATER THAN 3-INCH DIAMETER)  64.12ESEG  EXTENDING LOUISE SERVICE WATER CONNECTIONS (EQUAL TO OR GREATER THAN 3-INCH DIAMETER)  64.12ESEG  EXTENDING LOUISE SERVICE WATER CONNECTIONS (EQUAL TO OR GREATER THAN 3-INCH DIAMETER)  | 64.11EL WITHDRAWING AND REPLACING HOUSE SERVICES USING 1-1/2- INCH OR LARGER SCREW TAPS 64.12COEG CUTTING AND OFFSETTING HOUSE SERVICE WATER CONNECTIONS (EQUAL TO OR GREATER THAN 3-INCH DIAMETER) 64.12ESEG 10.00  
   | 64.11EL WITHDRAWING AND REPLACING HOUSE SERVICES USING 1-1/2- INCH OR LARGER SCREW TAPS 64.12COEG CUTTING AND OFFSETTING HOUSE SERVICE WATER
CONNECTIONS (EQUAL TO OR GREATER THAN 3-INCH DIAMETER) 64.12ESEG  | 64.11EL WITHDRAWING AND REPLACING HOUSE SERVICES USING 1-1/2- INCH OR LARGER SCREW TAPS 64.12COEG CUTTING AND OFFSETTING HOUSE SERVICE WATER CONNECTIONS (EQUAL TO OR GREATER THAN 3-INCH DIAMETER)  | WITHDRAWING AND REPLACING HOUSE SERVICES USING 1-1/2- INCH OR LARGER SCREW TAPS  64.12COEG  CUTTING AND OFFSETTING HOUSE SERVICE WATER CONNECTIONS (EQUAL TO OR GREATER THAN 3-INCH DIAMETER)  | 64.11EL WITHDRAWING AND REPLACING HOUSE SERVICES USING 1-1/2- INCH OR LARGER SCREW TAPS 64.12COEG CUTTING AND OFFSETTING HOUSE SERVICE WATER CONNECTIONS (EQUAL TO OR GREATER THAN 3-INCH DIAMETER)  
  | 64.11EL WITHDRAWING AND REPLACING HOUSE SERVICES USING 1-1/2- INCH OR LARGER SCREW TAPS 64.12COFG CUTTING AND OFFSETTING HOUSE SERVICE WATER CONNECTIONS (EQUAL TO OR GREATER THAN 3-INCH DIAMETER)  
   | 64.11EL WITHDRAWING AND REPLACING HOUSE SERVICES USING 1-1/2- INCH OR LARGER SCREW TAPS 64.12COEG CUTTING AND OFFSETTING HOUSE SERVICE WATER CONNECTIONS (EQUAL TO OR GREATER THAN 3-INCH DIAMETER)  | 64.11EL WITHDRAWING AND REPLACING HOUSE SERVICES USING 1-1/2- INCH OR LARGER SCREW TAPS 64.12COEG CUTTING AND OFFSETTING HOUSE SERVICE WATER CONNECTIONS (EQUAL TO OR GREATER THAN 3-INCH DIAMETER)  | WITHDRAWING AND REPLACING HOUSE SERVICES USING 1-1/2- INCH OR LARGER SCREW TAPS  64.12COEG  CUTTING AND OFFSETTING HOUSE SERVICE WATER CONNECTIONS  COUNTY OF COEFFETTING HOUSE SERVICE WATER CONNECTIONS   
  | 64.12COEG  64.12COEG  CUTTING AND OFFSETTING HOUSE SERVICES USING 1-1/2-  64.12COEG  CUTTING AND OFFSETTING HOUSE SERVICE WATER CONNECTIONS  | 64.11EL WITHDRAWING AND REPLACING HOUSE SERVICES USING 1-1/2- INCH OR LARGER SCREW TAPS 64.12COEG CUTTING AND OFFSETTING HOUSE SERVICE WATER CONNECTIONS   | 64.11EL WITHDRAWING AND REPLACING HOUSE SERVICES USING 1-1/2- INCH OR LARGER SCREW TAPS 64.12COEG  | 64.12COEG 5.00  64.12COEG 5.00   | 64.11EL 5.00 withdrawing and Replacing House services using 1-1/2-linch or Larger screw taps 64.12COEG 25.00   
   | 64.11EL WITHDRAWING AND REPLACING HOUSE SERVICES USING 1-1/2- INCH OR LARGER SCREW TAPS 64.12COFG  | 64.11EL WITHDRAWING AND REPLACING HOUSE SERVICES USING 1-1/2- INCH OR LARGER SCREW TAPS  | 64.11EL WITHDRAWING AND REPLACING HOUSE SERVICES USING 1-1/2- INCH OR LARGER SCREW TAPS  | 63.11VC 15.00 TONS FURBING VARIOUS CASTINGS  | 63.11VC TONS FURNISHING AND DELIVERING VARIOUS CASTINGS   
  | CE QUANTITIFY UNIT DOBLETS OF CONTROL OF CON |
| 64.11EL WITHDRAWING AND REPLACING HOUSE SERVICES USING 1-1/2- INCH OR LARGER SCREW TAPS  64.12COEG  CUTTING AND OFFSETTING HOUSE SERVICE WATER CONNECTIONS (EQUAL TO OR GREATER THAN 3-INCH DIAMETER)  64.12ESEG  EXTENDING HOUSE SERVICE WATER CONNECTIONS (EQUAL TO OR GREATER THAN 3-INCH DIAMETER)  64.13WC12  FURNISHING, DELIVERING AND INSTALLING WET CONNECTION SLEEVE ON 12-INCH WATER MAIN PIPE WITH VARIOUS OUTLETS  65.11BR  65.11BR  65.11BR  65.11BR  65.21PS  825.00  | 64.11EL WITHDRAWING AND REPLACING HOUSE SERVICES USING 1-1/2- INCH OR LARGER SCREW TAPS  64.12COEG CUTTING AND OFFSETTING HOUSE SERVICE WATER CONNECTIONS (EQUAL TO OR GREATER THAN 3-INCH DIAMETER)  64.12ESEG EXTENDING HOUSE SERVICE WATER CONNECTIONS (EQUAL TO OR GREATER THAN 3-INCH DIAMETER)  64.13WC12  64.13WC12  64.13WC12  64.13WC12  64.13WC12  64.13WC12  65.00  66.11 SERVICE WATER WAIN PREWITH VARIOUS OUTLETS  | 64.11EL WITHDRAWING AND REPLACING HOUSE SERVICES USING 1-1/2- INCH OR LARGER SCREW TAPS 64.12COEG CUTTING AND OFFSETTING HOUSE SERVICE WATER CONNECTIONS (EQUAL TO OR GREATER THAN 3-INCH DIAMETER) 64.12ESEG EXTENDING HOUSE SERVICE WATER CONNECTIONS (EQUAL TO OR GREATER THAN 3-INCH DIAMETER) 64.13WC12 FURNISHING, DELIVERING AND INSTALLING WET CONNECTION SLEEVE ON 12-INCH WÄTER MAIN PIPE WITH VARIOUS OUTLETS  SLEEVE ON 12-INCH WÄTER MAIN PIPE WITH VARIOUS OUTLETS   | 64.11EL WITHDRAWING AND REPLACING HOUSE SERVICES USING 1-1/2- INCH OR LARGER SCREW TAPS 64.12COEG CUTTING AND OFFSETTING HOUSE SERVICE WATER CONNECTIONS (EQUAL TO OR GREATER THAN 3-INCH DIAMETER) 64.12ESEG EXTENDING HOUSE SERVICE WATER CONNECTIONS (EQUAL TO OR GREATER THAN 3-INCH DIAMETER)   | 64.11EL WITHDRAWING AND REPLACING HOUSE SERVICES USING 1-1/2- INCH OR LARGER SCREW TAPS 64.12COEG CUTTING AND OFFSETTING HOUSE SERVICE WATER CONNECTIONS (EQUAL TO OR GREATER THAN 3-INCH DIAMETER) 64.12ESEG EXTENDING HOUSE SERVICE WATER CONNECTIONS (EQUAL TO OR GREATER THAN 3-INCH DIAMETER)   
   | 64.11EL WITHDRAWING AND REPLACING HOUSE SERVICES USING 1-1/2- INCH OR LARGER SCREW TAPS 64.12COEG CUTTING AND OFFSETTING HOUSE SERVICE WATER CONNECTIONS (EQUAL TO OR GREATER THAN 3-INCH DIAMETER) 64.12ESEG EXTENDING HOUSE SERVICE WATER CONNECTIONS (EQUAL TO OR GREATER THAN 3-INCH DIAMETER)   | 64.11EL WITHDRAWING AND REPLACING HOUSE SERVICES USING 1-1/2- INCH OR LARGER SCREW TAPS 64.12COEG CUTTING AND OFFSETTING HOUSE SERVICE WATER CONNECTIONS (EQUAL TO OR GREATER THAN 3-INCH DIAMETER) 64.12ESEG EXTENDING HOUSE SERVICE WATER CONNECTIONS (EQUAL TO OR GREATER THAN 3-INCH DIAMETER)   | 64.11EL WITHDRAWING AND REPLACING HOUSE SERVICES USING 1-1/2- INCH OR LARGER SCREW TAPS 64.12COEG CUTTING AND OFFSETTING HOUSE SERVICE WATER CONNECTIONS (EQUAL TO OR GREATER THAN 3-INCH DIAMETER) 64.12ESEG EXTENDING HOUSE SERVICE WATER CONNECTIONS (EQUAL TO OR GREATER THAN 3-INCH DIAMETER) GREATER THAN 3-INCH DIAMETER)   | 64.11EL WITHDRAWING AND REPLACING HOUSE SERVICES USING 1-1/2- INCH OR LARGER SCREW TAPS 64.12COEG CUTTING AND OFFSETTING HOUSE SERVICE WATER CONNECTIONS (EQUAL TO OR GREATER THAN 3-INCH DIAMETER) 64.12ESEG EXTENDING HOUSE SERVICE WATER CONNECTIONS (EQUAL TO OR GREATER THAN 3-INCH DIAMETER)   | 64.11EL WITHDRAWING AND REPLACING HOUSE SERVICES USING 1-1/2- INCH OR LARGER SCREW TAPS 64.12COEG CUTTING AND OFFSETTING HOUSE SERVICE WATER CONNECTIONS (EQUAL TO OR GREATER THAN 3-INCH DIAMETER) 64.12ESEG EXTENDING HOUSE SERVICE WATER CONNECTIONS (EQUAL TO OR EXTENDING HOUSE SERVICE WATER CONNECTIONS (EQUAL TO OR   
  | 64.11EL WITHDRAWING AND REPLACING HOUSE SERVICES USING 1-1/2- INCH OR LARGER SCREW TAPS 64.12COEG CUTTING AND OFFSETTING HOUSE SERVICE WATER CONNECTIONS (EQUAL TO OR GREATER THAN 3-INCH DIAMETER) 64.12ESEG EXTENDING HOUSE SERVICE WATER CONNECTIONS (EQUAL TO OR   | 64.11EL WITHDRAWING AND REPLACING HOUSE SERVICES USING 1-1/2- INCH OR LARGER SCREW TAPS 64.12COEG CUTTING AND OFFSETTING HOUSE SERVICE WATER CONNECTIONS (EQUAL TO OR GREATER THAN 3-INCH DIAMETER) 64.12ESEG 64.12ESEG 64.12ESEG  | 64.11EL WITHDRAWING AND REPLACING HOUSE SERVICES USING 1-1/2- INCH OR LARGER SCREW TAPS 64.12COEG CUTTING AND OFFSETTING HOUSE SERVICE WATER CONNECTIONS (EQUAL TO OR GREATER THAN 3-INCH DIAMETER) 64.12ESEG 10.00  
   | 64.11EL WITHDRAWING AND REPLACING HOUSE SERVICES USING 1-1/2- INCH OR LARGER SCREW TAPS 64.12COEG CUTTING AND OFFSETTING HOUSE SERVICE WATER
CONNECTIONS (EQUAL TO OR GREATER THAN 3-INCH DIAMETER) 64.12ESEG  | 64.11EL WITHDRAWING AND REPLACING HOUSE SERVICES USING 1-1/2- INCH OR LARGER SCREW TAPS 64.12COEG CUTTING AND OFFSETTING HOUSE SERVICE WATER CONNECTIONS (EQUAL TO OR GREATER THAN 3-INCH DIAMETER)  | WITHDRAWING AND REPLACING HOUSE SERVICES USING 1-1/2- INCH OR LARGER SCREW TAPS  64.12COEG  CUTTING AND OFFSETTING HOUSE SERVICE WATER CONNECTIONS (EQUAL TO OR GREATER THAN 3-INCH DIAMETER)  | 64.11EL WITHDRAWING AND REPLACING HOUSE SERVICES USING 1-1/2- INCH OR LARGER SCREW TAPS 64.12COEG CUTTING AND OFFSETTING HOUSE SERVICE WATER CONNECTIONS (EQUAL TO OR GREATER THAN 3-INCH DIAMETER)  
  | 64.11EL WITHDRAWING AND REPLACING HOUSE SERVICES USING 1-1/2- INCH OR LARGER SCREW TAPS 64.12COEG CUTTING AND OFFSETTING HOUSE SERVICE WATER CONNECTIONS (EQUAL TO OR GREATER THAN 3-INCH DIAMETER)  
   | 64.11EL WITHDRAWING AND REPLACING HOUSE SERVICES USING 1-1/2- INCH OR LARGER SCREW TAPS 64.12COEG CUTTING AND OFFSETTING HOUSE SERVICE WATER CONNECTIONS (EQUAL TO OR GREATER THAN 3-INCH DIAMETER)  | 64.11EL WITHDRAWING AND REPLACING HOUSE SERVICES USING 1-1/2- INCH OR LARGER SCREW TAPS 64.12COEG CUTTING AND OFFSETTING HOUSE SERVICE WATER CONNECTIONS (EQUAL TO OR GREATER THAN 3-INCH DIAMETER)  | 64.11EL WITHDRAWING AND REPLACING HOUSE SERVICES USING 1-1/2- INCH OR LARGER SCREW TAPS 64.12COEG CUTTING AND OFFSETTING HOUSE SERVICE WATER CONNECTIONS  
  | 64.11EL WITHDRAWING AND REPLACING HOUSE SERVICES USING 1-1/2- INCH OR LARGER SCREW TAPS 64.12COEG CUTTING AND OFFSETTING HOUSE SERVICE WATER CONNECTIONS   | 64.11EL WITHDRAWING AND REPLACING HOUSE SERVICES USING 1-1/2- INCH OR LARGER SCREW TAPS 64.12COEG CUTTING AND OFFSETTING HOUSE SERVICE WATER CONNECTIONS   | 64.11EL WITHDRAWING AND REPLACING HOUSE SERVICES USING 1-1/2- INCH OR LARGER SCREW TAPS 64.12COEG  | 64.11EL WITHDRAWING AND REPLACING HOUSE SERVICES USING 1-1/2- INCH OR LARGER SCREW TAPS 64.12COEG 25.00  | 64.11EL WITHDRAWING AND REPLACING HOUSE SERVICES USING 1-1/2- INCH OR LARGER SCREW TAPS 64.12COEG 25.00  
   | 64.11EL WITHDRAWING AND REPLACING HOUSE SERVICES USING 1-1/2- INCH OR LARGER SCREW TAPS 64.12COFG  | 64.11EL WITHDRAWING AND REPLACING HOUSE SERVICES USING 1-1/2- INCH OR LARGER SCREW TAPS  | 64.11EL WITHDRAWING AND REPLACING HOUSE SERVICES USING 1-1/2- INCH OR LARGER SCREW TAPS  | 63.11VC 15.00 TONS FUNERING VARIOUS CASTINGS   | 63.11VC TONS FURNISHING AND DELIVERING VARIOUS CASTINGS   
  | CHARLEM NUMBER ON DELIVERING VARIOUS CASTINGS 15.00 TONS CONTRACT  |
| 64.11EL WITHDRAWING AND REPLACING HOUSE SERVICES USING 1-1/2- INCH OR LARGER SCREW TAPS 64.12COEG CUTTING AND OFFSETTING HOUSE SERVICE WATER CONNECTIONS (EQUAL TO OR GREATER THAN 3-INCH DIAMETER) 64.12ESEG EXTENDING HOUSE SERVICE WATER CONNECTIONS (EQUAL TO OR GREATER THAN 3-INCH DIAMETER) 64.13WC12 GREATER THAN 3-INCH DIAMETER) 64.13WC12 FURNISHING, DELIVERING AND INSTALLING WET CONNECTION SLEEVE ON 12-INCH WATER MAIN PIPE WITH VARIOUS OUTLETS 65.11BR 65.11BR FURNISHING, DELIVERING AND INSTALLING BANDS, RODS, WASHERS, ETC., COMPLETE, FOR RESTRAINING, JOINTS 65.21PS   | 64.11EL WITHDRAWING AND REPLACING HOUSE SERVICES USING 1-1/2- INCH OR LARGER SCREW TAPS 64.12COEG CUTTING AND OFFSETTING HOUSE SERVICE WATER CONNECTIONS (EQUAL TO OR GREATER THAN 3-INCH DIAMETER) 64.12ESEG EXTENDING HOUSE SERVICE WATER CONNECTIONS (EQUAL TO OR GREATER THAN 3-INCH DIAMETER) 64.13WC12 64.13WC12 FURNISHING, DELIVERING AND INSTALLING WET CONNECTION SLEEVE ON 12-INCH WATER MAIN PIPE WITH VARIOUS OUTLETS   | 64.11EL WITHDRAWING AND REPLACING HOUSE SERVICES USING 1-1/2- INCH OR LARGER SCREW TAPS 64.12COEG CUTTING AND OFFSETTING HOUSE SERVICE WATER CONNECTIONS (EQUAL TO OR GREATER THAN 3-INCH DIAMETER) 64.12ESEG EXTENDING HOUSE SERVICE WATER CONNECTIONS (EQUAL TO OR GREATER THAN 3-INCH DIAMETER) 64.13WC12 FURNISHING, DELIVERING AND INSTALLING WET CONNECTION SLEEVE ON 12-INCH WATER MAIN PIPE WITH VARIOUS OUTLETS  SLEEVE ON 12-INCH WATER MAIN PIPE WITH VARIOUS OUTLETS   | 64.11EL WITHDRAWING AND REPLACING HOUSE SERVICES USING 1-1/2- INCH OR LARGER SCREW TAPS 64.12COEG CUTTING AND OFFSETTING HOUSE SERVICE WATER CONNECTIONS (EQUAL TO OR GREATER THAN 3-INCH DIAMETER) 64.12ESEG EXTENDING HOUSE SERVICE WATER CONNECTIONS (EQUAL TO OR GREATER THAN 3-INCH DIAMETER)   | 64.11EL WITHDRAWING AND REPLACING HOUSE SERVICES USING 1-1/2- INCH OR LARGER SCREW TAPS 64.12COEG CUTTING AND OFFSETTING HOUSE SERVICE WATER CONNECTIONS (EQUAL TO OR GREATER THAN 3-INCH DIAMETER)  64.12ESEG EXTENDING HOUSE SERVICE WATER CONNECTIONS (EQUAL TO OR GREATER THAN 3-INCH DIAMETER)  
   | 64.11EL WITHDRAWING AND REPLACING HOUSE SERVICES USING 1-1/2- INCH OR LARGER SCREW TAPS 64.12COEG CUTTING AND OFFSETTING HOUSE SERVICE WATER CONNECTIONS (EQUAL TO OR GREATER THAN 3-INCH DIAMETER) 64.12ESEG EXTENDING HOUSE SERVICE WATER CONNECTIONS (EQUAL TO OR GREATER THAN 3-INCH DIAMETER)   | 64.11EL WITHDRAWING AND REPLACING HOUSE SERVICES USING 1-1/2- INCH OR LARGER SCREW TAPS 64.12COEG CUTTING AND OFFSETTING HOUSE SERVICE WATER CONNECTIONS (EQUAL TO OR GREATER THAN 3-INCH DIAMETER) 64.12ESEG EXTENDING HOUSE SERVICE WATER CONNECTIONS (EQUAL TO OR GREATER THAN 3-INCH DIAMETER)   | 64.11EL WITHDRAWING AND REPLACING HOUSE SERVICES USING 1-1/2- INCH OR LARGER SCREW TAPS 64.12COEG CUTTING AND OFFSETTING HOUSE SERVICE WATER CONNECTIONS (EQUAL TO OR GREATER THAN 3-INCH DIAMETER) 64.12ESEG EXTENDING HOUSE SERVICE WATER CONNECTIONS (EQUAL TO OR GREATER THAN 3-INCH DIAMETER) GREATER THAN 3-INCH DIAMETER)   | 64.11EL WITHDRAWING AND REPLACING HOUSE SERVICES USING 1-1/2- INCH OR LARGER SCREW TAPS 64.12COEG CUTTING AND OFFSETTING HOUSE SERVICE WATER CONNECTIONS (EQUAL TO OR GREATER THAN 3-INCH DIAMETER) 64.12ESEG EXTENDING HOUSE SERVICE WATER CONNECTIONS (EQUAL TO OR GREATER THAN 3-INCH DIAMETER)   | 64.11EL WITHDRAWING AND REPLACING HOUSE SERVICES USING 1-1/2- INCH OR LARGER SCREW TAPS 64.12COEG CUTTING AND OFFSETTING HOUSE SERVICE WATER CONNECTIONS (EQUAL TO OR GREATER THAN 3-INCH DIAMETER) 64.12ESEG EXTENDING HOUSE SERVICE WATER CONNECTIONS (EQUAL TO OR EXTENDING HOUSE SERVICE WATER CONNECTIONS (EQUAL TO OR   
  | 64.11EL WITHDRAWING AND REPLACING HOUSE SERVICES USING 1-1/2- INCH OR LARGER SCREW TAPS 64.12COEG CUTTING AND OFFSETTING HOUSE SERVICE WATER CONNECTIONS (EQUAL TO OR GREATER THAN 3-INCH DIAMETER) 64.12ESEG EXTENDING HOUSE SERVICE WATER CONNECTIONS (EQUAL TO OR   | 64.11EL WITHDRAWING AND REPLACING HOUSE SERVICES USING 1-1/2- INCH OR LARGER SCREW TAPS 64.12COEG CUTTING AND OFFSETTING HOUSE SERVICE WATER CONNECTIONS (EQUAL TO OR GREATER THAN 3-INCH DIAMETER) 64.12ESEG 64.12ESEG 64.12ESEG  | 64.11EL WITHDRAWING AND REPLACING HOUSE SERVICES USING 1-1/2- INCH OR LARGER SCREW TAPS 64.12COEG CUTTING AND OFFSETTING HOUSE SERVICE WATER CONNECTIONS (EQUAL TO OR GREATER THAN 3-INCH DIAMETER) 64.12ESEG 10.00  
   | 64.11EL WITHDRAWING AND REPLACING HOUSE SERVICES USING 1-1/2- INCH OR LARGER SCREW TAPS 64.12COEG CUTTING AND OFFSETTING HOUSE SERVICE WATER
CONNECTIONS (EQUAL TO OR GREATER THAN 3-INCH DIAMETER) 64.12ESEG  | 64.11EL WITHDRAWING AND REPLACING HOUSE SERVICES USING 1-1/2- INCH OR LARGER SCREW TAPS 64.12COEG CUTTING AND OFFSETTING HOUSE SERVICE WATER CONNECTIONS (EQUAL TO OR GREATER THAN 3-INCH DIAMETER)  | 64.11EL WITHDRAWING AND REPLACING HOUSE SERVICES USING 1-1/2- INCH OR LARGER SCREW TAPS 64.12COEG CUTTING AND OFFSETTING HOUSE SERVICE WATER CONNECTIONS (EQUAL TO OR GREATER THAN 3-INCH DIAMETER)  | 64.11EL WITHDRAWING AND REPLACING HOUSE SERVICES USING 1-1/2- INCH OR LARGER SCREW TAPS 64.12COEG CUTTING AND OFFSETTING HOUSE SERVICE WATER CONNECTIONS (EQUAL TO OR GREATER THAN 3-INCH DIAMETER)  
  | 64.11EL WITHDRAWING AND REPLACING HOUSE SERVICES USING 1-1/2- INCH OR LARGER SCREW TAPS 64.12COEG CUTTING AND OFFSETTING HOUSE SERVICE WATER CONNECTIONS (EQUAL TO OR GREATER THAN 3-INCH DIAMETER)  
   | 64.11EL WITHDRAWING AND REPLACING HOUSE SERVICES USING 1-1/2- INCH OR LARGER SCREW TAPS 64.12COEG CUTTING AND OFFSETTING HOUSE SERVICE WATER CONNECTIONS (EQUAL TO OR GREATER THAN 3-INCH DIAMETER))   | 64.11EL WITHDRAWING AND REPLACING HOUSE SERVICES USING 1-1/2- INCH OR LARGER SCREW TAPS 64.12COEG CUTTING AND OFFSETTING HOUSE SERVICE WATER CONNECTIONS (EQUAL TO OR GREATER THAN 3-INCH DIAMETER)  | 64.11EL WITHDRAWING AND REPLACING HOUSE SERVICES USING 1-1/2- INCH OR LARGER SCREW TAPS 64.12COEG CUTTING AND OFFSETTING HOUSE SERVICE WATER CONNECTIONS  
  | 64.11EL WITHDRAWING AND REPLACING HOUSE SERVICES USING 1-1/2- INCH OR LARGER SCREW TAPS 64.12COEG CUTTING AND OFFSETTING HOUSE SERVICE WATER CONNECTIONS   | 64.11EL WITHDRAWING AND REPLACING HOUSE SERVICES USING 1-1/2- INCH OR LARGER SCREW TAPS 64.12COEG CUTTING AND OFFSETTING HOUSE SERVICE WATER CONNECTIONS   | 64.11EL WITHDRAWING AND REPLACING HOUSE SERVICES USING 1-1/2- INCH OR LARGER SCREW TAPS 64.12COEG  | 64.11EL 5.00 withdrawing and Replacing House services using 1-1/2-inch or larger screw taps 64.12COEG 25.00  | 64.12COEG 5.00 5.00 64.12COEG 5.00 5.00 5.00   
   | 64.11EL WITHDRAWING AND REPLACING HOUSE SERVICES USING 1-1/2- INCH OR LARGER SCREW TAPS 64.12COFG  | 64.11EL 5.00 withdrawing and Replacing House Services Using 1-1/2- inch or larger screw Taps   | 64.11EL WITHDRAWING AND REPLACING HOUSE SERVICES USING 1-1/2- INCH OR LARGER SCREW TAPS  | 63.11VC TONS FUND DELIMENTS CASTINGS   | 63.11VC TONS FURNISHING VARIOUS CASTINGS  
  | CTS ITEM NUMBER AND DELIVER AND DELIVERING VARIOUS CASTINGS  FURNISHING AND DELIVERING VARIOUS CASTINGS  |
| 64.11EL WITHDRAWING AND REPLACING HOUSE SERVICES USING 1-1/2- INCH OR LARGER SCREW TAPS  64.12COEG CUTTING AND OFFSETTING HOUSE SERVICE WATER CONNECTIONS (EQUAL TO OR GREATER THAN 3-INCH DIAMETER)  64.12ESEG EXTENDING HOUSE SERVICE WATER CONNECTIONS (EQUAL TO OR GREATER THAN 3-INCH DIAMETER)  64.13WC12 FURNISHING, DELIVERING AND INSTALLING WET CONNECTION SLEEVE ON 12-INCH WATER MAIN PIPE WITH VARIOUS OUTLETS  65.11BR FURNISHING, DELIVERING AND INSTALLING BANDS, RODS, WASHERS, ETC., COMPLETE, FOR RESTRAINING, JOINTS  65.21PS  66.21PS   | 64.11EL WITHDRAWING AND REPLACING HOUSE SERVICES USING 1-1/2- INCH OR LARGER SCREW TAPS  64.12COEG CUTTING AND OFFSETTING HOUSE SERVICE WATER CONNECTIONS (EQUAL TO OR GREATER THAN 3-INCH DIAMETER)  64.12ESEG EXTENDING HOUSE SERVICE WATER CONNECTIONS (EQUAL TO OR GREATER THAN 3-INCH DIAMETER)  64.13WC12  64.13WC12 FURNISHING, DELIVERING AND INSTALLING WET CONNECTION SLEEVE ON 12-INCH WATER MAIN PIPE WITH VARIOUS OUTLETS   | 64.11EL WITHDRAWING AND REPLACING HOUSE SERVICES USING 1-1/2- INCH OR LARGER SCREW TAPS 64.12COEG CUTTING AND OFFSETTING HOUSE SERVICE WATER CONNECTIONS (EQUAL TO OR GREATER THAN 3-INCH DIAMETER) 64.12ESEG EXTENDING HOUSE SERVICE WATER CONNECTIONS (EQUAL TO OR GREATER THAN 3-INCH DIAMETER) 64.13WC12 FURNISHING, DELIVERING AND INSTALLING WET CONNECTION SLEEVE ON 12-INCH WATER MAIN PIPE WITH VARIOUS OUTLETS  SLEEVE ON 12-INCH WATER MAIN PIPE WITH VARIOUS OUTLETS   | 64.11EL WITHDRAWING AND REPLACING HOUSE SERVICES USING 1-1/2- INCH OR LARGER SCREW TAPS 64.12COEG CUTTING AND OFFSETTING HOUSE SERVICE WATER CONNECTIONS (EQUAL TO OR GREATER THAN 3-INCH DIAMETER) 64.12ESEG EXTENDING HOUSE SERVICE WATER CONNECTIONS (EQUAL TO OR GREATER THAN 3-INCH DIAMETER) 64.12ESEG EXTENDING HOUSE SERVICE WATER CONNECTIONS (EQUAL TO OR GREATER THAN 3-INCH DIAMETER)  | 64.11EL WITHDRAWING AND REPLACING HOUSE SERVICES USING 1-1/2- INCH OR LARGER SCREW TAPS 64.12COEG CUTTING AND OFFSETTING HOUSE SERVICE WATER CONNECTIONS (EQUAL TO OR GREATER THAN 3-INCH DIAMETER) 64.12ESEG EXTENDING HOUSE SERVICE WATER CONNECTIONS (EQUAL TO OR GREATER THAN 3-INCH DIAMETER)   
   | 64.11EL WITHDRAWING AND REPLACING HOUSE SERVICES USING 1-1/2- INCH OR LARGER SCREW TAPS 64.12COEG CUTTING AND OFFSETTING HOUSE SERVICE WATER CONNECTIONS (EQUAL TO OR GREATER THAN 3-INCH DIAMETER) 64.12ESEG EXTENDING HOUSE SERVICE WATER CONNECTIONS (EQUAL TO OR GREATER THAN 3-INCH DIAMETER)   | 64.11EL WITHDRAWING AND REPLACING HOUSE SERVICES USING 1-1/2- INCH OR LARGER SCREW TAPS 64.12COEG CUTTING AND OFFSETTING HOUSE SERVICE WATER CONNECTIONS (EQUAL TO OR GREATER THAN 3-INCH DIAMETER) 64.12ESEG EXTENDING HOUSE SERVICE WATER CONNECTIONS (EQUAL TO OR GREATER THAN 3-INCH DIAMETER)   | 64.11EL WITHDRAWING AND REPLACING HOUSE SERVICES USING 1-1/2- INCH OR LARGER SCREW TAPS 64.12COEG CUTTING AND OFFSETTING HOUSE SERVICE WATER CONNECTIONS (EQUAL TO OR GREATER THAN 3-INCH DIAMETER)  64.12ESEG EXTENDING HOUSE SERVICE WATER CONNECTIONS (EQUAL TO OR GREATER THAN 3-INCH DIAMETER)  | 64.11EL WITHDRAWING AND REPLACING HOUSE SERVICES USING 1-1/2- INCH OR LARGER SCREW TAPS 64.12COEG CUTTING AND OFFSETTING HOUSE SERVICE WATER CONNECTIONS (EQUAL TO OR GREATER THAN 3-INCH DIAMETER) 64.12ESEG EXTENDING HOUSE SERVICE WATER CONNECTIONS (EQUAL TO OR GREATER THAN 3-INCH DIAMETER)   | 64.11EL WITHDRAWING AND REPLACING HOUSE SERVICES USING 1-1/2- INCH OR LARGER SCREW TAPS 64.12COEG CUTTING AND OFFSETTING HOUSE SERVICE WATER CONNECTIONS (EQUAL TO OR GREATER THAN 3-INCH DIAMETER) 64.12ESEG EXTENDING HOUSE SERVICE WATER CONNECTIONS (EQUAL TO OR EXTENDING HOUSE SERVICE WATER CONNECTIONS (EQUAL TO OR   
  | 64.11EL WITHDRAWING AND REPLACING HOUSE SERVICES USING 1-1/2- INCH OR LARGER SCREW TAPS 64.12COEG CUTTING AND OFFSETTING HOUSE SERVICE WATER CONNECTIONS (EQUAL TO OR GREATER THAN 3-INCH DIAMETER)  64.12ESEG EXTENDING HOUSE SERVICE WATER CONNECTIONS (EQUAL TO OR  | 64.11EL WITHDRAWING AND REPLACING HOUSE SERVICES USING 1-1/2- INCH OR LARGER SCREW TAPS  64.12COEG  CUTTING AND OFFSETTING HOUSE SERVICE WATER CONNECTIONS  (EQUAL TO OR GREATER THAN 3-INCH DIAMETER)  64.12ESEG  EXTENDING LIVING SERVICE WATER CONNECTIONS  (EQUAL TO OR GREATER THAN 3-INCH DIAMETER)  10.00   | 64.11EL WITHDRAWING AND REPLACING HOUSE SERVICES USING 1-1/2- INCH OR LARGER SCREW TAPS 64.12COEG CUTTING AND OFFSETTING HOUSE SERVICE WATER CONNECTIONS (EQUAL TO OR GREATER THAN 3-INCH DIAMETER) 64.12ESEG  
   | 64.11EL WITHDRAWING AND REPLACING HOUSE SERVICES USING 1-1/2- INCH OR LARGER SCREW TAPS 64.12COEG CUTTING AND OFFSETTING HOUSE SERVICE WATER
CONNECTIONS (EQUAL TO OR GREATER THAN 3-INCH DIAMETER) 64.12ESEG  | 64.11EL WITHDRAWING AND REPLACING HOUSE SERVICES USING 1-1/2- INCH OR LARGER SCREW TAPS 64.12COEG CUTTING AND OFFSETTING HOUSE SERVICE WATER CONNECTIONS (EQUAL TO OR GREATER THAN 3-INCH DIAMETER)  | 64.11EL WITHDRAWING AND REPLACING HOUSE SERVICES USING 1-1/2- INCH OR LARGER SCREW TAPS 64.12COEG CUTTING AND OFFSETTING HOUSE SERVICE WATER CONNECTIONS (EQUAL TO OR GREATER THAN 3-INCH DIAMETER)  | 64.11EL WITHDRAWING AND REPLACING HOUSE SERVICES USING 1-1/2- INCH OR LARGER SCREW TAPS 64.12COEG CUTTING AND OFFSETTING HOUSE SERVICE WATER CONNECTIONS (EQUAL TO OR GREATER THAN 3-INCH DIAMETER)  
  | 64.11EL WITHDRAWING AND REPLACING HOUSE SERVICES USING 1-1/2- INCH OR LARGER SCREW TAPS 64.12COEG CUTTING AND OFFSETTING HOUSE SERVICE WATER CONNECTIONS (EQUAL TO OR GREATER THAN 3-INCH DIAMETER))   
   | 64.11EL WITHDRAWING AND REPLACING HOUSE SERVICES USING 1-1/2- INCH OR LARGER SCREW TAPS  64.12COEG  CUTTING AND OFFSETTING HOUSE SERVICE WATER CONNECTIONS (EQUAL TO OR GREATER THAN 3-INCH DIAMETER)  | 64.11EL WITHDRAWING AND REPLACING HOUSE SERVICES USING 1-1/2- INCH OR LARGER SCREW TAPS 64.12COEG CUTTING AND OFFSETTING HOUSE SERVICE WATER CONNECTIONS (EQUAL TO OR GREATER THAN 3-INCH DIAMETER)  | 64.11EL WITHDRAWING AND REPLACING HOUSE SERVICES USING 1-1/2- INCH OR LARGER SCREW TAPS 64.12COEG CUTTING AND OFFSETTING HOUSE SERVICE WATER CONNECTIONS  
  | 64.11EL WITHDRAWING AND REPLACING HOUSE SERVICES USING 1-1/2- INCH OR LARGER SCREW TAPS 64.12COEG CUTTING AND OFFSETTING HOUSE SERVICE WATER CONNECTIONS   | 64.11EL WITHDRAWING AND REPLACING HOUSE SERVICES USING 1-1/2- INCH OR LARGER SCREW TAPS 64.12COEG CUTTING AND OFFSETTING HOUSE SERVICE WATER CONNECTIONS   | 64.11EL WITHDRAWING AND REPLACING HOUSE SERVICES USING 1-1/2- INCH OR LARGER SCREW TAPS 64.12COEG  | 64.11EL WITHDRAWING AND REPLACING HOUSE SERVICES USING 1-1/2- INCH OR LARGER SCREW TAPS 64.12COEG  | 64.11EL WITHDRAWING AND REPLACING HOUSE SERVICES USING 1-1/2- INCH OR LARGER SCREW TAPS 64.12COEG 25.00  
   | 64.11EL 5.00 WITHDRAWING AND REPLACING HOUSE SERVICES USING 1-1/2- INCH OR LARGER SCREW TAPS 64.12COFG   | 64.11EL WITHDRAWING AND REPLACING HOUSE SERVICES USING 1-1/2- INCH OR LARGER SCREW TAPS  | 64.11EL WITHDRAWING AND REPLACING HOUSE SERVICES USING 1-1/2- INCH OR LARGER SCREW TAPS  | 63.11VC 15.00 TONS   | 63.11VC 15.00 TONS 15.00 TONS 15.00 TONS  
  | CHARLOWING AND DESCRIPTION OF QUANTITY UNIT FOUNTS CTS F   |
| 64.12COEG CUTING AND OFFSETTING HOUSE SERVICES USING 1-1/2- INCH OR LARGER SCREW TAPS 64.12COEG CUTING AND OFFSETTING HOUSE SERVICE WATER CONNECTIONS (EQUAL TO OR GREATER THAN 3-INCH DIAMETER) 64.12ESEG EXTENDING HOUSE SERVICE WATER CONNECTIONS (EQUAL TO OR GREATER THAN 3-INCH DIAMETER) 64.13WC12 FURNISHING, DELIVERING AND INSTALLING WET CONNECTION SLEEVE ON 12-INCH WATER MAIN PIPE WITH VARIOUS OUTLETS 65.11BR 65.11BR FURNISHING, DELIVERING AND INSTALLING BANDS, RODS, WASHERS, ETC., COMPLETE, FOR RESTRAINING, JOINTS 65.21PS  | 64.11EL WITHDRAWING AND REPLACING HOUSE SERVICES USING 1-1/2- INCH OR LARGER SCREW TAPS  64.12COEG CUTTING AND OFFSETTING HOUSE SERVICE WATER CONNECTIONS (EQUAL TO OR GREATER THAN 3-INCH DIAMETER)  64.12ESEG EXTENDING HOUSE SERVICE WATER CONNECTIONS (EQUAL TO OR GREATER THAN 3-INCH DIAMETER)  64.13WC12 FURNISHING, DELIVERING AND INSTALLING WET CONNECTION SLEEVE ON 12-INCH WATER MAIN PIPE WITH VARIOUS OUTLETS  | 64.11EL WITHDRAWING AND REPLACING HOUSE SERVICES USING 1-1/2- INCH OR LARGER SCREW TAPS 64.12COEG CUTTING AND OFFSETTING HOUSE SERVICE WATER CONNECTIONS (EQUAL TO OR GREATER THAN 3-INCH DIAMETER) 64.12ESEG EXTENDING HOUSE SERVICE WATER CONNECTIONS (EQUAL TO OR GREATER THAN 3-INCH DIAMETER) 64.13WC12 FURNISHING, DELIVERING AND INSTALLING WET CONNECTION SLEEVE ON 12-INCH WÄTER MAIN PIPE WITH VARIOUS OUTLETS  SLEEVE ON 12-INCH WÄTER MAIN PIPE WITH VARIOUS OUTLETS   | 64.11EL WITHDRAWING AND REPLACING HOUSE SERVICES USING 1-1/2- INCH OR LARGER SCREW TAPS 64.12COEG CUTTING AND OFFSETTING HOUSE SERVICE WATER CONNECTIONS (EQUAL TO OR GREATER THAN 3-INCH DIAMETER) 64.12ESEG EXTENDING HOUSE SERVICE WATER CONNECTIONS (EQUAL TO OR GREATER THAN 3-INCH DIAMETER) 64.12ESEG EXTENDING HOUSE SERVICE WATER CONNECTIONS (EQUAL TO OR GREATER THAN 3-INCH DIAMETER)  | 64.11EL WITHDRAWING AND REPLACING HOUSE SERVICES USING 1-1/2- INCH OR LARGER SCREW TAPS 64.12COEG CUTTING AND OFFSETTING HOUSE SERVICE WATER CONNECTIONS (EQUAL TO OR GREATER THAN 3-INCH DIAMETER) 64.12ESEG EXTENDING HOUSE SERVICE WATER CONNECTIONS (EQUAL TO OR GREATER THAN 3-INCH DIAMETER)   
   | 64.11EL WITHDRAWING AND REPLACING HOUSE SERVICES USING 1-1/2- INCH OR LARGER SCREW TAPS 64.12COEG CUTTING AND OFFSETTING HOUSE SERVICE WATER CONNECTIONS (EQUAL TO OR GREATER THAN 3-INCH DIAMETER) 64.12ESEG EXTENDING HOUSE SERVICE WATER CONNECTIONS (EQUAL TO OR GREATER THAN 3-INCH DIAMETER)   | 64.11EL WITHDRAWING AND REPLACING HOUSE SERVICES USING 1-1/2- INCH OR LARGER SCREW TAPS 64.12COEG CUTTING AND OFFSETTING HOUSE SERVICE WATER CONNECTIONS (EQUAL TO OR GREATER THAN 3-INCH DIAMETER) 64.12ESEG EXTENDING HOUSE SERVICE WATER CONNECTIONS (EQUAL TO OR GREATER THAN 3-INCH DIAMETER)   | 64.11EL WITHDRAWING AND REPLACING HOUSE SERVICES USING 1-1/2- INCH OR LARGER SCREW TAPS  64.12COEG CUTTING AND OFFSETTING HOUSE SERVICE WATER CONNECTIONS (EQUAL TO OR GREATER THAN 3-INCH DIAMETER)  64.12ESEG EXTENDING HOUSE SERVICE WATER CONNECTIONS (EQUAL TO OR GREATER THAN 3-INCH DIAMETER)   | 64.11EL WITHDRAWING AND REPLACING HOUSE SERVICES USING 1-1/2- INCH OR LARGER SCREW TAPS  64.12COEG  CUTTING AND OFFSETTING HOUSE SERVICE WATER CONNECTIONS  (EQUAL TO OR GREATER THAN 3-INCH DIAMETER)  64.12ESEG  EXTENDING HOUSE SERVICE WATER CONNECTIONS (EQUAL TO OR GREATER THAN 3-INCH DIAMETER)  | 64.11EL WITHDRAWING AND REPLACING HOUSE SERVICES USING 1-1/2- INCH OR LARGER SCREW TAPS 64.12COEG CUTTING AND OFFSETTING HOUSE SERVICE WATER CONNECTIONS (EQUAL TO OR GREATER THAN 3-INCH DIAMETER) 64.12ESEG EXTENDING HOUSE SERVICE WATER CONNECTIONS (EQUAL TO OR EXTENDING HOUSE SERVICE WATER CONNECTIONS (EQUAL TO OR   
  | 64.11EL WITHDRAWING AND REPLACING HOUSE SERVICES USING 1-1/2- INCH OR LARGER SCREW TAPS  64.12COEG CUTTING AND OFFSETTING HOUSE SERVICE WATER CONNECTIONS (EQUAL TO OR GREATER THAN 3-INCH DIAMETER)  64.12ESEG EXTENDING HOUSE SERVICE WATER CONNECTIONS (EQUAL TO OR   | 64.11EL WITHDRAWING AND REPLACING HOUSE SERVICES USING 1-1/2- INCH OR LARGER SCREW TAPS  64.12COEG  CUTTING AND OFFSETTING HOUSE SERVICE WATER CONNECTIONS  (EQUAL TO OR GREATER THAN 3-INCH DIAMETER)  64.12ESEG  EXTENDING LIVING SERVICE WATER CONNECTIONS  (EQUAL TO OR GREATER THAN 3-INCH DIAMETER)  (10.00  | 64.11EL WITHDRAWING AND REPLACING HOUSE SERVICES USING 1-1/2- INCH OR LARGER SCREW TAPS 64.12COEG CUTTING AND OFFSETTING HOUSE SERVICE WATER CONNECTIONS (EQUAL TO OR GREATER THAN 3-INCH DIAMETER) 64.12ESEG  
   | 64.11EL WITHDRAWING AND REPLACING HOUSE SERVICES USING 1-1/2- INCH OR LARGER SCREW TAPS 64.12COEG CUTTING AND OFFSETTING HOUSE SERVICE WATER
CONNECTIONS (EQUAL TO OR GREATER THAN 3-INCH DIAMETER) 64.12ESEG  | 64.11EL WITHDRAWING AND REPLACING HOUSE SERVICES USING 1-1/2- INCH OR LARGER SCREW TAPS 64.12COEG CUTTING AND OFFSETTING HOUSE SERVICE WATER CONNECTIONS (EQUAL TO OR GREATER THAN 3-INCH DIAMETER)  | 64.11EL WITHDRAWING AND REPLACING HOUSE SERVICES USING 1-1/2- INCH OR LARGER SCREW TAPS  64.12COEG  CUTTING AND OFFSETTING HOUSE SERVICE WATER CONNECTIONS  (EQUAL TO OR GREATER THAN 3-INCH DIAMETER)   | 64.11EL WITHDRAWING AND REPLACING HOUSE SERVICES USING 1-1/2- INCH OR LARGER SCREW TAPS 64.12COEG CUTTING AND OFFSETTING HOUSE SERVICE WATER CONNECTIONS (EQUAL TO OR GREATER THAN 3-INCH DIAMETER)  
  | 64.11EL WITHDRAWING AND REPLACING HOUSE SERVICES USING 1-1/2- INCH OR LARGER SCREW TAPS 64.12COEG CUTTING AND OFFSETTING HOUSE SERVICE WATER CONNECTIONS (EQUAL TO OR GREATER THAN 3-INCH DIAMETER)  
   | 64.11EL WITHDRAWING AND REPLACING HOUSE SERVICES USING 1-1/2- INCH OR LARGER SCREW TAPS 64.12COEG CUTTING AND OFFSETTING HOUSE SERVICE WATER CONNECTIONS (EQUAL TO OR GREATER THAN 3-INCH DIAMETER)  | 64.11EL WITHDRAWING AND REPLACING HOUSE SERVICES USING 1-1/2- INCH OR LARGER SCREW TAPS 64.12COEG CUTTING AND OFFSETTING HOUSE SERVICE WATER CONNECTIONS (EQUAL TO OR GREATER THAN 3-INCH DIAMETER)  | 64.11EL WITHDRAWING AND REPLACING HOUSE SERVICES USING 1-1/2- INCH OR LARGER SCREW TAPS 64.12COEG CUTTING AND OFFSETTING HOUSE SERVICE WATER CONNECTIONS 60.11 TO DO DE STATE THAN 3 WATER CONNECTIONS  
  | 64.11EL WITHDRAWING AND REPLACING HOUSE SERVICES USING 1-1/2- INCH OR LARGER SCREW TAPS 64.12COEG CUTTING AND OFFSETTING HOUSE SERVICE WATER CONNECTIONS   | 64.11EL WITHDRAWING AND REPLACING HOUSE SERVICES USING 1-1/2- INCH OR LARGER SCREW TAPS 64.12COEG CUTTING AND OFFSETTING HOUSE SERVICE WATER CONNECTIONS   | 64.11EL WITHDRAWING AND REPLACING HOUSE SERVICES USING 1-1/2- INCH OR LARGER SCREW TAPS 64.12COEG  | 64.11EL WITHDRAWING AND REPLACING HOUSE SERVICES USING 1-1/2- INCH OR LARGER SCREW TAPS 64.12COEG  | 64.12COEG 5.00 5.00 64.12COEG 5.00 5.00 5.00   
   | 64.11EL WITHDRAWING AND REPLACING HOUSE SERVICES USING 1-1/2- INCH OR LARGER SCREW TAPS 64.12COFG  | 64.11EL WITHDRAWING AND REPLACING HOUSE SERVICES USING 1-1/2- INCH OR LARGER SCREW TAPS  | 64.11EL WITHDRAWING AND REPLACING HOUSE SERVICES USING 1-1/2- INCH OR LARGER SCREW TAPS  | 63.11VC TONS   | 63.11VC TONS TONS TONS TONS TONS  
  | CHARLOGUESCRIPTION OF QUANTITY ONLY TOUR TOUR CONSTRUCTS OF QUANTITY OF TOUR TOUR TOUR CONSTRUCTS OF TOUR TOUR TOUR TOUR TOUR TOUR TOUR TOUR   |
| 64.11EL WITHDRAWING AND REPLACING HOUSE SERVICES USING 1-1/2- INCH OR LARGER SCREW TAPS  64.12COEG  CUTTING AND OFFSETTING HOUSE SERVICE WATER CONNECTIONS  (EQUAL TO OR GREATER THAN 3-INCH DIAMETER)  64.12ESEG  EXTENDING HOUSE SERVICE WATER CONNECTIONS (EQUAL TO OR GREATER THAN 3-INCH DIAMETER)  64.13WC12  EVENISHING, DELIVERING AND INSTALLING WET CONNECTION  SLEEVE ON 12-INCH WATER MAIN PIPE WITH VARIOUS OUTLETS  65.11BR  65.11BR  FURNISHING, DELIVERING AND INSTALLING BANDS, RODS, WASHERS, ETC., COMPLETE, FOR RESTRAINING, JOINTS  65.21PS   | 64.11EL WITHDRAWING AND REPLACING HOUSE SERVICES USING 1-1/2- INCH OR LARGER SCREW TAPS  64.12COEG CUTTING AND OFFSETTING HOUSE SERVICE WATER CONNECTIONS (EQUAL TO OR GREATER THAN 3-INCH DIAMETER)  64.12ESEG EXTENDING HOUSE SERVICE WATER CONNECTIONS (EQUAL TO OR GREATER THAN 3-INCH DIAMETER)  64.13WC12 64.13WC12 FURNISHING, DELIVERING AND INSTALLING WET CONNECTION SLEEVE ON 12-INCH WATER MAIN PIPE WITH VARIOUS OUTLETS  | 64.11EL WITHDRAWING AND REPLACING HOUSE SERVICES USING 1-1/2- INCH OR LARGER SCREW TAPS  64.12COEG CUTTING AND OFFSETTING HOUSE SERVICE WATER CONNECTIONS (EQUAL TO OR GREATER THAN 3-INCH DIAMETER))  64.12ESEG EXTENDING HOUSE SERVICE WATER CONNECTIONS (EQUAL TO OR GREATER THAN 3-INCH DIAMETER))  64.13WC12 EVENDING HOUSE SERVICE WATER CONNECTIONS (EQUAL TO OR GREATER THAN 3-INCH DIAMETER))  64.13WC12 FURNISHING, DELIVERING AND INSTALLING WET CONNECTION SLEEVE ON 12-INCH WATER MAIN PIPE WITH VARIOUS OUTLETS  | 64.11EL WITHDRAWING AND REPLACING HOUSE SERVICES USING 1-1/2- INCH OR LARGER SCREW TAPS 64.12COEG CUTTING AND OFFSETTING HOUSE SERVICE WATER CONNECTIONS (EQUAL TO OR GREATER THAN 3-INCH DIAMETER)  64.12ESEG EXTENDING HOUSE SERVICE WATER CONNECTIONS (EQUAL TO OR GREATER THAN 3-INCH DIAMETER)  | 64.11EL WITHDRAWING AND REPLACING HOUSE SERVICES USING 1-1/2- INCH OR LARGER SCREW TAPS 64.12COEG CUTTING AND OFFSETTING HOUSE SERVICE WATER CONNECTIONS (EQUAL TO OR GREATER THAN 3-INCH DIAMETER) 64.12ESEG EXTENDING HOUSE SERVICE WATER CONNECTIONS (EQUAL TO OR GREATER THAN 3-INCH DIAMETER)   
   | 64.11EL WITHDRAWING AND REPLACING HOUSE SERVICES USING 1-1/2- INCH OR LARGER SCREW TAPS  64.12COEG CUTTING AND OFFSETTING HOUSE SERVICE WATER CONNECTIONS (EQUAL TO OR GREATER THAN 3-INCH DIAMETER)  64.12ESEG EXTENDING HOUSE SERVICE WATER CONNECTIONS (EQUAL TO OR GREATER THAN 3-INCH DIAMETER)   | 64.11EL WITHDRAWING AND REPLACING HOUSE SERVICES USING 1-1/2- INCH OR LARGER SCREW TAPS 64.12COEG CUTTING AND OFFSETTING HOUSE SERVICE WATER CONNECTIONS (EQUAL TO OR GREATER THAN 3-INCH DIAMETER)  64.12ESEG EXTENDING HOUSE SERVICE WATER CONNECTIONS (EQUAL TO OR GREATER THAN 3-INCH DIAMETER)  | 64.11EL WITHDRAWING AND REPLACING HOUSE SERVICES USING 1-1/2- INCH OR LARGER SCREW TAPS  64.12COEG CUTTING AND OFFSETTING HOUSE SERVICE WATER CONNECTIONS (EQUAL TO OR GREATER THAN 3-INCH DIAMETER)  64.12ESEG EXTENDING HOUSE SERVICE WATER CONNECTIONS (EQUAL TO OR GREATER THAN 3-INCH DIAMETER)   | 64.11EL WITHDRAWING AND REPLACING HOUSE SERVICES USING 1-1/2- INCH OR LARGER SCREW TAPS  64.12COEG CUTTING AND OFFSETTING HOUSE SERVICE WATER CONNECTIONS (EQUAL TO OR GREATER THAN 3-INCH DIAMETER)  64.12ESEG EXTENDING HOUSE SERVICE WATER CONNECTIONS (EQUAL TO OR GREATER THAN 3-INCH DIAMETER)   | 64.11EL WITHDRAWING AND REPLACING HOUSE SERVICES USING 1-1/2- INCH OR LARGER SCREW TAPS  64.12COEG CUTTING AND OFFSETTING HOUSE SERVICE WATER CONNECTIONS (EQUAL TO OR GREATER THAN 3-INCH DIAMETER)  64.12ESEG EXTENDING HOUSE SERVICE WATER CONNECTIONS (EQUAL TO OR EXTENDING HOUSE SERVICE WATER CONNECTIONS (EQUAL TO OR   
  | 64.11EL WITHDRAWING AND REPLACING HOUSE SERVICES USING 1-1/2- INCH OR LARGER SCREW TAPS 64.12COEG CUTTING AND OFFSETTING HOUSE SERVICE WATER CONNECTIONS (EQUAL TO OR GREATER THAN 3-INCH DIAMETER)  64.12ESEG EXTENDING HOUSE SERVICE WATER CONNECTIONS (EQUAL TO OR  | 64.12EOEG CUTTING AND OFFSETTING HOUSE SERVICES USING 1-1/2- INCH OR LARGER SCREW TAPS 64.12COEG CUTTING AND OFFSETTING HOUSE SERVICE WATER CONNECTIONS (EQUAL TO OR GREATER THAN 3-INCH DIAMETER) 64.12ESEG 64.12ESEG 64.12ESEG   | 64.11EL WITHDRAWING AND REPLACING HOUSE SERVICES USING 1-1/2- INCH OR LARGER SCREW TAPS 64.12COEG CUTTING AND OFFSETTING HOUSE SERVICE WATER CONNECTIONS (EQUAL TO OR GREATER THAN 3-INCH DIAMETER) 64.12ESEG  
   | 64.11EL WITHDRAWING AND REPLACING HOUSE SERVICES USING 1-1/2- INCH OR LARGER SCREW TAPS 64.12COEG CUTTING AND OFFSETTING HOUSE SERVICE WATER
CONNECTIONS (EQUAL TO OR GREATER THAN 3-INCH DIAMETER) 64.12ESEG  | 64.11EL WITHDRAWING AND REPLACING HOUSE SERVICES USING 1-1/2- INCH OR LARGER SCREW TAPS 64.12COEG CUTTING AND OFFSETTING HOUSE SERVICE WATER CONNECTIONS (EQUAL TO OR GREATER THAN 3-INCH DIAMETER)  | 64.11EL WITHDRAWING AND REPLACING HOUSE SERVICES USING 1-1/2- INCH OR LARGER SCREW TAPS 64.12COEG CUTTING AND OFFSETTING HOUSE SERVICE WATER CONNECTIONS (EQUAL TO OR GREATER THAN 3-INCH DIAMETER)  | 64.11EL WITHDRAWING AND REPLACING HOUSE SERVICES USING 1-1/2- INCH OR LARGER SCREW TAPS 64.12COEG CUTTING AND OFFSETTING HOUSE SERVICE WATER CONNECTIONS (EQUAL TO OR GREATER THAN 3-INCH DIAMETER)  
  | 64.11EL WITHDRAWING AND REPLACING HOUSE SERVICES USING 1-1/2- INCH OR LARGER SCREW TAPS 64.12COEG CUTTING AND OFFSETTING HOUSE SERVICE WATER CONNECTIONS (EQUAL TO OR GREATER THAN 3-INCH DIAMETER)  
   | 64.11EL WITHDRAWING AND REPLACING HOUSE SERVICES USING 1-1/2- INCH OR LARGER SCREW TAPS 64.12COEG CUTTING AND OFFSETTING HOUSE SERVICE WATER CONNECTIONS (EQUAL TO OR GREATER THAN 3-INCH DIAMETER)  | WITHDRAWING AND REPLACING HOUSE SERVICES USING 1-1/2- INCH OR LARGER SCREW TAPS  64.12COEG  CUTTING AND OFFSETTING HOUSE SERVICE WATER CONNECTIONS (EQUAL TO OR GREATER THAN 3-INCH DIAMETER)  | 64.11EL WITHDRAWING AND REPLACING HOUSE SERVICES USING 1-1/2- INCH OR LARGER SCREW TAPS 64.12COEG CUTTING AND OFFSETTING HOUSE SERVICE WATER CONNECTIONS  
  | 64.11EL WITHDRAWING AND REPLACING HOUSE SERVICES USING 1-1/2- INCH OR LARGER SCREW TAPS 64.12COEG CUTTING AND OFFSETTING HOUSE SERVICE WATER CONNECTIONS   | 64.11EL WITHDRAWING AND REPLACING HOUSE SERVICES USING 1-1/2- INCH OR LARGER SCREW TAPS 64.12COEG CUTTING AND OFFSETTING HOUSE SERVICE WATER CONNECTIONS   | 64.11EL WITHDRAWING AND REPLACING HOUSE SERVICES USING 1-1/2- INCH OR LARGER SCREW TAPS 64.12COEG  | 64.11EL WITHDRAWING AND REPLACING HOUSE SERVICES USING 1-1/2- INCH OR LARGER SCREW TAPS 64.12COEG  | 64.12COEG 5.00  WITHDRAWING AND REPLACING HOUSE SERVICES USING 1-1/2- INCH OR LARGER SCREW TAPS  64.12COEG 25.00   
   | 64.11EL WITHDRAWING AND REPLACING HOUSE SERVICES USING 1-1/2- INCH OR LARGER SCREW TAPS 64.12COFG  | 64.11EL WITHDRAWING AND REPLACING HOUSE SERVICES USING 1-1/2- INCH OR LARGER SCREW TAPS  | 64.11EL WITHDRAWING AND REPLACING HOUSE SERVICES USING 1-1/2- INCH OR LARGER SCREW TAPS  | 63.11VC 15.00 TONS   | 63.11VC TONS TONS TONS TONS   
  | CTS TEM NUMBER and DESCRIPTION OF QUANTITY ONLY DOLLARS CTS CTS CTS CTS TO TONS  |
| 64.11EL WITHDRAWING AND REPLACING HOUSE SERVICES USING 1-1/2- INCH OR LARGER SCREW TAPS  64.12COEG CUTTING AND OFFSETTING HOUSE SERVICE WATER CONNECTIONS (EQUAL TO OR GREATER THAN 3-INCH DIAMETER)  64.12ESEG EXTENDING HOUSE SERVICE WATER CONNECTIONS (EQUAL TO OR GREATER THAN 3-INCH DIAMETER)  64.13WC12 FURNISHING, DELIVERING AND INSTALLING WET CONNECTION SLEEVE ON 12-INCH WATER MAIN PIPE WITH VARIOUS OUTLETS 65.11BR 65.11BR 65.11BR 65.21PS  65.21PS  66.21PS  | 64.12COEG CUTTING AND OFFSETTING HOUSE SERVICES USING 1-1/2- INCH OR LARGER SCREW TAPS 64.12COEG CUTTING AND OFFSETTING HOUSE SERVICE WATER CONNECTIONS (EQUAL TO OR GREATER THAN 3-INCH DIAMETER) 64.12ESEG EXTENDING HOUSE SERVICE WATER CONNECTIONS (EQUAL TO OR GREATER THAN 3-INCH DIAMETER) 64.13WC12 64.13WC12 64.13WC12 64.13WC12 SLEEVE ON 12-INCH WATER MAIN PIPE WITH VARIOUS OUTLETS   | 64.12ESEG EXTENDING HOUSE SERVICES USING 1-1/2- INCH OR LARGER SCREW TAPS  64.12COEG CUTTING AND OFFSETTING HOUSE SERVICE WATER CONNECTIONS (EQUAL TO OR GREATER THAN 3-INCH DIAMETER)  64.12ESEG EXTENDING HOUSE SERVICE WATER CONNECTIONS (EQUAL TO OR GREATER THAN 3-INCH DIAMETER)  64.13WC12 FURNISHING, DELIVERING AND INSTALLING WET CONNECTION SLEEVE ON 12-INCH WATER MAIN PIPE WITH VARIOUS OUTLETS  1.0.00  | 64.12EOEG CUTTING AND OFFSETTING HOUSE SERVICES USING 1-1/2- INCH OR LARGER SCREW TAPS 64.12COEG CUTTING AND OFFSETTING HOUSE SERVICE WATER CONNECTIONS (EQUAL TO OR GREATER THAN 3-INCH DIAMETER) 64.12ESEG EXTENDING HOUSE SERVICE WATER CONNECTIONS (EQUAL TO OR GREATER THAN 3-INCH DIAMETER)  | 64.12COEG CUTTING AND OFFSETTING HOUSE SERVICES USING 1-1/2- INCH OR LARGER SCREW TAPS 64.12COEG CUTTING AND OFFSETTING HOUSE SERVICE WATER CONNECTIONS (EQUAL TO OR GREATER THAN 3-INCH DIAMETER) 64.12ESEG EXTENDING HOUSE SERVICE WATER CONNECTIONS (EQUAL TO OR GREATER THAN 3-INCH DIAMETER)  
   | 64.12ESEG EXTENDING HOUSE SERVICES USING 1-1/2- INCH OR LARGER SCREW TAPS  64.12COEG CUTTING AND OFFSETTING HOUSE SERVICE WATER CONNECTIONS (EQUAL TO OR GREATER THAN 3-INCH DIAMETER)  64.12ESEG EXTENDING HOUSE SERVICE WATER CONNECTIONS (EQUAL TO OR GREATER THAN 3-INCH DIAMETER)   | 64.12ESEG EXTENDING HOUSE SERVICES USING 1-1/2- INCH OR LARGER SCREW TAPS  64.12COEG  CUTTING AND OFFSETTING HOUSE SERVICE WATER CONNECTIONS  (EQUAL TO OR GREATER THAN 3-INCH DIAMETER)  64.12ESEG  EXTENDING HOUSE SERVICE WATER CONNECTIONS (EQUAL TO OR GREATER THAN 3-INCH DIAMETER)  | 64.12EOEG CUTTING AND OFFSETTING HOUSE SERVICES USING 1-1/2- INCH OR LARGER SCREW TAPS 64.12COEG CUTTING AND OFFSETTING HOUSE SERVICE WATER CONNECTIONS (EQUAL TO OR GREATER THAN 3-INCH DIAMETER)  64.12ESEG EXTENDING HOUSE SERVICE WATER CONNECTIONS (EQUAL TO OR GREATER THAN 3-INCH DIAMETER) GREATER THAN 3-INCH DIAMETER)   | 64.12EOEG CUTTING AND OFFSETTING HOUSE SERVICES USING 1-1/2- INCH OR LARGER SCREW TAPS 64.12COEG CUTTING AND OFFSETTING HOUSE SERVICE WATER CONNECTIONS (EQUAL TO OR GREATER THAN 3-INCH DIAMETER) 64.12ESEG EXTENDING HOUSE SERVICE WATER CONNECTIONS (EQUAL TO OR GREATER THAN 3-INCH DIAMETER) GREATER THAN 3-INCH DIAMETER)  | 64.12ESEG  EAT.11EL  WITHDRAWING AND REPLACING HOUSE SERVICES USING 1-1/2- INCH OR LARGER SCREW TAPS  64.12COEG  CUTTING AND OFFSETTING HOUSE SERVICE WATER CONNECTIONS (EQUAL TO OR GREATER THAN 3-INCH DIAMETER)  EXTENDING HOUSE SERVICE WATER CONNECTIONS (EQUAL TO OR EXTENDING HOUSE SERVICE WATER CONNECTIONS (EQUAL TO OR   
  | 64.12ESEG   | 64.12ESEG  64.11EL  WITHDRAWING AND REPLACING HOUSE SERVICES USING 1-1/2- INCH OR LARGER SCREW TAPS  64.12COEG  CUTTING AND OFFSETTING HOUSE SERVICE WATER CONNECTIONS  (EQUAL TO OR GREATER THAN 3-INCH DIAMETER)  64.12ESEG  EXTENDING LOUISE SERVICE WATER CONNECTIONS  (EQUAL TO OR GREATER THAN 3-INCH DIAMETER)  10.00   | 64.12ESEG  64.11EL  WITHDRAWING AND REPLACING HOUSE SERVICES USING 1-1/2- INCH OR LARGER SCREW TAPS  64.12COEG  CUTTING AND OFFSETTING HOUSE SERVICE WATER CONNECTIONS  (EQUAL TO OR GREATER THAN 3-INCH DIAMETER)  64.12ESEG   
  | 64.11EL WITHDRAWING AND REPLACING HOUSE SERVICES USING 1-1/2- INCH OR LARGER SCREW TAPS 64.12COEG CUTTING AND OFFSETTING HOUSE SERVICE WATER CONNECTIONS (EQUAL TO OR GREATER THAN 3-INCH DIAMETER) 64.12ESEG  | 64.11EL WITHDRAWING AND REPLACING HOUSE SERVICES USING 1-1/2- INCH OR LARGER SCREW TAPS 64.12COEG CUTTING AND OFFSETTING HOUSE
SERVICE WATER CONNECTIONS (EQUAL TO OR GREATER THAN 3-INCH DIAMETER)  | 64.12COEG CUTTING AND OFFSETTING HOUSE SERVICE WATER CONNECTIONS (EQUAL TO OR GREATER THAN 3-INCH DIAMETER)  | 64.11EL WITHDRAWING AND REPLACING HOUSE SERVICES USING 1-1/2- INCH OR LARGER SCREW TAPS 64.12COEG CUTTING AND OFFSETTING HOUSE SERVICE WATER CONNECTIONS (EQUAL TO OR GREATER THAN 3-INCH DIAMETER))  
   | 64.11EL WITHDRAWING AND REPLACING HOUSE SERVICES USING 1-1/2- INCH OR LARGER SCREW TAPS 64.12COEG CUTTING AND OFFSETTING HOUSE SERVICE WATER CONNECTIONS (EQUAL TO OR GREATER THAN 3-INCH DIAMETER))  
  | 64.12COEG CUTTING AND OFFSETTING HOUSE SERVICE WATER CONNECTIONS (EQUAL TO OR GREATER THAN 3-INCH DIAMETER)  | 64.11EL WITHDRAWING AND REPLACING HOUSE SERVICES USING 1-1/2- INCH OR LARGER SCREW TAPS 64.12COEG CUTTING AND OFFSETTING HOUSE SERVICE WATER CONNECTIONS (EQUAL TO OR GREATER THAN 3-INCH DIAMETER)  | 64.11EL WITHDRAWING AND REPLACING HOUSE SERVICES USING 1-1/2- INCH OR LARGER SCREW TAPS 64.12COEG CUTTING AND OFFSETTING HOUSE SERVICE WATER CONNECTIONS   | 64.12COEG CUTTING AND OFFSETTING HOUSE SERVICE WATER CONNECTIONS CUTTING AND OFFSETTING HOUSE SERVICE WATER CONNECTIONS   
  | 64.12COEG 64.17ING AND REPLACING HOUSE SERVICES USING 1-1/2- INCH OR LARGER SCREW TAPS 64.12COEG CUTTING AND OFFSETTING HOUSE SERVICE WATER CONNECTIONS  | 64.11EL WITHDRAWING AND REPLACING HOUSE SERVICES USING 1-1/2- INCH OR LARGER SCREW TAPS 64.12COEG  | 64.12COEG  CAN INCH OR LARGER SCREW TAPS  64.12COEG  CONTINUED TO SCREW TAPS  64.12COEG  CASTINGS  65.00  66.12COEG  | 64.12COEG  64.11EL  WITHDRAWING AND REPLACING HOUSE SERVICES USING 1-1/2- INCH OR LARGER SCREW TAPS  64.12COEG  25.00  | 64.11EL WITHDRAWING AND REPLACING HOUSE SERVICES USING 1-1/2- INCH OR LARGER SCREW TAPS 64.12COFG  
   | 64.11EL WITHDRAWING AND REPLACING HOUSE SERVICES USING 1-1/2- INCH OR LARGER SCREW TAPS  | 64.11EL WITHDRAWING AND REPLACING HOUSE SERVICES USING 1-1/2- INCH OR LARGER SCREW TAPS  | 63.11VC 15.00 TONS   | 63.11VC TONS TONS TONS CONTINUE CONTINU | TIEM NUMBER ON DESCRIPTION OF QUANTITY UNIT FOOIEARS CTS F 63.11VC TONS TONS   |
| 64.11EL WITHDRAWING AND DELIVERING VARIOUS CASTINGS  WITHDRAWING AND REPLACING HOUSE SERVICES USING 1-1/2- INCH OR LARGER SCREW TAPS  G4.12COEG  CUTTING AND OFFSETTING HOUSE SERVICE WATER CONNECTIONS  (EQUAL TO OR GREATER THAN 3-INCH DIAMETER)  64.12ESEG  EXTENDING HOUSE SERVICE WATER CONNECTIONS (EQUAL TO OR GREATER THAN 3-INCH DIAMETER)  64.13ESEG  EXTENDING HOUSE SERVICE WATER CONNECTIONS (EQUAL TO OR GREATER THAN 3-INCH DIAMETER)  64.13WC12  FURNISHING, DELIVERING AND INSTALLING WET CONNECTION  SLEEVE ON 12-INCH WATER MAIN PIPE WITH VARIOUS OUTLETS  65.11BR  65.11BR  65.21PS  65.21PS  825.00   | 64.12COEG CUTTING AND OFFSETTING HOUSE SERVICES USING 1-1/2- INCH OR LARGER SCREW TAPS 64.12COEG CUTTING AND OFFSETTING HOUSE SERVICE WATER CONNECTIONS (EQUAL TO OR GREATER THAN 3-INCH DIAMETER) 64.12ESEG EXTENDING HOUSE SERVICE WATER CONNECTIONS (EQUAL TO OR GREATER THAN 3-INCH DIAMETER) 64.13WC12 64.13WC12 64.13WC12 64.13WC12 64.13WC12 65.00 FURNISHING, DELIVERING AND INSTALLING WET CONNECTION SLEEVE ON 12-INCH WATER MAIN PIPE WITH VARIOUS OUTLETS  | 64.12EO EXTENDING HOUSE SERVICES USING 1-1/2- INCH OR LARGER SCREW TAPS 64.12COEG CUTTING AND OFFSETTING HOUSE SERVICE WATER CONNECTIONS (EQUAL TO OR GREATER THAN 3-INCH DIAMETER) 64.12ESEG EXTENDING HOUSE SERVICE WATER CONNECTIONS (EQUAL TO OR GREATER THAN 3-INCH DIAMETER) 64.13WC12 FURNISHING, DELIVERING AND INSTALLING WET CONNECTION SLEEVE ON 12-INCH WATER MAIN PIPE WITH VARIOUS OUTLETS SLEEVE ON 12-INCH WATER MAIN PIPE WITH VARIOUS OUTLETS  | 64.11EL WITHDRAWING AND DELIVERING VARIOUS CASTINGS  WITHDRAWING AND REPLACING HOUSE SERVICES USING 1-1/2- INCH OR LARGER SCREW TAPS  64.12COEG  CUTTING AND OFFSETTING HOUSE SERVICE WATER CONNECTIONS  (EQUAL TO OR GREATER THAN 3-INCH DIAMETER)  64.12ESEG  EXTENDING HOUSE SERVICE WATER CONNECTIONS (EQUAL TO OR GREATER THAN 3-INCH DIAMETER)   | 64.12COEG CUTTING AND OFFSETTING HOUSE SERVICES USING 1-1/2- INCH OR LARGER SCREW TAPS 64.12COEG CUTTING AND OFFSETTING HOUSE SERVICE WATER CONNECTIONS (EQUAL TO OR GREATER THAN 3-INCH DIAMETER) 64.12ESEG EXTENDING HOUSE SERVICE WATER CONNECTIONS (EQUAL TO OR GREATER THAN 3-INCH DIAMETER)  
   | 64.11EL WITHDRAWING AND DELIVERING VARIOUS CASTINGS  WITHDRAWING AND REPLACING HOUSE SERVICES USING 1-1/2- INCH OR LARGER SCREW TAPS  64.12COEG  CUTTING AND OFFSETTING HOUSE SERVICE WATER CONNECTIONS (EQUAL TO OR GREATER THAN 3-INCH DIAMETER)  64.12ESEG  EXTENDING HOUSE SERVICE WATER CONNECTIONS (EQUAL TO OR GREATER THAN 3-INCH DIAMETER)  | 64.11EL WITHDRAWING AND DELIVERING VARIOUS CASTINGS WITHDRAWING AND REPLACING HOUSE SERVICES USING 1-1/2- INCH OR LARGER SCREW TAPS 64.12COEG CUTTING AND OFFSETTING HOUSE SERVICE WATER CONNECTIONS (EQUAL TO OR GREATER THAN 3-INCH DIAMETER) 64.12ESEG EXTENDING HOUSE SERVICE WATER CONNECTIONS (EQUAL TO OR GREATER THAN 3-INCH DIAMETER)   | 64.12COEG CUTTING AND OFFSETTING HOUSE SERVICES USING 1-1/2- INCH OR LARGER SCREW TAPS 64.12COEG CUTTING AND OFFSETTING HOUSE SERVICE WATER CONNECTIONS (EQUAL TO OR GREATER THAN 3-INCH DIAMETER)  64.12ESEG EXTENDING HOUSE SERVICE WATER CONNECTIONS (EQUAL TO OR GREATER THAN 3-INCH DIAMETER)   | 64.12ESEG EXTENDIG HOUSE SERVICES USING 1-1/2- INCH OR LARGER SCREW TAPS  64.12COEG  CUTTING AND OFFSETTING HOUSE SERVICE WATER CONNECTIONS  (EQUAL TO OR GREATER THAN 3-INCH DIAMETER)  64.12ESEG  EXTENDING HOUSE SERVICE WATER CONNECTIONS  (GQUAL TO OR GREATER THAN 3-INCH DIAMETER)  64.12ESEG  EXTENDING HOUSE SERVICE WATER CONNECTIONS (EQUAL TO OR GREATER THAN 3-INCH DIAMETER)   | 64.11EL WITHDRAWING AND DELIVERING VARIOUS CASTINGS WITHDRAWING AND REPLACING HOUSE SERVICES USING 1-1/2- INCH OR LARGER SCREW TAPS 64.12COEG CUTTING AND OFFSETTING HOUSE SERVICE WATER CONNECTIONS (EQUAL TO OR GREATER THAN 3-INCH DIAMETER) 64.12ESEG EXTENDING HOUSE SERVICE WATER CONNECTIONS (EQUAL TO OR EXTENDING HOUSE SERVICE WATER CONNECTIONS (EQUAL TO OR   
  | 64.11EL WITHDRAWING AND DELIVERING VARIOUS CASTINGS WITHDRAWING AND REPLACING HOUSE SERVICES USING 1-1/2- INCH OR LARGER SCREW TAPS 64.12COEG CUTTING AND OFFSETTING HOUSE SERVICE WATER CONNECTIONS (EQUAL TO OR GREATER THAN 3-INCH DIAMETER) 64.12ESEG EXTENDING HOUSE SERVICE WATER CONNECTIONS (EQUAL TO OR   | 64.12ESEG  64.11EL  WITHDRAWING AND REPLACING HOUSE SERVICES USING 1-1/2- INCH OR LARGER SCREW TAPS  64.12COEG  CUTTING AND OFFSETTING HOUSE SERVICE WATER CONNECTIONS  (EQUAL TO OR GREATER THAN 3-INCH DIAMETER)  64.12ESEG  EXTENDING LOUISE SERVICE WATER CONNECTIONS  (EQUAL TO OR GREATER THAN 3-INCH DIAMETER)  64.12ESEG  EXTENDING LOUISE SERVICE WATER CONNECTIONS  (FOUR LOUISE SERVICE WATER CONNECTIONS LOUISE SERVICE WATER CON | 64.11EL WITHDRAWING AND DELIVERING VARIOUS CASTINGS WITHDRAWING AND REPLACING HOUSE SERVICES USING 1-1/2- INCH OR LARGER SCREW TAPS 64.12COEG CUTTING AND OFFSETTING HOUSE SERVICE WATER CONNECTIONS (EQUAL TO OR GREATER THAN 3-INCH DIAMETER)  64.12ESEG 10.00  
  | 64.11EL WITHDRAWING AND DELIVERING VARIOUS CASTINGS WITHDRAWING AND REPLACING HOUSE SERVICES USING 1-1/2- INCH OR LARGER SCREW TAPS 64.12COEG CUTTING AND OFFSETTING HOUSE SERVICE WATER CONNECTIONS (EQUAL TO OR GREATER THAN 3-INCH DIAMETER) 64.12ESEG  
   | 64.11EL WITHDRAWING AND DELIVERING VARIOUS CASTINGS WITHDRAWING AND REPLACING HOUSE SERVICES USING 1-1/2- INCH OR LARGER SCREW TAPS 64.12COEG CUTTING AND OFFSETTING HOUSE SERVICE WATER CONNECTIONS (EQUAL TO OR GREATER THAN 3-INCH DIAMETER)  | 64.12COEG CUTTING AND OFFSETTING HOUSE SERVICE USING 1-1/2- INCH OR LARGER SCREW TAPS CUTTING AND OFFSETTING HOUSE SERVICE WATER CONNECTIONS (EQUAL TO OR GREATER THAN 3-INCH DIAMETER)  | 64.11EL WITHDRAWING AND DELIVERING VARIOUS CASTINGS WITHDRAWING AND REPLACING HOUSE SERVICES USING 1-1/2- INCH OR LARGER SCREW TAPS 64.12COEG CUTTING AND OFFSETTING HOUSE SERVICE WATER CONNECTIONS (EQUAL TO OR GREATER THAN 3-INCH DIAMETER)   
   | 64.11EL WITHDRAWING AND DELIVERING VARIOUS CASTINGS  WITHDRAWING AND REPLACING HOUSE SERVICES USING 1-1/2- INCH OR LARGER SCREW TAPS  64.12COEG  CUTTING AND OFFSETTING HOUSE SERVICE WATER CONNECTIONS (EQUAL TO OR GREATER THAN 3-INCH DIAMETER))   
  | 64.12COEG CUTTING AND OFFSETTING HOUSE SERVICE USING 1-1/2- INCH OR LARGER SCREW TAPS CUTTING AND OFFSETTING HOUSE SERVICE WATER CONNECTIONS (EQUAL TO OR GREATER THAN 3-INCH DIAMETER)  | 64.11EL WITHDRAWING AND DELIVERING VARIOUS CASTINGS WITHDRAWING AND REPLACING HOUSE SERVICES USING 1-1/2- INCH OR LARGER SCREW TAPS 64.12COEG CUTTING AND OFFSETTING HOUSE SERVICE WATER CONNECTIONS (EQUAL TO OR GREATER THAN 3-INCH DIAMETER)  | 64.11EL WITHDRAWING AND REPLACING HOUSE SERVICES USING 1-1/2- INCH OR LARGER SCREW TAPS 64.12COEG CUTTING AND OFFSETTING HOUSE SERVICE WATER CONNECTIONS COUNTY OF COPPARIENCE WATER CONNECTIONS   | 64.12COEG CUTTING AND OFFSETTING HOUSE SERVICE WATER CONNECTIONS  EURNISHING AND DELIVERING HOUSE SERVICES USING 1-1/2-  EACH 12COEG  CUTTING AND OFFSETTING HOUSE SERVICE WATER CONNECTIONS  
  | 64.11EL WITHDRAWING AND REPLACING HOUSE SERVICES USING 1-1/2- INCH OR LARGER SCREW TAPS 64.12COEG CUTTING AND OFFSETTING HOUSE SERVICE WATER CONNECTIONS CUTTING AND OFFSETTING HOUSE SERVICE WATER CONNECTIONS  | 64.11EL WITHDRAWING AND REPLACING HOUSE SERVICES USING 1-1/2- INCH OR LARGER SCREW TAPS 64.12COEG  | 64.12COEG  FURNISHING AND DELIVERING VARIOUS CASTINGS  64.12COEG  FURNISHING AND REPLACING HOUSE SERVICES USING 1-1/2-  1.25.00  | 64.12COEG  FURNISHING AND DELIVERING VARIOUS CASTINGS  64.11EL  WITHDRAWING AND REPLACING HOUSE SERVICES USING 1-1/2- INCH OR LARGER SCREW TAPS  64.12COEG  25.00  | 64.11EL WITHDRAWING AND REPLACING HOUSE SERVICES USING 1-1/2- INCH OR LARGER SCREW TAPS 64.12COFG  
   | 64.11EL WITHDRAWING AND REPLACING HOUSE SERVICES USING 1-1/2- INCH OR LARGER SCREW TAPS  | 64.11EL WITHDRAWING AND REPLACING HOUSE SERVICES USING 1-1/2- INCH OR LARGER SCREW TAPS  | 63.11VC 15.00 TONS :   | 63.11VC TEM NOMBER WILLIAM STATE STA | TIEM NUMBER AND DESCRIPTION OF QUANTITY UNIT DOLLARS CTS F 63.11VC TONS CTS F 15.00 TONS   |
| 64.11EL WITHDRAWING AND DELIVERING VARIOUS CASTINGS  64.11EL WITHDRAWING AND REPLACING HOUSE SERVICES USING 1-1/2- INCH OR LARGER SCREW TAPS  64.12COEG  CUTTING AND OFFSETTING HOUSE SERVICE WATER CONNECTIONS  (EQUAL TO OR GREATER THAN 3-INCH DIAMETER)  64.12ESEG  EXTENDING HOUSE SERVICE WATER CONNECTIONS (EQUAL TO OR GREATER THAN 3-INCH DIAMETER)  64.13WC12  FURNISHING, DELIVERING AND INSTALLING WET CONNECTION SLEVE ON 12-INCH WATER MAIN PIPE WITH VARIOUS OUTLETS  65.11BR  1,000.00  FURNISHING, DELIVERING AND INSTALLING BANDS, RODS, WASHERS, ETC., COMPLETE, FOR RESTRAINING, JOINTS  65.21PS  65.21PS  | 64.11EL WITHDRAWING AND DELIVERING VARIOUS CASTINGS  WITHDRAWING AND REPLACING HOUSE SERVICES USING 1-1/2- INCH OR LARGER SCREW TAPS  64.12COEG  CUTTING AND OFFSETTING HOUSE SERVICE WATER CONNECTIONS (EQUAL TO OR GREATER THAN 3-INCH DIAMETER)  64.12ESEG  EXTENDING HOUSE SERVICE WATER CONNECTIONS (EQUAL TO OR GREATER THAN 3-INCH DIAMETER)  64.13WC12  64.13WC12  64.13WC12  64.13WC12  SLEEVE ON 12-INCH WATER MAIN PIPE WITH VARIOUS OUTLETS  | 64.11EL WITHDRAWING AND DELIVERING VARIOUS CASTINGS WITHDRAWING AND REPLACING HOUSE SERVICES USING 1-1/2- INCH OR LARGER SCREW TAPS 64.12COEG CUTTING AND OFFSETTING HOUSE SERVICE WATER CONNECTIONS (EQUAL TO OR GREATER THAN 3-INCH DIAMETER) 64.12ESEG EXTENDING HOUSE SERVICE WATER CONNECTIONS (EQUAL TO OR GREATER THAN 3-INCH DIAMETER) 64.13WC12 FURNISHING, DELIVERING AND INSTALLING WET CONNECTION SLEEVE ON 12-INCH WATER MAIN PIPE WITH VARIOUS OUTLETS SLEEVE ON 12-INCH WATER MAIN PIPE WITH VARIOUS OUTLETS  | 64.11EL WITHDRAWING AND DELIVERING VARIOUS CASTINGS WITHDRAWING AND REPLACING HOUSE SERVICES USING 1-1/2- INCH OR LARGER SCREW TAPS 64.12COEG CUTTING AND OFFSETTING HOUSE SERVICE WATER CONNECTIONS (EQUAL TO OR GREATER THAN 3-INCH DIAMETER) 64.12ESEG EXTENDING HOUSE SERVICE WATER CONNECTIONS (EQUAL TO OR GREATER THAN 3-INCH DIAMETER)   | 64.11EL WITHDRAWING AND DELIVERING VARIOUS CASTINGS  64.11EL WITHDRAWING AND REPLACING HOUSE SERVICES USING 1-1/2- INCH OR LARGER SCREW TAPS  64.12COEG CUTTING AND OFFSETTING HOUSE SERVICE WATER CONNECTIONS (EQUAL TO OR GREATER THAN 3-INCH DIAMETER)  64.12ESEG EXTENDING HOUSE SERVICE WATER CONNECTIONS (EQUAL TO OR GREATER THAN 3-INCH DIAMETER)  
   | 64.11EL WITHDRAWING AND DELIVERING VARIOUS CASTINGS WITHDRAWING AND REPLACING HOUSE SERVICES USING 1-1/2- INCH OR LARGER SCREW TAPS 64.12COEG CUTTING AND OFFSETTING HOUSE SERVICE WATER CONNECTIONS (EQUAL TO OR GREATER THAN 3-INCH DIAMETER) 64.12ESEG EXTENDING HOUSE SERVICE WATER CONNECTIONS (EQUAL TO OR GREATER THAN 3-INCH DIAMETER) GREATER THAN 3-INCH DIAMETER)   | 64.11EL WITHDRAWING AND DELIVERING VARIOUS CASTINGS WITHDRAWING AND REPLACING HOUSE SERVICES USING 1-1/2- INCH OR LARGER SCREW TAPS 64.12COEG CUTTING AND OFFSETTING HOUSE SERVICE WATER CONNECTIONS (EQUAL TO OR GREATER THAN 3-INCH DIAMETER) 64.12ESEG EXTENDING HOUSE SERVICE WATER CONNECTIONS (EQUAL TO OR GREATER THAN 3-INCH DIAMETER)   | 64.11EL WITHDRAWING AND DELIVERING VARIOUS CASTINGS  WITHDRAWING AND REPLACING HOUSE SERVICES USING 1-1/2- INCH OR LARGER SCREW TAPS  64.12COEG  CUTTING AND OFFSETTING HOUSE SERVICE WATER CONNECTIONS  (EQUAL TO OR GREATER THAN 3-INCH DIAMETER)  64.12ESEG  EXTENDING HOUSE SERVICE WATER CONNECTIONS (EQUAL TO OR GREATER THAN 3-INCH DIAMETER)   | 64.11EL WITHDRAWING AND DELIVERING VARIOUS CASTINGS  WITHDRAWING AND REPLACING HOUSE SERVICES USING 1-1/2- INCH OR LARGER SCREW TAPS  64.12COEG  CUTTING AND OFFSETTING HOUSE SERVICE WATER CONNECTIONS  (EQUAL TO OR GREATER THAN 3-INCH DIAMETER)  64.12ESEG  EXTENDING HOUSE SERVICE WATER CONNECTIONS (EQUAL TO OR GREATER THAN 3-INCH DIAMETER)   | 64.11EL WITHDRAWING AND DELIVERING VARIOUS CASTINGS  64.11EL WITHDRAWING AND REPLACING HOUSE SERVICES USING 1-1/2- INCH OR LARGER SCREW TAPS  64.12COEG CUTTING AND OFFSETTING HOUSE SERVICE WATER CONNECTIONS (EQUAL TO OR GREATER THAN 3-INCH DIAMETER)  64.12ESEG EXTENDING HOUSE SERVICE WATER CONNECTIONS (EQUAL TO OR EXTENDING HOUSE SERVICE WATER CONNECTIONS (EQUAL TO OR  
  | 64.11EL WITHDRAWING AND DELIVERING VARIOUS CASTINGS  WITHDRAWING AND REPLACING HOUSE SERVICES USING 1-1/2- INCH OR LARGER SCREW TAPS  64.12COEG  CUTTING AND OFFSETTING HOUSE SERVICE WATER CONNECTIONS  (EQUAL TO OR GREATER THAN 3-INCH DIAMETER)  64.12ESEG  EXTENDING HOUSE SERVICE WATER CONNECTIONS (EQUAL TO OR   | 64.11EL WITHDRAWING AND DELIVERING VARIOUS CASTINGS WITHDRAWING AND REPLACING HOUSE SERVICES USING 1-1/2- INCH OR LARGER SCREW TAPS 64.12COEG CUTTING AND OFFSETTING HOUSE SERVICE WATER CONNECTIONS (EQUAL TO OR GREATER THAN 3-INCH DIAMETER) 64.12ESEG  64.12ESEG  65.00  CUTTING AND OFFSETTING HOUSE SERVICE WATER CONNECTIONS (EQUAL TO OR GREATER THAN 3-INCH DIAMETER)  65.00  CUTTING AND OFFSETTING HOUSE SERVICE WATER CONNECTIONS (EQUAL TO OR GREATER THAN 3-INCH DIAMETER)   | 64.11EL WITHDRAWING AND DELIVERING VARIOUS CASTINGS WITHDRAWING AND REPLACING HOUSE SERVICES USING 1-1/2- INCH OR LARGER SCREW TAPS 64.12COEG CUTTING AND OFFSETTING HOUSE SERVICE WATER CONNECTIONS (EQUAL TO OR GREATER THAN 3-INCH DIAMETER) 64.12ESEG 10.00  
   | 64.11EL WITHDRAWING AND DELIVERING VARIOUS CASTINGS  64.11EL WITHDRAWING AND REPLACING HOUSE SERVICES USING 1-1/2- INCH OR LARGER SCREW TAPS 
64.12COEG CUTTING AND OFFSETTING HOUSE SERVICE WATER CONNECTIONS (EQUAL TO OR GREATER THAN 3-INCH DIAMETER)  64.12ESEG   | 64.11EL WITHDRAWING AND REPLACING HOUSE SERVICES USING 1-1/2- INCH OR LARGER SCREW TAPS 64.12COEG CUTTING AND OFFSETTING HOUSE SERVICE WATER CONNECTIONS (EQUAL TO OR GREATER THAN 3-INCH DIAMETER)  | 64.11EL WITHDRAWING AND DELIVERING VARIOUS CASTINGS  WITHDRAWING AND REPLACING HOUSE SERVICES USING 1-1/2- INCH OR LARGER SCREW TAPS  64.12COEG  CUTTING AND OFFSETTING HOUSE SERVICE WATER CONNECTIONS  (EQUAL TO OR GREATER THAN 3-INCH DIAMETER)  | 64.11EL WITHDRAWING AND DELIVERING VARIOUS CASTINGS WITHDRAWING AND REPLACING HOUSE SERVICES USING 1-1/2- INCH OR LARGER SCREW TAPS 64.12COEG CUTTING AND OFFSETTING HOUSE SERVICE WATER CONNECTIONS (EQUAL TO OR GREATER THAN 3-INCH DIAMETER)   
   | 64.11EL WITHDRAWING AND REPLACING HOUSE SERVICES USING 1-1/2- INCH OR LARGER SCREW TAPS 64.12COEG CUTTING AND OFFSETTING HOUSE SERVICE WATER CONNECTIONS (EQUAL TO OR GREATER THAN 3-INCH DIAMETER))  
  | 64.11EL WITHDRAWING AND DELIVERING VARIOUS CASTINGS  64.11EL WITHDRAWING AND REPLACING HOUSE SERVICES USING 1-1/2- INCH OR LARGER SCREW TAPS  64.12COEG  CUTTING AND OFFSETTING HOUSE SERVICE WATER CONNECTIONS  (EQUAL TO OR GREATER THAN 3-INCH DIAMETER)  | 64.11EL WITHDRAWING AND DELIVERING VARIOUS CASTINGS  WITHDRAWING AND REPLACING HOUSE SERVICES USING 1-1/2- INCH OR LARGER SCREW TAPS  64.12COEG  CUTTING AND OFFSETTING HOUSE SERVICE WATER CONNECTIONS (EQUAL TO OR GREATER THAN 3-INCH DIAMETER)   | 64.11EL WITHDRAWING AND REPLACING HOUSE SERVICES USING 1-1/2- INCH OR LARGER SCREW TAPS 64.12COEG CUTTING AND OFFSETTING HOUSE SERVICE WATER CONNECTIONS COUNTY OF COPPARIENT AND SERVICE WATER CONNECTIONS  
   | 64.11EL WITHDRAWING AND REPLACING HOUSE SERVICES USING 1-1/2- INCH OR LARGER SCREW TAPS 64.12COEG CUTTING AND OFFSETTING HOUSE SERVICE WATER CONNECTIONS 25.00   | 64.11EL WITHDRAWING AND REPLACING HOUSE SERVICES USING 1-1/2- INCH OR LARGER SCREW TAPS 64.12COEG CUTTING AND OFFSETTING HOUSE SERVICE WATER CONNECTIONS CUTTING AND OFFSETTING HOUSE SERVICE WATER CONNECTIONS  | 64.11EL WITHDRAWING AND REPLACING HOUSE SERVICES USING 1-1/2- INCH OR LARGER SCREW TAPS 64.12COEG  | 64.11EL WITHDRAWING AND REPLACING HOUSE SERVICES USING 1-1/2- INCH OR LARGER SCREW TAPS 64.12COEG  64.12COEG   | 64.12COEG  FURNISHING AND DELIVERING VARIOUS CASTINGS  64.11EL  WITHDRAWING AND REPLACING HOUSE SERVICES USING 1-1/2- INCH OR LARGER SCREW TAPS  64.12COEG  25.00   
  | 64.11EL WITHDRAWING AND REPLACING HOUSE SERVICES USING 1-1/2- INCH OR LARGER SCREW TAPS 64.12COFG  | 64.11EL WITHDRAWING AND REPLACING HOUSE SERVICES USING 1-1/2- INCH OR LARGER SCREW TAPS  | 64.11EL WITHDRAWING AND REPLACING HOUSE SERVICES USING 1-1/2- INCH OR LARGER SCREW TAPS  | 63.11VC 15.00 TONS   | 63.11VC TEM NOMBER WATER WATER TO TONS TO  | TIEM NUMBER AND DESCRIPTION OF
QUANTITY ONLY FOUNDARY CTS    |
| 64.11EL WITHDRAWING AND DELIVERING VARIOUS CASTINGS WITHDRAWING AND REPLACING HOUSE SERVICES USING 1-1/2- INCH OR LARGER SCREW TAPS 64.12COEG CUTTING AND OFFSETTING HOUSE SERVICE WATER CONNECTIONS (EQUAL TO OR GREATER THAN 3-INCH DIAMETER) 64.12ESEG EXTENDING HOUSE SERVICE WATER CONNECTIONS (EQUAL TO OR GREATER THAN 3-INCH DIAMETER) 64.13WC12 FURNISHING, DELIVERING AND INSTALLING WET CONNECTION SLEEVE ON 12-INCH WATER MAIN PIPE WITH VARIOUS OUTLETS 65.11BR FURNISHING, DELIVERING AND INSTALLING BANDS, RODS, WASHERS, ETC., COMPLETE, FOR RESTRAINING, JOINTS 65.21PS 65.21PS  825.00   | 64.11EL WITHDRAWING AND DELIVERING VARIOUS CASTINGS  64.11EL WITHDRAWING AND REPLACING HOUSE SERVICES USING 1-1/2- INCH OR LARGER SCREW TAPS  64.12COEG CUTTING AND OFFSETTING HOUSE SERVICE WATER CONNECTIONS (EQUAL TO OR GREATER THAN 3-INCH DIAMETER)  64.12ESEG EXTENDING HOUSE SERVICE WATER CONNECTIONS (EQUAL TO OR GREATER THAN 3-INCH DIAMETER)  64.13WC12  64.13WC12  64.13WC12  FURNISHING, DELIVERING AND INSTALLING WET CONNECTION SLEEVE ON 12-INCH WATER MAIN PIPE WITH VARIOUS OUTLETS  | 64.11EL WITHDRAWING AND DELIVERING VARIOUS CASTINGS  64.11EL WITHDRAWING AND REPLACING HOUSE SERVICES USING 1-1/2- INCH OR LARGER SCREW TAPS  64.12COEG CUTTING AND OFFSETTING HOUSE SERVICE WATER CONNECTIONS (EQUAL TO OR GREATER THAN 3-INCH DIAMETER)  64.12ESEG EXTENDING HOUSE SERVICE WATER CONNECTIONS (EQUAL TO OR GREATER THAN 3-INCH DIAMETER)  64.13WC12 FURNISHING, DELIVERING AND INSTALLING WET CONNECTION SLEEVE ON 12-INCH WÄATER MAIN PIPE WITH VARIOUS OUTLETS  6.13WC12  6.13WC12  6.13WC12  6.15 CONNECTION SLEEVE ON 12-INCH WÄATER MAIN PIPE WITH VARIOUS OUTLETS   | 64.11EL WITHDRAWING AND DELIVERING VARIOUS CASTINGS WITHDRAWING AND REPLACING HOUSE SERVICES USING 1-1/2- INCH OR LARGER SCREW TAPS G4.12COEG CUTTING AND OFFSETTING HOUSE SERVICE WATER CONNECTIONS (EQUAL TO OR GREATER THAN 3-INCH DIAMETER)  64.12ESEG EXTENDING HOUSE SERVICE WATER CONNECTIONS (EQUAL TO OR GREATER THAN 3-INCH DIAMETER)  | 64.11EL WITHDRAWING AND DELIVERING VARIOUS CASTINGS  WITHDRAWING AND REPLACING HOUSE SERVICES USING 1-1/2- INCH OR LARGER SCREW TAPS  64.12COEG  CUTTING AND OFFSETTING HOUSE SERVICE WATER CONNECTIONS (EQUAL TO OR GREATER THAN 3-INCH DIAMETER)  64.12ESEG  EXTENDING HOUSE SERVICE WATER CONNECTIONS (EQUAL TO OR GREATER THAN 3-INCH DIAMETER)  
   | 64.11EL WITHDRAWING AND DELIVERING VARIOUS CASTINGS  64.11EL WITHDRAWING AND REPLACING HOUSE SERVICES USING 1-1/2- INCH OR LARGER SCREW TAPS  64.12COEG CUTTING AND OFFSETTING HOUSE SERVICE WATER CONNECTIONS (EQUAL TO OR GREATER THAN 3-INCH DIAMETER)  64.12ESEG EXTENDING HOUSE SERVICE WATER CONNECTIONS (EQUAL TO OR GREATER THAN 3-INCH DIAMETER)  | 64.11EL WITHDRAWING AND DELIVERING VARIOUS CASTINGS  64.11EL WITHDRAWING AND REPLACING HOUSE SERVICES USING 1-1/2- INCH OR LARGER SCREW TAPS  64.12COEG CUTTING AND OFFSETTING HOUSE SERVICE WATER CONNECTIONS (EQUAL TO OR GREATER THAN 3-INCH DIAMETER)  64.12ESEG  EXTENDING HOUSE SERVICE WATER CONNECTIONS (EQUAL TO OR GREATER THAN 3-INCH DIAMETER)   | 64.11EL WITHDRAWING AND DELIVERING VARIOUS CASTINGS  WITHDRAWING AND REPLACING HOUSE SERVICES USING 1-1/2- INCH OR LARGER SCREW TAPS  64.12COEG  CUTTING AND OFFSETTING HOUSE SERVICE WATER CONNECTIONS  (EQUAL TO OR GREATER THAN 3-INCH DIAMETER)  64.12ESEG  EXTENDING HOUSE SERVICE WATER CONNECTIONS (EQUAL TO OR GREATER THAN 3-INCH DIAMETER)   | 64.11EL WITHDRAWING AND DELIVERING VARIOUS CASTINGS WITHDRAWING AND REPLACING HOUSE SERVICES USING 1-1/2- INCH OR LARGER SCREW TAPS  64.12COEG  CUTTING AND OFFSETTING HOUSE SERVICE WATER CONNECTIONS  (EQUAL TO OR GREATER THAN 3-INCH DIAMETER)  64.12ESEG  EXTENDING HOUSE SERVICE WATER CONNECTIONS (EQUAL TO OR GREATER THAN 3-INCH DIAMETER)  | 64.11EL WITHDRAWING AND DELIVERING VARIOUS CASTINGS  WITHDRAWING AND REPLACING HOUSE SERVICES USING 1-1/2- INCH OR LARGER SCREW TAPS  64.12COEG  CUTTING AND OFFSETTING HOUSE SERVICE WATER CONNECTIONS (EQUAL TO OR GREATER THAN 3-INCH DIAMETER)  64.12ESEG  EXTENDING HOUSE SERVICE WATER CONNECTIONS (EQUAL TO OR EXTENDING HOUSE SERVICE WATER CONNECTIONS (EQUAL TO OR  
  | 64.11EL WITHDRAWING AND DELIVERING VARIOUS CASTINGS  WITHDRAWING AND REPLACING HOUSE SERVICES USING 1-1/2- INCH OR LARGER SCREW TAPS  64.12COEG CUTTING AND OFFSETTING HOUSE SERVICE WATER CONNECTIONS (EQUAL TO OR GREATER THAN 3-INCH DIAMETER)  64.12ESEG  EXTENDING HOUSE SERVICE WATER CONNECTIONS (EQUAL TO OR   | 64.11EL WITHDRAWING AND DELIVERING VARIOUS CASTINGS WITHDRAWING AND REPLACING HOUSE SERVICES USING 1-1/2- INCH OR LARGER SCREW TAPS INCH OR LARGER SCREW TAPS 64.12COEG CUTTING AND OFFSETTING HOUSE SERVICE WATER CONNECTIONS (EQUAL TO OR GREATER THAN 3-INCH DIAMETER)  64.12ESEG  64.12ESEG  64.12ESEG  65.00  66.12COEG  66.12COEG  66.12COEG  67.10COEG  6 | 64.11EL WITHDRAWING AND DELIVERING VARIOUS CASTINGS  WITHDRAWING AND REPLACING HOUSE SERVICES USING 1-1/2- INCH OR LARGER SCREW TAPS  64.12COEG  CUTTING AND OFFSETTING HOUSE SERVICE WATER CONNECTIONS (EQUAL TO OR GREATER THAN 3-INCH DIAMETER)  64.12ESEG  10.00   
   | 64.11EL WITHDRAWING AND REPLACING HOUSE SERVICES USING 1-1/2- INCH OR LARGER SCREW TAPS 64.12COEG CUTTING AND OFFSETTING HOUSE SERVICE WATER CONNECTIONS (EQUAL TO OR GREATER THAN 3-INCH DIAMETER) 64.12ESEG   
  | 64.11EL WITHDRAWING AND DELIVERING VARIOUS CASTINGS  64.11EL WITHDRAWING AND REPLACING HOUSE SERVICES USING 1-1/2- INCH OR LARGER SCREW TAPS  64.12COEG CUTTING AND OFFSETTING HOUSE SERVICE WATER CONNECTIONS (EQUAL TO OR GREATER THAN 3-INCH DIAMETER)  | 64.11EL WITHDRAWING AND DELIVERING VARIOUS CASTINGS  WITHDRAWING AND REPLACING HOUSE SERVICES USING 1-1/2- INCH OR LARGER SCREW TAPS  64.12COEG  CUTTING AND OFFSETTING HOUSE SERVICE WATER CONNECTIONS  (EQUAL TO OR GREATER THAN 3-INCH DIAMETER)  | 64.11EL WITHDRAWING AND DELIVERING VARIOUS CASTINGS  64.11EL WITHDRAWING AND REPLACING HOUSE SERVICES USING 1-1/2- INCH OR LARGER SCREW TAPS  64.12COEG CUTTING AND OFFSETTING HOUSE SERVICE WATER CONNECTIONS (EQUAL TO OR GREATER THAN 3-INCH DIAMETER)  
  | 64.11EL WITHDRAWING AND DELIVERING VARIOUS CASTINGS  64.11EL WITHDRAWING AND REPLACING HOUSE SERVICES USING 1-1/2- INCH OR LARGER SCREW TAPS  64.12COEG CUTTING AND OFFSETTING HOUSE SERVICE WATER CONNECTIONS (EQUAL TO OR GREATER THAN 3-INCH DIAMETER))   
   | 64.11EL WITHDRAWING AND DELIVERING VARIOUS CASTINGS  64.11EL WITHDRAWING AND REPLACING HOUSE SERVICES USING 1-1/2- INCH OR LARGER SCREW TAPS  64.12COEG  CUTTING AND OFFSETTING HOUSE SERVICE WATER CONNECTIONS  (EQUAL TO OR GREATER THAN 3-INCH DIAMETER)  | 64.11EL WITHDRAWING AND REPLACING HOUSE SERVICES USING 1-1/2- INCH OR LARGER SCREW TAPS 64.12COEG CUTTING AND OFFSETTING HOUSE SERVICE WATER CONNECTIONS (EQUAL TO OR GREATER THAN 3-INCH DIAMETER)  | 64.11EL WITHDRAWING AND REPLACING HOUSE SERVICES USING 1-1/2- INCH OR LARGER SCREW TAPS 64.12COEG CUTTING AND OFFSETTING HOUSE SERVICE WATER CONNECTIONS 66.12COEG   | 64.11EL WITHDRAWING AND DELIVERING VARIOUS CASTINGS  WITHDRAWING AND REPLACING HOUSE SERVICES USING 1-1/2- INCH OR LARGER SCREW TAPS  64.12COEG  CUTTING AND OFFSETTING HOUSE SERVICE WATER CONNECTIONS  
   | 64.11EL WITHDRAWING AND REPLACING HOUSE SERVICES USING 1-1/2- INCH OR LARGER SCREW TAPS 64.12COEG CUTTING AND OFFSETTING HOUSE SERVICE WATER CONNECTIONS   | 64.11EL WITHDRAWING AND REPLACING HOUSE SERVICES USING 1-1/2- INCH OR LARGER SCREW TAPS 64.12COEG  | 64.11EL WITHDRAWING AND REPLACING HOUSE SERVICES USING 1-1/2- INCH OR LARGER SCREW TAPS 64.12COEG  | 64.12COEG  FURNISHING AND DELIVERING VARIOUS CASTINGS  64.11EL  5.00  WITHDRAWING AND REPLACING HOUSE SERVICES USING 1-1/2- INCH OR LARGER SCREW TAPS  64.12COEG   | 64.11EL WITHDRAWING AND REPLACING HOUSE SERVICES USING 1-1/2- INCH OR LARGER SCREW TAPS 64.12COFG   
  | 64.11EL WITHDRAWING AND REPLACING HOUSE SERVICES USING 1-1/2- INCH OR LARGER SCREW TAPS  | 64.11EL WITHDRAWING AND REPLACING HOUSE SERVICES USING 1-1/2- INCH OR LARGER SCREW TAPS  | 63.11VC 15.00 TONS   | 63.11VC TEM NOMBERNARIO TEM STATE TO TONS TO TO TONS TO  | CHARLOGRAPHICS)  TEM NUMBER and DESCRIPTION  OF QUANTITY  UNIT FOURTRESS:  CTS   15.00 TONS   15 |
| FURNISHING AND DELIVERING VARIOUS CASTINGS  64.11EL  WITHDRAWING AND REPLACING HOUSE SERVICES USING 1-1/2- INCH OR LARGER SCREW TAPS  64.12COEG  CUTTING AND OFFSETTING HOUSE SERVICE WATER CONNECTIONS  (EQUAL TO OR GREATER THAN 3-INCH DIAMETER)  64.12ESEG  EXTENDING HOUSE SERVICE WATER CONNECTIONS  (EQUAL TO OR GREATER THAN 3-INCH DIAMETER)  64.13WC12  FURNISHING, DELIVERING AND INSTALLING WET CONNECTION  SLEEVE ON 12-INCH WATER MAIN PIPE WITH VARIOUS OUTLETS  65.11BR  FURNISHING, DELIVERING AND INSTALLING BANDS, RODS, WASHERS, ETC., COMPLETE, FOR RESTRAINING, JOINTS  65.21PS  66.21PS   | 64.11EL WITHDRAWING AND DELIVERING VARIOUS CASTINGS  64.12EOEG  CUTTING AND OFFSETTING HOUSE SERVICES USING 1-1/2- INCH OR LARGER SCREW TAPS  64.12EOEG  CUTTING AND OFFSETTING HOUSE SERVICE WATER CONNECTIONS (EQUAL TO OR GREATER THAN 3-INCH DIAMETER))  64.12ESEG  EXTENDING HOUSE SERVICE WATER CONNECTIONS (EQUAL TO OR GREATER THAN 3-INCH DIAMETER)  64.13WC12  64.13WC12  FURNISHING, DELIVERING AND INSTALLING WET CONNECTION SLEEVE ON 12-INCH WATER MAIN PIPE WITH VARIOUS OUTLETS  | 64.11EL WITHDRAWING AND DELIVERING VARIOUS CASTINGS  64.11EL WITHDRAWING AND REPLACING HOUSE SERVICES USING 1-1/2- INCH OR LARGER SCREW TAPS  64.12COEG CUTTING AND OFFSETTING HOUSE SERVICE WATER CONNECTIONS (EQUAL TO OR GREATER THAN 3-INCH DIAMETER)  64.12ESEG EXTENDING HOUSE SERVICE WATER CONNECTIONS (EQUAL TO OR GREATER THAN 3-INCH DIAMETER)  64.13WC12 FURNISHING, DELIVERING AND INSTALLING WET CONNECTION SLEEVE ON 12-INCH WÄTER MAIN PIPE WITH VARIOUS OUTLETS  6.100 FURNISHING, DELIVERING AND INSTALLING WET CONNECTION SLEEVE ON 12-INCH WÄTER MAIN PIPE WITH VARIOUS OUTLETS  | 64.11EL WITHDRAWING AND DELIVERING VARIOUS CASTINGS  WITHDRAWING AND REPLACING HOUSE SERVICES USING 1-1/2- INCH OR LARGER SCREW TAPS  64.12COEG CUTTING AND OFFSETTING HOUSE SERVICE WATER CONNECTIONS (EQUAL TO OR GREATER THAN 3-INCH DIAMETER)  64.12ESEG  EXTENDING HOUSE SERVICE WATER CONNECTIONS (EQUAL TO OR GREATER THAN 3-INCH DIAMETER)   | 64.11EL WITHDRAWING AND DELIVERING VARIOUS CASTINGS  WITHDRAWING AND REPLACING HOUSE SERVICES USING 1-1/2- INCH OR LARGER SCREW TAPS  64.12COEG  CUTTING AND OFFSETTING HOUSE SERVICE WATER CONNECTIONS  (EQUAL TO OR GREATER THAN 3-INCH DIAMETER)  64.12ESEG  EXTENDING HOUSE SERVICE WATER CONNECTIONS (EQUAL TO OR GREATER THAN 3-INCH DIAMETER)   
   | 64.12ESEG EURNISHING HOUSE SERVICES USING 1-1/2- INCH OR LARGER SCREW TAPS 64.12COEG CUTTING AND OFFSETTING HOUSE SERVICE WATER CONNECTIONS (EQUAL TO OR GREATER THAN 3-INCH DIAMETER) 64.12ESEG EXTENDING HOUSE SERVICE WATER CONNECTIONS (EQUAL TO OR GREATER THAN 3-INCH DIAMETER)  | 64.11EL WITHDRAWING AND DELIVERING VARIOUS CASTINGS  64.11EL WITHDRAWING AND REPLACING HOUSE SERVICES USING 1-1/2- INCH OR LARGER SCREW TAPS  64.12COEG CUTTING AND OFFSETTING HOUSE SERVICE WATER CONNECTIONS (EQUAL TO OR GREATER THAN 3-INCH DIAMETER)  64.12ESEG  EXTENDING HOUSE SERVICE WATER CONNECTIONS (EQUAL TO OR GREATER THAN 3-INCH DIAMETER)   | 64.11EL WITHDRAWING AND DELIVERING VARIOUS CASTINGS  64.11EL WITHDRAWING AND REPLACING HOUSE SERVICES USING 1-1/2- INCH OR LARGER SCREW TAPS  64.12COEG CUTTING AND OFFSETTING HOUSE SERVICE WATER CONNECTIONS (EQUAL TO OR GREATER THAN 3-INCH DIAMETER)  64.12ESEG  EXTENDING HOUSE SERVICE WATER CONNECTIONS (EQUAL TO OR GREATER THAN 3-INCH DIAMETER)   | 64.12EOEG CUTTING AND OFFSETTING HOUSE SERVICES USING 1-1/2- INCH OR LARGER SCREW TAPS 64.12COEG CUTTING AND OFFSETTING HOUSE SERVICE WATER CONNECTIONS (EQUAL TO OR GREATER THAN 3-INCH DIAMETER) 64.12ESEG EXTENDING HOUSE SERVICE WATER CONNECTIONS (EQUAL TO OR GREATER THAN 3-INCH DIAMETER)  | 64.11EL WITHDRAWING AND DELIVERING VARIOUS CASTINGS  64.11EL WITHDRAWING AND REPLACING HOUSE SERVICES USING 1-1/2- INCH OR LARGER SCREW TAPS  64.12COEG CUTTING AND OFFSETTING HOUSE SERVICE WATER CONNECTIONS (EQUAL TO OR GREATER THAN 3-INCH DIAMETER)  64.12ESEG  EXTENDING HOUSE SERVICE WATER CONNECTIONS (EQUAL TO OR EXTENDING HOUSE SERVICE WATER CONNECTIONS (EQUAL TO OR   
  | 64.11EL WITHDRAWING AND DELIVERING VARIOUS CASTINGS  WITHDRAWING AND REPLACING HOUSE SERVICES USING 1-1/2- INCH OR LARGER SCREW TAPS  64.12COEG  CUTTING AND OFFSETTING HOUSE SERVICE WATER CONNECTIONS  (EQUAL TO OR GREATER THAN 3-INCH DIAMETER)  64.12ESEG  EXTENDING HOUSE SERVICE WATER CONNECTIONS (EQUAL TO OR   | 64.12ESEG  65.00  65.00  66.10E  66. | 64.11EL WITHDRAWING AND REPLACING HOUSE SERVICES USING 1-1/2- INCH OR LARGER SCREW TAPS 64.12COEG CUTTING AND OFFSETTING HOUSE SERVICE WATER CONNECTIONS (EQUAL TO OR GREATER THAN 3-INCH DIAMETER) 64.12ESEG 10.00  
   | 64.11EL WITHDRAWING AND DELIVERING VARIOUS CASTINGS  64.11EL WITHDRAWING AND REPLACING HOUSE SERVICES USING 1-1/2- INCH OR LARGER SCREW TAPS  64.12COEG CUTTING AND OFFSETTING HOUSE SERVICE WATER CONNECTIONS (EQUAL TO OR GREATER THAN 3-INCH DIAMETER)  64.12ESEG   | 64.11EL WITHDRAWING AND DELIVERING VARIOUS CASTINGS  64.11EL WITHDRAWING AND REPLACING HOUSE SERVICES USING
1-1/2- INCH OR LARGER SCREW TAPS  64.12COEG CUTTING AND OFFSETTING HOUSE SERVICE WATER CONNECTIONS (EQUAL TO OR GREATER THAN 3-INCH DIAMETER)  | 64.12COEG CUTTING AND OFFSETTING HOUSE SERVICE USING 1-1/2- INCH OR LARGER SCREW TAPS 64.12COEG CUTTING AND OFFSETTING HOUSE SERVICE WATER CONNECTIONS (EQUAL TO OR GREATER THAN 3-INCH DIAMETER)  | 64.12COEG CUTTING AND OFFSETTING HOUSE SERVICE USING 1-1/2- INCH OR LARGER SCREW TAPS 64.12COEG CUTTING AND OFFSETTING HOUSE SERVICE WATER CONNECTIONS (EQUAL TO OR GREATER THAN 3-INCH DIAMETER)  
  | 64.11EL WITHDRAWING AND DELIVERING VARIOUS CASTINGS  64.11EL WITHDRAWING AND REPLACING HOUSE SERVICES USING 1-1/2- INCH OR LARGER SCREW TAPS  64.12COEG CUTTING AND OFFSETTING HOUSE SERVICE WATER CONNECTIONS (EQUAL TO OR GREATER THAN 3-INCH DIAMETER))   
   | 64.12COEG CUTTING AND OFFSETTING HOUSE SERVICE WATER CONNECTIONS (EQUAL TO OR GREATER THAN 3-INCH DIAMETER)  | FURNISHING AND DELIVERING VARIOUS CASTINGS  64.11EL WITHDRAWING AND REPLACING HOUSE SERVICES USING 1-1/2- INCH OR LARGER SCREW TAPS  64.12COEG CUTTING AND OFFSETTING HOUSE SERVICE WATER CONNECTIONS (EQUAL TO OR GREATER THAN 3-INCH DIAMETER)   | 64.11EL WITHDRAWING AND REPLACING HOUSE SERVICES USING 1-1/2- INCH OR LARGER SCREW TAPS 64.12COEG CUTTING AND OFFSETTING HOUSE SERVICE WATER CONNECTIONS COUNTY OF CORPORATED TAXAS  | 64.11EL WITHDRAWING AND DELIVERING VARIOUS CASTINGS  WITHDRAWING AND REPLACING HOUSE SERVICES USING 1-1/2- INCH OR LARGER SCREW TAPS  64.12COEG  CUTTING AND OFFSETTING HOUSE SERVICE WATER CONNECTIONS  | 64.12COEG 64.1TING AND OFFSETTING HOUSE SERVICE USING 1-1/2- 64.12COEG 64.12COEG 64.12COEG 64.12COEG 64.12COEG  
  | 64.11EL WITHDRAWING AND REPLACING HOUSE SERVICES USING 1-1/2- INCH OR LARGER SCREW TAPS 64.12COEG  | 64.12COEG  FURNISHING AND DELIVERING VARIOUS CASTINGS  64.12COEG  FURNISHING AND REPLACING HOUSE SERVICES USING 1-1/2-  10.00  5.00  64.12COEG   | FURNISHING AND DELIVERING VARIOUS CASTINGS  64.11EL WITHDRAWING AND REPLACING HOUSE SERVICES USING 1-1/2- INCH OR LARGER SCREW TAPS  64.12COEG  25.00  | 64.11EL WITHDRAWING AND REPLACING HOUSE SERVICES USING 1-1/2- INCH OR LARGER SCREW TAPS 64.12COFG  | 64.11EL WITHDRAWING AND REPLACING HOUSE SERVICES USING 1-1/2- INCH OR LARGER SCREW TAPS  
   | FURNISHING AND DELIVERING VARIOUS CASTINGS  64.11EL WITHDRAWING AND REPLACING HOUSE SERVICES USING 1-1/2- INCH OR LARGER SCREW TAPS  | 63.11VC 15.00 TONS :   | 63.11VC 15.00 TONS 15. | CESTING TEM NUMBER AND DESCRIPTION OF QUANTITY UNIT DOLLARS CTS F  |
| 64.11EL WITHDRAWING AND DELIVERING VARIOUS CASTINGS  WITHDRAWING AND REPLACING HOUSE SERVICES USING 1-1/2- INCH OR LARGER SCREW TAPS  64.12COEG  CUTTING AND OFFSETTING HOUSE SERVICE WATER CONNECTIONS  (EQUAL TO OR GREATER THAN 3-INCH DIAMETER)  64.12ESEG  EXTENDING HOUSE SERVICE WATER CONNECTIONS (EQUAL TO OR GREATER THAN 3-INCH DIAMETER)  64.13WC12  FURNISHING, DELIVERING AND INSTALLING WET CONNECTION SLEEVE ON 12-INCH WATER MAIN PIPE WITH VARIOUS OUTLETS  65.11BR  65.11BR  HURNISHING, DELIVERING AND INSTALLING BANDS, RODS, WASHERS, ETC., COMPLETE, FOR RESTRAINING JOINTS  65.21PS  66.21PS   | 64.12COEG CUTTING AND OFFSETTING HOUSE SERVICES USING 1-1/2- INCH OR LARGER SCREW TAPS 64.12COEG CUTTING AND OFFSETTING HOUSE SERVICE WATER CONNECTIONS (EQUAL TO OR GREATER THAN 3-INCH DIAMETER) 64.12ESEG EXTENDING HOUSE SERVICE WATER CONNECTIONS (EQUAL TO OR GREATER THAN 3-INCH DIAMETER) 64.13WC12 64.13WC12 64.13WC12 64.13WC12 64.13WC12 64.13WC12 64.13WC12 64.13WC12  | FURNISHING AND DELIVERING VARIOUS CASTINGS  64.11EL WITHDRAWING AND REPLACING HOUSE SERVICES USING 1-1/2- INCH OR LARGER SCREW TAPS  64.12COEG CUTTING AND OFFSETTING HOUSE SERVICE WATER CONNECTIONS (EQUAL TO OR GREATER THAN 3-INCH DIAMETER)  64.12ESEG EXTENDING HOUSE SERVICE WATER CONNECTIONS (EQUAL TO OR GREATER THAN 3-INCH DIAMETER)  64.13WC12 FURNISHING, DELIVERING AND INSTALLING WET CONNECTION SLEEVE ON 12-INCH WATER MAIN PIPE WITH VARIOUS OUTLETS  6.1000  6.1000  6.1000  6.1000  6.1000  6.1000  6.1000  6.1000  6.1000  6.1000  6.1000  6.1000  6.1000  6.1000  6.1000  6.1000 | 64.11EL WITHDRAWING AND DELIVERING VARIOUS CASTINGS WITHDRAWING AND REPLACING HOUSE SERVICES USING 1-1/2- INCH OR LARGER SCREW TAPS 64.12COEG CUTTING AND OFFSETTING HOUSE SERVICE WATER CONNECTIONS (EQUAL TO OR GREATER THAN 3-INCH DIAMETER)  64.12ESEG EXTENDING HOUSE SERVICE WATER CONNECTIONS (EQUAL TO OR GREATER THAN 3-INCH DIAMETER)  | 64.12COEG CUTTING AND OFFSETTING HOUSE SERVICES USING 1-1/2- INCH OR LARGER SCREW TAPS 64.12COEG CUTTING AND OFFSETTING HOUSE SERVICE WATER CONNECTIONS (EQUAL TO OR GREATER THAN 3-INCH DIAMETER) 64.12ESEG EXTENDING HOUSE SERVICE WATER CONNECTIONS (EQUAL TO OR GREATER THAN 3-INCH DIAMETER)  
   | 64.12ESEG EURNISHING HOUSE SERVICE USING 1-1/2- INCH OR LARGER SCREW TAPS 64.12COEG CUTTING AND OFFSETTING HOUSE SERVICE WATER CONNECTIONS (EQUAL TO OR GREATER THAN 3-INCH DIAMETER) EXTENDING HOUSE SERVICE WATER CONNECTIONS (EQUAL TO OR GREATER THAN 3-INCH DIAMETER)  EXTENDING HOUSE SERVICE WATER CONNECTIONS (EQUAL TO OR GREATER THAN 3-INCH DIAMETER)   | 64.12ESEG EURNISHING AND DELIVERING VARIOUS CASTINGS  64.12ESEG  EXTENDING HOUSE SERVICES USING 1-1/2-  10.00  EXTENDING HOUSE SERVICE WATER CONNECTIONS  64.12ESEG  EXTENDING HOUSE SERVICE WATER CONNECTIONS  EXTENDING HOUSE SERVICE WATER CONNECTIONS (EQUAL TO OR GREATER THAN 3-INCH DIAMETER)   | 64.12ESEG  | 64.12EOEG CUTTING AND OFFSETTING HOUSE SERVICES USING 1-1/2- INCH OR LARGER SCREW TAPS 64.12COEG CUTTING AND OFFSETTING HOUSE SERVICE WATER CONNECTIONS (EQUAL TO OR GREATER THAN 3-INCH DIAMETER) 64.12ESEG EXTENDING HOUSE SERVICE WATER CONNECTIONS (EQUAL TO OR GREATER THAN 3-INCH DIAMETER) GREATER THAN 3-INCH DIAMETER)  | 64.12COEG CUTTING AND OFFSETTING HOUSE SERVICE WATER CONNECTIONS (EQUAL TO OR GREATER THAN 3-INCH DIAMETER) EXTENDING HOUSE SERVICE WATER CONNECTIONS (EQUAL TO OR GREATER THAN 3-INCH DIAMETER) EXTENDING HOUSE SERVICE WATER CONNECTIONS (EQUAL TO OR EXTENDING HOUSE SERVICE WATER CONNECTIONS (EQUAL TO OR EXTENDING HOUSE SERVICE WATER CONNECTIONS (EQUAL TO OR   
  | 64.12ESEG  65.00  66.10000  66.10000  66.10000  66.10000  66.10000  66.10000  66.10000 | 64.12ESEG  66.1000  67.0000  67 | 64.12ESEG  64.11EL  WITHDRAWING AND REPLACING HOUSE SERVICES USING 1-1/2- INCH OR LARGER SCREW TAPS  64.12COEG  CUTTING AND OFFSETTING HOUSE SERVICE WATER CONNECTIONS  (EQUAL TO OR GREATER THAN 3-INCH DIAMETER)  64.12ESEG  
   | 64.12COEG CUTTING AND OFFSETTING HOUSE SERVICES USING 1-1/2- INCH OR LARGER SCREW TAPS 64.12COEG CUTTING AND OFFSETTING HOUSE SERVICE WATER CONNECTIONS (EQUAL TO OR GREATER THAN 3-INCH DIAMETER) 64.12ESEG  
  | 64.11EL WITHDRAWING AND DELIVERING VARIOUS CASTINGS  64.12COEG  CUTTING AND OFFSETTING HOUSE SERVICE WATER CONNECTIONS  (EQUAL TO OR GREATER THAN 3-INCH DIAMETER)   | 64.12COEG CUTTING AND OFFSETTING HOUSE SERVICE USING 1-1/2- INCH OR LARGER SCREW TAPS 64.12COEG CUTTING AND OFFSETTING HOUSE SERVICE WATER CONNECTIONS (EQUAL TO OR GREATER THAN 3-INCH DIAMETER)  | 64.12COEG CUTTING AND OFFSETTING HOUSE SERVICE USING 1-1/2- INCH OR LARGER SCREW TAPS CUTTING AND OFFSETTING HOUSE SERVICE WATER CONNECTIONS (EQUAL TO OR GREATER THAN 3-INCH DIAMETER)  
  | 64.11EL WITHDRAWING AND DELIVERING VARIOUS CASTINGS  64.12COEG CUTTING AND OFFSETTING HOUSE SERVICE WATER CONNECTIONS (EQUAL TO OR GREATER THAN 3-INCH DIAMETER))  
   | FURNISHING AND DELIVERING VARIOUS CASTINGS  64.11EL  WITHDRAWING AND REPLACING HOUSE SERVICES USING 1-1/2- INCH OR LARGER SCREW TAPS  64.12COEG  CUTTING AND OFFSETTING HOUSE SERVICE WATER CONNECTIONS  (EQUAL TO OR GREATER THAN 3-INCH DIAMETER)  | 64.12COEG CUTTING AND OFFSETTING HOUSE SERVICE USING 1-1/2- INCH OR LARGER SCREW TAPS 64.12COEG CUTTING AND OFFSETTING HOUSE SERVICE WATER CONNECTIONS (EQUAL TO OR GREATER THAN 3-INCH DIAMETER)  | 64.11EL WITHDRAWING AND DELIVERING VARIOUS CASTINGS WITHDRAWING AND REPLACING HOUSE SERVICES USING 1-1/2- INCH OR LARGER SCREW TAPS 64.12COEG CUTTING AND OFFSETTING HOUSE SERVICE WATER CONNECTIONS 65.00   | 64.12COEG CUTTING AND OFFSETTING HOUSE SERVICE WATER CONNECTIONS  EURNISHING AND DELIVERING VARIOUS CASTINGS  5.00  64.12COEG  CUTTING AND OFFSETTING HOUSE SERVICE WATER CONNECTIONS  
   | 64.12COEG 64.1TING AND DELIVERING VARIOUS CASTINGS 64.12COEG 64.12COEG 64.12COEG 64.12COEG 64.12COEG   | 64.12COEG  FURNISHING AND DELIVERING VARIOUS CASTINGS  64.11EL  WITHDRAWING AND REPLACING HOUSE SERVICES USING 1-1/2- INCH OR LARGER SCREW TAPS  64.12COEG   | EURNISHING AND DELIVERING VARIOUS CASTINGS  64.12COEG  FURNISHING AND DELIVERING HOUSE SERVICES USING 1-1/2- INCH OR LARGER SCREW TAPS  64.12COEG  25.00   | FURNISHING AND DELIVERING VARIOUS CASTINGS  64.11EL WITHDRAWING AND REPLACING HOUSE SERVICES USING 1-1/2- INCH OR LARGER SCREW TAPS  64.12COEG  25.00  | 64.11EL WITHDRAWING AND REPLACING HOUSE SERVICES USING 1-1/2- INCH OR LARGER SCREW TAPS 64.12COFG   
  | 64.11EL WITHDRAWING AND REPLACING HOUSE SERVICES USING 1-1/2- INCH OR LARGER SCREW TAPS  | FURNISHING AND DELIVERING VARIOUS CASTINGS  64.11EL WITHDRAWING AND REPLACING HOUSE SERVICES USING 1-1/2- INCH OR LARGER SCREW TAPS  | R3 11VC  | STATION TO THE CONTROLL OF THE CONTROLL OF THE CONTROLL OF THE CONTROLL OF THE CONTROL OF THE CO | TEM NUMBER and DESCRIPTION OF QUANTITY UNIT DOUBLERS.  
             |
| 64.11EL WITHDRAWING AND DELIVERING VARIOUS CASTINGS WITHDRAWING AND REPLACING HOUSE SERVICES USING 1-1/2- INCH OR LARGER SCREW TAPS  64.12COEG  CUTTING AND OFFSETTING HOUSE SERVICE WATER CONNECTIONS (EQUAL TO OR GREATER THAN 3-INCH DIAMETER)  64.12ESEG  EXTENDING HOUSE SERVICE WATER CONNECTIONS (EQUAL TO OR GREATER THAN 3-INCH DIAMETER)  64.13WC12  64.13WC12  FURNISHING, DELIVERING AND INSTALLING WET CONNECTION SLEEVE ON 12-INCH WATER MAIN PIPE WITH VARIOUS OUTLETS  65.11BR  65.21PS  65.21PS  825.00   | FURNISHING AND DELIVERING VARIOUS CASTINGS  64.11EL WITHDRAWING AND REPLACING HOUSE SERVICES USING 1-1/2- INCH OR LARGER SCREW TAPS  64.12COEG CUTTING AND OFFSETTING HOUSE SERVICE WATER CONNECTIONS (EQUAL TO OR GREATER THAN 3-INCH DIAMETER))  64.12ESEG EXTENDING HOUSE SERVICE WATER CONNECTIONS (EQUAL TO OR GREATER THAN 3-INCH DIAMETER))  64.13WC12  64.13WC12  64.13WC12  64.13WC12  64.13WC12  64.13WC12  64.13WC12  | FURNISHING AND DELIVERING VARIOUS CASTINGS  64.11EL WITHDRAWING AND REPLACING HOUSE SERVICES USING 1-1/2- INCH OR LARGER SCREW TAPS  64.12COEG CUTTING AND OFFSETTING HOUSE SERVICE WATER CONNECTIONS (EQUAL TO OR GREATER THAN 3-INCH DIAMETER)  64.12ESEG EXTENDING HOUSE SERVICE WATER CONNECTIONS (EQUAL TO OR GREATER THAN 3-INCH DIAMETER)  64.13WC12 FURNISHING, DELIVERING AND INSTALLING WET CONNECTION SLEEVE ON 12-INCH WATER MAIN PIPE WITH VARIOUS OUTLETS  6.13WC12  6.200  6.20 | 64.11EL WITHDRAWING AND DELIVERING VARIOUS CASTINGS  64.11EL WITHDRAWING AND REPLACING HOUSE SERVICES USING 1-1/2- INCH OR LARGER SCREW TAPS  64.12COEG CUTTING AND OFFSETTING HOUSE SERVICE WATER CONNECTIONS (EQUAL TO OR GREATER THAN 3-INCH DIAMETER)  64.12ESEG EXTENDING HOUSE SERVICE WATER CONNECTIONS (EQUAL TO OR GREATER THAN 3-INCH DIAMETER)  | 64.12COEG CUTTING AND OFFSETTING HOUSE SERVICES USING 1-1/2- INCH OR LARGER SCREW TAPS 64.12COEG CUTTING AND OFFSETTING HOUSE SERVICE WATER CONNECTIONS (EQUAL TO OR GREATER THAN 3-INCH DIAMETER) 64.12ESEG EXTENDING HOUSE SERVICE WATER CONNECTIONS (EQUAL TO OR GREATER THAN 3-INCH DIAMETER)  
   | 64.12COEG CUTTING AND OFFSETTING HOUSE SERVICES USING 1-1/2- INCH OR LARGER SCREW TAPS 64.12COEG CUTTING AND OFFSETTING HOUSE SERVICE WATER CONNECTIONS (EQUAL TO OR GREATER THAN 3-INCH DIAMETER) 64.12ESEG EXTENDING HOUSE SERVICE WATER CONNECTIONS (EQUAL TO OR GREATER THAN 3-INCH DIAMETER)  | 64.12EOEG CUTTING AND OFFSETTING HOUSE SERVICES USING 1-1/2- INCH OR LARGER SCREW TAPS 64.12COEG CUTTING AND OFFSETTING HOUSE SERVICE WATER CONNECTIONS (EQUAL TO OR GREATER THAN 3-INCH DIAMETER) 64.12ESEG EXTENDING HOUSE SERVICE WATER CONNECTIONS (EQUAL TO OR GREATER THAN 3-INCH DIAMETER)  EXTENDING HOUSE SERVICE WATER CONNECTIONS (EQUAL TO OR GREATER THAN 3-INCH DIAMETER)  | FURNISHING AND DELIVERING VARIOUS CASTINGS  64.11EL WITHDRAWING AND REPLACING HOUSE SERVICES USING 1-1/2- INCH OR LARGER SCREW TAPS  64.12COEG CUTTING AND OFFSETTING HOUSE SERVICE WATER CONNECTIONS (EQUAL TO OR GREATER THAN 3-INCH DIAMETER)  64.12ESEG EXTENDING HOUSE SERVICE WATER CONNECTIONS (EQUAL TO OR GREATER THAN 3-INCH DIAMETER)  64.12ESEG EXTENDING HOUSE SERVICE WATER CONNECTIONS (EQUAL TO OR GREATER THAN 3-INCH DIAMETER)   | FURNISHING AND DELIVERING VARIOUS CASTINGS  64.11EL WITHDRAWING AND REPLACING HOUSE SERVICES USING 1-1/2- INCH OR LARGER SCREW TAPS  64.12COEG CUTTING AND OFFSETTING HOUSE SERVICE WATER CONNECTIONS (EQUAL TO OR GREATER THAN 3-INCH DIAMETER)  64.12ESEG EXTENDING HOUSE SERVICE WATER CONNECTIONS (EQUAL TO OR GREATER THAN 3-INCH DIAMETER)   | 64.11EL WITHDRAWING AND DELIVERING VARIOUS CASTINGS WITHDRAWING AND REPLACING HOUSE SERVICES USING 1-1/2- INCH OR LARGER SCREW TAPS 64.12COEG CUTTING AND OFFSETTING HOUSE SERVICE WATER CONNECTIONS (EQUAL TO OR GREATER THAN 3-INCH DIAMETER) 64.12ESEG EXTENDING HOUSE SERVICE WATER CONNECTIONS (EQUAL TO OR EXTENDING HOUSE SERVICE WATER CONNECTIONS (EQUAL TO OR   
  | FURNISHING AND DELIVERING VARIOUS CASTINGS  64.11EL  WITHDRAWING AND REPLACING HOUSE SERVICES USING 1-1/2- INCH OR LARGER SCREW TAPS  64.12COEG  CUTTING AND OFFSETTING HOUSE SERVICE WATER CONNECTIONS  (EQUAL TO OR GREATER THAN 3-INCH DIAMETER)  64.12ESEG  EXTENDING HOUSE SERVICE WATER CONNECTIONS (EQUAL TO OR   | 64.12ESEG  66.1000  67.0000  67.000  67.000  67.0000  67.0000  67.0000  67.0000  67.0000   | 64.12ESEG  64.11EL  WITHDRAWING AND REPLACING HOUSE SERVICES USING 1-1/2- INCH OR LARGER SCREW TAPS  64.12COEG  CUTTING AND OFFSETTING HOUSE SERVICE WATER CONNECTIONS  (EQUAL TO OR GREATER THAN 3-INCH DIAMETER)  64.12ESEG  
   | 64.12COEG CUTTING AND OFFSETTING HOUSE SERVICES USING 1-1/2- INCH OR LARGER SCREW TAPS 64.12COEG CUTTING AND OFFSETTING HOUSE SERVICE WATER CONNECTIONS (EQUAL TO OR GREATER THAN 3-INCH DIAMETER) 64.12ESEG  
  | 64.11EL WITHDRAWING AND DELIVERING VARIOUS CASTINGS WITHDRAWING AND REPLACING HOUSE SERVICES USING 1-1/2- INCH OR LARGER SCREW TAPS 64.12COFG CUTTING AND OFFSETTING HOUSE SERVICE WATER CONNECTIONS (EQUAL TO OR GREATER THAN 3-INCH DIAMETER)  | FURNISHING AND DELIVERING VARIOUS CASTINGS  64.11EL WITHDRAWING AND REPLACING HOUSE SERVICES USING 1-1/2- INCH OR LARGER SCREW TAPS  64.12COEG CUTTING AND OFFSETTING HOUSE SERVICE WATER CONNECTIONS (EQUAL TO OR GREATER THAN 3-INCH DIAMETER)   | FURNISHING AND DELIVERING VARIOUS CASTINGS  64.11EL WITHDRAWING AND REPLACING HOUSE SERVICES USING 1-1/2- INCH OR LARGER SCREW TAPS  64.12COEG CUTTING AND OFFSETTING HOUSE SERVICE WATER CONNECTIONS (EQUAL TO OR GREATER THAN 3-INCH DIAMETER)   
  | FURNISHING AND DELIVERING VARIOUS CASTINGS  64.11EL WITHDRAWING AND REPLACING HOUSE SERVICES USING 1-1/2- INCH OR LARGER SCREW TAPS  64.12COFG CUTTING AND OFFSETTING HOUSE SERVICE WATER CONNECTIONS (EQUAL TO OR GREATER THAN 3-INCH DIAMETER))  
   | FURNISHING AND DELIVERING VARIOUS CASTINGS  64.11EL WITHDRAWING AND REPLACING HOUSE SERVICES USING 1-1/2- INCH OR LARGER SCREW TAPS  64.12COEG CUTTING AND OFFSETTING HOUSE SERVICE WATER CONNECTIONS (EQUAL TO OR GREATER THAN 3-INCH DIAMETER)   | FURNISHING AND DELIVERING VARIOUS CASTINGS  64.11EL WITHDRAWING AND REPLACING HOUSE SERVICES USING 1-1/2- INCH OR LARGER SCREW TAPS  64.12COEG CUTTING AND OFFSETTING HOUSE SERVICE WATER CONNECTIONS (EQUAL TO OR GREATER THAN 3-INCH DIAMETER)   | 64.11EL WITHDRAWING AND REPLACING HOUSE SERVICES USING 1-1/2- INCH OR LARGER SCREW TAPS 64.12COEG CUTTING AND OFFSETTING HOUSE SERVICE WATER CONNECTIONS   | FURNISHING AND DELIVERING VARIOUS CASTINGS 
64.11EL WITHDRAWING AND REPLACING HOUSE SERVICES USING 1-1/2- INCH OR LARGER SCREW TAPS  64.12COEG CUTTING AND OFFSETTING HOUSE SERVICE WATER CONNECTIONS  | FURNISHING AND DELIVERING VARIOUS CASTINGS  64.11EL WITHDRAWING AND REPLACING HOUSE SERVICES USING 1-1/2- INCH OR LARGER SCREW TAPS  64.12COEG CUTTING AND OFFSETTING HOUSE SERVICE WATER CONNECTIONS  25.00   | FURNISHING AND DELIVERING VARIOUS CASTINGS  64.11EL WITHDRAWING AND REPLACING HOUSE SERVICES USING 1-1/2- INCH OR LARGER SCREW TAPS  64.12COEG   | FURNISHING AND DELIVERING VARIOUS CASTINGS  64.11EL WITHDRAWING AND REPLACING HOUSE SERVICES USING 1-1/2- INCH OR LARGER SCREW TAPS  64.12COEG   | FURNISHING AND DELIVERING VARIOUS CASTINGS  64.11EL WITHDRAWING AND REPLACING HOUSE SERVICES USING 1-1/2- INCH OR LARGER SCREW TAPS  64.12COEG  25.00  
   | 64.11EL WITHDRAWING AND REPLACING HOUSE SERVICES USING 1-1/2- INCH OR LARGER SCREW TAPS 64.12COFG  | 64.11EL WITHDRAWING AND REPLACING HOUSE SERVICES USING 1-1/2- INCH OR LARGER SCREW TAPS  | FURNISHING AND DELIVERING VARIOUS CASTINGS  64.11EL WITHDRAWING AND REPLACING HOUSE SERVICES USING 1-1/2- INCH OR LARGER SCREW TAPS  |  |   
  | TIEM NUMBER AND DESCRIPTION OF QUANTITY UNIT FOURTRESS CTS   |
| FURINISHING AND DELIVERING VARIOUS CASTINGS  64.11EL WITHDRAWING AND REPLACING HOUSE SERVICES USING 1-1/2- INCH OR LARGER SCREW TAPS  64.12COEG  CUTTING AND OFFSETTING HOUSE SERVICE WATER CONNECTIONS  (EQUAL TO OR GREATER THAN 3-INCH DIAMETER)  64.12ESEG  EXTENDING HOUSE SERVICE WATER CONNECTIONS  (EQUAL TO OR GREATER THAN 3-INCH DIAMETER)  64.12ESEG  EXTENDING HOUSE SERVICE WATER CONNECTIONS (EQUAL TO OR GREATER THAN 3-INCH DIAMETER)  64.13WC12  FURNISHING, DELIVERING AND INSTALLING WET CONNECTION SLEEVE ON 12-INCH WATER MAIN PIPE WITH VARIOUS OUTLETS  65.11BR  65.11BR  1,000.00  FURNISHING, DELIVERING AND INSTALLING BANDS, RODS, WASHERS, ETC., COMPLETE, FOR RESTRAINING JOINTS  65.21PS  | FURNISHING AND DELIVERING VARIOUS CASTINGS  64.11EL  WITHDRAWING AND REPLACING HOUSE SERVICES USING 1-1/2- INCH OR LARGER SCREW TAPS  64.12COEG  CUTTING AND OFFSETTING HOUSE SERVICE WATER CONNECTIONS (EQUAL TO OR GREATER THAN 3-INCH DIAMETER))  64.12ESEG  EXTENDING HOUSE SERVICE WATER CONNECTIONS (EQUAL TO OR GREATER THAN 3-INCH DIAMETER))  64.13WC12  64.13WC12  FURNISHING, DELIVERING AND INSTALLING WET CONNECTION SLEEVE ON 12-INCH WATER MAIN PIPE WITH VARIOUS OUTLETS   | FURNISHING AND DELIVERING VARIOUS CASTINGS  64.11EL  WITHDRAWING AND REPLACING HOUSE SERVICES USING 1-1/2- INCH OR LARGER SCREW TAPS  64.12COEG  CUTTING AND OFFSETTING HOUSE SERVICE WATER CONNECTIONS  (EQUAL TO OR GREATER THAN 3-INCH DIAMETER)  64.12ESEG  EXTENDING HOUSE SERVICE WATER CONNECTIONS (EQUAL TO OR GREATER THAN 3-INCH DIAMETER)  64.13WC12  FURNISHING, DELIVERING AND INSTALLING WET CONNECTION  SLEEVE ON 12-INCH WATER MAIN PIPE WITH VARIOUS OUTLETS  SLEEVE ON 12-INCH WATER MAIN PIPE WITH VARIOUS OUTLETS  | FURNISHING AND DELIVERING VARIOUS CASTINGS  64.11EL WITHDRAWING AND REPLACING HOUSE SERVICES USING 1-1/2- INCH OR LARGER SCREW TAPS  64.12COEG CUTTING AND OFFSETTING HOUSE SERVICE WATER CONNECTIONS (EQUAL TO OR GREATER THAN 3-INCH DIAMETER)  64.12ESEG  EXTENDING HOUSE SERVICE WATER CONNECTIONS (EQUAL TO OR GREATER THAN 3-INCH DIAMETER)  | FURNISHING AND DELIVERING VARIOUS CASTINGS  64.11EL  WITHDRAWING AND REPLACING HOUSE SERVICES USING 1-1/2- INCH OR LARGER SCREW TAPS  64.12COEG  CUTTING AND OFFSETTING HOUSE SERVICE WATER CONNECTIONS (EQUAL TO OR GREATER THAN 3-INCH DIAMETER)  64.12ESEG  EXTENDING HOUSE SERVICE WATER CONNECTIONS (EQUAL TO OR GREATER THAN 3-INCH DIAMETER)  
   | FURNISHING AND DELIVERING VARIOUS CASTINGS  64.11EL  WITHDRAWING AND REPLACING HOUSE SERVICES USING 1-1/2- INCH OR LARGER SCREW TAPS  64.12COEG  CUTTING AND OFFSETTING HOUSE SERVICE WATER CONNECTIONS  (EQUAL TO OR GREATER THAN 3-INCH DIAMETER)  64.12ESEG  EXTENDING HOUSE SERVICE WATER CONNECTIONS (EQUAL TO OR GREATER THAN 3-INCH DIAMETER)   | FURNISHING AND DELIVERING VARIOUS CASTINGS  64.11EL WITHDRAWING AND REPLACING HOUSE SERVICES USING 1-1/2- INCH OR LARGER SCREW TAPS  64.12COEG CUTTING AND OFFSETTING HOUSE SERVICE WATER CONNECTIONS (EQUAL TO OR GREATER THAN 3-INCH DIAMETER)  64.12ESEG  EXTENDING HOUSE SERVICE WATER CONNECTIONS (EQUAL TO OR GREATER THAN 3-INCH DIAMETER)  | FURNISHING AND DELIVERING VARIOUS CASTINGS  64.11EL  WITHDRAWING AND REPLACING HOUSE SERVICES USING 1-1/2- INCH OR LARGER SCREW TAPS  64.12COEG  CUTTING AND OFFSETTING HOUSE SERVICE WATER CONNECTIONS  (EQUAL TO OR GREATER THAN 3-INCH DIAMETER)  64.12ESEG  EXTENDING HOUSE SERVICE WATER CONNECTIONS (EQUAL TO OR GREATER THAN 3-INCH DIAMETER)   | FURNISHING AND DELIVERING VARIOUS CASTINGS  64.11EL WITHDRAWING AND REPLACING HOUSE SERVICES USING 1-1/2- INCH OR LARGER SCREW TAPS  64.12COEG CUTTING AND OFFSETTING HOUSE SERVICE WATER CONNECTIONS (EQUAL TO OR GREATER THAN 3-INCH DIAMETER)  64.12ESEG EXTENDING HOUSE SERVICE WATER CONNECTIONS (EQUAL TO OR GREATER THAN 3-INCH DIAMETER)   | FURNISHING AND DELIVERING VARIOUS CASTINGS  64.11EL  WITHDRAWING AND REPLACING HOUSE SERVICES USING 1-1/2- INCH OR LARGER SCREW TAPS  64.12COEG  CUTTING AND OFFSETTING HOUSE SERVICE WATER CONNECTIONS  (EQUAL TO OR GREATER THAN 3-INCH DIAMETER)  64.12ESEG  EXTENDING HOUSE SERVICE WATER CONNECTIONS (EQUAL TO OR EXTENDING HOUSE SERVICE WATER CONNECTIONS (EQUAL TO OR   
  | FURNISHING AND DELIVERING VARIOUS CASTINGS  64.11EL  WITHDRAWING AND REPLACING HOUSE SERVICES USING 1-1/2- INCH OR LARGER SCREW TAPS  64.12COEG  CUTTING AND OFFSETTING HOUSE SERVICE WATER CONNECTIONS  (EQUAL TO OR GREATER THAN 3-INCH DIAMETER)  64.12ESEG  EXTENDING HOUSE SERVICE WATER CONNECTIONS (EQUAL TO OR   | FURNISHING AND DELIVERING VARIOUS CASTINGS  64.11EL WITHDRAWING AND REPLACING HOUSE SERVICES USING 1-1/2- INCH OR LARGER SCREW TAPS  64.12COEG CUTTING AND OFFSETTING HOUSE SERVICE WATER CONNECTIONS (EQUAL TO OR GREATER THAN 3-INCH DIAMETER)  64.12ESEG  64.12ESEG  65.00  CUTTING AND OFFSETTING HOUSE SERVICE WATER CONNECTIONS (EQUAL TO OR GREATER THAN 3-INCH DIAMETER)  65.00  CUTTING AND OFFSETTING HOUSE SERVICE WATER CONNECTIONS (EQUAL TO OR GREATER THAN 3-INCH DIAMETER)  66.12ESEG  67.00 | EURNISHING AND DELIVERING VARIOUS CASTINGS  64.11EL WITHDRAWING AND REPLACING HOUSE SERVICES USING 1-1/2- INCH OR LARGER SCREW TAPS  64.12COEG CUTTING AND OFFSETTING HOUSE SERVICE WATER CONNECTIONS (EQUAL TO OR GREATER THAN 3-INCH DIAMETER)  64.12ESEG  10.00   
   | FURNISHING AND DELIVERING VARIOUS CASTINGS  64.11EL  WITHDRAWING AND REPLACING HOUSE SERVICES USING 1-1/2- INCH OR LARGER SCREW TAPS  64.12COEG 
CUTTING AND OFFSETTING HOUSE SERVICE WATER CONNECTIONS  (EQUAL TO OR GREATER THAN 3-INCH DIAMETER)  64.12ESEG   | FURNISHING AND DELIVERING VARIOUS CASTINGS  64.11EL  WITHDRAWING AND REPLACING HOUSE SERVICES USING 1-1/2- INCH OR LARGER SCREW TAPS  64.12COEG  CUTTING AND OFFSETTING HOUSE SERVICE WATER CONNECTIONS  (EQUAL TO OR GREATER THAN 3-INCH DIAMETER)  | EURNISHING AND DELIVERING VARIOUS CASTINGS  64.11EL  WITHDRAWING AND REPLACING HOUSE SERVICES USING 1-1/2- INCH OR LARGER SCREW TAPS  64.12COEG  CUTTING AND OFFSETTING HOUSE SERVICE WATER CONNECTIONS  (EQUAL TO OR GREATER THAN 3-INCH DIAMETER)  | FURNISHING AND DELIVERING VARIOUS CASTINGS  64.11EL  WITHDRAWING AND REPLACING HOUSE SERVICES USING 1-1/2- INCH OR LARGER SCREW TAPS  64.12COEG  CUTTING AND OFFSETTING HOUSE SERVICE WATER CONNECTIONS  (EQUAL TO OR GREATER THAN 3-INCH DIAMETER)  
  | FURNISHING AND DELIVERING VARIOUS CASTINGS  64.11EL  WITHDRAWING AND REPLACING HOUSE SERVICES USING 1-1/2- INCH OR LARGER SCREW TAPS  64.12COEG  CUTTING AND OFFSETTING HOUSE SERVICE WATER CONNECTIONS  (EQUAL TO OR GREATER THAN 3-INCH DIAMETER)  
   | EURNISHING AND DELIVERING VARIOUS CASTINGS  64.11EL  withdrawing and Replacing House Services Using 1-1/2- inch or Larger Screw Taps  64.12COEG  CUTTING AND OFFSETTING HOUSE SERVICE WATER CONNECTIONS  (EQUAL TO OR GREATER THAN 3-INCH DIAMETER)  | FURNISHING AND DELIVERING VARIOUS CASTINGS  64.11EL  WITHDRAWING AND REPLACING HOUSE SERVICES USING 1-1/2- INCH OR LARGER SCREW TAPS  64.12COEG  CUTTING AND OFFSETTING HOUSE SERVICE WATER CONNECTIONS  (EQUAL TO OR GREATER THAN 3-INCH DIAMETER)  | EURNISHING AND DELIVERING VARIOUS CASTINGS  64.11EL  WITHDRAWING AND REPLACING HOUSE SERVICES USING 1-1/2- INCH OR LARGER SCREW TAPS  64.12COEG  CUTTING AND OFFSETTING HOUSE SERVICE WATER CONNECTIONS  COUNTY OF COPPARIENT AND SERVICE WATER CONNECTIONS   
  | EURNISHING AND DELIVERING VARIOUS CASTINGS  64.11EL  withdrawing and Replacing House Services using 1-1/2- inch or Larger screw Taps  64.12COEG  cutting and offsetting house service water connections  | FURNISHING AND DELIVERING VARIOUS CASTINGS  64.11EL WITHDRAWING AND REPLACING HOUSE SERVICES USING 1-1/2- INCH OR LARGER SCREW TAPS  64.12COEG CUTTING AND OFFSETTING HOUSE SERVICE WATER CONNECTIONS  25.00   | EURNISHING AND DELIVERING VARIOUS CASTINGS  64.11EL  WITHDRAWING AND REPLACING HOUSE SERVICES USING 1-1/2- INCH OR LARGER SCREW TAPS  64.12COEG  | FURNISHING AND DELIVERING VARIOUS CASTINGS  64.11EL  WITHDRAWING AND REPLACING HOUSE SERVICES USING 1-1/2- INCH OR LARGER SCREW TAPS  64.12COEG  | FURNISHING AND DELIVERING VARIOUS CASTINGS  64.11EL  WITHDRAWING AND REPLACING HOUSE SERVICES USING 1-1/2- INCH OR LARGER SCREW TAPS  64.12COEG  25.00   
   | EURNISHING AND DELIVERING VARIOUS CASTINGS  64.11EL  WITHDRAWING AND REPLACING HOUSE SERVICES USING 1-1/2- INCH OR LARGER SCREW TAPS  64.12COFG  | FURNISHING AND DELIVERING VARIOUS CASTINGS  64.11EL WITHDRAWING AND REPLACING HOUSE SERVICES USING 1-1/2- INCH OR LARGER SCREW TAPS  | FURNISHING AND DELIVERING VARIOUS CASTINGS  64.11EL WITHDRAWING AND REPLACING HOUSE SERVICES USING 1-1/2- INCH OR LARGER SCREW TAPS  |  |   
  | TIEM NÜMBER AND DESCRIPTION OF QUANTITY UNIT DOLLARS CTS F   |
| 64.11EL WITH DRAWING AND DELIVERING VARIOUS CASTINGS  64.11EL WITH DRAWING AND REPLACING HOUSE SERVICES USING 1-1/2- INCH OR LARGER SCREW TAPS  64.12COEG CUTTING AND OFFSETTING HOUSE SERVICE WATER CONNECTIONS (EQUAL TO OR GREATER THAN 3-INCH DIAMETER)  64.12ESEG EXTENDING HOUSE SERVICE WATER CONNECTIONS (EQUAL TO OR GREATER THAN 3-INCH DIAMETER)  64.13WC12 FURNISHING, DELIVERING AND INSTALLING WET CONNECTION SLEVE ON 12-INCH WATER MAIN PIPE WITH VARIOUS OUTLETS  65.11BR  65.21PS  65.21PS  825.00   | FURNISHING AND DELIVERING VARIOUS CASTINGS  64.11EL  WITHDRAWING AND REPLACING HOUSE SERVICES USING 1-1/2- INCH OR LARGER SCREW TAPS  64.12COEG  CUTTING AND OFFSETTING HOUSE SERVICE WATER CONNECTIONS  (EQUAL TO OR GREATER THAN 3-INCH DIAMETER.)  64.12ESEG  EXTENDING HOUSE SERVICE WATER CONNECTIONS (EQUAL TO OR GREATER THAN 3-INCH DIAMETER.)  64.13WC12  64.13WC12  FURNISHING, DELIVERING AND INSTALLING WET CONNECTION  SLEVE ON 12-INCH WATER MAIN PIPE WITH VARIOUS OUTLETS  | 64.11EL WITHDRAWING AND DELIVERING VARIOUS CASTINGS  64.11EL WITHDRAWING AND REPLACING HOUSE SERVICES USING 1-1/2- INCH OR LARGER SCREW TAPS  64.12COEG CUTTING AND OFFSETTING HOUSE SERVICE WATER CONNECTIONS (EQUAL TO OR GREATER THAN 3-INCH DIAMETER)  64.12ESEG EXTENDING HOUSE SERVICE WATER CONNECTIONS (EQUAL TO OR GREATER THAN 3-INCH DIAMETER)  64.13WC12 FURNISHING, DELIVERING AND INSTALLING WET CONNECTION SLEEVE ON 12-INCH WATER MAIN PIPE WITH VARIOUS OUTLETS  6.13WC12 FURNISHING, DELIVERING AND INSTALLING WET CONNECTION SLEEVE ON 12-INCH WATER MAIN PIPE WITH VARIOUS OUTLETS   | 64.11EL WITHDRAWING AND DELIVERING VARIOUS CASTINGS  64.12ECOEG CUTTING AND OFFSETTING HOUSE SERVICES USING 1-1/2- INCH OR LARGER SCREW TAPS  64.12COEG CUTTING AND OFFSETTING HOUSE SERVICE WATER CONNECTIONS (EQUAL TO OR GREATER THAN 3-INCH DIAMETER)  64.12ESEG  EXTENDING HOUSE SERVICE WATER CONNECTIONS (EQUAL TO OR GREATER THAN 3-INCH DIAMETER)   | 64.11EL WITHDRAWING AND DELIVERING VARIOUS CASTINGS  64.11EL WITHDRAWING AND REPLACING HOUSE SERVICES USING 1-1/2- INCH OR LARGER SCREW TAPS  64.12COEG CUTTING AND OFFSETTING HOUSE SERVICE WATER CONNECTIONS (EQUAL TO OR GREATER THAN 3-INCH DIAMETER)  64.12ESEG  EXTENDING HOUSE SERVICE WATER CONNECTIONS (EQUAL TO OR GREATER THAN 3-INCH DIAMETER)   
   | 64.11EL WITHDRAWING AND DELIVERING VARIOUS CASTINGS  64.11EL WITHDRAWING AND REPLACING HOUSE SERVICES USING 1-1/2- INCH OR LARGER SCREW TAPS  64.12COEG CUTTING AND OFFSETTING HOUSE SERVICE WATER CONNECTIONS (EQUAL TO OR GREATER THAN 3-INCH DIAMETER)  64.12ESEG EXTENDING HOUSE SERVICE WATER CONNECTIONS (EQUAL TO OR GREATER THAN 3-INCH DIAMETER)  | 64.11EL WITHDRAWING AND DELIVERING VARIOUS CASTINGS  64.11EL WITHDRAWING AND REPLACING HOUSE SERVICES USING 1-1/2- INCH OR LARGER SCREW TAPS  64.12COEG CUTTING AND OFFSETTING HOUSE SERVICE WATER CONNECTIONS (EQUAL TO OR GREATER THAN 3-INCH DIAMETER)  64.12ESEG  EXTENDING HOUSE SERVICE WATER CONNECTIONS (EQUAL TO OR GREATER THAN 3-INCH DIAMETER)   | 64.11EL WITHDRAWING AND DELIVERING VARIOUS CASTINGS  64.11EL WITHDRAWING AND REPLACING HOUSE SERVICES USING 1-1/2- INCH OR LARGER SCREW TAPS  64.12COEG CUTTING AND OFFSETTING HOUSE SERVICE WATER CONNECTIONS (EQUAL TO OR GREATER THAN 3-INCH DIAMETER)  64.12ESEG  EXTENDING HOUSE SERVICE WATER CONNECTIONS (EQUAL TO OR GREATER THAN 3-INCH DIAMETER)   | 64.12COEG CUTTING AND OFFSETTING HOUSE SERVICES USING 1-1/2- INCH OR LARGER SCREW TAPS 64.12COEG CUTTING AND OFFSETTING HOUSE SERVICE WATER CONNECTIONS (EQUAL TO OR GREATER THAN 3-INCH DIAMETER) 64.12ESEG EXTENDING HOUSE SERVICE WATER CONNECTIONS (EQUAL TO OR GREATER THAN 3-INCH DIAMETER) GREATER THAN 3-INCH DIAMETER)  | 64.11EL WITHDRAWING AND DELIVERING VARIOUS CASTINGS  64.11EL WITHDRAWING AND REPLACING HOUSE SERVICES USING 1-1/2- INCH OR LARGER SCREW TAPS  64.12COEG CUTTING AND OFFSETTING HOUSE SERVICE WATER CONNECTIONS (EQUAL TO OR GREATER THAN 3-INCH DIAMETER)  64.12ESEG  EXTENDING HOUSE SERVICE WATER CONNECTIONS (EQUAL TO OR GREATER THAN 3-INCH DIAMETER)  
  | 64.11EL WITHDRAWING AND DELIVERING VARIOUS CASTINGS  64.11EL WITHDRAWING AND REPLACING HOUSE SERVICES USING 1-1/2- INCH OR LARGER SCREW TAPS  64.12COEG CUTTING AND OFFSETTING HOUSE SERVICE WATER CONNECTIONS (EQUAL TO OR GREATER THAN 3-INCH DIAMETER)  64.12ESEG  EXTENDING HOUSE SERVICE WATER CONNECTIONS (EQUAL TO OR   | 64.12EOEG CUTTING AND OFFSETTING HOUSE SERVICES USING 1-1/2- INCH OR LARGER SCREW TAPS 64.12COEG CUTTING AND OFFSETTING HOUSE SERVICE WATER CONNECTIONS (EQUAL TO OR GREATER THAN 3-INCH DIAMETER) 64.12ESEG 64.12ESEG 64.12ESEG   | 64.11EL WITHDRAWING AND DELIVERING VARIOUS CASTINGS  64.11EL WITHDRAWING AND REPLACING HOUSE SERVICES USING 1-1/2- INCH OR LARGER SCREW TAPS  64.12COEG CUTTING AND OFFSETTING HOUSE SERVICE WATER CONNECTIONS (EQUAL TO OR GREATER THAN 3-INCH DIAMETER)  64.12ESEG   
   | 64.11EL WITHDRAWING AND DELIVERING VARIOUS CASTINGS  64.11EL WITHDRAWING AND REPLACING HOUSE SERVICES USING 1-1/2- INCH OR LARGER SCREW TAPS 
64.12COEG CUTTING AND OFFSETTING HOUSE SERVICE WATER CONNECTIONS (EQUAL TO OR GREATER THAN 3-INCH DIAMETER)  64.12ESEG   | 64.11EL WITHDRAWING AND DELIVERING VARIOUS CASTINGS  64.11EL WITHDRAWING AND REPLACING HOUSE SERVICES USING 1-1/2- INCH OR LARGER SCREW TAPS  64.12COEG CUTTING AND OFFSETTING HOUSE SERVICE WATER CONNECTIONS (EQUAL TO OR GREATER THAN 3-INCH DIAMETER)  | 64.11EL WITHDRAWING AND DELIVERING VARIOUS CASTINGS  64.11EL WITHDRAWING AND REPLACING HOUSE SERVICES USING 1-1/2- INCH OR LARGER SCREW TAPS  64.12COEG  CUTTING AND OFFSETTING HOUSE SERVICE WATER CONNECTIONS  (EQUAL TO OR GREATER THAN 3-INCH DIAMETER)  | 64.11EL WITHDRAWING AND DELIVERING VARIOUS CASTINGS  64.11EL WITHDRAWING AND REPLACING HOUSE SERVICES USING 1-1/2- INCH OR LARGER SCREW TAPS  64.12COEG CUTTING AND OFFSETTING HOUSE SERVICE WATER CONNECTIONS (EQUAL TO OR GREATER THAN 3-INCH DIAMETER)   
   | 64.11EL WITHDRAWING AND DELIVERING VARIOUS CASTINGS  64.11EL WITHDRAWING AND REPLACING HOUSE SERVICES USING 1-1/2- INCH OR LARGER SCREW TAPS  64.12COEG CUTTING AND OFFSETTING HOUSE SERVICE WATER CONNECTIONS (EQUAL TO OR GREATER THAN 3-INCH DIAMETER))  
  | 64.11EL WITHDRAWING AND DELIVERING VARIOUS CASTINGS  64.11EL WITHDRAWING AND REPLACING HOUSE SERVICES USING 1-1/2- INCH OR LARGER SCREW TAPS  64.12COEG  CUTTING AND OFFSETTING HOUSE SERVICE WATER CONNECTIONS  (EQUAL TO OR GREATER THAN 3-INCH DIAMETER)  | 64.11EL WITHDRAWING AND DELIVERING VARIOUS CASTINGS  64.11EL WITHDRAWING AND REPLACING HOUSE SERVICES USING 1-1/2- INCH OR LARGER SCREW TAPS  64.12COEG CUTTING AND OFFSETTING HOUSE SERVICE WATER CONNECTIONS (EQUAL TO OR GREATER THAN 3-INCH DIAMETER)  | 64.11EL  WITHDRAWING AND REPLACING HOUSE SERVICES USING 1-1/2- INCH OR LARGER SCREW TAPS  64.12COEG  CUTTING AND OFFSETTING HOUSE SERVICE WATER CONNECTIONS  COUNTY OF COEFFETTING HOUSE SERVICE WATER CONNECTIONS   
   | 64.11EL WITHDRAWING AND DELIVERING VARIOUS CASTINGS  64.11EL WITHDRAWING AND REPLACING HOUSE SERVICES USING 1-1/2- INCH OR LARGER SCREW TAPS  64.12COEG  CUTTING AND OFFSETTING HOUSE SERVICE WATER CONNECTIONS  | 64.12COEG  FURNISHING AND DELIVERING VARIOUS CASTINGS  64.12COEG  CUTTING AND OFFSETTING HOUSE SERVICE WATER CONNECTIONS  62.00  | 64.11EL  WITHDRAWING AND REPLACING HOUSE SERVICES USING 1-1/2- INCH OR LARGER SCREW TAPS  64.12COEG  | 64.12COEG FURNISHING AND DELIVERING VARIOUS CASTINGS 64.11EL WITHDRAWING AND REPLACING HOUSE SERVICES USING 1-1/2- INCH OR LARGER SCREW TAPS 64.12COEG   | 64.12COEG FURNISHING AND DELIVERING VARIOUS CASTINGS  64.11EL WITHDRAWING AND REPLACING HOUSE SERVICES USING 1-1/2- INCH OR LARGER SCREW TAPS  64.12COEG 25.00  
  | FURNISHING AND DELIVERING VARIOUS CASTINGS  64.11EL  WITHDRAWING AND REPLACING HOUSE SERVICES USING 1-1/2- INCH OR LARGER SCREW TAPS  64.12COFG  | 64.11EL WITHDRAWING AND REPLACING HOUSE SERVICES USING 1-1/2- INCH OR LARGER SCREW TAPS  | 64.11EL WITHDRAWING AND REPLACING HOUSE SERVICES USING 1-1/2- INCH OR LARGER SCREW TAPS  |  | STATES NAMED AND THE PARTY OF T | TIEM NUMBER AND DESCRIPTION OF QUANTITY ONIT DOUBLINGS OTS F   
   |
| FURNISHING AND DELIVERING VARIOUS CASTINGS  64.11EL WITHDRAWING AND REPLACING HOUSE SERVICES USING 1-1/2- INCH OR LARGER SCREW TAPS  64.12COEG CUTTING AND OFFSETTING HOUSE SERVICE WATER CONNECTIONS (EQUAL TO OR GREATER THAN 3-INCH DIAMETER)  64.12ESEG EXTENDING HOUSE SERVICE WATER CONNECTIONS (EQUAL TO OR GREATER THAN 3-INCH DIAMETER)  64.13WC12  64.13WC12  65.11BR  65.11BR  65.11BR  65.11BR  65.21PS  66.21PS  66.21PS  66.21PS   | 64.12ESEG EVENISHING AND DELIVERING VARIOUS CASTINGS  64.12ECOEG CUTTING AND OFFSETTING HOUSE SERVICES USING 1-1/2- INCH OR LARGER SCREW TAPS  64.12COEG CUTTING AND OFFSETTING HOUSE SERVICE WATER CONNECTIONS (EQUAL TO OR GREATER THAN 3-INCH DIAMETER)  64.12ESEG EXTENDING HOUSE SERVICE WATER CONNECTIONS (EQUAL TO OR GREATER THAN 3-INCH DIAMETER)  64.13WC12  64.13WC12  64.13WC12  64.13WC12  FURNISHING, DELIVERING AND INSTALLING WET CONNECTION SLEEVE ON 12-INCH WATER MAIN PIPE WITH VARIOUS OUTLETS  | 64.12ESEG EVENISHING AND DELIVERING VARIOUS CASTINGS  64.12ECOEG CUTTING AND OFFSETTING HOUSE SERVICES USING 1-1/2- INCH OR LARGER SCREW TAPS  64.12COEG CUTTING AND OFFSETTING HOUSE SERVICE WATER CONNECTIONS (EQUAL TO OR GREATER THAN 3-INCH DIAMETER)  64.12ESEG EXTENDING HOUSE SERVICE WATER CONNECTIONS (EQUAL TO OR GREATER THAN 3-INCH DIAMETER)  64.13WC12  64.13WC12  64.13WC12  64.13WC12  64.13WC12  64.13WC12  64.13WC12  64.13WC12   | 64.11EL WITHDRAWING AND DELIVERING VARIOUS CASTINGS  64.11EL WITHDRAWING AND REPLACING HOUSE SERVICES USING 1-1/2- INCH OR LARGER SCREW TAPS  64.12COEG CUTTING AND OFFSETTING HOUSE SERVICE WATER CONNECTIONS (EQUAL TO OR GREATER THAN 3-INCH DIAMETER)  64.12ESEG  EXTENDING HOUSE SERVICE WATER CONNECTIONS (EQUAL TO OR GREATER THAN 3-INCH DIAMETER)   | 64.12COEG CUTTING AND OFFSETTING HOUSE SERVICE WATER CONNECTIONS (EQUAL TO OR GREATER THAN 3-INCH DIAMETER)  64.12ESEG EXTENDING HOUSE SERVICE WATER CONNECTIONS (EQUAL TO OR GREATER THAN 3-INCH DIAMETER)  64.12ESEG EXTENDING HOUSE SERVICE WATER CONNECTIONS (EQUAL TO OR GREATER THAN 3-INCH DIAMETER)  
   | 64.12COEG CUTTING AND OFFSETTING HOUSE SERVICE USING 1-1/2- INCH OR LARGER SCREW TAPS 64.12COEG CUTTING AND OFFSETTING HOUSE SERVICE WATER CONNECTIONS (EQUAL TO OR GREATER THAN 3-INCH DIAMETER) 64.12ESEG EXTENDING HOUSE SERVICE WATER CONNECTIONS (EQUAL TO OR GREATER THAN 3-INCH DIAMETER) GREATER THAN 3-INCH DIAMETER)   | 64.12ESEG EURNISHING AND DELIVERING VARIOUS CASTINGS  64.12ESEG EXTENDING HOUSE SERVICES USING 1-1/2- INCH OR LARGER SCREW TAPS  64.12COEG CUTTING AND OFFSETTING HOUSE SERVICE WATER CONNECTIONS (EQUAL TO OR GREATER THAN 3-INCH DIAMETER)  64.12ESEG EXTENDING HOUSE SERVICE WATER CONNECTIONS (EQUAL TO OR GREATER THAN 3-INCH DIAMETER)   | 64.12ESEG  | 64.12EOEG CUTTING AND OFFSETTING HOUSE SERVICES USING 1-1/2- INCH OR LARGER SCREW TAPS 64.12COEG CUTTING AND OFFSETTING HOUSE SERVICE WATER CONNECTIONS (EQUAL TO OR GREATER THAN 3-INCH DIAMETER) 64.12ESEG EXTENDING HOUSE SERVICE WATER CONNECTIONS (EQUAL TO OR GREATER THAN 3-INCH DIAMETER) GREATER THAN 3-INCH DIAMETER)  | 64.12COEG CUTTING AND OFFSETTING HOUSE SERVICE WATER CONNECTIONS (EQUAL TO OR GREATER THAN 3-INCH DIAMETER)  64.12ESEG EXTENDING HOUSE SERVICE WATER CONNECTIONS (EQUAL TO OR GREATER THAN 3-INCH DIAMETER)  64.12ESEG EXTENDING HOUSE SERVICE WATER CONNECTIONS (EQUAL TO OR EXTENDING HOUSE  | 64.12ESEG  64.11EL  64.12ESEG  65.00  66.1000 
66.1000  66.1 | 64.12ESEG  FURNISHING AND DELIVERING VARIOUS CASTINGS  64.11EL  WITHDRAWING AND REPLACING HOUSE SERVICES USING 1-1/2- INCH OR LARGER SCREW TAPS  64.12COEG  CUTTING AND OFFSETTING HOUSE SERVICE WATER CONNECTIONS  (EQUAL TO OR GREATER THAN 3-INCH DIAMETER)  64.12ESEG  EXTENDING LIVING SERVICE WATER CONNECTIONS  (EQUAL TO OR GREATER THAN 3-INCH DIAMETER)  | 64.12ESEG  FURNISHING AND DELIVERING VARIOUS CASTINGS  64.11EL  WITHDRAWING AND REPLACING HOUSE SERVICES USING 1-1/2- INCH OR LARGER SCREW TAPS  64.12COEG  CUTTING AND OFFSETTING HOUSE SERVICE WATER CONNECTIONS  (EQUAL TO OR GREATER THAN 3-INCH DIAMETER)  64.12ESEG  10.00   
   | 63.11VC FURNISHING AND DELIVERING VARIOUS CASTINGS  64.11EL WITHDRAWING AND REPLACING HOUSE SERVICES USING 1-1/2- INCH OR LARGER SCREW TAPS  64.12COEG CUTTING AND OFFSETTING HOUSE SERVICE WATER CONNECTIONS (EQUAL TO OR GREATER THAN 3-INCH DIAMETER)  64.12ESEG  | 64.11EL WITHDRAWING AND DELIVERING VARIOUS CASTINGS  64.11EL WITHDRAWING AND REPLACING HOUSE SERVICES USING 1-1/2- INCH OR LARGER SCREW TAPS  64.12COEG CUTTING AND OFFSETTING HOUSE SERVICE WATER CONNECTIONS (EQUAL TO OR GREATER THAN 3-INCH DIAMETER)  
   | 64.12COEG  64.12COEG  64.12COEG  CUTTING AND OFFSETTING HOUSE SERVICE WATER CONNECTIONS  (EQUAL TO OR GREATER THAN 3-INCH DIAMETER)  | 63.11VC FURNISHING AND DELIVERING VARIOUS CASTINGS  64.11EL WITHDRAWING AND REPLACING HOUSE SERVICES USING 1-1/2- INCH OR LARGER SCREW TAPS  64.12COEG CUTTING AND OFFSETTING HOUSE SERVICE WATER CONNECTIONS (EQUAL TO OR GREATER THAN 3-INCH DIAMETER)   
  | 63.11VC FURNISHING AND DELIVERING VARIOUS CASTINGS  64.11EL WITHDRAWING AND REPLACING HOUSE SERVICES USING 1-1/2- INCH OR LARGER SCREW TAPS  64.12COEG CUTTING AND OFFSETTING HOUSE SERVICE WATER CONNECTIONS (EQUAL TO OR GREATER THAN 3-INCH DIAMETER))  
   | 64.12COEG  64.12COEG  CUTTING AND OFFSETTING HOUSE SERVICE WATER CONNECTIONS  (EQUAL TO OR GREATER THAN 3-INCH DIAMETER)   | 63.11VC FURNISHING AND DELIVERING VARIOUS CASTINGS  64.11EL WITHDRAWING AND REPLACING HOUSE SERVICES USING 1-1/2- INCH OR LARGER SCREW TAPS  64.12COEG CUTTING AND OFFSETTING HOUSE SERVICE WATER CONNECTIONS (EQUAL TO OR GREATER THAN 3-INCH DIAMETER)   | 64.11EL WITHDRAWING AND DELIVERING VARIOUS CASTINGS  64.11EL WITHDRAWING AND REPLACING HOUSE SERVICES USING 1-1/2- INCH OR LARGER SCREW TAPS  64.12COEG CUTTING AND OFFSETTING HOUSE SERVICE WATER CONNECTIONS  66.11COEG CUTTING AND OFFSETTING HOUSE SERVICE WATER CONNECTIONS   | 64.12COEG  FURNISHING AND DELIVERING VARIOUS CASTINGS  64.12COEG  CUTTING AND OFFSETTING HOUSE SERVICE WATER CONNECTIONS  15.00  5.00  64.12COEG   | 63.11VC FURNISHING AND DELIVERING VARIOUS CASTINGS  64.11EL WITHDRAWING AND REPLACING HOUSE SERVICES USING 1-1/2- INCH OR LARGER SCREW TAPS  64.12COEG CUTTING AND OFFSETTING HOUSE SERVICE WATER
CONNECTIONS  25.00   | 64.12COEG FURNISHING AND DELIVERING VARIOUS CASTINGS  64.11EL WITHDRAWING AND REPLACING HOUSE SERVICES USING 1-1/2- INCH OR LARGER SCREW TAPS  64.12COEG   | 63.11VC FURNISHING AND DELIVERING VARIOUS CASTINGS  64.11EL WITHDRAWING AND REPLACING HOUSE SERVICES USING 1-1/2- INCH OR LARGER SCREW TAPS  64.12COEG   | 63.11VC FURNISHING AND DELIVERING VARIOUS CASTINGS  64.11EL WITHDRAWING AND REPLACING HOUSE SERVICES USING 1-1/2- INCH OR LARGER SCREW TAPS  64.12COEG  25.00  | 63.11VC FURNISHING AND DELIVERING VARIOUS CASTINGS  64.11EL WITHDRAWING AND REPLACING HOUSE SERVICES USING 1-1/2- INCH OR LARGER SCREW TAPS  64.12COFG   
   | 63.11VC FURNISHING AND DELIVERING VARIOUS CASTINGS 64.11EL WITHDRAWING AND REPLACING HOUSE SERVICES USING 1-1/2- INCH OR LARGER SCREW TAPS   | 63.11VC FURNISHING AND DELIVERING VARIOUS CASTINGS 64.11EL WITHDRAWING AND REPLACING HOUSE SERVICES USING 1-1/2- INCH OR LARGER SCREW TAPS   |  |  | TIEM NUMBER AND DESCRIPTION OF QUANTITY UNIT DOUGARS  
  |
| 64.11EL WITHDRAWING AND DELIVERING VARIOUS CASTINGS  64.11EL WITHDRAWING AND REPLACING HOUSE SERVICES USING 1-1/2- INCH OR LARGER SCREW TAPS  64.12COEG CUTTING AND OFFSETTING HOUSE SERVICE WATER CONNECTIONS (EQUAL TO OR GREATER THAN 3-INCH DIAMETER)  64.12ESEG EXTENDING HOUSE SERVICE WATER CONNECTIONS (EQUAL TO OR GREATER THAN 3-INCH DIAMETER)  64.12ESEG EXTENDING HOUSE SERVICE WATER CONNECTIONS (EQUAL TO OR GREATER THAN 3-INCH DIAMETER)  65.11BR 65.11BR FURNISHING, DELIVERING AND INSTALLING BANDS, RODS, WASHERS, ETC., COMPLETE, FOR RESTRAINING, JOINTS  66.21PS  66.21PS  66.21PS  | FURNISHING AND DELIVERING VARIOUS CASTINGS  64.11EL  WITHDRAWING AND REPLACING HOUSE SERVICES USING 1-1/2- INCH OR LARGER SCREW TAPS  64.12COEG  CUTTING AND OFFSETTING HOUSE SERVICE WATER CONNECTIONS (EQUAL TO OR GREATER THAN 3-INCH DIAMETER))  64.12ESEG  EXTENDING HOUSE SERVICE WATER CONNECTIONS (EQUAL TO OR GREATER THAN 3-INCH DIAMETER))  64.13WC12  64.13WC12  FURNISHING, DELIVERING AND INSTALLING WET CONNECTION SLEEVE ON 12-INCH WATER MAIN PIPE WITH VARIOUS OUTLETS   | FURNISHING AND DELIVERING VARIOUS CASTINGS  FURNISHING AND DELIVERING VARIOUS CASTINGS  64.11EL  WITHDRAWING AND REPLACING HOUSE SERVICES USING 1-1/2- INCH OR LARGER SCREW TAPS  64.12COEG  CUTTING AND OFFSETTING HOUSE SERVICE WATER CONNECTIONS  (EQUAL TO OR GREATER THAN 3-INCH DIAMETER)  64.13ESEG  EXTENDING HOUSE SERVICE WATER CONNECTIONS (EQUAL TO OR GREATER THAN 3-INCH DIAMETER)  64.13WC12  64.13WC12  FURNISHING, DELIVERING AND INSTALLING WET CONNECTION  SLEEVE ON 12-INCH WATER MAIN PIPE WITH VARIOUS OUTLETS   | 64.11EL WITHDRAWING AND DELIVERING VARIOUS CASTINGS  64.11EL WITHDRAWING AND REPLACING HOUSE SERVICES USING 1-1/2- INCH OR LARGER SCREW TAPS  64.12COEG CUTTING AND OFFSETTING HOUSE SERVICE WATER CONNECTIONS (EQUAL TO OR GREATER THAN 3-INCH DIAMETER)  64.12ESEG EXTENDING HOUSE SERVICE WATER CONNECTIONS (EQUAL TO OR GREATER THAN 3-INCH DIAMETER)  64.12ESEG EXTENDING HOUSE SERVICE WATER CONNECTIONS (EQUAL TO OR GREATER THAN 3-INCH DIAMETER)  | 64.12COEG CUTTING AND OFFSETTING HOUSE SERVICE USING 1-1/2- INCH OR LARGER SCREW TAPS (64.12COEG CUTTING AND OFFSETTING HOUSE SERVICE WATER CONNECTIONS (EQUAL TO OR GREATER THAN 3-INCH DIAMETER)  64.12ESEG EXTENDING HOUSE SERVICE WATER CONNECTIONS (EQUAL TO OR GREATER THAN 3-INCH DIAMETER)  64.12ESEG EXTENDING HOUSE SERVICE WATER CONNECTIONS (EQUAL TO OR GREATER THAN 3-INCH DIAMETER)   
   | 64.12COEG CUTTING AND OFFSETTING HOUSE SERVICE SUSING 1-1/2- INCH OR LARGER SCREW TAPS 64.12COEG CUTTING AND OFFSETTING HOUSE SERVICE WATER CONNECTIONS (EQUAL TO OR GREATER THAN 3-INCH DIAMETER) 64.12ESEG EXTENDING HOUSE SERVICE WATER CONNECTIONS (EQUAL TO OR GREATER THAN 3-INCH DIAMETER) 64.12ESEG EXTENDING HOUSE SERVICE WATER CONNECTIONS (EQUAL TO OR GREATER THAN 3-INCH DIAMETER)   | 64.11EL WITHDRAWING AND DELIVERING VARIOUS CASTINGS  64.11EL WITHDRAWING AND REPLACING HOUSE SERVICES USING 1-1/2- INCH OR LARGER SCREW TAPS  64.12COEG CUTTING AND OFFSETTING HOUSE SERVICE WATER CONNECTIONS (EQUAL TO OR GREATER THAN 3-INCH DIAMETER)  64.12ESEG  EXTENDING HOUSE SERVICE WATER CONNECTIONS (EQUAL TO OR GREATER THAN 3-INCH DIAMETER)  64.12ESEG  EXTENDING HOUSE SERVICE WATER CONNECTIONS (EQUAL TO OR GREATER THAN 3-INCH DIAMETER)  | FURNISHING AND DELIVERING VARIOUS CASTINGS  64.11EL  WITHDRAWING AND REPLACING HOUSE SERVICES USING 1-1/2- INCH OR LARGER SCREW TAPS  64.12COEG  CUTTING AND OFFSETTING HOUSE SERVICE WATER CONNECTIONS  (EQUAL TO OR GREATER THAN 3-INCH DIAMETER)  64.12ESEG  EXTENDING HOUSE SERVICE WATER CONNECTIONS (EQUAL TO OR GREATER THAN 3-INCH DIAMETER)  GREATER THAN 3-INCH DIAMETER)  | 64.12ESEG EVANISHING AND DELIVERING VARIOUS CASTINGS  64.11EL WITHDRAWING AND REPLACING HOUSE SERVICES USING 1-1/2- INCH OR LARGER SCREW TAPS  64.12COEG CUTTING AND OFFSETTING HOUSE SERVICE WATER CONNECTIONS (EQUAL TO OR GREATER THAN 3-INCH DIAMETER)  64.12ESEG EXTENDING HOUSE SERVICE WATER CONNECTIONS (EQUAL TO OR GREATER THAN 3-INCH DIAMETER)   | 64.11EL WITHDRAWING AND DELIVERING VARIOUS CASTINGS  64.11EL WITHDRAWING AND REPLACING HOUSE SERVICES USING 1-1/2- INCH OR LARGER SCREW TAPS  64.12COEG CUTTING AND OFFSETTING HOUSE SERVICE WATER CONNECTIONS (EQUAL TO OR GREATER THAN 3-INCH DIAMETER))  64.12ESEG EXTENDING HOUSE SERVICE WATER CONNECTIONS (EQUAL TO OR EXTENDING HOUSE SERVICE WATER CONNECTIONS (EQUAL TO OR   
  | 64.12ESEG  65.00  66.1000  66.1000  67.0000  67.0000  67.0000  67.000 | 64.12ESEG  64.11VC  FURNISHING AND DELIVERING VARIOUS CASTINGS  64.11EL  WITHDRAWING AND REPLACING HOUSE SERVICES USING 1-1/2- INCH OR LARGER SCREW TAPS  64.12COEG  CUTTING AND OFFSETTING HOUSE SERVICE WATER CONNECTIONS  (EQUAL TO OR GREATER THAN 3-INCH DIAMETER)  64.12ESEG  64.12ESEG  65.00  CUTTING AND OFFSETTING HOUSE SERVICE WATER CONNECTIONS  (EQUAL TO OR GREATER THAN 3-INCH DIAMETER)  64.12ESEG  65.00   | 64.11EL WITHDRAWING AND DELIVERING VARIOUS CASTINGS  64.11EL WITHDRAWING AND REPLACING HOUSE SERVICES USING 1-1/2- INCH OR LARGER SCREW TAPS  64.12COEG CUTTING AND OFFSETTING HOUSE SERVICE WATER CONNECTIONS (EQUAL TO OR GREATER THAN 3-INCH DIAMETER)  64.12ESEG  15.00  25.00  
  | 64.11EL WITHDRAWING AND DELIVERING VARIOUS CASTINGS  64.11EL WITHDRAWING AND REPLACING HOUSE SERVICES USING 1-1/2- INCH OR LARGER SCREW TAPS  64.12COEG CUTTING AND OFFSETTING HOUSE SERVICE WATER CONNECTIONS (EQUAL TO OR GREATER THAN 3-INCH DIAMETER)  64.12ESEG       
   | 64.11EL WITHDRAWING AND DELIVERING VARIOUS CASTINGS  64.11EL WITHDRAWING AND REPLACING HOUSE SERVICES USING 1-1/2- INCH OR LARGER SCREW TAPS  64.12COEG CUTTING AND OFFSETTING HOUSE SERVICE WATER CONNECTIONS (EQUAL TO OR GREATER THAN 3-INCH DIAMETER)  | FURNISHING AND DELIVERING VARIOUS CASTINGS  64.11EL WITHDRAWING AND REPLACING HOUSE SERVICES USING 1-1/2- INCH OR LARGER SCREW TAPS  64.12COEG CUTTING AND OFFSETTING HOUSE SERVICE WATER CONNECTIONS (EQUAL TO OR GREATER THAN 3-INCH DIAMETER)   | 64.11EL WITHDRAWING AND DELIVERING VARIOUS CASTINGS  64.11EL WITHDRAWING AND REPLACING HOUSE SERVICES USING 1-1/2- INCH OR LARGER SCREW TAPS  64.12COEG CUTTING AND OFFSETTING HOUSE SERVICE WATER CONNECTIONS (EQUAL TO OR GREATER THAN 3-INCH DIAMETER)   
   | E3.11VC FURNISHING AND DELIVERING VARIOUS CASTINGS  64.11EL WITHDRAWING AND REPLACING HOUSE SERVICES USING 1-1/2- INCH OR LARGER SCREW TAPS  64.12COEG CUTTING AND OFFSETTING HOUSE SERVICE WATER CONNECTIONS (EQUAL TO OR GREATER THAN 3-INCH DIAMETER))   
  | FURNISHING AND DELIVERING VARIOUS CASTINGS  64.11EL WITHDRAWING AND REPLACING HOUSE SERVICES USING 1-1/2- INCH OR LARGER SCREW TAPS  64.12COEG CUTTING AND OFFSETTING HOUSE SERVICE WATER CONNECTIONS (EQUAL TO OR GREATER THAN 3-INCH DIAMETER)   | FURNISHING AND DELIVERING VARIOUS CASTINGS  64.11EL WITHDRAWING AND REPLACING HOUSE SERVICES USING 1-1/2- INCH OR LARGER SCREW TAPS  64.12COEG CUTTING AND OFFSETTING HOUSE SERVICE WATER CONNECTIONS (GOUAL TO OR GREATER THAN 3-INCH DIAMETER)   | 64.11EL WITHDRAWING AND DELIVERING VARIOUS CASTINGS  64.11EL WITHDRAWING AND REPLACING HOUSE SERVICES USING 1-1/2- INCH OR LARGER SCREW TAPS  64.12COEG CUTTING AND OFFSETTING HOUSE SERVICE WATER CONNECTIONS COUNTY OF COEFFETTING HOUSE SERVICE WATER CONNECTIONS   | FURNISHING AND DELIVERING VARIOUS
CASTINGS  64.11EL  WITHDRAWING AND REPLACING HOUSE SERVICES USING 1-1/2- INCH OR LARGER SCREW TAPS  64.12COEG  CUTTING AND OFFSETTING HOUSE SERVICE WATER CONNECTIONS  | 63.11VC FURNISHING AND DELIVERING VARIOUS CASTINGS  64.11EL WITHDRAWING AND REPLACING HOUSE SERVICES USING 1-1/2- INCH OR LARGER SCREW TAPS  64.12COEG CUTTING AND OFFSETTING HOUSE SERVICE WATER CONNECTIONS  25.00   | 63.11VC FURNISHING AND DELIVERING VARIOUS CASTINGS  64.11EL WITHDRAWING AND REPLACING HOUSE SERVICES USING 1-1/2- INCH OR LARGER SCREW TAPS  64.12COEG   | 63.11VC FURNISHING AND DELIVERING VARIOUS CASTINGS  64.11EL WITHDRAWING AND REPLACING HOUSE SERVICES USING 1-1/2- INCH OR LARGER SCREW TAPS  64.12COEG   | 63.11VC FURNISHING AND DELIVERING VARIOUS CASTINGS  64.11EL WITHDRAWING AND REPLACING HOUSE SERVICES USING 1-1/2- INCH OR LARGER SCREW TAPS  64.12COEG  25.00  
   | 63.11VC FURNISHING AND DELIVERING VARIOUS CASTINGS  64.11EL WITHDRAWING AND REPLACING HOUSE SERVICES USING 1-1/2- INCH OR LARGER SCREW TAPS  64.12COFG   | 63.11VC FURNISHING AND DELIVERING VARIOUS CASTINGS  64.11EL WITHDRAWING AND REPLACING HOUSE SERVICES USING 1-1/2- INCH OR LARGER SCREW TAPS  | FURNISHING AND DELIVERING VARIOUS CASTINGS  64.11EL  WITHDRAWING AND REPLACING HOUSE SERVICES USING 1-1/2- INCH OR LARGER SCREW TAPS   |  | I EM NOMBER MICRESCALL INCH. GER GOANIELLE GONIE EDOLEGAS CIS.  
  | TIEM NUMBER AND DESCRIPTION OF QUANTITIES UNIT DOLLARS CONSTRUCTOR   |
| 63.11VC FURNISHING AND DELIVERING VARIOUS CASTINGS  64.11EL WITHDRAWING AND REPLACING HOUSE SERVICES USING 1-1/2- INCH OR LARGER SCREW TAPS G4.12COEG CUTTING AND OFFSETTING HOUSE SERVICE WATER CONNECTIONS (EQUAL TO OR GREATER THAN 3-INCH DIAMETER)  64.12ESEG EXTENDING HOUSE SERVICE WATER CONNECTIONS (EQUAL TO OR GREATER THAN 3-INCH DIAMETER)  64.13WC12 STENDING HOUSE SERVICE WATER CONNECTIONS (EQUAL TO OR GREATER THAN 3-INCH DIAMETER)  64.13WC12 SALEEVE ON 12-INCH WATER MAIN PIPE WITH VARIOUS OUTLETS 65.11BR FURNISHING, DELIVERING AND INSTALLING BANDS, RODS, WASHERS, ETC., COMPLETE, FOR RESTRAINING JOINTS 66.21PS  66.21PS  | FURNISHING AND DELIVERING VARIOUS CASTINGS  64.11EL  WITHDRAWING AND REPLACING HOUSE SERVICES USING 1-1/2- INCH OR LARGER SCREW TAPS  64.12COEG  CUTTING AND OFFSETTING HOUSE SERVICE WATER CONNECTIONS (EQUAL TO OR GREATER THAN 3-INCH DIAMETER))  64.12ESEG  EXTENDING HOUSE SERVICE WATER CONNECTIONS (EQUAL TO OR GREATER THAN 3-INCH DIAMETER))  64.13WC12  64.13WC12  64.13WC12  64.13WC12  64.13WC12  64.13WC12  65.00  75.00  75.00  75.00  75.00  76.00  | FURNISHING AND DELIVERING VARIOUS CASTINGS  64.11EL WITHDRAWING AND REPLACING HOUSE SERVICES USING 1-1/2- INCH OR LARGER SCREW TAPS  64.12COEG CUTTING AND OFFSETTING HOUSE SERVICE WATER CONNECTIONS (EQUAL TO OR GREATER THAN 3-INCH DIAMETER)  64.12ESEG EXTENDING HOUSE SERVICE WATER CONNECTIONS (EQUAL TO OR GREATER THAN 3-INCH DIAMETER)  64.13WC12 FURNISHING, DELIVERING AND INSTALLING WET CONNECTION SLEEVE ON 12-INCH WATER MAIN PIPE WITH VARIOUS OUTLETS  | 63.11VC FURNISHING AND DELIVERING VARIOUS CASTINGS 64.11EL WITHDRAWING AND REPLACING HOUSE SERVICES USING 1-1/2- INCH OR LARGER SCREW TAPS 64.12COEG CUTTING AND OFFSETTING HOUSE SERVICE WATER CONNECTIONS (EQUAL TO OR GREATER THAN 3-INCH DIAMETER) 64.12ESEG EXTENDING HOUSE SERVICE WATER CONNECTIONS (EQUAL TO OR GREATER THAN 3-INCH DIAMETER) 64.12ESEG EXTENDING HOUSE SERVICE WATER CONNECTIONS (EQUAL TO OR GREATER THAN 3-INCH DIAMETER)   | FURNISHING AND DELIVERING VARIOUS CASTINGS  64.11EL  WITHDRAWING AND REPLACING HOUSE SERVICES USING 1-1/2- INCH OR LARGER SCREW TAPS  64.12COEG  CUTTING AND OFFSETTING HOUSE SERVICE WATER CONNECTIONS (EQUAL TO OR GREATER THAN 3-INCH DIAMETER)  64.12ESEG  EXTENDING HOUSE SERVICE WATER CONNECTIONS (EQUAL TO OR GREATER THAN 3-INCH DIAMETER)  65.00  CUTTING AND OFFSETTING HOUSE SERVICE WATER CONNECTIONS (EQUAL TO OR GREATER THAN 3-INCH DIAMETER)  
   | 63.11VC FURNISHING AND DELIVERING VARIOUS CASTINGS  64.11EL WITHDRAWING AND REPLACING HOUSE SERVICES USING 1-1/2- INCH OR LARGER SCREW TAPS 64.12COEG CUTTING AND OFFSETTING HOUSE SERVICE WATER CONNECTIONS (EQUAL TO OR GREATER THAN 3-INCH DIAMETER) 64.12ESEG EXTENDING HOUSE SERVICE WATER CONNECTIONS (EQUAL TO OR GREATER THAN 3-INCH DIAMETER) GREATER THAN 3-INCH DIAMETER)   | 63.11VC FURNISHING AND DELIVERING VARIOUS CASTINGS 64.11EL WITHDRAWING AND REPLACING HOUSE SERVICES USING 1-1/2- INCH OR LARGER SCREW TAPS 64.12COEG CUTTING AND OFFSETTING HOUSE SERVICE WATER CONNECTIONS (EQUAL TO OR GREATER THAN 3-INCH DIAMETER) 64.12ESEG EXTENDING HOUSE SERVICE WATER CONNECTIONS (EQUAL TO OR GREATER THAN 3-INCH DIAMETER)  64.12ESEG EXTENDING HOUSE SERVICE WATER CONNECTIONS (EQUAL TO OR GREATER THAN 3-INCH DIAMETER)  | 63.11VC FURNISHING AND DELIVERING VARIOUS CASTINGS  64.11EL WITHDRAWING AND REPLACING HOUSE SERVICES USING 1-1/2- INCH OR LARGER SCREW TAPS  64.12COEG CUTTING AND OFFSETTING HOUSE SERVICE WATER CONNECTIONS (EQUAL TO OR GREATER THAN 3-INCH DIAMETER))  64.12ESEG  EXTENDING HOUSE SERVICE WATER CONNECTIONS (EQUAL TO OR GREATER THAN 3-INCH DIAMETER)  65.00  CUTTING AND OFFSETTING HOUSE SERVICE WATER CONNECTIONS (EQUAL TO OR GREATER THAN 3-INCH DIAMETER)   | 63.11VC FURNISHING AND DELIVERING VARIOUS CASTINGS  64.11EL WITHDRAWING AND REPLACING HOUSE SERVICES USING 1-1/2- INCH OR LARGER SCREW TAPS  64.12COEG CUTTING AND OFFSETTING HOUSE SERVICE WATER CONNECTIONS (EQUAL TO OR GREATER THAN 3-INCH DIAMETER)  64.12ESEG EXTENDING HOUSE SERVICE WATER CONNECTIONS (EQUAL TO OR GREATER THAN 3-INCH DIAMETER) GREATER THAN 3-INCH DIAMETER)   | 64.11EL WITHDRAWING AND DELIVERING VARIOUS CASTINGS  64.11EL WITHDRAWING AND REPLACING HOUSE SERVICES USING 1-1/2- INCH OR LARGER SCREW TAPS  64.12COEG CUTTING AND OFFSETTING HOUSE SERVICE WATER CONNECTIONS (EQUAL TO OR GREATER THAN 3-INCH DIAMETER)  64.12ESEG  EXTENDING HOUSE SERVICE WATER CONNECTIONS (EQUAL TO OR EXTENDING HOUSE SERVICE WATER CONNECTIONS (EQUAL TO OR   
  | 63.11VC FURNISHING AND DELIVERING VARIOUS CASTINGS  64.11EL WITHDRAWING AND REPLACING HOUSE SERVICES USING 1-1/2- INCH OR LARGER SCREW TAPS  64.12COEG CUTTING AND OFFSETTING HOUSE SERVICE WATER CONNECTIONS (EQUAL TO OR GREATER THAN 3-INCH DIAMETER))  64.12ESEG  EXTENDING HOUSE SERVICE WATER CONNECTIONS (EQUAL TO OR  EXTENDING HOUSE SERVICE WATER CONNECTIONS (EQUAL TO OR)  | 64.12ESEG  64.11VC  FURNISHING AND DELIVERING VARIOUS CASTINGS  64.11EL  WITHDRAWING AND REPLACING HOUSE SERVICES USING 1-1/2- INCH OR LARGER SCREW TAPS  64.12COEG  CUTTING AND OFFSETTING HOUSE SERVICE WATER CONNECTIONS  (EQUAL TO OR GREATER THAN 3-INCH DIAMETER)  64.12ESEG  64.12ESEG  65.00  CUTTING AND OFFSETTING HOUSE SERVICE WATER CONNECTIONS  (EQUAL TO OR GREATER THAN 3-INCH DIAMETER)  64.12ESEG  65.00  CUTTING AND OFFSETTING HOUSE SERVICE WATER CONNECTIONS  (EQUAL TO OR GREATER THAN 3-INCH DIAMETER)   | 63.11VC FURNISHING AND DELIVERING VARIOUS CASTINGS  64.11EL WITHDRAWING AND REPLACING HOUSE SERVICES USING 1-1/2- INCH OR LARGER SCREW TAPS  64.12COEG CUTTING AND OFFSETTING HOUSE SERVICE WATER CONNECTIONS (EQUAL TO OR GREATER THAN 3-INCH DIAMETER)  64.12ESEG  15.00   
   | 63.11VC FURNISHING AND DELIVERING VARIOUS CASTINGS  64.11EL WITHDRAWING AND REPLACING HOUSE SERVICES USING 1-1/2- INCH OR LARGER SCREW TAPS 
64.12COEG CUTTING AND OFFSETTING HOUSE SERVICE WATER CONNECTIONS (EQUAL TO OR GREATER THAN 3-INCH DIAMETER)  64.12ESEG  | 63.11VC FURNISHING AND DELIVERING VARIOUS CASTINGS  64.11EL WITHDRAWING AND REPLACING HOUSE SERVICES USING 1-1/2- INCH OR LARGER SCREW TAPS  64.12COEG CUTTING AND OFFSETTING HOUSE SERVICE WATER CONNECTIONS (EQUAL TO OR GREATER THAN 3-INCH DIAMETER))  | 63.11VC FURNISHING AND DELIVERING VARIOUS CASTINGS  64.11EL WITHDRAWING AND REPLACING HOUSE SERVICES USING 1-1/2- INCH OR LARGER SCREW TAPS  64.12COEG CUTTING AND OFFSETTING HOUSE SERVICE WATER CONNECTIONS (EQUAL TO OR GREATER THAN 3-INCH DIAMETER))  | 63.11VC FURNISHING AND DELIVERING VARIOUS CASTINGS  64.11EL WITHDRAWING AND REPLACING HOUSE SERVICES USING 1-1/2- INCH OR LARGER SCREW TAPS 64.12COEG CUTTING AND OFFSETTING HOUSE SERVICE WATER CONNECTIONS (EQUAL TO OR GREATER THAN 3-INCH DIAMETER)  
  | 63.11VC FURNISHING AND DELIVERING VARIOUS CASTINGS  64.11EL WITHDRAWING AND REPLACING HOUSE SERVICES USING 1-1/2- INCH OR LARGER SCREW TAPS  64.12COEG CUTTING AND OFFSETTING HOUSE SERVICE WATER CONNECTIONS (EQUAL TO OR GREATER THAN 3-INCH DIAMETER))  
   | FURNISHING AND DELIVERING VARIOUS CASTINGS  64.11EL WITHDRAWING AND REPLACING HOUSE SERVICES USING 1-1/2- INCH OR LARGER SCREW TAPS  64.12COEG  CUTTING AND OFFSETTING HOUSE SERVICE WATER CONNECTIONS (EQUAL TO OR GREATER THAN 3-INCH DIAMETER))   | 63.11VC FURNISHING AND DELIVERING VARIOUS CASTINGS  64.11EL WITHDRAWING AND REPLACING HOUSE SERVICES USING 1-1/2- INCH OR LARGER SCREW TAPS 64.12COEG CUTTING AND OFFSETTING HOUSE SERVICE WATER CONNECTIONS GOULD TO OR GREATER THAN 3-INCH DIAMETER)   | 63.11VC FURNISHING AND DELIVERING VARIOUS CASTINGS  64.11EL WITHDRAWING AND REPLACING HOUSE SERVICES USING 1-1/2- INCH OR LARGER SCREW TAPS  64.12COEG CUTTING AND OFFSETTING HOUSE SERVICE WATER CONNECTIONS COUNTY OF COEFFETTING HOUSE SERVICE WATER CONNECTIONS   
  | FURNISHING AND DELIVERING VARIOUS CASTINGS  64.11EL WITHDRAWING AND REPLACING HOUSE SERVICES USING 1-1/2- INCH OR LARGER SCREW TAPS  64.12COEG CUTTING AND OFFSETTING HOUSE SERVICE WATER CONNECTIONS  25.00   | 63.11VC FURNISHING AND DELIVERING VARIOUS CASTINGS  64.11EL WITHDRAWING AND REPLACING HOUSE SERVICES USING 1-1/2- INCH OR LARGER SCREW TAPS  64.12COEG CUTTING AND OFFSETTING HOUSE SERVICE WATER CONNECTIONS  25.00   | 63.11VC FURNISHING AND DELIVERING VARIOUS CASTINGS  64.11EL WITHDRAWING AND REPLACING HOUSE SERVICES USING 1-1/2- INCH OR LARGER SCREW TAPS  64.12COEG   | 63.11VC FURNISHING AND DELIVERING VARIOUS CASTINGS 64.11EL WITHDRAWING AND REPLACING HOUSE SERVICES USING 1-1/2- INCH OR LARGER SCREW TAPS 64.12COEG   | 63.11VC FURNISHING AND DELIVERING VARIOUS CASTINGS  64.11EL WITHDRAWING AND REPLACING HOUSE SERVICES USING 1-1/2- INCH OR LARGER SCREW TAPS 64.12COEG  25.00   
   | 63.11VC FURNISHING AND DELIVERING VARIOUS CASTINGS  64.11EL WITHDRAWING AND REPLACING HOUSE SERVICES USING 1-1/2- INCH OR LARGER SCREW TAPS  64.12COFG   | FURNISHING AND DELIVERING VARIOUS CASTINGS  64.11EL WITHDRAWING AND REPLACING HOUSE SERVICES USING 1-1/2- INCH OR LARGER SCREW TAPS  | FURNISHING AND DELIVERING VARIOUS CASTINGS  64.11EL WITHDRAWING AND REPLACING HOUSE SERVICES USING 1-1/2- INCH OR LARGER SCREW TAPS  |  |   
  | TEM NUMBER AND DESCRIPTION OF CLAMPTHY UNIT SOUTHERS)  |
| FURNISHING AND DELIVERING VARIOUS CASTINGS FURNISHING AND DELIVERING VARIOUS CASTINGS   64.11EL WITHDRAWING AND REPLACING HOUSE SERVICES USING 1-1/2- INCH OR LARGER SCREW TAPS CUTTING AND OFFSETTING HOUSE SERVICE WATER CONNECTIONS CUTTING AND OFFSETTING HOUSE SERVICE WATER CONNECTIONS (EQUAL TO OR GREATER THAN 3-INCH DIAMETER)  64.12ESEG EXTENDING HOUSE SERVICE WATER CONNECTIONS (EQUAL TO OR GREATER THAN 3-INCH DIAMETER)  64.13WC12 FURNISHING, DELIVERING AND INSTALLING WET CONNECTION SLEVE ON 12-INCH WATER MAIN PIPE WITH VARIOUS OUTLETS 65.11BR FURNISHING, DELIVERING AND INSTALLING BANDS, RODS, WASHERS, ETC., COMPLETE, FOR RESTRAINING JOINTS  66.21PS  66.21PS  66.21PS   | FURNISHING AND DELIVERING VARIOUS CASTINGS  64.11EL  WITHORAWING AND REPLACING HOUSE SERVICES USING 1-1/2- INCH OR LARGER SCREW TAPS  64.12COEG  CUTTING AND OFFSETTING HOUSE SERVICE WATER CONNECTIONS  (EQUAL TO OR GREATER THAN 3-INCH DIAMETER)  64.12ESEG  EXTENDING HOUSE SERVICE WATER CONNECTIONS  (EQUAL TO OR GREATER THAN 3-INCH DIAMETER)  64.12ESEG  EXTENDING HOUSE SERVICE WATER CONNECTIONS  (EQUAL TO OR GREATER THAN 3-INCH DIAMETER)  64.13WC12  FIRNISHING, DELIVERING AND INSTALLING WET CONNECTION  SLEEVE ON 12-INCH WATER MAIN PIPE WITH VARIOUS OUTLETS  SLEEVE ON 12-INCH WATER MAIN PIPE WITH VARIOUS OUTLETS   | FURNISHING AND DELIVERING VARIOUS CASTINGS  64.11EL  WITHDRAWING AND REPLACING HOUSE SERVICES USING 1-1/2- INCH OR LARGER SCREW TAPS  64.12COEG  CUTTING AND OFFSETTING HOUSE SERVICE WATER CONNECTIONS  (EQUAL TO OR GREATER THAN 3-INCH DIAMETER)  64.12ESEG  EXTENDING HOUSE SERVICE WATER CONNECTIONS (EQUAL TO OR GREATER THAN 3-INCH DIAMETER)  64.13WC12  64.13WC12  64.13WC12  FURNISHING, DELIVERING AND INSTALLING WET CONNECTION  SLEEVE ON 12-INCH WATER MAIN PIPE WITH VARIOUS OUTLETS  15.00  10.00   | 64.12COEG  CUTING AND OFFSETTING HOUSE SERVICES USING 1-1/2- INCH OR LARGER SCREW TAPS  G4.12ESEG  EXTENDING HOUSE SERVICE WATER CONNECTIONS  G4.12ESEG  EXTENDING HOUSE SERVICE WATER CONNECTIONS  GA 12ESEG  EXTENDING HOUSE SERVICE WATER CONNECTIONS  GA 12ESEG  EXTENDING HOUSE SERVICE WATER CONNECTIONS (EQUAL TO OR GREATER THAN 3-INCH DIAMETER)  G4.12ESEG  EXTENDING HOUSE SERVICE WATER CONNECTIONS (EQUAL TO OR GREATER THAN 3-INCH DIAMETER)  GA 13MACASA  10.00   | FURNISHING AND DELIVERING VARIOUS CASTINGS  FURNISHING AND DELIVERING VARIOUS CASTINGS  64.11EL WITHDRAWING AND REPLACING HOUSE SERVICES USING 1-1/2- INCH OR LARGER SCREW TAPS  64.12COEG CUTTING AND OFFSETTING HOUSE SERVICE WATER CONNECTIONS  (EQUAL TO OR GREATER THAN 3-INCH DIAMETER)  64.12ESEG  CUTTING AND OFFSETTING HOUSE SERVICE WATER CONNECTIONS  (EQUAL TO OR GREATER THAN 3-INCH DIAMETER)  64.12ESEG  CUTTING AND OFFSETTING HOUSE SERVICE WATER CONNECTIONS (EQUAL TO OR GREATER THAN 3-INCH DIAMETER)  64.12ESEG  CUTTING AND OFFSETTING HOUSE SERVICE WATER CONNECTIONS (EQUAL TO OR GREATER THAN 3-INCH DIAMETER)   
   | FURNISHING AND DELIVERING VARIOUS CASTINGS  FURNISHING AND DELIVERING VARIOUS CASTINGS  64.11EL WITHDRAWING AND REPLACING HOUSE SERVICES USING 1-1/2- INCH OR LARGER SCREW TAPS  64.12COEG CUTTING AND OFFSETTING HOUSE SERVICE WATER CONNECTIONS  (EQUAL TO OR GREATER THAN 3-INCH DIAMETER)  64.12ESEG  EXTENDING HOUSE SERVICE WATER CONNECTIONS (EQUAL TO OR GREATER THAN 3-INCH DIAMETER)  EXTENDING HOUSE SERVICE WATER CONNECTIONS (EQUAL TO OR GREATER THAN 3-INCH DIAMETER)   | FURINISHING AND DELIVERING VARIOUS CASTINGS  FURINISHING AND DELIVERING VARIOUS CASTINGS  64.11EL WITHDRAWING AND REPLACING HOUSE SERVICES USING 1-1/2- INCH OR LARGER SCREW TAPS  64.12COEG CUTTING AND OFFSETTING HOUSE SERVICE WATER CONNECTIONS (EQUAL TO OR GREATER THAN 3-INCH DIAMETER)  64.12ESEG  EXTENDING HOUSE SERVICE WATER CONNECTIONS (EQUAL TO OR GREATER THAN 3-INCH DIAMETER)  EXTENDING HOUSE SERVICE WATER CONNECTIONS (EQUAL TO OR GREATER THAN 3-INCH DIAMETER)  | FURNISHING AND DELIVERING VARIOUS CASTINGS  FURNISHING AND DELIVERING VARIOUS CASTINGS  64.11EL WITHDRAWING AND REPLACING HOUSE SERVICES USING 1-1/2- INCH OR LARGER SCREW TAPS  64.12COEG CUTTING AND OFFSETTING HOUSE SERVICE WATER CONNECTIONS  (EQUAL TO OR GREATER THAN 3-INCH DIAMETER)  64.12ESEG  EXTENDING HOUSE SERVICE WATER CONNECTIONS (EQUAL TO OR GREATER THAN 3-INCH DIAMETER)  65.00  66.12COEG  CUTTING AND OFFSETTING HOUSE SERVICE WATER CONNECTIONS (EQUAL TO OR GREATER THAN 3-INCH DIAMETER)  66.12COEG  CUTTING AND OFFSETTING HOUSE SERVICE WATER CONNECTIONS (EQUAL TO OR GREATER THAN 3-INCH DIAMETER)  | FURNISHING AND DELIVERING VARIOUS CASTINGS  64.11EL WITHDRAWING AND REPLACING HOUSE SERVICES USING 1-1/2- INCH OR LARGER SCREW TAPS  64.12COEG CUTTING AND OFFSETTING HOUSE SERVICE WATER CONNECTIONS  (EQUAL TO OR GREATER THAN 3-INCH DIAMETER)  64.12ESEG EXTENDING HOUSE SERVICE WATER CONNECTIONS (EQUAL TO OR GREATER THAN 3-INCH DIAMETER)  | FURNISHING AND DELIVERING VARIOUS CASTINGS  64.11EL WITHDRAWING AND REPLACING HOUSE SERVICES USING 1-1/2- INCH OR LARGER SCREW TAPS  64.12COEG CUTTING AND OFFSETTING HOUSE SERVICE WATER CONNECTIONS  (EQUAL TO OR GREATER THAN 3-INCH DIAMETER)  64.12ESEG  EXTENDING HOUSE SERVICE WATER CONNECTIONS (EQUAL TO OR STEADURG DIAMETER)  65.00  CUTTING AND OFFSETTING HOUSE SERVICE WATER CONNECTIONS (EQUAL TO OR GREATER THAN 3-INCH DIAMETER)  66.12ESEG  EXTENDING HOUSE SERVICE WATER CONNECTIONS (EQUAL TO OR STEADURG DIAMETER)   
  | FURNISHING AND DELIVERING VARIOUS CASTINGS  FURNISHING AND DELIVERING VARIOUS CASTINGS  64.11EL  WITHDRAWING AND REPLACING HOUSE SERVICES USING 1-1/2- INCH OR LARGER SCREW TAPS  64.12COEG  CUTTING AND OFFSETTING HOUSE SERVICE WATER CONNECTIONS  (EQUAL TO OR GREATER THAN 3-INCH DIAMETER)  64.12ESEG  EXTENDING HOUSE SERVICE WATER CONNECTIONS (EQUAL TO OR  EXTENDING HOUSE SERVICE WATER CONNECTIONS (EQUAL TO OR)  EXTENDING HOUSE SERVICE WATER CONNECTIONS (EQUAL TO OR)   | 64.11EL WITHDRAWING AND DELIVERING VARIOUS CASTINGS  64.11EL WITHDRAWING AND REPLACING HOUSE SERVICES USING 1-1/2- INCH OR LARGER SCREW TAPS  64.12COEG CUTTING AND OFFSETTING HOUSE SERVICE WATER CONNECTIONS (EQUAL TO OR GREATER THAN 3-INCH DIAMETER)  64.12ESEG  64.12ESEG  CLITICAL TO OR GREATER THAN 3-INCH DIAMETER)  65.00  CL.F.  66.11EC  CUTTING AND OFFSETTING HOUSE SERVICE WATER CONNECTIONS (EQUAL TO OR GREATER THAN 3-INCH DIAMETER)  66.12ESEG  CLITICAL TO OR GREATER THAN 3-INCH DIAMETER)   | 63.11VC         TONS         TONS           FURNISHING AND DELIVERING VARIOUS CASTINGS         5.00         EACH           64.11EL         5.00         EACH           WITHDRAWING AND REPLACING HOUSE SERVICES USING 1-1/2- INCH OR LARGER SCREW TAPS         25.00         L.F.           64.12COEG         CUTTING AND OFFSETTING HOUSE SERVICE WATER CONNECTIONS (EQUAL TO OR GREATER THAN 3-INCH DIAMETER)         25.00         L.F.           64.12ESEG         L.F.         10.00         L.F.   
   | 63.11VC FURNISHING AND DELIVERING VARIOUS CASTINGS  64.11EL WITHDRAWING AND REPLACING HOUSE SERVICES USING 1-1/2- INCH OR LARGER SCREW TAPS 
64.12COEG CUTTING AND OFFSETTING HOUSE SERVICE WATER CONNECTIONS (EQUAL TO OR GREATER THAN 3-INCH DIAMETER)  64.12ESFG  64.13ESFG  64. | 64.11EL  WITHDRAWING AND DELIVERING VARIOUS CASTINGS  64.11EL  WITHDRAWING AND REPLACING HOUSE SERVICES USING 1-1/2- INCH OR LARGER SCREW TAPS  64.12COEG  CUTTING AND OFFSETTING HOUSE SERVICE WATER CONNECTIONS  (EQUAL TO OR GREATER THAN 3-INCH DIAMETER)  | 64.11EL WITHDRAWING AND DELIVERING VARIOUS CASTINGS  64.11EL WITHDRAWING AND REPLACING HOUSE SERVICES USING 1-1/2- INCH OR LARGER SCREW TAPS  64.12COEG CUTTING AND OFFSETTING HOUSE SERVICE WATER CONNECTIONS (EQUAL TO OR GREATER THAN 3-INCH DIAMETER)  | 63.11VC FURNISHING AND DELIVERING VARIOUS CASTINGS  64.11EL WITHDRAWING AND REPLACING HOUSE SERVICES USING 1-1/2- INCH OR LARGER SCREW TAPS  64.12COEG CUTTING AND OFFSETTING HOUSE SERVICE WATER CONNECTIONS (EQUAL TO OR GREATER THAN 3-INCH DIAMETER)  
   | 63.11VC FURNISHING AND DELIVERING VARIOUS CASTINGS  64.11EL WITHDRAWING AND REPLACING HOUSE SERVICES USING 1-1/2- INCH OR LARGER SCREW TAPS  64.12COEG CUTTING AND OFFSETTING HOUSE SERVICE WATER CONNECTIONS (EQUAL TO OR GREATER THAN 3-INCH DIAMETER)  
  | 64.12COEG  64.12COEG  CUTTING AND OFFSETTING HOUSE SERVICE WATER CONNECTIONS  (EQUAL TO OR GREATER THAN 3-INCH DIAMETER)  FURNISHING  15.00  FACH  5.00  EACH  64.12COEG   | 63.11VC FURNISHING AND DELIVERING VARIOUS CASTINGS  64.11EL WITHDRAWING AND REPLACING HOUSE SERVICES USING 1-1/2- INCH OR LARGER SCREW TAPS  64.12COEG CUTTING AND OFFSETTING HOUSE SERVICE WATER CONNECTIONS COUTING AND OFFSETTING HOUSE SERVICE WATER CONNECTIONS COUTING AND OFFSETTING HOUSE SERVICE WATER CONNECTIONS COUTING AND OFFSETTING HOUSE SERVICE WATER CONNECTIONS   | 64.12COEG CUTTING AND OFFSETTING HOUSE SERVICE WATER CONNECTIONS FURNISHING AND DELIVERING VARIOUS CASTINGS FURNISHING AND DELIVERING VARIOUS CASTINGS FURNISHING AND DELIVERING VARIOUS CASTINGS FURNISHING AND OFFSETTING HOUSE SERVICE WATER CONNECTIONS FURNISHING AND OFFSETTING HOUSE SERVICE WATER CONNECTIONS FURNISHING AND OFFSETTING HOUSE SERVICE WATER CONNECTIONS  | 63.11VC FURNISHING AND DELIVERING VARIOUS CASTINGS  64.11EL WITHDRAWING AND REPLACING HOUSE SERVICES USING 1-1/2- INCH OR LARGER SCREW TAPS G4.12COEG CUTTING AND OFFSETTING HOUSE SERVICE WATER CONNECTIONS  CUTTING AND OFFSETTING HOUSE SERVICE WATER CONNECTIONS  CUTTING AND OFFSETTING HOUSE SERVICE WATER CONNECTIONS  15.00  15.00  16.00 
16.00  | 64.12COEG  FURNISHING AND DELIVERING VARIOUS CASTINGS  64.11EL  WITH DRAWING AND REPLACING HOUSE SERVICES USING 1-1/2- INCH OR LARGER SCREW TAPS  64.12COEG  CUTTING AND OFFSETTING HOUSE SERVICE WATER CONNECTIONS  CUTTING AND OFFSETTING HOUSE SERVICE WATER CONNECTIONS  | 63.11VC FURNISHING AND DELIVERING VARIOUS CASTINGS  64.11EL WITHDRAWING AND REPLACING HOUSE SERVICES USING 1-1/2- INCH OR LARGER SCREW TAPS  64.12COEG  15.00  15.00  EACH  64.12COEG  L.F.  | 63.11VC         TONS         TONS         TONS         FURNISHING AND DELIVERING VARIOUS CASTINGS         FURNISHING AND DELIVERING VARIOUS CASTINGS         FURNISHING AND DELIVERING VARIOUS CASTINGS         FOR THE CASH CASH CASH CASH CASH CASH CASH CASH  | 63.11VC FURNISHING AND DELIVERING VARIOUS CASTINGS  64.11EL WITHDRAWING AND REPLACING HOUSE SERVICES USING 1-1/2- INCH OR LARGER SCREW TAPS  64.12COEG  CACH CACH CACH CACH CACH CACH CACH CA  | 63.11VC FURNISHING AND DELIVERING VARIOUS CASTINGS  64.11EL WITHDRAWING AND REPLACING HOUSE SERVICES USING 1-1/2- INCH OR LARGER SCREW TAPS  64.12COFG   
   | 64.11EL WITHDRAWING AND REPLACING HOUSE SERVICES USING 1-1/2- INCH OR LARGER SCREW TAPS  64.12CACH  64.11CACH  | 64.11EL  WITHDRAWING AND REPLACING HOUSE SERVICES USING 1-1/2- INCH OR LARGER SCREW TAPS   |  |  | THE INVITABLE SAMPLES OF THE PARTY OF THE PA |
| ### COLUMNISHING, DELIVERING AND DELIVERING AND DELIVERING CASTINGS  ###################################   | 63.11VC         TIEM NUMBER RICH DESCRIPTION         15.00         TONS         CFS           FURNISHING AND DELIVERING VARIOUS CASTINGS         5.00         EACH         5.00         EACH           64.11EL         5.00         EACH         5.00         EACH         5.00           64.12COEG         CUTTING AND OFFSETTING HOUSE SERVICE WATER CONNECTIONS         25.00         L.F.         5.00           64.12COEG         CUTTING AND OFFSETTING HOUSE SERVICE WATER CONNECTIONS         EQUAL TO OR GREATER THAN 3-INCH DIAMETER)         10.00         L.F.         5.00           64.13WC12         GREATER THAN 3-INCH DIAMETER)         3.00         EACH         5.00         L.F.           64.13WC12         SLEVICH WATER MAIN PIPE WITH VARIOUS OUTLETS         3.00         EACH         5.00  | 63.11VC         TIEM INVINIBER RICH DESCRIPTION         OF QUANTITY         TONS         CFS           FURNISHING AND DELIVERING VARIOUS CASTINGS         5.00         EACH  | 63.11VC FURNISHING AND DELIVERING VARIOUS CASTINGS  64.11EL WITHDRAWING AND REPLACING HOUSE SERVICES USING 1-1/2- INCH OR LARGER SCREW TAPS INCH OR LARGER SCREW TAPS CUTTING AND OFFSETTING HOUSE SERVICE WATER CONNECTIONS (EQUAL TO OR GREATER THAN 3-INCH DIAMETER)  64.12ESEG  EXTENDING HOUSE SERVICE WATER CONNECTIONS (EQUAL TO OR GREATER THAN 3-INCH DIAMETER)  64.12ESEG  EXTENDING HOUSE SERVICE WATER CONNECTIONS (EQUAL TO OR GREATER THAN 3-INCH DIAMETER)  | 63.11VC FURNISHING AND DELIVERING VARIOUS CASTINGS INCH OR LARGER SCREW TAPS FURNISHING AND OFFSETTING HOUSE SERVICES USING 1-1/2-  G4.12COEG CUTTING AND OFFSETTING HOUSE SERVICE WATER CONNECTIONS FEATURE THAN 3-INCH DIAMETER)  G4.12ESEG EXTENDING HOUSE SERVICE WATER CONNECTIONS (EQUAL TO OR GREATER THAN 3-INCH DIAMETER)  GARATER THAN 3-INCH DIAMETER)  EXTENDING HOUSE SERVICE WATER CONNECTIONS (EQUAL TO OR GREATER THAN 3-INCH DIAMETER)  | 63.11VC FURNISHING AND DELIVERING VARIOUS CASTINGS  64.11EL WITHORAWING AND DELIVERING HOUSE SERVICES USING 1-1/2- INCH OR LARGER SCREW TAPS  64.12ESEG  EXTENDING HOUSE SERVICE WATER CONNECTIONS (EQUAL TO OR GREATER THAN 3-INCH DIAMETER)  EXTENDING HOUSE SERVICE WATER CONNECTIONS (EQUAL TO OR GREATER THAN 3-INCH DIAMETER)  EXTENDING HOUSE SERVICE WATER CONNECTIONS (EQUAL TO OR GREATER THAN 3-INCH DIAMETER)  EXTENDING HOUSE SERVICE WATER CONNECTIONS (EQUAL TO OR GREATER THAN 3-INCH DIAMETER)  EXTENDING HOUSE SERVICE WATER CONNECTIONS (EQUAL TO OR GREATER THAN 3-INCH DIAMETER)  EXTENDING HOUSE SERVICE WATER CONNECTIONS (EQUAL TO OR GREATER THAN 3-INCH DIAMETER)   
  | 63.11VC FURNISHING AND DELIVERING VARIOUS CASTINGS  64.11EL WITHDRAWING AND REPLACING HOUSE SERVICES USING 1-1/2- INCH OR LARGER SCREW TAPS  64.12ESEG  64.12ESEG  64.12ESEG  64.12ESEG  64.12ESEG  65.00  66.17CO  66.11CF  66.12CO  66.12CO | CE3.11VC FURNISHING AND DELIVERING VARIOUS CASTINGS FURNISHING AND DEFETTING HOUSE SERVICES USING 1-1/2- INCH OR LARGER SCREW TAPS G4.12COEG CUTTING AND OFFSETTING HOUSE SERVICE WATER CONNECTIONS (EQUAL TO OR GREATER THAN 3-INCH DIAMETER))  G4.12ESEG EXTENDING HOUSE SERVICE WATER CONNECTIONS (EQUAL TO OR GREATER THAN 3-INCH DIAMETER))  EXTENDING HOUSE SERVICE WATER CONNECTIONS (EQUAL TO OR GREATER THAN 3-INCH DIAMETER))   | CALTIEL WITH AND DELIVERING VARIOUS CASTINGS  64.11EL WITHDRAWING AND DELIVERING VARIOUS CASTINGS  64.12COEG  CUTTING AND OFFSETTING HOUSE SERVICE WATER CONNECTIONS  (EQUAL TO OR GREATER THAN 3-INCH DIAMETER))  64.12ESEG  EXTENDING HOUSE SERVICE WATER CONNECTIONS (EQUAL TO OR GREATER THAN 3-INCH DIAMETER))  GREATER THAN 3-INCH DIAMETER)   | C3.11VC FURNISHING AND DELIVERING VARIOUS CASTINGS  64.12ESEG  EACH WITHORAWING AND OFFSETTING HOUSE SERVICE WATER CONNECTIONS  GALLESEG  EACH WITHORAWING AND OFFSETTING HOUSE SERVICE WATER CONNECTIONS  GALLESEG  EACH WITHORAWING AND OFFSETTING HOUSE SERVICE WATER CONNECTIONS  GALLESEG  EACH  10.00  L.F.  10.00  L.F.  10.00  L.F.  | C3.11VC         TEM INUMBER BIT OF CALLARS         CF. QUANTITY         DOLEARS         CTS. IT.           FURNISHING AND DELIVERING VARIOUS CASTINGS         15.00         TONS         TONS         CACH           64.11EL         5.00         EACH         CACH         CACH         CACH         CACH           with DRAWING AND REPLACING HOUSE SERVICES USING 1-1/2-INCH OR LARGER SCREW TAPS         CUTTING AND OFFSETTING HOUSE SERVICE WATER CONNECTIONS         L.F.         CACH         CACH           64.12ESEG         CUTTING AND OFFSETTING HOUSE SERVICE WATER CONNECTIONS (EQUAL TO OR GREATER THAN 3-INCH DIAMETER)         10.00         L.F.         CACH           64.12ESEG         TOOR GREATER THAN 3-INCH DIAMETER)         TOOR CACH         C.F.         CACH  | 63.11VC FURNISHING AND DELIVERING VARIOUS CASTINGS  64.11EL WITHDRAWING AND REPLACING HOUSE SERVICES USING 1-1/2- INCH OR LARGER SCREW TAPS  64.12COEG CUTTING AND OFFSETTING HOUSE SERVICE WATER CONNECTIONS (EQUAL TO OR GREATER THAN 3-INCH DIAMETER)  64.12ESEG  64.12ESEG  CUTTING AND OFFSETTING HOUSE SERVICE WATER CONNECTIONS (EQUAL TO OR GREATER THAN 3-INCH DIAMETER)  64.12ESEG  C.T. F. C.  
  | 63.11VC         TONS         TONS         CTS         CTS           FURNISHING AND DELIVERING VARIOUS CASTINGS         15.00         TONS         TONS         CACH           64.11EL         5.00         EACH         CACH         CACH         CACH         CACH           WITH DRAWING AND REPLACING HOUSE SERVICES USING 1-1/2- INCH OR LARGER SCREW TAPS         64.12COEG         L.F.         CACH   
  | 63.11VC         TONS         FORTAL TONS         CFS   | 63.11VC FURNISHING AND DELIVERING VARIOUS CASTINGS  64.11EL WITHDRAWING AND REPLACING HOUSE SERVICES USING 1-1/2- INCH OR LARGER SCREW TAPS  64.12COEG CUTTING AND OFFSETTING HOUSE SERVICE WATER CONNECTIONS (EQUAL TO OR GREATER THAN 3-INCH DIAMETER)   | 63.11VC FURNISHING AND DELIVERING VARIOUS CASTINGS  64.11EL WITHDRAWING AND REPLACING HOUSE SERVICES USING 1-1/2- INCH OR LARGER SCREW TAPS  64.12COEG CUTTING AND OFFSETTING HOUSE SERVICE WATER CONNECTIONS (EQUAL TO OR GREATER THAN 3-INCH DIAMETER))  
   | 63.11VC TIEM NUMBER and DESCRIPTION OF QUANTITY OF UNITY CONTRING AND DELIVERING VARIOUS CASTINGS 1.12COEG CUTTING AND OFFSETTING HOUSE SERVICE WATER CONNECTIONS (EQUAL TO OR GREATER THAN 3-INCH DIAMETER)  64.12COEG CUTTING AND OFFSETTING HOUSE SERVICE WATER CONNECTIONS (EQUAL TO OR GREATER THAN 3-INCH DIAMETER)  67.11  
   | 63.11VC TONS TONS TONS TONS TONS TONS TO TO TO TONS TO   | 63.11VC FURNISHING AND DELIVERING VARIOUS CASTINGS  64.11EL WITHDRAWING AND REPLACING HOUSE SERVICES USING 1-1/2- INCH OR LARGER SCREW TAPS  64.12COEG  CUTTING AND OFFSETTING HOUSE SERVICE WATER CONNECTIONS  (EQUAL TO OR GREATER THAN 3-INCH DIAMETER)   
   | 63.11VC FURNISHING AND DELIVERING VARIOUS CASTINGS  64.11EL WITHDRAWING AND OFFSETTING HOUSE SERVICES USING 1-1/2- INCH OR LARGER SCREW TAPS CUTTING AND OFFSETTING HOUSE SERVICE WATER CONNECTIONS GEOLAL TO OR GREATER THAN 3-INCH DIAMETER)  63.11VC FUNIT CONSTRUCTIONS FURNISHING AND OFFSETTING HOUSE SERVICE WATER CONNECTIONS FEDURAL TO OR GREATER THAN 3-INCH DIAMETER)  | 63.11VC FURNISHING AND DELIVERING VARIOUS CASTINGS  64.11EL WITHDRAWING AND REPLACING HOUSE SERVICES USING 1-1/2- INCH OR LARGER SCREW TAPS  64.12COEG  CUTTING AND OFFSETTING HOUSE SERVICE WATER CONNECTIONS   | 63.11VC TONS TONS TONS TONS TO   | 63.11VC FURNISHING AND DELIVERING VARIOUS CASTINGS  64.11EL WITHDRAWING AND REPLACING HOUSE SERVICES USING 1-1/2- INCH OR LARGER SCREW TAPS  64.12COEG  CUTTING AND OFFSETTING HOUSE SERVICE WATER CONNECTIONS   | 63.11VC         TONS         FOREARS         CFS: F. F.           FURNISHING AND DELIVERING VARIOUS CASTINGS         15.00         TONS         CACH           64.11EL         5.00         EACH         CACH           WITHDRAWING AND REPLACING HOUSE SERVICES USING 1-1/2- INCH OR LARGER SCREW TAPS         CACH         CACH           64.12COEG         L.F.         C.F.         C.F.   | 63.11VC TONS TONS TONS TONS TONS TO  
   | 63.11VC         TONS         CFS: F. F.           63.11VC         TONS         TONS           FURNISHING AND DELIVERING VARIOUS CASTINGS         5.00         EACH           64.11EL         5.00         EACH           WITHDRAWING AND REPLACING HOUSE SERVICES USING 1-1/2- INCH OR LARGER SCREW TAPS         1/2-           64.12COEG         L.F.         1.F.  | 63.11VC TONS TONS TO TO TONS TO  | 63.11VC TONS OF QUANTITY SUNIT SOULARS CTS TO TONS FURNISHING AND DELIVERING VARIOUS CASTINGS 5.00 EACH WITHDRAWING AND REPLACING HOUSE SERVICES USING 1-1/2- INCH OR LARGER SCREW TAPS  | 63.11VC FURNISHING AND DELIVERING VARIOUS CASTINGS  64.11EL WITHDRAWING AND REPLACING HOUSE SERVICES USING 1-1/2- INCH OR LARGER SCREW TAPS  CONSTITUTE  CONSTITUTE  TONS  TONS  TONS  TONS  TONS  FACH  EACH  S.00  EACH  WITHDRAWING AND REPLACING HOUSE SERVICES USING 1-1/2- INCH OR LARGER SCREW TAPS   |   
  |  |  |
| 64.11EL WITHOUGHING AND DELIVERING VARIOUS CASTINGS FURNISHING AND DELIVERING WATER CONNECTIONS FURNISHING AND OFFSETTING HOUSE SERVICE WATER CONNECTIONS FOUTTING AND OFFSETTING WATER CONNECTIONS FOUTTING AND OFFSETTING WATER CONNECTIONS FOUTTING AND OFFSETTING WATER WAIN PIPE WITH VARIOUS OUTLETS FURNISHING, DELIVERING AND INSTALLING BANDS, FOR SALEVE ON 12-INCH WATER MAIN PIPE WITH VARIOUS OUTLETS FURNISHING, DELIVERING AND INSTALLING BANDS, FOR SALEVE ON 12-INCH WATER MAIN PIPE WITH VARIOUS OUTLETS FURNISHING, DELIVERING AND INSTALLING BANDS, FOR SALEVE ON 12-INCH WATER MAIN PIPE WITH VARIOUS OUTLETS FURNISHING, DELIVERING AND INSTALLING BANDS, FOR SALEVE ON 12-INCH WATER MAIN PIPE WITH VARIOUS OUTLETS FURNISHING, DELIVERING AND INSTALLING BANDS, FOR SALEVE ON 12-INCH WATER MAIN PIPE WITH VARIOUS OUTLETS FURNISHING, DELIVERING AND INSTALLING BANDS, FOR SALEVE ON 12-INCH WATER WAIN PIPE WITH VARIOUS OUTLETS FURNISHING, DELIVERING AND INSTALLING BANDS, FOR SALEVE ON 12-INCH WATER WAIN PIPE WITH VARIOUS OUTLETS FOR SALEVE ON 12-INCH WATER WAIN PIPE WITH VARIOUS OUTLETS FOR SALEVE ON 12-INCH WATER WAIN PIPE WITH VARIOUS OUTLETS FOR SALEVE ON 12-INCH WATER WAIN PIPE WITH VARIOUS OUTLETS FOR SALEVE ON 12-INCH WATER WAIN PIPE WITH VARIOUS OUTLETS FOR SALEVE ON 12-INCH WATER WAIN PIPE WITH VARIOUS OUTLETS FOR SALEVE ON 12-INCH WATER WAIN PIPE WATER VARIOUS OUTLETS FOR SALEVE ON 12-INCH WATER WAIN PIPE WATER VARIOUS OUTLETS FOR SALEVE ON 12-INCH WATER WAIN PIPE WATER VARIOUS OUTLETS FOR SALEVE ON 12-INCH WATER WAIN PIPE WATER VARIOUS OUTLETS FOR SALEVE ON 12-INCH WATER WAIN PIPE WATER VARIOUS OUTLETS FOR SALEVE ON 12-INCH WATER WAIN PIPE WATER VARIOUS OUTLETS FOR SALEVE ON 12-INCH WA | 63.11VC FURNISHING AND DELIVERING VARIOUS CASTINGS 64.11EL WITHDRAWING AND DELIVERING VARIOUS CASTINGS 64.11EL WITHDRAWING AND DELIVERING VARIOUS CASTINGS 64.11EL WITHDRAWING AND REPLACING HOUSE SERVICES USING 1-1/2- INCH OR LARGER SCREW TAPS 64.12COEG CUTTING AND OFFSETTING HOUSE SERVICE WATER CONNECTIONS (EQUAL TO OR GREATER THAN 3-INCH DIAMETER) 64.12ESEG EXTENDING HOUSE SERVICE WATER CONNECTIONS (EQUAL TO OR GREATER THAN 3-INCH DIAMETER) 64.13WC12 FURNISHING, DELIVERING AND INSTALLING WET CONNECTION SLEEVE ON 12-INCH WATER MAIN PIPE WITH VARIOUS OUTLETS SLEEVE ON 12-INCH WATER MAIN PIPE WITH VARIOUS OUTLETS   | 63.11VC FURNISHING AND DELIVERING VARIOUS CASTINGS 64.11EL WITHDRAWING AND DELIVERING VARIOUS CASTINGS 64.12COEG CUTTING AND OFFSETTING HOUSE SERVICE WATER CONNECTIONS (EQUAL TO OR GREATER THAN 3-INCH DIAMETER) 64.12ESEG EXTRADUMG HOUSE SERVICE WATER CONNECTIONS (EQUAL TO OR GREATER THAN 3-INCH DIAMETER) 64.12ESEG EXTRADUMG HOUSE SERVICE WATER CONNECTIONS (EQUAL TO OR GREATER THAN 3-INCH DIAMETER) 64.12ESEG EXTRADUMG HOUSE SERVICE WATER CONNECTIONS (EQUAL TO OR GREATER THAN 3-INCH DIAMETER) 64.13ESEG EXTRADUMG HOUSE SERVICE WATER CONNECTIONS (EQUAL TO OR GREATER THAN 3-INCH DIAMETER) 64.13ESEG EXTRADUMG HOUSE SERVICE WATER CONNECTIONS (EQUAL TO OR SERVICE WATER CONNECTIONS (EQUAL TO OR SERVICE WATER CONNECTIONS (EQUAL TO OR SERVICE WATER WAIN PURPOUS OUTLETS)  64.12ESEG  EXTRADUMG HOUSE SERVICE WATER CONNECTIONS (EQUAL TO OR SERVICE WATER WAIN PURPOUS OUTLETS)   | 63.11VC FURNISHING AND DELIVERING VARIOUS CASTINGS 64.11EL WITHDRAWING AND DELIVERING VARIOUS CASTINGS 64.12COEG CUTTING AND OFFSETTING HOUSE SERVICE WATER CONNECTIONS (EQUAL TO OR GREATER THAN 3-INCH DIAMETER) EXTENDING HOUSE SERVICE WATER CONNECTIONS (EQUAL TO OR GREATER THAN 3-INCH DIAMETER) EXTENDING HOUSE SERVICE WATER CONNECTIONS (EQUAL TO OR GREATER THAN 3-INCH DIAMETER) EXTENDING HOUSE SERVICE WATER CONNECTIONS (EQUAL TO OR GREATER THAN 3-INCH DIAMETER)  | 64.12ESEG EVALUAR INTERNITY OF GREATER THAN 3-INCH DIAMETER)  64.12ESEG EXACTION EVALUATION OF SERVICE WATER CONNECTIONS (EQUAL TO OR GREATER THAN 3-INCH DIAMETER)  64.12ESEG EXTENDING HOUSE SERVICE WATER CONNECTIONS (EQUAL TO OR GREATER THAN 3-INCH DIAMETER)  64.12ESEG EXTENDING HOUSE SERVICE WATER CONNECTIONS (EQUAL TO OR GREATER THAN 3-INCH DIAMETER)  64.12ESEG EXTENDING HOUSE SERVICE WATER CONNECTIONS (EQUAL TO OR GREATER THAN 3-INCH DIAMETER)  | 63.11VC FURNISHING AND DELIVERING VARIOUS CASTINGS  64.11EL WITHDRAWING AND DELIVERING HOUSE
SERVICES USING 1-1/2- INCH OR LARGER SCREW TAPS  64.12ESEG  CUTTING AND OFFSETTING HOUSE SERVICE WATER CONNECTIONS  (EQUAL TO OR GREATER THAN 3-INCH DIAMETER)  EXTENDING HOUSE SERVICE WATER CONNECTIONS (EQUAL TO OR GREATER THAN 3-INCH DIAMETER)  EXTENDING HOUSE SERVICE WATER CONNECTIONS (EQUAL TO OR GREATER THAN 3-INCH DIAMETER)  EXTENDING HOUSE SERVICE WATER CONNECTIONS (EQUAL TO OR GREATER THAN 3-INCH DIAMETER)  | 63.11VC FURNISHING AND DELIVERING VARIOUS CASTINGS  64.11EL WITHDRAWING AND REPLACING HOUSE SERVICES USING 1-1/2- INCH OR LARGER SCREW TAPS  64.12ESEG  CUTTING AND OFFSETTING HOUSE SERVICE WATER CONNECTIONS  (EQUAL TO OR GREATER THAN 3-INCH DIAMETER)  64.12ESEG  EXTENDING HOUSE SERVICE WATER CONNECTIONS (EQUAL TO OR GREATER THAN 3-INCH DIAMETER)  EXTENDING HOUSE SERVICE WATER CONNECTIONS (EQUAL TO OR GREATER THAN 3-INCH DIAMETER)  EXTENDING HOUSE SERVICE WATER CONNECTIONS (EQUAL TO OR GREATER THAN 3-INCH DIAMETER)  | 63.11VC FURNISHING AND DELIVERING VARIOUS CASTINGS 64.11EL WITHDRAWING AND OFFSETTING HOUSE SERVICES USING 1-1/2- INCH OR LARGER SCREW TAPS CUTTING AND OFFSETTING HOUSE SERVICE WATER CONNECTIONS (EQUAL TO OR GREATER THAN 3-INCH DIAMETER)  64.12ESEG  EXTENDING HOUSE SERVICE WATER CONNECTIONS (EQUAL TO OR GREATER THAN 3-INCH DIAMETER)  EXTENDING HOUSE SERVICE WATER CONNECTIONS (EQUAL TO OR GREATER THAN 3-INCH DIAMETER)  EXTENDING HOUSE SERVICE WATER CONNECTIONS (EQUAL TO OR GREATER THAN 3-INCH DIAMETER)   | 63.11VC FURNISHING AND DELIVERING VARIOUS CASTINGS  64.11EL WITHDRAWING AND REPLACING HOUSE SERVICES USING 1-1/2- INCH OR LARGER SCREW TAPS  64.12COEG CUTTING AND OFFSETTING HOUSE SERVICE WATER CONNECTIONS (EQUAL TO OR GREATER THAN 3-INCH DIAMETER))  64.12ESEG  EXTENDING HOUSE SERVICE WATER CONNECTIONS (EQUAL TO OR GREATER THAN 3-INCH DIAMETER))  65.00  64.12ESEG  EXTENDING HOUSE SERVICE WATER CONNECTIONS (EQUAL TO OR GREATER THAN 3-INCH DIAMETER))   | 63.11VC FURNISHING AND DELIVERING VARIOUS CASTINGS  64.11EL WITHDRAWING AND REPLACING HOUSE SERVICES USING 1-1/2- INCH OR LARGER SCREW TAPS  64.12COEG CUTTING AND OFFSETTING HOUSE SERVICE WATER CONNECTIONS (EQUAL TO OR GREATER THAN 3-INCH DIAMETER)  64.12ESEG  EXEMPLIAN 3-INCH DIAMETER)  64.12ESEG  EXEMPLIAN 3-INCH DIAMETER)  64.12ESEG  EXEMPLIAN 3-INCH DIAMETER)  65.00  EACH  F.  66.12COEG  CUTTING AND OFFSETTING HOUSE SERVICE WATER CONNECTIONS (EQUAL TO OR GREATER THAN 3-INCH DIAMETER)  64.12ESEG  EXEMPLIAN 3-INCH DIAMETER)   
  | 63.11VC FURNISHING AND DELIVERING VARIOUS CASTINGS 64.11EL WITHDRAWING AND REPLACING HOUSE SERVICES USING 1-1/2- INCH OR LARGER SCREW TAPS CUTTING AND OFFSETTING HOUSE SERVICE WATER CONNECTIONS (EQUAL TO OR GREATER THAN 3-INCH DIAMETER) EXTENDING HOUSE SERVICE WATER CONNECTIONS (EQUAL TO OR GREATER THAN 3-INCH DIAMETER) EXTENDING HOUSE SERVICE WATER CONNECTIONS (EQUAL TO OR  10.00 | 63.11VC FURNISHING AND DELIVERING VARIOUS CASTINGS  64.11EL WITHDRAWING AND REPLACING HOUSE SERVICES USING 1-1/2- INCH OR LARGER SCREW TAPS  64.12COEG CUTTING AND OFFSETTING HOUSE SERVICE WATER CONNECTIONS (EQUAL TO OR GREATER THAN 3-INCH DIAMETER)  64.12ESEG  64.12ESEG  10.00  1.F.  15.00  EACH  5.00  EACH  64.12COEG  CUTTING AND OFFSETTING HOUSE SERVICE WATER CONNECTIONS (EQUAL TO OR GREATER THAN 3-INCH DIAMETER)  64.12ESEG  10.00 | G3.11VC         TEM NUMBER and DESCRIPTION         OF QUANTITY         JUNIT         COTS         CTS   
  | 63.11VC FURNISHING AND DELIVERING VARIOUS CASTINGS  64.11EL WITHDRAWING AND DELIVERING HOUSE SERVICES USING 1-1/2- INCH OR LARGER SCREW TAPS  64.12COEG CUTTING AND OFFSETTING HOUSE SERVICE WATER CONNECTIONS (EQUAL TO OR GREATER THAN 3-INCH DIAMETER)  64.12EAFG  64.12EAFG  64.12EAFG  64.12EAFG  64.12EAFG  64.12EAFG  65.00  66.11E  70.00 
70.00  | 63.11VC FURNISHING AND DELIVERING VARIOUS CASTINGS  64.11EL WITHDRAWING AND REPLACING HOUSE SERVICES USING 1-1/2- INCH OR LARGER SCREW TAPS  64.12COEG CUTTING AND OFFSETTING HOUSE SERVICE WATER CONNECTIONS (EQUAL TO OR GREATER THAN 3-INCH DIAMETER)   | 63.11VC FURNISHING AND DELIVERING VARIOUS CASTINGS  64.11EL WITHDRAWING AND REPLACING HOUSE SERVICES USING 1-1/2- INCH OR LARGER SCREW TAPS  64.12COEG CUTTING AND OFFSETTING HOUSE SERVICE WATER CONNECTIONS (EQUAL TO OR GREATER THAN 3-INCH DIAMETER)   | 63.11VC FURNISHING AND DELIVERING VARIOUS CASTINGS  64.11EL WITTHDRAWING AND DELIVERING HOUSE SERVICES USING 1-1/2- INCH OR LARGER SCREW TAPS  64.12COEG CUTTING AND OFFSETTING HOUSE SERVICE WATER CONNECTIONS (FOUAL TO OR GREATER THAN 3-INCH DIAMETER))  65.00 FACH FONS FUNDS FUNDS FUNDS FONS FONS FONS FONS FONS FONS FONS FON   
   | GRALITING AND DELIVERING HOUSE SERVICES USING TO CUTTING AND OFFSETTING HOUSE SERVICE WATER CONNECTIONS (EQUAL TO OR GREATER THAN 3-INCH DIAMETER))       OF QUALNTH       TONS       CONTING AND TEACH AND TEAC  
  | 63.11VC FURNISHING AND DELIVERING VARIOUS CASTINGS FURNISHING AND DELIVERING HOUSE SERVICES USING 1-1/2- INCH OR LARGER SCREW TAPS CUTTING AND OFFSETTING HOUSE SERVICE WATER CONNECTIONS (EQUAL TO OR GREATER THAN 3-INCH DIAMETER))  | 63.11VC FURNISHING AND DELIVERING VARIOUS CASTINGS  64.11EL WITHDRAWING AND DELIVERING HOUSE SERVICES USING 1-1/2- INCH OR LARGER SCREW TAPS  64.12COEG CUTTING AND OFFSETTING HOUSE SERVICE WATER CONNECTIONS  66.11COEG CUTTING AND OFFSETTING HOUSE SERVICE WATER CONNECTIONS  67.01AIT TO OR GREATER THAN 3-INCH DIAMETER)   | 63.11VC FURNISHING AND DELIVERING VARIOUS CASTINGS 64.11EL WITHDRAWING AND REPLACING HOUSE SERVICES USING 1-1/2- INCH OR LARGER SCREW TAPS 64.12COEG CUTTING AND OFFSETTING HOUSE SERVICE WATER CONNECTIONS COUTTING AND OFFSETTING HOUSE SERVICE WATER CONNECTIONS COUTTING AND OFFSETTING HOUSE SERVICE WATER CONNECTIONS COUTTING AND OFFSETTING HOUSE SERVICE WATER CONNECTIONS  | 63.11VC EURINISHING AND DELIVERING VARIOUSE SERVICES USING 1-1/2- INCH OR LARGER SCREW TAPS  64.12COEG  64.12COEG  CUTTING AND OFFSETTING HOUSE SERVICE WATER CONNECTIONS  COURTING AND OFFSETTING HOUSE SERVICE WATER CONNECTIONS  COURTING AND OFFSETTING HOUSE SERVICE WATER CONNECTIONS  COURTING AND OFFSETTING HOUSE SERVICE WATER CONNECTIONS   | 63.11VC FURNISHING AND DELIVERING VARIOUS CASTINGS FURNISHING AND REPLACING HOUSE SERVICES USING 1-1/2- INCH OR LARGER SCREW TAPS 64.12COEG CUTTING AND OFFSETTING HOUSE SERVICE WATER CONNECTIONS CUTTING AND OFFSETTING HOUSE SERVICE WATER CONNECTIONS  
   | 63.11VC FURNISHING AND DELIVERING VARIOUS CASTINGS FURNISHING AND DELIVERING VARIOUS CASTINGS  64.11EL withdrawing and replacing house services using 1-1/2- inch or Larger screw Taps inch or Larger Screw Taps 64.12COEG  CEACH  EACH  EACH  EACH  EACH  EACH  EACH  WITHDRAWING AND REPLACING HOUSE SERVICES USING 1-1/2- inch or Larger Screw Taps  64.12COEG  L.F.  | 63.11VC EURINISHING AND DELIVERING VARIOUS CASTINGS FURNISHING AND REPLACING HOUSE SERVICES USING 1-1/2- INCH OR LARGER SCREW TAPS 64.12COEG  COF QUANTIFF TONS TONS TONS TONS TONS TONS TONS FURNISHING TONS TONS TONS TONS TONS TONS TONS TONS   | G3.11VC         TONS         FUNIT         EDOLEARS         CTS  | 63.11VC FURNISHING AND DELIVERING VARIOUS CASTINGS FURNISHING AND DELIVERING VARIOUS CASTINGS 64.11EL withdrawing and replacing house services using 1-1/2- inch or larger screw Taps 64.12COFG  | 63.11VC FURNISHING AND DELIVERING VARIOUS CASTINGS FURNISHING AND REPLACING HOUSE SERVICES USING 1-1/2- INCH OR LARGER SCREW TAPS  64.11EL WITHDRAWING AND REPLACING HOUSE SERVICES USING 1-1/2- INCH OR LARGER SCREW TAPS   | 63.11VC FURNISHING AND DELIVERING VARIOUS CASTINGS FURNISHING AND DELIVERING HOUSE SERVICES USING 1-1/2- INCH OR LARGER SCREW TAPS  TEM NUMBER AND DELIVERING SCREW TAPS  OF QUANTIFTY TONS TONS TONS  FURNISHED  5.00 EACH  S.00 EACH  WITHDRAWING AND REPLACING HOUSE SERVICES USING 1-1/2- INCH OR LARGER SCREW TAPS  
   |  |  |  |
| 68.11VC FURNISHING AND DELIVERING VARIOUS CASTINGS 64.11EL WITHOPAWING AND DELIVERING VARIOUS CASTINGS 64.11EL WITHOPAWING AND DELIVERING VARIOUS CASTINGS 64.12COEG CUTTING AND OFSETTING HOUSE SERVICES USING 1-1/2.  64.12COEG CUTTING AND OFSETTING HOUSE SERVICE WATER CONNECTIONS (CUTTING AND OFSETTING HOUSE SERVICE WATER CONNECTIONS (EQUAL TO OR GREATER THAN 3-INCH DIAMETER)) 64.12ESEG EXTENDING HOUSE SERVICE WATER CONNECTIONS (EQUAL TO OR GREATER THAN 3-INCH DIAMETER) 64.13WC12 FURNISHING, DELIVERING AND INSTALLING WET CONNECTION SLEEVE ON 12-INCH WATER MAIN PIPE WITH VARIOUS OUTLETS 65.11BR FURNISHING, DELIVERING AND INSTALLING BANDS, RODS, WASHERS, ETC., COMPLETE, FOR RESTRAINING JOINTS 65.21PS   | 63.11VC FURNISHING AND DELIVERING VARIOUS CASTINGS FURNISHING AND DELIVERING VARIOUS CASTINGS FURNISHING AND DELIVERING VARIOUS CASTINGS 64.11EL WITHDRAWING AND REPLACING HOUSE SERVICES USING 1-1/2- INCH OR LARGER SCREW TAPS 64.12COEG CUTTING AND OFFSETTING HOUSE SERVICE WATER CONNECTIONS (EQUAL TO OR GREATER THAN 3-INCH DIAMETER) 64.12ESEG EXTENDING HOUSE SERVICE WATER CONNECTIONS (EQUAL TO OR GREATER THAN 3-INCH DIAMETER) 64.13WC12 FURNISHING, DELIVERING AND INSTALLING WET CONNECTION SLEVE ON 12-INCH WATER MAIN PIPE WITH VARIOUS OUTLETS SLEVE ON 12-INCH WATER MAIN PIPE WITH VARIOUS OUTLETS   | 63.11VC FURNISHING AND DELIVERING VARIOUS CASTINGS FURNISHING AND DELIVERING VARIOUS CASTINGS FURNISHING AND DELIVERING VARIOUS CASTINGS FURNISHING AND DELIVERING WATER CONNECTIONS FURNISHING, DELIVERING AND INSTALLING WET CONNECTIONS G4.12ESEG EXTENDING HOUSE SERVICE WATER CONNECTIONS G4.12ESEG EXTENDING HOUSE SERVICE WATER CONNECTIONS G4.12ESEG EXTENDING HOUSE SERVICE WATER CONNECTIONS G4.13ESEG EXTENDING HOUSE SERVICE WATER CONNECTIONS GA.13WC12 FURNISHING, DELIVERING AND INSTALLING WET CONNECTION SLEEVE ON 12-INCH WATER WAIN PIPE WITH VARIOUS OUTLETS FURNISHING, DELIVERING AND INSTALLING WET CONNECTION SLEEVE ON 12-INCH WATER WAIN PIPE WITH VARIOUS OUTLETS   | 63.11VC FURNISHING AND DELIVERING VARIOUS CASTINGS FURNISHING AND DELIVERING VARIOUS CASTINGS FURNISHING AND DELIVERING VARIOUS CASTINGS 64.11EL WITHDRAWING AND REPLACINA HOUSE SERVICES USING 1-1/2- INCH OR LARGER SCREW TAPS 64.12COEG CUTTING AND OFFSETTING HOUSE SERVICE WATER CONNECTIONS (EQUAL TO OR GREATER THAN 3-INCH DIAMETER)) 64.12ESEG EXTENDING HOUSE SERVICE WATER CONNECTIONS (EQUAL TO OR GREATER THAN 3-INCH DIAMETER)) 64.12ESEG EXTENDING HOUSE SERVICE WATER CONNECTIONS (EQUAL TO OR GREATER THAN 3-INCH DIAMETER))  | 63.11VC FUNISHING AND DELIVERING VARIOUS CASTINGS 64.11EL WITHORAWING AND REPLACING HOUSE SERVICES USING 1-1/2- INCH OR LARGER SCREW TAPS CUTTING AND OFFSETTING HOUSE SERVICE WATER CONNECTIONS (EQUAL TO OR GREATER THAN 3-INCH DIAMETER) EXTENDING HOUSE SERVICE WATER CONNECTIONS (EQUAL TO OR GREATER THAN 3-INCH DIAMETER) GA4.12ESEG EXTENDING HOUSE SERVICE WATER CONNECTIONS (EQUAL TO OR GREATER THAN 3-INCH DIAMETER) GA6.12ESEG EXTENDING HOUSE SERVICE WATER CONNECTIONS (EQUAL TO OR GREATER THAN 3-INCH DIAMETER) GA6.12ESEG EXTENDING HOUSE SERVICE WATER CONNECTIONS (EQUAL TO OR GREATER THAN 3-INCH DIAMETER)   
   | 63.11VC FURNISHING AND DELIVERING VARIOUS CASTINGS FURNISHING AND DELIVERING VARIOUS CASTINGS FURNISHING AND DELIVERING VARIOUS CASTINGS 64.11EL WITHDRAWING AND REPLACING HOUSE SERVICES USING 1-1/2- INCH OR LARGER SCREW TAPS CUTTING AND OFFSETTING HOUSE SERVICE WATER CONNECTIONS (EQUAL TO OR GREATER THAN 3-INCH DIAMETER)) 64.12ESEG  EXTENDING HOUSE SERVICE WATER CONNECTIONS (EQUAL TO OR GREATER THAN 3-INCH DIAMETER)  EXTENDING HOUSE SERVICE WATER CONNECTIONS (EQUAL TO OR GREATER THAN 3-INCH DIAMETER))   | 63.11VC FURNISHING AND DELIVERING VARIOUS CASTINGS 64.11EL WITHDRAWING AND REPLACING HOUSE SERVICES USING 1-1/2- INCH OR LARGER SCREW TAPS CUTTING AND OFFSETTING HOUSE SERVICE WATER CONNECTIONS (EQUAL TO OR GREATER THAN 3-INCH DIAMETER) EXTENDING HOUSE SERVICE WATER CONNECTIONS (EQUAL TO OR GREATER THAN 3-INCH DIAMETER)  EXTENDING HOUSE SERVICE WATER CONNECTIONS (EQUAL TO OR GREATER THAN 3-INCH DIAMETER)  EXTENDING HOUSE SERVICE WATER CONNECTIONS (EQUAL TO OR GREATER THAN 3-INCH DIAMETER)  | 63.11VC FURNISHING AND DELIVERING VARIOUS CASTINGS  64.11EL WITTHDRAWING AND REPLACING HOUSE SERVICES USING 1-1/2- INCH OR LARGERS SCREW TAPS  64.12COEG CUTTING AND OFFSETTING HOUSE SERVICE WATER CONNECTIONS (EQUAL TO OR GREATER THAN 3-INCH DIAMETER))  64.12ESEG  EXTENDING HOUSE SERVICE WATER CONNECTIONS (EQUAL TO OR GREATER THAN 3-INCH DIAMETER))  64.12ESEG  EXTENDING HOUSE SERVICE WATER CONNECTIONS (EQUAL TO OR GREATER THAN 3-INCH DIAMETER))  | 63.11VC FURNISHING AND DELIVERING VARIOUS CASTINGS  64.11EL WITHDRAWING AND REPLACING HOUSE SERVICES USING 1-1/2- INCH OR LARGER SCREW TAPS  64.12COEG CUTTING AND OFFSETTING HOUSE SERVICE WATER CONNECTIONS (EQUAL TO OR GREATER THAN 3-INCH DIAMETER)  64.12ESEG  EXTENDING HOUSE SERVICE WATER CONNECTIONS (EQUAL TO OR GREATER THAN 3-INCH DIAMETER)  64.12ESEG  EXTENDING HOUSE SERVICE WATER CONNECTIONS (EQUAL TO OR GREATER THAN 3-INCH DIAMETER)   | C3.11VC FURNISHING AND DELIVERING VARIOUS CASTINGS  64.11EL WITHDRAWING AND REPLACING HOUSE SERVICES USING 1-1/2- INCH OR LARGER SCREW TAPS  64.12COEG CUTTING AND OFFSETTING HOUSE SERVICE WATER CONNECTIONS (EQUAL TO OR GREATER THAN 3-INCH DIAMETER)  64.12ESEG  EXEMPLE SERVICE WATER CONNECTIONS (EQUAL TO OR STATE)  64.12ESEG  EXEMPLE SERVICE WATER CONNECTIONS (EQUAL TO OR STATE)  64.12ESEG  EXEMPLE SERVICE WATER CONNECTIONS (EQUAL TO OR STATE)  65.00  CUTTING AND OFFSETTING HOUSE SERVICE WATER CONNECTIONS (EQUAL TO OR STATE)  CONTINUED HOUSE SERVICE WATER CONNECTIONS (EQUAL TO OR STATE)  CONTINUED HOUSE SERVICE WATER CONNECTIONS (EQUAL TO OR STATE)  CONTINUED HOUSE SERVICE WATER CONNECTIONS (EQUAL TO OR STATE)  CONTINUED HOUSE SERVICE WATER CONNECTIONS (EQUAL TO OR STATE)  CONTINUED HOUSE SERVICE WATER CONNECTIONS (EQUAL TO OR STATE)  CONTINUED HOUSE SERVICE WATER CONNECTIONS (EQUAL TO OR STATE)  CONTINUED HOUSE SERVICE WATER CONNECTIONS (EQUAL TO OR STATE)  CONTINUED HOUSE SERVICE WATER CONNECTIONS (EQUAL TO OR STATE)  CONTINUED HOUSE SERVICE WATER CONNECTIONS (EQUAL TO OR STATE)  CONTINUED HOUSE SERVICE WATER CONNECTIONS (EQUAL TO OR STATE)  CONTINUED HOUSE SERVICE WATER CONNECTIONS (EQUAL TO OR STATE)  CONTINUED HOUSE SERVICE WATER CONNECTIONS (EQUAL TO OR STATE)  CONTINUED HOUSE SERVICE WATER CONNECTIONS (EQUAL TO OR STATE)  CONTINUED HOUSE SERVICE WATER CONNECTIONS (EQUAL TO OR STATE)  CONTINUED HOUSE SERVICE WATER CONNECTIONS (EQUAL TO OR STATE)  CONTINUED HOUSE SERVICE WATER CONNECTIONS (EQUAL TO OR STATE)  CONTINUED HOUSE
SERVICE WATER CONNECTIONS (EQUAL TO OR STATE)  CONTINUED HOUSE SERVICE WATER CONNECTIONS (EQUAL TO OR STATES)   | 63.11VC FURNISHING AND DELIVERING VARIOUS CASTINGS 64.11EL WITHDRAWING AND OFFSETTING HOUSE SERVICES USING 1-1/2- INCH OR LARGER SCREW TAPS 64.12ESEG CUTTING AND OFFSETTING HOUSE SERVICE WATER CONNECTIONS (EQUAL TO OR GREATER THAN 3-INCH DIAMETER) 64.12ESEG  64.12ESEG  CLITCH TO OR GREATER THAN 3-INCH DIAMETER)  64.12ESEG  CLITCH TO OR GREATER THAN 3-INCH DIAMETER)  65.00  CL.F.  66.12ESEG  CLITCH THAN 3-INCH DIAMETER)  66.12ESEG  CLITCH THAN 3-INCH DIAMETER)  66.12ESEG  CLITCH THAN 3-INCH DIAMETER)  67.00  CL.F.   | C3.11VC FURNISHING AND DELIVERING VARIOUS CASTINGS FURNISHING AND DELIVERING VARIOUS CASTINGS  64.11EL WITHDRAWING AND REPLACING HOUSE SERVICES USING 1-1/2- INCH OR LARGER SCREW TAPS 64.12COEG CUTTING AND OFFSETTING HOUSE SERVICE WATER CONNECTIONS (EQUAL TO OR GREATER THAN 3-INCH DIAMETER)  64.12ESEG  10.00  1.F.  64.12ESEG  10.00  1.F.   | CB.11VC         TONS         TONS         CFIS IT           FURNISHING AND DELIVERING VARIOUS CASTINGS         5.00         EACH         EACH           64.11EL         5.00         EACH         EACH           WITHDRAWING AND REPLACING HOUSE SERVICES USING 1-1/2-INCH OR LARGER SCREW TAPS         25.00         L.F.           64.12COEG         CUTTING AND OFFSETTING HOUSE SERVICE WATER CONNECTIONS (EQUAL TO OR GREATER THAN 3-INCH DIAMETER)         25.00         L.F.           64.12ESEG         L.F.         CL.F.         CL.F.   
   | 63.11VC FURNISHING AND DELIVERING VARIOUS CASTINGS  64.11EL WITTHDRAWING AND REPLACING HOUSE SERVICES USING 1-1/2- INCH OR LARGER SCREW TAPS 
64.12COEG CUTTING AND OFFSETTING HOUSE SERVICE WATER CONNECTIONS (EQUAL TO OR GREATER THAN 3-INCH DIAMETER)  64.12EACH  64.12COEG CUTTING AND OFFSETTING HOUSE SERVICE WATER CONNECTIONS (EQUAL TO OR GREATER THAN 3-INCH DIAMETER)  | 63.11VC FURNISHING AND DELIVERING VARIOUS CASTINGS  64.11EL WITHDRAWING AND DELIVERING HOUSE SERVICES USING 1-1/2-INCH OR LARGER SCREW TAPS  64.12COEG CUTTING AND OFFSETTING HOUSE SERVICE WATER CONNECTIONS (EQUAL TO OR GREATER THAN 3-INCH DIAMETER)   | 63.11VC FURNISHING AND DELIVERING VARIOUS CASTINGS  64.11EL WITTHDRAWING AND REPLACING HOUSE SERVICES USING 1-1/2- INCH OR LARGER SCREW TAPS  64.12COEG CUTTING AND OFFSETTING HOUSE SERVICE WATER CONNECTIONS (EQUAL TO OR GREATER THAN 3-INCH DIAMETER))   | 63.11VC FURRISHING AND DELIVERING VARIOUS CASTINGS FURRISHING AND DELIVERING VARIOUS CASTINGS  64.11EL WITHDRAWING AND REPLACING HOUSE SERVICES USING 1-1/2- INCH OR LARGER SCREW TAPS  64.12COEG CUTTING AND OFFSETTING HOUSE SERVICE WATER CONNECTIONS (EQUAL TO OR GREATER THAN 3-INCH DIAMETER)  65.00 FACH FUNITY  
   | G3.11VC       TONS       TONS       CONS  
   | GRAUAKITITY       CHIQUAKITITY       CONS       CONS | 63.11VC FURNISHING AND DELIVERING VARIOUS CASTINGS  64.11EL WITHDRAWING AND OFFSETTING HOUSE SERVICES USING 1-1/2- INCH OR LARGER SCREW TAPS  64.12COEG CUTTING AND OFFSETTING HOUSE SERVICE WATER CONNECTIONS  625.00  CUTTING AND OFFSETTING HOUSE SERVICE WATER CONNECTIONS  625.00  CUTTING AND OFFSETTING HOUSE SERVICE WATER CONNECTIONS  64.00 EACH  65.00  CUTTING AND OFFSETTING HOUSE SERVICE WATER CONNECTIONS  66.00 EACH  66.11 EACH  66. | 63.11VC FURNISHING AND DELIVERING VARIOUS CASTINGS FURNISHING AND DELIVERING HOUSE SERVICE SUSING 1-1/2- INCH OR LARGER SCREW TAPS 64.12COEG CUTTING AND OFFSETTING HOUSE SERVICE WATER CONNECTIONS COUTTING AND OFFSETTING HOUSE SERVICE WATER CONNECTIONS  | G3.11VC       TONS       TONS       CONS       CONS         FURRISHING AND DELIVERING VARIOUS CASTINGS       15.00       TONS       CACH         64.11EL       5.00       EACH       EACH         WITHDRAWING AND REPLACING HOUSE SERVICES USING 1-1/2- INCH OR LARGER SCREW TAPS       EACH       EACH         64.12COEG       CUTTING AND OFFSETTING HOUSE SERVICE WATER CONNECTIONS       L.F.       Inch OLIF.   | 63.11VC FURNISHING AND DELIVERING VARIOUS CASTINGS  64.12COEG  CUTTING AND OFFSETTING HOUSE SERVICES USING 1-1/2-  15.00  | G3.11VC         TONS         TONS         CGS         FOREARS         CGS         CGS         FOREARS         CGS         CGS         FOREARS         CGS         FOREA  | G3.11VC         TONS         TONS         Corsis From The Modern and Delivering various castings         TONS         TONS         Corsis From Tons           64.11EL         5.00         EACH   
  | 63.11VC TONS TONS TONS TONS TONS TONS TO TO TONS TO  | 63.11VC FURNISHING AND DELIVERING VARIOUS CASTINGS FURNISHING AND DELIVERING VARIOUS CASTINGS 64.11EL WITHDRAWING AND REPLACING HOUSE SERVICES USING 1-1/2- INCH OR LARGER SCREW TAPS 64.12COFG  | 63.11VC FURNISHING AND DELIVERING VARIOUS CASTINGS FURNISHING AND DELIVERING VARIOUS CASTINGS FURNISHING AND REPLACING HOUSE SERVICES USING 1-1/2- INCH OR LARGER SCREW TAPS   | 63.11VC FURNISHING AND DELIVERING VARIOUS CASTINGS 64.11EL withdrawing and Replacing House Services using 1-1/2-linch or Larger SCREW TAPS  OF QUANTIFIT  OF QUANTIFIT  15.00 TONS  EACH  EACH  INCH OR LARGER SCREW TAPS  |  
   |  |  |
| 63.11VC FURNISHING AND DELIVERING VARIOUS CASTINGS FURNISHING AND DELIVERING HOUSE SERVICE WATER CONNECTIONS FURNISHING AND DELIVERING HOUSE SERVICE WATER CONNECTIONS FOUTING AND DESTRUCTURE AND AND THAN 3-INCH DIAMETER) FOUTING AND DESTRUCTURE CONNECTIONS (EQUAL TO OR GREATER THAN 3-INCH DIAMETER) FOUTING AND DELIVERING AND INSTALLING WATER CONNECTIONS FOUTING HOUSE SERVICE WATER CONNECTIONS (EQUAL TO OR GREATER THAN 3-INCH DIAMETER) FOUTING HOUSE SERVICE WATER CONNECTIONS (EQUAL TO OR GREATER THAN 3-INCH DIAMETER) FOUTING HOUSE SERVICE WATER CONNECTIONS (EQUAL TO OR GREATER THAN 3-INCH DIAMETER) FOUTING HOUSE SERVICE WATER CONNECTIONS (EQUAL TO OR GREATER THAN 3-INCH DIAMETER) FOUTING HOUSE SERVICE WATER CONNECTIONS (EQUAL TO OR GREATER THAN 3-INCH DIAMETER) FOUTING HOUSE SERVICE WATER CONNECTIONS (EQUAL TO OR GREATER THAN 3-INCH DIAMETER) FOUTING HOUSE SERVICE WATER CONNECTIONS (EQUAL TO OR GREATER THAN 3-INCH DIAMETER) FOUTING HOUSE SERVICE WATER CONNECTIONS (EQUAL TO OR GREATER THAN 3-INCH DIAMETER) FOUTING HOUSE SERVICE WATER CONNECTIONS (EQUAL TO OR GREATER THAN 3-INCH DIAMETER) FOUTING HOUSE SERVICE WATER CONNECTIONS (EQUAL TO OR GREATER THAN 3-INCH DIAMETER) FOUTING HOUSE SERVICE WATER CONNECTIONS (EQUAL TO OR GREATER THAN 3-INCH DIAMETER) FOUTING HOUSE SERVICE WATER CONNECTIONS (EQUAL TO OR GREATER THAN 3-INCH DIAMETER) FOUTING HOUSE SERVICE WATER CONNECTIONS (EQUAL TO OR GREATER THAN 3-INCH DIAMETER) FOUTING HOUSE SERVICE WATER CONNECTIONS (EQUAL TO OR GREATER THAN 3-INCH DIAMETER) FOUTING HOUSE SERVICE WATER CONNECTIONS (EQUAL TO OR GREATER THAN 3-INCH DIAMETER) FOUTING HOUSE SERVICE WATER CONNECTIONS (EQUAL TO OR GREATER THAN 3-INCH DIAMETER) FOUTING HOUSE SERVICE WATER CONNECTIONS (EQUAL TO OR GREATER THAN 3-INCH DIAMETER) FOUTING HOUSE SERVICE WATER CONNECTIONS (EQUAL TO OR GREATER THAN 3-INCH DIAMETER THAN 3-INCH DIAMETER THAN | 63.11VC FURNISHING AND DELIVERING VARIOUS CASTINGS FURNISHING AND DELIVERING VARIOUS CASTINGS FURNISHING AND DELIVERING VARIOUSE SERVICES USING 1-1/2- INCH OR LARGER SCREW TAPS 64.12ESEG CUTTING AND OFFSETTING HOUSE SERVICE WATER CONNECTIONS (EQUAL TO OR GREATER THAN 3-INCH DIAMETER) 64.12ESEG EXTENDING HOUSE SERVICE WATER CONNECTIONS (EQUAL TO OR GREATER THAN 3-INCH DIAMETER) 64.13WC12 FURNISHING, DELIVERING AND INSTALLING WET CONNECTION SLEVE ON 12-INCH WATER WAIN PE WITH VARIOUS OUTLETS  FURNISHING, DELIVERING AND INSTALLING WET CONNECTION SLEVE ON 12-INCH WATER WAIN PE WITH VARIOUS OUTLETS  FURNISHING, DELIVER WAIN PE WITH VARIOUS OUTLETS  FURNISHING, DELIVER WAIN PE WITH VARIOUS OUTLETS   | 63.11VC FURNISHING AND DELIVERING VARIOUS CASTINGS CUTTING AND OFFSETTING HOUSE SERVICE WATER CONNECTIONS GA.12ESEG  EXTENDING HOUSE SERVICE WATER CONNECTIONS GA.12ESEG  EXTENDING HOUSE SERVICE WATER CONNECTIONS GA.12ESEG  EXTENDING HOUSE SERVICE WATER CONNECTIONS GA.13WC12 FURNISHING, DELIVERING AND INSTALLING WET CONNECTION SLEEVE ON 12-INCH WATER WAIN PIPE WITH VARIOUS OUTLETS  FURNISHING, DELIVERING AND INSTALLING WET CONNECTION SLEEVE ON 12-INCH WATER WAIN PIPE WITH VARIOUS OUTLETS  | ### CALLAND THEM NUMBER & PESCRIPTION   15.00   TONS   15.00   EACH   15.00   15.00   EACH   15. | 63.11VC FURNISHING AND DELIVERING VARIOUS CASTINGS FURNISHING AND DELIVERING VARIOUS CASTINGS FURNISHING AND DELIVERING VARIOUS CASTINGS 64.11EL WITHDRAWING AND REPLACING HOUSE SERVICES USING 1-1/2- INCH OR LARGER SCREW TAPS CUTTING AND OFFSETTING HOUSE SERVICE WATER CONNECTIONS (EQUAL TO OR GREATER THAN 3-INCH DIAMETER) CUTTING AND OFFSETTING HOUSE SERVICE WATER CONNECTIONS (EQUAL TO OR GREATER THAN 3-INCH DIAMETER) EXTENDING HOUSE SERVICE WATER CONNECTIONS (EQUAL TO OR GREATER THAN 3-INCH DIAMETER) GREATER THAN 3-INCH DIAMETER)  | 63.11VC FURNISHING AND DELIVERING VARIOUS CASTINGS FURNISHING AND DELIVERING VARIOUS CASTINGS FURNISHING AND DELIVERING VARIOUS CASTINGS  64.11EL WITHDRAWING AND REPLACING HOUSE SERVICES USING 1-1/2- INCH OR LARGER SCREW TAPS CUTTING AND OFFSETTING HOUSE SERVICE WATER CONNECTIONS (EQUAL TO OR GREATER THAN 3-INCH DIAMETER))  64.12E.SEG  EXTENDING HOUSE SERVICE WATER CONNECTIONS (EQUAL TO OR GREATER THAN 3-INCH DIAMETER))  EXTENDING HOUSE SERVICE WATER CONNECTIONS (EQUAL TO OR GREATER THAN 3-INCH DIAMETER))  
| 63.11VC FURNISHING AND DELIVERING VARIOUS CASTINGS FURNISHING AND DELIVERING VARIOUS CASTINGS FURNISHING AND DELIVERING VARIOUS CASTINGS FURNISHING AND DELIVERING HOUSE SERVICES USING 1-1/2- INCH OR LARGER SCREW TAPS 64.12COEG CUTTING AND OFFSETTING HOUSE SERVICE WATER CONNECTIONS (EQUAL TO OR GREATER THAN 3-INCH DIAMETER)) 64.12ESEG EXTENDING HOUSE SERVICE WATER CONNECTIONS (EQUAL TO OR GREATER THAN 3-INCH DIAMETER)) 64.12ESEG EXTENDING HOUSE SERVICE WATER CONNECTIONS (EQUAL TO OR GREATER THAN 3-INCH DIAMETER))  | 63.11VC FURNISHING AND DELIVERING VARIOUS CASTINGS  64.11EL WITTHORAWING AND REPLACING HOUSE SERVICES USING 1-1/2- INCH OR LARGER SCREW TAPS  64.12COEG CUTTING AND OFFSETTING HOUSE SERVICE WATER CONNECTIONS (EQUAL TO OR GREATER THAN 3-INCH DIAMETER)  64.12ESEG  EXTENDING HOUSE SERVICE WATER CONNECTIONS (EQUAL TO OR GREATER THAN 3-INCH DIAMETER)  64.12ESEG  EXTENDING HOUSE SERVICE WATER CONNECTIONS (EQUAL TO OR GREATER THAN 3-INCH DIAMETER)  | 63.11VC FURNISHING AND DELIVERING VARIOUS CASTINGS  64.11EL WITTHDRAWING AND REPLACING HOUSE SERVICES USING 1-1/2- INCH OR LARGER SCREW TAPS  64.12COEG CUTTING AND OFFSETTING HOUSE SERVICE WATER CONNECTIONS (EQUAL TO OR GREATER THAN 3-INCH DIAMETER)  64.12ESEG EXTENDIRG HOUSE SERVICE WATER CONNECTIONS (EQUAL TO OR GREATER THAN 3-INCH DIAMETER)  64.12ESEG EXTENDIRG HOUSE SERVICE WATER CONNECTIONS (EQUAL TO OR GREATER THAN 3-INCH DIAMETER)  | 63.11VC FURNISHING AND DELIVERING VARIOUS SERVICES USING 1-1/2- INCH OR LARGER SCREWTER CONNECTIONS  64.12ESEG  64.12ESEG  64.12ESEG  65.11VC  FURNISHING AND DELIVERING VARIOUS SERVICES USING 1-1/2- INCH OR LARGER SCREWTE WATER CONNECTIONS  64.12ESEG  64.12ESEG  CUTTING AND OFFSETTING HOUSE SERVICE WATER CONNECTIONS  64.12ESEG  CUTTING AND OFFSETTING HOUSE SERVICE WATER CONNECTIONS (EQUAL TO OR GREATER THAN 3-INCH DIAMETER)  64.12ESEG  CALTING AND OFFSETTING HOUSE SERVICE WATER CONNECTIONS (EQUAL TO OR GREATER THAN 3-INCH DIAMETER)  64.12ESEG  CALTING AND OFFSETTING HOUSE SERVICE WATER CONNECTIONS (EQUAL TO OR GREATER THAN 3-INCH DIAMETER)  | 63.11VC FURNISHING AND DELIVERING VARIOUS CASTINGS FURNISHING AND DELIVERING VARIOUS CASTINGS FURNISHING AND DELIVERING VARIOUS CASTINGS  64.11EL WITHDRAWING AND BEPLACING HOUSE SERVICES USING 1-1/2- INCH OR LARGER SCREW TAPS 64.12COEG CUTTING AND OFFSETTING HOUSE SERVICE WATER CONNECTIONS (EQUAL TO OR GREATER THAN 3-INCH DIAMETER) CUTTING AND OFFSETTING HOUSE SERVICE WATER CONNECTIONS (EQUAL TO OR GREATER THAN 3-INCH DIAMETER) EXTENDING HOUSE SERVICE WATER CONNECTIONS (EQUAL TO OR EXTENDING HOUSE SERVICE WATER CONNECTIONS (EQUAL TO OR EXTENDING HOUSE SERVICE WATER CONNECTIONS (EQUAL TO OR  10.00  15.01  15.01  16.01  16.01  16.01  16.01  16.01  17.02  17.03  17.03  17.03  17.03  17.04  17.04  17.05 
17.05  | C3.11VC FURNISHING AND DELIMERING VARIOUS CASTINGS  64.11EL WITHDRAWING AND REPLACING HOUSE SERVICES USING 1-1/2- INCH OR LARGER SCREW TAPS  64.12COEG CUTTING AND OFFSETTING HOUSE SERVICE WATER CONNECTIONS (EQUAL TO OR GREATER THAN 3-INCH DIAMETER)  64.12ESEG  64.12ESEG  C1.F.  66.11CO FOR TONS  | 63.11VC FURNISHING AND DELIVERING VARIOUS CASTINGS FURNISHING AND DELIVERING VARIOUS CASTINGS  64.11EL WITHDRAWING AND REPLACING HOUSE SERVICES USING 1-1/2- INCH OR LARGER SCREW TAPS  64.12COEG CUTTING AND OFFSETTING HOUSE SERVICE WATER CONNECTIONS (EQUAL TO OR GREATER THAN 3-INCH DIAMETER)  64.12ESEG  15.00  16.F.  16.00  16.F.   
   | 63.11VC FURNISHING AND DELIVERING VARIOUS CASTINGS 64.11EL WITHDRAWING AND DELIVERING HOUSE SERVICES USING 1-1/2- INCH OR LARGER SCREW TAPS CUTTING AND OFFSETTING HOUSE SERVICE WATER CONNECTIONS (EQUAL TO OR GREATER THAN 3-INCH DIAMETER)  64.12COEG CUTTING AND OFFSETTING HOUSE SERVICE WATER CONNECTIONS (EQUAL TO OR GREATER THAN 3-INCH DIAMETER)  64.12CSCREG CUTTING AND OFFSETTING HOUSE SERVICE WATER CONNECTIONS (EQUAL TO OR GREATER THAN 3-INCH DIAMETER)  | 63.11VC FURNISHING AND DELIVERING VARIOUS CASTINGS  64.11EL WITHDRAWING AND DELIVERING VARIOUSE SERVICES USING 1-1/2- INCH OR LARGER SCREW TAPS  64.12COEG CUTTING AND OFFSETTING HOUSE SERVICE WATER CONNECTIONS (EQUAL TO OR GREATER THAN 3-INCH DIAMETER)   | 63.11VC FURNISHING AND DELIVERING VARIOUS CASTINGS  64.11EL WITTHDRAWING AND REPLACING HOUSE
SERVICES USING 1-1/2-INCH OR LARGER SCREW TAPS  64.12COEG CUTTING AND OFFSETTING HOUSE SERVICE WATER CONNECTIONS (EQUAL TO OR GREATER THAN 3-INCH DIAMETER)   | G3.11VC       TONS       TONS       CFR       CFR <td>63.11VC TONS TONS TONS TONS TONS TONS TONS TONS</td> <td>CAS 11VC       TONS       CONS       CONS         FURNISHING AND DELIVERING VARIOUS CASTINGS       15.00       TONS       CACH         64.11EL       5.00       EACH       EACH         WITHDRAWING AND REPLACING HOUSE SERVICES USING 1-1/2- INCH OR LARGER SCREW TAPS       EACH       EACH         64.12COEG       CUTTING AND OFFSETTING HOUSE SERVICE WATER CONNECTIONS (EQUAL TO OR GREATER THAN 3-INCH DIAMETER))       L.F.</td> <td>63.11VC FURNISHING AND DELIVERING VARIOUS CASTINGS  64.11EL WITHDRAWING AND OFFSETTING HOUSE SERVICES USING 1-1/2- INCH OR LARGER SCREW TAPS  64.12COEG CUTTING AND OFFSETTING HOUSE SERVICE WATER CONNECTIONS GEOLAL TO OR GREATER THAN 3-INCH DIAMETER)  COUTING AND OFFSETTING HOUSE SERVICE WATER CONNECTIONS GEOLAL TO OR GREATER THAN 3-INCH DIAMETER)</td> <td>CUTTING AND OFFSETTING HOUSE SERVICE WATER CONNECTIONS  THEM NUMBER and DELIVERING VARIOUS CASTINGS  FURNISHING AND DELIVERING HOUSE SERVICES USING 1-1/2- INCH OR LARGER SCREW TAPS  GUTTING AND OFFSETTING HOUSE SERVICE WATER CONNECTIONS  COUTTING AND OFFSETTING HOUSE SERVICE WAT</td> <td>GAS ALLACOEG       TIEM NUMBER and DEEXERIPTION       OF QUANTITITY       JUNIT       DOLLARS       CTS       TEXT         63.11VC       FURNISHING AND DELIVERING VARIOUS CASTINGS       15.00       TONS       TONS       1         64.11EL       5.00       EACH       EACH       1         WITHDRAWING AND REPLACING HOUSE SERVICES USING 1-1/2- INCH OR LARGER SCREW TAPS       64.12COEG       L.F.       1         64.12COEG       CUTTING AND OFFSETTING HOUSE SERVICE WATER CONNECTIONS       25.00       L.F.       1</td> <td>63.11VC FURNISHING AND DELIVERING VARIOUS CASTINGS  64.12COEG  THEM NUMBER and DESCRIPTION  OF QUANTITY  TONS  TON</td> <td>CES.11VC       TONS       TONS       CTS       CTS         FURNISHING AND DELIVERING VARIOUS CASTINGS       15.00       TONS       TONS       CTS         64.11EL       WITHDRAWING AND REPLACING HOUSE SERVICES USING 1-1/2-INCH OR LARGER SCREW TAPS       5.00       EACH       CACH       CACH       CACH         64.12COEG       L.F.       L.F.       C.F.       C.F.       CTS       CTS</td> <td>GS.11VC         TONS         TONS         CTS         TONS           FURNISHING AND DELIVERING VARIOUS CASTINGS         5.00         EACH         EACH         EACH           WITHDRAWING AND REPLACING HOUSE SERVICES USING 1-1/2- INCH OR LARGER SCREW TAPS         B4.12COEG         L.F.         L.F.</td> <td>GS.11VC       TONS       TONS       CTS         FURNISHING AND DELIVERING VARIOUS CASTINGS       5.00       EACH         64.11EL       WITHDRAWING AND REPLACING HOUSE SERVICES USING 1-1/2-INCH OR LARGER SCREW TAPS       5.00       EACH         64.12COEG       L.F.       L.F.</td> <td>63.11VC TONS TONS TONS TONS TONS FURTHER WITHOUT TONS TONS TONS TONS TONS TONS TONS TON</td> <td>63.11VC TONS OF QUANTITY ON TONS OF QUANTITY OF TONS OF QUANTITY ON TONS OF QUANTITY ON TONS OF QUANTITY OF TONS OF QUANTITY OF TONS OF QUANTITY OF TONS OF QUANTITY OF QUANTI</td> <td>63.11VC TONS TONS TONS TONS FURNISHING AND DELIVERING VARIOUS CASTINGS  64.11EL</td> <td></td> <td></td> <td></td> | 63.11VC TONS TONS TONS TONS TONS TONS TONS TONS   
  | CAS 11VC       TONS       CONS       CONS         FURNISHING AND DELIVERING VARIOUS CASTINGS       15.00       TONS       CACH         64.11EL       5.00       EACH       EACH         WITHDRAWING AND REPLACING HOUSE SERVICES USING 1-1/2- INCH OR LARGER SCREW TAPS       EACH       EACH         64.12COEG       CUTTING AND OFFSETTING HOUSE SERVICE WATER CONNECTIONS (EQUAL TO OR GREATER THAN 3-INCH DIAMETER))       L.F.  | 63.11VC FURNISHING AND DELIVERING VARIOUS CASTINGS  64.11EL WITHDRAWING AND OFFSETTING HOUSE SERVICES USING 1-1/2- INCH OR LARGER SCREW TAPS  64.12COEG CUTTING AND OFFSETTING HOUSE SERVICE WATER CONNECTIONS GEOLAL TO OR GREATER THAN 3-INCH DIAMETER)  COUTING AND OFFSETTING HOUSE SERVICE WATER CONNECTIONS GEOLAL TO OR GREATER THAN 3-INCH DIAMETER)   | CUTTING AND OFFSETTING HOUSE SERVICE WATER CONNECTIONS  THEM NUMBER and DELIVERING VARIOUS CASTINGS  FURNISHING AND DELIVERING HOUSE SERVICES USING 1-1/2- INCH OR LARGER SCREW TAPS  GUTTING AND OFFSETTING HOUSE SERVICE WATER CONNECTIONS  COUTTING AND OFFSETTING HOUSE SERVICE WAT | GAS ALLACOEG       TIEM NUMBER and DEEXERIPTION       OF QUANTITITY       JUNIT       DOLLARS       CTS       TEXT         63.11VC       FURNISHING AND DELIVERING VARIOUS CASTINGS       15.00       TONS       TONS       1         64.11EL       5.00       EACH       EACH       1         WITHDRAWING AND REPLACING HOUSE SERVICES USING 1-1/2- INCH OR LARGER SCREW TAPS       64.12COEG       L.F.       1         64.12COEG       CUTTING AND OFFSETTING HOUSE SERVICE WATER CONNECTIONS       25.00       L.F.       1  | 63.11VC FURNISHING AND DELIVERING VARIOUS CASTINGS  64.12COEG  THEM NUMBER and DESCRIPTION  OF QUANTITY  TONS  TON | CES.11VC       TONS       TONS       CTS       CTS         FURNISHING AND DELIVERING VARIOUS CASTINGS       15.00       TONS       TONS       CTS  
      64.11EL       WITHDRAWING AND REPLACING HOUSE SERVICES USING 1-1/2-INCH OR LARGER SCREW TAPS       5.00       EACH       CACH       CACH       CACH         64.12COEG       L.F.       L.F.       C.F.       C.F.       CTS       CTS  | GS.11VC         TONS         TONS         CTS         TONS           FURNISHING AND DELIVERING VARIOUS CASTINGS         5.00         EACH         EACH         EACH           WITHDRAWING AND REPLACING HOUSE SERVICES USING 1-1/2- INCH OR LARGER SCREW TAPS         B4.12COEG         L.F.         L.F.  | GS.11VC       TONS       TONS       CTS         FURNISHING AND DELIVERING VARIOUS CASTINGS       5.00       EACH         64.11EL       WITHDRAWING AND REPLACING HOUSE SERVICES USING 1-1/2-INCH OR LARGER SCREW TAPS       5.00       EACH         64.12COEG       L.F.       L.F.  | 63.11VC TONS TONS TONS TONS TONS FURTHER WITHOUT TONS TONS TONS TONS TONS TONS TONS TON  | 63.11VC TONS OF QUANTITY ON TONS OF QUANTITY OF TONS OF QUANTITY ON TONS OF QUANTITY ON TONS OF QUANTITY OF TONS OF QUANTITY OF TONS OF QUANTITY OF TONS OF QUANTITY OF QUANTI | 63.11VC TONS TONS TONS TONS FURNISHING AND DELIVERING VARIOUS CASTINGS  64.11EL   
  |  |  |  |
| 63.11VC FURNISHING AND DELIVERING AND DELIVERING AND DELIVERING AND DELIVERING WATER CONNECTIONS FURNISHING AND DELIVERING WATER CONNECTIONS FURNISHING AND DELIVERING AND INSTALLING WATER CONNECTIONS GA.12COEG CUTTING AND OFFSETTING HOUSE SERVICE WATER CONNECTIONS FOLLOW CONTING AND OFFSETTING HOUSE SERVICE WATER CONNECTIONS FEQUAL TO OR GREATER THAN 3-INCH DIAMETER) GA.12COEG EXTENDING HOUSE SERVICE WATER CONNECTIONS GEQUAL TO OR GREATER THAN 3-INCH DIAMETER) GA.12COEG EXTENDING HOUSE SERVICE WATER CONNECTIONS GREATER THAN 3-INCH DIAMETER) GA.13WC12 FURNISHING, DELIVERING AND INSTALLING WET CONNECTIONS GEACH FURNISHING, DELIVERING AND INSTALLING BANDS, RODS, WASHERS, ETC., COMPLETE, FOR RESTRAINING JOINTS GEATER GEALTPS GEATER GEALTPS GEATER GEOLOGIC GREATER GEOLOGIC GEOLOGIC GEOLOGIC GREATER GEOLOGIC GREATER GEOLOGIC GEO | 63.11VC FURNISHING AND DELIVERING VARIOUS CASTINGS FURNISHING AND DELIVERING VARIOUS CASTINGS FURNISHING AND DELIVERING VARIOUSE SERVICES USING 1-1/2- INCH OR LARGER SCREW TAPS INCH OR LARGER SCREW TAPS G4.12COEG CUTTING AND OFFSETTING HOUSE SERVICE WATER CONNECTIONS GA.12COEG CUTTING AND OFFSETTING HOUSE SERVICE WATER CONNECTIONS GA.13COEG COURTING AND OFFSETTING HOUSE SERVICE WATER CONNECTIONS GA.13COEG COURTI | 63.11VC         ITEM NUMBER and DESCRIPTION         OF QUANTITY         UNIT         DOLL DATE         CFS IT           63.11VC         FURNISHING AND DELIVERING VARIOUS CASTINGS         5.00         EACH         CACH   | ### CONSTRUCTOR CASTINGS   15.00   TONS   CTS   TRAINDIMBER AND DELIVER CORS.   15.00   TONS   CTS   TRAINDIAN CONTRING AND DELIVERING VARIOUS CASTINGS   5.00   EACH   CTS    | 63.11VC FURRINSHING AND DELIVERING VARIOUS CASTINGS FURRINSHING AND DELIVERING VARIOUS CASTINGS FURRINSHING AND DELIVERING VARIOUS CASTINGS  64.11EL WITHDRAWING AND REPLACING HOUSE SERVICES USING 1-1/2- INCH OR LARGER SCREW TAPS CUTTING AND OFFSETTING HOUSE SERVICE WATER CONNECTIONS  64.12ESEG  EXTENDING HOUSE SERVICE WATER CONNECTIONS (EQUAL TO OR GREATER THAN 3-INCH DIAMETER)   | 63.11VC FURNISHING AND DELIVERING VARIOUS CASTINGS  64.11EL WITHDRAWING AND REPLACING HOUSE SERVICES USING 1-1/2- INCH OR LARGERS SCREW TAPS  64.12ESEG  64.12ESEG  64.12ESEG  64.12ESEG  64.12ESEG  65.00  66.10.00  66 | 63.11VC FURNISHING AND DELIVERING VARIOUS CASTINGS 64.11EL WITHORAWING AND REPLACING HOUSE SERVICES USING 1-1/2- INCH OR LARGER SCREW TAPS CUTTING AND OFFSETTING HOUSE SERVICE WATER CONNECTIONS (EQUAL TO OR GREATER THAN 3-INCH DIAMETER)  64.12ESEG EXTENDING HOUSE SERVICE WATER CONNECTIONS (EQUAL TO OR GREATER THAN 3-INCH DIAMETER)  64.12ESEG EXTENDING HOUSE SERVICE WATER CONNECTIONS (EQUAL TO OR GREATER THAN 3-INCH DIAMETER)  64.12ESEG EXTENDING HOUSE SERVICE WATER CONNECTIONS (EQUAL TO OR GREATER THAN 3-INCH DIAMETER)   | 63.11VC FURNISHING AND DELIVERING VARIOUS CASTINGS  64.11EL WITTHORAWING AND REPLACING HOUSE SERVICES USING 1-1/2- INCH OR LARGER SCREW TAPS  64.12COEG CUTTING AND OFFSETTING HOUSE SERVICE WATER CONNECTIONS (EQUAL TO OR GREATER THAN 3-INCH DIAMETER)  64.12ESEG  EXTENDING HOUSE SERVICE WATER CONNECTIONS (EQUAL TO OR GREATER THAN 3-INCH DIAMETER)  64.12ESEG  EXTENDING HOUSE SERVICE WATER CONNECTIONS (EQUAL TO OR GREATER THAN 3-INCH DIAMETER)   
  | 64.12EOEG CUTTING AND OFFSETTING HOUSE SERVICE WATER CONNECTIONS (EQUAL TO OR GREATER THAN 3-INCH DIAMETER)  64.12ESEG EXTENDING HOUSE SERVICE WATER CONNECTIONS (EQUAL TO OR GREATER THAN 3-INCH DIAMETER)  64.12ESEG EXTENDING HOUSE SERVICE WATER CONNECTIONS (EQUAL TO OR GREATER THAN 3-INCH DIAMETER)  64.12ESEG EXTENDING HOUSE SERVICE WATER CONNECTIONS (EQUAL TO OR GREATER THAN 3-INCH DIAMETER)  | 63.11VC FURNISHING AND DELIVERING VARIOUS CASTINGS FURNISHING AND DELIVERING VARIOUS CASTINGS FURNISHING AND DELIVERING VARIOUS SERVICES USING 1-1/2- INCH OR LARGER SCREW TAPS G4.12COEG CUTTING AND OFFSETTING HOUSE SERVICE WATER CONNECTIONS (EQUAL TO OR GREATER THAN 3-INCH DIAMETER) G4.12ESEG EXTRIDING HOUSE SERVICE WATER CONNECTIONS (EQUAL TO OR EXERVICE WATER CO | 63.11VC FURNISHING AND DELIVERING VARIOUS CASTINGS  64.11EL WITTHORAWING AND DELIVERING VARIOUS CASTINGS  64.11EL WITTHORAWING AND DELIVERING HOUSE SERVICES USING 1-1/2- INCH OR LARGER SCREW TAPS  64.12COEG CUTTING AND OFFSETTING HOUSE SERVICE WATER CONNECTIONS  (EQUAL TO OR GREATER THAN 3-INCH DIAMETER)  64.12ESEG  EXTENDING HOUSE SERVICE WATER CONNECTIONS (EQUAL TO OR  EXTENDING HOUSE SERVICE WATER CONNECTIONS (EQUAL TO OR  EXTENDING HOUSE SERVICE WATER CONNECTIONS (EQUAL TO OR  EXTENDING HOUSE SERVICE WATER CONNECTIONS (EQUAL TO OR)  10.00  10.01  10.00  10.01  10.00  10.01  10.00  10.01  10.00  10.01  10.00  10.01   | 63.11VC FURNISHING AND DELIVERING VARIOUS CASTINGS  64.11EL WITHDRAWING AND REPLACING HOUSE SERVICES USING 1-1/2- INCH OR LARGER SCREW TAPS  64.12COEG CUTTING AND OFFSETTING HOUSE SERVICE WATER CONNECTIONS (EQUAL TO OR GREATER THAN 3-INCH DIAMETER)  64.12ESEG  64.12ESEG  CLF.  66.11COEG  CUTTING AND OFFSETTING HOUSE SERVICE WATER CONNECTIONS (EQUAL TO OR GREATER THAN 3-INCH DIAMETER)  64.12ESEG  CLF.  | GS.11VC         TIEM INDIMBER and DESCRIPTION         OF QUANTITY         UNIT         DOLLARS         CTS           63.11VC         15.00         TONS         TONS         CTS         CTS           FURNISHING AND DELIVERING VARIOUS CASTINGS         5.00         EACH         CACH         CACH           WITHDRAWING AND REPLACING HOUSE SERVICES USING 1-1/2- INCH OR LARGER SCREW TAPS         CUTTING AND OFFSETTING HOUSE SERVICE WATER CONNECTIONS (EQUAL TO OR GREATER THAN 3-INCH DIAMETER)         25.00         L.F.         CUTTING AND OFFSETTING HOUSE SERVICE WATER CONNECTIONS (EQUAL TO OR GREATER THAN 3-INCH DIAMETER)         CUTTING AND OFFSETTING HOUSE SERVICE WATER CONNECTIONS (EQUAL TO OR GREATER THAN 3-INCH DIAMETER)         CUTTING AND OFFSETTING HOUSE SERVICE WATER CONNECTIONS (EQUAL TO OR GREATER THAN 3-INCH DIAMETER)         CUTTING AND OFFSETTING HOUSE SERVICE WATER CONNECTIONS (EQUAL TO OR GREATER THAN 3-INCH DIAMETER)         CUTTING AND OFFSETTING HOUSE SERVICE WATER CONNECTIONS (EQUAL TO OR GREATER THAN 3-INCH DIAMETER)         CUTTING AND OFFSETTING HOUSE SERVICE WATER CONNECTIONS (EQUAL TO OR GREATER THAN 3-INCH DIAMETER)         CUTTING AND OFFSETTING HOUSE SERVICE WATER CONNECTIONS (EQUAL TO OR GREATER THAN 3-INCH DIAMETER)         COUNTY (CTS)         CTS  
   
   | 63.11VC FURNISHING AND DELIVERING VARIOUS CASTINGS FURNISHING AND DELIVERING HOUSE SERVICES USING 1-1/2- INCH OR LARGER SCREW TAPS CUTTING AND OFFSETTING HOUSE SERVICE WATER CONNECTIONS (EQUAL TO OR GREATER THAN 3-INCH DIAMETER)  10.00 1.F. 15.00 FACH FURNISHING FURNISHING FURNISHING AND OFFSETTING HOUSE SERVICE WATER CONNECTIONS (EQUAL TO OR GREATER THAN 3-INCH DIAMETER)  | CUTING AND OFFSETTING HOUSE SERVICE WATER CONNECTIONS  EACH  EACH  WITH SOME SERVICE USING 1-1/2- INCH OR LARGER SCREW TAPS  EACH  EACH  WITH SOME SERVICE WATER CONNECTIONS  EACH   | CATTING AND DELIVERING HOUSE SERVICE USING 1-12-  WITHDRAWING AND DELIVERING HOUSE SERVICES USING 1-1/2- INCH OR LARGER SCREW TAPS  CUTTING AND OFFSETTING HOUSE SERVICE WATER CONNECTIONS  (EQUAL TO OR GREATER THAN 3-INCH DIAMETER)   | 63.11VC FURNISHING AND DELIVERING VARIOUS CASTINGS  64.11EL WITHDRAWING AND REPLACING HOUSE SERVICES USING 1-1/2- INCH OR LARGER SCREW TAPS  64.12COEG CUTTING AND OFFSETTING HOUSE SERVICE WATER CONNECTIONS (EQUAL TO OR GREATER THAN 3-INCH DIAMETER)  66.11TC  COUTING AND OFFSETTING HOUSE SERVICE WATER CONNECTIONS (EQUAL TO OR GREATER THAN 3-INCH DIAMETER)  67.11TC  COUTING AND OFFSETTING HOUSE SERVICE WATER CONNECTIONS (EQUAL TO OR GREATER THAN 3-INCH DIAMETER)  
   | GS.11VC       TONS       TONS       CTS         FURNISHING AND DELIVERING VARIOUS CASTINGS       15.00       TONS       TONS         64.11EL       5.00       EACH       EACH         WITHDRAWING AND REPLACING HOUSE SERVICES USING 1-1/2-INCH OR LARGER SCREW TAPS       64.12COEG       L.F.         GUTTING AND OFFSETTING HOUSE SERVICE WATER CONNECTIONS (EQUAL TO OR GREATER THAN 3-INCH DIAMETER)       L.F.       1.F.   
  | GS.11VC       TONS       TONS       COTS         FURNISHING AND DELIVERING VARIOUS CASTINGS       15.00       TONS       CACH         64.11EL       5.00       EACH       EACH         withdrawing and replacing house services using 1-1/2- inch or largers screw taps       64.12COEG       L.F.         GUTTING AND OFFSETTING HOUSE SERVICE WATER CONNECTIONS (EQUAL TO OR GREATER THAN 3-INCH DIAMETER)       25.00       L.F.  | CES.11VC       TONS       TONS       COTS         63.11VC       TONS       TONS       TONS         FURNISHING AND DELIVERING VARIOUS CASTINGS       5.00       EACH       EACH         64.11EL       WITHDRAWING AND REPLACING HOUSE SERVICES USING 1-1/2-INCH OR LARGER SCREW TAPS       5.00       EACH         64.12COEG       CUTTING AND OFFSETTING HOUSE SERVICE WATER CONNECTIONS       25.00       L.F.  | 63.11VC TONS TONS TONS TONS TONS TONS TONS TONS  
   | GS.11VC       TONS       TONS       COTS         FURNISHING AND DELIVERING VARIOUS CASTINGS       15.00       TONS       CACH         64.11EL       5.00       EACH       EACH         WITHDRAWING AND REPLACING HOUSE SERVICES USING 1-1/2- INCH OR LARGER SCREW TAPS       5.00       EACH         64.12COEG       64.12COEG       L.F.       R. F.  | CES.11VC       TONS       TONS       COTS         EURNISHING AND DELIVERING VARIOUS CASTINGS       15.00       TONS       TONS         64.11EL       5.00       EACH       EACH         WITHDRAWING AND REPLACING HOUSE SERVICES USING 1-1/2- INCH OR LARGER SCREW TAPS       5.00       EACH         64.12COEG       CUTTING AND OFFSETTING HOUSE SERVICE WATER CONNECTIONS       L.F.  | GS.11VC       TONS       TONS       CGS         FURINISHING AND DELIVERING VARIOUS CASTINGS       15.00       TONS       TONS         64.11EL       5.00       EACH       EACH         WITHDRAWING AND REPLACING HOUSE SERVICES USING 1-1/2-INCH OR LARGER SCREW TAPS       5.00       EACH         64.12COEG       L.F.       L.F.  | GS.11VC         TONS         TONS         CTS         CTS           63.11VC         FURNISHING AND DELIVERING VARIOUS CASTINGS         TONS         TONS         CTS           64.11EL         5.00         EACH         EACH         CACH           WITHDRAWING AND REPLACING HOUSE SERVICES USING 1-1/2- INCH OR LARGER SCREW TAPS         INCH OR LARGER SCREW TAPS         CACH           64.12COEG         L.F.         L.F.         CACH   | GS.11VC         TONS         TONS         COTS         COTS           63.11VC         TONS         TONS         TONS         COTS           FURNISHING AND DELIVERING VARIOUS CASTINGS         5.00         EACH         EACH           64.11EL         WITHDRAWING AND REPLACING HOUSE SERVICES USING 1-1/2-INCH OR LARGER SCREW TAPS         EACH         EACH           64.12COEG         L.F.         L.F.         C.F.   
  | 63.11VC TONS TONS TONS TONS FURTHER TONS CITY TONS FURTHER TONS CITY CITY TONS CASTINGS | 63.11VC FURNISHING AND DELIVERING VARIOUS CASTINGS FURNISHING AND DELIVERING VARIOUS CASTINGS FURNISHING AND REPLACING HOUSE SERVICES USING 1-1/2- INCH OR LARGER SCREW TAPS   | CES.11VC FURNISHING AND DELIVERING VARIOUS CASTINGS  64.11EL WITHDRAWING AND REPLACING HOUSE SERVICES USING 1-1/2- INCH OR LARGER SCREW TAPS  TEM NUMBER AND SELVER SCREW TAPS  COF QUANTIFF  TONIS  T |  |  |  |
| ### COLONS  ### CO | 63.11VC FURNISHING AND DELIVERING VARIOUS CASTINGS FOUND OF SETTING HOUSE SERVICES USING 1-1/2- INCH OR LARGER SCREW TAPS FOUND AND OFFSETTING HOUSE SERVICE WATER CONNECTIONS FOUND CASTING HOUSE SERVICE WATER CONNECTIO | 63.11VC         ITEM NUMBER and DESCRIPTION         OF QUANTITY         UNIT         TONS           FURNISHING AND DELIVERING VARIOUS CASTINGS         15.00         EACH         FACH           64.11EL         5.00         EACH         FACH           with Drawing and Delivering various castings and Delivering And Descriptions in Children and Descriptions and  | 64.11EL WITH PARKING AND DELIVERING HOUSE SERVICES USING 1-1/2- INCH OR LARGER SCREW TAPS  64.12COEG CUTTING AND OFFSETTING HOUSE SERVICE WATER CONNECTIONS (EQUAL TO OR GREATER THAN 3-INCH DIAMETER))  64.12ESEG EXTENDING HOUSE SERVICE WATER CONNECTIONS (EQUAL TO OR GREATER THAN 3-INCH DIAMETER))  64.12ESEG EXTENDING HOUSE SERVICE WATER CONNECTIONS (EQUAL TO OR GREATER THAN 3-INCH DIAMETER))  65.00  C.F.  66.12ESEG EXTENDING HOUSE SERVICE WATER CONNECTIONS (EQUAL TO OR GREATER THAN 3-INCH DIAMETER))  | 64.12ESEG  CALINICAL TO OR GREATER THAN 3-INCH DIAMETER)  CALIDEARS  COUNTING AND DELIVERING HOUSE SERVICE WATER CONNECTIONS  GALIZESEG  EXTENDING HOUSE SERVICE WATER CONNECTIONS  CALIDEARS  CALIDARS  CALIDA | 63.11VC FURNISHING AND DELIVERING VARIOUS CASTINGS  64.11EL WITTHDAWNING AND REPLACING HOUSE SERVICES USING 1-1/2- INCH OR LARGER SCREW TAPS  64.12E.OEG  CUTTING AND OFFSETTING HOUSE SERVICE WATER CONNECTIONS  (EQUAL TO OR GREATER THAN 3-INCH DIAMETER)  64.12E.SEG  EXTENDING HOUSE SERVICE WATER CONNECTIONS  (EQUAL TO OR GREATER THAN 3-INCH DIAMETER)  64.12E.SEG  EXTENDING HOUSE SERVICE WATER CONNECTIONS  (EQUAL TO OR GREATER THAN 3-INCH DIAMETER)  EXTENDING HOUSE SERVICE WATER CONNECTIONS  (EQUAL TO OR GREATER THAN 3-INCH DIAMETER)  EXTENDING HOUSE SERVICE WATER CONNECTIONS  (EQUAL TO OR GREATER THAN 3-INCH DIAMETER)   | 64.1EL WITHOUSE SERVICE WATER CONNECTIONS (EQUAL TO OR GREATER THAN 3-INCH DIAMETER)  64.1ESEG  64.1ESEG  64.1ESEG  64.12ESEG  64.13ESEG  64.13 | 63.11VC FURNISHING AND DELIVERING HOUSE SERVICES USING 1-1/2- INCH OR LARGER SCREWTOR WATER CONNECTIONS  64.12COPEG CULTING AND OFFSETTING HOUSE SERVICE WATER CONNECTIONS  64.12ESEG  EXTENDING HOUSE SERVICE WATER CONNECTIONS (EQUAL TO OR GREATER THAN 3-INCH DIAMETER)  EXTENDING HOUSE SERVICE WATER CONNECTIONS (EQUAL TO OR GREATER THAN 3-INCH DIAMETER)  EXTENDING HOUSE SERVICE WATER CONNECTIONS (EQUAL TO OR GREATER THAN 3-INCH DIAMETER)  | 63.11VC FURNISHING AND DELIVERING VARIOUS CASTINGS FURNISHING AND DELIVERING HOUSE SERVICES USING 1-1/2- INCH OR LARGER SCREW TAPS G4.12COEG CUTTING AND OFFSETTING HOUSE SERVICE WATER CONNECTIONS FEQUAL TO OR GREATER THAN 3-INCH DIAMETER) G4.12ESEG EXTENDING HOUSE SERVICE WATER CONNECTIONS (EQUAL TO OR GREATER THAN 3-INCH DIAMETER) GAGATLER THAN 3-INCH DIAMETER) GARATLER THAN 3-INCH DIAMETER)   | ### CONTING AND DELIVERING HOUSE SERVICE WATER CONNECTIONS   15.00   L.F.    ### CUTTING AND DELIVERING VARIOUS CASTINGS   15.00   EACH    ### CUTTING AND DELIVERING VARIOUS CASTINGS   10.00   L.F.    ### CONTING AND DELIVERING HOUSE SERVICE WATER CONNECTIONS   10.00   L.F.    ### CONTING AND OFFSETTING HOUSE SERVICE WATER CONNECTIONS   10.00   L.F.    ### CONTING AND OFFSETTING HOUSE SERVICE WATER CONNECTIONS (EQUAL TO OR GREATER THAN 3-INCH DIAMETER)   10.00   L.F.    ### CONTING AND OFFSETTING HOUSE SERVICE WATER CONNECTIONS (EQUAL TO OR GREATER THAN 3-INCH DIAMETER)   10.00   L.F.    ### CONTING HOUSE SERVICE WATER CONNECTIONS (EQUAL TO OR GREATER THAN 3-INCH DIAMETER)   10.00   L.F.    ### CONTING HOUSE SERVICE WATER CONNECTIONS (EQUAL TO OR GREATER THAN 3-INCH
DIAMETER)   10.00   L.F.    ### CONTING HOUSE SERVICE WATER CONNECTIONS (EQUAL TO OR GREATER THAN 3-INCH DIAMETER)   10.00   L.F.    ### CONTING HOUSE SERVICE WATER CONNECTIONS (EQUAL TO OR GREATER THAN 3-INCH DIAMETER)   10.00   L.F.    ### CONTING HOUSE SERVICE WATER CONNECTIONS (EQUAL TO OR GREATER THAN 3-INCH DIAMETER)   10.00   L.F.    ### CONTING HOUSE SERVICE WATER CONNECTIONS (EQUAL TO OR GREATER THAN 3-INCH DIAMETER)   10.00   L.F.    ### CONTING HOUSE SERVICE WATER CONNECTIONS (EQUAL TO OR GREATER THAN 3-INCH DIAMETER THAN 3-INCH DIAMETER TO OR GREATER THAN 3-INCH DIAMETER THAN 3- | CALTING AND OFFSETTING HOUSE SERVICE WATER CONNECTIONS  CHAILESEG  CHAILESEG  CHAILESEG  CHAILESTER  CALTERING AND DELIVERING VARIOUS CASTINGS  CHAILESTER  CHAILE | 63.11VC FURNISHING AND DELIVERING VARIOUS CASTINGS  64.11EL WITHDRAWING AND REPLACING HOUSE SERVICES USING 1-1/2- INCH OR LARGER SCREW TAPS  64.12COEG CULTING AND DELIVERING VARIOUS CASTINGS  64.12COEG CULTING AND DELIVERING HOUSE SERVICES USING 1-1/2- INCH OR LARGER SCREW TAPS  64.12COEG CULTING AND OFFSETTING HOUSE SERVICE WATER CONNECTIONS (EQUAL TO OR GREATER THAN 3-INCH DIAMETER))  64.12ESEG  64.12ESEG  CLIF.  66.11COE  67.11COE  67.11CO | G3.11VC         TIEM NUMBER and DESCRIPTION         OF QUANTITY         JUNIT         DOBLEARS         CTS         FF           63.11VC         FURNISHING AND DELIVERING VARIOUS CASTINGS         15.00         TONS         TONS         CACH  
  | CES.11VC FURNISHING AND DELIVERING VARIOUS CASTINGS FURNISHING AND DELIVERING HOUSE SERVICES USING 1-1/2- INCH OR LARGER SCREW TAPS CUTTING AND OFFSETTING HOUSE SERVICE WATER CONNECTIONS (EQUAL TO OR GREATER THAN 3-INCH DIAMETER)  10.00 1.F.  64.12EAFG CUTTING AND OFFSETTING HOUSE SERVICE WATER CONNECTIONS (EQUAL TO OR GREATER THAN 3-INCH DIAMETER)  | 63.11VC FURNISHING AND DELIVERING VARIOUS CASTINGS  64.11EL WITTHDRAWING AND REPLACING HOUSE SERVICES USING 1-1/2- INCH OR LARGER SCREW TAPS  64.12COEG CUTTING AND OFFSETTING HOUSE SERVICE WATER CONNECTIONS (EQUAL TO OR GREATER THAN 3-INCH DIAMETER))   | 63.11VC FURNISHING AND DELIVERING VARIOUS CASTINGS  64.11EL WITHDRAWING AND REPLACING HOUSE SERVICES USING 1-1/2- INCH OR LARGER SCREW TAPS  64.12COEG CUTTING AND OFFSETTING HOUSE SERVICE WATER CONNECTIONS (EQUAL TO OR GREATER THAN 3-INCH DIAMETER))   
  | GS.11VC       TONS       TONS       CITS         FURNISHING AND DELIVERING VARIOUS CASTINGS       15.00       FACH         64.11EL       5.00       EACH         WITHDRAWING AND REPLACING HOUSE SERVICES USING 1-1/2-INGH OR LARGER SCREW TAPS       5.00       EACH         64.12COEG       CUTTING AND OFFSETTING HOUSE SERVICE WATER CONNECTIONS (EQUAL TO OR GREATER THAN 3-INCH DIAMETER)       L.F.   
  | GS.11VC         TONIS         TONIS         CF. OLIANTITITY         CUNIT         DOLIDARS         CF. ST. ST. ST. ST. ST. ST. ST. ST. ST. ST  
   | 63.11VC FURNISHING AND DELINERING VARIOUSE SERVICES USING 1-1/2-  WITHDRAWING AND OFFSETTING HOUSE SERVICE WATER CONNECTIONS  64.12COEG  CUTTING AND OFFSETTING HOUSE SERVICE WATER CONNECTIONS  (EQUAL TO OR GREATER THAN 3-INCH DIAMETER)  (COUTTING AND OFFSETTING HOUSE SERVICE WATER CONNECTIONS  (EQUAL TO OR GREATER THAN 3-INCH DIAMETER)  | 63.11VC FURNISHING AND DELIVERING VARIOUS CASTINGS FURNISHING AND DELIVERING HOUSE SERVICES USING 1-1/2- INCH OR LARGER SCREW TAPS GATING AND OFFSETTING HOUSE SERVICE WATER CONNECTIONS GEALT TO OR GREATER THAN 3-INCH DIAMETER)  ITEM NUMBER OFFSETTING FOR SERVICE WATER CONNECTIONS  GEOLAL TO OR GREATER THAN 3-INCH DIAMETER)  GEOLAL TO OR GREATER THAN 3-INCH DIAMETER)   | 63.11VC TONS TONIT | 63.11VC TONS TONS TONS TONS TONS TONS TONS TONS  | 63.11VC TONS OF QUANTITITY ONLY TONS OF SERVICES USING 1-1/2- INCH OR LARGER SCREW TAPS OF QUANTITITY ONLY TONS OF SERVICE WATER CONNECTIONS OF QUANTITITY ONLY TONS OF SERVICE WATER CONNECTIONS  | 63.11VC TONS TONS TONS TONS TONS TONS TONS TONS  | 63.11VC TONS TONS TONS TONS TONS TONS TONS TONS   
  | 63.11VC TONS TONS TONS TONS TONS TONS TONS TONS  | 63.11VC TONS TONS TONS TONS TO   | 63.11VC TONS TONS TONS FURTHER WITHOUTS AND DELIVERING VARIOUS CASTINGS TONS TONS TONS TONS TONS TONS TONS TON   | 63.11VC FURNISHING AND DELIVERING VARIOUS CASTINGS  64.11EL WITHDRAWING AND REPLACING HOUSE SERVICES USING 1-1/2- INCH OR LARGER SCREW TAPS  |  
   |  |  |
| ### CONTRING AND DELIVERING AND REPLACING HOUSE SERVICES USING 1-12.  #### CONTRING AND REPLACING HOUSE SERVICE WATER CONNECTIONS  ### CONTRING AND DELIVERING HOUSE SERVICE WATER CONNECTIONS  ### CONTRING AND DELIVERING AND INSTALLING WET CONNECTIONS  ### CONTRING AND DELIVERING AND INSTALLING WATER MAIN PIPE WITH VARIOUS OUTLETS  ### CONTRING AND DELIVERING AND INSTALLING BANDS RODS  ### AND THE CONTRIBUTION AND INSTALLING BANDS RODS  ### AND | 64.11EL<br>WITHDRAWING AND DELIVERING HOUSE SERVICES USING 1-1/2-SEQUAL TO OR GREATER THAN 3-INCH DIAMETER)         5.00         EACH         CACH   | 64.11EL<br>WITHDRAWING AND DELIVERING VARIOUS CASTINGS         5.00         EACH<br>EACH<br>EQUAL TO OR GREATER THAN 3-INCH DIAMETER)         15.00         L.F.         CINIT         CORDINATE         CINIT         <   | ### CALLANTING AND DELIVERING HOUSE SERVICE WATER CONNECTIONS  ### CALLACOPEG  CULTING AND OFFSETTING HOUSE SERVICE WATER CONNECTIONS  ### CALLACOPEG  CULTING AND OFFSETTING HOUSE SERVICE WATER CONNECTIONS  ### CALLACOPEG  CULTING AND OFFSETTING HOUSE SERVICE WATER CONNECTIONS  ### CALLACOPEG  CULTING AND OFFSETTING HOUSE SERVICE WATER CONNECTIONS  ### CALLACOPEG  CULTING AND OFFSETTING HOUSE SERVICE WATER CONNECTIONS  ### CALLACOPEG  CULTING AND OFFSETTING HOUSE SERVICE WATER CONNECTIONS  ### CALLACOPEG  ### CALLACOPEG  ### CALLACOPEG  CALLACOPEG  ### | 63.11VC FURNISHING AND DELIVERING VARIOUS CASTINGS FURNISHING AND DELIVERING VARIOUS SERVICES USING 1-1/2- INCH OR LARGER SCREW TAPS FOUTTING AND OFFSETTING HOUSE SERVICE WATER CONNECTIONS FOUTTING HOUSE SERVI | 63.11VC FURNISHING AND DELIVERING VARIOUS CASTINGS  64.11EL WITH DRAWING AND REPLACING HOUSE SERVICES USING 1-1/2- INCH OR LARGER SCREW TAPS  64.12E.COEG CUTTING AND OFFSETTING HOUSE SERVICE WATER CONNECTIONS  (EQUAL TO OR GREATER THAN 3-INCH DIAMETER)  64.12E.SEG  EXTENDING HOUSE SERVICE WATER CONNECTIONS  (EQUAL TO OR GREATER THAN 3-INCH DIAMETER)  64.12E.SEG  EXTENDING HOUSE SERVICE WATER CONNECTIONS  (EQUAL TO OR GREATER THAN 3-INCH DIAMETER)  EXTENDING HOUSE SERVICE WATER CONNECTIONS  (EQUAL TO OR GREATER THAN 3-INCH DIAMETER)  EXTENDING HOUSE SERVICE WATER CONNECTIONS  (EQUAL TO OR GREATER THAN 3-INCH DIAMETER)  EXTENDING HOUSE SERVICE WATER CONNECTIONS  (EQUAL TO OR GREATER THAN 3-INCH DIAMETER)  | ## CONTING AND OFFSETTING HOUSE SERVICE WATER CONNECTIONS  ## CONTING AND OFFSETTING HOUSE SERVICE WATER CONNECTIONS  ### CONTING HOUSE SERVI | ### CONTINUE AND DELIVERING HOUSE SERVICES USING 1-1/2- INCH OR LARGER SCREW TAPS  64.12COPEG  CUTTING AND OFFSETTING HOUSE SERVICE WATER CONNECTIONS  (EQUAL TO OR GREATER THAN 3-INCH DIAMETER)  EXTENDING HOUSE SERVICE WATER CONNECTIONS (EQUAL TO OR GREATER THAN 3-INCH DIAMETER)  EXTENDING HOUSE SERVICE WATER CONNECTIONS (EQUAL TO OR GREATER THAN 3-INCH DIAMETER)  EXTENDING HOUSE SERVICE WATER CONNECTIONS (EQUAL TO OR GREATER THAN 3-INCH DIAMETER)  EXTENDING HOUSE SERVICE WATER CONNECTIONS (EQUAL TO OR GREATER THAN 3-INCH DIAMETER)  | CUTTING AND OFFSETTING HOUSE SERVICE WATER CONNECTIONS (FQUAL TO OR GREATER THAN 3-INCH DIAMETER)  64.12ESEG  EXTENDING HOUSE SERVICE WATER CONNECTIONS (EQUAL TO OR GREATER THAN 3-INCH DIAMETER)  EASILIMATE  FURNISHING AND DELIVERING VARIOUS CASTINGS  FURNISHING AND DELIVERING VARIOUS CASTINGS  FURNISHING AND DELIVERING VARIOUS CASTINGS  FURNISHING AND OFFSETTING HOUSE SERVICE WATER CONNECTIONS  FOR ALL SECTION OFFSETTING HOUSE SERVICE WATER CONNECTIONS (EQUAL TO OR GREATER THAN 3-INCH DIAMETER)  GAL12ESEG  EXTENDING HOUSE SERVICE WATER CONNECTIONS (EQUAL TO OR GREATER THAN 3-INCH DIAMETER)  | CALTIEL  WITH DELIVERING VARIOUS CASTINGS  EACH  WITH DEAWING AND DEFERTING HOUSE SERVICES USING 1-1/2- INCH OR LARGER SCREW TAPS  EACH  WITH DEAWING AND OFFSETTING HOUSE SERVICE WATER CONNECTIONS  EQUAL TO OR GREATER THAN 3-INCH DIAMETER)  EACH  WITH DEAMING AND OFFSETTING HOUSE SERVICE WATER CONNECTIONS  EQUAL TO OR GREATER THAN 3-INCH DIAMETER)  EACH  EXTREME THAN 3-INCH DIAMETER)  EACH  CUTTING AND OFFSETTING HOUSE SERVICE WATER CONNECTIONS (EQUAL TO OR GREATER THAN 3-INCH DIAMETER)  EXCHANGING HOUSE SERVICE WATER CONNECTIONS
(EQUAL TO OR GREATER THAN 3-INCH DIAMETER)  EXTREME THAN 3-INCH DIAMETER)  | CESTINATE TITEM NUMBER ON DELIVERING VARIOUS CASTINGS  FURNISHING AND DELIVERING VARIOUS CASTINGS  CATTILL  WITHDRAWING AND DELIVERING HOUSE SERVICES USING 1-1/2- INCH OR LARGER SCREW TAPS  CUTTING AND OFFSETTING HOUSE SERVICE WATER CONNECTIONS  COUNTING HOUSE SERVICE WATER CONNECTIONS  CALLED HOUSE S | CESTING AND DELIVERING HOUSE SERVICES USING 1-1/2- INCH OR LESEG  CHANTITIV  FUNIT  CESTING  15.00  15.00  FACH  TONS  FACH  TONS  FOR CLUMIT  F | GA.11EL         TEMINIOR BER CARRETOR         CONTING         TONS         CIRCLE         CIRCLE         CONTING  
  | CALLINITY CHREEK AND DESCRIPTION CASTINGS  EVALUATION CHRISTING HOUSE SERVICES USING 1-1/2- INCH OR LARGER SCREW TAPS  CUTTING AND OFFSETTING HOUSE SERVICE WATER CONNECTIONS  (EQUAL TO OR GREATER THAN 3-INCH DIAMETER)  CALLIEL  SAL12EAE  CUTTING AND OFFSETTING HOUSE SERVICE WATER CONNECTIONS  (EQUAL TO OR GREATER THAN 3-INCH DIAMETER)  CALLIEL  SAL12EAE  CALLIEL  CONTING AND OFFSETTING HOUSE SERVICE WATER CONNECTIONS  (EQUAL TO OR GREATER THAN 3-INCH DIAMETER)  CALTERDAM  CONTING AND OFFSETTING HOUSE SERVICE WATER CONNECTIONS  (EQUAL TO OR GREATER THAN 3-INCH DIAMETER)  | 63.11VC FURNISHING AND DELIVERING VARIOUS CASTINGS  64.12COEG CUTTING AND OFFSETTING HOUSE SERVICE WATER CONNECTIONS  64.12COEG CUTTING AND OFFSETTING HOUSE SERVICE WATER CONNECTIONS  (EQUAL TO OR GREATER THAN 3-INCH DIAMETER)   | 63.11VC
FURNISHING AND DELIVERING VARIOUS CASTINGS  64.11EL WITHDRAWING AND REPLACING HOUSE SERVICES USING 1-1/2- INCH OR LARGER SCREW TAPS  64.12COEG CUTTING AND OFFSETTING HOUSE SERVICE WATER CONNECTIONS (EQUAL TO OR GREATER THAN 3-INCH DIAMETER))  | 63.11VC TONS TONS TONS TONS TONS TONS TO  
   | GAGUANTITY       CHAUNTITY       COLEANS       CTS       CRITING AND DELINERING VARIOUS CASTINGS       COLEANS       CTS       C   | 63.11VC EURINISHING AND DELIVERING VARIOUSE SERVICES USING 1-1/2-  WITHDRAWING AND OFFSETTING HOUSE SERVICE WATER CONNECTIONS  64.12COEG  CUTTING AND OFFSETTING HOUSE SERVICE WATER CONNECTIONS  (EQUAL TO OR GREATER THAN 3-INCH DIAMETER)  (COTTING AND OFFSETTING HOUSE SERVICE WATER CONNECTIONS  (EQUAL TO OR GREATER THAN 3-INCH
DIAMETER)  | 63.11VC FURNISHING AND DELIVERING HOUSE SERVICES USING 1-1/2- WITHDRAWING AND OFFSETTING HOUSE SERVICE WATER CONNECTIONS  64.12COEG CUTTING AND OFFSETTING HOUSE SERVICE WATER CONNECTIONS  65.00  CUTTING AND OFFSETTING HOUSE SERVICE WATER CONNECTIONS  66.11COEG CUTTING AND OFFSETTING HOUSE SERVICE WATER CONNECTIONS  66.11COEG CUTTING AND OFFSETTING HOUSE SERVICE WATER CONNECTIONS  67.11COEG CUTTING AND OFFSETTING HOUSE SERVICE WATER CONNECTIONS  | 63.11VC FURNISHING AND DELIVERING VARIOUSE SERVICES USING 1-1/2- INCH OR LARGER SCREWATER CONNECTIONS  64.12COEG CUTTING AND OFFSETTING HOUSE SERVICE WATER CONNECTIONS  COUTTING AND OFFSETTING HOUSE SERVICE WATER CONNECTIONS  | CUTING AND OFFSETTING HOUSE SERVICE WATER CONNECTIONS  THEM NUMBER and DESCRIPTION  GEOLIARS  OF QUANTIFF  OF STANS  OF QUANTIFF  OF QUANTIFF  OF QUANTIFF  OF QUANTIFF  OF QUANTIFF  OF QUANTIFF  OF CUANTIFF  OF QUANTIFF  OF COURTIFF  OF QUANTIFF  OF COURTIFF  OF CO | G3.11VC FURRISHING AND DELIVERING VARIOUS CASTINGS  64.12COEG  CUNTING AND OFFSETTING HOUSE SERVICE VARIES CONNECTIONS  CUTTING AND OFFSETTING HOUSE SERVICE WATER CONNECTIONS   | 63.11VC TONS TONS TONS TONS TONS TONS TO TO TONS TO  | CALLEAN NUMBER AND DESCRIPTION OF QUANTITY DOLLARS CONTROL OF QUANTITY OF GRAPHES (CTS) TO TONS TO TO TONS TO  | G3.11VC FURISHING AND DELIVERING VARIOUS CASTINGS FURNISHING AND DELIVERING HOUSE SERVICES USING 1-1/2- INCH OR LARGER SCREW TAPS G4.12COEG  CEACH CHURICHICA (MINTERCAN) CF QUANTITY DOCUMENT TONS TONS TONS TONS TONS TONS TONS TONS  
  | 63.11VC TONS TONS CASTINGS FUNITH TONS TONS CASTINGS CAST | CALLING AND DELIVERING VARIOUS CASTINGS  64.11EL  WITHDRAWING AND REPLACING HOUSE SERVICES USING 1-1/2- INCH OR LARGER SCREW TAPS  64.12CACACACACACACACACACACACACACACACACACACA   | G3.11VC FURNISHING AND DELIVERING VARIOUS CASTINGS FURNISHING AND REPLACING HOUSE SERVICES USING 1-1/2- INCH OR LARGER SCREW TAPS  CF QUANTITY  DOUBLARS  (CTS)  TONS  FOR TONS  TONS  EACH  S.00  EACH  WITHDRAWING AND REPLACING HOUSE SERVICES USING 1-1/2- INCH OR LARGER SCREW TAPS   |  |  |  
   |
| ### CONTRING AND DELIVERING AND DELIVERING HOUSE SERVICES USING 1-12.  ### CALITIES  # | 64.12ESEG CUTING AND DELIVERING HOUSE SERVICE WATER CONNECTIONS  64.12ESEG CUTING AND DEPARED HAN 3-INCH DIAMETER)  64.13WC12  FACH FURNISHING, DELIVERING AND INSTALLING WET CONNECTION  SLEVE ON 12-INCH WATER MAIN PIPE WITH VARIOUS OUTLETS  SLEVE ON 12-INCH WATER MAIN PIPE WITH VARIOUS OUTLETS   | 64.11EL<br>WITHDRAWING AND DELIVERING VARIOUS CASTINGS         5.00         EACH<br>EACH<br>EQUAL TO OR GREATER THAN 3-INCH DIAMETER)         15.00         L.F.         CINIT         C   | 64.1EL WITH AND SERVICE WATER CONNECTIONS (EQUAL TO OR GREATER THAN 3-INCH DIAMETER)  64.12ESEG  EXAMPLES  64.12ESEG  EXAMPLES  64.12ESEG  EXAMPLES  64.12ESEG  EXAMPLES  EXAMPL | 63.11VC FURNISHING AND DELIVERING VARIOUS CASTINGS FURNISHING AND DELIVERING VARIOUS SERVICES USING 1-1/2- INCH OR LARGER SCREW TAPS INCH OR LARGER SCREW TAPS CUTTING AND OFFSETTING HOUSE SERVICE WATER CONNECTIONS FEQUAL TO OR GREATER THAN 3-INCH DIAMETER) GAY 12ESEG EXTENDING HOUSE SERVICE WATER CONNECTIONS (EQUAL TO OR GREATER THAN 3-INCH DIAMETER) GREATER THAN 3-INCH DIAMETER) GREATER THAN 3-INCH DIAMETER)  | 63.11VC FURNISHING AND DELIVERING VARIOUS CASTINGS  64.11EL WITH DRAWING AND REPLACING HOUSE SERVICES USING 1-1/2- INCH OR LARGER SCREW TAPS  64.12E.COEG CUTTING AND OFFSETTING HOUSE SERVICE WATER CONNECTIONS  (EQUAL TO OR GREATER THAN 3-INCH DIAMETER)  64.12E.SEG  EXTENDING HOUSE SERVICE WATER CONNECTIONS  (EQUAL TO OR GREATER THAN 3-INCH DIAMETER)  64.12E.SEG  EXTENDING HOUSE SERVICE WATER CONNECTIONS  (EQUAL TO OR GREATER THAN 3-INCH DIAMETER)  EXTENDING HOUSE SERVICE WATER CONNECTIONS  (EQUAL TO OR GREATER THAN 3-INCH DIAMETER)  EXTENDING HOUSE SERVICE WATER CONNECTIONS  (EQUAL TO OR GREATER THAN 3-INCH DIAMETER)  EXTENDING HOUSE SERVICE WATER CONNECTIONS  (EQUAL TO OR GREATER THAN 3-INCH DIAMETER)  | 63.11VC FURNISHING AND DELIVERING VARIOUS CASTINGS  64.11EL WITHDRAWING AND DELIVERING VARIOUS SERVICES USING 1-1/2- INCH OR LARGER SCREW TAPS  64.12COEG CUTTING AND OFFSETTING HOUSE SERVICE WATER CONNECTIONS (EQUAL TO OR GREATER THAN 3-INCH DIAMETER))  64.12ESEG  EXTENDING HOUSE SERVICE WATER CONNECTIONS (EQUAL TO OR GREATER THAN 3-INCH DIAMETER))  64.12ESEG  EXTENDING HOUSE SERVICE WATER CONNECTIONS (EQUAL TO OR GREATER THAN 3-INCH DIAMETER))  EXTENDING HOUSE SERVICE WATER CONNECTIONS (EQUAL TO OR GREATER THAN 3-INCH DIAMETER))  | 63.11VC FURNISHING AND DELIVERING VARIOUS CASTINGS FURNISHING AND DELIVERING HOUSE SERVICES USING 1-1/2- INCH OR LARGER SCREW TAPS GA.12COPEG CUTTING AND OFFSETTING HOUSE SERVICE WATER CONNECTIONS (EQUAL TO OR GREATER THAN 3-INCH DIAMETER)  64.12ESEG  EXTENDING HOUSE SERVICE WATER CONNECTIONS (EQUAL TO OR GREATER THAN 3-INCH DIAMETER)  64.12ESEG  EXTENDING HOUSE SERVICE WATER CONNECTIONS (EQUAL TO OR GREATER THAN 3-INCH DIAMETER)  
   | CUTTING AND OF SETVICE WATER CONNECTIONS (EQUAL TO OR GREATER THAN 3-INCH DIAMETER)  63.11VC FURNISHING AND DELIVERING VARIOUS CASTINGS FURNISHING AND OFFSETTING HOUSE SERVICE WATER CONNECTIONS FEATURE AND OFFSETTING HOUSE SERVICE WATER CONNECTIONS FEATURE THAN 3-INCH DIAMETER)  64.12ESEG  EXTENDING HOUSE SERVICE WATER CONNECTIONS (EQUAL TO OR EXTENDING HOUSE SERVICE WATER CONNECTIONS (EQUAL TO OR GREATER THAN 3-INCH DIAMETER)  | ### CALTICOPE CUTTING HOUSE SERVICE WATER CONNECTIONS (EQUAL TO OR GREATER THAN 3-INCH DIAMETER)  ### CALTICOPE CUTTING HOUSE SERVICE WATER CONNECTIONS (EQUAL TO OR GREATER THAN 3-INCH DIAMETER)  ### CALTICOPE CUTTING HOUSE SERVICE WATER CONNECTIONS (EQUAL TO OR GREATER THAN 3-INCH DIAMETER)  ### CALTICOPE CUTTING HOUSE SERVICE WATER CONNECTIONS (EQUAL TO OR GREATER THAN 3-INCH DIAMETER)  ### CALTICOPE CUTTING HOUSE SERVICE WATER CONNECTIONS (EQUAL TO OR GREATER THAN 3-INCH DIAMETER)  ### CALTICOPE CUTTING HOUSE SERVICE WATER CONNECTIONS (EQUAL TO OR GREATER THAN 3-INCH DIAMETER)  ### CALTICOPE CUTTING HOUSE SERVICE WATER CONNECTIONS (EQUAL TO OR GREATER THAN 3-INCH DIAMETER)  ### CALTICOPE CALTIC | CESTINATE INTERNINUIMBER and DESCRIPTION OF QUANTITITY  FURNISHING AND DELIVERING VARIOUS CASTINGS  CATTLE  WITHDRAWING AND DELIVERING HOUSE SERVICES USING 1-1/2- INCH OR LARGER SCREW TAPS  CUTTING AND OFFSETTING HOUSE SERVICE WATER CONNECTIONS  CUTTING AND OFFSETTING HOUSE SERVICE WATER CONNECTIONS  CUTTING AND OFFSETTING HOUSE SERVICE WATER CONNECTIONS (EQUAL TO OR GREATER THAN 3-INCH DIAMETER)  CUTTING AND OFFSETTING HOUSE SERVICE WATER CONNECTIONS (EQUAL TO OR GREATER THAN 3-INCH DIAMETER)  CUTTING AND OFFSETTING HOUSE SERVICE WATER CONNECTIONS (EQUAL TO OR GREATER THAN 3-INCH DIAMETER)  CUTTING AND OFFSETTING HOUSE SERVICE WATER CONNECTIONS (EQUAL TO OR GREATER THAN 3-INCH DIAMETER)  CUTTING AND OFFSETTING HOUSE SERVICE WATER CONNECTIONS (EQUAL TO OR GREATER THAN 3-INCH DIAMETER)  CUTTING AND OFFSETTING HOUSE SERVICE WATER CONNECTIONS (EQUAL TO OR GREATER THAN 3-INCH DIAMETER)   | 63.11VC FURNISHING AND DELIVERING VARIOUS CASTINGS  64.11EL WITHDRAWING AND REPLACING HOUSE SERVICES USING 1-1/2- INCH OR LARGER SCREW TAPS  64.12COEG CULTING AND OFFSETTING HOUSE SERVICE WATER CONNECTIONS (EQUAL TO OR GREATER THAN 3-INCH DIAMETER)  64.12ESEG  64.12ESEG  CULTING AND OFFSETTING HOUSE SERVICE WATER CONNECTIONS (EQUAL TO OR GREATER THAN 3-INCH DIAMETER)  64.12ESEG  CLITICAL TO OR GREATER THAN 3-INCH DIAMETER)   | GS.11VC         TEMINUMBER and DESCRIPTION         OF QUANTITY         OUNT         EDILIARY         CTS         F           63.11VC         FURNISHING AND DELIVERING VARIOUS CASTINGS         15.00         TONS         CTS         F           64.11EL         5.00         EACH         EACH         CACH         CACH         CACH           WITHDRAWING AND REPLACING HOUSE SERVICES USING 1-1/2-INCH OR LARGER SCREW TAPS         64.12COEG         L.F.         CUTFING AND OFFSETTING HOUSE SERVICE WATER CONNECTIONS         CTF.         CTF. </td <td>CALLING AND DELIVERING VARIOUSE SERVICES USING 1-1/2-  MITTHER WITHORAWING AND DELIVERING HOUSE SERVICES USING 1-1/2-  INCH OR LARGER SCREW TAPS  GAL12COEG  CUTTING AND OFFSETTING HOUSE SERVICE WATER CONNECTIONS  (EQUAL TO OR GREATER THAN 3-INCH DIAMETER)  15.00  16.00 
16.00  16.0</td> <td>63.11VC FUNITY F</td> <td>63.11VC FURNISHING AND DELIVERING VARIOUS CASTINGS  64.11EL WITHDRAWING AND REPLACING HOUSE SERVICES USING 1-1/2- INCH OR LARGER SCREW TAPS  64.12COEG CUTTING AND OFFSETTING HOUSE SERVICE WATER CONNECTIONS (EQUAL TO OR GREATER THAN 3-INCH DIAMETER))</td> <td>CESTING AND DELIVERING HOUSE SERVICE SUSING 1-12.  TEAM NUMBER ON DELIVERING VARIOUS CASTINGS  CHARLE  TONS  CACH  WITHDRAWING AND DELIVERING VARIOUS CASTINGS  CHARLE  WITHDRAWING AND DELIVERING HOUSE SERVICES USING 1-1/2- INCH OR LARGER SCREW TAPS  CUTTING AND OFFSETTING HOUSE SERVICE WATER CONNECTIONS  (EQUAL TO OR GREATER THAN 3-INCH DIAMETER)</td> <td>GAGUANTITY         CHANTITY         CUNITY         COLEANS         CEST         CEST<!--</td--><td>63.11VC TONS TONS TONS TONS TONS TONS TONS TONS</td><td>63.11VC FURNISHING AND DELIVERING HOUSE SERVICES USING 1-1/2-  64.12COEG CUTTING AND OFFSETTING HOUSE SERVICE WATER CONNECTIONS  COUTING AND O</td><td>63.11VC FURNISHING AND DELIVERING HOUSE SERVICE USING 1-1/2- INCH OR LARGER SCREWATER CONNECTIONS  64.12COEG  CUTTING AND OFFSETTING HOUSE SERVICE WATER CONNECTIONS  COUTTING AND OFFSETTING HOUSE SERVICE WATER CONNECTIONS</td><td>63.11VC TONS TONS TONS TONS TONS TONS TO TO</td><td>63.11VC FURBINISHING AND DELIVERING VARIOUS CASTINGS FURBINISHING AND DELIVERING HOUSE SERVICES USING 1-1/2- INCH OR LARGER SCREW TAPS 64.12COEG 64.12COEG 64.12COEG CUTTING AND OFFSETTING HOUSE SERVICE WATER CONNECTIONS 65.00 CUTTING AND OFFSETTING HOUSE SERVICE WATER CONNECTIONS</td><td>63.11VC TONS TONS TONS TONS TONS TONS TO TO TONS TO TO</td><td>CALLEL MINIMBER GRIG DESCRIPTION OF QUANTITY OF QUANTITY EDGLEARS CTS TO TONS FUND DELIVERING VARIOUS CASTINGS  64.11EL</td><td>63.11VC TIEM NUMBER 6rid DESCRIPTION OF QUANTITY DOBLEARS CTS FOR INCHAINED AND DELIVERING VARIOUS CASTINGS 5.00 EACH WITHDRAWING AND REPLACING HOUSE SERVICES USING 1-1/2- INCH OR LARGER SCREW TAPS 64.12COEG L.F.</td><td>63.11VC TONS TONS CASTINGS CAS</td><td>63.11VC TONS TONS TONS FUNIT TONS TONS FUNIT TONS TONS TO TONS TONS TO TO</td><td>63.11VC FURNISHING AND DELIVERING VARIOUS CASTINGS FURNISHING AND REPLACING HOUSE SERVICES USING 1-1/2- INCH OR LARGER SCREW TAPS  CENTRAL  OF QUANTIFIC  15.00 TONS TONS TONS  CENTRE  5.00 EACH  INCH OR LARGER SCREW TAPS</td><td></td><td></td><td></td></td> | CALLING AND DELIVERING VARIOUSE SERVICES USING 1-1/2-  MITTHER WITHORAWING AND DELIVERING HOUSE SERVICES USING 1-1/2-  INCH OR LARGER SCREW TAPS  GAL12COEG  CUTTING AND OFFSETTING HOUSE SERVICE WATER CONNECTIONS  (EQUAL TO OR GREATER THAN 3-INCH DIAMETER)  15.00  16.0 | 63.11VC FUNITY F | 63.11VC FURNISHING AND DELIVERING VARIOUS CASTINGS  64.11EL WITHDRAWING AND REPLACING HOUSE SERVICES USING 1-1/2- INCH OR LARGER SCREW TAPS  64.12COEG CUTTING AND OFFSETTING HOUSE SERVICE WATER CONNECTIONS (EQUAL TO OR GREATER THAN 3-INCH DIAMETER))  | CESTING AND DELIVERING HOUSE SERVICE SUSING 1-12.  TEAM NUMBER ON DELIVERING VARIOUS CASTINGS  CHARLE  TONS  CACH  WITHDRAWING AND DELIVERING VARIOUS CASTINGS  CHARLE  WITHDRAWING AND DELIVERING HOUSE SERVICES USING 1-1/2- INCH OR LARGER SCREW TAPS  CUTTING AND OFFSETTING HOUSE SERVICE WATER CONNECTIONS  (EQUAL TO OR GREATER THAN 3-INCH DIAMETER)  
   | GAGUANTITY         CHANTITY         CUNITY         COLEANS         CEST         CEST </td <td>63.11VC TONS TONS TONS TONS TONS TONS TONS TONS</td> <td>63.11VC FURNISHING AND DELIVERING HOUSE SERVICES USING 1-1/2-  64.12COEG CUTTING AND OFFSETTING HOUSE SERVICE WATER CONNECTIONS  COUTING AND O</td> <td>63.11VC FURNISHING AND DELIVERING HOUSE SERVICE USING 1-1/2- INCH OR LARGER SCREWATER CONNECTIONS  64.12COEG  CUTTING AND OFFSETTING HOUSE SERVICE WATER CONNECTIONS  COUTTING AND OFFSETTING HOUSE SERVICE WATER CONNECTIONS</td> <td>63.11VC TONS TONS TONS TONS TONS TONS TO TO</td> <td>63.11VC FURBINISHING AND DELIVERING VARIOUS CASTINGS FURBINISHING AND DELIVERING HOUSE SERVICES USING 1-1/2- INCH OR LARGER SCREW TAPS 64.12COEG 64.12COEG 64.12COEG CUTTING AND OFFSETTING HOUSE SERVICE WATER CONNECTIONS 65.00 CUTTING AND OFFSETTING HOUSE SERVICE WATER CONNECTIONS</td> <td>63.11VC TONS TONS TONS TONS TONS TONS TO TO TONS TO TO</td> <td>CALLEL MINIMBER GRIG DESCRIPTION OF QUANTITY OF QUANTITY EDGLEARS CTS TO TONS FUND DELIVERING VARIOUS CASTINGS  64.11EL</td> <td>63.11VC TIEM NUMBER 6rid DESCRIPTION OF QUANTITY DOBLEARS CTS FOR INCHAINED AND DELIVERING VARIOUS CASTINGS 5.00 EACH WITHDRAWING AND REPLACING HOUSE SERVICES USING 1-1/2- INCH OR LARGER SCREW TAPS 64.12COEG L.F.</td> <td>63.11VC TONS TONS CASTINGS CAS</td> <td>63.11VC TONS TONS TONS FUNIT TONS TONS FUNIT TONS TONS TO TONS TONS TO TO</td> <td>63.11VC FURNISHING AND DELIVERING VARIOUS CASTINGS FURNISHING AND REPLACING HOUSE SERVICES USING 1-1/2- INCH OR LARGER SCREW TAPS  CENTRAL  OF QUANTIFIC  15.00 TONS TONS TONS  CENTRE  5.00 EACH  INCH OR LARGER SCREW TAPS</td> <td></td> <td></td> <td></td> | 63.11VC TONS TONS TONS TONS TONS TONS TONS TONS  | 63.11VC FURNISHING AND DELIVERING HOUSE SERVICES USING 1-1/2-  64.12COEG CUTTING AND OFFSETTING HOUSE SERVICE WATER CONNECTIONS  COUTING AND O | 63.11VC FURNISHING AND DELIVERING HOUSE SERVICE USING 1-1/2- INCH OR LARGER SCREWATER CONNECTIONS  64.12COEG  CUTTING AND OFFSETTING HOUSE SERVICE WATER CONNECTIONS  COUTTING AND OFFSETTING HOUSE SERVICE WATER CONNECTIONS  
  | 63.11VC TONS TONS TONS TONS TONS TONS TO   | 63.11VC FURBINISHING AND DELIVERING VARIOUS CASTINGS FURBINISHING AND DELIVERING HOUSE SERVICES USING 1-1/2- INCH OR LARGER SCREW TAPS 64.12COEG 64.12COEG 64.12COEG CUTTING AND OFFSETTING HOUSE SERVICE WATER CONNECTIONS 65.00 CUTTING AND OFFSETTING HOUSE SERVICE WATER CONNECTIONS   | 63.11VC TONS TONS TONS TONS TONS TONS TO TO TONS TO  | CALLEL MINIMBER GRIG DESCRIPTION OF QUANTITY OF QUANTITY EDGLEARS CTS TO TONS FUND DELIVERING VARIOUS CASTINGS  64.11EL  | 63.11VC TIEM NUMBER 6rid DESCRIPTION OF QUANTITY DOBLEARS CTS FOR INCHAINED AND DELIVERING VARIOUS CASTINGS 5.00 EACH WITHDRAWING AND REPLACING HOUSE SERVICES USING 1-1/2- INCH OR LARGER SCREW TAPS 64.12COEG L.F.   
   | 63.11VC TONS TONS CASTINGS CAS | 63.11VC TONS TONS TONS FUNIT TONS TONS FUNIT TONS TONS TO TONS TONS TO   | 63.11VC FURNISHING AND DELIVERING VARIOUS CASTINGS FURNISHING AND REPLACING HOUSE SERVICES USING 1-1/2- INCH OR LARGER SCREW TAPS  CENTRAL  OF QUANTIFIC  15.00 TONS TONS TONS  CENTRE  5.00 EACH  INCH OR LARGER SCREW TAPS   |  |  |  |
| ### CONTRING AND DELIVERING AND DELIVERING HOUSE SERVICES USING 1-12.  ### CALITIES  # | 64.12ESEG CUTING AND DELIVERING HOUSE SERVICE WATER CONNECTIONS  64.12ESEG CUTING AND DEPARED HAN 3-INCH DIAMETER)  64.13WC12  FACH FURNISHING, DELIVERING AND INSTALLING WET CONNECTION  SLEVE ON 12-INCH WATER MAIN PIPE WITH VARIOUS OUTLETS  SLEVE ON 12-INCH WATER MAIN PIPE WITH VARIOUS OUTLETS   | 64.11EL<br>WITHDRAWING AND DELIVERING VARIOUS CASTINGS         5.00         EACH<br>EACH<br>EQUAL TO OR GREATER THAN 3-INCH DIAMETER)         15.00         L.F.         CINIT         C   | 64.1EL WITH AND SERVICE WATER CONNECTIONS (EQUAL TO OR GREATER THAN 3-INCH DIAMETER)  64.12ESEG  EXAMPLES  64.12ESEG  EXAMPLES  64.12ESEG  EXAMPLES  64.12ESEG  EXAMPLES  EXAMPL | 63.11VC FURNISHING AND DELIVERING VARIOUS CASTINGS FURNISHING AND DELIVERING VARIOUS SERVICES USING 1-1/2- INCH OR LARGER SCREW TAPS INCH OR LARGER SCREW TAPS CUTTING AND OFFSETTING HOUSE SERVICE WATER CONNECTIONS FEQUAL TO OR GREATER THAN 3-INCH DIAMETER) GAY 12ESEG EXTENDING HOUSE SERVICE WATER CONNECTIONS (EQUAL TO OR GREATER THAN 3-INCH DIAMETER) GREATER THAN 3-INCH DIAMETER) GREATER THAN 3-INCH DIAMETER)  | 63.11VC FURNISHING AND DELIVERING VARIOUS CASTINGS  64.11EL WITH DRAWING AND REPLACING HOUSE SERVICES USING 1-1/2- INCH OR LARGER SCREW TAPS  64.12E.COEG CUTTING AND OFFSETTING HOUSE SERVICE WATER CONNECTIONS  (EQUAL TO OR GREATER THAN 3-INCH DIAMETER)  64.12E.SEG  EXTENDING HOUSE SERVICE WATER CONNECTIONS  (EQUAL TO OR GREATER THAN 3-INCH DIAMETER)  64.12E.SEG  EXTENDING HOUSE SERVICE WATER CONNECTIONS  (EQUAL TO OR GREATER THAN 3-INCH DIAMETER)  EXTENDING HOUSE SERVICE WATER CONNECTIONS  (EQUAL TO OR GREATER THAN 3-INCH DIAMETER)  EXTENDING HOUSE SERVICE WATER CONNECTIONS  (EQUAL TO OR GREATER THAN 3-INCH DIAMETER)  EXTENDING HOUSE SERVICE WATER CONNECTIONS  (EQUAL TO OR GREATER THAN 3-INCH DIAMETER)  | 63.11VC FURNISHING AND DELIVERING VARIOUS CASTINGS  64.11EL WITHDRAWING AND DELIVERING VARIOUS SERVICES USING 1-1/2- INCH OR LARGER SCREW TAPS  64.12COEG CUTTING AND OFFSETTING HOUSE SERVICE WATER CONNECTIONS (EQUAL TO OR GREATER THAN 3-INCH DIAMETER))  64.12ESEG  EXTENDING HOUSE SERVICE WATER CONNECTIONS (EQUAL TO OR GREATER THAN 3-INCH DIAMETER))  64.12ESEG  EXTENDING HOUSE SERVICE WATER CONNECTIONS (EQUAL TO OR GREATER THAN 3-INCH DIAMETER))  EXTENDING HOUSE SERVICE WATER CONNECTIONS (EQUAL TO OR GREATER THAN 3-INCH DIAMETER))  | 63.11VC FURNISHING AND DELIVERING VARIOUS CASTINGS FURNISHING AND DELIVERING HOUSE SERVICES USING 1-1/2- INCH OR LARGER SCREW TAPS GA.12COPEG CUTTING AND OFFSETTING HOUSE SERVICE WATER CONNECTIONS (EQUAL TO OR GREATER THAN 3-INCH DIAMETER)  64.12ESEG  EXTENDING HOUSE SERVICE WATER CONNECTIONS (EQUAL TO OR GREATER THAN 3-INCH DIAMETER)  64.12ESEG  EXTENDING HOUSE SERVICE WATER CONNECTIONS (EQUAL TO OR GREATER THAN 3-INCH DIAMETER)  
   | CUTTING AND OF SETVICE WATER CONNECTIONS (EQUAL TO OR GREATER THAN 3-INCH DIAMETER)  63.11VC FURNISHING AND DELIVERING VARIOUS CASTINGS FURNISHING AND OFFSETTING HOUSE SERVICE WATER CONNECTIONS FEATURE AND OFFSETTING HOUSE SERVICE WATER CONNECTIONS FEATURE THAN 3-INCH DIAMETER)  64.12ESEG  EXTENDING HOUSE SERVICE WATER CONNECTIONS (EQUAL TO OR EXTENDING HOUSE SERVICE WATER CONNECTIONS (EQUAL TO OR GREATER THAN 3-INCH DIAMETER)  | ### CALTICOPE CUTTING HOUSE SERVICE WATER CONNECTIONS (EQUAL TO OR GREATER THAN 3-INCH DIAMETER)  ### CALTICOPE CUTTING HOUSE SERVICE WATER CONNECTIONS (EQUAL TO OR GREATER THAN 3-INCH DIAMETER)  ### CALTICOPE CUTTING HOUSE SERVICE WATER CONNECTIONS (EQUAL TO OR GREATER THAN 3-INCH DIAMETER)  ### CALTICOPE CUTTING HOUSE SERVICE WATER CONNECTIONS (EQUAL TO OR GREATER THAN 3-INCH DIAMETER)  ### CALTICOPE CUTTING HOUSE SERVICE WATER CONNECTIONS (EQUAL TO OR GREATER THAN 3-INCH DIAMETER)  ### CALTICOPE CUTTING HOUSE SERVICE WATER CONNECTIONS (EQUAL TO OR GREATER THAN 3-INCH DIAMETER)  ### CALTICOPE CUTTING HOUSE SERVICE WATER CONNECTIONS (EQUAL TO OR GREATER THAN 3-INCH DIAMETER)  ### CALTICOPE CALTIC | CESTINATE INTERNINUIMBER and DESCRIPTION OF QUANTITITY  FURNISHING AND DELIVERING VARIOUS CASTINGS  CATTLE  WITHDRAWING AND DELIVERING HOUSE SERVICES USING 1-1/2- INCH OR LARGER SCREW TAPS  CUTTING AND OFFSETTING HOUSE SERVICE WATER CONNECTIONS  CUTTING AND OFFSETTING HOUSE SERVICE WATER CONNECTIONS  CUTTING AND OFFSETTING HOUSE SERVICE WATER CONNECTIONS (EQUAL TO OR GREATER THAN 3-INCH DIAMETER)  CUTTING AND OFFSETTING HOUSE SERVICE WATER CONNECTIONS (EQUAL TO OR GREATER THAN 3-INCH DIAMETER)  CUTTING AND OFFSETTING HOUSE SERVICE WATER CONNECTIONS (EQUAL TO OR GREATER THAN 3-INCH DIAMETER)  CUTTING AND OFFSETTING HOUSE SERVICE WATER CONNECTIONS (EQUAL TO OR GREATER THAN 3-INCH DIAMETER)  CUTTING AND OFFSETTING HOUSE SERVICE WATER CONNECTIONS (EQUAL TO OR GREATER THAN 3-INCH DIAMETER)  CUTTING AND OFFSETTING HOUSE SERVICE WATER CONNECTIONS (EQUAL TO OR GREATER THAN 3-INCH DIAMETER)   | 63.11VC FURNISHING AND DELIVERING VARIOUS CASTINGS  64.11EL WITHDRAWING AND REPLACING HOUSE SERVICES USING 1-1/2- INCH OR LARGER SCREW TAPS  64.12COEG CULTING AND OFFSETTING HOUSE SERVICE WATER CONNECTIONS (EQUAL TO OR GREATER THAN 3-INCH DIAMETER)  64.12ESEG  64.12ESEG  CULTING AND OFFSETTING HOUSE SERVICE WATER CONNECTIONS (EQUAL TO OR GREATER THAN 3-INCH DIAMETER)  64.12ESEG  CLITICAL TO OR GREATER THAN 3-INCH DIAMETER)   | 63.11VC         TEMINUMBER and DESCRIPTION         OF QUANTITY         OUNT         EDGLEARS         CTS         F           63.11VC         FURNISHING AND DELIVERING VARIOUS CASTINGS         15.00         TONS         CTS         F           64.11EL         5.00         EACH         EACH         CACH         CACH         CACH           WITHDRAWING AND REPLACING HOUSE SERVICES USING 1-1/2-INCH OR LARGER SCREW TAPS         64.12COEG         L.F.         CUTFING AND OFFSETTING HOUSE SERVICE WATER CONNECTIONS         CTF.         CTF. </td <td>CALLING AND DELIVERING VARIOUSE SERVICES USING 1-1/2-  MITTHER WITHORAWING AND DELIVERING HOUSE SERVICES USING 1-1/2-  INCH OR LARGER SCREW TAPS  GAL12COEG  CUTTING AND OFFSETTING HOUSE SERVICE WATER CONNECTIONS  (EQUAL TO OR GREATER THAN 3-INCH DIAMETER)  15.00  16.00 
16.00  16.0</td> <td>63.11VC FUNITY F</td> <td>63.11VC FURNISHING AND DELIVERING VARIOUS CASTINGS  64.11EL WITHDRAWING AND REPLACING HOUSE SERVICES USING 1-1/2- INCH OR LARGER SCREW TAPS  64.12COEG CUTTING AND OFFSETTING HOUSE SERVICE WATER CONNECTIONS (EQUAL TO OR GREATER THAN 3-INCH DIAMETER))</td> <td>CESTING AND DELIVERING HOUSE SERVICE SUSING 1-12.  TEAM NUMBER ON DELIVERING VARIOUS CASTINGS  CHARLE  TONS  CACH  WITHDRAWING AND DELIVERING VARIOUS CASTINGS  CHARLE  WITHDRAWING AND DELIVERING HOUSE SERVICES USING 1-1/2- INCH OR LARGER SCREW TAPS  CUTTING AND OFFSETTING HOUSE SERVICE WATER CONNECTIONS  (EQUAL TO OR GREATER THAN 3-INCH DIAMETER)</td> <td>GAGUANTITY         CHANTITY         CUNITY         COLEANS         CEST         CEST<!--</td--><td>63.11VC TONS TONS TONS TONS TONS TONS TONS TONS</td><td>63.11VC FURNISHING AND DELIVERING HOUSE SERVICES USING 1-1/2-  64.12COEG CUTTING AND OFFSETTING HOUSE SERVICE WATER CONNECTIONS  COUTING AND O</td><td>63.11VC FURNISHING AND DELIVERING HOUSE SERVICE USING 1-1/2- INCH OR LARGER SCREWATER CONNECTIONS  64.12COEG  CUTTING AND OFFSETTING HOUSE SERVICE WATER CONNECTIONS  COUTTING AND OFFSETTING HOUSE SERVICE WATER CONNECTIONS</td><td>63.11VC TONS TONS TONS TONS TONS TONS TO TO</td><td>63.11VC FURBINISHING AND DELIVERING VARIOUS CASTINGS FURBINISHING AND DELIVERING HOUSE SERVICES USING 1-1/2- INCH OR LARGER SCREW TAPS 64.12COEG 64.12COEG 64.12COEG CUTTING AND OFFSETTING HOUSE SERVICE WATER CONNECTIONS 65.00 CUTTING AND OFFSETTING HOUSE SERVICE WATER CONNECTIONS</td><td>63.11VC TONS TONS TONS TONS TONS TONS TO TO TONS TO TO</td><td>CALLEL MINIMBER GRIG DESCRIPTION OF QUANTITY OF QUANTITY EDGLEARS CTS TO TONS FUND DELIVERING VARIOUS CASTINGS  64.11EL</td><td>63.11VC TIEM NUMBER 6rid DESCRIPTION OF QUANTITY DOBLEARS CTS FOR INCHAINED AND DELIVERING VARIOUS CASTINGS 5.00 EACH WITHDRAWING AND REPLACING HOUSE SERVICES USING 1-1/2- INCH OR LARGER SCREW TAPS 64.12COEG L.F.</td><td>63.11VC TONS TONS CASTINGS CAS</td><td>63.11VC TONS TONS TONS FUNIT TONS TONS FUNIT TONS TONS TO TONS TONS TO TO</td><td>63.11VC FURNISHING AND DELIVERING VARIOUS CASTINGS FURNISHING AND REPLACING HOUSE SERVICES USING 1-1/2- INCH OR LARGER SCREW TAPS  CENTRAL  OF QUANTIFIC  15.00 TONS TONS TONS  CENTRE  5.00 EACH  INCH OR LARGER SCREW TAPS</td><td></td><td></td><td></td></td> | CALLING AND DELIVERING VARIOUSE SERVICES USING 1-1/2-  MITTHER WITHORAWING AND DELIVERING HOUSE SERVICES USING 1-1/2-  INCH OR LARGER SCREW TAPS  GAL12COEG  CUTTING AND OFFSETTING HOUSE SERVICE WATER CONNECTIONS  (EQUAL TO OR GREATER THAN 3-INCH DIAMETER)  15.00  16.0 | 63.11VC FUNITY F | 63.11VC FURNISHING AND DELIVERING VARIOUS CASTINGS  64.11EL WITHDRAWING AND REPLACING HOUSE SERVICES USING 1-1/2- INCH OR LARGER SCREW TAPS  64.12COEG CUTTING AND OFFSETTING HOUSE SERVICE WATER CONNECTIONS (EQUAL TO OR GREATER THAN 3-INCH DIAMETER))  | CESTING AND DELIVERING HOUSE SERVICE SUSING 1-12.  TEAM NUMBER ON DELIVERING VARIOUS CASTINGS  CHARLE  TONS  CACH  WITHDRAWING AND DELIVERING VARIOUS CASTINGS  CHARLE  WITHDRAWING AND DELIVERING HOUSE SERVICES USING 1-1/2- INCH OR LARGER SCREW TAPS  CUTTING AND OFFSETTING HOUSE SERVICE WATER CONNECTIONS  (EQUAL TO OR GREATER THAN 3-INCH DIAMETER)  
   | GAGUANTITY         CHANTITY         CUNITY         COLEANS         CEST         CEST </td <td>63.11VC TONS TONS TONS TONS TONS TONS TONS TONS</td> <td>63.11VC FURNISHING AND DELIVERING HOUSE SERVICES USING 1-1/2-  64.12COEG CUTTING AND OFFSETTING HOUSE SERVICE WATER CONNECTIONS  COUTING AND O</td> <td>63.11VC FURNISHING AND DELIVERING HOUSE SERVICE USING 1-1/2- INCH OR LARGER SCREWATER CONNECTIONS  64.12COEG  CUTTING AND OFFSETTING HOUSE SERVICE WATER CONNECTIONS  COUTTING AND OFFSETTING HOUSE SERVICE WATER CONNECTIONS</td> <td>63.11VC TONS TONS TONS TONS TONS TONS TO TO</td> <td>63.11VC FURBINISHING AND DELIVERING VARIOUS CASTINGS FURBINISHING AND DELIVERING HOUSE SERVICES USING 1-1/2- INCH OR LARGER SCREW TAPS 64.12COEG 64.12COEG 64.12COEG CUTTING AND OFFSETTING HOUSE SERVICE WATER CONNECTIONS 65.00 CUTTING AND OFFSETTING HOUSE SERVICE WATER CONNECTIONS</td> <td>63.11VC TONS TONS TONS TONS TONS TONS TO TO TONS TO TO</td> <td>CALLEL MINIMBER GRIG DESCRIPTION OF QUANTITY OF QUANTITY EDGLEARS CTS TO TONS FUND DELIVERING VARIOUS CASTINGS  64.11EL</td> <td>63.11VC TIEM NUMBER 6rid DESCRIPTION OF QUANTITY DOBLEARS CTS FOR INCHAINED AND DELIVERING VARIOUS CASTINGS 5.00 EACH WITHDRAWING AND REPLACING HOUSE SERVICES USING 1-1/2- INCH OR LARGER SCREW TAPS 64.12COEG L.F.</td> <td>63.11VC TONS TONS CASTINGS CAS</td> <td>63.11VC TONS TONS TONS FUNIT TONS TONS FUNIT TONS TONS TO TONS TONS TO TO</td> <td>63.11VC FURNISHING AND DELIVERING VARIOUS CASTINGS FURNISHING AND REPLACING HOUSE SERVICES USING 1-1/2- INCH OR LARGER SCREW TAPS  CENTRAL  OF QUANTIFIC  15.00 TONS TONS TONS  CENTRE  5.00 EACH  INCH OR LARGER SCREW TAPS</td> <td></td> <td></td> <td></td> | 63.11VC TONS TONS TONS TONS TONS TONS TONS TONS  | 63.11VC FURNISHING AND DELIVERING HOUSE SERVICES USING 1-1/2-  64.12COEG CUTTING AND OFFSETTING HOUSE SERVICE WATER CONNECTIONS  COUTING AND O | 63.11VC FURNISHING AND DELIVERING HOUSE SERVICE USING 1-1/2- INCH OR LARGER SCREWATER CONNECTIONS  64.12COEG  CUTTING AND OFFSETTING HOUSE SERVICE WATER CONNECTIONS  COUTTING AND OFFSETTING HOUSE SERVICE WATER CONNECTIONS  
  | 63.11VC TONS TONS TONS TONS TONS TONS TO   | 63.11VC FURBINISHING AND DELIVERING VARIOUS CASTINGS FURBINISHING AND DELIVERING HOUSE SERVICES USING 1-1/2- INCH OR LARGER SCREW TAPS 64.12COEG 64.12COEG 64.12COEG CUTTING AND OFFSETTING HOUSE SERVICE WATER CONNECTIONS 65.00 CUTTING AND OFFSETTING HOUSE SERVICE WATER CONNECTIONS   | 63.11VC TONS TONS TONS TONS TONS TONS TO TO TONS TO  | CALLEL MINIMBER GRIG DESCRIPTION OF QUANTITY OF QUANTITY EDGLEARS CTS TO TONS FUND DELIVERING VARIOUS CASTINGS  64.11EL  | 63.11VC TIEM NUMBER 6rid DESCRIPTION OF QUANTITY DOBLEARS CTS FOR INCHAINED AND DELIVERING VARIOUS CASTINGS 5.00 EACH WITHDRAWING AND REPLACING HOUSE SERVICES USING 1-1/2- INCH OR LARGER SCREW TAPS 64.12COEG L.F.   
   | 63.11VC TONS TONS CASTINGS CAS | 63.11VC TONS TONS TONS FUNIT TONS TONS FUNIT TONS TONS TO TONS TONS TO   | 63.11VC FURNISHING AND DELIVERING VARIOUS CASTINGS FURNISHING AND REPLACING HOUSE SERVICES USING 1-1/2- INCH OR LARGER SCREW TAPS  CENTRAL  OF QUANTIFIC  15.00 TONS TONS TONS  CENTRE  5.00 EACH  INCH OR LARGER SCREW TAPS   |  |  |  |
| ### CONTRING AND DELIVERING AND DELIVERING HOUSE SERVICES USING 1-12.  ### CALITIES  # | 64.12ESEG CUTING AND DELIVERING HOUSE SERVICE WATER CONNECTIONS  64.12ESEG CUTING AND DEPARED HAN 3-INCH DIAMETER)  64.13WC12  FACH FURNISHING, DELIVERING AND INSTALLING WET CONNECTION  SLEVE ON 12-INCH WATER MAIN PIPE WITH VARIOUS OUTLETS  SLEVE ON 12-INCH WATER MAIN PIPE WITH VARIOUS OUTLETS   | 64.11EL<br>WITHDRAWING AND DELIVERING VARIOUS CASTINGS         5.00         EACH<br>EACH<br>EQUAL TO OR GREATER THAN 3-INCH DIAMETER)         15.00         L.F.         CINIT         CINITAL SECONNECTIONS (EQUAL TO OR GREATER THAN 3-INCH DIAMETER)         25.00         L.F.         CACH   | 64.1EL WITH AND SERVICE WATER CONNECTIONS (EQUAL TO OR GREATER THAN 3-INCH DIAMETER)  64.12ESEG  EXAMPLES  64.12ESEG  EXAMPLES  64.12ESEG  EXAMPLES  64.12ESEG  EXAMPLES  EXAMPL | 63.11VC FURNISHING AND DELIVERING VARIOUS CASTINGS FURNISHING AND DELIVERING VARIOUS SERVICES USING 1-1/2- INCH OR LARGER SCREW TAPS INCH OR LARGER SCREW TAPS CUTTING AND OFFSETTING HOUSE SERVICE WATER CONNECTIONS FEQUAL TO OR GREATER THAN 3-INCH DIAMETER) GAY 12ESEG EXTENDING HOUSE SERVICE WATER CONNECTIONS (EQUAL TO OR GREATER THAN 3-INCH DIAMETER) GREATER THAN 3-INCH DIAMETER) GREATER THAN 3-INCH DIAMETER)  | 63.11VC FURNISHING AND DELIVERING VARIOUS CASTINGS  64.11EL WITH DRAWING AND REPLACING HOUSE SERVICES USING 1-1/2- INCH OR LARGER SCREW TAPS  64.12E.COEG CUTTING AND OFFSETTING HOUSE SERVICE WATER CONNECTIONS  (EQUAL TO OR GREATER THAN 3-INCH DIAMETER)  64.12E.SEG  EXTENDING HOUSE SERVICE WATER CONNECTIONS  (EQUAL TO OR GREATER THAN 3-INCH DIAMETER)  64.12E.SEG  EXTENDING HOUSE SERVICE WATER CONNECTIONS  (EQUAL TO OR GREATER THAN 3-INCH DIAMETER)  EXTENDING HOUSE SERVICE WATER CONNECTIONS  (EQUAL TO OR GREATER THAN 3-INCH DIAMETER)  EXTENDING HOUSE SERVICE WATER CONNECTIONS  (EQUAL TO OR GREATER THAN 3-INCH DIAMETER)  EXTENDING HOUSE SERVICE WATER CONNECTIONS  (EQUAL TO OR GREATER THAN 3-INCH DIAMETER)  | 63.11VC FURNISHING AND DELIVERING VARIOUS CASTINGS  64.11EL WITHDRAWING AND DELIVERING VARIOUS SERVICES USING 1-1/2- INCH OR LARGER SCREW TAPS  64.12COEG CUTTING AND OFFSETTING HOUSE SERVICE WATER CONNECTIONS (EQUAL TO OR GREATER THAN 3-INCH DIAMETER))  64.12ESEG  EXTENDING HOUSE SERVICE WATER CONNECTIONS (EQUAL TO OR GREATER THAN 3-INCH DIAMETER))  64.12ESEG  EXTENDING HOUSE SERVICE WATER CONNECTIONS (EQUAL TO OR GREATER THAN 3-INCH DIAMETER))  EXTENDING HOUSE SERVICE WATER CONNECTIONS (EQUAL TO OR GREATER THAN 3-INCH DIAMETER))  | 63.11VC FURNISHING AND DELIVERING VARIOUS CASTINGS FURNISHING AND DELIVERING HOUSE SERVICES USING 1-1/2- INCH OR LARGER SCREW TAPS GA.12COPEG CUTTING AND OFFSETTING HOUSE SERVICE WATER CONNECTIONS (EQUAL TO OR GREATER THAN 3-INCH DIAMETER)  64.12ESEG  EXTENDING HOUSE SERVICE WATER CONNECTIONS (EQUAL TO OR GREATER THAN 3-INCH DIAMETER)  64.12ESEG  EXTENDING HOUSE SERVICE WATER CONNECTIONS (EQUAL TO OR GREATER THAN 3-INCH DIAMETER)   
  | CUTTING AND OF SETVICE WATER CONNECTIONS (EQUAL TO OR GREATER THAN 3-INCH DIAMETER)  63.11VC FURNISHING AND DELIVERING VARIOUS CASTINGS FURNISHING AND OFFSETTING HOUSE SERVICE WATER CONNECTIONS FEATURE AND OFFSETTING HOUSE SERVICE WATER CONNECTIONS FEATURE THAN 3-INCH DIAMETER)  64.12ESEG  EXTENDING HOUSE SERVICE WATER CONNECTIONS (EQUAL TO OR EXTENDING HOUSE SERVICE WATER CONNECTIONS (EQUAL TO OR GREATER THAN 3-INCH DIAMETER)  | ### CALTICOPE CUTTING HOUSE SERVICE WATER CONNECTIONS (EQUAL TO OR GREATER THAN 3-INCH DIAMETER)  ### CALTICOPE CUTTING HOUSE SERVICE WATER CONNECTIONS (EQUAL TO OR GREATER THAN 3-INCH DIAMETER)  ### CALTICOPE CUTTING HOUSE SERVICE WATER CONNECTIONS (EQUAL TO OR GREATER THAN 3-INCH DIAMETER)  ### CALTICOPE CUTTING HOUSE SERVICE WATER CONNECTIONS (EQUAL TO OR GREATER THAN 3-INCH DIAMETER)  ### CALTICOPE CUTTING HOUSE SERVICE WATER CONNECTIONS (EQUAL TO OR GREATER THAN 3-INCH DIAMETER)  ### CALTICOPE CUTTING HOUSE SERVICE WATER CONNECTIONS (EQUAL TO OR GREATER THAN 3-INCH DIAMETER)  ### CALTICOPE CUTTING HOUSE SERVICE WATER CONNECTIONS (EQUAL TO OR GREATER THAN 3-INCH DIAMETER)  ### CALTICOPE CALTIC | CESTINATE INTERNINUIMBER and DESCRIPTION OF QUANTITITY  FURNISHING AND DELIVERING VARIOUS CASTINGS  CATTLE  WITHDRAWING AND DELIVERING HOUSE SERVICES USING 1-1/2- INCH OR LARGER SCREW TAPS  CUTTING AND OFFSETTING HOUSE SERVICE WATER CONNECTIONS  CUTTING AND OFFSETTING HOUSE SERVICE WATER CONNECTIONS  CUTTING AND OFFSETTING HOUSE SERVICE WATER CONNECTIONS (EQUAL TO OR GREATER THAN 3-INCH DIAMETER)  CUTTING AND OFFSETTING HOUSE SERVICE WATER CONNECTIONS (EQUAL TO OR GREATER THAN 3-INCH DIAMETER)  CUTTING AND OFFSETTING HOUSE SERVICE WATER CONNECTIONS (EQUAL TO OR GREATER THAN 3-INCH DIAMETER)  CUTTING AND OFFSETTING HOUSE SERVICE WATER CONNECTIONS (EQUAL TO OR GREATER THAN 3-INCH DIAMETER)  CUTTING AND OFFSETTING HOUSE SERVICE WATER CONNECTIONS (EQUAL TO OR GREATER THAN 3-INCH DIAMETER)  CUTTING AND OFFSETTING HOUSE SERVICE WATER CONNECTIONS (EQUAL TO OR GREATER THAN 3-INCH DIAMETER)   | 63.11VC FURNISHING AND DELIVERING VARIOUS CASTINGS  64.11EL WITHDRAWING AND REPLACING HOUSE SERVICES USING 1-1/2- INCH OR LARGER SCREW TAPS  64.12COEG CULTING AND OFFSETTING HOUSE SERVICE WATER CONNECTIONS (EQUAL TO OR GREATER THAN 3-INCH DIAMETER)  64.12ESEG  64.12ESEG  CULTING AND OFFSETTING HOUSE SERVICE WATER CONNECTIONS (EQUAL TO OR GREATER THAN 3-INCH DIAMETER)  64.12ESEG  CLITICAL TO OR GREATER THAN 3-INCH DIAMETER)   | 63.11VC         TEMINUMBER and DESCRIPTION         OF QUANTITY         OUNT         EDGLEARS         CTS         F           63.11VC         FURNISHING AND DELIVERING VARIOUS CASTINGS         15.00         TONS         CTS         F           64.11EL         5.00         EACH         EACH         CACH         CACH         CACH           WITHDRAWING AND REPLACING HOUSE SERVICES USING 1-1/2-INCH OR LARGER SCREW TAPS         64.12COEG         L.F.         CUTFING AND OFFSETTING HOUSE SERVICE WATER CONNECTIONS         CTF.         CTF. </td <td>CALLING AND DELIVERING VARIOUSE SERVICES USING 1-1/2-  MITTHER WITHORAWING AND DELIVERING HOUSE SERVICES USING 1-1/2-  INCH OR LARGER SCREW TAPS  GAL12COEG  CUTTING AND OFFSETTING HOUSE SERVICE WATER CONNECTIONS  (EQUAL TO OR GREATER THAN 3-INCH DIAMETER)  15.00  16.00
 16.00  16.0</td> <td>63.11VC FUNITY F</td> <td>63.11VC FURNISHING AND DELIVERING VARIOUS CASTINGS  64.11EL WITHDRAWING AND REPLACING HOUSE SERVICES USING 1-1/2- INCH OR LARGER SCREW TAPS  64.12COEG CUTTING AND OFFSETTING HOUSE SERVICE WATER CONNECTIONS (EQUAL TO OR GREATER THAN 3-INCH DIAMETER))</td> <td>CESTING AND DELIVERING HOUSE SERVICE SUSING 1-12.  TEAM NUMBER ON DELIVERING VARIOUS CASTINGS  CHARLE  TONS  CACH  WITHDRAWING AND DELIVERING VARIOUS CASTINGS  CHARLE  WITHDRAWING AND DELIVERING HOUSE SERVICES USING 1-1/2- INCH OR LARGER SCREW TAPS  CUTTING AND OFFSETTING HOUSE SERVICE WATER CONNECTIONS  (EQUAL TO OR GREATER THAN 3-INCH DIAMETER)</td> <td>GAGUANTITY         CHANTITY         CUNITY         COLEANS         CEST         CEST<!--</td--><td>63.11VC TONS TONS TONS TONS TONS TONS TONS TONS</td><td>63.11VC FURNISHING AND DELIVERING HOUSE SERVICES USING 1-1/2-  64.12COEG CUTTING AND OFFSETTING HOUSE SERVICE WATER CONNECTIONS  COUTING AND O</td><td>63.11VC FURNISHING AND DELIVERING HOUSE SERVICE USING 1-1/2- INCH OR LARGER SCREWATER CONNECTIONS  64.12COEG  CUTTING AND OFFSETTING HOUSE SERVICE WATER CONNECTIONS  COUTTING AND OFFSETTING HOUSE SERVICE WATER CONNECTIONS</td><td>63.11VC TONS TONS TONS TONS TONS TONS TO TO</td><td>63.11VC FURBINISHING AND DELIVERING VARIOUS CASTINGS FURBINISHING AND DELIVERING HOUSE SERVICES USING 1-1/2- INCH OR LARGER SCREW TAPS 64.12COEG 64.12COEG 64.12COEG CUTTING AND OFFSETTING HOUSE SERVICE WATER CONNECTIONS 65.00 CUTTING AND OFFSETTING HOUSE SERVICE WATER CONNECTIONS</td><td>63.11VC TONS TONS TONS TONS TONS TONS TO TO TONS TO TO</td><td>CALLEL MINIMBER GRIG DESCRIPTION OF QUANTITY OF QUANTITY EDGLEARS CTS TO TONS FUND DELIVERING VARIOUS CASTINGS  64.11EL</td><td>63.11VC TIEM NUMBER 6rid DESCRIPTION OF QUANTITY DOBLEARS CTS FOR INCHAINED AND DELIVERING VARIOUS CASTINGS 5.00 EACH WITHDRAWING AND REPLACING HOUSE SERVICES USING 1-1/2- INCH OR LARGER SCREW TAPS 64.12COEG L.F.</td><td>63.11VC TONS TONS CASTINGS CAS</td><td>63.11VC TONS TONS TONS FUNIT TONS TONS FUNIT TONS TONS TO TONS TONS TO TO</td><td>63.11VC FURNISHING AND DELIVERING VARIOUS CASTINGS FURNISHING AND REPLACING HOUSE SERVICES USING 1-1/2- INCH OR LARGER SCREW TAPS  CENTRAL  OF QUANTIFIC  15.00 TONS TONS TONS  CENTRE  5.00 EACH  INCH OR LARGER SCREW TAPS</td><td></td><td></td><td></td></td> | CALLING AND DELIVERING VARIOUSE SERVICES USING 1-1/2-  MITTHER WITHORAWING AND DELIVERING HOUSE SERVICES USING 1-1/2-  INCH OR LARGER SCREW TAPS  GAL12COEG  CUTTING AND OFFSETTING HOUSE SERVICE WATER CONNECTIONS  (EQUAL TO OR GREATER THAN 3-INCH DIAMETER)  15.00  16.0 | 63.11VC FUNITY F | 63.11VC FURNISHING AND DELIVERING VARIOUS CASTINGS  64.11EL WITHDRAWING AND REPLACING HOUSE SERVICES USING 1-1/2- INCH OR LARGER SCREW TAPS  64.12COEG CUTTING AND OFFSETTING HOUSE SERVICE WATER CONNECTIONS (EQUAL TO OR GREATER THAN 3-INCH DIAMETER))  | CESTING AND DELIVERING HOUSE SERVICE SUSING 1-12.  TEAM NUMBER ON DELIVERING VARIOUS CASTINGS  CHARLE  TONS  CACH  WITHDRAWING AND DELIVERING VARIOUS CASTINGS  CHARLE  WITHDRAWING AND DELIVERING HOUSE SERVICES USING 1-1/2- INCH OR LARGER SCREW TAPS  CUTTING AND OFFSETTING HOUSE SERVICE WATER CONNECTIONS  (EQUAL TO OR GREATER THAN 3-INCH DIAMETER)   
  | GAGUANTITY         CHANTITY         CUNITY         COLEANS         CEST         CEST </td <td>63.11VC TONS TONS TONS TONS TONS TONS TONS TONS</td> <td>63.11VC FURNISHING AND DELIVERING HOUSE SERVICES USING 1-1/2-  64.12COEG CUTTING AND OFFSETTING HOUSE SERVICE WATER CONNECTIONS  COUTING AND O</td> <td>63.11VC FURNISHING AND DELIVERING HOUSE SERVICE USING 1-1/2- INCH OR LARGER SCREWATER CONNECTIONS  64.12COEG  CUTTING AND OFFSETTING HOUSE SERVICE WATER CONNECTIONS  COUTTING AND OFFSETTING HOUSE SERVICE WATER CONNECTIONS</td> <td>63.11VC TONS TONS TONS TONS TONS TONS TO TO</td> <td>63.11VC FURBINISHING AND DELIVERING VARIOUS CASTINGS FURBINISHING AND DELIVERING HOUSE SERVICES USING 1-1/2- INCH OR LARGER SCREW TAPS 64.12COEG 64.12COEG 64.12COEG CUTTING AND OFFSETTING HOUSE SERVICE WATER CONNECTIONS 65.00 CUTTING AND OFFSETTING HOUSE SERVICE WATER CONNECTIONS</td> <td>63.11VC TONS TONS TONS TONS TONS TONS TO TO TONS TO TO</td> <td>CALLEL MINIMBER GRIG DESCRIPTION OF QUANTITY OF QUANTITY EDGLEARS CTS TO TONS FUND DELIVERING VARIOUS CASTINGS  64.11EL</td> <td>63.11VC TIEM NUMBER 6rid DESCRIPTION OF QUANTITY DOBLEARS CTS FOR INCHAINED AND DELIVERING VARIOUS CASTINGS 5.00 EACH WITHDRAWING AND REPLACING HOUSE SERVICES USING 1-1/2- INCH OR LARGER SCREW TAPS 64.12COEG L.F.</td> <td>63.11VC TONS TONS CASTINGS CAS</td> <td>63.11VC TONS TONS TONS FUNIT TONS TONS FUNIT TONS TONS TO TONS TONS TO TO</td> <td>63.11VC FURNISHING AND DELIVERING VARIOUS CASTINGS FURNISHING AND REPLACING HOUSE SERVICES USING 1-1/2- INCH OR LARGER SCREW TAPS  CENTRAL  OF QUANTIFIC  15.00 TONS TONS TONS  CENTRE  5.00 EACH  INCH OR LARGER SCREW TAPS</td> <td></td> <td></td> <td></td> | 63.11VC TONS TONS TONS TONS TONS TONS TONS TONS  | 63.11VC FURNISHING AND DELIVERING HOUSE SERVICES USING 1-1/2-  64.12COEG CUTTING AND OFFSETTING HOUSE SERVICE WATER CONNECTIONS  COUTING AND O | 63.11VC FURNISHING AND DELIVERING HOUSE SERVICE USING 1-1/2- INCH OR LARGER SCREWATER CONNECTIONS  64.12COEG  CUTTING AND OFFSETTING HOUSE SERVICE WATER CONNECTIONS  COUTTING AND OFFSETTING HOUSE SERVICE WATER CONNECTIONS   
   | 63.11VC TONS TONS TONS TONS TONS TONS TO   | 63.11VC FURBINISHING AND DELIVERING VARIOUS CASTINGS FURBINISHING AND DELIVERING HOUSE SERVICES USING 1-1/2- INCH OR LARGER SCREW TAPS 64.12COEG 64.12COEG 64.12COEG CUTTING AND OFFSETTING HOUSE SERVICE WATER CONNECTIONS 65.00 CUTTING AND OFFSETTING HOUSE SERVICE WATER CONNECTIONS   | 63.11VC TONS TONS TONS TONS TONS TONS TO TO TONS TO  | CALLEL MINIMBER GRIG DESCRIPTION OF QUANTITY OF QUANTITY EDGLEARS CTS TO TONS FUND DELIVERING VARIOUS CASTINGS  64.11EL  | 63.11VC TIEM NUMBER 6rid DESCRIPTION OF QUANTITY DOBLEARS CTS FOR INCHAINED AND DELIVERING VARIOUS CASTINGS 5.00 EACH WITHDRAWING AND REPLACING HOUSE SERVICES USING 1-1/2- INCH OR LARGER SCREW TAPS 64.12COEG L.F.  
  | 63.11VC TONS TONS CASTINGS CAS | 63.11VC TONS TONS TONS FUNIT TONS TONS FUNIT TONS TONS TO TONS TONS TO   | 63.11VC FURNISHING AND DELIVERING VARIOUS CASTINGS FURNISHING AND REPLACING HOUSE SERVICES USING 1-1/2- INCH OR LARGER SCREW TAPS  CENTRAL  OF QUANTIFIC  15.00 TONS TONS TONS  CENTRE  5.00 EACH  INCH OR LARGER SCREW TAPS   |  |  |  |
| ### CONTRING AND DELIVERING AND REPLACING HOUSE SERVICES USING 1-12.  #### CONTRING AND REPLACING HOUSE SERVICE WATER CONNECTIONS  ### CONTRING AND DELIVERING HOUSE SERVICE WATER CONNECTIONS  ### CONTRING AND DELIVERING AND INSTALLING WET CONNECTIONS  ### CONTRING AND DELIVERING AND INSTALLING WATER MAIN PIPE WITH VARIOUS OUTLETS  ### CONTRING AND DELIVERING AND INSTALLING BANDS RODS  ### AND THE CONTRIBUTION AND INSTALLING BANDS RODS  ### AND | 64.11EL<br>WITHDRAWING AND DELIVERING HOUSE SERVICES USING 1-1/2-SEQUAL TO OR GREATER THAN 3-INCH DIAMETER)         5.00         EACH         CACH   | 64.11EL<br>WITHDRAWING AND DELIVERING VARIOUS CASTINGS         5.00         EACH<br>EACH<br>EQUAL TO OR GREATER THAN 3-INCH DIAMETER)         15.00         L.F.         CINIT         CORDINATE         CINIT         <   | ### CALLANTING AND DELIVERING HOUSE SERVICE WATER CONNECTIONS  ### CALLACOPEG  CULTING AND OFFSETTING HOUSE SERVICE WATER CONNECTIONS  ### CALLACOPEG  CULTING AND OFFSETTING HOUSE SERVICE WATER CONNECTIONS  ### CALLACOPEG  CULTING AND OFFSETTING HOUSE SERVICE WATER CONNECTIONS  ### CALLACOPEG  CULTING AND OFFSETTING HOUSE SERVICE WATER CONNECTIONS  ### CALLACOPEG  CULTING AND OFFSETTING HOUSE SERVICE WATER CONNECTIONS  ### CALLACOPEG  CULTING AND OFFSETTING HOUSE SERVICE WATER CONNECTIONS  ### CALLACOPEG  ### CALLACOPEG  ### CALLACOPEG  CALLACOPEG  ### | 63.11VC FURNISHING AND DELIVERING VARIOUS CASTINGS FURNISHING AND DELIVERING VARIOUS SERVICES USING 1-1/2- INCH OR LARGER SCREW TAPS FOUTTING AND OFFSETTING HOUSE SERVICE WATER CONNECTIONS FOUTTING  | 63.11VC FURNISHING AND DELIVERING VARIOUS CASTINGS  64.11EL WITH DRAWING AND REPLACING HOUSE SERVICES USING 1-1/2- INCH OR LARGER SCREW TAPS  64.12E.COEG CUTTING AND OFFSETTING HOUSE SERVICE WATER CONNECTIONS  (EQUAL TO OR GREATER THAN 3-INCH DIAMETER)  64.12E.SEG  EXTENDING HOUSE SERVICE WATER CONNECTIONS  (EQUAL TO OR GREATER THAN 3-INCH DIAMETER)  64.12E.SEG  EXTENDING HOUSE SERVICE WATER CONNECTIONS  (EQUAL TO OR GREATER THAN 3-INCH DIAMETER)  EXTENDING HOUSE SERVICE WATER CONNECTIONS  (EQUAL TO OR GREATER THAN 3-INCH DIAMETER)  EXTENDING HOUSE SERVICE WATER CONNECTIONS  (EQUAL TO OR GREATER THAN 3-INCH DIAMETER)  EXTENDING HOUSE SERVICE WATER CONNECTIONS  (EQUAL TO OR GREATER THAN 3-INCH DIAMETER)  | ## CONTING AND OFFSETTING HOUSE SERVICE WATER CONNECTIONS  ## CONTING AND OFFSETTING HOUSE SERVICE WATER CONNECTIONS  ### CONTING HOUSE SERVI | ### CONTINUE AND DELIVERING HOUSE SERVICES USING 1-1/2- INCH OR LARGER SCREW TAPS  64.12COPEG  CUTTING AND OFFSETTING HOUSE SERVICE WATER CONNECTIONS  (EQUAL TO OR GREATER THAN 3-INCH DIAMETER)  EXTENDING HOUSE SERVICE WATER CONNECTIONS (EQUAL TO OR GREATER THAN 3-INCH DIAMETER)  EXTENDING HOUSE SERVICE WATER CONNECTIONS (EQUAL TO OR GREATER THAN 3-INCH DIAMETER)  EXTENDING HOUSE SERVICE WATER CONNECTIONS (EQUAL TO OR GREATER THAN 3-INCH DIAMETER)  EXTENDING HOUSE SERVICE WATER CONNECTIONS (EQUAL TO OR GREATER THAN 3-INCH DIAMETER)  | CUTTING AND OFFSETTING HOUSE SERVICE WATER CONNECTIONS (FQUAL TO OR GREATER THAN 3-INCH DIAMETER)  64.12ESEG  EXTENDING HOUSE SERVICE WATER CONNECTIONS (EQUAL TO OR GREATER THAN 3-INCH DIAMETER)  EASILIMATE  FURNISHING AND DELIVERING VARIOUS CASTINGS  FURNISHING AND DELIVERING VARIOUS CASTINGS  FURNISHING AND DELIVERING VARIOUS CASTINGS  FURNISHING AND OFFSETTING HOUSE SERVICE WATER CONNECTIONS  FOR ALL SECTION OFFSETTING HOUSE SERVICE WATER CONNECTIONS (EQUAL TO OR GREATER THAN 3-INCH DIAMETER)  GAL12ESEG  EXTENDING HOUSE SERVICE WATER CONNECTIONS (EQUAL TO OR GREATER THAN 3-INCH DIAMETER)  | CALTIEL  WITH DELIVERING VARIOUS CASTINGS  EACH  WITH DEAWING AND DEFERTING HOUSE SERVICES USING 1-1/2- INCH OR LARGER SCREW TAPS  EACH  WITH DEAWING AND OFFSETTING HOUSE SERVICE WATER CONNECTIONS  EQUAL TO OR GREATER THAN 3-INCH DIAMETER)  EACH  WITH DEAMING AND OFFSETTING HOUSE SERVICE WATER CONNECTIONS  EQUAL TO OR GREATER THAN 3-INCH DIAMETER)  EACH  EXTREME THAN 3-INCH DIAMETER)  EACH  CUTTING AND OFFSETTING HOUSE SERVICE WATER CONNECTIONS (EQUAL TO OR GREATER THAN 3-INCH DIAMETER)  EXCHANGING HOUSE SERVICE WATER CONNECTIONS (EQUAL TO OR
GREATER THAN 3-INCH DIAMETER)  EXTREME THAN 3-INCH DIAMETER)  | CESTINATE TITEM NUMBER ON DELIVERING VARIOUS CASTINGS  FURNISHING AND DELIVERING VARIOUS CASTINGS  CATTILL  WITHDRAWING AND DELIVERING HOUSE SERVICES USING 1-1/2- INCH OR LARGER SCREW TAPS  CUTTING AND OFFSETTING HOUSE SERVICE WATER CONNECTIONS  COUNTING HOUSE SERVICE WATER CONNECTIONS  CALLED HOUSE S | CESTING AND DELIVERING HOUSE SERVICES USING 1-1/2- INCH OR LESEG  CHANTITIV  FUNIT  CESTING  15.00  15.00  FACH  TONS  FACH  TONS  FOR CLUMIT  F | GA.11EL         TEMINIOR BER CARRETOR         CONTING         TONS         CIRCLE         CIRCLE         CONTING   
   | CALLINITY CHREEK AND DESCRIPTION CASTINGS  EVALUATION CHRISTING HOUSE SERVICES USING 1-1/2- INCH OR LARGER SCREW TAPS  CUTTING AND OFFSETTING HOUSE SERVICE WATER CONNECTIONS  (EQUAL TO OR GREATER THAN 3-INCH DIAMETER)  CALLIEL  SAL12EAE  CUTTING AND OFFSETTING HOUSE SERVICE WATER CONNECTIONS  (EQUAL TO OR GREATER THAN 3-INCH DIAMETER)  CALLIEL  SAL12EAE  CALLIEL  CONTING AND OFFSETTING HOUSE SERVICE WATER CONNECTIONS  (EQUAL TO OR GREATER THAN 3-INCH DIAMETER)  CALTERDAM  CONTING AND OFFSETTING HOUSE SERVICE WATER CONNECTIONS  (EQUAL TO OR GREATER THAN 3-INCH DIAMETER)  | 63.11VC FURNISHING AND DELIVERING VARIOUS CASTINGS  64.12COEG CUTTING AND OFFSETTING HOUSE SERVICE WATER CONNECTIONS  64.12COEG CUTTING AND OFFSETTING HOUSE SERVICE WATER CONNECTIONS  (EQUAL TO OR GREATER THAN 3-INCH DIAMETER)   | 63.11VC FURNISHING AND
DELIVERING VARIOUS CASTINGS  64.11EL WITHDRAWING AND REPLACING HOUSE SERVICES USING 1-1/2- INCH OR LARGER SCREW TAPS  64.12COEG CUTTING AND OFFSETTING HOUSE SERVICE WATER CONNECTIONS (EQUAL TO OR GREATER THAN 3-INCH DIAMETER))  | 63.11VC TONS TONS TONS TONS TONS TONS TO   
  | GAGUANTITY       CHAUNTITY       COLEANS       CTS       CRITING AND DELINERING VARIOUS CASTINGS       COLEANS       CTS       C   | 63.11VC EURINISHING AND DELIVERING VARIOUSE SERVICES USING 1-1/2-  WITHDRAWING AND OFFSETTING HOUSE SERVICE WATER CONNECTIONS  64.12COEG  CUTTING AND OFFSETTING HOUSE SERVICE WATER CONNECTIONS  (EQUAL TO OR GREATER THAN 3-INCH DIAMETER)  (COTTING AND OFFSETTING HOUSE SERVICE WATER CONNECTIONS  (EQUAL TO OR GREATER THAN 3-INCH DIAMETER)           
  | 63.11VC FURNISHING AND DELIVERING HOUSE SERVICES USING 1-1/2- WITHDRAWING AND OFFSETTING HOUSE SERVICE WATER CONNECTIONS  64.12COEG CUTTING AND OFFSETTING HOUSE SERVICE WATER CONNECTIONS  65.00  CUTTING AND OFFSETTING HOUSE SERVICE WATER CONNECTIONS  66.11COEG CUTTING AND OFFSETTING HOUSE SERVICE WATER CONNECTIONS  66.11COEG CUTTING AND OFFSETTING HOUSE SERVICE WATER CONNECTIONS  67.11COEG CUTTING AND OFFSETTING HOUSE SERVICE WATER CONNECTIONS  | 63.11VC FURNISHING AND DELIVERING VARIOUSE SERVICES USING 1-1/2- INCH OR LARGER SCREWATER CONNECTIONS  64.12COEG CUTTING AND OFFSETTING HOUSE SERVICE WATER CONNECTIONS  COUTTING AND OFFSETTING HOUSE SERVICE WATER CONNECTIONS  | CUTING AND OFFSETTING HOUSE SERVICE WATER CONNECTIONS  THEM NUMBER and DESCRIPTION  GEOLIARS  OF QUANTIFF  OF STANS  OF QUANTIFF  OF QUANTIFF  OF QUANTIFF  OF QUANTIFF  OF QUANTIFF  OF QUANTIFF  OF CUANTIFF  OF QUANTIFF  OF COURTIFF  OF QUANTIFF  OF COURTIFF  OF CO | G3.11VC FURRISHING AND DELIVERING VARIOUS CASTINGS  64.12COEG  CUNTING AND OFFSETTING HOUSE SERVICE VARIES CONNECTIONS  CUTTING AND OFFSETTING HOUSE SERVICE WATER CONNECTIONS   | 63.11VC TONS TONS TONS TONS TONS TONS TO TO TONS TO  | CALLEAN NUMBER AND DESCRIPTION OF QUANTITY DOLLARS CONTROL OF QUANTITY OF GRAPHES (CTS) TO TONS TO TO TONS TO  | G3.11VC FURISHING AND DELIVERING VARIOUS CASTINGS FURNISHING AND DELIVERING HOUSE SERVICES USING 1-1/2- INCH OR LARGER SCREW TAPS G4.12COEG  CEACH CHURICHICA (MINTERCAN) CF QUANTITY DOCUMENT TONS TONS TONS TONS TONS TONS TONS TONS   
   | 63.11VC TONS TONS CASTINGS FUNITH TONS TONS CASTINGS CAST | CALLING AND DELIVERING VARIOUS CASTINGS  64.11EL  WITHDRAWING AND REPLACING HOUSE SERVICES USING 1-1/2- INCH OR LARGER SCREW TAPS  64.12CACACACACACACACACACACACACACACACACACACA   | G3.11VC FURNISHING AND DELIVERING VARIOUS CASTINGS FURNISHING AND REPLACING HOUSE SERVICES USING 1-1/2- INCH OR LARGER SCREW TAPS  CF QUANTITY  DOUBLARS  (CTS)  TONS  FOR TONS  TONS  EACH  S.00  EACH  WITHDRAWING AND REPLACING HOUSE SERVICES USING 1-1/2- INCH OR LARGER SCREW TAPS   |  |  |   
  |
| ### CONTRING AND DELIVERING AND REPLACING HOUSE SERVICES USING 1-12.  #### CONTRING AND REPLACING HOUSE SERVICE WATER CONNECTIONS  ### CONTRING AND DELIVERING HOUSE SERVICE WATER CONNECTIONS  ### CONTRING AND DELIVERING AND INSTALLING WET CONNECTIONS  ### CONTRING AND DELIVERING AND INSTALLING WATER MAIN PIPE WITH VARIOUS OUTLETS  ### CONTRING AND DELIVERING AND INSTALLING BANDS RODS  ### AND THE CONTRIBUTION AND INSTALLING BANDS RODS  ### AND | 64.11EL<br>WITHDRAWING AND DELIVERING HOUSE SERVICES USING 1-1/2-SEQUAL TO OR GREATER THAN 3-INCH DIAMETER)         5.00         EACH         CACH   | 64.11EL<br>WITHDRAWING AND DELIVERING VARIOUS CASTINGS         5.00         EACH<br>EACH<br>EQUAL TO OR GREATER THAN 3-INCH DIAMETER)         15.00         L.F.         CINIT         CORDINATE         CINIT         <   | ### CALLANTING AND DELIVERING HOUSE SERVICE WATER CONNECTIONS  ### CALLACOPEG  CULTING AND OFFSETTING HOUSE SERVICE WATER CONNECTIONS  ### CALLACOPEG  CULTING AND OFFSETTING HOUSE SERVICE WATER CONNECTIONS  ### CALLACOPEG  CULTING AND OFFSETTING HOUSE SERVICE WATER CONNECTIONS  ### CALLACOPEG  CULTING AND OFFSETTING HOUSE SERVICE WATER CONNECTIONS  ### CALLACOPEG  CULTING AND OFFSETTING HOUSE SERVICE WATER CONNECTIONS  ### CALLACOPEG  CULTING AND OFFSETTING HOUSE SERVICE WATER CONNECTIONS  ### CALLACOPEG  ### CALLACOPEG  ### CALLACOPEG  CALLACOPEG  ### | 63.11VC FURNISHING AND DELIVERING VARIOUS CASTINGS FURNISHING AND DELIVERING VARIOUS SERVICES USING 1-1/2- INCH OR LARGER SCREW TAPS FOUTTING AND OFFSETTING HOUSE SERVICE WATER CONNECTIONS FOUTTING  | 63.11VC FURNISHING AND DELIVERING VARIOUS CASTINGS  64.11EL WITH DRAWING AND REPLACING HOUSE SERVICES USING 1-1/2- INCH OR LARGER SCREW TAPS  64.12E.COEG CUTTING AND OFFSETTING HOUSE SERVICE WATER CONNECTIONS  (EQUAL TO OR GREATER THAN 3-INCH DIAMETER)  64.12E.SEG  EXTENDING HOUSE SERVICE WATER CONNECTIONS  (EQUAL TO OR GREATER THAN 3-INCH DIAMETER)  64.12E.SEG  EXTENDING HOUSE SERVICE WATER CONNECTIONS  (EQUAL TO OR GREATER THAN 3-INCH DIAMETER)  EXTENDING HOUSE SERVICE WATER CONNECTIONS  (EQUAL TO OR GREATER THAN 3-INCH DIAMETER)  EXTENDING HOUSE SERVICE WATER CONNECTIONS  (EQUAL TO OR GREATER THAN 3-INCH DIAMETER)  EXTENDING HOUSE SERVICE WATER CONNECTIONS  (EQUAL TO OR GREATER THAN 3-INCH DIAMETER)  | ## CONTING AND OFFSETTING HOUSE SERVICE WATER CONNECTIONS  ## CONTING AND OFFSETTING HOUSE SERVICE WATER CONNECTIONS  ### CONTING HOUSE SERVI | ### CONTINUE AND DELIVERING HOUSE SERVICES USING 1-1/2- INCH OR LARGER SCREW TAPS  64.12COPEG  CUTTING AND OFFSETTING HOUSE SERVICE WATER CONNECTIONS  (EQUAL TO OR GREATER THAN 3-INCH DIAMETER)  EXTENDING HOUSE SERVICE WATER CONNECTIONS (EQUAL TO OR GREATER THAN 3-INCH DIAMETER)  EXTENDING HOUSE SERVICE WATER CONNECTIONS (EQUAL TO OR GREATER THAN 3-INCH DIAMETER)  EXTENDING HOUSE SERVICE WATER CONNECTIONS (EQUAL TO OR GREATER THAN 3-INCH DIAMETER)  EXTENDING HOUSE SERVICE WATER CONNECTIONS (EQUAL TO OR GREATER THAN 3-INCH DIAMETER)  | CUTTING AND OFFSETTING HOUSE SERVICE WATER CONNECTIONS (FQUAL TO OR GREATER THAN 3-INCH DIAMETER)  64.12ESEG  EXTENDING HOUSE SERVICE WATER CONNECTIONS (EQUAL TO OR GREATER THAN 3-INCH DIAMETER)  EASILIMATE  FURNISHING AND DELIVERING VARIOUS CASTINGS  FURNISHING AND DELIVERING VARIOUS CASTINGS  FURNISHING AND DELIVERING VARIOUS CASTINGS  FURNISHING AND OFFSETTING HOUSE SERVICE WATER CONNECTIONS  FOR ALL SECTION OFFSETTING HOUSE SERVICE WATER CONNECTIONS (EQUAL TO OR GREATER THAN 3-INCH DIAMETER)  GAL12ESEG  EXTENDING HOUSE SERVICE WATER CONNECTIONS (EQUAL TO OR GREATER THAN 3-INCH DIAMETER)  | CALTIEL  WITH DELIVERING VARIOUS CASTINGS  EACH  WITH DEAWING AND DEFERTING HOUSE SERVICES USING 1-1/2- INCH OR LARGER SCREW TAPS  EACH  WITH DEAWING AND OFFSETTING HOUSE SERVICE WATER CONNECTIONS  EQUAL TO OR GREATER THAN 3-INCH DIAMETER)  EACH  WITH DEAMING AND OFFSETTING HOUSE SERVICE WATER CONNECTIONS  EQUAL TO OR GREATER THAN 3-INCH DIAMETER)  EACH  EXTREME THAN 3-INCH DIAMETER)  EACH  CUTTING AND OFFSETTING HOUSE SERVICE WATER CONNECTIONS (EQUAL TO OR GREATER THAN 3-INCH DIAMETER)  EXCHANGING HOUSE SERVICE WATER CONNECTIONS (EQUAL TO OR
GREATER THAN 3-INCH DIAMETER)  EXTREME THAN 3-INCH DIAMETER)  | CESTINATE TITEM NUMBER ON DELIVERING VARIOUS CASTINGS  FURNISHING AND DELIVERING VARIOUS CASTINGS  CATTILL  WITHDRAWING AND DELIVERING HOUSE SERVICES USING 1-1/2- INCH OR LARGER SCREW TAPS  CUTTING AND OFFSETTING HOUSE SERVICE WATER CONNECTIONS  COUNTING HOUSE SERVICE WATER CONNECTIONS  CALLED HOUSE S | CESTING AND DELIVERING HOUSE SERVICES USING 1-1/2- INCH OR LESEG  CHANTITIV  FUNIT  CESTING  15.00  15.00  FACH  TONS  FACH  TONS  FOR CLUMIT  F | GA.11EL         TEMINIOR BER CARRETOR         CONTING         TONS         CIRCLE         CIRCLE         CONTING   
   | CALLINITY CHREEK AND DESCRIPTION CASTINGS  EVALUATION CHRISTING HOUSE SERVICES USING 1-1/2- INCH OR LARGER SCREW TAPS  CUTTING AND OFFSETTING HOUSE SERVICE WATER CONNECTIONS  (EQUAL TO OR GREATER THAN 3-INCH DIAMETER)  CALLIEL  SAL12EAE  CUTTING AND OFFSETTING HOUSE SERVICE WATER CONNECTIONS  (EQUAL TO OR GREATER THAN 3-INCH DIAMETER)  CALLIEL  SAL12EAE  CALLIEL  CONTING AND OFFSETTING HOUSE SERVICE WATER CONNECTIONS  (EQUAL TO OR GREATER THAN 3-INCH DIAMETER)  CALTERDAM  CONTING AND OFFSETTING HOUSE SERVICE WATER CONNECTIONS  (EQUAL TO OR GREATER THAN 3-INCH DIAMETER)  | 63.11VC FURNISHING AND DELIVERING VARIOUS CASTINGS  64.12COEG CUTTING AND OFFSETTING HOUSE SERVICE WATER CONNECTIONS  64.12COEG CUTTING AND OFFSETTING HOUSE SERVICE WATER CONNECTIONS  (EQUAL TO OR GREATER THAN 3-INCH DIAMETER)   | 63.11VC FURNISHING AND
DELIVERING VARIOUS CASTINGS  64.11EL WITHDRAWING AND REPLACING HOUSE SERVICES USING 1-1/2- INCH OR LARGER SCREW TAPS  64.12COEG CUTTING AND OFFSETTING HOUSE SERVICE WATER CONNECTIONS (EQUAL TO OR GREATER THAN 3-INCH DIAMETER))  | 63.11VC TONS TONS TONS TONS TONS TONS TO   
  | GAGUANTITY       CHAUNTITY       COLEANS       CTS       CRITING AND DELINERING VARIOUS CASTINGS       COLEANS       CTS       C   | 63.11VC EURINISHING AND DELIVERING VARIOUSE SERVICES USING 1-1/2-  WITHDRAWING AND OFFSETTING HOUSE SERVICE WATER CONNECTIONS  64.12COEG  CUTTING AND OFFSETTING HOUSE SERVICE WATER CONNECTIONS  (EQUAL TO OR GREATER THAN 3-INCH DIAMETER)  (COTTING AND OFFSETTING HOUSE SERVICE WATER CONNECTIONS  (EQUAL TO OR GREATER THAN 3-INCH DIAMETER)           
  | 63.11VC FURNISHING AND DELIVERING HOUSE SERVICES USING 1-1/2- WITHDRAWING AND OFFSETTING HOUSE SERVICE WATER CONNECTIONS  64.12COEG CUTTING AND OFFSETTING HOUSE SERVICE WATER CONNECTIONS  65.00  CUTTING AND OFFSETTING HOUSE SERVICE WATER CONNECTIONS  66.11COEG CUTTING AND OFFSETTING HOUSE SERVICE WATER CONNECTIONS  66.11COEG CUTTING AND OFFSETTING HOUSE SERVICE WATER CONNECTIONS  67.11COEG CUTTING AND OFFSETTING HOUSE SERVICE WATER CONNECTIONS  | 63.11VC FURNISHING AND DELIVERING VARIOUSE SERVICES USING 1-1/2- INCH OR LARGER SCREWATER CONNECTIONS  64.12COEG CUTTING AND OFFSETTING HOUSE SERVICE WATER CONNECTIONS  COUTTING AND OFFSETTING HOUSE SERVICE WATER CONNECTIONS  | CUTING AND OFFSETTING HOUSE SERVICE WATER CONNECTIONS  THEM NUMBER and DESCRIPTION  GEOLIARS  OF QUANTIFF  OF STANS  OF QUANTIFF  OF QUANTIFF  OF QUANTIFF  OF QUANTIFF  OF QUANTIFF  OF QUANTIFF  OF CUANTIFF  OF QUANTIFF  OF COURTIFF  OF QUANTIFF  OF COURTIFF  OF CO | G3.11VC FURRISHING AND DELIVERING VARIOUS CASTINGS  64.12COEG  CUNTING AND OFFSETTING HOUSE SERVICE VARIES CONNECTIONS  CUTTING AND OFFSETTING HOUSE SERVICE WATER CONNECTIONS   | 63.11VC TONS TONS TONS TONS TONS TONS TO TO TONS TO  | CALLEAN NUMBER AND DESCRIPTION OF QUANTITY DOLLARS CONTROL OF QUANTITY OF GRAPHES (CTS) TO TONS TO TO TONS TO  | G3.11VC FURISHING AND DELIVERING VARIOUS CASTINGS FURNISHING AND DELIVERING HOUSE SERVICES USING 1-1/2- INCH OR LARGER SCREW TAPS G4.12COEG  CEACH CHURICHICA (MINTERCAN) CF QUANTITY DOCUMENT TONS TONS TONS TONS TONS TONS TONS TONS   
   | 63.11VC TONS TONS CASTINGS FUNITH TONS TONS CASTINGS CAST | CALLING AND DELIVERING VARIOUS CASTINGS  64.11EL  WITHDRAWING AND REPLACING HOUSE SERVICES USING 1-1/2- INCH OR LARGER SCREW TAPS  64.12CACACACACACACACACACACACACACACACACACACA   | G3.11VC FURNISHING AND DELIVERING VARIOUS CASTINGS FURNISHING AND REPLACING HOUSE SERVICES USING 1-1/2- INCH OR LARGER SCREW TAPS  CF QUANTITY  DOUBLARS  (CTS)  TONS  FOR TONS  TONS  EACH  S.00  EACH  WITHDRAWING AND REPLACING HOUSE SERVICES USING 1-1/2- INCH OR LARGER SCREW TAPS   |  |  |   
  |
| 64.12ESEG EXTENDING HOUSE SERVICE WATER CONNECTIONS (EQUAL TO OR GREATER THAN 3-INCH DIAMETER) 64.13ESEG EXTENDING HOUSE SERVICE WATER CONNECTIONS (EQUAL TO OR GREATER THAN 3-INCH DIAMETER) 64.13ESEG EXTENDING HOUSE SERVICE WATER CONNECTIONS (EQUAL TO OR GREATER THAN 3-INCH DIAMETER) 64.12ESEG EXTENDING HOUSE SERVICE WATER CONNECTIONS (EQUAL TO OR GREATER THAN 3-INCH DIAMETER) 64.13ESEG EXTENDING HOUSE SERVICE WATER CONNECTIONS (EQUAL TO OR GREATER THAN 3-INCH DIAMETER) 64.13ESEG EXTENDING HOUSE SERVICE WATER CONNECTIONS (EQUAL TO OR GREATER THAN 3-INCH DIAMETER) 64.13WC12 EXTENDING HOUSE SERVICE WATER CONNECTIONS (EQUAL TO OR GREATER THAN 3-INCH DIAMETER) 64.13WC12 EXTENDING HOUSE SERVICE WATER CONNECTIONS (EQUAL TO OR GREATER THAN 3-INCH DIAMETER) 65.11BR FULLING DELIVERING AND INSTALLING WANDS RODS WASHERS, ETC., COMPLETE, FOR RESTRAINING JOINTS  65.21PS  66.21PS   | 63.11VC         TEAM NUMBER and DESCRIPTION         GF QUANTITY         TONS         (NF FIGHES)           63.11VC         FURNISHING AND DELIVERING VARIOUS CASTINGS         5.00         EACH         FORDILANS         CTS         FORDILANS         FORDILANS         FORDILANS         CTS         FORDILANS  | 63.11VC         TIEAN NUMBER and DESCRIPTION         CF QUANTITY         UNIT         CONS   | ### CALTICOPEC CONTING AND DELIVER SERVICE USING 1-1/2- INCH OR LARGER SCREW TAPS  #### CALTICOPEC CULTING HOUSE SERVICE WATER CONNECTIONS  ###################################  | ### CALLESEG    CALLANTITY CHORNISHING AND DELIVERING VARIOUS CASTINGS   15.00   TONS   15.00   TONS   15.00   TONS   15.00   15.00   TONS   15.00   1 | CBS.11VC       TIEMI NUMBER and DESCRIPTION       15.00       TONS       (NIT)       BOLIDARS       CTS       F         64.11EL       FURNISHING AND DELIVERING VARIOUS CASTINGS       5.00       EACH       EACH       CACH       CACH<   | ### CALLYCE  ### C | ## CALLACOPEG CUTTING AND OFFSETTING HOUSE SERVICE WATER CONNECTIONS  ### CALLACOPEG CUTTING AND OFFSETTING HOUSE SERVICE WATER CONNECTIONS  ### CALLACOPEG CUTTING AND OFFSETTING HOUSE SERVICE WATER CONNECTIONS  ### CALLACOPEG CUTTING AND OFFSETTING HOUSE SERVICE WATER CONNECTIONS  ### CALLACOPEG CUTTING AND OFFSETTING HOUSE SERVICE WATER CONNECTIONS  ### CALLACOPEG CUTTING AND OFFSETTING HOUSE SERVICE WATER CONNECTIONS  ### CALLACOPEG CUTTING AND OFFSETTING HOUSE SERVICE WATER CONNECTIONS  ### CALLACOPEG CUTTING AND OFFSETTING HOUSE SERVICE WATER CONNECTIONS  ### CALLACOPEG CUTTING AND OFFSETTING HOUSE SERVICE WATER CONNECTIONS  ### CALLACOPEG CALLACO | CALTIEL WITH NUMBER OR DELIVERING VARIOUS CASTINGS FURNISHING AND
DELIVERING HOUSE SERVICE WATER CONNECTIONS FOR 12 COUTING AND OFFSETTING | C3.11VC FURNISHING AND DELIVERING VARIOUS CASTINGS CUTTING AND OFFSETTING HOUSE SERVICE WATER CONNECTIONS FEQUAL TO OR GREATER THAN 3-INCH DIAMETER)  64.12ESEG  EXTRINIOR HOUSE SERVICE WATER CONNECTIONS (EQUAL TO OR GREATER THAN 3-INCH DIAMETER)  CASTING AND OFFSETTING HOUSE SERVICE WATER CONNECTIONS (EQUAL TO OR GREATER THAN 3-INCH DIAMETER)  CASTING AND OFFSETTING HOUSE SERVICE WATER CONNECTIONS (EQUAL TO OR GREATER THAN 3-INCH DIAMETER)  CASTING AND OFFSETTING HOUSE SERVICE WATER CONNECTIONS (EQUAL TO OR GREATER THAN 3-INCH DIAMETER)  CASTING HOUSE SERVICE WATER CONNECTIONS (EQUAL TO OR GREATER THAN 3-INCH DIAMETER)  | CALTING AND DELIVERING HOUSE SERVICE USING 1-12- INCH PICALES INTERNAL TO OR GREATER THAN 3-INCH DIAMETER)  ESTIMATE  CALTING HOUSE SERVICE WATER CONNECTIONS (EQUAL TO OR GREATER THAN 3-INCH DIAMETER)  EXEMPLY CONTING HOUSE SERVICE WATER CONNECTIONS (EQUAL TO OR GREATER THAN 3-INCH DIAMETER)  EXTENDING HOUSE SERVICE WATER CONNECTIONS (EQUAL TO OR GREATER THAN 3-INCH DIAMETER)  EXTENDING HOUSE SERVICE WATER CONNECTIONS (EQUAL TO OR GREATER THAN 3-INCH DIAMETER)  EXTENDING HOUSE SERVICE WATER CONNECTIONS (EQUAL TO OR GREATER THAN 3-INCH DIAMETER)  EXTENDING HOUSE SERVICE WATER CONNECTIONS (EQUAL TO OR GREATER THAN 3-INCH DIAMETER)   | CALTIEL WITH AND DELIVERING VARIOUS CASTINGS  EVENINSHING AND DELIVERING HOUSE SERVICES USING 1-1/2- INCH OR LARGER SCREW TAPS  EVENING AND OFFSETTING HOUSE SERVICE WATER CONNECTIONS  (EQUAL TO OR GREATER THAN 3-INCH DIAMETER)  EVENING LAISESEG  U.F  | TEM NUMBER and DESCRIPTION   TEM NUMBER and DESCRIPTION   TEM NUMBER and DELIVERING VARIOUS CASTINGS   TEM   TEM NUMBER and DELIVERING VARIOUS CASTINGS   TEM   TONS   T  
   
  | GRAFILE WITH ONLY IN LANGE AND DELIVERING AND DELIVERING VARIOUS CASTINGS         CONSTRUCT  | 63.11VC FUNNIT OF CATAING AND DELIVERING HOUSE SERVICES USING 1-1/2- INCH OR LARGER SCREW TAPS  64.12COEG CUTTING AND OFFSETTING HOUSE SERVICE WATER CONNECTIONS (EQUAL TO OR GREATER THAN 3-INCH DIAMETER))   | ### HEALING AND DELIVERING HOUSE SERVICE USING 1-1/2-  ### NUMBER AND DELIVERING VARIOUS CASTINGS  ### CHANISHING AND DELIVERING VARIOUS CASTINGS  ### CHANISHING AND DELIVERING VARIOUS CASTINGS  ### CHANISHING AND DELIVERING HOUSE SERVICES USING 1-1/2-  ### NUMBER AND OFF SETTING HOUSE SERVICE WATER CONNECTIONS  ### CHANISHING AND OFF SETTING HOUSE SERVICE WATER CONNECTIONS  ### CHANISHING AND OFF SETTING HOUSE SERVICE WATER CONNECTIONS  ### CHANISHING AND OFF SETTING HOUSE SERVICE WATER CONNECTIONS  ### CHANISHING AND OFF SETTING HOUSE SERVICE WATER CONNECTIONS  ### CHANISHING AND OFF SETTING HOUSE SERVICE WATER CONNECTIONS  #### CHANISHING AND OFF SETTING HOUSE SERVICE WATER CONNECTIONS  #### CHANISHING AND OFF SETTING HOUSE SERVICE WATER CONNECTIONS  #### CHANISHING AND OFF SETTING HOUSE SERVICE WATER CONNECTIONS  #### CHANISHING AND OFF SETTING HOUSE SERVICE WATER CONNECTIONS  #### CHANISHING AND OFF SETTING HOUSE SERVICE WATER CONNECTIONS  #### CHANISHING AND OFF SETTING HOUSE SERVICE WATER CONNECTIONS  #### CHANISHING AND OFF SETTING HOUSE SERVICE WATER CONNECTIONS  #### CHANISHING AND OFF SETTING HOUSE SERVICE WATER CONNECTIONS  #### CHANISHING AND OFF SETTING HOUSE SERVICE WATER CONNECTIONS  #### CHANISHING AND OFF SETTING HOUSE SERVICE WATER CONNECTIONS  #### CHANISHING AND OFF SETTING HOUSE SERVICE WATER CONNECTIONS  #### CHANISHING AND OFF SETTING HOUSE SERVICE WATER CONNECTIONS  #### CHANISHING AND OFF SETTING HOUSE SERVICE WATER CONNECTIONS  #### CHANISHING AND OFF SETTING HOUSE SERVICE WATER CONNECTIONS  #### CHANISHING AND OFF SETTING HOUSE SERVICE WATER CONNECTIONS  #### CHANISHING AND OFF SETTING HOUSE SERVICE WATER CONNECTIONS  #### CHANISHING AND OFF SETTING HOUSE SERVICE WATER CONNECTIONS  #### CHANISHING AND OFF SETTING HOUSE SERVICE WATER CONNECTIONS  #### CHANISHING AND OFF SETTING HOUSE SERVICE WATER CONNECTIONS  #### CHANISHING AND OFF SETTING HOUSE SERVICE WATER CONNECTIONS  #### CHANISHING AND OFF SETTING HOUSE SERVICE WATER CONNECTIONS  #### CHANISHING AND OFF SETTING HOUSE SERVICE W | ESTIMATE THEM NUMBER and DESCRIPTION  63.11VC FURNISHING AND DELIVERING VARIOUS CASTINGS  64.11EL WITTHDRAWING AND DELIVERING HOUSE SERVICES USING 1-1/2-INCH OR LARGER SCREW TAPS  64.12COEG CUTTING AND OFFSETTING HOUSE SERVICE WATER CONNECTIONS (EQUAL TO OR GREATER THAN 3-INCH DIAMETER)  65.00  C.F.  66.11COEG CUTTING AND OFFSETTING HOUSE SERVICE WATER CONNECTIONS (EQUAL TO OR GREATER THAN 3-INCH DIAMETER)   
   | ESTINATE  (IN FIGURES)  (STATUC  (STATU   
   | HEM INUITIBER AND DELIVERING VARIOUS CASTINGS  64.11EL  WITHDRAWING AND DELIVERING HOUSE SERVICES USING 1-1/2- INCH OR LARGER SCREW TAPS  64.12COEG  CUTTING AND OFFSETTING HOUSE SERVICE WATER CONNECTIONS  (EQUAL TO OR GREATER THAN 3-INCH DIAMETER)  | ESTIMATIE  63.11VC FURNISHING AND DELIVERING VARIOUSE SERVICES USING 1-1/2- INCH OR LARGER SCREW TAPS  64.12COEG CUTTING AND OFFSETTING HOUSE SERVICE WATER CONNECTIONS  CUTTING AND OFFSETTING HOUSE SERVICE WATER CONNECTIONS  GEOLAL TO OR GREATER THAN 3-INCH DIAMETER)  ESSUMATER CONNECTIONS  OF QUÂNTITY  FOR A TO OR GREATER THAN 3-INCH DIAMETER)  COUTING AND OFFSETTING HOUSE SERVICE WATER CONNECTIONS  COUTING AND OFFSET | C3.11VC FURNISHING AND DELIVERING VARIOUSE SERVICES USING 1-1/2- INCH OR LARGER SCREWTAPS  64.12COEG CUTTING AND OFFSETTING HOUSE SERVICE WATER CONNECTIONS  COUTTING AND OFFSETTING HOUSE SERVICE WATER CONNECTIONS   | ESTINATIE OF QUANTITY OF QUANTITY CINE (NINTEGRALES).  ESTINATIONS THEN NUMBER AND DELIVERING VARIOUS CASTINGS  FURNISHING AND DELIVERING VARIOUS CASTINGS  EVALUE  EVALUE  ESTINATIONS  TONS  TONS  TONS  TONS  TONS  TONS  EACH  EACH  WITHDRAWING AND REPLACING HOUSE SERVICES USING 1-1/2- INCH OR LARGER SCREW TAPS  E4.12COEG  CUTTING AND OFFSETTING HOUSE SERVICE WATER CONNECTIONS  CUTTING AND OFFSETTING HOUSE SERVICE WATER CONNECTIONS  ESTINATIONS  EACH  TONS   | 63.11VC FURNISHING AND DELIVERING VARIOUS CASTINGS FURNISHING AND DELIVERING HOUSE SERVICES USING 1-1/2- INCH OR LARGER SCREW TAPS 64.12COEG 64.12COEG CUTTING AND OFFSETTING HOUSE SERVICE WATER CONNECTIONS CUTTING AND OFFSETTING HOUSE SERVICE WATER CONNECTIONS   | C3.11VC TONS TONS TONS TONS TONS TONS TONS TONS  
   | ESTINATION OF QUANTITY OF CITS CONSTITUTION OF GRACH CONSTITUTION CASTINGS  EURNISHING AND DELIVERING VARIOUS CASTINGS  EVALUEL  WITHDRAWING AND REPLACING HOUSE SERVICES USING 1-1/2- INCH OR LARGER SCREW TAPS  64.12COEG  U.F. CONSTITUTION CONTRACTOR CASTINGS  EACH  EACH  EACH  EACH  EACH  EACH  EACH  EACH  EACH  WITHDRAWING AND REPLACING HOUSE SERVICES USING 1-1/2- INCH OR LARGER SCREW TAPS  E4.12COEG  EACH  EA | ESTIMATIE  (INTEM NUMBER and DESCRIPTION OF QUANTITY DOLLARS (CTS INTERNITY DESCRIPTION OF QUANTITY DOLLARS (CTS INTERNITY DELIVERING VARIOUS CASTINGS (CTS INTERNITY DELIVERING VARIOUS CASTINGS (CTS INTERNITY DELIVERING VARIOUS CASTINGS (CTS INTERNITY DELIVERING AND REPLACING HOUSE SERVICES USING 1-1/2- INCH OR LARGER SCREW TAPS (CTS INCH  | C3.11VC TONS TONS TONS TONS TONS TONS TO   | 63.11VC FURNISHING AND DELIVERING VARIOUS CASTINGS FURNISHING AND REPLACING HOUSE SERVICES USING 1-1/2- INCH OR LARGER SCREW TAPS  64.17EL WITHDRAWING AND REPLACING HOUSE SERVICES USING 1-1/2- INCH OR LARGER SCREW TAPS   | 63.11VC FURNISHING AND DELIVERING VARIOUS CASTINGS FURNISHING AND REPLACING HOUSE SERVICES USING 1-1/2- INCH OR LARGER SCREW TAPS  (INTEMNING AND REPLACING HOUSE SERVICES USING 1-1/2- INCH OR LARGER SCREW TAPS  (INTEMNING AND REPLACING HOUSE SERVICES USING 1-1/2- INCH OR LARGER SCREW TAPS  | ESTIMATE (CINECULES)   | ESTINATE (INFIGURES)   
   |  |
| ESTIMATE BESTIMATE BESTIMA | 63.11VC         TEAM NUMBER and DESCRIPTION         GET QUANTITY         (NFGORRES)         F           63.11VC         FURNISHING AND DELIVERING VARIOUS CASTINGS         15.00         TONS         FACH           FURNISHING AND DELIVERING VARIOUS SERVICES USING 1-1/2- INCH OR LARGER SCREW TAPS         5.00         EACH         FACH           64.12COEG         CUTTING AND DEPSETTING HOUSE SERVICE WATER CONNECTIONS (EQUAL TO OR GREATER THAN 3-INCH DIAMETER)         10.00         L.F.         FACH           64.12ESEG         EXTENDING HOUSE SERVICE WATER CONNECTIONS (EQUAL TO OR GREATER THAN 3-INCH DIAMETER)         10.00         L.F.         FACH           64.12ESEG         EXTENDING HOUSE SERVICE WATER CONNECTIONS (EQUAL TO OR GREATER THAN 3-INCH DIAMETER)         3.00         EACH         FACH           64.13WC12         SERVICE WATER CONNECTIONS (EQUAL TO OR GREATER THAN 3-INCH DIAMETER)         S.00         EACH         FACH   | 63.11VC         TIEAM INUIMBER and DESCRIPTION         CF QUANTITY         UNIT         COTOLARS         CTS         CTS<  | ### CALLING AND DELIVERING VARIOUS CASTINGS  #### CALLING AND DELIVERING VARIOUS CASTINGS  ###################################   | ### CALLING AND DELIVERING VARIOUS CASTINGS  ### CALLIFL  WITH DRAWING AND REPLACING HOUSE SERVICES USING 1-1/2-  INCH OR LARGER SCREW TAPS  ### CALLIE CONTING AND OFFSETTING HOUSE SERVICE WATER CONNECTIONS  ### CALLIE CONTING AND OFFSETTING HOUSE SERVICE WATER CONNECTIONS (EQUAL TO OR GREATER THAN 3-INCH DIAMETER)  ### CALLIE CONNECTIONS (EQUAL TO OR GREATER THAN 3-INCH DIAMETER)  ### CALLIE CONNECTIONS (EQUAL TO OR GREATER THAN 3-INCH DIAMETER)  ### CALLIE CONNECTIONS (EQUAL TO OR GREATER THAN 3-INCH DIAMETER)  ### CALLIE CONNECTIONS (EQUAL TO OR GREATER THAN 3-INCH DIAMETER)  | ### CALLYC  ### CALLYC  ### FIGURES  ### FI | ### CALLYC  FURNISHING AND DELIVERING VARIOUS CASTINGS  64.11EL  WITHDRAWING AND DELIVERING HOUSE SERVICES USING 1-1/2- INCH OR LARGER SCREW TAPS  64.12COPEG  CUTTING AND OFFSETTING HOUSE SERVICE WATER CONNECTIONS  (EQUAL TO OR GREATER THAN 3-INCH DIAMETER)  64.12ESEG  ESTIMATE  (INCH OR LARGER SCREW TAPS  GALLIESEG  CUTTING AND OFFSETTING HOUSE SERVICE WATER CONNECTIONS  (EQUAL TO OR GREATER THAN 3-INCH DIAMETER)  64.12ESEG  EXTENDING HOUSE SERVICE WATER CONNECTIONS (EQUAL TO OR GREATER THAN 3-INCH DIAMETER)  EXTENDING HOUSE SERVICE WATER CONNECTIONS (EQUAL TO OR GREATER THAN 3-INCH DIAMETER)  EXTENDING HOUSE SERVICE WATER CONNECTIONS (EQUAL TO OR GREATER THAN 3-INCH DIAMETER)   | ### CASHIMATE ### CASHIMATE #### CASHIMATE ####################################   
  | CA.11EL WITHDRAWING AND DELIVERING VARIOUS CASTINGS  64.12COEG CUTTING AND OFFSETTING HOUSE SERVICE WATER CONNECTIONS (EQUAL TO OR GREATER THAN 3-INCH DIAMETER)  64.12ESEG EXTENDING HOUSE SERVICE WATER CONNECTIONS (EQUAL TO OR GREATER THAN 3-INCH DIAMETER)  64.12ESEG EXTENDING HOUSE SERVICE WATER CONNECTIONS (EQUAL TO OR GREATER THAN 3-INCH DIAMETER)  64.12ESEG  FERTING HOUSE SERVICE WATER CONNECTIONS (EQUAL TO OR GREATER THAN 3-INCH DIAMETER)  | CALTING AND DELIVERING VARIOUSE SERVICE WATER CONNECTIONS (EQUAL TO OR GREATER THAN 3-INCH DIAMETER)  64.12ESEG  ITEM NUMBER and DESCRIPTION (CASTINGS)  65.00  FOR TONS  FUNDS  FOR MATER CONNECTIONS  GALVANTHOR AND OFFSETTING HOUSE SERVICE WATER CONNECTIONS  FOR MATERIAL CONNECTIONS (EQUAL TO OR GREATER THAN 3-INCH DIAMETER)  64.12ESEG  EXEMPLIAN 3 INCH DIAMETER CONNECTIONS (EQUAL TO OR GREATER THAN 3-INCH DIAMETER)  FOR MATERIAL CONNECTIONS (EQUAL TO OR GREATER THAN 3-INCH DIAMETER)  FOR MATERIAL CONNECTIONS (EQUAL TO OR GREATER THAN 3-INCH DIAMETER)  FOR MATERIAL CONNECTIONS (EQUAL TO OR GREATER THAN 3-INCH DIAMETER)   | HEAN NUMBER AND DESCRIPTION  63.11VC FURNISHING AND DELIVERING VARIOUS CASTINGS  64.11EL WITHDRAWING AND REPLACING HOUSE SERVICES USING 1-1/2- INCH OR LARGER SCREW TAPS  64.12ESEG  64.12ESEG  64.12ESEG  CUTTING HOUSE SERVICE WATER CONNECTIONS  64.12ESEG  CUTTING HOUSE SERVICE WATER CONNECTIONS  66.12COPE  CUTTING HOUSE SERVICE WATER CONNECTIONS  (EQUAL TO OR GREATER THAN 3-INCH DIAMETER)  64.12ESEG  CUTTING HOUSE SERVICE WATER CONNECTIONS  (EQUAL TO OR GREATER THAN 3-INCH DIAMETER)  EXTENDING HOUSE SERVICE WATER CONNECTIONS (EQUAL TO OR GREATER THAN 3-INCH DIAMETER)   | COUTING AND OFFSETTING HOUSE SERVICE WATER CONNECTIONS  CALLE  CHEMINATE  CALLANTE  CALLANTE  CHANGE AND DELIVERING VARIOUS CASTINGS  CALLIEL  WITHDRAWING AND REPLACING HOUSE SERVICES USING 1-1/2- INCH OR LARGERS SCREW TAPS  CALTING AND OFFSETTING HOUSE SERVICE WATER CONNECTIONS  (EQUAL TO OR GREATER THAN 3-INCH DIAMETER)  CALTING AND OFFSETTING HOUSE SERVICE WATER CONNECTIONS  (EQUAL TO OR GREATER THAN 3-INCH DIAMETER)  CALTING AND OFFSETTING HOUSE SERVICE WATER CONNECTIONS  (EQUAL TO OR GREATER THAN 3-INCH DIAMETER)  CALTING AND OFFSETTING HOUSE SERVICE WATER CONNECTIONS  (EQUAL TO OR GREATER THAN 3-INCH DIAMETER)  CALTING AND OFFSETTING HOUSE SERVICE WATER CONNECTIONS  (EQUAL TO OR GREATER THAN 3-INCH DIAMETER)  CALTING AND OFFSETTING HOUSE SERVICE WATER CONNECTIONS  (EQUAL TO OR GREATER THAN 3-INCH DIAMETER)  | CALTING AND OFFSETTING HOUSE SERVICE WATER CONNECTIONS  CALTING AND OFFSETTING HOUSE S   
   
   | ESTINATE  (IN FIGURES)  (S3.11VC  FURNISHING AND DELIVERING VARIOUS CASTINGS  (HANDRAWING AND REPLACING HOUSE SERVICES USING 1-1/2-INCH OR LARGER SCREW TAPS  (EQUAL TO OR GREATER THAN 3-INCH DIAMETER)  (A4.12EOFG  CUTTING AND OFFSETTING HOUSE SERVICE WATER CONNECTIONS (EQUAL TO OR GREATER THAN 3-INCH DIAMETER)  (A4.12EOFG  CUTTING AND OFFSETTING HOUSE SERVICE WATER CONNECTIONS (EQUAL TO OR GREATER THAN 3-INCH DIAMETER)   | 63.11VC FURNISHING AND DELIVERING VARIOUS CASTINGS 64.11EL WITTHDRAWING AND REPLACING HOUSE SERVICES USING 1-1/2- INCH OR LARGER SCREW TAPS 64.12COEG CUTTING AND OFFSETTING HOUSE SERVICE WATER CONNECTIONS (EQUAL TO OR GREATER THAN 3-INCH DIAMETER))   | 63.11VC FURNISHING AND DELIVERING VARIOUS CASTINGS 64.11EL WITHDRAWING AND DELIVERING HOUSE SERVICES USING 1-1/2- INCH OR LARGER SCREW TAPS 64.12COEG CUTTING AND OFFSETTING HOUSE SERVICE WATER CONNECTIONS (EQUAL TO OR GREATER THAN 3-INCH DIAMETER)  | ESTIMATE THEM NUMBER and DESCRIPTION  63.11VC FURNISHING AND DELIVERING VARIOUS CASTINGS  64.11EL WITTHDRAWING AND DELIVERING HOUSE SERVICE WATER CONNECTIONS  15.00  16.00 
16.00  16.0  | ESTINATE ENTING AND DELIVERING VARIOUSE SERVICES USING 1-1/2- INCH OR LARGER SCREWTAPS  64.12COEG  CUTTING AND OFFSETTING HOUSE SERVICE WATER CONNECTIONS  (EQUAL TO OR GREATER THAN 3-INCH DIAMETER)  (INCH OR LARGER SCREWTAPS CONNECTIONS COUTTING AND OFFSETTING HOUSE SERVICE WATER CONNECTIONS (EQUAL TO OR GREATER THAN 3-INCH DIAMETER)  (INCH OR LARGER SCREWTAPS CONNECTIONS (EQUAL TO OR GREATER THAN 3-INCH DIAMETER))   
   | E3.11VC EVALUATION OF QUANTITY  C3.11VC EVANISHING AND DELIVERING VARIOUS CASTINGS  C4.11EL WITHDRAWING AND REPLACING HOUSE SERVICES USING 1-1/2- INCH OR LARGER SCREW TAPS  C4.12COEG  CUTTING AND OFFSETTING HOUSE SERVICE WATER CONNECTIONS  (EQUAL TO OR GREATER THAN 3-INCH DIAMETER)   | 63.11VC FURNISHING AND DELIVERING HOUSE SERVICES USING 1-1/2- INCH OR LARGER SCREW TAPS  64.12COEG CUTTING AND OFFSETTING HOUSE SERVICE WATER CONNECTIONS  64.12COEG CUTTING AND OFFSETTING HOUSE SERVICE WATER CONNECTIONS  65.00  66.11CF  (IN FIGURES)  FOUNTING AND OFFSETTING HOUSE SERVICE WATER CONNECTIONS  (IN FIGURES)  FOUNTING AND OFFSETTING HOUSE SERVICE WATER CONNECTIONS  (IN FIGURES)  FOUNTING AND OFFSETTING HOUSE SERVICE WATER CONNECTIONS  (IN FIGURES)  FOUNTING AND OFFSETTING HOUSE SERVICE WATER CONNECTIONS  (IN FIGURES)  FOUNTING AND OFFSETTING HOUSE SERVICE WATER CONNECTIONS  (IN FIGURES)  FOUNTING AND OFFSETTING HOUSE SERVICE WATER CONNECTIONS  (IN FIGURES)  FOUNTING AND OFFSETTING HOUSE SERVICE WATER CONNECTIONS   
   | 63.11VC FURNISHING AND DELIVERING VARIOUSE SERVICES USING 1-1/2- inch or Larger Screw Taps 64.12COEG CUTTING AND OFFSETTING HOUSE SERVICE WATER CONNECTIONS COUTTING AND OFFSETTING HOUSE SERVICE WATE | ESTIMATE TIEM NUMBER AND DESCRIPTION  GRAUNMITHING AND DELIVERING VARIOUS CASTINGS  EVALUE  WITH DRAWING AND REPLACING HOUSE SERVICES USING 1-1/2- INCH OR LARGER SCREW TAPS  G4.12 COEG  CUTTING AND OFFSETTING HOUSE SERVICE WATER CONNECTIONS  ESTIMATE  FUNITE  TONIS  TONIS  TONIS  TONIS  TONIS  TONIS  TONIS  TONIS  TONIS  CUTTING AND OFFSETTING HOUSE SERVICE WATER CONNECTIONS  TO INTERPREPABLE TONIS  TO INTERPREPABLE  TO INTERPEDIATE  TO INTERPREPABLE  TO INT | 63.11VC FURNISHING AND DELIVERING VARIOUS CASTINGS FURNISHING AND REPLACING HOUSE SERVICES USING 1-1/2- INCH OR LARGER SCREW TAPS 64.12COEG CUTTING AND OFFSETTING HOUSE SERVICE WATER CONNECTIONS  64.12COEG CUTTING AND OFFSETTING HOUSE SERVICE WATER CONNECTIONS  64.12COEG CUTTING AND OFFSETTING HOUSE SERVICE WATER CONNECTIONS  65.11 (1) (1) (1) (1) (1) (1) (1) (1) (1) (  | ESTIMATE TIEM NUMBER AND DESCRIPTION  63.11VC FURNISHING AND DELIVERING VARIOUS CASTINGS FURNISHING AND DELIVERING VARIOUS CASTINGS  64.11EL WITHDRAWING AND REPLACING HOUSE SERVICES USING 1-1/2- INCH OR LARGER SCREW TAPS  64.12COEG  L.F.  (INSTINCT OF LONISH OF SCREW)  COFQUANTITY  TONIS  TONIS  TONIS  TONIS  TONIS  EACH  64.12COEG  L.F.  | ESTIMATE TEM NUMBER AND DESCRIPTION  GRALITEL  MITHORAWING AND REPLACING HOUSE SERVICES USING 1-1/2- INCH OR LARGER SCREW TAPS  64.12COEG  CONTRICT  CONTRICT  TONS  TONS  TONS  TONS  TONS  CONTRICT  FURITH  GOLIDARS  TONS  TONS  TONS  CONTRICT  FORTH CONTRICT  TONS  TONS  TONS  TONS  TONS  TONS  TONS  TONS  EACH  WITHORAWING AND REPLACING HOUSE SERVICES USING 1-1/2- INCH OR LARGER SCREW TAPS  64.12COEG  TONS  T | 63.11VC         TONS         FACH         CIN FIGURES)         FACH           64.12COEG         TEAN NUMBER and DELIVERING VARIOUS CASTINGS         5.00         EACH         FACH           64.12COEG         E4.12COEG         L.F.         L.F.   | 63.11VC TONS TONS TONS TONS TONS TONS TONS TONS   
  | ESTIMATE THEM NUMBER AND DESCRIPTION  GRAUNWITHING AND DELIVERING VARIOUS CASTINGS  FURNISHING AND DELIVERING VARIOUS CASTINGS  FURNISHING AND REPLACING HOUSE SERVICES USING 1-1/2- INCH OR LARGER SCREW TAPS  GA 1000000  EACH  FURNISH TO TONS  FOR QUANTIFIE  FOR THE FOR  | 63.11VC FURNISHING AND DELIVERING VARIOUS CASTINGS FURNISHING AND DELIVERING HOUSE SERVICES USING 1-1/2- INCH OR LARGER SCREW TAPS  ESTIMATE FUNIT FUN | ESCHWIE  |  |  |
| ESTIMATE BESTIMATE BESTIMA | 63.11VC         TEAM NUMBER and DESCRIPTION         GET QUANTITY         (NFGORRES)         F           63.11VC         FURNISHING AND DELIVERING VARIOUS CASTINGS         15.00         TONS         FACH           FURNISHING AND DELIVERING VARIOUS SERVICES USING 1-1/2- INCH OR LARGER SCREW TAPS         5.00         EACH         FACH           64.12COEG         CUTTING AND DEPSETTING HOUSE SERVICE WATER CONNECTIONS (EQUAL TO OR GREATER THAN 3-INCH DIAMETER)         10.00         L.F.         FACH           64.12ESEG         EXTENDING HOUSE SERVICE WATER CONNECTIONS (EQUAL TO OR GREATER THAN 3-INCH DIAMETER)         10.00         L.F.         FACH           64.12ESEG         EXTENDING HOUSE SERVICE WATER CONNECTIONS (EQUAL TO OR GREATER THAN 3-INCH DIAMETER)         3.00         EACH         FACH           64.13WC12         SERVICE WATER CONNECTIONS (EQUAL TO OR GREATER THAN 3-INCH DIAMETER)         S.00         EACH         FACH   | 63.11VC         TIEAM INUIMBER and DESCRIPTION         CF QUANTITY         UNIT         COTOLARS         CTS         CTS<  | ### CALLING AND DELIVERING VARIOUS CASTINGS  #### CALLING AND DELIVERING VARIOUS CASTINGS  ###################################   | ### CALLING HER AND DELIVERING VARIOUS CASTINGS  ### CALLIFL  WITH DRAWING AND DELIVERING HOUSE SERVICES USING 1-1/2-  INCH OR LARGER SCREW TAPS  ### CALLIE CONTING HOUSE SERVICE WATER CONNECTIONS  ### CALLIE CONTING AND OFFSETTING HOUSE SERVICE WATER CONNECTIONS  ### CALLIE CONTING HOUSE SERVICE WATER CONNECTIONS (EQUAL TO OR GREATER THAN 3-INCH DIAMETER)  ### CALLIE CONTING HOUSE SERVICE WATER CONNECTIONS (EQUAL TO OR GREATER THAN 3-INCH DIAMETER)  ### CALLIE CONTING HOUSE SERVICE WATER CONNECTIONS (EQUAL TO OR GREATER THAN 3-INCH DIAMETER)  ### CALLIE CONTING HOUSE SERVICE WATER CONNECTIONS (EQUAL TO OR GREATER THAN 3-INCH DIAMETER)  ### CALLIE CONTING HOUSE SERVICE WATER CONNECTIONS (EQUAL TO OR GREATER THAN 3-INCH DIAMETER)  ### CALLIE CONTING HOUSE SERVICE WATER CONNECTIONS (EQUAL TO OR GREATER THAN 3-INCH DIAMETER)  ### CALLIE CONTING HOUSE SERVICE WATER CONNECTIONS (EQUAL TO OR GREATER THAN 3-INCH DIAMETER)  ### CALLIE CONTING HOUSE SERVICE WATER CONNECTIONS (EQUAL TO OR GREATER THAN 3-INCH DIAMETER)  ### CALLIE CONTING HOUSE SERVICE WATER CONNECTIONS (EQUAL TO OR GREATER THAN 3-INCH DIAMETER)  ### CALLIE CONTING HOUSE SERVICE WATER CONNECTIONS (EQUAL TO OR GREATER THAN 3-INCH DIAMETER)   | ### CALLYC  ### CALLYC  ### FIGURES  ### FI | ### CALLYC  FURNISHING AND DELIVERING VARIOUS CASTINGS  64.11EL  WITHDRAWING AND DELIVERING HOUSE SERVICES USING 1-1/2- INCH OR LARGER SCREW TAPS  64.12COPEG  CUTTING AND OFFSETTING HOUSE SERVICE WATER CONNECTIONS  (EQUAL TO OR GREATER THAN 3-INCH DIAMETER)  64.12ESEG  ESTIMATE  (INCH OR LARGER SCREW TAPS  GALLIESEG  CUTTING AND OFFSETTING HOUSE SERVICE WATER CONNECTIONS  (EQUAL TO OR GREATER THAN 3-INCH DIAMETER)  64.12ESEG  EXTENDING HOUSE SERVICE WATER CONNECTIONS (EQUAL TO OR GREATER THAN 3-INCH DIAMETER)  EXTENDING HOUSE SERVICE WATER CONNECTIONS (EQUAL TO OR GREATER THAN 3-INCH DIAMETER)  EXTENDING HOUSE SERVICE WATER CONNECTIONS (EQUAL TO OR GREATER THAN 3-INCH DIAMETER)   | ### CASHIMATE ### CASHIMATE #### CASHIMATE ####################################   
  | CA.11EL WITHDRAWING AND DELIVERING VARIOUS CASTINGS  64.12COEG CUTTING AND OFFSETTING HOUSE SERVICE WATER CONNECTIONS (EQUAL TO OR GREATER THAN 3-INCH DIAMETER)  64.12ESEG EXTENDING HOUSE SERVICE WATER CONNECTIONS (EQUAL TO OR GREATER THAN 3-INCH DIAMETER)  64.12ESEG EXTENDING HOUSE SERVICE WATER CONNECTIONS (EQUAL TO OR GREATER THAN 3-INCH DIAMETER)  64.12ESEG  FERTING HOUSE SERVICE WATER CONNECTIONS (EQUAL TO OR GREATER THAN 3-INCH DIAMETER)  | CALTING AND DELIVERING VARIOUSE SERVICE WATER CONNECTIONS (EQUAL TO OR GREATER THAN 3-INCH DIAMETER)  64.12ESEG  ITEM NUMBER and DESCRIPTION (CASTINGS)  65.00  FOR TONS  FUNDS  FOR MATER CONNECTIONS  GALVANTHOR AND OFFSETTING HOUSE SERVICE WATER CONNECTIONS  FOR MATERIAL CONNECTIONS (EQUAL TO OR GREATER THAN 3-INCH DIAMETER)  64.12ESEG  EXEMPLIAN 3 INCH DIAMETER CONNECTIONS (EQUAL TO OR GREATER THAN 3-INCH DIAMETER)  FOR MATERIAL CONNECTIONS (EQUAL TO OR GREATER THAN 3-INCH DIAMETER)  FOR MATERIAL CONNECTIONS (EQUAL TO OR GREATER THAN 3-INCH DIAMETER)  FOR MATERIAL CONNECTIONS (EQUAL TO OR GREATER THAN 3-INCH DIAMETER)   | HEAN NUMBER AND DESCRIPTION  63.11VC FURNISHING AND DELIVERING VARIOUS CASTINGS  64.11EL WITHDRAWING AND REPLACING HOUSE SERVICES USING 1-1/2- INCH OR LARGER SCREW TAPS  64.12ESEG  64.12ESEG  64.12ESEG  CUTTING HOUSE SERVICE WATER CONNECTIONS  64.12ESEG  CUTTING HOUSE SERVICE WATER CONNECTIONS  66.12COPE  CUTTING HOUSE SERVICE WATER CONNECTIONS  (EQUAL TO OR GREATER THAN 3-INCH DIAMETER)  64.12ESEG  CUTTING HOUSE SERVICE WATER CONNECTIONS  (EQUAL TO OR GREATER THAN 3-INCH DIAMETER)  EXTENDING HOUSE SERVICE WATER CONNECTIONS (EQUAL TO OR GREATER THAN 3-INCH DIAMETER)   | COUTING AND OFFSETTING HOUSE SERVICE WATER CONNECTIONS  CALLE  CHEMINATE  CALLANTE  CALLANTE  CHANGE AND DELIVERING VARIOUS CASTINGS  CALLIEL  WITHDRAWING AND REPLACING HOUSE SERVICES USING 1-1/2- INCH OR LARGERS SCREW TAPS  CALTING AND OFFSETTING HOUSE SERVICE WATER CONNECTIONS  (EQUAL TO OR GREATER THAN 3-INCH DIAMETER)  CALTING AND OFFSETTING HOUSE SERVICE WATER CONNECTIONS  (EQUAL TO OR GREATER THAN 3-INCH DIAMETER)  CALTING AND OFFSETTING HOUSE SERVICE WATER CONNECTIONS  (EQUAL TO OR GREATER THAN 3-INCH DIAMETER)  CALTING AND OFFSETTING HOUSE SERVICE WATER CONNECTIONS  (EQUAL TO OR GREATER THAN 3-INCH DIAMETER)  CALTING AND OFFSETTING HOUSE SERVICE WATER CONNECTIONS  (EQUAL TO OR GREATER THAN 3-INCH DIAMETER)  CALTING AND OFFSETTING HOUSE SERVICE WATER CONNECTIONS  (EQUAL TO OR GREATER THAN 3-INCH DIAMETER)  | CALTING AND OFFSETTING HOUSE SERVICE WATER CONNECTIONS  CALTING AND OFFSETTING HOUSE S   
   
   | ESTINATE  (IN FIGURES)  (S3.11VC  FURNISHING AND DELIVERING VARIOUS CASTINGS  (HANDRAWING AND REPLACING HOUSE SERVICES USING 1-1/2-INCH OR LARGER SCREW TAPS  (EQUAL TO OR GREATER THAN 3-INCH DIAMETER)  (A4.12EOFG  CUTTING AND OFFSETTING HOUSE SERVICE WATER CONNECTIONS (EQUAL TO OR GREATER THAN 3-INCH DIAMETER)  (A4.12EOFG  CUTTING AND OFFSETTING HOUSE SERVICE WATER CONNECTIONS (EQUAL TO OR GREATER THAN 3-INCH DIAMETER)   | 63.11VC FURNISHING AND DELIVERING VARIOUS CASTINGS 64.11EL WITTHDRAWING AND REPLACING HOUSE SERVICES USING 1-1/2- INCH OR LARGER SCREW TAPS 64.12COEG CUTTING AND OFFSETTING HOUSE SERVICE WATER CONNECTIONS (EQUAL TO OR GREATER THAN 3-INCH DIAMETER))   | 63.11VC FURNISHING AND DELIVERING VARIOUS CASTINGS 64.11EL WITHDRAWING AND DELIVERING HOUSE SERVICES USING 1-1/2- INCH OR LARGER SCREW TAPS 64.12COEG CUTTING AND OFFSETTING HOUSE SERVICE WATER CONNECTIONS (EQUAL TO OR GREATER THAN 3-INCH DIAMETER)  | ESTIMATE THEM NUMBER and DESCRIPTION  63.11VC FURNISHING AND DELIVERING VARIOUS CASTINGS  64.11EL WITTHDRAWING AND DELIVERING HOUSE SERVICE WATER CONNECTIONS  15.00  16.00 
16.00  16.0  | ESTINATE ENTING AND DELIVERING VARIOUSE SERVICES USING 1-1/2- INCH OR LARGER SCREWTAPS  64.12COEG  CUTTING AND OFFSETTING HOUSE SERVICE WATER CONNECTIONS  (EQUAL TO OR GREATER THAN 3-INCH DIAMETER)  (INCH OR LARGER SCREWTAPS CONNECTIONS COUTTING AND OFFSETTING HOUSE SERVICE WATER CONNECTIONS (EQUAL TO OR GREATER THAN 3-INCH DIAMETER)  (INCH OR LARGER SCREWTAPS CONNECTIONS (EQUAL TO OR GREATER THAN 3-INCH DIAMETER))   
   | E3.11VC EVALUATION OF QUANTITY  C3.11VC EVANISHING AND DELIVERING VARIOUS CASTINGS  C4.11EL WITHDRAWING AND REPLACING HOUSE SERVICES USING 1-1/2- INCH OR LARGER SCREW TAPS  C4.12COEG  CUTTING AND OFFSETTING HOUSE SERVICE WATER CONNECTIONS  (EQUAL TO OR GREATER THAN 3-INCH DIAMETER)   | 63.11VC FURNISHING AND DELIVERING HOUSE SERVICES USING 1-1/2- INCH OR LARGER SCREW TAPS  64.12COEG CUTTING AND OFFSETTING HOUSE SERVICE WATER CONNECTIONS  64.12COEG CUTTING AND OFFSETTING HOUSE SERVICE WATER CONNECTIONS  65.00  66.11CF  (IN FIGURES)  FOUNTING AND OFFSETTING HOUSE SERVICE WATER CONNECTIONS  (IN FIGURES)  FOUNTING AND OFFSETTING HOUSE SERVICE WATER CONNECTIONS  (IN FIGURES)  FOUNTING AND OFFSETTING HOUSE SERVICE WATER CONNECTIONS  (IN FIGURES)  FOUNTING AND OFFSETTING HOUSE SERVICE WATER CONNECTIONS  (IN FIGURES)  FOUNTING AND OFFSETTING HOUSE SERVICE WATER CONNECTIONS  (IN FIGURES)  FOUNTING AND OFFSETTING HOUSE SERVICE WATER CONNECTIONS  (IN FIGURES)  FOUNTING AND OFFSETTING HOUSE SERVICE WATER CONNECTIONS   
   | 63.11VC FURNISHING AND DELIVERING VARIOUSE SERVICES USING 1-1/2- inch or Larger Screw Taps 64.12COEG CUTTING AND OFFSETTING HOUSE SERVICE WATER CONNECTIONS COUTTING AND OFFSETTING HOUSE SERVICE WATE | ESTIMATE TIEM NUMBER AND DESCRIPTION  GRAUNMITHING AND DELIVERING VARIOUS CASTINGS  EVALUE  WITH DRAWING AND REPLACING HOUSE SERVICES USING 1-1/2- INCH OR LARGER SCREW TAPS  G4.12 COEG  CUTTING AND OFFSETTING HOUSE SERVICE WATER CONNECTIONS  ESTIMATE  FUNITE  TONIS  TONIS  TONIS  TONIS  TONIS  TONIS  TONIS  TONIS  TONIS  CUTTING AND OFFSETTING HOUSE SERVICE WATER CONNECTIONS  TO INTERPREPABLE TONIS  TO INTERPREPABLE  TO INTERPEDIATE  TO INTERPREPABLE  TO INT | 63.11VC FURNISHING AND DELIVERING VARIOUS CASTINGS FURNISHING AND REPLACING HOUSE SERVICES USING 1-1/2- INCH OR LARGER SCREW TAPS 64.12COEG CUTTING AND OFFSETTING HOUSE SERVICE WATER CONNECTIONS  64.12COEG CUTTING AND OFFSETTING HOUSE SERVICE WATER CONNECTIONS  64.12COEG CUTTING AND OFFSETTING HOUSE SERVICE WATER CONNECTIONS  65.11 (1) (1) (1) (1) (1) (1) (1) (1) (1) (  | ESTIMATE TIEM NUMBER AND DESCRIPTION  63.11VC FURNISHING AND DELIVERING VARIOUS CASTINGS FURNISHING AND DELIVERING VARIOUS CASTINGS  64.11EL WITHDRAWING AND REPLACING HOUSE SERVICES USING 1-1/2- INCH OR LARGER SCREW TAPS  64.12COEG  L.F.  (INSTINCT OF LONISH OF SCREW)  COFQUANTITY  TONIS  TONIS  TONIS  TONIS  TONIS  EACH  64.12COEG  L.F.  | ESTIMATE TEM NUMBER AND DESCRIPTION  GRALITEL  MITHORAWING AND REPLACING HOUSE SERVICES USING 1-1/2- INCH OR LARGER SCREW TAPS  64.12COEG  CONTRICT  CONTRICT  TONS  TONS  TONS  TONS  TONS  CONTRICT  FURITH  GOLIDARS  TONS  TONS  TONS  CONTRICT  FORTH CONTRICT  TONS  TONS  TONS  TONS  TONS  TONS  TONS  TONS  EACH  WITHORAWING AND REPLACING HOUSE SERVICES USING 1-1/2- INCH OR LARGER SCREW TAPS  64.12COEG  TONS  T | 63.11VC         TONS         FACH         CIN FIGURES)         FACH           64.12COEG         TEAN NUMBER and DELIVERING VARIOUS CASTINGS         5.00         EACH         FACH           64.12COEG         E4.12COEG         L.F.         L.F.   | 63.11VC TONS TONS TONS TONS TONS TONS TONS TONS   
  | ESTIMATE THEM NUMBER AND DESCRIPTION  GRAUNWITHING AND DELIVERING VARIOUS CASTINGS  FURNISHING AND DELIVERING VARIOUS CASTINGS  FURNISHING AND REPLACING HOUSE SERVICES USING 1-1/2- INCH OR LARGER SCREW TAPS  GA 1000000  EACH  FURNISH TO TONS  FOR QUANTIFIE  FOR THE FOR  | 63.11VC FURNISHING AND DELIVERING VARIOUS CASTINGS FURNISHING AND DELIVERING HOUSE SERVICES USING 1-1/2- INCH OR LARGER SCREW TAPS  ESTIMATE FUNIT FUN | ESCHWIE  |  |  |
| ### CONTINUES AND INSTALLING AND INSTALLING BOLDARS  ### CONTINUES BETWING BOLD TO OR GREATER THAN 3-INCH DIAMETER)  ### CONTINUES DELIVERING AND INSTALLING WAIRS FOR THE FORM ETC., COMPLETE, FOR RESTRANING JOINTS  ### CONTINUES DELIVERING AND INSTALLING BANDS RODS.  ### CONTINUES DELIVERING RODS.  | 63.11VC FURNISHING AND DELIVERING WATER CONNECTIONS FURNISHING AND DELIVERING WATER CONNECTIONS FOR CALLACTER  64.12ESEG EXTENDING HOUSE SERVICE WATER CONNECTIONS FOR CALLACTER  64.13WC12 FOR CALLACTER  65.00 FOR CALLACTER  66.13WC12 FOR CALLACTER  66.13WC12 FOR CALLACTER  66.13WC12 FOR CALLACTER  66.13WC12 FOR CALLACTER  67.00 F | 63.11VC         TIEM NUMBER and DESCRIPTION         CERCILAMITITY         UNIT         CHARGORES           63.11VC         15.00         TONS         TONS         CACH           FURNISHING AND DELIVERING VARIOUS CASTINGS         5.00         EACH         FACH           WITHDRAWING AND REPLACING HOUSE SERVICES USING 1-1/2-INCH OR LARGER SCREW TAPS         25.00         L.F.         CACH           64.12COEG         CUTTING AND OFFSETTING HOUSE SERVICE WATER CONNECTIONS (EQUAL TO OR GREATER THAN 3-INCH DIAMETER)         10.00         L.F.         CACH           64.12ESEG         EXCIENDING HOUSE SERVICE WATER CONNECTIONS (EQUAL TO OR GREATER THAN 3-INCH DIAMETER)         3.00         EACH         CACH           64.13WC12         3.00         EACH         CACH         CACH         CACH   | ### CALLING AND DELIVERING VARIOUS CASTINGS  #### CALLING AND DELIVERING VARIOUS CASTINGS  ##### CALLING AND DELIVERING VARIOUS CASTINGS  ###################################  | ### CALLING AND DELIVERING VARIOUS CASTINGS  #### CALLIFL  WITH DRAWNING AND DELIVERING VARIOUS CASTINGS  ###################################  | ### CALLER CONNECTIONS (EQUAL TO OR GREATER THAN 3-INCH DIAMETER)  #### CALLES CONNECTIONS (EQUAL TO OR GREATER THAN 3-INCH DIAMETER)  ###################################   | ### CASTINATE CONNECTIONS (EQUAL TO OR GREATER THAN 3-INCH DIAMETER)  #### CASTINATE  #### CASTINATE  #### CASTINATE  #### CASTINATE  #### CASTINATE  #### CASTINATE  ##### CASTINATE  ##### CASTINATE  ###################################  
   | ### CASTIMATE  ### CASTIMAS  ### CASTIMAS  ### CASTIMAS  ### CASTIMAS  #### CASTIMAS  ### CAS | CATTING AND DELIVERING HOUSE SERVICE WATER CONNECTIONS (EQUAL TO OR GREATER THAN 3-INCH DIAMETER)  CESTIMATE  CESTIMATE  CESTIMATE  CESTIMATE  CONSIDERS)  CONSIDERS)  CONSIDERS  CONSIDERS | CALTIEL WITHORAWING AND DELIVERING VARIOUS SERVICES USING 1-1/2- INCH OR LARGER SCREW TAPS  64.12ESEG  ESTINATE  (UNIT CHANKING AND DELIVERING VARIOUS CASTINGS  CUTTING AND OF-SETTING HOUSE SERVICE WATER CONNECTIONS  (EQUAL TO OR GREATER THAN 3-INCH DIAMETER)  CHANGE OF SETTING HOUSE SERVICE WATER CONNECTIONS  (EQUAL TO OR GREATER THAN 3-INCH DIAMETER)  CHANGE OF SETTING HOUSE SERVICE WATER CONNECTIONS (EQUAL TO OR GREATER THAN 3-INCH DIAMETER)  CHANGE OF SETTING HOUSE SERVICE WATER CONNECTIONS (EQUAL TO OR GREATER THAN 3-INCH DIAMETER)  CHANGE OF SETTING HOUSE SERVICE WATER CONNECTIONS (EQUAL TO OR GREATER THAN 3-INCH DIAMETER)  CHANGE OF SETTING HOUSE SERVICE WATER CONNECTIONS (EQUAL TO OR GREATER THAN 3-INCH DIAMETER)  CHANGE OF SETTING HOUSE SERVICE WATER CONNECTIONS (EQUAL TO OR GREATER THAN 3-INCH DIAMETER)   | HEM NUMBER and DESCRIPTION  63.11VC FURNISHING AND DELIVERING VARIOUS CASTINGS  64.11EL WITHDRAWING AND REPLACING HOUSE SERVICES USING 1-1/2- INCH OR LARGER SCREW TAPS  64.12ESEG  64.12ESEG  CUTTING AND OFFSETTING HOUSE SERVICE WATER CONNECTIONS  (EQUAL TO OR GREATER THAN 3-INCH DIAMETER)  64.12ESEG  CLITCH CONNECTIONS (EQUAL TO OR GREATER CONNECTIONS (EQUAL TO OR GREATER THAN 3-INCH DIAMETER)  64.12ESEG  CLITCH CONNECTIONS (EQUAL TO OR GREATER CONNECTIONS (EQUAL TO OR GREATER THAN 3-INCH DIAMETER)  64.12ESEG  CLITCH CONNECTIONS (EQUAL TO OR GREATER THAN 3-INCH DIAMETER)  CLITCH CONNECTIONS (EQUAL TO OR GREATER THAN 3-INCH DIAMETER)   | FORTINATE  THEM NUMBER and DESCRIPTION  63.11VC  FURNISHING AND DELIVERING VARIOUS CASTINGS  64.11EL  WITHDRAWING AND REPLACING HOUSE SERVICES USING 1-1/2- INCH OR LARGER SCREW TAPS  64.12COEG  CUTTING AND OFFSETTING HOUSE SERVICE WATER CONNECTIONS  (EQUAL TO OR GREATER THAN 3-INCH DIAMETER)  64.12ESEG  CHARGES SCREW TAPS  64.12ESEG  CUTTING AND OFFSETTING HOUSE SERVICE WATER CONNECTIONS  (EQUAL TO OR GREATER THAN 3-INCH DIAMETER)  64.12ESEG  CHARGES SCREW TAPS  64.12ESEG  CHARGES SCREW TAPS  COUNTING AND OFFSETTING HOUSE SERVICE WATER CONNECTIONS  (EQUAL TO OR GREATER THAN 3-INCH DIAMETER)  64.12ESEG  CHARGES SCREW TAPS  CHARGES SCREW TAPS  COUNTING AND OFFSETTING HOUSE SERVICE WATER CONNECTIONS  (EQUAL TO OR GREATER THAN 3-INCH DIAMETER)  | CALTING AND OFFSETTING HOUSE SERVICE WATER CONNECTIONS  CHAIL CONTING AND OFFSETTING HOUSE SERVICE WATER CONNECTIONS  CALTING AND OFFSETTING H   
   
   | ESTINATE  (IN FIGURES))  (S3.11VC  FURNISHING AND DELIVERING VARIOUS CASTINGS  (HANDRAWING AND REPLACING HOUSE SERVICES USING 1-1/2-INCH OR LARGER SCREW TAPS  (EQUAL TO OR GREATER THAN 3-INCH DIAMETER))  (A4.12EOEG  CUTTING AND OFFSETTING HOUSE SERVICE WATER CONNECTIONS (EQUAL TO OR GREATER THAN 3-INCH DIAMETER))   | 63.11VC FURNISHING AND DELIVERING VARIOUS CASTINGS 64.11EL WITTHDRAWING AND REPLACING HOUSE SERVICES USING 1-1/2- INCH OR LARGER SCREW TAPS 64.12COEG CUTTING AND OFFSETTING HOUSE SERVICE WATER CONNECTIONS (EQUAL TO OR GREATER THAN 3-INCH DIAMETER))   | 63.11VC FURNISHING AND DELIVERING VARIOUSE SERVICES USING 1-1/2- INCH OR LARGER SCREW TAPS  64.12COEG CUTTING AND OFFSETTING HOUSE SERVICE WATER CONNECTIONS (EQUAL TO OR GREATER THAN 3-INCH DIAMETER)  66.11 E. C.   | ESTINATE TEAN NUMBER AND DELIVERING VARIOUS CASTINGS FURNISHING AND DELIVERING HOUSE SERVICE WATER CONNECTIONS  64.12 COEG CUTTING AND OFFSETTING HOUSE SERVICE WATER CONNECTIONS  (EQUAL TO OR GREATER THAN 3-INCH DIAMETER)  (EQUAL TO OR GREATER THAN 3-INCH DIAMETER)  
  | ESTINATE THEN NUMBER and DESCRIPTION  63.11VC FURNISHING AND DELIVERING VARIOUS CASTINGS  64.11EL WITHDRAWING AND REPLACING HOUSE SERVICES USING 1-1/2- INCH OR LARGER SCREW TAPS  64.12COEG CUTTING AND OFFSETTING HOUSE SERVICE WATER CONNECTIONS  CUTTING AND OFFSETTING HOUSE SERVICE WATER CONNECTIONS  CUTTING AND OFFSETTING HOUSE SERVICE WATER CONNECTIONS  (EQUAL TO OR GREATER THAN 3-INCH DIAMETER)  
   | ESTINATE  63.11VC  FURNISHING AND DELIVERING VARIOUS CASTINGS  64.11EL  WITHDRAWING AND REPLACING HOUSE SERVICES USING 1-1/2- INCH OR LARGER SCREW TAPS  64.12COEG  CUTTING AND OFFSETTING HOUSE SERVICE WATER CONNECTIONS  (EQUAL TO OR GREATER THAN 3-INCH DIAMETER)   | ESTINATE  (IN FIGURES)  (S3.11VC FURNISHING AND DELIVERING VARIOUS CASTINGS  (4.11EL WITTHDRAWING AND OFFSETTING HOUSE SERVICES USING 1-1/2- INCH OR LARGER SCREW TAPS  (4.12COEG CUTTING AND OFFSETTING HOUSE SERVICE WATER CONNECTIONS  (AN TABLE STATEM ALICH DIAMETER)  (AN TABLE STATEM ALICH DIAMETER)  (AN TABLE STATEM TAPS  (AN TAPS  (AN TAPS  (AN TAPS  (AN TAPS  (A | ESTIMATE TIEM NUMBER and DESCRIPTION  63.11VC FURNISHING AND DELIVERING VARIOUS CASTINGS FURNISHING AND DELIVERING HOUSE SERVICES USING 1-1/2- INCH OR LARGER SCREW TAPS  64.12COEG CUTTING AND OFFSETTING HOUSE SERVICE WATER CONNECTIONS  COUTTING AND OFFSETTING HOUSE SERVICE WATER | ESTIMATE TEM NUMBER and DESCRIPTION  63.11VC FURNISHING AND DELIVERING VARIOUS CASTINGS FURNISHING AND DELIVERING VARIOUS SERVICES USING 1-1/2- INCH OR LARGER SCREW TAPS  64.12COEG CUTTING AND OFFSETTING HOUSE SERVICE WATER CONNECTIONS  CUTTING AND OFFSETTING HOUSE SERVICE WATER CONNECTIONS  FURNISH NUMBER (AND FEBET TING HOUSE SERVICE WATER CONNECTIONS)  FURNISH NUMBER (AND FEBET TING HOUSE SERVICE WATER CONNECTIONS)  FURNISH NUMBER (AND FEBET TING HOUSE SERVICE WATER CONNECTIONS)  FURNISH NUMBER (AND FEBET TING HOUSE SERVICE WATER CONNECTIONS)  FURNISH (AND FEBET TING HOUSE SERVICE WATER CONNECTIONS)  | 63.11VC FURRINSHING AND DELIVERING VARIOUS CASTINGS FURRINSHING AND DELIVERING VARIOUS CASTINGS FURRINSHING AND DELIVERING VARIOUS CASTINGS FURRINSHING AND REPLACING HOUSE SERVICES USING 1-1/2- INCH OR LARGER SCREW TAPS 64.12COEG CUTTING AND OFFSETTING HOUSE SERVICE WATER CONNECTIONS CUTTING AND OFFSETTING HOUSE SERVICE WATER CONNECTIONS   
  | ESTIMATE  (UNIT GOLEARS)  (S3.11VC FURNISHING AND DELIVERING VARIOUS CASTINGS FURNISHING AND DELIVERING VARIOUS CASTINGS  (64.11EL WITHDRAWING AND REPLACING HOUSE SERVICES USING 1-1/2- INCH OR LARGER SCREW TAPS  (64.12COEG  (U.F.)   | ESTIMATE  CHAUANTITY  CHAUANTI | 63.11VC         TONS         FACH         CINSTREMENSITY         CTS         FACH         CONS         FACH         CTS         FACH         CTS         FACH         CTS         FACH         CTS         FACH         CTS         FACH         FACH         CTS         FACH  | ESTIMATE TIEM NUMBER and DESCRIPTION  GROUNTITY  GROUNT | 63.11VC EURINISHING AND DELIVERING VARIOUS CASTINGS FURNISHING AND REPLACING HOUSE SERVICES USING 1-1/2- INCH OR LARGER SCREW TAPS  ESTIMATE  OF QUANTIFY TONS TONS TONS TONS TONS TONS TONS FURNISHING AND REPLACING HOUSE SERVICES USING 1-1/2- INCH OR LARGER SCREW TAPS  | 63.11VC TONS TONS TONS TONS TONS TONS TONS TONS  | ESTINATE (INFIGURES)   
   |  |  |
| ESTIMATE BESTIMATE BESTIMA | 63.11VC         TEAM NUMBER and DESCRIPTION         GET QUANTITY         (NFGORRES)         F           63.11VC         FURNISHING AND DELIVERING VARIOUS CASTINGS         15.00         TONS         FACH           FURNISHING AND DELIVERING VARIOUS SERVICES USING 1-1/2- INCH OR LARGER SCREW TAPS         5.00         EACH         FACH           64.12COEG         CUTTING AND DEPSETTING HOUSE SERVICE WATER CONNECTIONS (EQUAL TO OR GREATER THAN 3-INCH DIAMETER)         10.00         L.F.         FACH           64.12ESEG         EXTENDING HOUSE SERVICE WATER CONNECTIONS (EQUAL TO OR GREATER THAN 3-INCH DIAMETER)         10.00         L.F.         FACH           64.12ESEG         EXTENDING HOUSE SERVICE WATER CONNECTIONS (EQUAL TO OR GREATER THAN 3-INCH DIAMETER)         3.00         EACH         FACH           64.13WC12         SERVICE WATER CONNECTIONS (EQUAL TO OR GREATER THAN 3-INCH DIAMETER)         S.00         EACH         FACH   | 63.11VC         TIEAM INUIMBER and DESCRIPTION         CF QUANTITY         UNIT         COTOLARS         CTS         CTS<  | ### CALLING AND DELIVERING VARIOUS CASTINGS  #### CALLING AND DELIVERING VARIOUS CASTINGS  ###################################   | ### CALLING HER AND DELIVERING VARIOUS CASTINGS  ### CALLIFL  WITH DRAWING AND DELIVERING HOUSE SERVICES USING 1-1/2-  INCH OR LARGER SCREW TAPS  ### CALLIE CONTING HOUSE SERVICE WATER CONNECTIONS  ### CALLIE CONTING AND OFFSETTING HOUSE SERVICE WATER CONNECTIONS  ### CALLIE CONTING HOUSE SERVICE WATER CONNECTIONS (EQUAL TO OR GREATER THAN 3-INCH DIAMETER)  ### CALLIE CONTING HOUSE SERVICE WATER CONNECTIONS (EQUAL TO OR GREATER THAN 3-INCH DIAMETER)  ### CALLIE CONTING HOUSE SERVICE WATER CONNECTIONS (EQUAL TO OR GREATER THAN 3-INCH DIAMETER)  ### CALLIE CONTING HOUSE SERVICE WATER CONNECTIONS (EQUAL TO OR GREATER THAN 3-INCH DIAMETER)  ### CALLIE CONTING HOUSE SERVICE WATER CONNECTIONS (EQUAL TO OR GREATER THAN 3-INCH DIAMETER)  ### CALLIE CONTING HOUSE SERVICE WATER CONNECTIONS (EQUAL TO OR GREATER THAN 3-INCH DIAMETER)  ### CALLIE CONTING HOUSE SERVICE WATER CONNECTIONS (EQUAL TO OR GREATER THAN 3-INCH DIAMETER)  ### CALLIE CONTING HOUSE SERVICE WATER CONNECTIONS (EQUAL TO OR GREATER THAN 3-INCH DIAMETER)  ### CALLIE CONTING HOUSE SERVICE WATER CONNECTIONS (EQUAL TO OR GREATER THAN 3-INCH DIAMETER)  ### CALLIE CONTING HOUSE SERVICE WATER CONNECTIONS (EQUAL TO OR GREATER THAN 3-INCH DIAMETER)   | ### CALLYC  ### CALLYC  ### FIGURES  ### FI | ### CALLYC  FURNISHING AND DELIVERING VARIOUS CASTINGS  64.11EL  WITHDRAWING AND DELIVERING HOUSE SERVICES USING 1-1/2- INCH OR LARGER SCREW TAPS  64.12COPEG  CUTTING AND OFFSETTING HOUSE SERVICE WATER CONNECTIONS  (EQUAL TO OR GREATER THAN 3-INCH DIAMETER)  64.12ESEG  ESTIMATE  (INCH OR LARGER SCREW TAPS  GALLIESEG  CUTTING AND OFFSETTING HOUSE SERVICE WATER CONNECTIONS  (EQUAL TO OR GREATER THAN 3-INCH DIAMETER)  64.12ESEG  EXTENDING HOUSE SERVICE WATER CONNECTIONS (EQUAL TO OR GREATER THAN 3-INCH DIAMETER)  EXTENDING HOUSE SERVICE WATER CONNECTIONS (EQUAL TO OR GREATER THAN 3-INCH DIAMETER)  EXTENDING HOUSE SERVICE WATER CONNECTIONS (EQUAL TO OR GREATER THAN 3-INCH DIAMETER)   | ### CASHIMATE ### CASHIMATE #### CASHIMATE ####################################   
  | CA.11EL WITHDRAWING AND DELIVERING VARIOUS CASTINGS  64.12COEG CUTTING AND OFFSETTING HOUSE SERVICE WATER CONNECTIONS (EQUAL TO OR GREATER THAN 3-INCH DIAMETER)  64.12ESEG EXTENDING HOUSE SERVICE WATER CONNECTIONS (EQUAL TO OR GREATER THAN 3-INCH DIAMETER)  64.12ESEG EXTENDING HOUSE SERVICE WATER CONNECTIONS (EQUAL TO OR GREATER THAN 3-INCH DIAMETER)  64.12ESEG  FERTING HOUSE SERVICE WATER CONNECTIONS (EQUAL TO OR GREATER THAN 3-INCH DIAMETER)  | CALTING AND DELIVERING VARIOUSE SERVICE WATER CONNECTIONS (EQUAL TO OR GREATER THAN 3-INCH DIAMETER)  64.12ESEG  ITEM NUMBER and DESCRIPTION (CASTINGS)  65.00  FOR TONS  FUNDS  FOR MATER CONNECTIONS  GALVANTHOR AND OFFSETTING HOUSE SERVICE WATER CONNECTIONS  FOR MATERIAL CONNECTIONS (EQUAL TO OR GREATER THAN 3-INCH DIAMETER)  64.12ESEG  EXEMPLIAN 3 INCH DIAMETER CONNECTIONS (EQUAL TO OR GREATER THAN 3-INCH DIAMETER)  FOR MATERIAL CONNECTIONS (EQUAL TO OR GREATER THAN 3-INCH DIAMETER)  FOR MATERIAL CONNECTIONS (EQUAL TO OR GREATER THAN 3-INCH DIAMETER)  FOR MATERIAL CONNECTIONS (EQUAL TO OR GREATER THAN 3-INCH DIAMETER)   | HEAN NUMBER AND DESCRIPTION  63.11VC FURNISHING AND DELIVERING VARIOUS CASTINGS  64.11EL WITHDRAWING AND REPLACING HOUSE SERVICES USING 1-1/2- INCH OR LARGER SCREW TAPS  64.12ESEG  64.12ESEG  64.12ESEG  CUTTING HOUSE SERVICE WATER CONNECTIONS  64.12ESEG  CUTTING HOUSE SERVICE WATER CONNECTIONS (EQUAL TO OR GREATER THAN 3-INCH DIAMETER)  64.12ESEG  CUTING HOUSE SERVICE WATER CONNECTIONS (EQUAL TO OR GREATER THAN 3-INCH DIAMETER)  64.12ESEG  CUTING HOUSE SERVICE WATER CONNECTIONS (EQUAL TO OR GREATER THAN 3-INCH DIAMETER)  64.12ESEG  CUTING HOUSE SERVICE WATER CONNECTIONS (EQUAL TO OR GREATER THAN 3-INCH DIAMETER)  | COUTING AND OFFSETTING HOUSE SERVICE WATER CONNECTIONS  CALLE  CHEMINATE  CALLANTE  CALLANTE  CHANGE AND DELIVERING VARIOUS CASTINGS  CALLIEL  WITHDRAWING AND REPLACING HOUSE SERVICES USING 1-1/2- INCH OR LARGERS SCREW TAPS  CALTING AND OFFSETTING HOUSE SERVICE WATER CONNECTIONS  (EQUAL TO OR GREATER THAN 3-INCH DIAMETER)  CALTING AND OFFSETTING HOUSE SERVICE WATER CONNECTIONS  (EQUAL TO OR GREATER THAN 3-INCH DIAMETER)  CALTING AND OFFSETTING HOUSE SERVICE WATER CONNECTIONS  (EQUAL TO OR GREATER THAN 3-INCH DIAMETER)  CALTING AND OFFSETTING HOUSE SERVICE WATER CONNECTIONS  (EQUAL TO OR GREATER THAN 3-INCH DIAMETER)  CALTING AND OFFSETTING HOUSE SERVICE WATER CONNECTIONS  (EQUAL TO OR GREATER THAN 3-INCH DIAMETER)  CALTING AND OFFSETTING HOUSE SERVICE WATER CONNECTIONS  (EQUAL TO OR GREATER THAN 3-INCH DIAMETER)  | CALTING AND OFFSETTING HOUSE SERVICE WATER CONNECTIONS  CALTING AND OFFSETTING HOUSE S   
   
   | ESTINATE  (IN FIGURES)  (S3.11VC  FURNISHING AND DELIVERING VARIOUS CASTINGS  (HANDRAWING AND REPLACING HOUSE SERVICES USING 1-1/2-INCH OR LARGER SCREW TAPS  (EQUAL TO OR GREATER THAN 3-INCH DIAMETER)  (A4.12EOFG  CUTTING AND OFFSETTING HOUSE SERVICE WATER CONNECTIONS (EQUAL TO OR GREATER THAN 3-INCH DIAMETER)  (A4.12EOFG  CUTTING AND OFFSETTING HOUSE SERVICE WATER CONNECTIONS (EQUAL TO OR GREATER THAN 3-INCH DIAMETER)   | 63.11VC FURNISHING AND DELIVERING VARIOUS CASTINGS 64.11EL WITTHDRAWING AND REPLACING HOUSE SERVICES USING 1-1/2- INCH OR LARGER SCREW TAPS 64.12COEG CUTTING AND OFFSETTING HOUSE SERVICE WATER CONNECTIONS (EQUAL TO OR GREATER THAN 3-INCH DIAMETER))   | 63.11VC FURNISHING AND DELIVERING VARIOUS CASTINGS 64.11EL WITHDRAWING AND DELIVERING HOUSE SERVICES USING 1-1/2- INCH OR LARGER SCREW TAPS 64.12COEG CUTTING AND OFFSETTING HOUSE SERVICE WATER CONNECTIONS (EQUAL TO OR GREATER THAN 3-INCH DIAMETER)  | ESTIMATE THEM NUMBER and DESCRIPTION  63.11VC FURNISHING AND DELIVERING VARIOUS CASTINGS  64.11EL WITTHDRAWING AND DELIVERING HOUSE SERVICE WATER CONNECTIONS  15.00  16.00 
16.00  16.0  | ESTINATE ENTING AND DELIVERING VARIOUSE SERVICES USING 1-1/2- INCH OR LARGER SCREWTAPS  64.12COEG  CUTTING AND OFFSETTING HOUSE SERVICE WATER CONNECTIONS  (EQUAL TO OR GREATER THAN 3-INCH DIAMETER)  (INCH OR LARGER SCREWTAPS CONNECTIONS COUTTING AND OFFSETTING HOUSE SERVICE WATER CONNECTIONS (EQUAL TO OR GREATER THAN 3-INCH DIAMETER)  (INCH OR LARGER SCREWTAPS CONNECTIONS (EQUAL TO OR GREATER THAN 3-INCH DIAMETER))   
   | E3.11VC EVALUATION OF QUANTITY  C3.11VC EVANISHING AND DELIVERING VARIOUS CASTINGS  C4.11EL WITHDRAWING AND REPLACING HOUSE SERVICES USING 1-1/2- INCH OR LARGER SCREW TAPS  C4.12COEG  CUTTING AND OFFSETTING HOUSE SERVICE WATER CONNECTIONS  (EQUAL TO OR GREATER THAN 3-INCH DIAMETER)   | 63.11VC FURNISHING AND DELIVERING HOUSE SERVICES USING 1-1/2- INCH OR LARGER SCREW TAPS  64.12COEG CUTTING AND OFFSETTING HOUSE SERVICE WATER CONNECTIONS  64.12COEG CUTTING AND OFFSETTING HOUSE SERVICE WATER CONNECTIONS  65.00  66.11CF  (IN FIGURES)  FOUNTING AND OFFSETTING HOUSE SERVICE WATER CONNECTIONS  (IN FIGURES)  FOUNTING AND OFFSETTING HOUSE SERVICE WATER CONNECTIONS  (IN FIGURES)  FOUNTING AND OFFSETTING HOUSE SERVICE WATER CONNECTIONS  (IN FIGURES)  FOUNTING AND OFFSETTING HOUSE SERVICE WATER CONNECTIONS  (IN FIGURES)  FOUNTING AND OFFSETTING HOUSE SERVICE WATER CONNECTIONS  (IN FIGURES)  FOUNTING AND OFFSETTING HOUSE SERVICE WATER CONNECTIONS  (IN FIGURES)  FOUNTING AND OFFSETTING HOUSE SERVICE WATER CONNECTIONS   
   | 63.11VC FURNISHING AND DELIVERING VARIOUSE SERVICES USING 1-1/2- inch or Larger Screw Taps 64.12COEG CUTTING AND OFFSETTING HOUSE SERVICE WATER CONNECTIONS COUTTING AND OFFSETTING HOUSE SERVICE WATE | ESTIMATE TIEM NUMBER AND DESCRIPTION  GRAUNMITHING AND DELIVERING VARIOUS CASTINGS  EVALUE  WITH DRAWING AND REPLACING HOUSE SERVICES USING 1-1/2- INCH OR LARGER SCREW TAPS  G4.12 COEG  CUTTING AND OFFSETTING HOUSE SERVICE WATER CONNECTIONS  ESTIMATE  FUNITE  TONIS  TONIS  TONIS  TONIS  TONIS  TONIS  TONIS  TONIS  TONIS  CUTTING AND OFFSETTING HOUSE SERVICE WATER CONNECTIONS  TO INTERPREPABLE TONIS  TO INTERPREPABLE  TO INTERPEDIATE  TO INTERPREPABLE  TO INT | 63.11VC FURNISHING AND DELIVERING VARIOUS CASTINGS FURNISHING AND REPLACING HOUSE SERVICES USING 1-1/2- INCH OR LARGER SCREW TAPS 64.12COEG CUTTING AND OFFSETTING HOUSE SERVICE WATER CONNECTIONS  64.12COEG CUTTING AND OFFSETTING HOUSE SERVICE WATER CONNECTIONS  64.12COEG CUTTING AND OFFSETTING HOUSE SERVICE WATER CONNECTIONS  65.11 (1) (1) (1) (1) (1) (1) (1) (1) (1) (  | ESTIMATE TIEM NUMBER AND DESCRIPTION  63.11VC FURNISHING AND DELIVERING VARIOUS CASTINGS FURNISHING AND DELIVERING VARIOUS CASTINGS  64.11EL WITHDRAWING AND REPLACING HOUSE SERVICES USING 1-1/2- INCH OR LARGER SCREW TAPS  64.12COEG  L.F.  (INSTINCT OF LONISH OF SCREW)  COFQUANTITY  TONIS  TONIS  TONIS  TONIS  TONIS  EACH  64.12COEG  L.F.  | ESTIMATE TEM NUMBER AND DESCRIPTION  GRALITEL  MITHORAWING AND REPLACING HOUSE SERVICES USING 1-1/2- INCH OR LARGER SCREW TAPS  64.12COEG  CONTRICT  CONTRICT  TONS  TONS  TONS  TONS  TONS  CONTRICT  FURITH  GOLIDARS  TONS  TONS  TONS  CONTRICT  FORTH CONTRICT  TONS  TONS  TONS  TONS  TONS  TONS  TONS  TONS  EACH  WITHORAWING AND REPLACING HOUSE SERVICES USING 1-1/2- INCH OR LARGER SCREW TAPS  64.12COEG  TONS  T | 63.11VC         TONS         FACH         CIN FIGURES)         FACH           64.12COEG         TEAN NUMBER and DELIVERING VARIOUS CASTINGS         5.00         EACH         FACH           64.12COEG         E4.12COEG         L.F.         L.F.   | 63.11VC TONS TONS TONS TONS TONS TONS TONS TONS   
  | ESTIMATE THEM NUMBER AND DESCRIPTION  GRAUNWITHING AND DELIVERING VARIOUS CASTINGS  FURNISHING AND DELIVERING VARIOUS CASTINGS  FURNISHING AND REPLACING HOUSE SERVICES USING 1-1/2- INCH OR LARGER SCREW TAPS  GA 1000000  EACH  FURNISH TO TONS  FOR QUANTIFIE  FOR THE FOR  | 63.11VC FURNISHING AND DELIVERING VARIOUS CASTINGS FURNISHING AND DELIVERING HOUSE SERVICES USING 1-1/2- INCH OR LARGER SCREW TAPS  ESTIMATE FUNIT FUN | ESCHWIE  |  |  |
| ESTIMATE BESTIMATE BESTIMA | 63.11VC         TEAM NUMBER and DESCRIPTION         GET QUANTITY         (NFGORRES)         F           63.11VC         FURNISHING AND DELIVERING VARIOUS CASTINGS         15.00         TONS         FACH           FURNISHING AND DELIVERING VARIOUS SERVICES USING 1-1/2- INCH OR LARGER SCREW TAPS         5.00         EACH         FACH           64.12COEG         CUTTING AND DEPSETTING HOUSE SERVICE WATER CONNECTIONS (EQUAL TO OR GREATER THAN 3-INCH DIAMETER)         10.00         L.F.         FACH           64.12ESEG         EXTENDING HOUSE SERVICE WATER CONNECTIONS (EQUAL TO OR GREATER THAN 3-INCH DIAMETER)         10.00         L.F.         FACH           64.12ESEG         EXTENDING HOUSE SERVICE WATER CONNECTIONS (EQUAL TO OR GREATER THAN 3-INCH DIAMETER)         3.00         EACH         FACH           64.13WC12         SERVICE WATER CONNECTIONS (EQUAL TO OR GREATER THAN 3-INCH DIAMETER)         S.00         EACH         FACH   | 63.11VC         TIEAM INUIMBER and DESCRIPTION         CF QUANTITY         UNIT         COTOLARS         CTS         CTS<  | ### CALLING AND DELIVERING VARIOUS CASTINGS  #### CALLING AND DELIVERING VARIOUS CASTINGS  ###################################   | ### CALLING HER AND DELIVERING VARIOUS CASTINGS  ### CALLIFL  WITH DRAWING AND DELIVERING HOUSE SERVICES USING 1-1/2-  INCH OR LARGER SCREW TAPS  ### CALLIE CONTING HOUSE SERVICE WATER CONNECTIONS  ### CALLIE CONTING AND OFFSETTING HOUSE SERVICE WATER CONNECTIONS  ### CALLIE CONTING HOUSE SERVICE WATER CONNECTIONS (EQUAL TO OR GREATER THAN 3-INCH DIAMETER)  ### CALLIE CONTING HOUSE SERVICE WATER CONNECTIONS (EQUAL TO OR GREATER THAN 3-INCH DIAMETER)  ### CALLIE CONTING HOUSE SERVICE WATER CONNECTIONS (EQUAL TO OR GREATER THAN 3-INCH DIAMETER)  ### CALLIE CONTING HOUSE SERVICE WATER CONNECTIONS (EQUAL TO OR GREATER THAN 3-INCH DIAMETER)  ### CALLIE CONTING HOUSE SERVICE WATER CONNECTIONS (EQUAL TO OR GREATER THAN 3-INCH DIAMETER)  ### CALLIE CONTING HOUSE SERVICE WATER CONNECTIONS (EQUAL TO OR GREATER THAN 3-INCH DIAMETER)  ### CALLIE CONTING HOUSE SERVICE WATER CONNECTIONS (EQUAL TO OR GREATER THAN 3-INCH DIAMETER)  ### CALLIE CONTING HOUSE SERVICE WATER CONNECTIONS (EQUAL TO OR GREATER THAN 3-INCH DIAMETER)  ### CALLIE CONTING HOUSE SERVICE WATER CONNECTIONS (EQUAL TO OR GREATER THAN 3-INCH DIAMETER)  ### CALLIE CONTING HOUSE SERVICE WATER CONNECTIONS (EQUAL TO OR GREATER THAN 3-INCH DIAMETER)   | ### CALLYC  ### CALLYC  ### FIGURES  ### FI | ### CALLYC  FURNISHING AND DELIVERING VARIOUS CASTINGS  64.11EL  WITHDRAWING AND DELIVERING HOUSE SERVICES USING 1-1/2- INCH OR LARGER SCREW TAPS  64.12COPEG  CUTTING AND OFFSETTING HOUSE SERVICE WATER CONNECTIONS  (EQUAL TO OR GREATER THAN 3-INCH DIAMETER)  64.12ESEG  ESTIMATE  (INCH OR LARGER SCREW TAPS  GALLIESEEG  CUTTING AND OFFSETTING HOUSE SERVICE WATER CONNECTIONS  (EQUAL TO OR GREATER THAN 3-INCH DIAMETER)  64.12ESEG  EXTENDING HOUSE SERVICE WATER CONNECTIONS (EQUAL TO OR GREATER THAN 3-INCH DIAMETER)  EXTENDING HOUSE SERVICE WATER CONNECTIONS (EQUAL TO OR GREATER THAN 3-INCH DIAMETER)  EXTENDING HOUSE SERVICE WATER CONNECTIONS (EQUAL TO OR GREATER THAN 3-INCH DIAMETER)  | ### CASHIMATE ### CASHIMATE #### CASHIMATE ####################################   
  | CA.11EL WITHDRAWING AND DELIVERING VARIOUS CASTINGS  64.12COEG CUTTING AND OFFSETTING HOUSE SERVICE WATER CONNECTIONS (EQUAL TO OR GREATER THAN 3-INCH DIAMETER)  64.12ESEG EXTENDING HOUSE SERVICE WATER CONNECTIONS (EQUAL TO OR GREATER THAN 3-INCH DIAMETER)  64.12ESEG EXTENDING HOUSE SERVICE WATER CONNECTIONS (EQUAL TO OR GREATER THAN 3-INCH DIAMETER)  64.12ESEG  FERTING HOUSE SERVICE WATER CONNECTIONS (EQUAL TO OR GREATER THAN 3-INCH DIAMETER)  | CALTING AND DELIVERING VARIOUSE SERVICE WATER CONNECTIONS (EQUAL TO OR GREATER THAN 3-INCH DIAMETER)  64.12ESEG  ITEM NUMBER and DESCRIPTION (CASTINGS)  65.00  FOR TONS  FUNDS  FOR MATER CONNECTIONS  GALVANTHOR AND OFFSETTING HOUSE SERVICE WATER CONNECTIONS  FOR MATERIAL CONNECTIONS (EQUAL TO OR GREATER THAN 3-INCH DIAMETER)  64.12ESEG  EXEMPLIAN 3 INCH DIAMETER CONNECTIONS (EQUAL TO OR GREATER THAN 3-INCH DIAMETER)  FOR MATERIAL CONNECTIONS (EQUAL TO OR GREATER THAN 3-INCH DIAMETER)  FOR MATERIAL CONNECTIONS (EQUAL TO OR GREATER THAN 3-INCH DIAMETER)  FOR MATERIAL CONNECTIONS (EQUAL TO OR GREATER THAN 3-INCH DIAMETER)   | HEAN NUMBER AND DESCRIPTION  63.11VC FURNISHING AND DELIVERING VARIOUS CASTINGS  64.11EL WITHDRAWING AND REPLACING HOUSE SERVICES USING 1-1/2- INCH OR LARGER SCREW TAPS  64.12ESEG  64.12ESEG  64.12ESEG  CUTTING HOUSE SERVICE WATER CONNECTIONS  64.12ESEG  CUTTING HOUSE SERVICE WATER CONNECTIONS (EQUAL TO OR GREATER THAN 3-INCH DIAMETER)  64.12ESEG  CUTING HOUSE SERVICE WATER CONNECTIONS (EQUAL TO OR GREATER THAN 3-INCH DIAMETER)  64.12ESEG  CUTING HOUSE SERVICE WATER CONNECTIONS (EQUAL TO OR GREATER THAN 3-INCH DIAMETER)  64.12ESEG  CUTING HOUSE SERVICE WATER CONNECTIONS (EQUAL TO OR GREATER THAN 3-INCH DIAMETER)  | COUTING AND OFFSETTING HOUSE SERVICE WATER CONNECTIONS  CALLE  CHEMINATE  CALLANTE  CALLANTE  CHANGE AND DELIVERING VARIOUS CASTINGS  CALLIEL  WITHDRAWING AND REPLACING HOUSE SERVICES USING 1-1/2- INCH OR LARGERS SCREW TAPS  CALTING AND OFFSETTING HOUSE SERVICE WATER CONNECTIONS  (EQUAL TO OR GREATER THAN 3-INCH DIAMETER)  CALTING AND OFFSETTING HOUSE SERVICE WATER CONNECTIONS  (EQUAL TO OR GREATER THAN 3-INCH DIAMETER)  CALTING AND OFFSETTING HOUSE SERVICE WATER CONNECTIONS  (EQUAL TO OR GREATER THAN 3-INCH DIAMETER)  CALTING AND OFFSETTING HOUSE SERVICE WATER CONNECTIONS  (EQUAL TO OR GREATER THAN 3-INCH DIAMETER)  CALTING AND OFFSETTING HOUSE SERVICE WATER CONNECTIONS  (EQUAL TO OR GREATER THAN 3-INCH DIAMETER)  CALTING AND OFFSETTING HOUSE SERVICE WATER CONNECTIONS  (EQUAL TO OR GREATER THAN 3-INCH DIAMETER)  | CALTING AND OFFSETTING HOUSE SERVICE WATER CONNECTIONS  CALTING AND OFFSETTING HOUSE S   
   
   | ESTINATE  (IN FIGURES)  (S3.11VC  FURNISHING AND DELIVERING VARIOUS CASTINGS  (HANDRAWING AND REPLACING HOUSE SERVICES USING 1-1/2-INCH OR LARGER SCREW TAPS  (EQUAL TO OR GREATER THAN 3-INCH DIAMETER)  (A4.12EOFG  CUTTING AND OFFSETTING HOUSE SERVICE WATER CONNECTIONS (EQUAL TO OR GREATER THAN 3-INCH DIAMETER)  (A4.12EOFG  CUTTING AND OFFSETTING HOUSE SERVICE WATER CONNECTIONS (EQUAL TO OR GREATER THAN 3-INCH DIAMETER)   | 63.11VC FURNISHING AND DELIVERING VARIOUS CASTINGS 64.11EL WITTHDRAWING AND REPLACING HOUSE SERVICES USING 1-1/2- INCH OR LARGER SCREW TAPS 64.12COEG CUTTING AND OFFSETTING HOUSE SERVICE WATER CONNECTIONS (EQUAL TO OR GREATER THAN 3-INCH DIAMETER))   | 63.11VC FURNISHING AND DELIVERING VARIOUS CASTINGS 64.11EL WITHDRAWING AND DELIVERING HOUSE SERVICES USING 1-1/2- INCH OR LARGER SCREW TAPS 64.12COEG CUTTING AND OFFSETTING HOUSE SERVICE WATER CONNECTIONS (EQUAL TO OR GREATER THAN 3-INCH DIAMETER)  | ESTIMATE THEM NUMBER and DESCRIPTION  63.11VC FURNISHING AND DELIVERING VARIOUS CASTINGS  64.11EL WITTHDRAWING AND DELIVERING HOUSE SERVICE WATER CONNECTIONS  15.00  16.00 
16.00  16.0  | ESTINATE ENTING AND DELIVERING VARIOUSE SERVICES USING 1-1/2- INCH OR LARGER SCREWTAPS  64.12COEG  CUTTING AND OFFSETTING HOUSE SERVICE WATER CONNECTIONS  (EQUAL TO OR GREATER THAN 3-INCH DIAMETER)  (INCH OR LARGER SCREWTAPS CONNECTIONS COUTTING AND OFFSETTING HOUSE SERVICE WATER CONNECTIONS (EQUAL TO OR GREATER THAN 3-INCH DIAMETER)  (INCH OR LARGER SCREWTAPS CONNECTIONS (EQUAL TO OR GREATER THAN 3-INCH DIAMETER))   
   | E3.11VC EVALUATION OF QUANTITY  C3.11VC EVANISHING AND DELIVERING VARIOUS CASTINGS  C4.11EL WITHDRAWING AND REPLACING HOUSE SERVICES USING 1-1/2- INCH OR LARGER SCREW TAPS  C4.12COEG  CUTTING AND OFFSETTING HOUSE SERVICE WATER CONNECTIONS  (EQUAL TO OR GREATER THAN 3-INCH DIAMETER)   | 63.11VC FURNISHING AND DELIVERING HOUSE SERVICES USING 1-1/2- INCH OR LARGER SCREW TAPS  64.12COEG CUTTING AND OFFSETTING HOUSE SERVICE WATER CONNECTIONS  64.12COEG CUTTING AND OFFSETTING HOUSE SERVICE WATER CONNECTIONS  65.00  66.11CF  (IN FIGURES)  FOUNTING AND OFFSETTING HOUSE SERVICE WATER CONNECTIONS  (IN FIGURES)  FOUNTING AND OFFSETTING HOUSE SERVICE WATER CONNECTIONS  (IN FIGURES)  FOUNTING AND OFFSETTING HOUSE SERVICE WATER CONNECTIONS  (IN FIGURES)  FOUNTING AND OFFSETTING HOUSE SERVICE WATER CONNECTIONS  (IN FIGURES)  FOUNTING AND OFFSETTING HOUSE SERVICE WATER CONNECTIONS  (IN FIGURES)  FOUNTING AND OFFSETTING HOUSE SERVICE WATER CONNECTIONS  (IN FIGURES)  FOUNTING AND OFFSETTING HOUSE SERVICE WATER CONNECTIONS   
   | 63.11VC FURNISHING AND DELIVERING VARIOUSE SERVICES USING 1-1/2- inch or Larger Screw Taps 64.12COEG CUTTING AND OFFSETTING HOUSE SERVICE WATER CONNECTIONS COUTTING AND OFFSETTING HOUSE SERVICE WATE | ESTIMATE TIEM NUMBER AND DESCRIPTION  GRAUNMITHING AND DELIVERING VARIOUS CASTINGS  EVALUE  WITH DRAWING AND REPLACING HOUSE SERVICES USING 1-1/2- INCH OR LARGER SCREW TAPS  G4.12 COEG  CUTTING AND OFFSETTING HOUSE SERVICE WATER CONNECTIONS  ESTIMATE  FUNITE  TONIS  TONIS  TONIS  TONIS  TONIS  TONIS  TONIS  TONIS  TONIS  CUTTING AND OFFSETTING HOUSE SERVICE WATER CONNECTIONS  TO INTERPREPABLE TONIS  TO INTERPREPABLE  TO INTERPEDIATE  TO INTERPREPABLE  TO INT | 63.11VC FURNISHING AND DELIVERING VARIOUS CASTINGS FURNISHING AND REPLACING HOUSE SERVICES USING 1-1/2- INCH OR LARGER SCREW TAPS 64.12COEG CUTTING AND OFFSETTING HOUSE SERVICE WATER CONNECTIONS  64.12COEG CUTTING AND OFFSETTING HOUSE SERVICE WATER CONNECTIONS  64.12COEG CUTTING AND OFFSETTING HOUSE SERVICE WATER CONNECTIONS  65.11 (1) (1) (1) (1) (1) (1) (1) (1) (1) (  | ESTIMATE TIEM NUMBER AND DESCRIPTION  63.11VC FURNISHING AND DELIVERING VARIOUS CASTINGS FURNISHING AND DELIVERING VARIOUS CASTINGS  64.11EL WITHDRAWING AND REPLACING HOUSE SERVICES USING 1-1/2- INCH OR LARGER SCREW TAPS  64.12COEG  L.F.  (INSTINCT OF LONS)  EACH  EACH  EACH  EACH  EACH  WITHDRAWING AND REPLACING HOUSE SERVICES USING 1-1/2- INCH OR LARGER SCREW TAPS  EACH  WITHDRAWING AND REPLACING HOUSE SERVICES USING 1-1/2- INCH OR LARGER SCREW TAPS  | ESTIMATE TEM NUMBER AND DESCRIPTION  GRALITEL  MITHORAWING AND REPLACING HOUSE SERVICES USING 1-1/2- INCH OR LARGER SCREW TAPS  64.12COEG  CONTRICT  CONTRICT  TONS  TONS  TONS  TONS  TONS  CONTRICT  FURITH  GOLIDARS  TONS  TONS  TONS  CONTRICT  FORTH CONTRICT  TONS  TONS  TONS  TONS  TONS  TONS  TONS  TONS  EACH  WITHORAWING AND REPLACING HOUSE SERVICES USING 1-1/2- INCH OR LARGER SCREW TAPS  64.12COEG  TONS  T | 63.11VC         TONS         FACH         CIN FIGURES)         FACH           64.12COEG         TEAN NUMBER and DELIVERING VARIOUS CASTINGS         5.00         EACH         FACH           64.12COEG         E4.12COEG         L.F.         L.F.   | 63.11VC TONS TONS TONS TONS TONS TONS TONS TONS   
  | ESTIMATE THEM NUMBER AND DESCRIPTION  GRAUNWITHING AND DELIVERING VARIOUS CASTINGS  FURNISHING AND DELIVERING VARIOUS CASTINGS  FURNISHING AND REPLACING HOUSE SERVICES USING 1-1/2- INCH OR LARGER SCREW TAPS  GA 1000000  EACH  FURNISH TO TONS  FOR QUANTIFIE  FOR THE FOR  | 63.11VC FURNISHING AND DELIVERING VARIOUS CASTINGS FURNISHING AND DELIVERING HOUSE SERVICES USING 1-1/2- INCH OR LARGER SCREW TAPS  ESTIMATE FUNIT FUN | ESCHWIE  |  |  |
| ESTIMATE BESTIMATE BESTIMA | 63.11VC         TEAM NUMBER and DESCRIPTION         GET QUANTITY         (NFGORRES)         F           63.11VC         FURNISHING AND DELIVERING VARIOUS CASTINGS         15.00         TONS         FACH           FURNISHING AND DELIVERING VARIOUS SERVICES USING 1-1/2- INCH OR LARGER SCREW TAPS         5.00         EACH         FACH           64.12COEG         CUTTING AND DEPSETTING HOUSE SERVICE WATER CONNECTIONS (EQUAL TO OR GREATER THAN 3-INCH DIAMETER)         10.00         L.F.         FACH           64.12ESEG         EXTENDING HOUSE SERVICE WATER CONNECTIONS (EQUAL TO OR GREATER THAN 3-INCH DIAMETER)         10.00         L.F.         FACH           64.12ESEG         EXTENDING HOUSE SERVICE WATER CONNECTIONS (EQUAL TO OR GREATER THAN 3-INCH DIAMETER)         3.00         EACH         FACH           64.13WC12         SERVICE WATER CONNECTIONS (EQUAL TO OR GREATER THAN 3-INCH DIAMETER)         S.00         EACH         FACH   | 63.11VC         TIEAM INUIMBER and DESCRIPTION         CF QUANTITY         UNIT         COTOLARS         CTS         CTS<  | ### CALLING AND DELIVERING VARIOUS CASTINGS  #### CALLING AND DELIVERING VARIOUS CASTINGS  ###################################   | ### CALLING HER AND DELIVERING VARIOUS CASTINGS  ### CALLIFL  WITH DRAWING AND DELIVERING HOUSE SERVICES USING 1-1/2-  INCH OR LARGER SCREW TAPS  ### CALLIE CONTING HOUSE SERVICE WATER CONNECTIONS  ### CALLIE CONTING AND OFFSETTING HOUSE SERVICE WATER CONNECTIONS  ### CALLIE CONTING HOUSE SERVICE WATER CONNECTIONS (EQUAL TO OR GREATER THAN 3-INCH DIAMETER)  ### CALLIE CONTING HOUSE SERVICE WATER CONNECTIONS (EQUAL TO OR GREATER THAN 3-INCH DIAMETER)  ### CALLIE CONTING HOUSE SERVICE WATER CONNECTIONS (EQUAL TO OR GREATER THAN 3-INCH DIAMETER)  ### CALLIE CONTING HOUSE SERVICE WATER CONNECTIONS (EQUAL TO OR GREATER THAN 3-INCH DIAMETER)  ### CALLIE CONTING HOUSE SERVICE WATER CONNECTIONS (EQUAL TO OR GREATER THAN 3-INCH DIAMETER)  ### CALLIE CONTING HOUSE SERVICE WATER CONNECTIONS (EQUAL TO OR GREATER THAN 3-INCH DIAMETER)  ### CALLIE CONTING HOUSE SERVICE WATER CONNECTIONS (EQUAL TO OR GREATER THAN 3-INCH DIAMETER)  ### CALLIE CONTING HOUSE SERVICE WATER CONNECTIONS (EQUAL TO OR GREATER THAN 3-INCH DIAMETER)  ### CALLIE CONTING HOUSE SERVICE WATER CONNECTIONS (EQUAL TO OR GREATER THAN 3-INCH DIAMETER)  ### CALLIE CONTING HOUSE SERVICE WATER CONNECTIONS (EQUAL TO OR GREATER THAN 3-INCH DIAMETER)   | ### CALLYC  ### CALLYC  ### FIGURES  ### FI | ### CALLYC  FURNISHING AND DELIVERING VARIOUS CASTINGS  64.11EL  WITHDRAWING AND DELIVERING HOUSE SERVICES USING 1-1/2- INCH OR LARGER SCREW TAPS  64.12COPEG  CUTTING AND OFFSETTING HOUSE SERVICE WATER CONNECTIONS  (EQUAL TO OR GREATER THAN 3-INCH DIAMETER)  64.12ESEG  ESTIMATE  (INCH OR LARGER SCREW TAPS  GALLIESEEG  CUTTING AND OFFSETTING HOUSE SERVICE WATER CONNECTIONS  (EQUAL TO OR GREATER THAN 3-INCH DIAMETER)  64.12ESEG  EXTENDING HOUSE SERVICE WATER CONNECTIONS (EQUAL TO OR GREATER THAN 3-INCH DIAMETER)  EXTENDING HOUSE SERVICE WATER CONNECTIONS (EQUAL TO OR GREATER THAN 3-INCH DIAMETER)  EXTENDING HOUSE SERVICE WATER CONNECTIONS (EQUAL TO OR GREATER THAN 3-INCH DIAMETER)  | ### CASHIMATE ### CASHIMATE #### CASHIMATE ####################################   
  | CA.11EL WITHDRAWING AND DELIVERING VARIOUS CASTINGS  64.12COEG CUTTING AND OFFSETTING HOUSE SERVICE WATER CONNECTIONS (EQUAL TO OR GREATER THAN 3-INCH DIAMETER)  64.12ESEG EXTENDING HOUSE SERVICE WATER CONNECTIONS (EQUAL TO OR GREATER THAN 3-INCH DIAMETER)  64.12ESEG EXTENDING HOUSE SERVICE WATER CONNECTIONS (EQUAL TO OR GREATER THAN 3-INCH DIAMETER)  64.12ESEG  FERTING HOUSE SERVICE WATER CONNECTIONS (EQUAL TO OR GREATER THAN 3-INCH DIAMETER)  | CALTING AND DELIVERING VARIOUSE SERVICE WATER CONNECTIONS (EQUAL TO OR GREATER THAN 3-INCH DIAMETER)  64.12ESEG  ITEM NUMBER and DESCRIPTION (CASTINGS)  65.00  FOR TONS  FUNDS  FOR MATER CONNECTIONS  GALVANTHOR AND OFFSETTING HOUSE SERVICE WATER CONNECTIONS  FOR MATERIAL CONNECTIONS (EQUAL TO OR GREATER THAN 3-INCH DIAMETER)  64.12ESEG  EXEMPLIAN 3 INCH DIAMETER CONNECTIONS (EQUAL TO OR GREATER THAN 3-INCH DIAMETER)  FOR MATERIAL CONNECTIONS (EQUAL TO OR GREATER THAN 3-INCH DIAMETER)  FOR MATERIAL CONNECTIONS (EQUAL TO OR GREATER THAN 3-INCH DIAMETER)  FOR MATERIAL CONNECTIONS (EQUAL TO OR GREATER THAN 3-INCH DIAMETER)   | HEAN NUMBER AND DESCRIPTION  63.11VC FURNISHING AND DELIVERING VARIOUS CASTINGS  64.11EL WITHDRAWING AND REPLACING HOUSE SERVICES USING 1-1/2- INCH OR LARGER SCREW TAPS  64.12ESEG  64.12ESEG  64.12ESEG  CUTTING HOUSE SERVICE WATER CONNECTIONS  64.12ESEG  CUTTING HOUSE SERVICE WATER CONNECTIONS (EQUAL TO OR GREATER THAN 3-INCH DIAMETER)  64.12ESEG  CUTING HOUSE SERVICE WATER CONNECTIONS (EQUAL TO OR GREATER THAN 3-INCH DIAMETER)  64.12ESEG  CUTING HOUSE SERVICE WATER CONNECTIONS (EQUAL TO OR GREATER THAN 3-INCH DIAMETER)  64.12ESEG  CUTING HOUSE SERVICE WATER CONNECTIONS (EQUAL TO OR GREATER THAN 3-INCH DIAMETER)  | COUTING AND OFFSETTING HOUSE SERVICE WATER CONNECTIONS  CALLE  CHEMINATE  CALLANTE  CALLANTE  CHANGE AND DELIVERING VARIOUS CASTINGS  CALLIEL  WITHDRAWING AND REPLACING HOUSE SERVICES USING 1-1/2- INCH OR LARGERS SCREW TAPS  CALTING AND OFFSETTING HOUSE SERVICE WATER CONNECTIONS  (EQUAL TO OR GREATER THAN 3-INCH DIAMETER)  CALTING AND OFFSETTING HOUSE SERVICE WATER CONNECTIONS  (EQUAL TO OR GREATER THAN 3-INCH DIAMETER)  CALTING AND OFFSETTING HOUSE SERVICE WATER CONNECTIONS  (EQUAL TO OR GREATER THAN 3-INCH DIAMETER)  CALTING AND OFFSETTING HOUSE SERVICE WATER CONNECTIONS  (EQUAL TO OR GREATER THAN 3-INCH DIAMETER)  CALTING AND OFFSETTING HOUSE SERVICE WATER CONNECTIONS  (EQUAL TO OR GREATER THAN 3-INCH DIAMETER)  CALTING AND OFFSETTING HOUSE SERVICE WATER CONNECTIONS  (EQUAL TO OR GREATER THAN 3-INCH DIAMETER)  | CALTING AND OFFSETTING HOUSE SERVICE WATER CONNECTIONS  CALTING AND OFFSETTING HOUSE S   
   
   | ESTINATE  (IN FIGURES)  (S3.11VC  FURNISHING AND DELIVERING VARIOUS CASTINGS  (HANDRAWING AND REPLACING HOUSE SERVICES USING 1-1/2-INCH OR LARGER SCREW TAPS  (EQUAL TO OR GREATER THAN 3-INCH DIAMETER)  (A4.12EOFG  CUTTING AND OFFSETTING HOUSE SERVICE WATER CONNECTIONS (EQUAL TO OR GREATER THAN 3-INCH DIAMETER)  (A4.12EOFG  CUTTING AND OFFSETTING HOUSE SERVICE WATER CONNECTIONS (EQUAL TO OR GREATER THAN 3-INCH DIAMETER)   | 63.11VC FURNISHING AND DELIVERING VARIOUS CASTINGS 64.11EL WITTHDRAWING AND REPLACING HOUSE SERVICES USING 1-1/2- INCH OR LARGER SCREW TAPS 64.12COEG CUTTING AND OFFSETTING HOUSE SERVICE WATER CONNECTIONS (EQUAL TO OR GREATER THAN 3-INCH DIAMETER))   | 63.11VC FURNISHING AND DELIVERING VARIOUS CASTINGS 64.11EL WITHDRAWING AND DELIVERING HOUSE SERVICES USING 1-1/2- INCH OR LARGER SCREW TAPS 64.12COEG CUTTING AND OFFSETTING HOUSE SERVICE WATER CONNECTIONS (EQUAL TO OR GREATER THAN 3-INCH DIAMETER)  | ESTIMATE THEM NUMBER and DESCRIPTION  63.11VC FURNISHING AND DELIVERING VARIOUS CASTINGS  64.11EL WITTHDRAWING AND DELIVERING HOUSE SERVICE WATER CONNECTIONS  15.00  16.00 
16.00  16.0  | ESTINATE ENTING AND DELIVERING VARIOUSE SERVICES USING 1-1/2- INCH OR LARGER SCREWTAPS  64.12COEG  CUTTING AND OFFSETTING HOUSE SERVICE WATER CONNECTIONS  (EQUAL TO OR GREATER THAN 3-INCH DIAMETER)  (INCH OR LARGER SCREWTAPS CONNECTIONS COUTTING AND OFFSETTING HOUSE SERVICE WATER CONNECTIONS (EQUAL TO OR GREATER THAN 3-INCH DIAMETER)  (INCH OR LARGER SCREWTAPS CONNECTIONS (EQUAL TO OR GREATER THAN 3-INCH DIAMETER))   
   | E3.11VC EVALUATION OF QUANTITY  C3.11VC EVANISHING AND DELIVERING VARIOUS CASTINGS  C4.11EL WITHDRAWING AND REPLACING HOUSE SERVICES USING 1-1/2- INCH OR LARGER SCREW TAPS  C4.12COEG  CUTTING AND OFFSETTING HOUSE SERVICE WATER CONNECTIONS  (EQUAL TO OR GREATER THAN 3-INCH DIAMETER)   | 63.11VC FURNISHING AND DELIVERING HOUSE SERVICES USING 1-1/2- INCH OR LARGER SCREW TAPS  64.12COEG CUTTING AND OFFSETTING HOUSE SERVICE WATER CONNECTIONS  64.12COEG CUTTING AND OFFSETTING HOUSE SERVICE WATER CONNECTIONS  65.00  66.11CF  (IN FIGURES)  FOUNTING AND OFFSETTING HOUSE SERVICE WATER CONNECTIONS  (IN FIGURES)  FOUNTING AND OFFSETTING HOUSE SERVICE WATER CONNECTIONS  (IN FIGURES)  FOUNTING AND OFFSETTING HOUSE SERVICE WATER CONNECTIONS  (IN FIGURES)  FOUNTING AND OFFSETTING HOUSE SERVICE WATER CONNECTIONS  (IN FIGURES)  FOUNTING AND OFFSETTING HOUSE SERVICE WATER CONNECTIONS  (IN FIGURES)  FOUNTING AND OFFSETTING HOUSE SERVICE WATER CONNECTIONS  (IN FIGURES)  FOUNTING AND OFFSETTING HOUSE SERVICE WATER CONNECTIONS   
   | 63.11VC FURNISHING AND DELIVERING VARIOUSE SERVICES USING 1-1/2- inch or Larger Screw Taps 64.12COEG CUTTING AND OFFSETTING HOUSE SERVICE WATER CONNECTIONS COUTTING AND OFFSETTING HOUSE SERVICE WATE | ESTIMATE TIEM NUMBER AND DESCRIPTION  GRAUNMITHING AND DELIVERING VARIOUS CASTINGS  EVALUE  WITH DRAWING AND REPLACING HOUSE SERVICES USING 1-1/2- INCH OR LARGER SCREW TAPS  G4.12 COEG  CUTTING AND OFFSETTING HOUSE SERVICE WATER CONNECTIONS  ESTIMATE  FUNITE  TONIS  TONIS  TONIS  TONIS  TONIS  TONIS  TONIS  TONIS  TONIS  CUTTING AND OFFSETTING HOUSE SERVICE WATER CONNECTIONS  TO INTERPREPABLE TONIS  TO INTERPREPABLE  TO INTERPEDIATE  TO INTERPREPABLE  TO INT | 63.11VC FURNISHING AND DELIVERING VARIOUS CASTINGS FURNISHING AND REPLACING HOUSE SERVICES USING 1-1/2- INCH OR LARGER SCREW TAPS 64.12COEG CUTTING AND OFFSETTING HOUSE SERVICE WATER CONNECTIONS  64.12COEG CUTTING AND OFFSETTING HOUSE SERVICE WATER CONNECTIONS  64.12COEG CUTTING AND OFFSETTING HOUSE SERVICE WATER CONNECTIONS  65.11 (1) (1) (1) (1) (1) (1) (1) (1) (1) (  | ESTIMATE TIEM NUMBER AND DESCRIPTION  63.11VC FURNISHING AND DELIVERING VARIOUS CASTINGS FURNISHING AND DELIVERING VARIOUS CASTINGS  64.11EL WITHDRAWING AND REPLACING HOUSE SERVICES USING 1-1/2- INCH OR LARGER SCREW TAPS  64.12COEG  L.F.  (INSTINCT OF LONS)  EACH  EACH  EACH  EACH  EACH  WITHDRAWING AND REPLACING HOUSE SERVICES USING 1-1/2- INCH OR LARGER SCREW TAPS  EACH  WITHDRAWING AND REPLACING HOUSE SERVICES USING 1-1/2- INCH OR LARGER SCREW TAPS  | ESTIMATE TEM NUMBER AND DESCRIPTION  GRALITEL  MITHORAWING AND REPLACING HOUSE SERVICES USING 1-1/2- INCH OR LARGER SCREW TAPS  64.12COEG  CONTRICT  CONTRICT  TONS  TONS  TONS  TONS  TONS  CONTRICT  FURITH  GOLIDARS  TONS  TONS  TONS  CONTRICT  FORTH CONTRICT  TONS  TONS  TONS  TONS  TONS  TONS  TONS  TONS  EACH  WITHORAWING AND REPLACING HOUSE SERVICES USING 1-1/2- INCH OR LARGER SCREW TAPS  64.12COEG  TONS  T | 63.11VC         TONS         FACH         CIN FIGURES)         FACH           64.12COEG         TEAN NUMBER and DELIVERING VARIOUS CASTINGS         5.00         EACH         FACH           64.12COEG         E4.12COEG         L.F.         L.F.   | 63.11VC TONS TONS TONS TONS TONS TONS TONS TONS   
  | ESTIMATE THEM NUMBER AND DESCRIPTION  GRAUNWITHING AND DELIVERING VARIOUS CASTINGS  FURNISHING AND DELIVERING VARIOUS CASTINGS  FURNISHING AND REPLACING HOUSE SERVICES USING 1-1/2- INCH OR LARGER SCREW TAPS  GA 1000000  EACH  FURNISH TO TONS  FOR QUANTIFIE  FOR THE FOR  | 63.11VC FURNISHING AND DELIVERING VARIOUS CASTINGS FURNISHING AND DELIVERING HOUSE SERVICES USING 1-1/2- INCH OR LARGER SCREW TAPS  ESTIMATE FUNIT FUN | ESCHWIE  |  |  |
| CB3.11VC  CB3.11 | 63.11VC FURNISHING AND DELIVERING HOUSE SERVICE USING 1-1/2.  64.12ESEG EXTENDIA HOUSE SERVICE WATER CONNECTIONS EACH WITHDRAWING AND DESERVICE WATER CONNECTIONS EQUAL TO OR GREATER THAN 3-INCH DIAMETER) 64.12ESEG EXTENDIA HOUSE SERVICE WATER CONNECTIONS EQUAL TO OR GREATER THAN 3-INCH DIAMETER) 64.12ESEG EXTENDIA HOUSE SERVICE WATER CONNECTIONS EQUAL TO OR GREATER THAN 3-INCH DIAMETER) 64.12ESEG EXTENDIA HOUSE SERVICE WATER CONNECTIONS EQUAL TO OR GREATER THAN 3-INCH DIAMETER) 64.13ESEG EXTENDIA HOUSE SERVICE WATER CONNECTIONS GREATER THAN 3-INCH DIAMETER) FURNISHING, DELIVERING AND INSTALLING WET CONNECTION SLEVE ON 12-INCH WATER MAIN PIPE WITH VARIOUS OUTLETS  FURNISHING, DELIVERING AND INSTALLING WET CONNECTION SLEVE ON 12-INCH WATER MAIN PIPE WITH VARIOUS OUTLETS   | 63.11VC         TIEAM NUMBER and DESCRIPTION         CF QUAMTITY         UNIT         COLUMNS         CTS         F           63.11VC         FURNISHING AND DELIVERING VARIOUS CASTINGS         15.00         TONS         TONS         CACH         COLUMNS  | ### CENTING AND DELIVERING HOUSE SERVICES USING 1-1/2- INCH OR LARGER SCREW TAPS  #### CA11 INCH OR LARGER SCREW TAPS INCH OR LARGER SCREW TAPS  ###################################   | ### CALLING AND DELIVERING VARIOUS CASTINGS  #### CALLIFL  WITH DAWNING AND DELIVERING VARIOUS CASTINGS  ###################################   | CBS.11VC         TEAM INVIMIBER and DESCRIPTION         15.00         TONS         (NINT DOUGH STATE)  | ### CALLYCE FURNISHING AND DELIVERING HOUSE SERVICES USING 1-1/2- INCH OR LARGER SCREW TAPS  64.12COPEG CULTING AND OFFSETTING HOUSE SERVICE WATER CONNECTIONS  64.12ESEG  ESTIMATE  (INCH OR LARGER SCREW TAPS INCH OR LARGER SCREW TAPS  64.12ESEG  EACH WITHORAWING AND OFFSETTING HOUSE SERVICE WATER CONNECTIONS  (EQUAL TO OR GREATER THAN 3-INCH DIAMETER)  64.12ESEG  EXTENDING HOUSE SERVICE WATER CONNECTIONS (EQUAL TO OR GREATER THAN 3-INCH DIAMETER)  EXTENDING HOUSE SERVICE WATER CONNECTIONS (EQUAL TO OR GREATER THAN 3-INCH DIAMETER)  EXTENDING HOUSE SERVICE WATER CONNECTIONS (EQUAL TO OR GREATER THAN 3-INCH DIAMETER)   | ### CASTINATION OF GUANTIFIC CONTRING AND DELIVERING HOUSE SERVICE WATER CONNECTIONS (EQUAL TO OR GREATER THAN 3-INCH DIAMETER) 
#### CASTINATION OF SERVICE WATER CONNECTIONS (EQUAL TO OR GREATER THAN 3-INCH DIAMETER)  ###################################   | CA.11EL WITHDRAWING AND DELIVERING VARIOUS CASTINGS  64.12COEG CUTTING AND OFFSETTING HOUSE SERVICE WATER CONNECTIONS (EQUAL TO OR GREATER THAN 3-INCH DIAMETER)  64.12ESEG EXTENDING HOUSE SERVICE WATER CONNECTIONS (EQUAL TO OR GREATER THAN 3-INCH DIAMETER)  64.12ESEG EXTENDING HOUSE SERVICE WATER CONNECTIONS (EQUAL TO OR GREATER THAN 3-INCH DIAMETER)  64.12ESEG  FOR CHARGEN SERVICE WATER CONNECTIONS (EQUAL TO OR GREATER THAN 3-INCH DIAMETER)  | CALTING AND DELIVERING VARIOUSE SERVICE WATER CONNECTIONS (FOUR TO OR GREATER THAN 3-INCH DIAMETER)  64.12ESEG  ITEM NUMBER OR LESS (INTERNATIONS)  FOR THE LONG TO OR GREATER THAN 3-INCH DIAMETER)  64.12ESEG  EXTRIBUTION OF SERVICE WATER CONNECTIONS (EQUAL TO OR GREATER THAN 3-INCH DIAMETER)  FOR THE LONG TO OR GREATER THAN 3-INCH DIAMETER)  FOR THE LONG TO OR GREATER THAN 3-INCH DIAMETER)  FOR THE LONG TO OR GREATER THAN 3-INCH DIAMETER)  FOR THE LONG TO OR GREATER THAN 3-INCH DIAMETER)  FOR THE LONG TO OR GREATER THAN 3-INCH DIAMETER)  FOR THE LONG TO OR GREATER THAN 3-INCH DIAMETER)  FOR THE LONG TO OR GREATER THAN 3-INCH DIAMETER)  | CUTTING AND OFFSETTING HOUSE SERVICE VARIER (CUTTING AND OFFSETTING HOUSE SERVICE WATER CONNECTIONS (EQUAL TO OR GREATER THAN 3-INCH DIAMETER)  ESTIMATE  (UNITED AND THE CONNECTIONS (EQUAL TO OR GREATER THAN 3-INCH DIAMETER)  EXEMPLE (CONTING HOUSE SERVICE WATER CONNECTIONS (EQUAL TO OR GREATER THAN 3-INCH DIAMETER)  EXTENDING HOUSE SERVICE WATER CONNECTIONS (EQUAL TO OR GREATER THAN 3-INCH DIAMETER)  EXTENDING HOUSE SERVICE WATER CONNECTIONS (EQUAL TO OR GREATER THAN 3-INCH DIAMETER)  EXTENDING HOUSE SERVICE WATER CONNECTIONS (EQUAL TO OR GREATER THAN 3-INCH DIAMETER)  EXTENDING HOUSE SERVICE WATER CONNECTIONS (EQUAL TO OR GREATER THAN 3-INCH DIAMETER)  | COUTING AND OFFSETTING HOUSE SERVICE WATER CONNECTIONS  CALLEC  CHEMINATE  CALLINIT  CALLINIT  COUTING AND DELIVERING VARIOUS CASTINGS  CALLIEL  WITHDRAWING AND REPLACING HOUSE SERVICES USING 1-1/2- INCH OR LARGER SCREW TAPS  CALTING AND OFFSETTING HOUSE SERVICE WATER CONNECTIONS  (EQUAL TO OR GREATER THAN 3-INCH DIAMETER)  CALTING AND OFFSETTING HOUSE SERVICE WATER CONNECTIONS  (EQUAL TO OR GREATER THAN 3-INCH DIAMETER)  CALTING AND OFFSETTING HOUSE SERVICE WATER CONNECTIONS  (EQUAL TO OR GREATER THAN 3-INCH DIAMETER)  CALTING AND OFFSETTING HOUSE SERVICE WATER CONNECTIONS  (EQUAL TO OR GREATER THAN 3-INCH DIAMETER)  CALTING AND OFFSETTING HOUSE SERVICE WATER CONNECTIONS  (EQUAL TO OR GREATER THAN 3-INCH DIAMETER)  CALTING AND OFFSETTING HOUSE SERVICE WATER CONNECTIONS  (EQUAL TO OR GREATER THAN 3-INCH DIAMETER)   | CE3.11VC FURNISHING AND DELIVERING VARIOUS CASTINGS FURNISHING AND DELIVERING HOUSE SERVICES USING 1-1/2- INCH OR
LARGER SCREW TAPS CUTTING AND OFFSETTING HOUSE SERVICE WATER CONNECTIONS FEQUAL TO OR GREATER THAN 3-INCH DIAMETER)  64.12ESEG  CLIEN COUNTY CO  
  | ESTINATE TEM NUMBER and DESCRIPTION  63.11VC FURNISHING AND DELIVERING VARIOUS CASTINGS FURNISHING AND DELIVERING VARIOUS CASTINGS  64.11EL WITHDRAWING AND REPLACING HOUSE SERVICES USING 1-1/2- INCH OR LARGER SCREW TAPS  64.12COEG CUTTING AND OFFSETTING HOUSE SERVICE WATER CONNECTIONS (EQUAL TO OR GREATER THAN 3-INCH DIAMETER)  64.12FSFG  10.00  10.00  10.00  11.00  10.0 | ### CONTING AND DELIVERING HOUSE SERVICES USING 1-1/2-    CUMMITTY   | 63.11VC FURNISHING AND DELIVERING VARIOUS CASTINGS 64.11EL WITHDRAWING AND PEPLACING HOUSE SERVICES USING 1-1/2- INCH OR LARGER SCREW TAPS CUTTING AND OFFSETTING HOUSE SERVICE WATER CONNECTIONS (EQUAL TO OR GREATER THAN 3-INCH DIAMETER)   | ESTINATE TIEM NUMBER and DESCRIPTION  63.11VC FURNISHING AND DELIVERING VARIOUS CASTINGS  64.11EL WITTHDRAWING AND DELIVERING HOUSE SERVICES USING 1-1/2-INCH OR LARGER SCREW TAPS  64.12COEG CUTTING AND OFFSETTING HOUSE SERVICE WATER CONNECTIONS (EQUAL TO OR GREATER THAN 3-INCH DIAMETER)  65.00  CL.F.  (INTERNING HOUSE SERVICE WATER CONNECTIONS (EQUAL TO OR GREATER THAN 3-INCH DIAMETER)  
   | ESTINATE ESTINATE ESTINATE UNIT (INFIGURES)   
  | E3.11VC E4.11EL WITHDRAWING AND DELIVERING HOUSE SERVICE USING 1-1/2- INCH OR LARGER SCREW TAPS CUTTING AND OFFSETTING HOUSE SERVICE WATER CONNECTIONS  CUTTING AND OFFSETTING HOUSE SERVICE WATER CONNECTIONS  (EQUAL TO OR GREATER THAN 3-INCH DIAMETER)  (IN FIGURAL TO OR GREATER THAN 3-INCH DIAMETER)  (IN FIGURAL TO OR GREATER THAN 3-INCH DIAMETER)   | 63.11VC EURINISHING AND DELIVERING HOUSE SERVICES USING 1-1/2-  WITHDRAWING AND OFFSETTING HOUSE SERVICE WATER CONNECTIONS  64.12COEG  CUTTING AND OFFSETTING HOUSE SERVICE WATER CONNECTIONS  GEOLAL TO OR GREATER THAN 3-INCH DIAMETER)  ESCHWATER  OF QUANTIFF  TONS  | 63.11VC FURNISHING AND DELIVERING VARIOUSE SERVICES USING 1-1/2- INCH OR LARGER SCREW TAPS  64.12COEG CUTTING AND OFFSETTING HOUSE SERVICE WATER CONNECTIONS  COUTTING AND OFFSETTING HOUSE SERVICE WATER CONNECTIONS  (INCH OR LARGER SCREW TAPS  COUTTING AND OFFSETTING HOUSE SERVICE WATER CONNECTIONS  (COUTTING AND OFFSETTING HOUSE SERVICE WATER CONNECTIONS  (COUTT | ESTIMATIE  TIEM NUMBER AND DELIVERING VARIOUS CASTINGS  FURNISHING AND DELIVERING VARIOUS CASTINGS  EVALUE  64.11EL  WITHDRAWING AND REPLACING HOUSE SERVICES USING 1-1/2- INCH OR LARGER SCREW TAPS  64.12COEG  CUTTING AND OFFSETTING HOUSE SERVICE WATER CONNECTIONS  COURTING AND OFFSETTING H | 63.11VC EURNISHING AND DELIVERING VARIOUS CASTINGS FURNISHING AND DELIVERING HOUSE SERVICES USING 1-1/2- INCH OR LARGER SCREW TAPS 64.12COEG CUTTING AND OFFSETTING HOUSE SERVICE WATER CONNECTIONS  64.12COEG CUTTING AND OFFSETTING HOUSE SERVICE WATER CONNECTIONS  64.12COEG CUTTING AND OFFSETTING HOUSE SERVICE WATER CONNECTIONS  65.11   
   | 63.11VC TONS TONS TONS TONS CTS CONTRIBUTION TONS CTS CTS CTS CTS CTS CTS CTS CTS CTS CT   | ESTINATIE CONTEMNING BETWARD CASTINGS OF QUANTITY CONTEMNING AND DELIVERING VARIOUS CASTINGS 1.12COEG CASTINGS  | EAST INATE         CINETION           63.11VC         TONS         TONS         CTS  | 63.11VC TONS TONS TONS TONS TONS TONS TONS TONS  | 63.11VC FURNISHING AND DELIVERING VARIOUS CASTINGS FURNISHING AND REPLACING HOUSE SERVICES USING 1-1/2- INCH OR LARGER SCREW TAPS  64.11EL WITHDRAWING AND REPLACING HOUSE SERVICES USING 1-1/2- INCH OR LARGER SCREW TAPS   | 63.11VC FURNISHING AND DELIVERING VARIOUS CASTINGS FURNISHING AND REPLACING HOUSE SERVICES USING 1-1/2- INCH OR LARGER SCREW TAPS  ESTIMATE  OF QUANTIFITY  TONS TONS TONS FOR THE BOACH SERVICES USING 1-1/2- INCH OR LARGER SCREW TAPS   | ESUIMIE (INFOURES)   
   | ESTIMATE (INFIGURES))  |  |
| ESTIMATE BESTIMATE BESTIMA | 63.11VC         TEAM NUMBER and DESCRIPTION         GET QUANTITY         (NFGORRES)         F           63.11VC         FURNISHING AND DELIVERING VARIOUS CASTINGS         15.00         TONS         FACH           FURNISHING AND DELIVERING VARIOUS SERVICES USING 1-1/2- INCH OR LARGER SCREW TAPS         5.00         EACH         FACH           64.12COEG         CUTTING AND DEPSETTING HOUSE SERVICE WATER CONNECTIONS (EQUAL TO OR GREATER THAN 3-INCH DIAMETER)         10.00         L.F.         FACH           64.12ESEG         EXTENDING HOUSE SERVICE WATER CONNECTIONS (EQUAL TO OR GREATER THAN 3-INCH DIAMETER)         10.00         L.F.         FACH           64.12ESEG         EXTENDING HOUSE SERVICE WATER CONNECTIONS (EQUAL TO OR GREATER THAN 3-INCH DIAMETER)         3.00         EACH         FACH           64.13WC12         SERVICE WATER CONNECTIONS (EQUAL TO OR GREATER THAN 3-INCH DIAMETER)         S.00         EACH         FACH   | 63.11VC         TIEAM INUIMBER and DESCRIPTION         CF QUANTITY         UNIT         COTOLARS         CTS         CTS<  | ### CALLING AND DELIVERING VARIOUS CASTINGS  #### CALLING AND DELIVERING VARIOUS CASTINGS  ###################################   | ### CALLING HER AND DELIVERING VARIOUS CASTINGS  ### CALLIFL  WITH DRAWING AND DELIVERING HOUSE SERVICES USING 1-1/2-  INCH OR LARGER SCREW TAPS  ### CALLIE CONTING HOUSE SERVICE WATER CONNECTIONS  ### CALLIE CONTING AND OFFSETTING HOUSE SERVICE WATER CONNECTIONS  ### CALLIE CONTING HOUSE SERVICE WATER CONNECTIONS (EQUAL TO OR GREATER THAN 3-INCH DIAMETER)  ### CALLIE CONTING HOUSE SERVICE WATER CONNECTIONS (EQUAL TO OR GREATER THAN 3-INCH DIAMETER)  ### CALLIE CONTING HOUSE SERVICE WATER CONNECTIONS (EQUAL TO OR GREATER THAN 3-INCH DIAMETER)  ### CALLIE CONTING HOUSE SERVICE WATER CONNECTIONS (EQUAL TO OR GREATER THAN 3-INCH DIAMETER)  ### CALLIE CONTING HOUSE SERVICE WATER CONNECTIONS (EQUAL TO OR GREATER THAN 3-INCH DIAMETER)  ### CALLIE CONTING HOUSE SERVICE WATER CONNECTIONS (EQUAL TO OR GREATER THAN 3-INCH DIAMETER)  ### CALLIE CONTING HOUSE SERVICE WATER CONNECTIONS (EQUAL TO OR GREATER THAN 3-INCH DIAMETER)  ### CALLIE CONTING HOUSE SERVICE WATER CONNECTIONS (EQUAL TO OR GREATER THAN 3-INCH DIAMETER)  ### CALLIE CONTING HOUSE SERVICE WATER CONNECTIONS (EQUAL TO OR GREATER THAN 3-INCH DIAMETER)  ### CALLIE CONTING HOUSE SERVICE WATER CONNECTIONS (EQUAL TO OR GREATER THAN 3-INCH DIAMETER)   | ### CALLYC  ### CALLYC  ### FIGURES  ### FI | ### CALLYC  FURNISHING AND DELIVERING VARIOUS CASTINGS  64.11EL  WITHDRAWING AND DELIVERING HOUSE SERVICES USING 1-1/2- INCH OR LARGER SCREW TAPS  64.12COPEG  CUTTING AND OFFSETTING HOUSE SERVICE WATER CONNECTIONS  (EQUAL TO OR GREATER THAN 3-INCH DIAMETER)  64.12ESEG  ESTIMATE  (INCH OR LARGER SCREW TAPS  GALLIESEEG  CUTTING AND OFFSETTING HOUSE SERVICE WATER CONNECTIONS  (EQUAL TO OR GREATER THAN 3-INCH DIAMETER)  64.12ESEG  EXTENDING HOUSE SERVICE WATER CONNECTIONS (EQUAL TO OR GREATER THAN 3-INCH DIAMETER)  EXTENDING HOUSE SERVICE WATER CONNECTIONS (EQUAL TO OR GREATER THAN 3-INCH DIAMETER)  EXTENDING HOUSE SERVICE WATER CONNECTIONS (EQUAL TO OR GREATER THAN 3-INCH DIAMETER)  | ### CASHIMATE ### CASHIMATE #### CASHIMATE ####################################   
  | CA.11EL WITHDRAWING AND DELIVERING VARIOUS CASTINGS  64.12COEG CUTTING AND OFFSETTING HOUSE SERVICE WATER CONNECTIONS (EQUAL TO OR GREATER THAN 3-INCH DIAMETER)  64.12ESEG EXTENDING HOUSE SERVICE WATER CONNECTIONS (EQUAL TO OR GREATER THAN 3-INCH DIAMETER)  64.12ESEG EXTENDING HOUSE SERVICE WATER CONNECTIONS (EQUAL TO OR GREATER THAN 3-INCH DIAMETER)  64.12ESEG  65.11F.  66.12COEG  66.12ESEG  10.00 | CALTING AND DELIVERING VARIOUSE SERVICE WATER CONNECTIONS (EQUAL TO OR GREATER THAN 3-INCH DIAMETER)  64.12ESEG  ITEM NUMBER and DESCRIPTION (CASTINGS)  65.00  FOR TONS  FUNDS  FOR MATER CONNECTIONS  GALVANTHOR AND OFFSETTING HOUSE SERVICE WATER CONNECTIONS  FOR MATERIAL CONNECTIONS (EQUAL TO OR GREATER THAN 3-INCH DIAMETER)  64.12ESEG  EXEMPLIAN 3 INCH DIAMETER CONNECTIONS (EQUAL TO OR GREATER THAN 3-INCH DIAMETER)  FOR MATERIAL CONNECTIONS (EQUAL TO OR GREATER THAN 3-INCH DIAMETER)  FOR MATERIAL CONNECTIONS (EQUAL TO OR GREATER THAN 3-INCH DIAMETER)  FOR MATERIAL CONNECTIONS (EQUAL TO OR GREATER THAN 3-INCH DIAMETER)   | HEAN NUMBER AND DESCRIPTION  63.11VC FURNISHING AND DELIVERING VARIOUS CASTINGS  64.11EL WITHDRAWING AND REPLACING HOUSE SERVICES USING 1-1/2- INCH OR LARGER SCREW TAPS  64.12ESEG  64.12ESEG  64.12ESEG  CUTTING HOUSE SERVICE WATER CONNECTIONS  64.12ESEG  CUTTING HOUSE SERVICE WATER CONNECTIONS (EQUAL TO OR GREATER THAN 3-INCH DIAMETER)  64.12ESEG  CUTING HOUSE SERVICE WATER CONNECTIONS (EQUAL TO OR GREATER THAN 3-INCH DIAMETER)  64.12ESEG  CUTING HOUSE SERVICE WATER CONNECTIONS (EQUAL TO OR GREATER THAN 3-INCH DIAMETER)  64.12ESEG  CUTING HOUSE SERVICE WATER CONNECTIONS (EQUAL TO OR GREATER THAN 3-INCH DIAMETER)  | COUTING AND OFFSETTING HOUSE SERVICE WATER CONNECTIONS  CALLE  CHEMINATE  CALLANTE  CALLANTE  CHANGE AND DELIVERING VARIOUS CASTINGS  CALLIEL  WITHDRAWING AND REPLACING HOUSE SERVICES USING 1-1/2- INCH OR LARGERS SCREW TAPS  CALTING AND OFFSETTING HOUSE SERVICE WATER CONNECTIONS  (EQUAL TO OR GREATER THAN 3-INCH DIAMETER)  CALTING AND OFFSETTING HOUSE SERVICE WATER CONNECTIONS  (EQUAL TO OR GREATER THAN 3-INCH DIAMETER)  CALTING AND OFFSETTING HOUSE SERVICE WATER CONNECTIONS  (EQUAL TO OR GREATER THAN 3-INCH DIAMETER)  CALTING AND OFFSETTING HOUSE SERVICE WATER CONNECTIONS  (EQUAL TO OR GREATER THAN 3-INCH DIAMETER)  CALTING AND OFFSETTING HOUSE SERVICE WATER CONNECTIONS  (EQUAL TO OR GREATER THAN 3-INCH DIAMETER)  CALTING AND OFFSETTING HOUSE SERVICE WATER CONNECTIONS  (EQUAL TO OR GREATER THAN 3-INCH DIAMETER)  | CALTING AND OFFSETTING HOUSE SERVICE WATER CONNECTIONS  CALTING AND OFFSETTING HOUSE S   
   
   | ESTINATE  (IN FIGURES)  (S3.11VC  FURNISHING AND DELIVERING VARIOUS CASTINGS  (HANDRAWING AND REPLACING HOUSE SERVICES USING 1-1/2-INCH OR LARGER SCREW TAPS  (EQUAL TO OR GREATER THAN 3-INCH DIAMETER)  (A4.12EOFG  CUTTING AND OFFSETTING HOUSE SERVICE WATER CONNECTIONS (EQUAL TO OR GREATER THAN 3-INCH DIAMETER)  (A4.12EOFG  CUTTING AND OFFSETTING HOUSE SERVICE WATER CONNECTIONS (EQUAL TO OR GREATER THAN 3-INCH DIAMETER)   | 63.11VC FURNISHING AND DELIVERING VARIOUS CASTINGS 64.11EL WITTHDRAWING AND REPLACING HOUSE SERVICES USING 1-1/2- INCH OR LARGER SCREW TAPS 64.12COEG CUTTING AND OFFSETTING HOUSE SERVICE WATER CONNECTIONS (EQUAL TO OR GREATER THAN 3-INCH DIAMETER))   | 63.11VC FURNISHING AND DELIVERING VARIOUS CASTINGS 64.11EL WITHDRAWING AND DELIVERING HOUSE SERVICES USING 1-1/2- INCH OR LARGER SCREW TAPS 64.12COEG CUTTING AND OFFSETTING HOUSE SERVICE WATER CONNECTIONS (EQUAL TO OR GREATER THAN 3-INCH DIAMETER)  | ESTIMATE THEM NUMBER and DESCRIPTION  63.11VC FURNISHING AND DELIVERING VARIOUS CASTINGS  64.11EL WITTHDRAWING AND DELIVERING HOUSE SERVICE WATER CONNECTIONS  15.00  16.00 
16.00  16.0  | ESTINATE ENTING AND DELIVERING VARIOUSE SERVICES USING 1-1/2- INCH OR LARGER SCREWTAPS  64.12COEG  CUTTING AND OFFSETTING HOUSE SERVICE WATER CONNECTIONS  (EQUAL TO OR GREATER THAN 3-INCH DIAMETER)  (INCH OR LARGER SCREWTAPS CONNECTIONS COUTTING AND OFFSETTING HOUSE SERVICE WATER CONNECTIONS (EQUAL TO OR GREATER THAN 3-INCH DIAMETER)  (INCH OR LARGER SCREWTAPS CONNECTIONS (EQUAL TO OR GREATER THAN 3-INCH DIAMETER))   
   | E3.11VC EVALUATION OF QUANTITY  C3.11VC EVANISHING AND DELIVERING VARIOUS CASTINGS  C4.11EL WITHDRAWING AND REPLACING HOUSE SERVICES USING 1-1/2- INCH OR LARGER SCREW TAPS  C4.12COEG  CUTTING AND OFFSETTING HOUSE SERVICE WATER CONNECTIONS  (EQUAL TO OR GREATER THAN 3-INCH DIAMETER)   | 63.11VC FURNISHING AND DELIVERING HOUSE SERVICES USING 1-1/2- INCH OR LARGER SCREW TAPS  64.12COEG CUTTING AND OFFSETTING HOUSE SERVICE WATER CONNECTIONS  64.12COEG CUTTING AND OFFSETTING HOUSE SERVICE WATER CONNECTIONS  65.00  66.11CF  (IN FIGURES)  FOUNTING AND OFFSETTING HOUSE SERVICE WATER CONNECTIONS  (IN FIGURES)  FOUNTING AND OFFSETTING HOUSE SERVICE WATER CONNECTIONS  (IN FIGURES)  FOUNTING AND OFFSETTING HOUSE SERVICE WATER CONNECTIONS  (IN FIGURES)  FOUNTING AND OFFSETTING HOUSE SERVICE WATER CONNECTIONS  (IN FIGURES)  FOUNTING AND OFFSETTING HOUSE SERVICE WATER CONNECTIONS  (IN FIGURES)  FOUNTING AND OFFSETTING HOUSE SERVICE WATER CONNECTIONS  (IN FIGURES)  FOUNTING AND OFFSETTING HOUSE SERVICE WATER CONNECTIONS   
   | 63.11VC FURNISHING AND DELIVERING VARIOUSE SERVICES USING 1-1/2- inch or Larger Screw Taps  64.12COEG CUTTING AND OFFSETTING HOUSE SERVICE WATER CONNECTIONS  66.11 E.   | ESTIMATE TIEM NUMBER AND DESCRIPTION  GRAUNMITHING AND DELIVERING VARIOUS CASTINGS  EVALUE  WITH DRAWING AND REPLACING HOUSE SERVICES USING 1-1/2- INCH OR LARGER SCREW TAPS  G4.12 COEG  CUTTING AND OFFSETTING HOUSE SERVICE WATER CONNECTIONS  ESTIMATE  FUNITE  TONIS  TONIS  TONIS  TONIS  TONIS  TONIS  TONIS  TONIS  TONIS  CUTTING AND OFFSETTING HOUSE SERVICE WATER CONNECTIONS  TO INTERPREPABLE TONIS  TO INTERPREPABLE  TO INTERPEDIATE  TO INTERPREPABLE  TO INT | 63.11VC FURNISHING AND DELIVERING VARIOUS CASTINGS FURNISHING AND REPLACING HOUSE SERVICES USING 1-1/2- INCH OR LARGER SCREW TAPS 64.12COEG CUTTING AND OFFSETTING HOUSE SERVICE WATER CONNECTIONS  64.12COEG CUTTING AND OFFSETTING HOUSE SERVICE WATER CONNECTIONS  64.12COEG CUTTING AND OFFSETTING HOUSE SERVICE WATER CONNECTIONS  65.11 (1) (1) (1) (1) (1) (1) (1) (1) (1) (  | ESTIMATE TIEM NUMBER AND DESCRIPTION  63.11VC FURNISHING AND DELIVERING VARIOUS CASTINGS FURNISHING AND DELIVERING VARIOUS CASTINGS  64.11EL WITHDRAWING AND REPLACING HOUSE SERVICES USING 1-1/2- INCH OR LARGER SCREW TAPS  64.12COEG  L.F.  (INSTINCT OF LONS)  EACH  EACH  EACH  EACH  EACH  WITHDRAWING AND REPLACING HOUSE SERVICES USING 1-1/2- INCH OR LARGER SCREW TAPS  EACH  WITHDRAWING AND REPLACING HOUSE SERVICES USING 1-1/2- INCH OR LARGER SCREW TAPS  | ESTIMATE TEM NUMBER AND DESCRIPTION  GRALITEL  MITHORAWING AND REPLACING HOUSE SERVICES USING 1-1/2- INCH OR LARGER SCREW TAPS  64.12COEG  CONTRICT  CONTRICT  TONS  TONS  TONS  TONS  TONS  CONTRICT  FURITH  GOLIDARS  TONS  TONS  TONS  CONTRICT  FORTH CONTRICT  TONS  TONS  TONS  TONS  TONS  TONS  TONS  TONS  EACH  WITHORAWING AND REPLACING HOUSE SERVICES USING 1-1/2- INCH OR LARGER SCREW TAPS  64.12COEG  TONS  T | 63.11VC         TONS         FACH         CIN FIGURES)         FACH           64.12COEG         TEAN NUMBER and DELIVERING VARIOUS CASTINGS         5.00         EACH         FACH           64.12COEG         E4.12COEG         L.F.         L.F.   | 63.11VC TONS TONS TONS TONS TONS TONS TONS TONS   
  | ESTIMATE THEM NUMBER AND DESCRIPTION  GRAUNWITHING AND DELIVERING VARIOUS CASTINGS  FURNISHING AND DELIVERING VARIOUS CASTINGS  FURNISHING AND REPLACING HOUSE SERVICES USING 1-1/2- INCH OR LARGER SCREW TAPS  GA 1000000  EACH  FURNISH TO TONS  FOR QUANTIFIE  FOR THE FOR  | 63.11VC FURNISHING AND DELIVERING VARIOUS CASTINGS FURNISHING AND DELIVERING HOUSE SERVICES USING 1-1/2- INCH OR LARGER SCREW TAPS  ESTIMATE FUNIT FUN | ESCHWIE  |  |  |
| ### CONTINUER AND DELIVER AND DELIVERING VARIOUS CASTINGS  #### CONTINUED AND DELIVERING VARIOUS CASTINGS  ##### CONTINUED AND DELIVERING VARIOUS CASTINGS  ###################################  | 63.11VC         TIEM NUMBER and DESCRIPTION         65.00         TONS         TONS         (NFIGURES)         ESTIMATE         CITS IT         CITS IT         COLIDARS         CITS IT         CITS I  | 63.11VC FURNISHING AND DELIVERING VARIOUS CASTINGS FURNISHING AND DELIVERING HOUSE SERVICES USING 1-1/2-  64.12COEG CUITING AND OFFSETTING HOUSE SERVICE WATER CONNECTIONS FECULAL TO OR GREATER THAN 3-INCH DIAMETER)  64.12COEG CUITING AND OFFSETTING HOUSE SERVICE WATER CONNECTIONS FECULAL TO OR GREATER THAN 3-INCH DIAMETER)  64.12COEG CUITING AND OFFSETTING HOUSE SERVICE WATER CONNECTIONS FECULAL TO OR GREATER THAN 3-INCH DIAMETER)  64.13WC12 FURNISHING, DELIVERING AND INSTALLING WET CONNECTION SLEEVE ON 12-INCH WATER WAIN PIPE WITH VARIOUS OUTLETS   | ### CALLICOPEG  CA | CALTING AND DELIVERING HOUSE SERVICE WATER CONNECTIONS (EQUAL TO OR GREATER THAN 3-INCH DIAMETER))  CASTINGAL THEL  WITH DRAWING AND DELIVERING VARIOUS CASTINGS  CATTLIEL  WITH DRAWING AND REPLACING HOUSE SERVICES USING 1-1/2- INCH OR LARGER SCREW TAPS  CATTLING AND OFFSETTING HOUSE SERVICE WATER CONNECTIONS  CATTLING AND OFFSETTING HOUSE SERVICE WATER CONNECTIONS (EQUAL TO OR GREATER THAN 3-INCH DIAMETER))  CATTLING AND OFFSETTING HOUSE SERVICE WATER CONNECTIONS (EQUAL TO OR GREATER THAN 3-INCH DIAMETER))  CATTLING AND OFFSETTING HOUSE SERVICE WATER CONNECTIONS (EQUAL TO OR GREATER THAN 3-INCH DIAMETER))   | ### CALLING AND DELIVERING VARIOUSE SERVICES USING 1-172-  WITH DRAWING AND DELIVERING VARIOUS CASTINGS  64.11EL  WITH DRAWING AND DELIVERING VARIOUS CASTINGS  64.11EL  WITH DRAWING AND DELIVERING HOUSE SERVICES USING 1-172- INCH OR LARGER SCREW TAPS  64.12COEG  CUTTING AND OFFSETTING HOUSE SERVICE WATER CONNECTIONS  (64.12ESEG  EXTENDING HOUSE SERVICE WATER CONNECTIONS (EQUAL TO OR GREATER THAN 3-INCH DIAMETER))  EXTENDING HOUSE SERVICE WATER CONNECTIONS (EQUAL TO OR GREATER THAN 3-INCH DIAMETER))  EXTENDING HOUSE SERVICE WATER CONNECTIONS (EQUAL TO OR GREATER THAN 3-INCH DIAMETER))   | ### CALLING AND DELIVERING HOUSE SERVICES USING 1-1/2- INCH OR LARGER SCREW TAPS  64.12COPEG  CULTING AND OFFSETTING HOUSE SERVICE WATER CONNECTIONS  (EQUAL TO OR GREATER THAN 3-INCH DIAMETER)  ESTIMATE  (INCH OR LARGER SCREW TAPS  GA.12COPEG  CULTING AND OFFSETTING HOUSE SERVICE WATER CONNECTIONS  (EQUAL TO OR GREATER THAN 3-INCH DIAMETER)  ESTENDING HOUSE SERVICE WATER CONNECTIONS  (EQUAL TO OR GREATER THAN 3-INCH DIAMETER)  EXTENDING HOUSE SERVICE WATER CONNECTIONS  (EQUAL TO OR GREATER THAN 3-INCH DIAMETER)  EXTENDING HOUSE SERVICE WATER CONNECTIONS  (EQUAL TO OR GREATER THAN 3-INCH DIAMETER)  EXTENDING HOUSE SERVICE WATER CONNECTIONS  (EQUAL TO OR GREATER THAN 3-INCH DIAMETER)  
  | ### CALLING AND DELIVERING VARIOUSE SERVICES USING 1-1/2-    CALLICOPEG CONTING AND OFFSETTING HOUSE SERVICE WATER CONNECTIONS (EQUAL TO OR GREATER THAN 3-INCH DIAMETER)    CALLICOPEG CONTING HOUSE SERVICE WATER CONNECTIONS (EQUAL TO OR GREATER THAN 3-INCH DIAMETER)    CALLICOPEG CONTING HOUSE SERVICE WATER CONNECTIONS (EQUAL TO OR GREATER THAN 3-INCH DIAMETER)    CALLICOPEG CONTING HOUSE SERVICE WATER CONNECTIONS (EQUAL TO OR GREATER THAN 3-INCH DIAMETER)    CALLICOPEG CONTING HOUSE SERVICE WATER CONNECTIONS (EQUAL TO OR GREATER THAN 3-INCH DIAMETER)    CALLICOPEG CONNECTIONS (EQUAL TO OR GREATER THAN 3-INCH DIAMETER)    CALLICOPEG CONNECTIONS (EQUAL TO OR GREATER THAN 3-INCH DIAMETER)    CALLICOPEG CONNECTIONS (EQUAL TO OR GREATER THAN 3-INCH DIAMETER)   | ## COUNTING AND DELIVERING HOUSE SERVICE WATER CONNECTIONS (EQUAL TO OR GREATER THAN 3-INCH DIAMETER)  ### CASHIMATE  ### CASH | ### HITEM NUMBER and DESCRIPTION  63.11VC FURNISHING AND DELIVERING VARIOUS CASTINGS  64.11EL WITHORAWING AND OFFSETTING HOUSE SERVICES USING 1-1/2- INCH OR LARGER SCREW TAPS  64.12ESEG  EACH WITHORAWING AND OFFSETTING HOUSE SERVICE WATER CONNECTIONS  (EQUAL TO OR GREATER THAN 3-INCH DIAMETER)  64.12ESEG  EXTRINING HOUSE SERVICE WATER CONNECTIONS (EQUAL TO OR GREATER THAN 3-INCH DIAMETER)  FOR STATE OR GREATER THAN 3-INCH DIAMETER CONNECTIONS (EQUAL TO OR GREATER THAN 3-INCH DIAMETER)  | HEM NUMBER and DESCRIPTION  63.11VC FURNISHING AND DELIVERING VARIOUS CASTINGS  64.11EL WITHDRAWING AND REPLACING HOUSE SERVICES USING 1-1/2- INCH OR LARGER SCREW TAPS  64.12ESEG  64.12ESEG  CUTTING AND OFFSETTING HOUSE SERVICE WATER CONNECTIONS  (EQUAL TO OR GREATER THAN 3-INCH DIAMETER)  64.12ESEG  CLITCH CONNECTIONS (EQUAL TO OR GREATER THAN 3-INCH DIAMETER)  64.12ESEG  CLITCH CONNECTIONS (EQUAL TO OR GREATER THAN 3-INCH DIAMETER)  64.12ESEG  CLITCH CONNECTIONS (EQUAL TO OR GREATER THAN 3-INCH DIAMETER)  | ESTIMATE  THEM NUMBER and DESCRIPTION  63.11VC  FURNISHING AND DELIVERING VARIOUS CASTINGS  64.11EL  WITHDRAWING AND REPLACING HOUSE SERVICES USING 1-1/2- INCH OR LARGER SCREW TAPS  64.12COEG  CUTTING AND OFFSETTING HOUSE SERVICE WATER CONNECTIONS  (EQUAL TO OR GREATER THAN 3-INCH DIAMETER)  64.12ESEG  CHANGE SERVICE WATER CONNECTIONS  (EQUAL TO OR GREATER THAN 3-INCH DIAMETER)  64.12ESEG  CHANGE SERVICE WATER CONNECTIONS  (EQUAL TO OR GREATER THAN 3-INCH DIAMETER)  64.12ESEG  CHANGE SERVICE WATER CONNECTIONS  (EQUAL TO OR GREATER THAN 3-INCH DIAMETER)   | ### CONTING AND OFFSETTING HOUSE SERVICE WATER CONNECTIONS    CALIFIC CONTING AND OFFSETTING HOUSE SERVICE WATER CONNECTIONS    CALIFIC CONTING AND OFFSETTING HOUSE SERVICE WATER CONNECTIONS   CALIFIC CONTING AND OFFSETTING HOUSE SERVICE WATER CONNECTIONS (EQUAL TO OR GREATER THAN 3-INCH DIAMETER)    CALIFIC CONTING AND OFFSETTING HOUSE SERVICE WATER CONNECTIONS (EQUAL TO OR GREATER THAN 3-INCH DIAMETER)    CALIFIC CONTING AND OFFSETTING HOUSE SERVICE WATER CONNECTIONS (EQUAL TO OR GREATER THAN 3-INCH DIAMETER)    CALIFIC CONTING AND OFFSETTING HOUSE SERVICE WATER CONNECTIONS (EQUAL TO OR GREATER THAN 3-INCH DIAMETER)    CALIFIC CONTING AND OFFSETTING HOUSE SERVICE WATER CONNECTIONS (EQUAL TO OR GREATER THAN 3-INCH DIAMETER)    CALIFIC CONTING AND OFFSETTING HOUSE SERVICE WATER CONNECTIONS (EQUAL TO OR GREATER THAN 3-INCH DIAMETER)    CALIFIC CONTING AND OFFSETTING HOUSE SERVICE WATER CONNECTIONS (EQUAL TO OR GREATER THAN 3-INCH DIAMETER)  
   
  | ESTINATE  (IN FIGURES))  63.11VC  FURNISHING AND DELIVERING VARIOUS CASTINGS  64.11EL  WITH DRAWING AND REPLACING HOUSE SERVICES USING 1-1/2- INCH OR LARGER SCREW TAPS  64.12COEG  CUTTING AND OFFSETTING HOUSE SERVICE WATER CONNECTIONS  (EQUAL TO OR GREATER THAN 3-INCH DIAMETER))  10.00  11.00  12.00  13.11VC  15.00  14.00  14.00  15.00  16.00  16.00  16.00  17.00  18.00  19.00  | 63.11VC FURNISHING AND DELIVERING VARIOUS CASTINGS 64.11EL WITHDRAWING AND REPLACING HOUSE SERVICES USING 1-1/2- INCH OR LARGER SCREW TAPS 64.12COEG CUTTING AND OFFSETTING HOUSE SERVICE WATER CONNECTIONS (EQUAL TO OR GREATER THAN 3-INCH DIAMETER))  | 63.11VC FURNISHING AND DELIVERING VARIOUS SERVICES USING 1-1/2- WITHDRAWING AND PEPLACING HOUSE SERVICES USING 1-1/2- INCH OR LARGER SCREW TAPS G4.12COEG CUTTING AND OFFSETTING HOUSE SERVICE WATER CONNECTIONS (EQUAL TO OR GREATER THAN 3-INCH DIAMETER)  
   | ESTINATE TEM NUMBER and DESCRIPTION  GEQUANTITY  GALLIEL  WITHORAWING AND DELIVERING VARIOUS CASTINGS  GALLIEL  WITHORAWING AND DELIVERING HOUSE SERVICES USING 1-1/2- INCH OR LARGER SCREW TAPS  GALLICOEG  CUTTING AND OFFSETTING HOUSE SERVICE WATER CONNECTIONS  (EQUAL TO OR GREATER THAN 3-INCH DIAMETER)  CUTTING AND OFFSETTING HOUSE SERVICE WATER CONNECTIONS  (EQUAL TO OR GREATER THAN 3-INCH DIAMETER)   | ESTINATE BY INDIA BER AND DELIVERING VARIOUS CASTINGS FURNISHING AND DELIVERING VARIOUS CASTINGS  64.11EL
WITHDRAWING AND REPLACING HOUSE SERVICES USING 1-1/2- INCH OR LARGER SCREW TAPS  64.12COEG  CUTTING AND OFFSETTING HOUSE SERVICE WATER CONNECTIONS (EQUAL TO OR GREATER THAN 3-INCH DIAMETER))   | ESTINIATE (IN FIGURES)  63.11VC FURNISHING AND DELIVERING VARIOUS CASTINGS  64.11EL WITHDRAWING AND REPLACING HOUSE SERVICES USING 1-1/2- INCH OR LARGER SCREW TAPS  64.12COEG CUTTING AND OFFSETTING HOUSE SERVICE WATER CONNECTIONS (EQUAL TO OR GREATER THAN 3-INCH DIAMETER)  
  | ESTINATE TEM NUMBER and DESCRIPTION  G. QUANTITY  G. COUTING AND OFFSETTING HOUSE SERVICE WATER CONNECTIONS  G. 11 EL  WITHDRAWING AND OFFSETTING HOUSE SERVICE WATER CONNECTIONS  G. 11 EL  WITHDRAWING AND OFFSETTING HOUSE SERVICE WATER CONNECTIONS  G. 11 EL  WITHDRAWING AND OFFSETTING HOUSE SERVICE WATER CONNECTIONS  G. 11 EL  WITHDRAWING AND OFFSETTING HOUSE SERVICE WATER CONNECTIONS  G. 11 EL  WITHDRAWING AND OFFSETTING HOUSE SERVICE WATER CONNECTIONS  G. 11 EL  WITHDRAWING AND OFFSETTING HOUSE SERVICE WATER CONNECTIONS  G. 11 EL  WITHDRAWING AND OFFSETTING HOUSE SERVICE WATER CONNECTIONS  G. 11 EL  WITHDRAWING AND OFFSETTING HOUSE SERVICE WATER CONNECTIONS  G. 11 EL  WITHDRAWING AND OFFSETTING HOUSE SERVICE WATER CONNECTIONS  G. 11 EL  WITHDRAWING AND OFFSETTING HOUSE SERVICE WATER CONNECTIONS  G. 11 EL  WITHDRAWING AND OFFSETTING HOUSE SERVICE WATER CONNECTIONS  G. 11 EL  WITHDRAWING AND OFFSETTING HOUSE SERVICE WATER CONNECTIONS  G. 11 EL  WITHDRAWING AND OFFSETTING HOUSE SERVICE WATER CONNECTIONS  G. 11 EL  WITHDRAWING AND OFFSETTING HOUSE SERVICE WATER CONNECTIONS  G. 11 EL  WITHDRAWING AND OFFSETTING HOUSE SERVICE WATER CONNECTIONS  G. 11 EL  WITHDRAWING AND OFFSETTING HOUSE SERVICE WATER CONNECTIONS  G. 11 EL  WITHDRAWING AND OFFSETTING HOUSE SERVICE WATER CONNECTIONS  G. 11 EL  WITHDRAWING AND OFFSETTING HOUSE SERVICE WATER CONNECTIONS  G. 11 EL  WITHDRAWING AND OFFSETTING HOUSE SERVICE WATER CONNECTIONS  G. 11 EL  WITHDRAWING AND OFFSETTING HOUSE SERVICE WATER CONNECTIONS  G. 11 EL  WITHDRAWING AND OFFSETTING HOUSE SERVICE WATER CONNECTIONS  G. 11 EL  WITHDRAWING AND OFFSETTING HOUSE SERVICE WATER CONNECTIONS  G. 11 EL  WITHDRAWING AND OFFSETTING HOUSE SERVICE WATER CONNECTIONS  WITHDRAWING AND OFFSETTING HOUSE SERVICE WATER CONNECTIONS  G. 11 EL  WITHDRAWING AND OFFSETTING HOUSE SERVICE WATER CONNECTIONS  WITHDRAWING HOUSE | ESTIMATE TIEM NUMBER and DESCRIPTION  GRALITEL  WITH DRAWING AND DELIVERING HOUSE SERVICE SUSING 1-1/2- INCH OR LARGER SCREW TAPS  G4.12COEG  CUTTING AND OFFSETTING HOUSE SERVICE WATER CONNECTIONS  G6.11C. CONTING AND OFFSETTING HOUSE SERVICE WATER CONNE | ESTIMATE  GE QUANTIFITY  TONS  FURRISHING AND DELIVERING VARIOUS CASTINGS  FURRISHING AND DELIVERING VARIOUS SERVICES USING 1-1/2- INCH OR LARGER SCREW TAPS  GE QUANTIFITY  TONS  FURRISHING AND REPLACING HOUSE SERVICES USING 1-1/2- INCH OR LARGER SCREW TAPS  GE QUANTIFICAND OFFSETTING HOUSE SERVICE WATER CONNECTIONS  CUTTING AND OFFSETTING HOUSE SERVICE WATER CONNECTIONS  CONTROLL SERVICE W | 63.11VC FURNISHING AND DELIVERING VARIOUS CASTINGS FURNISHING AND DELIVERING HOUSE SERVICES USING 1-1/2- INCH OR LARGER SCREW TAPS  64.12COEG CUTTING AND OFFSETTING HOUSE SERVICE WATER CONNECTIONS  CUTTING AND OFFSETTING HOUSE SERVICE WATER CONNECTIONS  | ESTIMATE OF QUANTITY OF QUANTI | 63.11VC         ESTIMATE         (UNIT         EDUEARS         CTS         F           63.11VC         15.00         TONS         TONS         CTS         F           FURNISHING AND DELIVERING VARIOUS CASTINGS         64.11EL         5.00         EACH         EACH         EACH           WITHDRAWING AND REPLACING HOUSE SERVICES USING 1-1/2- INCH OR LARGER SCREW TAPS         INCH OR LARGER SCREW TAPS         EACH         EACH         EACH   | 63.11VC FURNISHING AND DELIVERING VARIOUS CASTINGS FURNISHING AND DELIVERING HOUSE SERVICES USING 1-1/2- inch OR LARGER SCREW TAPS 64.12COEG L.F. (UN FIGURES))  64.12COEG (UN FIGURAFIE)  65.00 FACH FOR MANUAL PROJECT OF THE CONTROL | ESTIMATE TIEM NUMBER and DESCRIPTION  GRALITOR  GRALITEL  GRALITOR  GRALITEL  GRACH  GRALITEL  WITHDRAWING AND REPLACING HOUSE SERVICES USING 1-1/2- INCH OR LARGER SCREW TAPS  GRALITEL  WITHDRAWING AND REPLACING HOUSE SERVICES USING 1-1/2- INCH OR LARGER SCREW TAPS  GRALITCOFEG  GRALITEL  GRALITEL  FOR QUANTITY  TONIS  TON | 63.11VC FURNISHING AND DELIVERING VARIOUS CASTINGS FURNISHING AND DELIVERING VARIOUS SERVICES USING 1-1/2- INCH OR LARGER SCREW TAPS  ESTIMATE  OF QUANTIFY TONS TONS TONS TONS TONS TONS  EACH  64.11EL  WITHDRAWING AND REPLACING HOUSE SERVICES USING 1-1/2- INCH OR LARGER SCREW TAPS  | 63.11VC GEQUANTITIY OF QUANTITIY FOURES) ESTRIMATE 63.11VC TONS TONS TONS FURBING AND DELIVERING VARIOUS CASTINGS 64.11EL  
   | ESTINATE (INFIGURES)   |  |  |
| ### CONTINUER AND DELIVER AND DELIVERING VARIOUS CASTINGS  #### CONTINUED AND DELIVERING VARIOUS CASTINGS  ##### CONTINUED AND DELIVERING VARIOUS CASTINGS  ###################################  | 63.11VC         TIEM NUMBER and DESCRIPTION         65.00         TONS         TONS         (NFIGURES)         ESTIMATE         CITS IT         CITS IT         COLIDARS         CITS IT         CITS I  | 63.11VC FURNISHING AND DELIVERING VARIOUS CASTINGS FURNISHING AND DELIVERING HOUSE SERVICES USING 1-1/2-  64.12COEG CUITING AND OFFSETTING HOUSE SERVICE WATER CONNECTIONS FECULAL TO OR GREATER THAN 3-INCH DIAMETER)  64.12COEG CUITING AND OFFSETTING HOUSE SERVICE WATER CONNECTIONS FECULAL TO OR GREATER THAN 3-INCH DIAMETER)  64.12COEG CUITING AND OFFSETTING HOUSE SERVICE WATER CONNECTIONS FECULAL TO OR GREATER THAN 3-INCH DIAMETER)  64.13WC12 FURNISHING, DELIVERING AND INSTALLING WET CONNECTION SLEEVE ON 12-INCH WATER WAIN PIPE WITH VARIOUS OUTLETS   | ### CALLICOPEG  CA | CALTING AND DELIVERING HOUSE SERVICE WATER CONNECTIONS (EQUAL TO OR GREATER THAN 3-INCH DIAMETER))  CASTINGAL THEL  WITH DRAWING AND DELIVERING VARIOUS CASTINGS  CATTLIEL  WITH DRAWING AND REPLACING HOUSE SERVICES USING 1-1/2- INCH OR LARGER SCREW TAPS  CATTLING AND OFFSETTING HOUSE SERVICE WATER CONNECTIONS  CATTLING AND OFFSETTING HOUSE SERVICE WATER CONNECTIONS (EQUAL TO OR GREATER THAN 3-INCH DIAMETER))  CATTLING AND OFFSETTING HOUSE SERVICE WATER CONNECTIONS (EQUAL TO OR GREATER THAN 3-INCH DIAMETER))  CATTLING AND OFFSETTING HOUSE SERVICE WATER CONNECTIONS (EQUAL TO OR GREATER THAN 3-INCH DIAMETER))   | ### CALLING AND DELIVERING VARIOUSE SERVICES USING 1-172-  WITH DRAWING AND DELIVERING VARIOUS CASTINGS  64.11EL  WITH DRAWING AND DELIVERING VARIOUS CASTINGS  64.11EL  WITH DRAWING AND DELIVERING HOUSE SERVICES USING 1-172- INCH OR LARGER SCREW TAPS  64.12COEG  CUTTING AND OFFSETTING HOUSE SERVICE WATER CONNECTIONS  (64.12ESEG  EXTENDING HOUSE SERVICE WATER CONNECTIONS (EQUAL TO OR GREATER THAN 3-INCH DIAMETER))  EXTENDING HOUSE SERVICE WATER CONNECTIONS (EQUAL TO OR GREATER THAN 3-INCH DIAMETER))  EXTENDING HOUSE SERVICE WATER CONNECTIONS (EQUAL TO OR GREATER THAN 3-INCH DIAMETER))   | ### CALLING AND DELIVERING HOUSE SERVICES USING 1-1/2- INCH OR LARGER SCREW TAPS  64.12COPEG  CULTING AND OFFSETTING HOUSE SERVICE WATER CONNECTIONS  (EQUAL TO OR GREATER THAN 3-INCH DIAMETER)  ESTIMATE  (INCH OR LARGER SCREW TAPS  GA.12COPEG  CULTING AND OFFSETTING HOUSE SERVICE WATER CONNECTIONS  (EQUAL TO OR GREATER THAN 3-INCH DIAMETER)  ESTENDING HOUSE SERVICE WATER CONNECTIONS  (EQUAL TO OR GREATER THAN 3-INCH DIAMETER)  EXTENDING HOUSE SERVICE WATER CONNECTIONS  (EQUAL TO OR GREATER THAN 3-INCH DIAMETER)  EXTENDING HOUSE SERVICE WATER CONNECTIONS  (EQUAL TO OR GREATER THAN 3-INCH DIAMETER)  EXTENDING HOUSE SERVICE WATER CONNECTIONS  (EQUAL TO OR GREATER THAN 3-INCH DIAMETER)  
  | ### CALLING AND DELIVERING VARIOUSE SERVICES USING 1-1/2-    CALLICOPEG CONTING AND OFFSETTING HOUSE SERVICE WATER CONNECTIONS (EQUAL TO OR GREATER THAN 3-INCH DIAMETER)    CALLICOPEG CONTING HOUSE SERVICE WATER CONNECTIONS (EQUAL TO OR GREATER THAN 3-INCH DIAMETER)    CALLICOPEG CONTING HOUSE SERVICE WATER CONNECTIONS (EQUAL TO OR GREATER THAN 3-INCH DIAMETER)    CALLICOPEG CONTING HOUSE SERVICE WATER CONNECTIONS (EQUAL TO OR GREATER THAN 3-INCH DIAMETER)    CALLICOPEG CONTING HOUSE SERVICE WATER CONNECTIONS (EQUAL TO OR GREATER THAN 3-INCH DIAMETER)    CALLICOPEG CONNECTIONS (EQUAL TO OR GREATER THAN 3-INCH DIAMETER)    CALLICOPEG CONNECTIONS (EQUAL TO OR GREATER THAN 3-INCH DIAMETER)    CALLICOPEG CONNECTIONS (EQUAL TO OR GREATER THAN 3-INCH DIAMETER)   | ## COUNTING AND DELIVERING HOUSE SERVICE WATER CONNECTIONS (EQUAL TO OR GREATER THAN 3-INCH DIAMETER)  ### CASHIMATE  ### CASH | ### HITEM NUMBER and DESCRIPTION  63.11VC FURNISHING AND DELIVERING VARIOUS CASTINGS  64.11EL WITHORAWING AND OFFSETTING HOUSE SERVICES USING 1-1/2- INCH OR LARGER SCREW TAPS  64.12ESEG  CUTTING AND OFFSETTING HOUSE SERVICE WATER CONNECTIONS  (EQUAL TO OR GREATER THAN 3-INCH DIAMETER)  64.12ESEG  EXTRIBUTION OFFSETTING HOUSE SERVICE WATER CONNECTIONS (EQUAL TO OR GREATER THAN 3-INCH DIAMETER)  CONTINUE AND OFFSETTING HOUSE SERVICE WATER CONNECTIONS (EQUAL TO OR GREATER THAN 3-INCH DIAMETER)  CONTINUE SERVICE WATER CONNECTIONS (EQUAL TO OR GREATER THAN 3-INCH DIAMETER)  CONTINUE SERVICE WATER CONNECTIONS (EQUAL TO OR GREATER THAN 3-INCH DIAMETER)  CONTINUE SERVICE WATER CONNECTIONS (EQUAL TO OR GREATER THAN 3-INCH DIAMETER)  CONTINUE SERVICE WATER CONNECTIONS (EQUAL TO OR GREATER THAN 3-INCH DIAMETER)  | HEM NUMBER and DESCRIPTION  63.11VC FURNISHING AND DELIVERING VARIOUS CASTINGS  64.11EL WITHDRAWING AND REPLACING HOUSE SERVICES USING 1-1/2- INCH OR LARGER SCREW TAPS  64.12ESEG  64.12ESEG  CUTTING AND OFFSETTING HOUSE SERVICE WATER CONNECTIONS  (EQUAL TO OR GREATER THAN 3-INCH DIAMETER)  64.12ESEG  CLITCH CONNECTIONS (EQUAL TO OR GREATER THAN 3-INCH DIAMETER)  64.12ESEG  CLITCH CONNECTIONS (EQUAL TO OR GREATER THAN 3-INCH DIAMETER)  64.12ESEG  CLITCH CONNECTIONS (EQUAL TO OR GREATER THAN 3-INCH DIAMETER)  | ESTIMATE  THEM NUMBER and DESCRIPTION  63.11VC  FURNISHING AND DELIVERING VARIOUS CASTINGS  64.11EL  WITHDRAWING AND REPLACING HOUSE SERVICES USING 1-1/2- INCH OR LARGER SCREW TAPS  64.12COEG  CUTTING AND OFFSETTING HOUSE SERVICE WATER CONNECTIONS  (EQUAL TO OR GREATER THAN 3-INCH DIAMETER)  64.12ESEG  CHANGE SERVICE WATER CONNECTIONS  (EQUAL TO OR GREATER THAN 3-INCH DIAMETER)  64.12ESEG  CHANGE SERVICE WATER CONNECTIONS  (EQUAL TO OR GREATER THAN 3-INCH DIAMETER)  64.12ESEG  CHANGE SERVICE WATER CONNECTIONS  (EQUAL TO OR GREATER THAN 3-INCH DIAMETER)   | ### CONTING AND OFFSETTING HOUSE SERVICE WATER CONNECTIONS    CALIFIC CONTING AND OFFSETTING HOUSE SERVICE WATER CONNECTIONS    CALIFIC CONTING AND OFFSETTING HOUSE SERVICE WATER CONNECTIONS   CALIFIC CONTING AND OFFSETTING HOUSE SERVICE WATER CONNECTIONS (EQUAL TO OR GREATER THAN 3-INCH DIAMETER)    CALIFIC CONTING AND OFFSETTING HOUSE SERVICE WATER CONNECTIONS (EQUAL TO OR GREATER THAN 3-INCH DIAMETER)    CALIFIC CONTING AND OFFSETTING HOUSE SERVICE WATER CONNECTIONS (EQUAL TO OR GREATER THAN 3-INCH DIAMETER)    CALIFIC CONTING AND OFFSETTING HOUSE SERVICE WATER CONNECTIONS (EQUAL TO OR GREATER THAN 3-INCH DIAMETER)    CALIFIC CONTING AND OFFSETTING
HOUSE SERVICE WATER CONNECTIONS (EQUAL TO OR GREATER THAN 3-INCH DIAMETER)    CALIFIC CONTING AND OFFSETTING HOUSE SERVICE WATER CONNECTIONS (EQUAL TO OR GREATER THAN 3-INCH DIAMETER)    CALIFIC CONTING AND OFFSETTING HOUSE SERVICE WATER CONNECTIONS (EQUAL TO OR GREATER THAN 3-INCH DIAMETER)   
   | ESTINATE  (IN FIGURES))  63.11VC  FURNISHING AND DELIVERING VARIOUS CASTINGS  64.11EL  WITH DRAWING AND REPLACING HOUSE SERVICES USING 1-1/2- INCH OR LARGER SCREW TAPS  64.12COEG  CUTTING AND OFFSETTING HOUSE SERVICE WATER CONNECTIONS  (EQUAL TO OR GREATER THAN 3-INCH DIAMETER))  10.00  11.00  12.00  13.11VC  15.00  14.00  14.00  15.00  16.00  16.00  16.00  17.00  18.00  19.00  | 63.11VC FURNISHING AND DELIVERING VARIOUS CASTINGS 64.11EL WITHDRAWING AND REPLACING HOUSE SERVICES USING 1-1/2- INCH OR LARGER SCREW TAPS 64.12COEG CUTTING AND OFFSETTING HOUSE SERVICE WATER CONNECTIONS (EQUAL TO OR GREATER THAN 3-INCH DIAMETER))  | 63.11VC FURNISHING AND DELIVERING VARIOUS SERVICES USING 1-1/2- WITHDRAWING AND PEPLACING HOUSE SERVICES USING 1-1/2- INCH OR LARGER SCREW TAPS G4.12COEG CUTTING AND OFFSETTING HOUSE SERVICE WATER CONNECTIONS (EQUAL TO OR GREATER THAN 3-INCH DIAMETER)   
  | ESTINATE TEM NUMBER and DESCRIPTION  GEQUANTITY  GALLIEL  WITHORAWING AND DELIVERING VARIOUS CASTINGS  GALLIEL  WITHORAWING AND DELIVERING HOUSE SERVICES USING 1-1/2- INCH OR LARGER SCREW TAPS  GALLICOEG  CUTTING AND OFFSETTING HOUSE SERVICE WATER CONNECTIONS  (EQUAL TO OR GREATER THAN 3-INCH DIAMETER)  CUTTING AND OFFSETTING HOUSE SERVICE WATER CONNECTIONS  (EQUAL TO OR GREATER THAN 3-INCH DIAMETER)  
  | ESTINATE BY INDIA BER AND DELIVERING VARIOUS CASTINGS FURNISHING AND DELIVERING VARIOUS CASTINGS  64.11EL WITHDRAWING AND REPLACING HOUSE SERVICES USING 1-1/2- INCH OR LARGER SCREW TAPS  64.12COEG  CUTTING AND OFFSETTING HOUSE SERVICE WATER CONNECTIONS (EQUAL TO OR GREATER THAN 3-INCH DIAMETER))   | ESTINIATE (IN FIGURES)  63.11VC FURNISHING AND DELIVERING VARIOUS CASTINGS  64.11EL WITHDRAWING AND REPLACING HOUSE SERVICES USING 1-1/2- INCH OR LARGER SCREW TAPS  64.12COEG CUTTING AND OFFSETTING HOUSE SERVICE WATER CONNECTIONS (EQUAL TO OR GREATER THAN 3-INCH DIAMETER)  
  | ESTINATE TEM NUMBER and DESCRIPTION  G. QUANTITY  G. COUTING AND OFFSETTING HOUSE SERVICE WATER CONNECTIONS  G. 11 EL  WITHDRAWING AND OFFSETTING HOUSE SERVICE WATER CONNECTIONS  G. 11 EL  WITHDRAWING AND OFFSETTING HOUSE SERVICE WATER CONNECTIONS  G. 11 EL  WITHDRAWING AND OFFSETTING HOUSE SERVICE WATER CONNECTIONS  G. 11 EL  WITHDRAWING AND OFFSETTING HOUSE SERVICE WATER CONNECTIONS  G. 11 EL  WITHDRAWING AND OFFSETTING HOUSE SERVICE WATER CONNECTIONS  G. 11 EL  WITHDRAWING AND OFFSETTING HOUSE SERVICE WATER CONNECTIONS  G. 11 EL  WITHDRAWING AND OFFSETTING HOUSE SERVICE WATER CONNECTIONS  G. 11 EL  WITHDRAWING AND OFFSETTING HOUSE SERVICE WATER CONNECTIONS  G. 11 EL  WITHDRAWING AND OFFSETTING HOUSE SERVICE WATER CONNECTIONS  G. 11 EL  WITHDRAWING AND OFFSETTING HOUSE SERVICE WATER CONNECTIONS  G. 11 EL  WITHDRAWING AND OFFSETTING HOUSE SERVICE WATER CONNECTIONS  G. 11 EL  WITHDRAWING AND OFFSETTING HOUSE SERVICE WATER CONNECTIONS  G. 11 EL  WITHDRAWING AND OFFSETTING HOUSE SERVICE WATER CONNECTIONS  G. 11 EL  WITHDRAWING AND OFFSETTING HOUSE SERVICE WATER CONNECTIONS  G. 11 EL  WITHDRAWING AND OFFSETTING HOUSE SERVICE WATER CONNECTIONS  G. 11 EL  WITHDRAWING AND OFFSETTING HOUSE SERVICE WATER CONNECTIONS  G. 11 EL  WITHDRAWING AND OFFSETTING HOUSE SERVICE WATER CONNECTIONS  G. 11 EL  WITHDRAWING AND OFFSETTING HOUSE SERVICE WATER CONNECTIONS  G. 11 EL  WITHDRAWING AND OFFSETTING HOUSE SERVICE WATER CONNECTIONS  G. 11 EL  WITHDRAWING AND OFFSETTING HOUSE SERVICE WATER CONNECTIONS  G. 11 EL  WITHDRAWING AND OFFSETTING HOUSE SERVICE WATER CONNECTIONS  G. 11 EL  WITHDRAWING AND OFFSETTING HOUSE SERVICE WATER CONNECTIONS  G. 11 EL  WITHDRAWING AND OFFSETTING HOUSE SERVICE WATER CONNECTIONS  WITHDRAWING AND OFFSETTING HOUSE SERVICE WATER CONNECTIONS  G. 11 EL  WITHDRAWING AND OFFSETTING HOUSE SERVICE WATER CONNECTIONS  WITHDRAWING HOUSE | ESTIMATE TIEM NUMBER and DESCRIPTION  GRALITEL  WITH DRAWING AND DELIVERING HOUSE SERVICE SUSING 1-1/2- INCH OR LARGER SCREW TAPS  G4.12COEG  CUTTING AND OFFSETTING HOUSE SERVICE WATER CONNECTIONS  G6.11C. CONTING AND OFFSETTING HOUSE SERVICE WATER CONNE | ESTIMATE  GE QUANTIFITY  TONS  FURRISHING AND DELIVERING VARIOUS CASTINGS  FURRISHING AND DELIVERING VARIOUS SERVICES USING 1-1/2- INCH OR LARGER SCREW TAPS  GE QUANTIFITY  TONS  FURRISHING AND REPLACING HOUSE SERVICES USING 1-1/2- INCH OR LARGER SCREW TAPS  GE QUANTIFICAND OFFSETTING HOUSE SERVICE WATER CONNECTIONS  CUTTING AND OFFSETTING HOUSE SERVICE WATER CONNECTIONS  CONTROLL SERVICE W | 63.11VC FURNISHING AND DELIVERING VARIOUS CASTINGS FURNISHING AND DELIVERING HOUSE SERVICES USING 1-1/2- INCH OR LARGER SCREW TAPS  64.12COEG CUTTING AND OFFSETTING HOUSE SERVICE WATER CONNECTIONS  CUTTING AND OFFSETTING HOUSE SERVICE WATER CONNECTIONS  | ESTIMATE OF QUANTITY OF QUANTI | 63.11VC         ESTIMATE         (UNIT         EDUEARS         CTS         F           63.11VC         15.00         TONS         TONS         CTS         F           FURNISHING AND DELIVERING VARIOUS CASTINGS         64.11EL         5.00         EACH         EACH         EACH           WITHDRAWING AND REPLACING HOUSE SERVICES USING 1-1/2- INCH OR LARGER SCREW TAPS         INCH OR LARGER SCREW TAPS         EACH         EACH           64.12COEG         L.F.         L.F.         EACH         EACH         EACH   | 63.11VC FURNISHING AND DELIVERING VARIOUS CASTINGS FURNISHING AND DELIVERING HOUSE SERVICES USING 1-1/2- inch OR LARGER SCREW TAPS 64.12COEG L.F. (UN FIGURES))  64.12COEG (UN FIGURAFIE)  65.00 FACH FOR MANUAL PROJECT OF THE CONTROL | ESTIMATE TIEM NUMBER and DESCRIPTION  GRALITOR  GRALITEL  GRALITOR  GRALITEL  GRACH  GRALITEL  WITHDRAWING AND REPLACING HOUSE SERVICES USING 1-1/2- INCH OR LARGER SCREW TAPS  GRALITEL  WITHDRAWING AND REPLACING HOUSE SERVICES USING 1-1/2- INCH OR LARGER SCREW TAPS  GRALITCOFEG  GRALITEL  GRALITEL  FOR QUANTITY  TONIS  TON | 63.11VC FURNISHING AND DELIVERING VARIOUS CASTINGS FURNISHING AND DELIVERING VARIOUS SERVICES USING 1-1/2- INCH OR LARGER SCREW TAPS  ESTIMATE  OF QUANTIFY TONS TONS TONS TONS TONS TONS  EACH  64.11EL  WITHDRAWING AND REPLACING HOUSE SERVICES USING 1-1/2- INCH OR LARGER SCREW TAPS  | 63.11VC GEQUANTITIY OF QUANTITIY FOURES) ESTRIMATE 63.11VC TONS TONS TONS FURBING AND DELIVERING VARIOUS CASTINGS 64.11EL  
   | ESTINATE (INFIGURES)   |  |  |
| ### CONTINUER AND DELIVER AND DELIVERING VARIOUS CASTINGS  #### CONTINUED AND DELIVERING VARIOUS CASTINGS  ##### CONTINUED AND DELIVERING VARIOUS CASTINGS  ###################################  | 63.11VC         TIEM NUMBER and DESCRIPTION         65.00         TONS         TONS         (NFIGURES)         ESTIMATE         CITS IT         CITS IT         COLIDARS         CITS IT         CITS I  | 63.11VC FURNISHING AND DELIVERING VARIOUS CASTINGS FURNISHING AND DELIVERING HOUSE SERVICES USING 1-1/2-  64.12COEG CUITING AND OFFSETTING HOUSE SERVICE WATER CONNECTIONS FECULAL TO OR GREATER THAN 3-INCH DIAMETER)  64.12COEG CUITING AND OFFSETTING HOUSE SERVICE WATER CONNECTIONS FECULAL TO OR GREATER THAN 3-INCH DIAMETER)  64.12COEG CUITING AND OFFSETTING HOUSE SERVICE WATER CONNECTIONS FECULAL TO OR GREATER THAN 3-INCH DIAMETER)  64.13WC12 FURNISHING, DELIVERING AND INSTALLING WET CONNECTION SLEEVE ON 12-INCH WATER WAIN PIPE WITH VARIOUS OUTLETS   | ### CALLICOPEG  CA | CALTING AND DELIVERING HOUSE SERVICE WATER CONNECTIONS (EQUAL TO OR GREATER THAN 3-INCH DIAMETER))  CASTINGAL THEL  WITH DRAWING AND DELIVERING VARIOUS CASTINGS  CATTLIEL  WITH DRAWING AND REPLACING HOUSE SERVICES USING 1-1/2- INCH OR LARGER SCREW TAPS  CATTLING AND OFFSETTING HOUSE SERVICE WATER CONNECTIONS  CATTLING AND OFFSETTING HOUSE SERVICE WATER CONNECTIONS (EQUAL TO OR GREATER THAN 3-INCH DIAMETER))  CATTLING AND OFFSETTING HOUSE SERVICE WATER CONNECTIONS (EQUAL TO OR GREATER THAN 3-INCH DIAMETER))  CATTLING AND OFFSETTING HOUSE SERVICE WATER CONNECTIONS (EQUAL TO OR GREATER THAN 3-INCH DIAMETER))   | ### CALLING AND DELIVERING VARIOUSE SERVICES USING 1-172-  WITH DRAWING AND DELIVERING VARIOUS CASTINGS  64.11EL  WITH DRAWING AND DELIVERING VARIOUS CASTINGS  64.11EL  WITH DRAWING AND DELIVERING HOUSE SERVICES USING 1-172- INCH OR LARGER SCREW TAPS  64.12COEG  CUTTING AND OFFSETTING HOUSE SERVICE WATER CONNECTIONS  (64.12ESEG  EXTENDING HOUSE SERVICE WATER CONNECTIONS (EQUAL TO OR GREATER THAN 3-INCH DIAMETER))  EXTENDING HOUSE SERVICE WATER CONNECTIONS (EQUAL TO OR GREATER THAN 3-INCH DIAMETER))  EXTENDING HOUSE SERVICE WATER CONNECTIONS (EQUAL TO OR GREATER THAN 3-INCH DIAMETER))   | ### CALLING AND DELIVERING HOUSE SERVICES USING 1-1/2- INCH OR LARGER SCREW TAPS  64.12COPEG  CULTING AND OFFSETTING HOUSE SERVICE WATER CONNECTIONS  (EQUAL TO OR GREATER THAN 3-INCH DIAMETER)  ESTIMATE  (INCH OR LARGER SCREW TAPS  GA.12COPEG  CULTING AND OFFSETTING HOUSE SERVICE WATER CONNECTIONS  (EQUAL TO OR GREATER THAN 3-INCH DIAMETER)  ESTENDING HOUSE SERVICE WATER CONNECTIONS  (EQUAL TO OR GREATER THAN 3-INCH DIAMETER)  EXTENDING HOUSE SERVICE WATER CONNECTIONS  (EQUAL TO OR GREATER THAN 3-INCH DIAMETER)  EXTENDING HOUSE SERVICE WATER CONNECTIONS  (EQUAL TO OR GREATER THAN 3-INCH DIAMETER)  EXTENDING HOUSE SERVICE WATER CONNECTIONS  (EQUAL TO OR GREATER THAN 3-INCH DIAMETER)  
  | ### CALLING AND DELIVERING VARIOUSE SERVICES USING 1-1/2-    CALLICOPEG CONTING AND OFFSETTING HOUSE SERVICE WATER CONNECTIONS (EQUAL TO OR GREATER THAN 3-INCH DIAMETER)    CALLICOPEG CONTING HOUSE SERVICE WATER CONNECTIONS (EQUAL TO OR GREATER THAN 3-INCH DIAMETER)    CALLICOPEG CONTING HOUSE SERVICE WATER CONNECTIONS (EQUAL TO OR GREATER THAN 3-INCH DIAMETER)    CALLICOPEG CONTING HOUSE SERVICE WATER CONNECTIONS (EQUAL TO OR GREATER THAN 3-INCH DIAMETER)    CALLICOPEG CONTING HOUSE SERVICE WATER CONNECTIONS (EQUAL TO OR GREATER THAN 3-INCH DIAMETER)    CALLICOPEG CONNECTIONS (EQUAL TO OR GREATER THAN 3-INCH DIAMETER)    CALLICOPEG CONNECTIONS (EQUAL TO OR GREATER THAN 3-INCH DIAMETER)    CALLICOPEG CONNECTIONS (EQUAL TO OR GREATER THAN 3-INCH DIAMETER)   | ## COUNTING AND DELIVERING HOUSE SERVICE WATER CONNECTIONS (EQUAL TO OR GREATER THAN 3-INCH DIAMETER)  ### CASHIMATE  ### CASH | ### HITEM NUMBER and DESCRIPTION  63.11VC FURNISHING AND DELIVERING VARIOUS CASTINGS  64.11EL WITHORAWING AND OFFSETTING HOUSE SERVICES USING 1-1/2- INCH OR LARGER SCREW TAPS  64.12ESEG  CUTTING AND OFFSETTING HOUSE SERVICE WATER CONNECTIONS  (EQUAL TO OR GREATER THAN 3-INCH DIAMETER)  64.12ESEG  EXTRIBUTION OFFSETTING HOUSE SERVICE WATER CONNECTIONS (EQUAL TO OR GREATER THAN 3-INCH DIAMETER)  CONTINUE AND OFFSETTING HOUSE SERVICE WATER CONNECTIONS (EQUAL TO OR GREATER THAN 3-INCH DIAMETER)  CONTINUE SERVICE WATER CONNECTIONS (EQUAL TO OR GREATER THAN 3-INCH DIAMETER)  CONTINUE SERVICE WATER CONNECTIONS (EQUAL TO OR GREATER THAN 3-INCH DIAMETER)  CONTINUE SERVICE WATER CONNECTIONS (EQUAL TO OR GREATER THAN 3-INCH DIAMETER)  CONTINUE SERVICE WATER CONNECTIONS (EQUAL TO OR GREATER THAN 3-INCH DIAMETER)  | HEM NUMBER and DESCRIPTION  63.11VC FURNISHING AND DELIVERING VARIOUS CASTINGS  64.11EL WITHDRAWING AND REPLACING HOUSE SERVICES USING 1-1/2- INCH OR LARGER SCREW TAPS  64.12ESEG  64.12ESEG  CUTTING AND OFFSETTING HOUSE SERVICE WATER CONNECTIONS  (EQUAL TO OR GREATER THAN 3-INCH DIAMETER)  64.12ESEG  CLITCH CONNECTIONS (EQUAL TO OR GREATER THAN 3-INCH DIAMETER)  64.12ESEG  CLITCH CONNECTIONS (EQUAL TO OR GREATER THAN 3-INCH DIAMETER)  64.12ESEG  CLITCH CONNECTIONS (EQUAL TO OR GREATER THAN 3-INCH DIAMETER)  | ESTIMATE  THEM NUMBER and DESCRIPTION  63.11VC  FURNISHING AND DELIVERING VARIOUS CASTINGS  64.11EL  WITHDRAWING AND REPLACING HOUSE SERVICES USING 1-1/2- INCH OR LARGER SCREW TAPS  64.12COEG  CUTTING AND OFFSETTING HOUSE SERVICE WATER CONNECTIONS  (EQUAL TO OR GREATER THAN 3-INCH DIAMETER)  64.12ESEG  CHANGE SERVICE WATER CONNECTIONS  (EQUAL TO OR GREATER THAN 3-INCH DIAMETER)  64.12ESEG  CHANGE SERVICE WATER CONNECTIONS  (EQUAL TO OR GREATER THAN 3-INCH DIAMETER)  64.12ESEG  CHANGE SERVICE WATER CONNECTIONS  (EQUAL TO OR GREATER THAN 3-INCH DIAMETER)   | ### CONTING AND OFFSETTING HOUSE SERVICE WATER CONNECTIONS    CALIFIC CONTING AND OFFSETTING HOUSE SERVICE WATER CONNECTIONS    CALIFIC CONTING AND OFFSETTING HOUSE SERVICE WATER CONNECTIONS   CALIFIC CONTING AND OFFSETTING HOUSE SERVICE WATER CONNECTIONS (EQUAL TO OR GREATER THAN 3-INCH DIAMETER)    CALIFIC CONTING AND OFFSETTING HOUSE SERVICE WATER CONNECTIONS (EQUAL TO OR GREATER THAN 3-INCH DIAMETER)    CALIFIC CONTING AND OFFSETTING HOUSE SERVICE WATER CONNECTIONS (EQUAL TO OR GREATER THAN 3-INCH DIAMETER)    CALIFIC CONTING AND OFFSETTING HOUSE SERVICE WATER CONNECTIONS (EQUAL TO OR GREATER THAN 3-INCH DIAMETER)    CALIFIC CONTING AND OFFSETTING
HOUSE SERVICE WATER CONNECTIONS (EQUAL TO OR GREATER THAN 3-INCH DIAMETER)    CALIFIC CONTING AND OFFSETTING HOUSE SERVICE WATER CONNECTIONS (EQUAL TO OR GREATER THAN 3-INCH DIAMETER)    CALIFIC CONTING AND OFFSETTING HOUSE SERVICE WATER CONNECTIONS (EQUAL TO OR GREATER THAN 3-INCH DIAMETER)   
   | ESTINATE  (IN FIGURES))  63.11VC  FURNISHING AND DELIVERING VARIOUS CASTINGS  64.11EL  WITH DRAWING AND REPLACING HOUSE SERVICES USING 1-1/2- INCH OR LARGER SCREW TAPS  64.12COEG  CUTTING AND OFFSETTING HOUSE SERVICE WATER CONNECTIONS  (EQUAL TO OR GREATER THAN 3-INCH DIAMETER))  10.00  11.00  12.00  13.11VC  15.00  14.00  14.00  15.00  16.00  16.00  16.00  17.00  18.00  19.00  | 63.11VC FURNISHING AND DELIVERING VARIOUS CASTINGS 64.11EL WITHDRAWING AND REPLACING HOUSE SERVICES USING 1-1/2- INCH OR LARGER SCREW TAPS 64.12COEG CUTTING AND OFFSETTING HOUSE SERVICE WATER CONNECTIONS (EQUAL TO OR GREATER THAN 3-INCH DIAMETER))  | 63.11VC FURNISHING AND DELIVERING VARIOUS SERVICES USING 1-1/2- WITHDRAWING AND PEPLACING HOUSE SERVICES USING 1-1/2- INCH OR LARGER SCREW TAPS G4.12COEG CUTTING AND OFFSETTING HOUSE SERVICE WATER CONNECTIONS (EQUAL TO OR GREATER THAN 3-INCH DIAMETER)   
  | ESTINATE TEM NUMBER and DESCRIPTION  GEQUANTITY  GALLIEL  WITHORAWING AND DELIVERING VARIOUS CASTINGS  GALLIEL  WITHORAWING AND DELIVERING HOUSE SERVICES USING 1-1/2- INCH OR LARGER SCREW TAPS  GALLICOEG  CUTTING AND OFFSETTING HOUSE SERVICE WATER CONNECTIONS  (EQUAL TO OR GREATER THAN 3-INCH DIAMETER)  CUTTING AND OFFSETTING HOUSE SERVICE WATER CONNECTIONS  (EQUAL TO OR GREATER THAN 3-INCH DIAMETER)  
  | ESTINATE BY INDIA BER AND DELIVERING VARIOUS CASTINGS FURNISHING AND DELIVERING VARIOUS CASTINGS  64.11EL WITHDRAWING AND REPLACING HOUSE SERVICES USING 1-1/2- INCH OR LARGER SCREW TAPS  64.12COEG  CUTTING AND OFFSETTING HOUSE SERVICE WATER CONNECTIONS (EQUAL TO OR GREATER THAN 3-INCH DIAMETER))   | ESTINIATE (IN FIGURES)  63.11VC FURNISHING AND DELIVERING VARIOUS CASTINGS  64.11EL WITHDRAWING AND REPLACING HOUSE SERVICES USING 1-1/2- INCH OR LARGER SCREW TAPS  64.12COEG CUTTING AND OFFSETTING HOUSE SERVICE WATER CONNECTIONS (EQUAL TO OR GREATER THAN 3-INCH DIAMETER)  
  | ESTINATE TEM NUMBER and DESCRIPTION  G. QUANTITY  G. COUTING AND OFFSETTING HOUSE SERVICE WATER CONNECTIONS  G. 11 EL  WITHDRAWING AND OFFSETTING HOUSE SERVICE WATER CONNECTIONS  G. 11 EL  WITHDRAWING AND OFFSETTING HOUSE SERVICE WATER CONNECTIONS  G. 11 EL  WITHDRAWING AND OFFSETTING HOUSE SERVICE WATER CONNECTIONS  G. 11 EL  WITHDRAWING AND OFFSETTING HOUSE SERVICE WATER CONNECTIONS  G. 11 EL  WITHDRAWING AND OFFSETTING HOUSE SERVICE WATER CONNECTIONS  G. 11 EL  WITHDRAWING AND OFFSETTING HOUSE SERVICE WATER CONNECTIONS  G. 11 EL  WITHDRAWING AND OFFSETTING HOUSE SERVICE WATER CONNECTIONS  G. 11 EL  WITHDRAWING AND OFFSETTING HOUSE SERVICE WATER CONNECTIONS  G. 11 EL  WITHDRAWING AND OFFSETTING HOUSE SERVICE WATER CONNECTIONS  G. 11 EL  WITHDRAWING AND OFFSETTING HOUSE SERVICE WATER CONNECTIONS  G. 11 EL  WITHDRAWING AND OFFSETTING HOUSE SERVICE WATER CONNECTIONS  G. 11 EL  WITHDRAWING AND OFFSETTING HOUSE SERVICE WATER CONNECTIONS  G. 11 EL  WITHDRAWING AND OFFSETTING HOUSE SERVICE WATER CONNECTIONS  G. 11 EL  WITHDRAWING AND OFFSETTING HOUSE SERVICE WATER CONNECTIONS  G. 11 EL  WITHDRAWING AND OFFSETTING HOUSE SERVICE WATER CONNECTIONS  G. 11 EL  WITHDRAWING AND OFFSETTING HOUSE SERVICE WATER CONNECTIONS  G. 11 EL  WITHDRAWING AND OFFSETTING HOUSE SERVICE WATER CONNECTIONS  G. 11 EL  WITHDRAWING AND OFFSETTING HOUSE SERVICE WATER CONNECTIONS  G. 11 EL  WITHDRAWING AND OFFSETTING HOUSE SERVICE WATER CONNECTIONS  G. 11 EL  WITHDRAWING AND OFFSETTING HOUSE SERVICE WATER CONNECTIONS  G. 11 EL  WITHDRAWING AND OFFSETTING HOUSE SERVICE WATER CONNECTIONS  G. 11 EL  WITHDRAWING AND OFFSETTING HOUSE SERVICE WATER CONNECTIONS  G. 11 EL  WITHDRAWING AND OFFSETTING HOUSE SERVICE WATER CONNECTIONS  WITHDRAWING AND OFFSETTING HOUSE SERVICE WATER CONNECTIONS  G. 11 EL  WITHDRAWING AND OFFSETTING HOUSE SERVICE WATER CONNECTIONS  WITHDRAWING HOUSE | ESTIMATE TIEM NUMBER and DESCRIPTION  GRALITEL  WITH DRAWING AND DELIVERING HOUSE SERVICE SUSING 1-1/2- INCH OR LARGER SCREW TAPS  G4.12COEG  CUTTING AND OFFSETTING HOUSE SERVICE WATER CONNECTIONS  G6.11C. CONTING AND OFFSETTING HOUSE SERVICE WATER CONNE | ESTIMATE  GE QUANTIFITY  TONS  FURRISHING AND DELIVERING VARIOUS CASTINGS  FURRISHING AND DELIVERING VARIOUS SERVICES USING 1-1/2- INCH OR LARGER SCREW TAPS  GE QUANTIFITY  TONS  FURRISHING AND REPLACING HOUSE SERVICES USING 1-1/2- INCH OR LARGER SCREW TAPS  GE QUANTIFICAND OFFSETTING HOUSE SERVICE WATER CONNECTIONS  CUTTING AND OFFSETTING HOUSE SERVICE WATER CONNECTIONS  CONTROLL SERVICE W | 63.11VC FURNISHING AND DELIVERING VARIOUS CASTINGS FURNISHING AND DELIVERING HOUSE SERVICES USING 1-1/2- INCH OR LARGER SCREW TAPS  64.12COEG CUTTING AND OFFSETTING HOUSE SERVICE WATER CONNECTIONS  CUTTING AND OFFSETTING HOUSE SERVICE WATER CONNECTIONS  | ESTIMATE OF QUANTITY OF QUANTI | 63.11VC         ESTIMATE         (UNIT         EDUEARS         CTS         F           63.11VC         15.00         TONS         TONS         CTS         F           FURNISHING AND DELIVERING VARIOUS CASTINGS         64.11EL         5.00         EACH         EACH         EACH           WITHDRAWING AND REPLACING HOUSE SERVICES USING 1-1/2- INCH OR LARGER SCREW TAPS         INCH OR LARGER SCREW TAPS         EACH         EACH           64.12COEG         L.F.         L.F.         EACH         EACH         EACH   | 63.11VC FURNISHING AND DELIVERING VARIOUS CASTINGS FURNISHING AND DELIVERING HOUSE SERVICES USING 1-1/2- inch OR LARGER SCREW TAPS 64.12COEG L.F. (UN FIGURES))  64.12COEG (UN FIGURAFIE)  65.00 FACH FOR MANUAL PROJECT OF THE CONTROL | ESTIMATE TIEM NUMBER and DESCRIPTION  GRALITOR  GRALITEL  GRALITOR  GRALITEL  GRACH  GRALITEL  WITHDRAWING AND REPLACING HOUSE SERVICES USING 1-1/2- INCH OR LARGER SCREW TAPS  GRALITEL  WITHDRAWING AND REPLACING HOUSE SERVICES USING 1-1/2- INCH OR LARGER SCREW TAPS  GRALITCOFEG  GRALITEL  GRALITEL  FOR QUANTITY  TONIS  TON | 63.11VC FURNISHING AND DELIVERING VARIOUS CASTINGS FURNISHING AND DELIVERING VARIOUS SERVICES USING 1-1/2- INCH OR LARGER SCREW TAPS  ESTIMATE  OF QUANTIFY TONS TONS TONS TONS TONS TONS  EACH  64.11EL  WITHDRAWING AND REPLACING HOUSE SERVICES USING 1-1/2- INCH OR LARGER SCREW TAPS  | 63.11VC GEQUANTITIY OF QUANTITIY FOURES) ESTRIMATE 63.11VC TONS TONS TONS FURBING AND DELIVERING VARIOUS CASTINGS 64.11EL  
   | ESTINATE (INFIGURES)   |  |  |
| ### CFG CAUANTITY ### CFG CAUA | 63.11VC         TIEM NUMBER and DESCRIPTION         65.00         TONS         TONS         (NFIGURES)         ESTIMATE         CITS IT         CITS IT         COLIDARS         CITS IT         CITS I  | 63.11VC FURNISHING AND DELIVERING VARIOUS CASTINGS FURNISHING AND DELIVERING HOUSE SERVICES USING 1-1/2-  64.12COEG CUITING AND OFFSETTING HOUSE SERVICE WATER CONNECTIONS FECULAL TO OR GREATER THAN 3-INCH DIAMETER)  64.12COEG CUITING AND OFFSETTING HOUSE SERVICE WATER CONNECTIONS FECULAL TO OR GREATER THAN 3-INCH DIAMETER)  64.12COEG CUITING AND OFFSETTING HOUSE SERVICE WATER CONNECTIONS FECULAL TO OR GREATER THAN 3-INCH DIAMETER)  64.13WC12 FURNISHING, DELIVERING AND INSTALLING WET CONNECTION SLEEVE ON 12-INCH WATER WAIN PIPE WITH VARIOUS OUTLETS   | ### CALLICOPEG  CA | CALTING AND DELIVERING HOUSE SERVICE WATER CONNECTIONS (EQUAL TO OR GREATER THAN 3-INCH DIAMETER))  CASTINGAL THEL  WITH DRAWING AND DELIVERING VARIOUS CASTINGS  CATTLIEL  WITH DRAWING AND REPLACING HOUSE SERVICES USING 1-1/2- INCH OR LARGER SCREW TAPS  CATTLING AND OFFSETTING HOUSE SERVICE WATER CONNECTIONS  CATTLING AND OFFSETTING HOUSE SERVICE WATER CONNECTIONS (EQUAL TO OR GREATER THAN 3-INCH DIAMETER))  CATTLING AND OFFSETTING HOUSE SERVICE WATER CONNECTIONS (EQUAL TO OR GREATER THAN 3-INCH DIAMETER))  CATTLING AND OFFSETTING HOUSE SERVICE WATER CONNECTIONS (EQUAL TO OR GREATER THAN 3-INCH DIAMETER))   | ### CALLING AND DELIVERING VARIOUSE SERVICES USING 1-172-  WITH DRAWING AND DELIVERING VARIOUS CASTINGS  64.11EL  WITH DRAWING AND DELIVERING VARIOUS CASTINGS  64.11EL  WITH DRAWING AND DELIVERING HOUSE SERVICES USING 1-172- INCH OR LARGER SCREW TAPS  64.12COEG  CUTTING AND OFFSETTING HOUSE SERVICE WATER CONNECTIONS  (64.12ESEG  EXTENDING HOUSE SERVICE WATER CONNECTIONS (EQUAL TO OR GREATER THAN 3-INCH DIAMETER))  EXTENDING HOUSE SERVICE WATER CONNECTIONS (EQUAL TO OR GREATER THAN 3-INCH DIAMETER))  EXTENDING HOUSE SERVICE WATER CONNECTIONS (EQUAL TO OR GREATER THAN 3-INCH DIAMETER))   | ### CALLING AND DELIVERING HOUSE SERVICES USING 1-1/2- INCH OR LARGER SCREW TAPS  64.12COPEG  CULTING AND OFFSETTING HOUSE SERVICE WATER CONNECTIONS  (EQUAL TO OR GREATER THAN 3-INCH DIAMETER)  ESTIMATE  (INCH OR LARGER SCREW TAPS  GA.12COPEG  CULTING AND OFFSETTING HOUSE SERVICE WATER CONNECTIONS  (EQUAL TO OR GREATER THAN 3-INCH DIAMETER)  ESTENDING HOUSE SERVICE WATER CONNECTIONS  (EQUAL TO OR GREATER THAN 3-INCH DIAMETER)  EXTENDING HOUSE SERVICE WATER CONNECTIONS  (EQUAL TO OR GREATER THAN 3-INCH DIAMETER)  EXTENDING HOUSE SERVICE WATER CONNECTIONS  (EQUAL TO OR GREATER THAN 3-INCH DIAMETER)  EXTENDING HOUSE SERVICE WATER CONNECTIONS  (EQUAL TO OR GREATER THAN 3-INCH DIAMETER)   | ### CALLING AND DELIVERING VARIOUSE SERVICES USING 1-1/2-    CALLICOPEG CONTING AND OFFSETTING HOUSE SERVICE WATER CONNECTIONS (EQUAL TO OR GREATER THAN 3-INCH DIAMETER)    CALLICOPEG CONTING HOUSE SERVICE WATER CONNECTIONS (EQUAL TO OR GREATER THAN 3-INCH DIAMETER)    CALLICOPEG CONTING HOUSE SERVICE WATER CONNECTIONS (EQUAL TO OR GREATER THAN 3-INCH DIAMETER)    CALLICOPEG CONTING HOUSE SERVICE WATER CONNECTIONS (EQUAL TO OR GREATER THAN 3-INCH DIAMETER)    CALLICOPEG CONTING HOUSE SERVICE WATER CONNECTIONS (EQUAL TO OR GREATER THAN 3-INCH DIAMETER)    CALLICOPEG CONNECTIONS (EQUAL TO OR GREATER THAN 3-INCH DIAMETER)    CALLICOPEG CONNECTIONS (EQUAL TO OR GREATER THAN 3-INCH DIAMETER)    CALLICOPEG CONNECTIONS (EQUAL TO OR GREATER THAN 3-INCH DIAMETER)   
   | ## COUNTING AND DELIVERING HOUSE SERVICE WATER CONNECTIONS (EQUAL TO OR GREATER THAN 3-INCH DIAMETER)  ### CASHIMATE  ### CASH | ### HITEM NUMBER and DESCRIPTION  63.11VC FURNISHING AND DELIVERING VARIOUS CASTINGS  64.11EL WITHORAWING AND OFFSETTING HOUSE SERVICES USING 1-1/2- INCH OR LARGER SCREW TAPS  64.12ESEG  EACH WITHORAWING AND OFFSETTING HOUSE SERVICE WATER CONNECTIONS  (EQUAL TO OR GREATER THAN 3-INCH DIAMETER)  64.12ESEG  EXTRINING HOUSE SERVICE WATER CONNECTIONS (EQUAL TO OR GREATER THAN 3-INCH DIAMETER)  FOR STATEMBING HOUSE SERVICE WATER CONNECTIONS (EQUAL TO OR GREATER THAN 3-INCH DIAMETER)  FOR STATEMBING HOUSE SERVICE WATER CONNECTIONS (EQUAL TO OR GREATER THAN 3-INCH DIAMETER)  FOR STATEMBING HOUSE SERVICE WATER CONNECTIONS (EQUAL TO OR GREATER THAN 3-INCH DIAMETER)  FOR STATEMBING HOUSE SERVICE WATER CONNECTIONS (EQUAL TO OR GREATER THAN 3-INCH DIAMETER)  | HEM NUMBER and DESCRIPTION  63.11VC FURNISHING AND DELIVERING VARIOUS CASTINGS  64.11EL WITHDRAWING AND REPLACING HOUSE SERVICES USING 1-1/2- INCH OR LARGER SCREW TAPS  64.12ESEG  64.12ESEG  CUTTING AND OFFSETTING HOUSE SERVICE WATER CONNECTIONS  (EQUAL TO OR GREATER THAN 3-INCH DIAMETER)  64.12ESEG  CLITCH CONNECTIONS (EQUAL TO OR GREATER THAN 3-INCH DIAMETER)  64.12ESEG  CLITCH CONNECTIONS (EQUAL TO OR GREATER THAN 3-INCH DIAMETER)  64.12ESEG  CLITCH CONNECTIONS (EQUAL TO OR GREATER THAN 3-INCH DIAMETER)  | ESTIMATE  THEM NUMBER and DESCRIPTION  63.11VC  FURNISHING AND DELIVERING VARIOUS CASTINGS  64.11EL  WITHDRAWING AND REPLACING HOUSE SERVICES USING 1-1/2- INCH OR LARGER SCREW TAPS  64.12COEG  CUTTING AND OFFSETTING HOUSE SERVICE WATER CONNECTIONS  (EQUAL TO OR GREATER THAN 3-INCH DIAMETER)  64.12ESEG  CHANGE SERVICE WATER CONNECTIONS  (EQUAL TO OR GREATER THAN 3-INCH DIAMETER)  64.12ESEG  CHANGE SERVICE WATER CONNECTIONS  (EQUAL TO OR GREATER THAN 3-INCH DIAMETER)  64.12ESEG  CHANGE SERVICE WATER CONNECTIONS  (EQUAL TO OR GREATER THAN 3-INCH DIAMETER)   | ### CONTING AND OFFSETTING HOUSE SERVICE WATER CONNECTIONS    CALIFIC CONTING AND OFFSETTING HOUSE SERVICE WATER CONNECTIONS    CALIFIC CONTING AND OFFSETTING HOUSE SERVICE WATER CONNECTIONS   CALIFIC CONTING AND OFFSETTING HOUSE SERVICE WATER CONNECTIONS (EQUAL TO OR GREATER THAN 3-INCH DIAMETER)    CALIFIC CONTING AND OFFSETTING HOUSE SERVICE WATER CONNECTIONS (EQUAL TO OR GREATER THAN 3-INCH DIAMETER)    CALIFIC CONTING AND OFFSETTING HOUSE SERVICE WATER CONNECTIONS (EQUAL TO OR GREATER THAN 3-INCH DIAMETER)    CALIFIC CONTING AND OFFSETTING HOUSE SERVICE WATER CONNECTIONS (EQUAL TO OR GREATER THAN 3-INCH DIAMETER)    CALIFIC CONTING AND OFFSETTING HOUSE SERVICE WATER CONNECTIONS (EQUAL TO OR GREATER THAN 3-INCH DIAMETER)    CALIFIC CONTING AND OFFSETTING HOUSE SERVICE WATER CONNECTIONS (EQUAL TO OR GREATER THAN 3-INCH DIAMETER)    CALIFIC CONTING AND OFFSETTING HOUSE SERVICE WATER CONNECTIONS (EQUAL TO OR GREATER THAN 3-INCH DIAMETER)  
   
  | ESTINATE  (IN FIGURES))  63.11VC  FURNISHING AND DELIVERING VARIOUS CASTINGS  64.11EL  WITH DRAWING AND REPLACING HOUSE SERVICES USING 1-1/2- INCH OR LARGER SCREW TAPS  64.12COEG  CUTTING AND OFFSETTING HOUSE SERVICE WATER CONNECTIONS  (EQUAL TO OR GREATER THAN 3-INCH DIAMETER))  10.00  11.00  12.00  13.11VC  15.00  14.00  14.00  15.00  16.00  16.00  16.00  17.00  18.00  19.00  | 63.11VC FURNISHING AND DELIVERING VARIOUS CASTINGS 64.11EL WITHDRAWING AND REPLACING HOUSE SERVICES USING 1-1/2- INCH OR LARGER SCREW TAPS 64.12COEG CUTTING AND OFFSETTING HOUSE SERVICE WATER CONNECTIONS (EQUAL TO OR GREATER THAN 3-INCH DIAMETER))  | 63.11VC FURNISHING AND DELIVERING VARIOUS SERVICES USING 1-1/2- WITHDRAWING AND PEPLACING HOUSE SERVICES USING 1-1/2- INCH OR LARGER SCREW TAPS G4.12COEG CUTTING AND OFFSETTING HOUSE SERVICE WATER CONNECTIONS (EQUAL TO OR GREATER THAN 3-INCH DIAMETER)  | ESTINATE TEM NUMBER and DESCRIPTION  GEQUANTITY  GALLIEL  WITHORAWING AND DELIVERING VARIOUS CASTINGS  GALLIEL  WITHORAWING AND DELIVERING HOUSE SERVICES USING 1-1/2- INCH OR LARGER SCREW TAPS  GALLICOEG  CUTTING AND OFFSETTING HOUSE SERVICE WATER CONNECTIONS  (EQUAL TO OR GREATER THAN 3-INCH DIAMETER)  CUTTING AND OFFSETTING HOUSE SERVICE WATER CONNECTIONS  (EQUAL TO OR GREATER THAN 3-INCH DIAMETER)   
   | ESTINATE BY INDIA BER AND DELIVERING VARIOUS CASTINGS FURNISHING AND DELIVERING VARIOUS CASTINGS  64.11EL WITHDRAWING AND REPLACING HOUSE SERVICES USING 1-1/2- INCH OR LARGER SCREW TAPS  64.12COEG  CUTTING AND OFFSETTING HOUSE SERVICE WATER CONNECTIONS (EQUAL TO OR GREATER THAN 3-INCH DIAMETER))  
  | ESTINIATE (IN FIGURES)  63.11VC FURNISHING AND DELIVERING VARIOUS CASTINGS  64.11EL WITHDRAWING AND REPLACING HOUSE SERVICES USING 1-1/2- INCH OR LARGER SCREW TAPS  64.12COEG CUTTING AND OFFSETTING HOUSE SERVICE WATER CONNECTIONS (EQUAL TO OR GREATER THAN 3-INCH DIAMETER)   | ESTINATE TEM NUMBER and DESCRIPTION  G. QUANTITY  G. COUTING AND OFFSETTING HOUSE SERVICE WATER CONNECTIONS  G. 11 EL  WITHDRAWING AND OFFSETTING HOUSE SERVICE WATER CONNECTIONS  G. 11 EL  WITHDRAWING AND OFFSETTING HOUSE SERVICE WATER CONNECTIONS  G. 11 EL  WITHDRAWING AND OFFSETTING HOUSE SERVICE WATER CONNECTIONS  G. 11 EL  WITHDRAWING AND OFFSETTING HOUSE SERVICE WATER CONNECTIONS  G. 11 EL  WITHDRAWING AND OFFSETTING HOUSE SERVICE WATER CONNECTIONS  G. 11 EL  WITHDRAWING AND OFFSETTING HOUSE SERVICE WATER CONNECTIONS  G. 11 EL  WITHDRAWING AND OFFSETTING HOUSE SERVICE WATER CONNECTIONS  G. 11 EL  WITHDRAWING AND OFFSETTING HOUSE SERVICE WATER CONNECTIONS  G. 11 EL  WITHDRAWING AND OFFSETTING HOUSE SERVICE WATER CONNECTIONS  G. 11 EL  WITHDRAWING AND OFFSETTING HOUSE SERVICE WATER CONNECTIONS  G. 11 EL  WITHDRAWING AND OFFSETTING HOUSE SERVICE WATER CONNECTIONS  G. 11 EL  WITHDRAWING AND OFFSETTING HOUSE SERVICE WATER CONNECTIONS  G. 11 EL  WITHDRAWING AND OFFSETTING HOUSE SERVICE WATER CONNECTIONS  G. 11 EL  WITHDRAWING AND OFFSETTING HOUSE SERVICE WATER CONNECTIONS  G. 11 EL  WITHDRAWING AND OFFSETTING HOUSE SERVICE WATER CONNECTIONS  G. 11 EL  WITHDRAWING AND OFFSETTING HOUSE
SERVICE WATER CONNECTIONS  G. 11 EL  WITHDRAWING AND OFFSETTING HOUSE SERVICE WATER CONNECTIONS  G. 11 EL  WITHDRAWING AND OFFSETTING HOUSE SERVICE WATER CONNECTIONS  G. 11 EL  WITHDRAWING AND OFFSETTING HOUSE SERVICE WATER CONNECTIONS  G. 11 EL  WITHDRAWING AND OFFSETTING HOUSE SERVICE WATER CONNECTIONS  G. 11 EL  WITHDRAWING AND OFFSETTING HOUSE SERVICE WATER CONNECTIONS  G. 11 EL  WITHDRAWING AND OFFSETTING HOUSE SERVICE WATER CONNECTIONS  G. 11 EL  WITHDRAWING AND OFFSETTING HOUSE SERVICE WATER CONNECTIONS  WITHDRAWING AND OFFSETTING HOUSE SERVICE WATER CONNECTIONS  G. 11 EL  WITHDRAWING AND OFFSETTING HOUSE SERVICE WATER CONNECTIONS  WITHDRAWING HOUSE | ESTIMATE TIEM NUMBER and DESCRIPTION  GRALITEL  WITH DRAWING AND DELIVERING HOUSE SERVICE SUSING 1-1/2- INCH OR LARGER SCREW TAPS  G4.12COEG  CUTTING AND OFFSETTING HOUSE SERVICE WATER CONNECTIONS  G6.11C. CONTING AND OFFSETTING HOUSE SERVICE WATER CONNE | ESTIMATE  GE QUANTIFITY  TONS  FURRISHING AND DELIVERING VARIOUS CASTINGS  FURRISHING AND DELIVERING VARIOUS SERVICES USING 1-1/2- INCH OR LARGER SCREW TAPS  GE QUANTIFITY  TONS  FURRISHING AND REPLACING HOUSE SERVICES USING 1-1/2- INCH OR LARGER SCREW TAPS  GE QUANTIFICAND OFFSETTING HOUSE SERVICE WATER CONNECTIONS  CUTTING AND OFFSETTING HOUSE SERVICE WATER CONNECTIONS  CONTROLL SERVICE W | 63.11VC FURNISHING AND DELIVERING VARIOUS CASTINGS FURNISHING AND DELIVERING HOUSE SERVICES USING 1-1/2- INCH OR LARGER SCREW TAPS  64.12COEG CUTTING AND OFFSETTING HOUSE SERVICE WATER CONNECTIONS  CUTTING AND OFFSETTING HOUSE SERVICE WATER CONNECTIONS  | ESTIMATE OF QUANTITY OF QUANTI | 63.11VC         ESTIMATE         (UNIT         EDUEARS         CTS         F           63.11VC         15.00         TONS         TONS         CTS         F           FURNISHING AND DELIVERING VARIOUS CASTINGS         64.11EL         5.00         EACH         EACH         EACH           WITHDRAWING AND REPLACING HOUSE SERVICES USING 1-1/2- INCH OR LARGER SCREW TAPS         INCH OR LARGER SCREW TAPS         EACH         EACH           64.12COEG         L.F.         L.F.         EACH         EACH         EACH   | 63.11VC FURNISHING AND DELIVERING VARIOUS CASTINGS FURNISHING AND DELIVERING HOUSE SERVICES USING 1-1/2- inch OR LARGER SCREW TAPS 64.12COEG L.F. (UN FIGURES))  64.12COEG (UN FIGURAFIE) (UN FIGURES)  65.00 EACH FACH FACH FACH FACH FACH FACH FACH F  | ESTIMATE TIEM NUMBER and DESCRIPTION  GRALITOR  GRALITEL  GRALITOR  GRALITEL  GRACH  GRALITEL  WITHDRAWING AND REPLACING HOUSE SERVICES USING 1-1/2- INCH OR LARGER SCREW TAPS  GRALITEL  WITHDRAWING AND REPLACING HOUSE SERVICES USING 1-1/2- INCH OR LARGER SCREW TAPS  GRALITCOFEG  GRALITEL  GRALITEL  FOR QUANTITY  TONIS  TON | 63.11VC FURNISHING AND DELIVERING VARIOUS CASTINGS FURNISHING AND DELIVERING VARIOUS SERVICES USING 1-1/2- INCH OR LARGER SCREW TAPS  ESTIMATE  OF QUANTIFY TONS TONS TONS TONS TONS TONS  EACH  64.11EL  WITHDRAWING AND REPLACING HOUSE SERVICES USING 1-1/2- INCH OR LARGER SCREW TAPS  | 63.11VC GEQUANTITIY OF QUANTITIY FOURES) ESTRIMATE 63.11VC TONS TONS TONS FURBING AND DELIVERING VARIOUS CASTINGS 64.11EL   
  | ESTINATE (INFIGURES)   |  |  |
| ### CONTINUES AND INSTALLING AND INSTALLING BOLDARS  ### CONTINUES BETWING BOLD TO OR GREATER THAN 3-INCH DIAMETER)  ### CONTINUES DELIVERING AND INSTALLING WAIRS FOR THE FORM ETC., COMPLETE, FOR RESTRANING JOINTS  ### CONTINUES DELIVERING AND INSTALLING BANDS RODS.  ### CONTINUES DELIVERING RODS.  | 63.11VC FURNISHING AND DELIVERING WATER CONNECTIONS FURNISHING AND DELIVERING WATER CONNECTIONS FOR CALLACTER  64.12ESEG EXTENDING HOUSE SERVICE WATER CONNECTIONS FOR CALLACTER  64.13WC12 FOR CALLACTER  65.00 FOR CALLACTER  66.13WC12 FOR CALLACTER  66.13WC12 FOR CALLACTER  66.13WC12 FOR CALLACTER  66.13WC12 FOR CALLACTER  67.00 F | 63.11VC         TIEM NUMBER and DESCRIPTION         CERCILAMITITY         UNIT         CHARGORES           63.11VC         15.00         TONS         TONS         CACH           FURNISHING AND DELIVERING VARIOUS CASTINGS         5.00         EACH         FACH           WITHDRAWING AND REPLACING HOUSE SERVICES USING 1-1/2-INCH OR LARGER SCREW TAPS         25.00         L.F.         CACH           64.12COEG         CUTTING AND OFFSETTING HOUSE SERVICE WATER CONNECTIONS (EQUAL TO OR GREATER THAN 3-INCH DIAMETER)         10.00         L.F.         CACH           64.12ESEG         EXCIENDING HOUSE SERVICE WATER CONNECTIONS (EQUAL TO OR GREATER THAN 3-INCH DIAMETER)         3.00         EACH         CACH           64.13WC12         3.00         EACH         CACH         CACH         CACH   | ### CALLING AND DELIVERING VARIOUS CASTINGS  #### CALLING AND DELIVERING VARIOUS CASTINGS  ##### CALLING AND DELIVERING VARIOUS CASTINGS  ###################################  | ### CALLING AND DELIVERING VARIOUS CASTINGS  #### CALLIFL  WITH DRAWNING AND DELIVERING VARIOUS CASTINGS  ###################################  | ### CALLER CONNECTIONS (EQUAL TO OR GREATER THAN 3-INCH DIAMETER)  #### CALLES CONNECTIONS (EQUAL TO OR GREATER THAN 3-INCH DIAMETER)  ###################################   | ### CASTINATE CONNECTIONS (EQUAL TO OR GREATER THAN 3-INCH DIAMETER)  #### CASTINATE  #### CASTINATE  #### CASTINATE  #### CASTINATE  #### CASTINATE  #### CASTINATE  ##### CASTINATE  ##### CASTINATE  ###################################  
   | ### CASTIMATE  ### CASTIMAS  ### CASTIMAS  ### CASTIMAS  ### CASTIMAS  #### CASTIMAS  ### CAS | CATTING AND DELIVERING HOUSE SERVICE WATER CONNECTIONS (EQUAL TO OR GREATER THAN 3-INCH DIAMETER)  CESTIMATE  CESTIMATE  CESTIMATE  CESTIMATE  CONSIDERS)  CONSIDERS)  CONSIDERS  CONSIDERS | CALTIEL WITHORAWING AND DELIVERING VARIOUS SERVICES USING 1-1/2- INCH OR LARGER SCREW TAPS  64.12ESEG  ESTINATE  (UNIT CHANKING AND DELIVERING VARIOUS CASTINGS  CUTTING AND OF-SETTING HOUSE SERVICE WATER CONNECTIONS  (EQUAL TO OR GREATER THAN 3-INCH DIAMETER)  CHANGE OF SETTING HOUSE SERVICE WATER CONNECTIONS  (EQUAL TO OR GREATER THAN 3-INCH DIAMETER)  CHANGE OF SETTING HOUSE SERVICE WATER CONNECTIONS (EQUAL TO OR GREATER THAN 3-INCH DIAMETER)  CHANGE OF SETTING HOUSE SERVICE WATER CONNECTIONS (EQUAL TO OR GREATER THAN 3-INCH DIAMETER)  CHANGE OF SETTING HOUSE SERVICE WATER CONNECTIONS (EQUAL TO OR GREATER THAN 3-INCH DIAMETER)  CHANGE OF SETTING HOUSE SERVICE WATER CONNECTIONS (EQUAL TO OR GREATER THAN 3-INCH DIAMETER)  CHANGE OF SETTING HOUSE SERVICE WATER CONNECTIONS (EQUAL TO OR GREATER THAN 3-INCH DIAMETER)   | HEM NUMBER and DESCRIPTION  63.11VC FURNISHING AND DELIVERING VARIOUS CASTINGS  64.11EL WITHDRAWING AND REPLACING HOUSE SERVICES USING 1-1/2- INCH OR LARGER SCREW TAPS  64.12ESEG  64.12ESEG  CUTTING AND OFFSETTING HOUSE SERVICE WATER CONNECTIONS  (EQUAL TO OR GREATER THAN 3-INCH DIAMETER)  64.12ESEG  CLITCH CONNECTIONS (EQUAL TO OR GREATER CONNECTIONS (EQUAL TO OR GREATER THAN 3-INCH DIAMETER)  64.12ESEG  CLITCH CONNECTIONS (EQUAL TO OR GREATER CONNECTIONS (EQUAL TO OR GREATER THAN 3-INCH DIAMETER)  64.12ESEG  CLITCH CONNECTIONS (EQUAL TO OR GREATER THAN 3-INCH DIAMETER)  CLITCH CONNECTIONS (EQUAL TO OR GREATER THAN 3-INCH DIAMETER)   | FORTINATE  THEM NUMBER and DESCRIPTION  63.11VC  FURNISHING AND DELIVERING VARIOUS CASTINGS  64.11EL  WITHDRAWING AND REPLACING HOUSE SERVICES USING 1-1/2- INCH OR LARGER SCREW TAPS  64.12COEG  CUTTING AND OFFSETTING HOUSE SERVICE WATER CONNECTIONS  (EQUAL TO OR GREATER THAN 3-INCH DIAMETER)  64.12ESEG  CHARGES SCREW TAPS  64.12ESEG  CUTTING AND OFFSETTING HOUSE SERVICE WATER CONNECTIONS  (EQUAL TO OR GREATER THAN 3-INCH DIAMETER)  64.12ESEG  CHARGES SCREW TAPS  64.12ESEG  CHARGES SCREW TAPS  COUNTING AND OFFSETTING HOUSE SERVICE WATER CONNECTIONS  (EQUAL TO OR GREATER THAN 3-INCH DIAMETER)  64.12ESEG  CHARGES SCREW TAPS  CHARGES SCREW TAPS  COUNTING AND OFFSETTING HOUSE SERVICE WATER CONNECTIONS  (EQUAL TO OR GREATER THAN 3-INCH DIAMETER)  | CALTING AND OFFSETTING HOUSE SERVICE WATER CONNECTIONS  CHAIL CONTING AND OFFSETTING HOUSE SERVICE WATER CONNECTIONS  CALTING AND OFFSETTING H   
   
   | ESTINATE  (IN FIGURES))  (S3.11VC  FURNISHING AND DELIVERING VARIOUS CASTINGS  (HANDRAWING AND REPLACING HOUSE SERVICES USING 1-1/2-INCH OR LARGER SCREW TAPS  (EQUAL TO OR GREATER THAN 3-INCH DIAMETER))  (A4.12EOEG  CUTTING AND OFFSETTING HOUSE SERVICE WATER CONNECTIONS (EQUAL TO OR GREATER THAN 3-INCH DIAMETER))   | 63.11VC FURNISHING AND DELIVERING VARIOUS CASTINGS 64.11EL WITTHDRAWING AND REPLACING HOUSE SERVICES USING 1-1/2- INCH OR LARGER SCREW TAPS 64.12COEG CUTTING AND OFFSETTING HOUSE SERVICE WATER CONNECTIONS (EQUAL TO OR GREATER THAN 3-INCH DIAMETER))   | 63.11VC FURNISHING AND DELIVERING VARIOUSE SERVICES USING 1-1/2- INCH OR LARGER SCREW TAPS  64.12COEG CUTTING AND OFFSETTING HOUSE SERVICE WATER CONNECTIONS (EQUAL TO OR GREATER THAN 3-INCH DIAMETER)  66.11 E. C.   | ESTINATE TEAN NUMBER AND DELIVERING VARIOUS CASTINGS FURNISHING AND DELIVERING HOUSE SERVICE WATER CONNECTIONS  64.12 COEG CUTTING AND OFFSETTING HOUSE SERVICE WATER CONNECTIONS  (EQUAL TO OR GREATER THAN 3-INCH DIAMETER)  (EQUAL TO OR GREATER THAN 3-INCH DIAMETER)  
  | ESTINATE THEN NUMBER and DESCRIPTION  63.11VC FURNISHING AND DELIVERING VARIOUS CASTINGS  64.11EL WITHDRAWING AND REPLACING HOUSE SERVICES USING 1-1/2- INCH OR LARGER SCREW TAPS  64.12COEG CUTTING AND OFFSETTING HOUSE SERVICE WATER CONNECTIONS  CUTTING AND OFFSETTING HOUSE SERVICE WATER CONNECTIONS  CUTTING AND OFFSETTING HOUSE SERVICE WATER CONNECTIONS  (EQUAL TO OR GREATER THAN 3-INCH DIAMETER)  
   | ESTINATE  63.11VC  FURNISHING AND DELIVERING VARIOUS CASTINGS  64.11EL  WITHDRAWING AND REPLACING HOUSE SERVICES USING 1-1/2- INCH OR LARGER SCREW TAPS  64.12COEG  CUTTING AND OFFSETTING HOUSE SERVICE WATER CONNECTIONS  (EQUAL TO OR GREATER THAN 3-INCH DIAMETER)   | ESTINATE  (IN FIGURES)  (S3.11VC FURNISHING AND DELIVERING VARIOUS CASTINGS  (4.11EL WITTHDRAWING AND OFFSETTING HOUSE SERVICES USING 1-1/2- INCH OR LARGER SCREW TAPS  (4.12COEG CUTTING AND OFFSETTING HOUSE SERVICE WATER CONNECTIONS  (AN TABLE STATEM ALICH DIAMETER)  (AN TABLE STATEM ALICH DIAMETER)  (AN TABLE STATEM TAPS  (AN TAPS  (AN TAPS  (AN TAPS  (AN TAPS  (A | ESTIMATE TIEM NUMBER and DESCRIPTION  63.11VC FURNISHING AND DELIVERING VARIOUS CASTINGS FURNISHING AND DELIVERING HOUSE SERVICES USING 1-1/2- INCH OR LARGER SCREW TAPS  64.12COEG CUTTING AND OFFSETTING HOUSE SERVICE WATER CONNECTIONS  COUTTING AND OFFSETTING HOUSE SERVICE WATER | ESTIMATE TEM NUMBER and DESCRIPTION  63.11VC FURNISHING AND DELIVERING VARIOUS CASTINGS FURNISHING AND DELIVERING VARIOUS SERVICES USING 1-1/2- INCH OR LARGER SCREW TAPS  64.12COEG CUTTING AND OFFSETTING HOUSE SERVICE WATER CONNECTIONS  CUTTING AND OFFSETTING HOUSE SERVICE WATER CONNECTIONS  FURNISH NUMBER (AND FEBET TING HOUSE SERVICE WATER CONNECTIONS)  FURNISH NUMBER (AND FEBET TING HOUSE SERVICE WATER CONNECTIONS)  FURNISH NUMBER (AND FEBET TING HOUSE SERVICE WATER CONNECTIONS)  FURNISH NUMBER (AND FEBET TING HOUSE SERVICE WATER CONNECTIONS)  FURNISH (AND FEBET TING HOUSE SERVICE WATER CONNECTIONS)  | 63.11VC FURRINSHING AND DELIVERING VARIOUS CASTINGS FURRINSHING AND DELIVERING VARIOUS CASTINGS FURRINSHING AND DELIVERING VARIOUS CASTINGS FURRINSHING AND REPLACING HOUSE SERVICES USING 1-1/2- INCH OR LARGER SCREW TAPS 64.12COEG CUTTING AND OFFSETTING HOUSE SERVICE WATER CONNECTIONS CUTTING AND OFFSETTING HOUSE SERVICE WATER CONNECTIONS   
  | ESTIMATE  (UNIT GOLEARS)  (S3.11VC FURNISHING AND DELIVERING VARIOUS CASTINGS FURNISHING AND DELIVERING VARIOUS CASTINGS  (64.11EL WITHDRAWING AND REPLACING HOUSE SERVICES USING 1-1/2- INCH OR LARGER SCREW TAPS  (64.12COEG  (U.F.)   | ESTIMATE  CHAUANTITY  CHAUANTI | 63.11VC         TONS         FACH         CINSTREMENSITY         CTS         FACH         CONS         FACH         CTS         FACH         CTS         FACH         CTS         FACH         CTS         FACH         CTS         FACH         FACH         CTS         FACH  | ESTIMATE TIEM NUMBER and DESCRIPTION  GROUNTITY  GROUNT | 63.11VC EURINISHING AND DELIVERING VARIOUS CASTINGS FURNISHING AND REPLACING HOUSE SERVICES USING 1-1/2- INCH OR LARGER SCREW TAPS  ESTIMATE  OF QUANTIFY TONS TONS TONS TONS TONS TONS TONS TONS  | 63.11VC TONS TONS TONS TONS TONS TONS TONS TONS  | ESTINATE (INFIGURES)   
   |  |  |
| ### CONTINUES AND INSTALLING AND INSTALLING BOLDARS  ### CONTINUES BETWING BOLD TO OR GREATER THAN 3-INCH DIAMETER)  ### CONTINUES DELIVERING AND INSTALLING WAIRS FOR THE FORM ETC., COMPLETE, FOR RESTRANING JOINTS  ### CONTINUES DELIVERING AND INSTALLING BANDS RODS.  ### CONTINUES DELIVERING RODS.  | 63.11VC FURNISHING AND DELIVERING WATER CONNECTIONS FURNISHING AND DELIVERING WATER CONNECTIONS FOR CALLACTER  64.12ESEG EXTENDING HOUSE SERVICE WATER CONNECTIONS FOR CALLACTER  64.13WC12 FOR CALLACTER  65.00 FOR CALLACTER  66.13WC12 FOR CALLACTER  66.13WC12 FOR CALLACTER  66.13WC12 FOR CALLACTER  66.13WC12 FOR CALLACTER  67.00 F | 63.11VC         TIEM NUMBER and DESCRIPTION         CERCILAMITITY         UNIT         CHARGORES           63.11VC         15.00         TONS         TONS         CACH           FURNISHING AND DELIVERING VARIOUS CASTINGS         5.00         EACH         FACH           WITHDRAWING AND REPLACING HOUSE SERVICES USING 1-1/2-INCH OR LARGER SCREW TAPS         25.00         L.F.         CACH           64.12COEG         CUTTING AND OFFSETTING HOUSE SERVICE WATER CONNECTIONS (EQUAL TO OR GREATER THAN 3-INCH DIAMETER)         10.00         L.F.         CACH           64.12ESEG         EXCIENDING HOUSE SERVICE WATER CONNECTIONS (EQUAL TO OR GREATER THAN 3-INCH DIAMETER)         3.00         EACH         CACH           64.13WC12         3.00         EACH         CACH         CACH         CACH   | ### CALLING AND DELIVERING VARIOUS CASTINGS  #### CALLING AND DELIVERING VARIOUS CASTINGS  ##### CALLING AND DELIVERING VARIOUS CASTINGS  ###################################  | ### CALLING AND DELIVERING VARIOUS CASTINGS  #### CALLIFL  WITH DRAWNING AND DELIVERING VARIOUS CASTINGS  ###################################  | ### CALLER CONNECTIONS (EQUAL TO OR GREATER THAN 3-INCH DIAMETER)  #### CALLES CONNECTIONS (EQUAL TO OR GREATER THAN 3-INCH DIAMETER)  ###################################   | ### CASTINATE CONNECTIONS (EQUAL TO OR GREATER THAN 3-INCH DIAMETER)  #### CASTINATE  #### CASTINATE  #### CASTINATE  #### CASTINATE  #### CASTINATE  #### CASTINATE  ##### CASTINATE  ##### CASTINATE  ###################################  
   | ### CASTIMATE  ### CASTIMAS  ### CASTIMAS  ### CASTIMAS  ### CASTIMAS  #### CASTIMAS  ### CAS | CATTING AND DELIVERING HOUSE SERVICE WATER CONNECTIONS (EQUAL TO OR GREATER THAN 3-INCH DIAMETER)  CESTIMATE  CESTIMATE  CESTIMATE  CESTIMATE  CONSIDERS)  CONSIDERS)  CONSIDERS  CONSIDERS | CALTIEL WITHORAWING AND DELIVERING VARIOUS SERVICES USING 1-1/2- INCH OR LARGER SCREW TAPS  64.12ESEG  ESTINATE  (UNIT CHANKING AND DELIVERING VARIOUS CASTINGS  CUTTING AND OF-SETTING HOUSE SERVICE WATER CONNECTIONS  (EQUAL TO OR GREATER THAN 3-INCH DIAMETER)  CHANGE OF SETTING HOUSE SERVICE WATER CONNECTIONS  (EQUAL TO OR GREATER THAN 3-INCH DIAMETER)  CHANGE OF SETTING HOUSE SERVICE WATER CONNECTIONS (EQUAL TO OR GREATER THAN 3-INCH DIAMETER)  CHANGE OF SETTING HOUSE SERVICE WATER CONNECTIONS (EQUAL TO OR GREATER THAN 3-INCH DIAMETER)  CHANGE OF SETTING HOUSE SERVICE WATER CONNECTIONS (EQUAL TO OR GREATER THAN 3-INCH DIAMETER)  CHANGE OF SETTING HOUSE SERVICE WATER CONNECTIONS (EQUAL TO OR GREATER THAN 3-INCH DIAMETER)  CHANGE OF SETTING HOUSE SERVICE WATER CONNECTIONS (EQUAL TO OR GREATER THAN 3-INCH DIAMETER)   | HEM NUMBER and DESCRIPTION  63.11VC FURNISHING AND DELIVERING VARIOUS CASTINGS  64.11EL WITHDRAWING AND REPLACING HOUSE SERVICES USING 1-1/2- INCH OR LARGER SCREW TAPS  64.12ESEG  64.12ESEG  CUTTING AND OFFSETTING HOUSE SERVICE WATER CONNECTIONS  (EQUAL TO OR GREATER THAN 3-INCH DIAMETER)  64.12ESEG  CLITCH CONNECTIONS (EQUAL TO OR GREATER CONNECTIONS (EQUAL TO OR GREATER THAN 3-INCH DIAMETER)  64.12ESEG  CLITCH CONNECTIONS (EQUAL TO OR GREATER CONNECTIONS (EQUAL TO OR GREATER THAN 3-INCH DIAMETER)  64.12ESEG  CLITCH CONNECTIONS (EQUAL TO OR GREATER THAN 3-INCH DIAMETER)  CLITCH CONNECTIONS (EQUAL TO OR GREATER THAN 3-INCH DIAMETER)   | FORTINATE  THEM NUMBER and DESCRIPTION  63.11VC  FURNISHING AND DELIVERING VARIOUS CASTINGS  64.11EL  WITHDRAWING AND REPLACING HOUSE SERVICES USING 1-1/2- INCH OR LARGER SCREW TAPS  64.12COEG  CUTTING AND OFFSETTING HOUSE SERVICE WATER CONNECTIONS  (EQUAL TO OR GREATER THAN 3-INCH DIAMETER)  64.12ESEG  CHARGES SCREW TAPS  64.12ESEG  CUTTING AND OFFSETTING HOUSE SERVICE WATER CONNECTIONS  (EQUAL TO OR GREATER THAN 3-INCH DIAMETER)  64.12ESEG  CHARGES SCREW TAPS  64.12ESEG  CHARGES SCREW TAPS  COUNTING AND OFFSETTING HOUSE SERVICE WATER CONNECTIONS  (EQUAL TO OR GREATER THAN 3-INCH DIAMETER)  64.12ESEG  CHARGES SCREW TAPS  CHARGES SCREW TAPS  COUNTING AND OFFSETTING HOUSE SERVICE WATER CONNECTIONS  (EQUAL TO OR GREATER THAN 3-INCH DIAMETER)  | CALTING AND OFFSETTING HOUSE SERVICE WATER CONNECTIONS  CHAIL CONTING AND OFFSETTING HOUSE SERVICE WATER CONNECTIONS  CALTING AND OFFSETTING H   
   
   | ESTINATE  (IN FIGURES))  (S3.11VC  FURNISHING AND DELIVERING VARIOUS CASTINGS  (HANDRAWING AND REPLACING HOUSE SERVICES USING 1-1/2-INCH OR LARGER SCREW TAPS  (EQUAL TO OR GREATER THAN 3-INCH DIAMETER))  (A4.12EOEG  CUTTING AND OFFSETTING HOUSE SERVICE WATER CONNECTIONS (EQUAL TO OR GREATER THAN 3-INCH DIAMETER))   | 63.11VC FURNISHING AND DELIVERING VARIOUS CASTINGS 64.11EL WITTHDRAWING AND REPLACING HOUSE SERVICES USING 1-1/2- INCH OR LARGER SCREW TAPS 64.12COEG CUTTING AND OFFSETTING HOUSE SERVICE WATER CONNECTIONS (EQUAL TO OR GREATER THAN 3-INCH DIAMETER))   | 63.11VC FURNISHING AND DELIVERING VARIOUSE SERVICES USING 1-1/2- INCH OR LARGER SCREW TAPS  64.12COEG CUTTING AND OFFSETTING HOUSE SERVICE WATER CONNECTIONS (EQUAL TO OR GREATER THAN 3-INCH DIAMETER)  66.11 E. C.   | ESTINATE TEAN NUMBER AND DELIVERING VARIOUS CASTINGS FURNISHING AND DELIVERING HOUSE SERVICE WATER CONNECTIONS  64.12 COEG CUTTING AND OFFSETTING HOUSE SERVICE WATER CONNECTIONS  (EQUAL TO OR GREATER THAN 3-INCH DIAMETER)  (EQUAL TO OR GREATER THAN 3-INCH DIAMETER)  
  | ESTINATE THEN NUMBER and DESCRIPTION  63.11VC FURNISHING AND DELIVERING VARIOUS CASTINGS  64.11EL WITHDRAWING AND REPLACING HOUSE SERVICES USING 1-1/2- INCH OR LARGER SCREW TAPS  64.12COEG CUTTING AND OFFSETTING HOUSE SERVICE WATER CONNECTIONS  CUTTING AND OFFSETTING HOUSE SERVICE WATER CONNECTIONS  CUTTING AND OFFSETTING HOUSE SERVICE WATER CONNECTIONS  (EQUAL TO OR GREATER THAN 3-INCH DIAMETER)  
   | ESTINATE  63.11VC  FURNISHING AND DELIVERING VARIOUS CASTINGS  64.11EL  WITHDRAWING AND REPLACING HOUSE SERVICES USING 1-1/2- INCH OR LARGER SCREW TAPS  64.12COEG  CUTTING AND OFFSETTING HOUSE SERVICE WATER CONNECTIONS  (EQUAL TO OR GREATER THAN 3-INCH DIAMETER)   | ESTINATE  (IN FIGURES)  (S3.11VC FURNISHING AND DELIVERING VARIOUS CASTINGS  (4.11EL WITTHDRAWING AND OFFSETTING HOUSE SERVICES USING 1-1/2- INCH OR LARGER SCREW TAPS  (4.12COEG CUTTING AND OFFSETTING HOUSE SERVICE WATER CONNECTIONS  (AN TABLE STATEM ALICH DIAMETER)  (AN TABLE STATEM ALICH DIAMETER)  (AN TABLE STATEM TAPS  (AN TAPS  (AN TAPS  (AN TAPS  (AN TAPS  (A | ESTIMATE TIEM NUMBER and DESCRIPTION  63.11VC FURNISHING AND DELIVERING VARIOUS CASTINGS FURNISHING AND DELIVERING HOUSE SERVICES USING 1-1/2- INCH OR LARGER SCREW TAPS  64.12COEG CUTTING AND OFFSETTING HOUSE SERVICE WATER CONNECTIONS  COUTTING AND OFFSETTING HOUSE SERVICE WATER | ESTIMATE TEM NUMBER and DESCRIPTION  63.11VC FURNISHING AND DELIVERING VARIOUS CASTINGS FURNISHING AND DELIVERING VARIOUS SERVICES USING 1-1/2- INCH OR LARGER SCREW TAPS  64.12COEG CUTTING AND OFFSETTING HOUSE SERVICE WATER CONNECTIONS  CUTTING AND OFFSETTING HOUSE SERVICE WATER CONNECTIONS  FURNISH NUMBER (AND FEBET TING HOUSE SERVICE WATER CONNECTIONS)  FURNISH NUMBER (AND FEBET TING HOUSE SERVICE WATER CONNECTIONS)  FURNISH NUMBER (AND FEBET TING HOUSE SERVICE WATER CONNECTIONS)  FURNISH NUMBER (AND FEBET TING HOUSE SERVICE WATER CONNECTIONS)  FURNISH (AND FEBET TING HOUSE SERVICE WATER CONNECTIONS)  | 63.11VC FURRINSHING AND DELIVERING VARIOUS CASTINGS FURRINSHING AND DELIVERING VARIOUS CASTINGS FURRINSHING AND DELIVERING VARIOUS CASTINGS FURRINSHING AND REPLACING HOUSE SERVICES USING 1-1/2- INCH OR LARGER SCREW TAPS 64.12COEG CUTTING AND OFFSETTING HOUSE SERVICE WATER CONNECTIONS CUTTING AND OFFSETTING HOUSE SERVICE WATER CONNECTIONS   
  | ESTIMATE  (UNIT GOLEARS)  (S3.11VC FURNISHING AND DELIVERING VARIOUS CASTINGS FURNISHING AND DELIVERING VARIOUS CASTINGS  (64.11EL WITHDRAWING AND REPLACING HOUSE SERVICES USING 1-1/2- INCH OR LARGER SCREW TAPS  (64.12COEG  (U.F.)   | ESTIMATE  CHAUANTITY  CHAUANTI | 63.11VC         TONS         FACH         CINSTREMENSITY         CTS         FACH         CONS         FACH         CTS         FACH         CTS         FACH         CTS         FACH         CTS         FACH         CTS         FACH         FACH         CTS         FACH  | ESTIMATE TIEM NUMBER and DESCRIPTION  GROUNTITY  GROUNT | 63.11VC EURINISHING AND DELIVERING VARIOUS CASTINGS FURNISHING AND REPLACING HOUSE SERVICES USING 1-1/2- INCH OR LARGER SCREW TAPS  ESTIMATE  OF QUANTIFY TONS TONS TONS TONS TONS TONS TONS TONS  | 63.11VC TONS TONS TONS TONS TONS TONS TONS TONS  | ESTINATE (INFIGURES)   
   |  |  |
| ### CONTINUES AND INSTALLING AND INSTALLING BOLDARS  ### CONTINUES BETWING BOLD TO OR GREATER THAN 3-INCH DIAMETER)  ### CONTINUES DELIVERING AND INSTALLING WAIRS FOR THE FORM ETC., COMPLETE, FOR RESTRANING JOINTS  ### CONTINUES DELIVERING AND INSTALLING BANDS RODS.  ### CONTINUES DELIVERING RODS.  | 63.11VC FURNISHING AND DELIVERING WATER CONNECTIONS FURNISHING AND DELIVERING WATER CONNECTIONS FOR CALLACTER  64.12ESEG EXTENDING HOUSE SERVICE WATER CONNECTIONS FOR CALLACTER  64.13WC12 FOR CALLACTER  65.00 FOR CALLACTER  66.13WC12 FOR CALLACTER  66.13WC12 FOR CALLACTER  66.13WC12 FOR CALLACTER  66.13WC12 FOR CALLACTER  67.00 F | 63.11VC         TIEM NUMBER and DESCRIPTION         CERCILAMITITY         UNIT         CHARGORES           63.11VC         15.00         TONS         TONS         CACH           FURNISHING AND DELIVERING VARIOUS CASTINGS         5.00         EACH         FACH           WITHDRAWING AND REPLACING HOUSE SERVICES USING 1-1/2-INCH OR LARGER SCREW TAPS         25.00         L.F.         CACH           64.12COEG         CUTTING AND OFFSETTING HOUSE SERVICE WATER CONNECTIONS (EQUAL TO OR GREATER THAN 3-INCH DIAMETER)         10.00         L.F.         CACH           64.12ESEG         EXCIENDING HOUSE SERVICE WATER CONNECTIONS (EQUAL TO OR GREATER THAN 3-INCH DIAMETER)         3.00         EACH         CACH           64.13WC12         3.00         EACH         CACH         CACH         CACH   | ### CALLING AND DELIVERING VARIOUS CASTINGS  #### CALLING AND DELIVERING VARIOUS CASTINGS  ##### CALLING AND DELIVERING VARIOUS CASTINGS  ###################################  | ### CALLING AND DELIVERING VARIOUS CASTINGS  #### CALLIFL  WITH DRAWNING AND DELIVERING VARIOUS CASTINGS  ###################################  | ### CALLER CONNECTIONS (EQUAL TO OR GREATER THAN 3-INCH DIAMETER)  #### CALLES CONNECTIONS (EQUAL TO OR GREATER THAN 3-INCH DIAMETER)  ###################################   | ### CASTINATE CONNECTIONS (EQUAL TO OR GREATER THAN 3-INCH DIAMETER)  #### CASTINATE  #### CASTINATE  #### CASTINATE  #### CASTINATE  #### CASTINATE  #### CASTINATE  ##### CASTINATE  ##### CASTINATE  ###################################  
   | ### CASTIMATE  ### CASTIMAS  ### CASTIMAS  ### CASTIMAS  ### CASTIMAS  #### CASTIMAS  ### CAS | CATTING AND DELIVERING HOUSE SERVICE WATER CONNECTIONS (EQUAL TO OR GREATER THAN 3-INCH DIAMETER)  CESTIMATE  CESTIMATE  CESTIMATE  CESTIMATE  CONSIDERS)  CONSIDERS)  CONSIDERS  CONSIDERS | CALTIEL WITHORAWING AND DELIVERING VARIOUS SERVICES USING 1-1/2- INCH OR LARGER SCREW TAPS  64.12ESEG  ESTINATE  (UNIT CHANKING AND DELIVERING VARIOUS CASTINGS  CUTTING AND OF-SETTING HOUSE SERVICE WATER CONNECTIONS  (EQUAL TO OR GREATER THAN 3-INCH DIAMETER)  CHANGE OF SETTING HOUSE SERVICE WATER CONNECTIONS  (EQUAL TO OR GREATER THAN 3-INCH DIAMETER)  CHANGE OF SETTING HOUSE SERVICE WATER CONNECTIONS (EQUAL TO OR GREATER THAN 3-INCH DIAMETER)  CHANGE OF SETTING HOUSE SERVICE WATER CONNECTIONS (EQUAL TO OR GREATER THAN 3-INCH DIAMETER)  CHANGE OF SETTING HOUSE SERVICE WATER CONNECTIONS (EQUAL TO OR GREATER THAN 3-INCH DIAMETER)  CHANGE OF SETTING HOUSE SERVICE WATER CONNECTIONS (EQUAL TO OR GREATER THAN 3-INCH DIAMETER)  CHANGE OF SETTING HOUSE SERVICE WATER CONNECTIONS (EQUAL TO OR GREATER THAN 3-INCH DIAMETER)   | HEM NUMBER and DESCRIPTION  63.11VC FURNISHING AND DELIVERING VARIOUS CASTINGS  64.11EL WITHDRAWING AND REPLACING HOUSE SERVICES USING 1-1/2- INCH OR LARGER SCREW TAPS  64.12ESEG  64.12ESEG  CUTTING AND OFFSETTING HOUSE SERVICE WATER CONNECTIONS  (EQUAL TO OR GREATER THAN 3-INCH DIAMETER)  64.12ESEG  CLITCH CONNECTIONS (EQUAL TO OR GREATER CONNECTIONS (EQUAL TO OR GREATER THAN 3-INCH DIAMETER)  64.12ESEG  CLITCH CONNECTIONS (EQUAL TO OR GREATER CONNECTIONS (EQUAL TO OR GREATER THAN 3-INCH DIAMETER)  64.12ESEG  CLITCH CONNECTIONS (EQUAL TO OR GREATER THAN 3-INCH DIAMETER)  CLITCH CONNECTIONS (EQUAL TO OR GREATER THAN 3-INCH DIAMETER)   | FORTINATE  THEM NUMBER and DESCRIPTION  63.11VC  FURNISHING AND DELIVERING VARIOUS CASTINGS  64.11EL  WITHDRAWING AND REPLACING HOUSE SERVICES USING 1-1/2- INCH OR LARGER SCREW TAPS  64.12COEG  CUTTING AND OFFSETTING HOUSE SERVICE WATER CONNECTIONS  (EQUAL TO OR GREATER THAN 3-INCH DIAMETER)  64.12ESEG  CHARGES SCREW TAPS  64.12ESEG  CUTTING AND OFFSETTING HOUSE SERVICE WATER CONNECTIONS  (EQUAL TO OR GREATER THAN 3-INCH DIAMETER)  64.12ESEG  CHARGES SCREW TAPS  64.12ESEG  CHARGES SCREW TAPS  COUNTING AND OFFSETTING HOUSE SERVICE WATER CONNECTIONS  (EQUAL TO OR GREATER THAN 3-INCH DIAMETER)  64.12ESEG  CHARGES SCREW TAPS  CHARGES SCREW TAPS  COUNTING AND OFFSETTING HOUSE SERVICE WATER CONNECTIONS  (EQUAL TO OR GREATER THAN 3-INCH DIAMETER)  | CALTING AND OFFSETTING HOUSE SERVICE WATER CONNECTIONS  CALTING AND OFFSETTING HOUSE S   
   
   | ESTINATE  (IN FIGURES))  (S3.11VC  FURNISHING AND DELIVERING VARIOUS CASTINGS  (HANDRAWING AND REPLACING HOUSE SERVICES USING 1-1/2-INCH OR LARGER SCREW TAPS  (EQUAL TO OR GREATER THAN 3-INCH DIAMETER))  (A4.12EOEG  CUTTING AND OFFSETTING HOUSE SERVICE WATER CONNECTIONS (EQUAL TO OR GREATER THAN 3-INCH DIAMETER))   | 63.11VC FURNISHING AND DELIVERING VARIOUS CASTINGS 64.11EL WITTHDRAWING AND REPLACING HOUSE SERVICES USING 1-1/2- INCH OR LARGER SCREW TAPS 64.12COEG CUTTING AND OFFSETTING HOUSE SERVICE WATER CONNECTIONS (EQUAL TO OR GREATER THAN 3-INCH DIAMETER))   | 63.11VC FURNISHING AND DELIVERING VARIOUSE SERVICES USING 1-1/2- INCH OR LARGER SCREW TAPS  64.12COEG CUTTING AND OFFSETTING HOUSE SERVICE WATER CONNECTIONS (EQUAL TO OR GREATER THAN 3-INCH DIAMETER)  66.11 E. C.   | ESTINATE TEAN NUMBER AND DELIVERING VARIOUS CASTINGS FURNISHING AND DELIVERING HOUSE SERVICE WATER CONNECTIONS  64.12 COEG CUTTING AND OFFSETTING HOUSE SERVICE WATER CONNECTIONS  (EQUAL TO OR GREATER THAN 3-INCH DIAMETER)  (EQUAL TO OR GREATER THAN 3-INCH DIAMETER)  
  | ESTINATE THEN NUMBER and DESCRIPTION  63.11VC FURNISHING AND DELIVERING VARIOUS CASTINGS  64.11EL WITHDRAWING AND REPLACING HOUSE SERVICES USING 1-1/2- INCH OR LARGER SCREW TAPS  64.12COEG CUTTING AND OFFSETTING HOUSE SERVICE WATER CONNECTIONS  CUTTING AND OFFSETTING HOUSE SERVICE WATER CONNECTIONS  CUTTING AND OFFSETTING HOUSE SERVICE WATER CONNECTIONS  (EQUAL TO OR GREATER THAN 3-INCH DIAMETER)  
   | ESTINATE  63.11VC  FURNISHING AND DELIVERING VARIOUS CASTINGS  64.11EL  WITHDRAWING AND REPLACING HOUSE SERVICES USING 1-1/2- INCH OR LARGER SCREW TAPS  64.12COEG  CUTTING AND OFFSETTING HOUSE SERVICE WATER CONNECTIONS  (EQUAL TO OR GREATER THAN 3-INCH DIAMETER)   | ESTINATE  (IN FIGURES)  (S3.11VC FURNISHING AND DELIVERING VARIOUS CASTINGS  (4.11EL WITTHDRAWING AND OFFSETTING HOUSE SERVICES USING 1-1/2- INCH OR LARGER SCREW TAPS  (4.12COEG CUTTING AND OFFSETTING HOUSE SERVICE WATER CONNECTIONS  (AN TABLE STATEM ALICH DIAMETER)  (AN TABLE STATEM ALICH DIAMETER)  (AN TABLE STATEM TAPS  (AN TAPS  (AN TAPS  (AN TAPS  (AN TAPS  (A | ESTIMATE TIEM NUMBER and DESCRIPTION  63.11VC FURNISHING AND DELIVERING VARIOUS CASTINGS FURNISHING AND DELIVERING HOUSE SERVICES USING 1-1/2- INCH OR LARGER SCREW TAPS  64.12COEG CUTTING AND OFFSETTING HOUSE SERVICE WATER CONNECTIONS  COUTTING AND OFFSETTING HOUSE SERVICE WATER | ESTIMATE TEM NUMBER and DESCRIPTION  63.11VC FURNISHING AND DELIVERING VARIOUS CASTINGS FURNISHING AND DELIVERING VARIOUS SERVICES USING 1-1/2- INCH OR LARGER SCREW TAPS  64.12COEG CUTTING AND OFFSETTING HOUSE SERVICE WATER CONNECTIONS  CUTTING AND OFFSETTING HOUSE SERVICE WATER CONNECTIONS  FURNISH NUMBER (AND FEBET TING HOUSE SERVICE WATER CONNECTIONS)  FURNISH NUMBER (AND FEBET TING HOUSE SERVICE WATER CONNECTIONS)  FURNISH NUMBER (AND FEBET TING HOUSE SERVICE WATER CONNECTIONS)  FURNISH NUMBER (AND FEBET TING HOUSE SERVICE WATER CONNECTIONS)  FURNISH (AND FEBET TING HOUSE SERVICE WATER CONNECTIONS)  | 63.11VC FURRINSHING AND DELIVERING VARIOUS CASTINGS FURRINSHING AND DELIVERING VARIOUS CASTINGS FURRINSHING AND DELIVERING VARIOUS CASTINGS FURRINSHING AND REPLACING HOUSE SERVICES USING 1-1/2- INCH OR LARGER SCREW TAPS 64.12COEG CUTTING AND OFFSETTING HOUSE SERVICE WATER CONNECTIONS CUTTING AND OFFSETTING HOUSE SERVICE WATER CONNECTIONS   
  | ESTIMATE  (UNIT GOLEARS)  (S3.11VC FURNISHING AND DELIVERING VARIOUS CASTINGS FURNISHING AND DELIVERING VARIOUS CASTINGS  (64.11EL WITHDRAWING AND REPLACING HOUSE SERVICES USING 1-1/2- INCH OR LARGER SCREW TAPS  (64.12COEG  (U.F.)   | ESTIMATE  CHAUANTITY  CHAUANTI | 63.11VC         TONS         FACH         CINSTREMENSITY         CTS         FACH         CONS         FACH         CTS         FACH         CTS         FACH         CTS         FACH         CTS         FACH         CTS         FACH         FACH         CTS         FACH  | ESTIMATE TIEM NUMBER and DESCRIPTION  GROUNTITY  GROUNT | 63.11VC EURINISHING AND DELIVERING VARIOUS CASTINGS FURNISHING AND REPLACING HOUSE SERVICES USING 1-1/2- INCH OR LARGER SCREW TAPS  ESTIMATE  OF QUANTIFY TONS TONS TONS TONS TONS TONS TONS TONS  | 63.11VC TONS TONS TONS TONS TONS TONS TONS TONS  | ESTINATE (INFIGURES)   
   |  |  |
| ### CONTINUER AND DELIVER AND DELIVERING VARIOUS CASTINGS  #### CONTINUED AND DELIVERING VARIOUS CASTINGS  ##### CONTINUED AND DELIVERING VARIOUS CASTINGS  ###################################  | 63.11VC         TIEM NUMBER and DESCRIPTION         65.00         TONS         TONS         (NFIGURES)         ESTIMATE         CITS IT         CITS IT         COLIDARS         CITS IT         CITS I  | 63.11VC FURNISHING AND DELIVERING VARIOUS CASTINGS FURNISHING AND DELIVERING HOUSE SERVICES USING 1-1/2-  64.12COEG CUITING AND OFFSETTING HOUSE SERVICE WATER CONNECTIONS FECULAL TO OR GREATER THAN 3-INCH DIAMETER)  64.12COEG CUITING AND OFFSETTING HOUSE SERVICE WATER CONNECTIONS FECULAL TO OR GREATER THAN 3-INCH DIAMETER)  64.12COEG CUITING AND OFFSETTING HOUSE SERVICE WATER CONNECTIONS FECULAL TO OR GREATER THAN 3-INCH DIAMETER)  64.13WC12 FURNISHING, DELIVERING AND INSTALLING WET CONNECTION SLEEVE ON 12-INCH WATER WAIN PIPE WITH VARIOUS OUTLETS   | ### CALLICOPEG  CA | CALTING AND DELIVERING HOUSE SERVICE WATER CONNECTIONS (EQUAL TO OR GREATER THAN 3-INCH DIAMETER))  CASTINGAL THEL  WITH DRAWING AND DELIVERING VARIOUS CASTINGS  CATTLIEL  WITH DRAWING AND REPLACING HOUSE SERVICES USING 1-1/2- INCH OR LARGER SCREW TAPS  CATTLING AND OFFSETTING HOUSE SERVICE WATER CONNECTIONS  CATTLING AND OFFSETTING HOUSE SERVICE WATER CONNECTIONS (EQUAL TO OR GREATER THAN 3-INCH DIAMETER))  CATTLING AND OFFSETTING HOUSE SERVICE WATER CONNECTIONS (EQUAL TO OR GREATER THAN 3-INCH DIAMETER))  CATTLING AND OFFSETTING HOUSE SERVICE WATER CONNECTIONS (EQUAL TO OR GREATER THAN 3-INCH DIAMETER))   | ### CALLING AND DELIVERING VARIOUSE SERVICES USING 1-172-  WITH DRAWING AND DELIVERING VARIOUS CASTINGS  64.11EL  WITH DRAWING AND DELIVERING VARIOUS CASTINGS  64.11EL  WITH DRAWING AND DELIVERING HOUSE SERVICES USING 1-172- INCH OR LARGER SCREW TAPS  64.12COEG  CUTTING AND OFFSETTING HOUSE SERVICE WATER CONNECTIONS  (64.12ESEG  EXTENDING HOUSE SERVICE WATER CONNECTIONS (EQUAL TO OR GREATER THAN 3-INCH DIAMETER))  EXTENDING HOUSE SERVICE WATER CONNECTIONS (EQUAL TO OR GREATER THAN 3-INCH DIAMETER))  EXTENDING HOUSE SERVICE WATER CONNECTIONS (EQUAL TO OR GREATER THAN 3-INCH DIAMETER))   | ### CALLING AND DELIVERING HOUSE SERVICES USING 1-1/2- INCH OR LARGER SCREW TAPS  64.12COPEG  CULTING AND OFFSETTING HOUSE SERVICE WATER CONNECTIONS  (EQUAL TO OR GREATER THAN 3-INCH DIAMETER)  ESTIMATE  (INCH OR LARGER SCREW TAPS  GA.12COPEG  CULTING AND OFFSETTING HOUSE SERVICE WATER CONNECTIONS  (EQUAL TO OR GREATER THAN 3-INCH DIAMETER)  ESTENDING HOUSE SERVICE WATER CONNECTIONS  (EQUAL TO OR GREATER THAN 3-INCH DIAMETER)  EXTENDING HOUSE SERVICE WATER CONNECTIONS  (EQUAL TO OR GREATER THAN 3-INCH DIAMETER)  EXTENDING HOUSE SERVICE WATER CONNECTIONS  (EQUAL TO OR GREATER THAN 3-INCH DIAMETER)  EXTENDING HOUSE SERVICE WATER CONNECTIONS  (EQUAL TO OR GREATER THAN 3-INCH DIAMETER)  
  | ### CALLING AND DELIVERING VARIOUSE SERVICES USING 1-1/2-    CALLICOPEG CONTING AND OFFSETTING HOUSE SERVICE WATER CONNECTIONS (EQUAL TO OR GREATER THAN 3-INCH DIAMETER)    CALLICOPEG CONTING HOUSE SERVICE WATER CONNECTIONS (EQUAL TO OR GREATER THAN 3-INCH DIAMETER)    CALLICOPEG CONTING HOUSE SERVICE WATER CONNECTIONS (EQUAL TO OR GREATER THAN 3-INCH DIAMETER)    CALLICOPEG CONTING HOUSE SERVICE WATER CONNECTIONS (EQUAL TO OR GREATER THAN 3-INCH DIAMETER)    CALLICOPEG CONTING HOUSE SERVICE WATER CONNECTIONS (EQUAL TO OR GREATER THAN 3-INCH DIAMETER)    CALLICOPEG CONNECTIONS (EQUAL TO OR GREATER THAN 3-INCH DIAMETER)    CALLICOPEG CONNECTIONS (EQUAL TO OR GREATER THAN 3-INCH DIAMETER)    CALLICOPEG CONNECTIONS (EQUAL TO OR GREATER THAN 3-INCH DIAMETER)   | ## COUNTING AND DELIVERING HOUSE SERVICE WATER CONNECTIONS (EQUAL TO OR GREATER THAN 3-INCH DIAMETER)  ### CASHIMATE  ### CASH | ### HITEM NUMBER and DESCRIPTION  63.11VC FURNISHING AND DELIVERING VARIOUS CASTINGS  64.11EL WITHORAWING AND OFFSETTING HOUSE SERVICES USING 1-1/2- INCH OR LARGER SCREW TAPS  64.12ESEG  EACH WITHORAWING AND OFFSETTING HOUSE SERVICE WATER CONNECTIONS  (EQUAL TO OR GREATER THAN 3-INCH DIAMETER)  64.12ESEG  EXTRINING HOUSE SERVICE WATER CONNECTIONS (EQUAL TO OR GREATER THAN 3-INCH DIAMETER)  FOR STATEMBING HOUSE SERVICE WATER CONNECTIONS (EQUAL TO OR GREATER THAN 3-INCH DIAMETER)  FOR STATEMBING HOUSE SERVICE WATER CONNECTIONS (EQUAL TO OR GREATER THAN 3-INCH DIAMETER)  FOR STATEMBING HOUSE SERVICE WATER CONNECTIONS (EQUAL TO OR GREATER THAN 3-INCH DIAMETER)  FOR STATEMBING HOUSE SERVICE WATER CONNECTIONS (EQUAL TO OR GREATER THAN 3-INCH DIAMETER)  | HEM NUMBER and DESCRIPTION  63.11VC FURNISHING AND DELIVERING VARIOUS CASTINGS  64.11EL WITHDRAWING AND REPLACING HOUSE SERVICES USING 1-1/2- INCH OR LARGER SCREW TAPS  64.12ESEG  64.12ESEG  CUTTING AND OFFSETTING HOUSE SERVICE WATER CONNECTIONS  (EQUAL TO OR GREATER THAN 3-INCH DIAMETER)  64.12ESEG  CLITCH CONNECTIONS (EQUAL TO OR GREATER THAN 3-INCH DIAMETER)  64.12ESEG  CLITCH CONNECTIONS (EQUAL TO OR GREATER THAN 3-INCH DIAMETER)  64.12ESEG  CLITCH CONNECTIONS (EQUAL TO OR GREATER THAN 3-INCH DIAMETER)  | ESTIMATE  THEM NUMBER and DESCRIPTION  63.11VC  FURNISHING AND DELIVERING VARIOUS CASTINGS  64.11EL  WITHDRAWING AND REPLACING HOUSE SERVICES USING 1-1/2- INCH OR LARGER SCREW TAPS  64.12COEG  CUTTING AND OFFSETTING HOUSE SERVICE WATER CONNECTIONS  (EQUAL TO OR GREATER THAN 3-INCH DIAMETER)  64.12ESEG  CHANGE SERVICE WATER CONNECTIONS  (EQUAL TO OR GREATER THAN 3-INCH DIAMETER)  64.12ESEG  CHANGE SERVICE WATER CONNECTIONS  (EQUAL TO OR GREATER THAN 3-INCH DIAMETER)  64.12ESEG  CHANGE SERVICE WATER CONNECTIONS  (EQUAL TO OR GREATER THAN 3-INCH DIAMETER)   | ### CONTING AND OFFSETTING HOUSE SERVICE WATER CONNECTIONS    CALIFIC CONTING AND OFFSETTING HOUSE SERVICE WATER CONNECTIONS    CALIFIC CONTING AND OFFSETTING HOUSE SERVICE WATER CONNECTIONS   CALIFIC CONTING AND OFFSETTING HOUSE SERVICE WATER CONNECTIONS (EQUAL TO OR GREATER THAN 3-INCH DIAMETER)    CALIFIC CONTING AND OFFSETTING HOUSE SERVICE WATER CONNECTIONS (EQUAL TO OR GREATER THAN 3-INCH DIAMETER)    CALIFIC CONTING AND OFFSETTING HOUSE SERVICE WATER CONNECTIONS (EQUAL TO OR GREATER THAN 3-INCH DIAMETER)    CALIFIC CONTING AND OFFSETTING HOUSE SERVICE WATER CONNECTIONS (EQUAL TO OR GREATER THAN 3-INCH DIAMETER)    CALIFIC CONTING AND OFFSETTING
HOUSE SERVICE WATER CONNECTIONS (EQUAL TO OR GREATER THAN 3-INCH DIAMETER)    CALIFIC CONTING AND OFFSETTING HOUSE SERVICE WATER CONNECTIONS (EQUAL TO OR GREATER THAN 3-INCH DIAMETER)    CALIFIC CONTING AND OFFSETTING HOUSE SERVICE WATER CONNECTIONS (EQUAL TO OR GREATER THAN 3-INCH DIAMETER)   
   | ESTINATE  (IN FIGURES))  63.11VC  FURNISHING AND DELIVERING VARIOUS CASTINGS  64.11EL  WITH DRAWING AND REPLACING HOUSE SERVICES USING 1-1/2- INCH OR LARGER SCREW TAPS  64.12COEG  CUTTING AND OFFSETTING HOUSE SERVICE WATER CONNECTIONS  (EQUAL TO OR GREATER THAN 3-INCH DIAMETER))  10.00  11.00  12.00  13.11VC  15.00  14.00  14.00  15.00  16.00  16.00  16.00  17.00  18.00  19.00  | 63.11VC FURNISHING AND DELIVERING VARIOUS CASTINGS 64.11EL WITHDRAWING AND REPLACING HOUSE SERVICES USING 1-1/2- INCH OR LARGER SCREW TAPS 64.12COEG CUTTING AND OFFSETTING HOUSE SERVICE WATER CONNECTIONS (EQUAL TO OR GREATER THAN 3-INCH DIAMETER))  | 63.11VC FURNISHING AND DELIVERING VARIOUS SERVICES USING 1-1/2- WITHDRAWING AND PEPLACING HOUSE SERVICES USING 1-1/2- INCH OR LARGER SCREW TAPS G4.12COEG CUTTING AND OFFSETTING HOUSE SERVICE WATER CONNECTIONS (EQUAL TO OR GREATER THAN 3-INCH DIAMETER)   
  | ESTINATE TEM NUMBER and DESCRIPTION  GEQUANTITY  GALLIEL  WITHORAWING AND DELIVERING VARIOUS CASTINGS  GALLIEL  WITHORAWING AND DELIVERING HOUSE SERVICES USING 1-1/2- INCH OR LARGER SCREW TAPS  GALLICOEG  CUTTING AND OFFSETTING HOUSE SERVICE WATER CONNECTIONS  (EQUAL TO OR GREATER THAN 3-INCH DIAMETER)  CUTTING AND OFFSETTING HOUSE SERVICE WATER CONNECTIONS  (EQUAL TO OR GREATER THAN 3-INCH DIAMETER)  
  | ESTINATE BY INDIA BER AND DELIVERING VARIOUS CASTINGS FURNISHING AND DELIVERING VARIOUS CASTINGS  64.11EL WITHDRAWING AND REPLACING HOUSE SERVICES USING 1-1/2- INCH OR LARGER SCREW TAPS  64.12COEG  CUTTING AND OFFSETTING HOUSE SERVICE WATER CONNECTIONS (EQUAL TO OR GREATER THAN 3-INCH DIAMETER))   | ESTINIATE (IN FIGURES)  63.11VC FURNISHING AND DELIVERING VARIOUS CASTINGS  64.11EL WITHDRAWING AND REPLACING HOUSE SERVICES USING 1-1/2- INCH OR LARGER SCREW TAPS  64.12COEG CUTTING AND OFFSETTING HOUSE SERVICE WATER CONNECTIONS (EQUAL TO OR GREATER THAN 3-INCH DIAMETER)  
  | ESTINATE TEM NUMBER and DESCRIPTION  G. QUANTITY  G. COUTING AND OFFSETTING HOUSE SERVICE WATER CONNECTIONS  G. 11 EL  WITHDRAWING AND OFFSETTING HOUSE SERVICE WATER CONNECTIONS  G. 11 EL  WITHDRAWING AND OFFSETTING HOUSE SERVICE WATER CONNECTIONS  G. 11 EL  WITHDRAWING AND OFFSETTING HOUSE SERVICE WATER CONNECTIONS  G. 11 EL  WITHDRAWING AND OFFSETTING HOUSE SERVICE WATER CONNECTIONS  G. 11 EL  WITHDRAWING AND OFFSETTING HOUSE SERVICE WATER CONNECTIONS  G. 11 EL  WITHDRAWING AND OFFSETTING HOUSE SERVICE WATER CONNECTIONS  G. 11 EL  WITHDRAWING AND OFFSETTING HOUSE SERVICE WATER CONNECTIONS  G. 11 EL  WITHDRAWING AND OFFSETTING HOUSE SERVICE WATER CONNECTIONS  G. 11 EL  WITHDRAWING AND OFFSETTING HOUSE SERVICE WATER CONNECTIONS  G. 11 EL  WITHDRAWING AND OFFSETTING HOUSE SERVICE WATER CONNECTIONS  G. 11 EL  WITHDRAWING AND OFFSETTING HOUSE SERVICE WATER CONNECTIONS  G. 11 EL  WITHDRAWING AND OFFSETTING HOUSE SERVICE WATER CONNECTIONS  G. 11 EL  WITHDRAWING AND OFFSETTING HOUSE SERVICE WATER CONNECTIONS  G. 11 EL  WITHDRAWING AND OFFSETTING HOUSE SERVICE WATER CONNECTIONS  G. 11 EL  WITHDRAWING AND OFFSETTING HOUSE SERVICE WATER CONNECTIONS  G. 11 EL  WITHDRAWING AND OFFSETTING HOUSE SERVICE WATER CONNECTIONS  G. 11 EL  WITHDRAWING AND OFFSETTING HOUSE SERVICE WATER CONNECTIONS  G. 11 EL  WITHDRAWING AND OFFSETTING HOUSE SERVICE WATER CONNECTIONS  G. 11 EL  WITHDRAWING AND OFFSETTING HOUSE SERVICE WATER CONNECTIONS  G. 11 EL  WITHDRAWING AND OFFSETTING HOUSE SERVICE WATER CONNECTIONS  G. 11 EL  WITHDRAWING AND OFFSETTING HOUSE SERVICE WATER CONNECTIONS  G. 11 EL  WITHDRAWING AND OFFSETTING HOUSE SERVICE WATER CONNECTIONS  G. 11 EL  WITHDRAWING AND OFFSETTING HOUSE SERVICE WATER CONNECTIONS  WITHDRAWING AND OFFSETTING HOUSE SERVICE WATER CONNECTIONS  G. 11 EL  WITHDRAWING AND OFFSETTING HOUSE SERVICE WATER CONNECTIONS  WITHDRAWING HOUSE | ESTIMATE TIEM NUMBER and DESCRIPTION  GRALITEL  WITH DRAWING AND DELIVERING HOUSE SERVICE SUSING 1-1/2- INCH OR LARGER SCREW TAPS  G4.12COEG  CUTTING AND OFFSETTING HOUSE SERVICE WATER CONNECTIONS  G6.11C. CONTING AND OFFSETTING HOUSE SERVICE WATER CONNE | ESTIMATE  GE QUANTIFITY  TONS  FURRISHING AND DELIVERING VARIOUS CASTINGS  FURRISHING AND DELIVERING VARIOUS SERVICES USING 1-1/2- INCH OR LARGER SCREW TAPS  GE QUANTIFITY  TONS  FURRISHING AND REPLACING HOUSE SERVICES USING 1-1/2- INCH OR LARGER SCREW TAPS  GE QUANTIFICAND OFFSETTING HOUSE SERVICE WATER CONNECTIONS  CUTTING AND OFFSETTING HOUSE SERVICE WATER CONNECTIONS  CONTROLL SERVICE W | 63.11VC FURNISHING AND DELIVERING VARIOUS CASTINGS FURNISHING AND DELIVERING HOUSE SERVICES USING 1-1/2- INCH OR LARGER SCREW TAPS  64.12COEG CUTTING AND OFFSETTING HOUSE SERVICE WATER CONNECTIONS  CUTTING AND OFFSETTING HOUSE SERVICE WATER CONNECTIONS  | ESTIMATE OF QUANTITY OF QUANTI | 63.11VC         ESTIMATE         (UNIT         EDUEARS         CTS         F           63.11VC         15.00         TONS         TONS         CTS         F           FURNISHING AND DELIVERING VARIOUS CASTINGS         64.11EL         5.00         EACH         EACH         EACH           WITHDRAWING AND REPLACING HOUSE SERVICES USING 1-1/2- INCH OR LARGER SCREW TAPS         INCH OR LARGER SCREW TAPS         EACH         EACH           64.12COEG         L.F.         L.F.         EACH         EACH         EACH   | 63.11VC FURNISHING AND DELIVERING VARIOUS CASTINGS FURNISHING AND DELIVERING HOUSE SERVICES USING 1-1/2- inch OR LARGER SCREW TAPS 64.12COEG L.F. (UN FIGURES))  64.12COEG (UN FIGURAFIE) (UN FIGURES)  65.00 EACH FACH FACH FACH FACH FACH FACH FACH F  | ESTIMATE TIEM NUMBER and DESCRIPTION  GRALITOR  GRALITEL  GRALITOR  GRALITEL  GRACH  GRALITEL  WITHDRAWING AND REPLACING HOUSE SERVICES USING 1-1/2- INCH OR LARGER SCREW TAPS  GRALITEL  WITHDRAWING AND REPLACING HOUSE SERVICES USING 1-1/2- INCH OR LARGER SCREW TAPS  GRALITCOFEG  GRALITEL  GRALITEL  FOR QUANTITY  TONIS  TON | 63.11VC FURNISHING AND DELIVERING VARIOUS CASTINGS FURNISHING AND DELIVERING VARIOUS SERVICES USING 1-1/2- INCH OR LARGER SCREW TAPS  ESTIMATE  OF QUANTIFY TONS TONS TONS TONS TONS TONS  EACH  64.11EL  WITHDRAWING AND REPLACING HOUSE SERVICES USING 1-1/2- INCH OR LARGER SCREW TAPS  
   | 63.11VC GEQUANTITIY OF QUANTITIY FOURES) ESTRIMATE 63.11VC TONS TONS TONS FURBING AND DELIVERING VARIOUS CASTINGS 64.11EL  | ESTINATE (INFIGURES)   |  |  |



4/29/2019 10:03 AM

NEW YORK CITY DEPARTMENT OF DESIGN AND CONSTRUCTION DIVISION OF INFRASTRUCTURE - BUREAU OF DESIGN

CONTRACT PIN: 8502014WM0004C PROJECT ID: BED778A

REBID: N/A

+ 300		The second secon			
Sko š	TEM NUMBER - B DESCRIPTION	COL 3 ENGINEER'S ESTIMATE OF ON ANTITY	* 100 E	UNIT PRICE (EXTEN (IN FLOURES)	COL 6 EXTENDED AMOUNT (IN FIGURES)
660	65.31FF FURNISHING, DELIVERING AND PLACING FILTER FABRIC Unit price bid shall not be less than: \$ 0.10	25,930.00	n.		
90,	65.41PS20 FURNISHING, DELIVERING AND INSTALLING 20-INCH PIPE-TO-WALL PENETRATION SEAL, INCLUDING STEEL SLEEVE AND ANCHOR/WATER STOP PLATE	4.00	ЕАСН		
101	65,41PS48 FURNISHING, DELIVERING AND INSTALLING 48-INCH PIPE-TO-WALL PENETRATION SEAL, INCLUDING STEEL SLEEVE AND ANCHOR/WATER STOP PLATE	9.00	EACH		
102	65.51PC FURNISHING AND PLACING CAST-IN-PLACE CONCRETE CLASS 40 AND PRECAST CONCRETE CLASS 50	74.00	.≺.		
103	65.61SS FURNISHING, DELIVERING AND PLACING STRUCTURAL, REINFORCING AND MISCELLANEOUS STEEL	6,050.00	LBS.		
<b>1</b> 01	65.71SG FURNISHING, DELIVERING AND PLACING SCREENED GRAVEL OR SCREENED BROKEN STONE BEDDING	205.00	C.Y.		
105	7.13 B MAINTENANCE OF SITE Unit price bid shall not be less then: \$5,000.00	18.00	MONTH		

Department of Design and Construction

4/29/2019 10:03 AM

NEW YORK CITY DEPARTMENT OF DESIGN AND CONSTRUCTION DIVISION OF INFRASTRUCTURE - BUREAU OF DESIGN

CONTRACT PIN: 8502014WM0004C PROJECT ID: BED778A

**BID SCHEDULE FORM** 

REBID: N/A

COL 1 SEC. NO	COL 2 TEÄNVÜKBER AIRI DESCRIPTION	COL 3. ENGINEERS ESTRATE OF QUANTITY	78	COL.6. UNIT PRICE (INFIGURES)	SCIENDED AMOUNT ((IN FROURES)	
106	7.36 PEDESTRIAN STEEL BARRICADES	1,030.00				915
107	7.88 AA RODENT INFESTATION SURVEY AND MONITORING Unit price bid shell not be less then: \$ 2,500.00	1.08	S.			
80	7.88 AB RODENT BAIT STATIONS Unit price bid shell not be less than: \$ 60.00	25.00	EACH			
109	7.88 AC BAITING OF RODENT BAIT STATIONS Unit price bid shell not be less than: \$ 9.25	25.00	EACH			
110	7.88 AD WATERBUG BAIT APPLICATIONS Unit price bid shall not be less then: \$ 65.00	3.00	BLOCK			
111	70.21DK DECKING	1,105.00	S.Y.			

Department of Design and Construction 4/29/2019 10:03 AM

NEW YORK CITY DEPARTMENT OF DESIGN AND CONSTRUCTION DIVISION OF INFRASTRUCTURE - BUREAU OF DESIGN

PROJECT ID: BED778A
CONTRACT PIN: 8502014WM0004C

REBID: N/A

4/29/2019 10:03 AM

NEW YORK CITY DEPARTMENT OF DESIGN AND CONSTRUCTION PROJECT ID: BED778A DIVISION OF INFRASTRUCTURE - BUREAU OF DESIGN

CONTRACT PIN: 8502014WM0004C REBID: NA

1.700	(COL 2)	COL 3	7 IOO		
SEQ. NO	ITEM NUMBER and DESCRIPTION	ENGINEER'S ESTIMATE OF OLIVINITY		UNIT BRIGE EXTENDED/AN	S)
119	73.11AB ADDITIONAL BRICK MASONRY	10.00	C.Y.		813
	Unit price bid shall not be less than: \$62.50			• • • •	•
120	73.21AC ADDITIONAL CONCRETE	40.00	C.Y.		
	Unit price bid shall not be less than: \$62.50				• • • • • • •
121	73.31AE0 ADDITIONAL EARTH EXCAVATION INCLUDING TEST PITS (ALL DEPTHS) Unit price bid shall not be less than: \$ 20.00	215.00	C.Y.		
122	73.41AG ADDITIONAL SELECT GRANULAR BACKFILL Unit price bid shell not be less then: \$15.00	240.00	C.Y.		
123	73.51AS ADDITIONAL STEEL REINFORCING BARS Unit price bid shell not be less then: \$1.00	200.00	LBS.	••	-
124	75.11RT REMOVAL OF ABANDONED TRACKS	100.00	H. H.		-
		A			

\$


4/29/2019 10:03 AM

NEW YORK CITY DEPARTMENT OF DESIGN AND CONSTRUCTION DIVISION OF INFRASTRUCTURE - BUREAU OF DESIGN

CONTRACT PIN: 8502014WM0004C PROJECT ID: BED778A

REBID: NA

- <b>-</b> 100	₹ ₹ 7.¶00	COL 3 ENGINEERS	<b>7.70</b> 2	COL. 5.	9 (60)
SEC. NO	THEAN NOTABLER SOFFE SCRIPTION	ESTINATE OF CONVITTIN	LINA	(NEGURES)	(INFORES)
125	76.31CM CONTINUOUS REAL-TIME MONITORING FOR VIBRATIONS AND MOVEMENTS AND POST-CONSTRUCTION REPORT	18.00	MONTH		•
126	8.02 A SPECIAL CARE EXCAVATION AND RESTORATION FOR SIDEWALK WORK	150.00	Э.		
127	8.02 B SPECIAL CARE EXCAVATION AND RESTORATION FOR CURB WORK	50.00	<u>.</u>		
128	8.08 Variable message board	1.00	EACH		
129	9.04 HW ALLOWANCE FOR ANTI-FREEZE ADDITIVE IN CONCRETE PRICE BID SHALL BE FOR THE FIXED SUM OF \$ 24,000.00	1.00	S.	24,000 00	\$24,000 00
130	9.99 FLASHING ARROW BOARD	3.00	EACH		
131	T-1.1 INSTALL TYPE "S" OR "T" FOUNDATION	1.00	ЕАСН		
132	T-1.18 REMOVE TYPE "A", "B", "S" OR "T" SERIES FOUNDATION	1.00	ЕАСН		



4/29/2019 10:03 AM

NEW YORK CITY DEPARTMENT OF DESIGN AND CONSTRUCTION **DIVISION OF INFRASTRUCTURE - BUREAU OF DESIGN** 

CONTRACT PIN: 8502014WM0004C PROJECT ID: BED778A

REBID: NA

L.160	2 8	ENCANTERS	COLA COLS	S COL 6
SEQ.NO	ITEM NÜMBER GRADESCRIPTION	ESTIMATE OF QUANTITY	UNIT COLLARS	es) acis
133	T-2.1 INSTALL TYPE "S-1" OR "T-1" SERIES POST	1.00	БАСН	
134	T-2.22 REMOVE TYPE "S-1" OR "T-1" SERIES POST	1.00	ЕАСН	
135	T-20000 FURNISH TEN FOOT ALUMINUM SIGNAL POST TYPE "S-1"	1.00	EACH	
136	T-20020 a) FURNISH 3/4" ANCHOR BOLT ASSEMBLIES FOR S-1 (EACH) (3 REQUIRED PER POST)	3.00	EACH	
137	T-3.21 REMOVE PEDESTRIAN SIGNAL OR SIGN UNIT OR OTHER ILLUMINATED SIGNS FROM ANY POST	2.00	EACH	
138	<b>T-3.6</b> INSTALL PEDESTRIAN SIGNAL ON ANY TYPE POST	2.00	EACH	
139	T-31210 h) "HUB" ASSEMBLY "ASSEMBLY IS EQUAL TO ONE PAIR	1.00	EACH	
140	T-31351 g) "VB-2P" ASSEMBLY "ASSEMBLY IS EQUAL TO ONE PAIR	1.00	ЕАСН	


4/29/2019 10:03 AM

PROJECT ID: BED778A NEW YORK CITY DEPARTMENT OF DESIGN AND CONSTRUCTION DIVISION OF INFRASTRUCTURE - BUREAU OF DESIGN

CONTRACT PIN: 8502014WM0004C

REBID: N/A

- T	<b>7.78</b>	6.100	4.00	CÓL E	9.700	X 1.803
		ESTEATE		UNIT PRICE (IN FIGURES)	EGTENDED AMOUNT	
SEQ. NO	ITEM NUMBER AN DESCRIPTION	<b>OF QUANTITY</b>	UNIT	THE DOLLARS TO TOTAL		CTS
4	T-33001-L	2.00	EACH			
	FURNISH POLYCARBONATE PEDESTRIAN SIGNAL (16 X 16) W/LED COUNT LENS (SPECIFICATION A-L.)					
142	1-4.22	1.00	EACH			
	INSTALL ANY TYPE OF ADVANCED SOLID STATE TRAFFIC SIGNAL CONTROLLER AND CABINET ON METAL POLE					
143	1-4.8	1.00	EACH			
	REMOVE ONE CONTROL BOX AND CONTROLLER FROM ANY POST OR SUPPORT					
144	1-5.32	100.00	L.F.			
	RESTORING PERMANENT ROADWAY (INCLUDING SAWCUT)					
145	7-5.50	100.00	LF.			
-	FURNISH AND INSTALL 2" HDPE UNDERGROUND CONDUIT IN PAVED ROADWAY.					
146	T-5.52	15.00	L.			
	FURNISH AND INSTALL 2" HDPE UNDERGROUND CONDUIT IN UNPAVED AREA					
147	T-6.1	00'009	ĽĽ.			
	INSTALL CABLE (INCLUDES OVERHEAD)					
148	T-6.10	800.00	L.F.			
	REMOVE CABLE (INCLUDES OVERHEAD)			op e <sub>3</sub> nt		




Department of Design and Construction

4/29/2019 10:03 AM

NEW YORK CITY DEPARTMENT OF DESIGN AND CONSTRUCTION **DIVISION OF INFRASTRUCTURE - BUREAU OF DESIGN** 

CONTRACT PIN: 8502014WM0004C PROJECT ID: BED778A REBID: N/A

A STATE OF THE STA	High retain in 1975, and 1975,				
COL.1. SEQ. NO	COL. 2 TTEMNUNBER GRÖDESCRIPTION	COL 3 ENGINEERS ESTIMATE OF CUMNITIE	\$20% VMT-	COU.5 UNIT.FRICE (INFIGURES) DOLLARS	COL. 6  EXTENDED AMOUNT (IN FRURES)  DOUGHS
149	T-6.2 INSTALL MULTIPLE CABLE (INCLUDES OVERHEAD)	200.00	Ä,		
120	T-60000B FURNISH 2 c # 10B (BREAKDOWN = 2#10 WITH 3RD WIRE FOR GROUNDING).	300.00	5		
151	<b>T-60040</b> c) 7 CONDUCTOR, 14 A.W.G.	300.00	Ľ.		
152	<b>T-60190</b> e) 13 CONDUCTOR, 14 A.W.G.	800.00	r.		
153	T-8.8 INSTALL CONCRETE PYLON	1.00	EACH		
154	T-8.9 REMOVE CONCRETE PYLON	1.00	EACH		
155	T-81000 FURNISH CONCRETE PYLON	1.00	EACH		
156	UTL-6.01.1 GAS MAIN CROSSING SEWER UP TO 24" IN DIAMETER (S6.01) Unit price bid shell not be less then: \$1,040.00	3.00	БАСН		



Design and Design and Construction


4/29/2019 10:03 AM

NEW YORK CITY DEPARTMENT OF DESIGN AND CONSTRUCTION DIVISION OF INFRASTRUCTURE - BUREAU OF DESIGN

CONTRACT PIN: 8502014WM0004C PROJECT ID: BED778A

REBID: NA

<u> </u>   <u> </u>						
5						
COL.6 KRENDEDAMOU (INFRAURES) (INFRAURES)						
						. =
COL.6. UNITABLICE UINFEURES						
ÇOL.4 UNIT	EACH	ЕАСН	ЕАСН	5	7.	ЕАСН
COL 3 ENGINEER'S ESTRACTE OF CENANTITY	3.00	5.00	2.00	200.00	20.00	2.00
COL. 2 friisk: vünderenici discrition	UTL-6.01.8 GAS SERVICES CROSSING TRENCHES AND/OR EXCAVATIONS (\$6.01) Unit price bid shall not be less than: \$465.00	UTL-6.01.9 GAS MAIN CROSSING WATER MAIN UP TO 20" IN DIAMETER (S6.01) Unit price bid shall not be less than: \$ 485.00	UTL-6.02 EXTRA EXCAVATION FOR THE INSTALLATION OF CATCH BASIN SEWER DRAIN PIPES WITH GAS INTERFERENCES (\$6.02) Unit price bid shall not be less than: \$715.00	UTL-6.03 REMOVAL OF ABANDONED GAS FACILITIES. ALL SIZES. (\$6.03) Unit price bid shell not be less then: \$ 15.00	UTL-6.03.1 REMOVAL OF ABANDONED GAS FACILITIES WITH POSSIBLE COAL TAR WRAP. ALL SIZES. (FOR NATIONAL GRID WORK ONLY) (S6.03) Unit price bid shell not be less then: \$ 25.00	UTL-6.04 ADJUST HARDWARE TO GRADE USING SPACER RINGS/ADAPTORS. (STREET REPAVING.) (S6.04) Unit price bid shell not be less then: \$35.00
COL 1 SEQ. NO	157	158	159	160	161	162




4/29/2019 10:03 AM

NEW YORK CITY DEPARTMENT OF DESIGN AND CONSTRUCTION DIVISION OF INFRASTRUCTURE - BUREAU OF DESIGN

CONTRACT PIN: 8502014WM0004C PROJECT ID: BED778A

REBID: N/A

COL 1 SEQ: NO	COL. 2 ITEM NUMBER AND DESCRIPTION	COL3 ENGMERTS ESTIMATE OF QUANTITY	CONT.	COLS UNITERICE ((KF)CORES)	<u> </u>	EXTENDED AMOUNT T(IN FIGURES)	
163	UTL-6.05 ADJUST HARDWARE TO GRADE BY RESETTING. (ROAD RECONSTRUCTION.) (S6.05) Unit price bid shall not be less then: \$ 65.00	2.00	EACH		<b>)</b>		
164	UTL-6.06 SPECIAL CARE EXCAVATION AND BACKFILLING (S6.06) Unit price bid shall not be less than: \$ 180.00	200.00	ک				
165	UTL-6.07 TEST PITS FOR GAS FACILITIES (S6.07) Unit price bid shall not be less than: \$ 100.00	20.00	C.Y.				
166	UTL-GCS-2WS GAS INTERFERENCES AND ACCOMMODATIONS PRICE BID SHALL BE FOR THE FIXED SUM OF \$ 75,000.00	1.00	S.	75,000 00	8	\$75,000:00	8



NEW YORK CITY DEPARTMENT OF DESIGN AND CONSTRUCTION DIVISION OF INFRASTRUCTURE - BUREAU OF DESIGN

N PROJECT ID: BED778A CONTRACT PIN: 8502014WM0004C

REBID: N/A

4/29/2019 10:03 AM

# **BID SCHEDULE FORM**


Tool or Tool o	COLF.	UNITIBAICE EXTENDED AMOUNT	(INFIGURES)	LI POUTRE COINTER OF THE
	* COD:	ENGINEERS	ESTINATE	OF GUAKETITY I BUILT
	<b>60</b> [.2 4;			TALL SHEET SHOUSE IN TO NOT THE
100				all order

SUB-TOTAL: \$

167	167 6.39 B	1.00	8			
	MOBILIZATION		i			
	BID PRICE OF MOBILIZATION SHALL NOT EXCEED 8% OF THE AROMS SHE TOTAL INDICE	•			· •	
	TOTAL LINCE.	***************************************		·	- •	

TOTAL BID PRICE: \$

PLEASE BE SURE A LEGIBLE BID IS ENTERED FOR EACH ITEM. THE BIDDER SHALL INSERT THE TOTAL BID PRICE IN THE BID FORM IN THIS BID BOOKLET.



**PROJECT ID: BED778A** 

- (6) <u>Refer</u> to Subsection 71.41.4 Specific Pavement Restoration Provisions, Page VII-67: <u>Add</u> the following to Subsection 71.41.4:
  - (1) In Streets Requiring Overlay:

In Carlton Avenue from approximately 20 feet north of the north building line of Atlantic Avenue to the north building line of Atlantic Avenue; The north side of Atlantic Avenue from approximately 95 feet east of the east building line of Carlton Avenue to the east building line of Carlton Avenue; The north side of Atlantic Avenue from the west building line of Carlton Avenue to approximately 45 feet west of Cumberland Street; In Cumberland Street from the north building line of Atlantic Avenue to approximately 20 feet south of the north building line of Atlantic Avenue.

- (a) The permanent restoration over the **trench width and cutbacks only** shall consist of top course of a minimum of one and one half (1 1/2) inches of binder mixture on a base course of a minimum of nine (9) inches of high early strength concrete, to match the existing pavement as directed by the Engineer.
- (b) Finally, an overlay of two (2) inches of asphaltic concrete wearing course shall be installed over the entire width of the roadway from **curb to curb** or **edge to edge** of existing roadway.
- (2) In Streets Requiring Full Curb to Curb or Curb to Median Reconstruction:

In the intersection of Carlton Avenue and Atlantic Avenue defined by area between the north building line and the south building line of Atlantic Avenue, and the east building line and west building line of Carlton Avenue; The south side of Atlantic Avenue from the west building line of Carlton Avenue to approximately 140 feet east of the east building line of 6<sup>th</sup> Avenue. (Approximately 600 linear feet)

- (a) The permanent restoration over the **curb to median curb or curb to curb** shall consist of base course of a minimum of nine (9) inches of extra high early strength concrete to match the existing pavement or as directed by the Engineer.
- (b) Finally, an overlay of three (3) inches of asphaltic concrete wearing course shall be installed over the entire width of the roadway from **curb to curb** or **edge to edge** of existing roadway
- (3) The following requirements apply:
  - (a) Before the top course is installed, an additional width of asphalt beyond the edge of new base course shall be saw-cut and removed from all edges of trenches to a depth to accommodate the specified top course and the entire area restored. This additional removal shall be in accordance with paragraph (b) below.
  - (b) Pavement excavation along with saw cutting of pavements for sewer and water main trenches shall be in accordance with **Section 71.21 Pavement Excavation** of the Standard Sewer and Water Main Specifications.

### **DATED APRIL 26, 2019**

- (c) At locations requiring the installation of a concrete base course, a reflective cracking membrane shall be installed over joints prior to restoration, the cost of which shall be deemed included in the prices bid for all pavement restoration items. Additionally, appropriate pavement keys as described below shall be used.
- (d) Pavement keys **Type B-1** shall be used to insure a desired four (4) inch curb reveal (two and one-half (2-1/2) inch absolute minimum). Pavement key **Type A** shall be used in all intersections. Both keys are to be per Bureau of Highways Operations Specifications and Standard Details of Construction.
- (e) Unless otherwise specified, the cost for Proctor analyses, in-place soil density tests, tack coating, eradication of temporary roadway markings, stripping or milling of pavement keys and adjustment of city-owned castings for all roadway work shall be deemed included in the prices bid for all pavement restoration items.
- (f) Payment for placement of temporary pavement marking shall be made under item No. 6.49 TEMPORARY PAVEMENT MARKINGS (4" WIDE).
- (g) Payment for removal of existing pavement markings shall be made under Item No. 6.53 REMOVE EXISTING LANE MARKINGS (4" WIDE).
- (h) Payment for placement of permanent pavement marking with thermoplastic reflectorized pavement markings (crosswalk and lane dividers) shall be made under Item No. 6.44 THERMOPLASTIC REFLECTORIZED PAVEMENT MARKINGS (4" WIDE).
- (i) Payment for pavement restoration shall be made under the following items:

• • •	-	_
Item No.	<u>Item</u>	Payment Description
4.02 AG	Asphaltic Concrete Wearing Course, 3" Thick	(For asphaltic concrete wearing course for curb to curb restoration.)
4.02 AF-R	Asphaltic Concrete Wearing Course, 2" Thick	(For 2" asphaltic concrete wearing course overlay from curb to curb or edge to edge.)
4.02 CA	Binder Mixture	(For binder mixture base course over trenches and cutbacks; binder mixture top course when overlay is required; binder mixture in Type A and B Keys; and binder mixture to fill in roadway depressions and to provide a leveling course prior to overlay where ordered.)
4.04 H	Concrete Base for Pavement, Variable Thickness for Trench Restoration, High Early Strength	(For concrete base course over trenches and cutbacks.)
4.04 HD	Concrete Base for Pavement, 9" thick, High Early Strength	(For concrete base for curb to curb restoration.)
4.05 AX	High Early Strength Reinforced Concrete Pavement (Bus Stops)	(For reinforced concrete pavement at bus stops.)
6.97A	Extra High Early Strength Concrete	(For concrete base course over trenches and cutbacks where specified or ordered: and for entire width of roadway restoration where specified or ordered.)

## **QUESTIONS SUBMITTED BY BIDDERS AND DDC'S RESPONSES**

### **Question 1:**

Please confirm our understanding of the concrete base pay items:

- a. 4.04 H Used for concrete base at locations described in Section 1 of the specific pavement restoration provisions ("In Streets Requiring Overlay")
- b. 4.04 HD Not used at any location.
- c. 6.97 A Used for concrete base at locations described in Section 2 of the specific pavement restoration provisions ("In Streets Requiring Full Curb to Curb or Curb to Median Reconstruction")

### DDC's Response:

- a. Item 4.04 H may be used for locations described in Section 1 of the specific pavement restoration provisions ("In Streets Requiring Overlay").
- b. The intended use for Item 4.04 HD is for curb to median or curb to curb restoration on the south side of Atlantic Avenue.
- c. The intended use of Item 6.97 A is for curb to median or curb to curb restoration in the intersection of Atlantic Avenue and Carlton Avenue.

Also, see Article 3, herein page A2-1.

### **Question 2:**

Recent projects bid by NYC DDC have used Item 6.39 B for mobilization, permitting a maximum bid of 8% of the bid sub-total. Please confirm that this project uses the old item.

### DDC's Response:

Please see Article 2, herein page A2-1.

### **Question 3:**

Note 4 on Sheet 6 indicates that no additional payment shall be made for the listed work. There are bid items for the work indicated in Note 3. Please clarify that payment for the work described in Note 3 is paid for under the respective bid item.

## DDC's Response:

There will be no additional payment for Note 2, as indicated on note 4.

### **Question 4:**


Note 12 on Page SW-2 of Volume 3 indicates that shop drawings must be approved by NYC DOT. Please confirm this is not an error.

## DDC's Response:

Please see Article 4, herein page A2-1.

### **Question 5:**

Note 6 under "Installation of Water Mains Less Than 20" in Diameter" on Drawing MPT1 states that "no separate payment" shall be made for flagmen. Please clarify this note. There is a bid item that covers the flagman/crossing guard. Does that item not apply to the installation of water mains less than 20" in diameter?



Project ID: BED778A

## **DDC's Response:**

Please see Article 5, herein page A2-2.

## **Question 6:**

In searching through the Contract Specifications, there were no specific provisions for Bid Item # 125. Are there project specific parameters and requirements for performing the work included in Bid Item # 125, Specification 76.31 CM for Continuous Real-Time Monitoring for Vibration and Movements and Post-Construction Report? Will the Contractor be responsible for costs associated with LIRR personnel, if necessary?

## DDC's Response:


The intent of Item 76.31 is to monitor the Long Island Railroad structure, (Tunnel), running in Atlantic Avenue for the length of the construction limits. The contractor shall commence monitoring when construction activity is performed within 100 feet of the Long Island Railroad structure, (Tunnel), as required per section 76.31 in the NYCDEP Standard Specifications. Contractor is not responsible for the costs associated with LIRR personal.

## **Question 7:**

As stated in the NYCDEP Standard Water and Sewer Specification for Item 76.31, the contractor is to continuously monitor building and/or structure movements and construction-related vibrations in real time at the "specified locations." Please clarify the specified structures (i.e. LIRR Tunnel, adjacent buildings and their addresses, etc.) that are required to be monitored, and if said continuous monitoring is to be performed for ALL activities within one hundred (100) feet of the structure.

### DDC's Response:

See answer to Question No.6.



#### CITY OF NEW YORK DEPARTMENT OF DESIGN AND CONSTRUCTION DIVISION OF INFRASTRUCTURE

#### ADDENDA CONTROL SHEET

BID OPENING DATE: May 07, 2019

PROJECT NO.: BED778A

DESCRIPTION: INSTALLATION OF TRUNK AND DISTRIBUTION WATER

MAINS, COMBINED SEWER REPLACEMENT AND

APPURTENANCES IN ATLANTIC AVENUE

BETWEEN CARLTON AVENUE AND S. PORTLAND AVENUE

IN THE BOROUGH OF BROOKLYN.

Α	ddendum			Addendum Cont	ains:	
No.	Date	Revised Bid Date/Time	Revised Bid Schedule	Questions & Responses	Additional Ammendments	Drawings (number)
1	04/23/2019				$\boxtimes$	□ (O)
2	04/26/2019		$\boxtimes$	$\boxtimes$		□ <b>(</b> 0)
3	05/1/2019		$\boxtimes$			□ (o)
						□ (0)
						□ (o)
						□ (0)
						□ (o)
						□ (0)
						□ (0)
						□ (0)
						□ (o)

The Table above is a guide. Refer to the referenced Addendum for specific information.

#### ATTACH TO CONTRACT DOCUMENTS THE CITY OF NEW YORK DEPARTMENT OF DESIGN AND CONSTRUCTION INFRASTRUCTURE DIVISION BUREAU OF DESIGN

PROJECT ID: BED778A

INSTALLATION OF TRUNK AND DISTRIBUTION WATER MAINS, COMBINED SEWER REPLACEMENT AND APPURTENANCES IN ATLANTIC AVENUE BETWEEN CARLTON AVENUE AND S. PORTLAND AVENUE Together With All Work Incidental Thereto BOROUGH OF BROOKLYN

CITY OF NEW YORK

ADDENDUM NO. 3

**DATED: May 1, 2019** 

#### THIS ADDENDUM IS HEREBY MADE A PART OF THE CONTRACT DOCUMENTS

- Refer to the Bid and Contract Documents, VOLUME 1 OF 3, Attachment 1—Bid Information on Page A-1;
   Change the dates shown for <u>Submission of Bids</u> and for <u>Bid Opening</u> from "May 3,2019" to read "May 7, 2019."
- 2. Refer to the Bid and Contract Documents, VOLUME 1 OF 3, Schedule B M/WBE Utilization Plan on Page 13 Change the dates shown for Submission of Bids and for Bid Opening from "May 3, 2019" to read "May 7, 2019."
- Refer to the BID BOOKLET, VOLUME 1 OF 3, BID SCHEDULE and Addendum No. 2 dated April 26, 2019;
   Delete the BID SCHEDULE in its entirety;
   Substitute the attached revised BID SCHEDULE [REVISION # 2].
   CHANGES MADE:
  - The quantity for the bid item 60.22BR4T48 has been changed.
  - the quantity for the bid item 60.22BR3T36 has been changed.
- 4. For additional information, see the attached ONE (1) page of "Questions Submitted by Bidders and DDC's Responses".

#### **END OF ADDENDUM NO. 3**

By signing in the space provided below, the bidder acknowledges receipt of this Addendum consisting of ONE (1) page and TWENTY-SIX (26) pages of Attachments.

THIS ADDENDUM MUST BE SIGNED BY ALL BIDDERS AND ATTACHED TO THEIR BID

Executive Di

PiFazio Infrastructure / DiFazio Industries J.V.
Name of Bidder

BA:



5/1/2019 1:53 PM

NEW YORK CITY DEPARTMENT OF DESIGN AND CONSTRUCTION DIVISION OF INFRASTRUCTURE - BUREAU OF DESIGN

CONTRACT PIN: 8502014WM0004C PROJECT ID: BED778A REBID: N/A

#### **BID SCHEDULE**

proportionate share of the Bidder's anticipated profit, overhead costs, and other indirect costs, anticipated NOTE: (1) The Agency may reject a bid if it contains unbalanced bid prices. An unbalanced bid is considered to be one containing lump sum or unit items which do not reflect reasonable actual costs plus a reasonable for the performance of the Items in question.

- (2) The following bid prices on Unit Price Contracts are to be paid for the actual quantities of the Item numbers appliances of every description necessary to complete the entire work, as specified, and the removal of all in the completed work or structure, and they cover the cost of all work, labor, material, tools, plant and debris, temporary work and appliances.
- (3) PLEASE BE SURE A LEGIBLE BID IS ENTERED, IN INK, FOR EACH ITEM. Alterations must be initialed in Ink by the bidder.
- (4) The Extended Amount entered in Column 6 shall be the product of the Estimated Quantity in Column 3 times the Unit Price Bid in Column 5.
- Commissioner, in writing, if any pages are missing, and must request that such missing pages be fumished Prospective bidders must examine the Bid Schedule carefully and, before bidding, must advise the them. The pages of this Bid Schedule are numbered consecutively, as follows: B-3 [REVISION #2] Through B-27 [REVISION #2] <u>0</u>

PLEASE BE SURE A LEGIBLE BID IS ENTERED FOR EACH ITEM.
THE BIDDER SHALL INSERT THE TOTAL BID PRICE IN
THE BID FORM IN THIS BID BOOKLET.

Design and Construction

5/1/2019 1:53 PM

NEW YORK CITY DEPARTMENT OF DESIGN AND CONSTRUCTION DIVISION OF INFRASTRUCTURE - BUREAU OF DESIGN

PROJECT ID: BED778A
CONTRACT PIN: 8502014WM0004C
REBID: N/A


100						
		ENGINEERS ESTIMATE	<b>3</b>	COL 5 UNIT PRICE (IN FICKRES)	COL 6 EXTENDED AMOUNT (IN PIGURES)	
18	4.02 AF-R	1,072.00	S.Y.	DOLARS	tina.	CIS
	ASPHALTIC CONCRETE WEARING COURSE, 2" THICK					
005	4.02 AG ASPHALTIC CONCRETE WEARING COLIDGE 2" TURK	3,730.00	S.Y.			
	TATION CONTRACTOR AND THE MEANING COORSE, S. ITHON					
8	4.02 CA RINDER MIXTIDE	1,570.00	TONS			
8	4.04 H	125.00	C≺			
	CONCRETE BASE FOR PAVEMENT, VARIABLE THICKNESS FOR TRENCH RESTORATION. (HIGH-EARLY STRENGTH)			• • •		
900	4.04 HD	900.00	CX			
	CONCRETE BASE FOR PAVEMENT, 9" THICK (HIGH-EARLY STRENGTH)					
900	4.05 AX	100.00	X			
	HIGH-EARLY STRENGTH REINFORCED CONCRETE PAVEMENT (BUS STOPS)					
002	4.09 ADA	300.00	ш-			
	STRAIGHT STEEL FACED CONCRETE CURB (19" DEEP)			•		
ă	4 M CDA					
3	CORNER STEEL FACED CONCRETE CURB (19" DEEP)	125.00	ц <b>.</b>			
			***************************************			

NEW YORK CITY DEPARTMENT OF DESIGN AND CONSTRUCTION DIVISION OF INFRASTRUCTURE - BUREAU OF DESIGN

PROJECT ID: BED778A
CONTRACT PIN: 8502014WM0004C
REBID: N/A

5/1/2019 1:53 PM

COL 1 SEO. NO	COL 2 THEM NUMBER WIND DESCRIPTION	COL 3 ENGINEERS ESTIMATE OF QUANTITY	50L4 Swiff	COL.5 UNITIPRICE (INFIGURES) DOLLARS	COL. 6  EXTENDED AMOUNT (IN FIGURES)  DOLLARS	<u> </u>
606	4.09 CE CORNER STEEL FACED CONCRETE CURB (21" DEEP)	125.00	F.			
010	4.13 AAS 4* CONCRETE SIDEWALK (UNPIGMENTED)	1,805.00	R. F.			
011	4.13 BAS 7" CONCRETE SIDEWALK (UNPIGMENTED)	350.00	R.			
012	4.13 DE EMBEDDED PREFORMED DETECTABLE WARNING UNITS	100.00	α F			
013	4.18 A MAINTENANCE TREE PRUNING (UNDER 12" CAL.)	11.00	EACH			
014	4.18 C MAINTENANCE TREE PRUNING (18" TO UNDER 24" CAL.)	1.00	EACH			
015	4.21 TREE CONSULTANT	75.00	P/HR			
016	50.41C6C18 18" D.I.P. CLASS 56 COMBINED SEWER, ON CONCRETE CRADLE	600.00	Ľ,			




5/1/2019 1:53 PM

NEW YORK CITY DEPARTMENT OF DESIGN AND CONSTRUCTION PROJECT ID: BED778A DIVISION OF INFRASTRUCTURE - BUREAU OF DESIGN

CONTRACT PIN: 8502014WM0004C

REBID: N/A

COL 1 SEQ. NO	COL 2 ITEM NUMBER and DESCRIPTION	COL 3 ENGINEER'S ESTINATE  ÓF QUÂNTITY	COL 4	COL. B. UNIT PRICE (IN FIGURES). FOULTARS CETS	COL 6 EXTENDED AMOUNT (IN FIGURES) DOLLARS	G S
017	51.21S0A1000V STANDARD MANHOLE TYPE A-1	2.00	EACH			
018	51.415001 STANDARD CATCH BASIN, TYPE 1	2.00	EACH			
019	52.11D12 12" DUCTILE IRON PIPE BASIN CONNECTION	50.00	i.			
020	52.31D06C18 6" DUCTILE IRON PIPE SPUR FOR HOUSE CONNECTION ON 18" D.I.P. COMBINED SEWER	3.00	ЕАСН			
021	<b>52.31D08C18</b> 8" DUCTILE IRON PIPE SPUR FOR HOUSE CONNECTION ON 18" D.I.P. COMBINED SEWER	3.00	ЕАСН			
022	52.41D06N NEW 6" D.I.P. HOUSE CONNECTION DRAIN ON STONE BEDDING Unit price bid shell not be greater then: \$ 70.00	60.00	r.			
023	52.41D08N NEW 8" D.I.P. HOUSE CONNECTION DRAIN ON STONE BEDDING Unit price bid shell not be greater then: \$80.00	90.00	<b>5</b>			



5/1/2019 1:53 PM

NEW YORK CITY DEPARTMENT OF DESIGN AND CONSTRUCTION DIVISION OF INFRASTRUCTURE - BUREAU OF DESIGN

CONTRACT PIN: 8502014WM0004C PROJECT ID: BED778A

REBID: N/A


COL 1 SEQ. NO	CÓL. 2 ITEM NUMBER AND DESCRIPTION	COL 3 ENGINEERS ESTIMATE OF QUANTITIN	COLA UNIT	COL. 5 UNIT PRICE (IN FIGURES) POLLARS	COL 6 EXTENDED AMOUNT (IN FIGURES) DOLLARS	( <u>)</u>
024	53.11DR TELEVISION INSPECTION AND DIGITAL AUDIO-VISUAL RECORDING OF SEWIERS	00.009	Ľ,			
025	54.12CS CLEANING OF DRAINAGE STRUCTURES	10.00	C.Y.			
026	6.02 AAN UNCLASSIFIED EXCAVATION	1,200.00	C.Y.			
027	6.02 XHEC INCREMENTAL COST FOR MODIFYING WORK METHODS NEAR (WITHIN 3 FEET OF) TRANSIT FACILITIES AND BUILDING VAULTS	175.00	C.Y.			
028	6.02 XSCW INCREMENTAL COST FOR USING SPECIAL CARE WORK METHODS NEAR (FROM 3 FEET TO 50 FEET) TRANSIT FACILITIES	5,500.00	C.Y.			
020	6.23 AB REMOVE EXISTING FIRE ALARM POST	2.00	EACH			
030	6.23 BA FURNISH AND INSTALL FIRE ALARM POST AND SUBBASE IN ACCORDANCE WITH F.D. STD. DWG. #141	2.00	EACH			
031	6.23 BD FURNISH AND INSTALL 4-PAIR FIRE ALARM CABLE	1,226.00	L.F.			

5/1/2019 1:53 PM

NEW YORK CITY DEPARTMENT OF DESIGN AND CONSTRUCTION DIVISION OF INFRASTRUCTURE - BUREAU OF DESIGN

CONTRACT PIN: 8502014WM0004C PROJECT ID: BED778A REBID: N/A

ESTIMATE   UNIT   DOI:	:0 :0 :	<b>2.100</b>	6 ROV	7 72			ſ
6.23 BES FEANE AND NETALL FIRE DEPARTMENT MANHOLE TOPE "A" WITH FAME AND COVER IN ACCORDANCE WITH F.D. STD. DNG. #140.  6.23 BES FEANE AND OFFICE AND STALL FIRE DEPARTMENT SLOTTED MANHOLE TOPE "A" WITH FAME AND COVER IN ACCORDANCE WITH F.D. STD. DNG. #140.  6.23 BES FEANE AND NETALL FIRE DEPARTMENT SLOTTED MANHOLE TOPE "A" WITH FAME AND DNETALL FIRE DEPARTMENT SLOTTED MANHOLE A" WITH FAME EACH AND COVER IN ACCORDANCE WITH F.D. STD. DNG. #140.  6.23 BES FEANE AND NETALL "FOUNDED MANHOLE A" ULL 651 FURNISH AND NETALL "FOUND SCHEDULE 40, U			ENGINEERS FSTIMME	; } }	UNITIPRICE	EXTENDED AMOUNT	
6.23 BES FIGHER HAND INSTALL FIRE DEPARTMENT MANHOLE TYPE "Y" WITH FRANKE AND COVER IN ACCORDANGE WITH F.D. STD. DWG. #140, 6.23 BES FIGHER HAND INSTALL FIRE DEPARTMENT SLOTTED MANHOLE DWG. #140, #1445 & #1445 FIGHER HAND INSTALL FIRE DEPARTMENT SLOTTED MANHOLE DWG. #140, #1445 & #1445 FIGHER HAND INSTALL FIRE DEPARTMENT 48 WIRE TERMINAL BOX AUD TERMINATE FIRE ALARIA CABLES FIGHER HAD INSTALL 2 - 4" P.V.C. CONDUIT, SCHEDULE 40, UL. 651 IN ONE TERMINA HAD INSTALL 2 - 4" P.V.C. CONDUIT, SCHEDULE 40, UL. 651 IN ONE TERMINA HAD INSTALL 2 - 4" P.V.C. CONDUIT, SCHEDULE 40, UL. 651 IN ONE TERMINA HAD INSTALL 2 - 4" P.V.C. CONDUIT, SCHEDULE 40, UL. 651 IN ONE TERMINA HAD INSTALL 2 - 4" P.V.C. CONDUIT, SCHEDULE 40, UL. 651 IN ONE TERMINA HAD INSTALL 2 - 4" P.V.C. CONDUIT, SCHEDULE 40, UL. 651 IN ONE TERMINA HAD INSTALL 2 - 4" P.V.C. CONDUIT, SCHEDULE 40, UL. 651 IN ONE TERMINA HAD INSTALL 2 - 4" P.V.C. CONDUIT, SCHEDULE 40, UL. 651 IN ONE TERMINA HAD INSTALL 2 - 4" P.V.C. CONDUIT, SCHEDULE 40, UL. 651 IN ONE TERMINA HAD INSTALL 2 - 4" P.V.C. CONDUIT, SCHEDULE 40, UL. 651 IN ONE TERMINA HAD INSTALL 2 - 4" P.V.C. CONDUIT, SCHEDULE 40, UL. 651 IN ONE TERMINA HAD INSTALL 2 - 4" P.V.C. CONDUIT, SCHEDULE 40, UL. 651 IN ONE TERMINA HAD INSTALL 3 - 4" P.V.C. CONDUIT, SCHEDULE 40, UL. 651 IN ONE TERMINA HAD INSTALL 3 - 4" P.V.C. CONDUIT, SCHEDULE 40, UL. 651 IN ONE TERMINA HAD INSTALL 3 - 4" P.V.C. CONDUIT, SCHEDULE 40, UL. 651 IN ONE TERMINA HAD INSTALL 3 - 4" P.V.C. CONDUIT, SCHEDULE 40, UL. 651 IN ONE TERMINA HAD INSTALL 3 - 4" P.V.C. CONDUIT, SCHEDULE 40, UL. 651 IN ONE TERMINA HAD INSTALL 3 - 4" P.V.C. CONDUIT, SCHEDULE 40, UL. 651 IN ONE TERMINA HAD INSTALL 3 - 4" P.V.C. CONDUIT, SCHEDULE 40, UL. 651 IN ONE TERMINA HAD INSTALL 3 - 4" P.V.C. CONDUIT, SCHEDULE 40, UL. 651 IN ONE TERMINA HAD INSTALL 3 - 4" P.V.C. CONDUIT, SCHEDULE 40, UL. 651 IN ONE TERMINA HAD INSTALL 3 - 4" P.V.C. CONDUIT, SCHEDULE 40, UL. 651 IN ONE TERMINA HAD INSTALL 3 - 4" P.V.C. CONDUIT, SCHEDULE 40, UL. 651 IN ONE TERMINA HAD INSTALL 3 - 4" P.V.C. CON	SEQ. NO	ITEM NUMBER and DESCRIPTION	GE QUANTITY	ES.	al ·	(SIN FROMES)	p
6.23 BES FURNISH AND INSTALL FIRE DEPARTMENT SLOTTED MANHOLE TYPE "A" WITH FRAME AND COVER IN ACCORDANCE WITH F.D. STD. DWG. #140, #1445 & #144E  6.23 BFA FURNISH AND INSTALL FIRE DEPARTMENT 48 WIRE TERMINAL BOX AND TERMINATE FIRE ALARM CABLES  6.23 BGSE FURNISH AND INSTALL 4" P.V.C. CONDUIT, SCHEDULE 40, U.L. 651 (WITH PAVEMENT EXCAVATION) 6.23 BGT FURNISH AND INSTALL 2 - 4" P.V.C. CONDUIT, SCHEDULE 40, U.L. 651 IN ONE TRENCH (WITHOUT PAVEMENT EXCAVATION, ONE ON TOP OF THE OTHER) IN ONE TRENCH (WITH PAVEMENT EXCAVATION, ONE ON TOP OF THE OTHER) THE OTHER) 6.23 BHE 6.23 BHE 6.23 BHE 6.23 BHE 6.23 BHE 7.00 FURNISH AND INSTALL 2 - 4" P.V.C. CONDUIT, SCHEDULE 40, U.L. 651 IN ONE TRENCH (WITH PAVEMENT EXCAVATION, ONE ON TOP OF THE OTHER) THE OTHER) FURNISH AND INSTALL 4" 90-DEGREE P.V.C. WIDE BEND, SCHEDULE FURNISH AND INSTALL 4" 90-DEGREE P.V.C. WIDE BEND, SCHEDULE FURNISH AND INSTALL 4" 90-DEGREE P.V.C. WIDE BEND, SCHEDULE F.D. STD. DWG. #141 OR #145AA	032	6.23 BE FURNISH AND INSTALL FIRE DEPARTMENT MANHOLE TYPE "A" WITH FRAME AND COVER IN ACCORDANCE WITH F.D. STD. DWG. #140,		ЕАСН			
6.23 BFA FURNISH AND INSTALL FIRE DEPARTMENT 48 WIRE TERMINAL BOX AND TERMINATE FIRE ALARM CABLES 6.23 BGSE FURNISH AND INSTALL 4" P.V.C. CONDUIT, SCHEDULE 40, U.L. 651 (WITH PAVEMENT EXCAVATION) 6.23 BGT FURNISH AND INSTALL 2 - 4" P.V.C. CONDUIT, SCHEDULE 40, U.L. 651 IN ONE TRENCH (WITH PAVEMENT EXCAVATION, ONE ON TOP OF THE OTHER) FURNISH AND INSTALL 2 - 4" P.V.C. CONDUIT, SCHEDULE 40, U.L. 651 IN ONE TRENCH (WITH PAVEMENT EXCAVATION, ONE ON TOP OF THE OTHER) FURNISH AND INSTALL 4" 90-DEGREE P.V.C. WIDE BEND, SCHEDULE 40, U.L. 651 (WITH PAVEMENT EXCAVATION) IN ACCORDANCE WITH F.D. STD. DWG, #141 OR #145AA	033	6.23 BES FURNISH AND INSTALL FIRE DEPARTMENT SLOTTED MANHOLE TYPE "A" WITH FRAME AND COVER IN ACCORDANCE WITH F.D. STD. DWG. #140, #144S & #144E	2.00	EAGH			
6.23 BGSE FURNISH AND INSTALL 4" P.V.C. CONDUIT, SCHEDULE 40, U.L. 651 (WITH PAVEMENT EXCAVATION) 6.23 BGT FURNISH AND INSTALL 2 - 4" P.V.C. CONDUIT, SCHEDULE 40, U.L. 651 IN ONE TRENCH (WITHOUT PAVEMENT EXCAVATION, ONE ON TOP OF THE OTHER) 6.23 BGTE FURNISH AND INSTALL 2 - 4" P.V.C. CONDUIT, SCHEDULE 40, U.L. 651 IN ONE TRENCH (WITH PAVEMENT EXCAVATION, ONE ON TOP OF THE OTHER) 6.23 BHE 6.23 BHE 6.23 BHE 6.23 BHE 6.23 CMTH PAVEMENT EXCAVATION, IN ACCORDANCE WITH F.D. STD. DWG. #141 OR #145AA	88	ND INSTALL FIRE DEPARTMENT 48 WIRE T	2.00	EACH			
6.23 BGT FURNISH AND INSTALL 2 - 4" P.V.C. CONDUIT, SCHEDULE 40, U.L. 651 IN ONE TRENCH (WITHOUT PAVEMENT EXCAVATION, ONE ON TOP OF THE OTHER)  6.23 BGTE FURNISH AND INSTALL 2 - 4" P.V.C. CONDUIT, SCHEDULE 40, U.L. 651 IN ONE TRENCH (WITH PAVEMENT EXCAVATION, ONE ON TOP OF THE OTHER) 6.23 BHE 6.23 BHE 6.23 BHE 6.23 BHE 6.24 BHE 7.00 WITH PAVEMENT EXCAVATION) IN ACCORDANCE WITH F.D. STD. DWG. #141 OR #145AA	035	6.23 BGSE FURNISH AND INSTALL 4" P.V.C. CONDUIT, SCHEDULE 40, U.L. 651 (WITH PAVEMENT EXCAVATION)	78.00	<u> </u>		-	
6.23 BGTE FURNISH AND INSTALL 2 - 4" P.V.C. CONDUIT, SCHEDULE 40, U.L. 651 IN ONE TRENCH (WITH PAVEMENT EXCAVATION, ONE ON TOP OF THE OTHER) 6.23 BHE 6.23 BHE FURNISH AND INSTALL 4" 90-DEGREE P.V.C. WIDE BEND, SCHEDULE 40, U.L. 651 (MITH PAVEMENT EXCAVATION) IN ACCORDANCE WITH F.D. STD. DWG. #141 OR #145AA		6.23 BGT FURNISH AND INSTALL 2 - 4" P.V.C. CONDUIT, SCHEDULE 40, U.L. 651 IN ONE TRENCH (WITHOUT PAVEMENT EXCAVATION, ONE ON TOP OF THE OTHER)		F			
6.23 BHE FURNISH AND INSTALL 4" 90-DEGREE P.V.C. WIDE BEND, SCHEDULE 40, U.L. 651 (WITH PAVEMENT EXCAVATION) IN ACCORDANCE WITH F.D. STD. DWG, #141 OR #145AA	037	6.23 BGTE FURNISH AND INSTALL 2 - 4" P.V.C. CONDUIT, SCHEDULE 40, U.L. 651 IN ONE TRENCH (WITH PAVEMENT EXCAVATION, ONE ON TOP OF THE OTHER)	360.00			-	
	038	6.23 BHE FURNISH AND INSTALL 4" 90-DEGREE P.V.C. WIDE BEND, SCHEDULE 40, U.L. 651 (WITH PAVEMENT EXCAVATION) IN ACCORDANCE WITH F.D. STD. DWG, #141 OR #145AA	2.00	EACH			



5/1/2019 1:53 PM

NEW YORK CITY DEPARTMENT OF DESIGN AND CONSTRUCTION DIVISION OF INFRASTRUCTURE - BUREAU OF DESIGN

CONTRACT PIN: 8502014WM0004C PROJECT ID: BED778A

REBID: N/A

5	TO THE PROPERTY OF THE PROPERT				
SEQ. NO	VOLCE STORY	COL.3 ENGINEERS ESTIMATE GETAVIANT	778	COL.5. UNITPRICE (IN FIGURES)	COL 6 EXTENDED AMOUNT (IN FROURES)
039	6.23 BP FURNISH AND INSTALL FIRE ALARM PEDESTAL BUMPERS (2 REQUIRED PER SET) IN ACCORDANCE WITH F.D. STD. DWG. #168	2.00	SETS		SOLVES : CTS
940	6.25 RS TEMPORARY SIGNS	2,495.00	R. T.		
2	<b>6.26</b> TIMBER CURB	3,060.00	Ë.		
042	6.28 AA LIGHTED TIMBER BARRICADES	2,238.00	T.		
043	6.40 C ENGINEER'S FIELD OFFICE (TYPE C)	24.00	MONTH		
<b>7</b>	6.44 THERMOPLASTIC REFLECTORIZED PAVEMENT MARKINGS (4" WIDE)	2,173.00	4		
045	6.49 TEMPORARY PAVEMENT MARKINGS (4" WIDE)	1,500.00	Ľ		
046	6.52 CG CROSSING GUARD	1,920.00	P/HR		
	Unit price bid shall not be less than: \$30.00			••••	

5/1/2019 1:53 PM

NEW YORK CITY DEPARTMENT OF DESIGN AND CONSTRUCTION DIVISION OF INFRASTRUCTURE - BUREAU OF DESIGN

CONTRACT PIN: 8502014WM0004C PROJECT ID: BED778A

REBID: N/A

SEO. NO	COL 2 TEM NUMBER SIM DESCRIPTION	COL 3 ENGINEERS ESTINATE OF QUANTITY		COL 5 UNIT PRICE (IN FIGURES)	COL. 6 EXTENDED AMOUNT (INFRURES) FOLLARS	
047	6.53 REMOVE EXISTING LANE MARKINGS (4" WIDE)	1,500.00	5	<u> </u>		2
048	6.59 P TEMPORARY CONCRETE BARRIER	1,500.00	3			
048	6.84 B LOLLIPOP TYPE BUS STOP SIGNS PRICE BID SHALL BE FOR THE FIXED SUM OF \$ 3,500.00	1.00	Ŗ.	3,500 00	\$3,500	8
050	6.85 A TRAFFIC ENFORCEMENT AGENTS PRICE BID SHALL BE FOR THE FIXED SUM OF \$ 1,159,664.00	1.00	R.	1,159,664 00	\$1,159,664	8
051	6.87 PLASTIC BARRELS	3,727.00	ЕАСН	-		
052	6.97 A EXTRA-HIGH-EARLY STRENGTH CONCRETE	360.00	C.Y.			
053	60.11R520 FURNISHING AND DELIVERING 20-INCH DUCTILE IRON RESTRAINED JOINT PIPE (CLASS 55)	320.00	н. Н			

Designant of Design and Construction

NEW YORK CITY DEPARTMENT OF DESIGN AND CONSTRUCTION DIVISION OF INFRASTRUCTURE - BUREAU OF DESIGN

CONTRACT PIN: 8502014WM0004C REBID: N/A

PROJECT ID: BED778A

5/1/2019 1:53 PM

8 1	7.100	ENGINEER'S FSTIMATE	<b>37</b> 00	COL. 5 UNIT PRICE (184 EIGHDER)	COL. 6 EXTENDED AMOUNT	
SEQ. NO	ITEM NUMBER and DESCRIPTION	OF QUANTITY	באָעַ	DOLLARS CIS	DOLLARS	CIS
<b>2</b> 5	60.11R606 FURNISHING AND DELIVERING 6-INCH DUCTILE IRON RESTRAINED JOINT PIPE (CLASS 56)	125.00	Ę.			
055	60.11R608 FURNISHING AND DELIVERING 8-INCH DUCTILE IRON RESTRAINED JOINT PIPE (CLASS 58)	65.00	ij			
056	60.11R612 FURNISHING AND DELIVERING 12-INCH DUCTILE IRON RESTRAINED JOINT PIPE (CLASS 56)	1,130.00	L.			·
057	60.12D06 LAYING 6-INCH DUCTILE IRON PIPE AND FITTINGS	150.00	ij			:
028	60.12D08 LAYING 8-INCH DUCTILE IRON PIPE AND FITTINGS	80.00	<u> </u>			
020	60.12D12 LAYING 12-INCH DUCTILE IRON PIPE AND FITTINGS	1,180.00	<u> </u>			
090	60.12D20 LAYING 20-INCH DUCTILE IRON PIPE AND FITTINGS	395.00	5			
190	60.13M0A24 FURNISHING AND DELIVERING DUCTILE IRON MECHANICAL JOINT 24 INCH DIAMETER AND SMALLER FITTINGS, INCLUDING WEDGE TYPE RETAINER GLANDS	0.00	TONS			


5/1/2019 1:53 PM

NEW YORK CITY DEPARTMENT OF DESIGN AND CONSTRUCTION PROJECT ID: BED778A DIVISION OF INFRASTRUCTURE - BUREAU OF DESIGN

CONTRACT PIN: 8502014WM0004C

REBID: N/A

COL 1	COL. 2 TTEM NUMBER and DESCRIPTION	COL.3. ENGINEERS ESTIMATE OF QUANTIFY	COL 4 UNIT	COL.5 UNIT PRICE (IN FIGURES) DOLLARS CTS	COL 6  EXTENDED/AMOUNT  (IN FIGURES)  (IN FIGURES)	8 5
062	60.21SP3T36 FURNISHING, DELIVERING AND LAYING 36-INCH STRAIGHT STEEL PIPE, 378-INCH WALL THICKNESS	85.00	<b>.</b>			
063	60.21SP4T48 FURNISHING, DELIVERING AND LAYING 48-INCH STRAIGHT STEEL PIPE, 1/2-INCH WALL THICKNESS	700.00	5			
064	60.22BR3T36 FURNISHING, DELIVERING AND LAYING 36-INCH STEEL BENDS AND REDUCERS, 3/8-INCH WALL THICKNESS	30.00	<u>.</u>			
082	60.22BR4T48 FURNISHING, DELIVERING AND LAYING 48-INCH STEEL BENDS AND REDUCERS, 1/2-1NCH WALL THICKNESS	20.00	<u>.</u>			
990	60.25PSO FURNISHING, DELIVERING AND INSTALLING PLATE STEEL OUTLETS ON STEEL PIPE, ACCESS MANHOLE OUTLETS WITH COVERS, AND NUTS AND BOLTS COMPLETE	3,500.00	LBS.			
290	60.29CP FURNISHING, INSTALLING AND TESTING CORROSION CONTROL AND/OR CATHODIC PROTECTION SYSTEM	1.00	L.S.			
890	61.11DFM06 FURNISHING AND DELIVERING GINCH FLANGED-MECHANICAL JOINT DUCTILE IRON GATE VALVE COMPLETE WITH WEDGE TYPE RETAINER GLAND	1.00	EACH			



Design and Construction


5/1/2019 1:53 PM

NEW YORK CITY DEPARTMENT OF DESIGN AND CONSTRUCTION DIVISION OF INFRASTRUCTURE - BUREAU OF DESIGN

CONTRACT PIN: 8502014WM0004C PROJECT ID: BED778A

REBID: N/A

3.00 EACH  1.00 EACH	1700	80.2	COL 3 ENGINEER'S	COL. 4	COL 6 UNIT PRICE	COL 6 EXTENDED AMOUNT	
61.11DMM06 FURNISHING AND DELIVERING 20-INCH FLANGED-MECHANICAL JOINT DUCTILE IRON GATE VALVE COMPLETE WITH WEDGE TYPE 61.11DMM06 FURNISHING AND DELIVERING 8-INCH MECHANICAL JOINT DUCTILE IRON GATE VALVE COMPLETE WITH WEDGE TYPE RETAINER GLANDS 61.11DMM12 FURNISHING AND DELIVERING 8-INCH MECHANICAL JOINT DUCTILE IRON GATE VALVE COMPLETE WITH WEDGE TYPE RETAINER GLANDS 61.11DMM12 FURNISHING AND DELIVERING 20-INCH MECHANICAL JOINT DUCTILE IRON GATE VALVE COMPLETE WITH WEDGE TYPE RETAINER GLANDS 61.11DMM12 FURNISHING AND DELIVERING 20-INCH MECHANICAL JOINT DUCTILE IRON GATE VALVE COMPLETE WITH WEDGE TYPE RETAINER GLANDS 61.11TWC03 FURNISHING AND DELIVERING 3-INCH WET CONNECTION TAPPING FURNISHING AND DELIVERING 3-INCH WET CONNECTION TAPPING VALVE COMPLETE WITH WEDGE TYPE RETAINER GLANDS 61.11TWC04 FURNISHING AND DELIVERING 4-INCH WET CONNECTION TAPPING VALVE COMPLETE WITH WEDGE TYPE RETAINER FURNISHING AND DELIVERING 4-INCH WET CONNECTION TAPPING VALVE COMPLETE WITH WEDGE TYPE RETAINER GLANDS 61.11TWC04 FURNISHING AND DELIVERING 4-INCH WET CONNECTION TAPPING VALVE COMPLETE WITH WEDGE TYPE RETAINER GLANDS FURNISHING AND DELIVERING 4-INCH WET CONNECTION TAPPING VALVE COMPLETE WITH WEDGE TYPE RETAINER GLANDS FURNISHING AND DELIVERING 4-INCH WET CONNECTION TAPPING FURNISHING AND DELIVERING 4-INCH WET CONNECTION TAPPING VALVE COMPLETE WITH WEDGE TYPE RETAINER GLANDS	SEQ. NO	ITEM NUMBER and DESCRIPTION	· ESTIMATE OF QUANTITY	, <b>TIV</b> O	(INFIGURES) DOLLARS CTS	(IN Floures)	9
HUNISHING AND DELIVERING 20-INCH FLANGED-MECHANICAL JOINT DUCTILE IRON GATE VALVE COMPLETE WITH WEDGE TYPE RETAINER 61.11DMM06 FURNISHING AND DELIVERING 6-INCH MECHANICAL JOINT DUCTILE GLANDS FURNISHING AND DELIVERING 8-INCH MECHANICAL JOINT DUCTILE GLANDS FURNISHING AND DELIVERING 8-INCH MECHANICAL JOINT DUCTILE GLANDS 61.11DMM08 61.11DMM08 61.11DMM08 61.11DMM08 61.11DMM08 61.11DMM08 61.11DMM08 61.11DMM09 61.11DMM09 61.11DMM09 61.11DMM09 61.11DMM00 61.11DMM00 61.11DMM00 61.11DMM00 61.11DMM00 61.11DMM00 61.11DMM00 61.11TWC03 FURNISHING AND DELIVERING 20-INCH MECHANICAL JOINT DUCTILE GLANDS FURNISHING AND DELIVERING 20-INCH MECHANICAL JOINT DUCTILE GLANDS 61.11TWC03 FURNISHING AND DELIVERING 3-INCH WET CONNECTION TAPPING VALVE COMPLETE WITH WEDGE TYPE RETAINER GLANDS 61.11TWC04 FURNISHING AND DELIVERING 4-INCH WET CONNECTION TAPPING VALVE COMPLETE WITH WEDGE TYPE RETAINER GLANDS 61.11TWC04 FURNISHING AND DELIVERING 4-INCH WET CONNECTION TAPPING VALVE COMPLETE WITH WEDGE TYPE RETAINER GLANDS 61.11TWC04 FURNISHING AND DELIVERING 4-INCH WET CONNECTION TAPPING VALVE COMPLETE WITH WEDGE TYPE RETAINER GLANDS 61.11TWC04 FURNISHING AND DELIVERING 4-INCH WET CONNECTION TAPPING VALVE COMPLETE WITH WEDGE TYPE RETAINER GLANDS 61.11TWC04 FURNISHING AND DELIVERING 4-INCH WET CONNECTION TAPPING VALVE COMPLETE WITH WEDGE TYPE RETAINER GLANDS 61.11TWC04 FURNISHING AND DELIVERING 4-INCH WET CONNECTION TAPPING VALVE COMPLETE WITH WEDGE TYPE RETAINER GLANDS 61.11TWC04 FURNISHING AND DELIVERING 4-INCH WET CONNECTION TAPPING VALVE COMPLETE WITH WEDGE TYPE RETAINER GLANDS 61.11TWC04 FURNISHING AND DELIVERING 4-INCH WET CONNECTION TAPPING VALVE COMPLETE WITH WEDGE TYPE BETAINER GLANDS	690	61.11DFM20	3.00	EACH	1		2
61.11DMM06 FURNISHING AND DELIVERING 6-INCH MECHANICAL JOINT DUCTILE RON GATE VALVE COMPLETE WITH WEDGE TYPE RETAINER GLANDS 61.11DMM08 FURNISHING AND DELIVERING 8-INCH MECHANICAL JOINT DUCTILE RON GATE VALVE COMPLETE WITH WEDGE TYPE RETAINER GLANDS 61.11DMM12 FURNISHING AND DELIVERING 12-INCH MECHANICAL JOINT DUCTILE RON GATE VALVE COMPLETE WITH WEDGE TYPE RETAINER GLANDS 61.11DMM20 FURNISHING AND DELIVERING 20-INCH MECHANICAL JOINT DUCTILE RON GATE VALVE COMPLETE WITH WEDGE TYPE RETAINER GLANDS 61.11TWC03 FURNISHING AND DELIVERING 3-INCH WET CONNECTION TAPPING VALVE COMPLETE WITH WEDGE TYPE RETAINER GLANDS 61.11TWC04 FURNISHING AND DELIVERING 4-INCH WET CONNECTION TAPPING VALVE COMPLETE WITH WEDGE TYPE RETAINER GLANDS 61.11TWC04 FURNISHING AND DELIVERING 4-INCH WET CONNECTION TAPPING VALVE COMPLETE WITH WEDGE TYPE RETAINER GLANDS 61.11TWC04 FURNISHING AND DELIVERING 4-INCH WET CONNECTION TAPPING VALVE COMPLETE WITH WEDGE TYPE DETAMINE CANNECTION TAPPING VALVE COMPLETE WITH WEDGE TYPE RETAINER GLANDS		FURNISHING AND DELIVERING 20-INCH FLANGED-MECHANICAL JOINT DUCTILE IRON GATE VALVE COMPLETE WITH WEDGE TYPE RETAINER GLAND					
FURNISHING AND DELIVERING GINCH MECHANICAL JOINT DUCTILE GLANDS  61.11DMM08  FURNISHING AND DELIVERING BINCH MECHANICAL JOINT DUCTILE IRON GATE VALVE COMPLETE WITH WEDGE TYPE RETAINER GLANDS  61.11DMM12  FURNISHING AND DELIVERING 12-INCH MECHANICAL JOINT DUCTILE IRON GATE VALVE COMPLETE WITH WEDGE TYPE RETAINER GLANDS  61.11DMM20  FURNISHING AND DELIVERING 20-INCH MECHANICAL JOINT DUCTILE IRON GATE VALVE COMPLETE WITH WEDGE TYPE RETAINER GLANDS  61.11TWC03  61.11TWC03  FURNISHING AND DELIVERING 3-INCH WET CONNECTION TAPPING VALVE COMPLETE WITH WEDGE TYPE RETAINER GLANDS  61.11TWC04  61.11TWC04  FURNISHING AND DELIVERING 4-INCH WET CONNECTION TAPPING VALVE COMPLETE WITH WEDGE TYPE RETAINER GLANDS  61.11TWC04  FURNISHING AND DELIVERING 4-INCH WET CONNECTION TAPPING VALVE COMPLETE WITH WEDGE TYPE RETAINER GLANDS  61.11TWC04	020	61.11DMM06	4.00	EACH			Τ
61.11DMM08 FURNISHING AND DELIVERING 8-INCH MECHANICAL JOINT DUCTILE IRON GATE VALVE COMPLETE WITH WEDGE TYPE RETAINER GLANDS 61.11DMM12 FURNISHING AND DELIVERING 12-INCH MECHANICAL JOINT DUCTILE IRON GATE VALVE COMPLETE WITH WEDGE TYPE RETAINER GLANDS 61.11DMM20 FURNISHING AND DELIVERING 20-INCH MECHANICAL JOINT DUCTILE IRON GATE VALVE COMPLETE WITH WEDGE TYPE RETAINER GLANDS 61.11TWC03 FURNISHING AND DELIVERING 3-INCH WET CONNECTION TAPPING VALVE COMPLETE WITH WEDGE TYPE RETAINER GLANDS 61.11TWC04 FURNISHING AND DELIVERING 4-INCH WET CONNECTION TAPPING VALVE COMPLETE WITH WEDGE TYPE RETAINER GLANDS 61.11TWC04 FURNISHING AND DELIVERING 4-INCH WET CONNECTION TAPPING VALVE COMPLETE WITH WEDGE TYPE BETAINER GLANDS		FURNISHING AND DELIVERING 6-INCH MECHANICAL JOINT DUCTILE IRON GATE VALVE COMPLETE WITH WEDGE TYPE RETAINER GLANDS		-			<del> </del>
FURNISHING AND DELIVERING 8-INCH MECHANICAL JOINT DUCTILE IRON GATE VALVE COMPLETE WITH WEDGE TYPE RETAINER GLANDS  61.11DMM12 FURNISHING AND DELIVERING 12-INCH MECHANICAL JOINT DUCTILE IRON GATE VALVE COMPLETE WITH WEDGE TYPE RETAINER GLANDS  61.11DMM20 FURNISHING AND DELIVERING 20-INCH MECHANICAL JOINT DUCTILE IRON GATE VALVE COMPLETE WITH WEDGE TYPE RETAINER GLANDS  61.11TWC03 FURNISHING AND DELIVERING 3-INCH WET CONNECTION TAPPING VALVE COMPLETE WITH WEDGE TYPE RETAINER GLANDS  61.11TWC04 FURNISHING AND DELIVERING 4-INCH WET CONNECTION TAPPING VALVE COMPLETE WITH WEDGE TYPE RETAINER GLANDS  61.11TWC04 FURNISHING AND DELIVERING 4-INCH WET CONNECTION TAPPING VALVE COMPLETE WITH WEDGE TYPE BETAINER GLANDS  61.11TWC04 FURNISHING AND DELIVERING 4-INCH WET CONNECTION TAPPING VALVE COMPLETE WITH WEDGE TYPE BETAINER GLANDS  61.11TWC04 FURNISHING AND DELIVERING 4-INCH WET CONNECTION TAPPING VALVE COMPLETE WITH WEDGE TYPE BETAINER GLANDS	170	61.11DMM08	1.00	EACH			
61.11DMM12 FURNISHING AND DELIVERING 12-INCH MECHANICAL JOINT DUCTILE IRON GATE VALVE COMPLETE WITH WEDGE TYPE RETAINER GLANDS 61.11DMM20 FURNISHING AND DELIVERING 20-INCH MECHANICAL JOINT DUCTILE IRON GATE VALVE COMPLETE WITH WEDGE TYPE RETAINER GLANDS 61.11TWC03 FURNISHING AND DELIVERING 3-INCH WET CONNECTION TAPPING VALVE COMPLETE WITH WEDGE TYPE RETAINER GLANDS 61.11TWC04 FURNISHING AND DELIVERING 4-INCH WET CONNECTION TAPPING VALVE COMPLETE WITH WEDGE TYPE BETAINER GLANDS FURNISHING AND DELIVERING 4-INCH WET CONNECTION TAPPING VALVE COMPLETE WITH WEDGE TYPE BETAINED GLANDS VALVE COMPLETE WITH WEDGE TYPE BETAINED GLANDS VALVE COMPLETE WITH WEDGE TYPE BETAINED GLANDS		FURNISHING AND DELIVERING 8-INCH MECHANICAL JOINT DUCTILE IRON GATE VALVE COMPLETE WITH WEDGE TYPE RETAINER GLANDS					·
FURNISHING AND DELIVERING 12-INCH MECHANICAL JOINT DUCTILE IRON GATE VALVE COMPLETE WITH WEDGE TYPE RETAINER GLANDS  61.11DMM20 FURNISHING AND DELIVERING 20-INCH MECHANICAL JOINT DUCTILE IRON GATE VALVE COMPLETE WITH WEDGE TYPE RETAINER GLANDS  61.11TWC03 FURNISHING AND DELIVERING 3-INCH WET CONNECTION TAPPING VALVE COMPLETE WITH WEDGE TYPE RETAINER GLANDS 61.11TWC04 FURNISHING AND DELIVERING 4-INCH WET CONNECTION TAPPING VALVE COMPLETE WITH WEDGE TYPE BETAINED GLANDS VALVE COMPLETE WITH WEDGE TYPE BETAINED GLANDS VALVE COMPLETE WITH WEDGE TYPE BETAINED GLANDS	072	61.11DMM12	5.00	EACH			
61.11DMM20 FURNISHING AND DELIVERING 20-INCH MECHANICAL JOINT DUCTILE IRON GATE VALVE COMPLETE WITH WEDGE TYPE RETAINER GLANDS 61.11TWC03 FURNISHING AND DELIVERING 3-INCH WET CONNECTION TAPPING VALVE COMPLETE WITH WEDGE TYPE RETAINER GLANDS 61.11TWC04 FURNISHING AND DELIVERING 4-INCH WET CONNECTION TAPPING VALVE COMPLETE WITH WEDGE TYPE BETAINED OF AND COMPLETE WITH WEDGE TYPE WEDGE T		FURNISHING AND DELIVERING 12-INCH MECHANICAL JOINT DUCTILE IRON GATE VALVE COMPLETE WITH WEDGE TYPE RETAINER GLANDS				1	· · · · · · · · · · · · · · · · · · ·
FURNISHING AND DELIVERING 20-INCH MECHANICAL JOINT DUCTILE IRON GATE VALVE COMPLETE WITH WEDGE TYPE RETAINER GLANDS  61.11TWC03 FURNISHING AND DELIVERING 3-INCH WET CONNECTION TAPPING VALVE COMPLETE WITH WEDGE TYPE RETAINER GLANDS 61.11TWC04 FURNISHING AND DELIVERING 4-INCH WET CONNECTION TAPPING VALVE COMPLETE WITH WEDGE TYPE BETAINED GLANDS	073	61.11DMM20	4.00	EACH			T
61.11TWC03 FURNISHING AND DELIVERING 3-INCH WET CONNECTION TAPPING VALVE COMPLETE WITH WEDGE TYPE RETAINER GLANDS 61.11TWC04 FURNISHING AND DELIVERING 4-INCH WET CONNECTION TAPPING VALVE COMPLETE WITH WEDGE TYPE BETAINED OF AND COMPLETE WEDGE TYPE WEDGE TYPE BETAINED OF AND COMPLETE WEDGE TYPE WEDG		FURNISHING AND DELIVERING 20-INCH MECHANICAL JOINT DUCTILE IRON GATE VALVE COMPLETE WITH WEDGE TYPE RETAINER GLANDS					
FURNISHING AND DELIVERING 3-INCH WET CONNECTION TAPPING VALVE COMPLETE WITH WEDGE TYPE RETAINER GLANDS  61.11TWC04  FURNISHING AND DELIVERING 4-INCH WET CONNECTION TAPPING VALVE COMPLETE WITH WEDGE TYPE BETAINED OF AND	074	61.11TWC03	1.00	EACH	-		
61.11TWC04 FURNISHING AND DELIVERING 4-INCH WET CONNECTION TAPPING VALVE COMPLETE WITH WEDGE TYPE BETAINED OF AND CONNECTION TAPPING		FURNISHING AND DELIVERING 3-INCH WET CONNECTION TAPPING VALVE COMPLETE WITH WEDGE TYPE RETAINER GLANDS				••••	
	075	61.11TWC04	1.00	EACH			
		FURNISHING AND DELIVERING 4-INCH WET CONNECTION TAPPING VALVE COMPLETE WITH WEDGE TYPE RETAINER GLANDS				• • • •	



5/1/2019 1:53 PM

NEW YORK CITY DEPARTMENT OF DESIGN AND CONSTRUCTION PROJECT ID: BED778A DIVISION OF INFRASTRUCTURE - BUREAU OF DESIGN

CONTRACT PIN: 8502014WM0004C

REBID: N/A

		COF	_ t_loo_	STOO	970C	
		ENGINEER'S		UNIT PRICE. (N'EIGÜRES).	EXTENDED AMOUNT	
SEO. NO	ITEM NUMBER and DESCRIPTION:	ÖF GUÄNTITY	UNIT	DOLLARS TOTS		CTS
920	61.11TWC06	8:1	EACH			
	FURNISHING AND DELIVERING 6-INCH WET CONNECTION TAPPING VALVE COMPLETE WITH WEDGE TYPE RETAINER GLANDS			• • • • •		
720	61.12DFM20	3.00	EACH			
	SETTING 20-INCH FLANGED-MECHANICAL JOINT DUCTILE IRON GATE VALVE COMPLETE WITH WEDGE TYPE RETAINER GLAND					
078	61.12DMM06	4.00	FACH			Π
	SETTING 6-INCH MECHANICAL JOINT DUCTILE IRON GATE VALVE COMPLETE WITH WEDGE TYPE RETAINER GLANDS					
620	61.12DMM08	1.00	EACH			
	SETTING 8-INCH MECHANICAL JOINT DUCTILE IRON GATE VALVE COMPLETE WITH WEDGE TYPE RETAINER GLANDS			. 20		
080	61.12DMM12	5.00	EACH			
	SETTING 12-INCH MECHANICAL JOINT DUCTILE IRON GATE VALVE COMPLETE WITH WEDGE TYPE RETAINER GLANDS					
180	61.12DMM20	4.00	EACH			
	SETTING 20-INCH MECHANICAL JOINT DUCTILE IRON GATE VALVE COMPLETE WITH WEDGE TYPE RETAINER GLANDS					
082	61.12TWC03	1.00	EACH			
	SETTING 3-INCH WET CONNECTION TAPPING VALVE COMPLETE WITH WEDGE TYPE RETAINER GLANDS					`
083	61.12TWC04	1.8	EACH			
	SETTING 4-INCH WET CONNECTION TAPPING VALVE COMPLETE WITH WEDGE TYPE RETAINER GLANDS					

5/1/2019 1:53 PM

NEW YORK CITY DEPARTMENT OF DESIGN AND CONSTRUCTION PROJECT ID: BED778A DIVISION OF INFRASTRUCTURE - BUREAU OF DESIGN

CONTRACT PIN: 8502014WM0004C

REBID: N/A

00L. 1 SEO. NO	COL 2 ITEMNUMBER and DESCRIPTION:	COL.3 ESTIMATE ESTIMATE OF QUÂNTITY	50 <u>1.</u> 4	COL 5 UNIT PRICE (IN FIGURES)	COL 6 EXTENDED AMOUNT ((N.FIGURES)	Į.
	61.12TWC06 SETTING 6-INCH WET CONNECTION TAPPING VALVE COMPLETE WITH WEDGE TYPE RETAINER GLANDS	1.00	EACH			
	61.31PV20 FURNISHING, DELIVERING AND INSTALLING 20-INCH PRESSURE REGULATOR VALVE	1.00	EACH			
	<b>62.11SD</b> FURNISHING AND DELIVERING HYDRANTS	5.00	EACH			
	62.12SG SETTING HYDRANTS COMPLETE WITH WEDGE TYPE RETAINER GLANDS	2.00	EACH			
	62.13RH REMOVING HYDRANTS	6.00	EACH			
	<b>62.14FS</b> FURNISHING, DELIVERING AND INSTALLING HYDRANT FENDERS	13.00	EACH			
	<b>63.11MH</b> FURNISHING, DELIVERING AND INSTALLING 36-INCH CAST IRON MANHOLE HEADS AND COVERS	2.00	TONS			
	<b>63.11MS</b> FURNISHING, DELIVERING AND INSTALLING MANHOLE STEPS TYPE PS2-PF	45.00	EACH			

5/1/2019 1:53 PM

NEW YORK CITY DEPARTMENT OF DESIGN AND CONSTRUCTION PROJECT ID: BED778A DIVISION OF INFRASTRUCTURE - BUREAU OF DESIGN

CONTRACT PIN: 8502014WM0004C

REBID: N/A

COL 1 SEQ. NO	COL. 2 THEWINGWEER and DESCRIPTION	COL.3 ENGINEERS ESTIMATE OF QUÂNTITY	* 100 CMT	COLS UNIT PRICE (IN FIGURES) DOLLARS GIS	COL 6 EXTENDED AMOUNT (IN FIGURES) STORY	
092	63.11VC FURNISHING AND DELIVERING VARIOUS CASTINGS	15.00	TONS			
093	64.11EL WITHDRAWING AND REPLACING HOUSE SERVICES USING 1-1/2- INCH OR LARGER SCREW TAPS	2.00	ЕАСН			
094	64.12COEG CUTTING AND OFFSETTING HOUSE SERVICE WATER CONNECTIONS (EQUAL TO OR GREATER THAN 3-INCH DIAMETER)	25.00	H.			
095	64.12ESEG EXTENDING HOUSE SERVICE WATER CONNECTIONS (EQUAL TO OR GREATER THAN 3-INCH DIAMETER)	10.00	当			
960	64.13WC12 FURNISHING, DELIVERING AND INSTALLING WET CONNECTION SLEEVE ON 12-INCH WATER MAIN PIPE WITH VARIOUS OUTLETS	3.00	ЕАСН			
760	65.11BR FURNISHING, DELIVERING AND INSTALLING BANDS, RODS, WASHERS, ETC., COMPLETE, FOR RESTRAINING JOINTS	1,000.00	BS:			
860	65.21PS FURNISHING AND PLACING POLYETHYLENE SLEEVE Unit price bid shell not be less then: \$2.00	825.00	r.			


Department of Design and Design and Construction

5/1/2019 1:53 PM

NEW YORK CITY DEPARTMENT OF DESIGN AND CONSTRUCTION DIVISION OF INFRASTRUCTURE - BUREAU OF DESIGN

CONTRACT PIN: 8502014WM0004C PROJECT ID: BED778A REBID: N/A

SEO. NO	COL. 2 ITEM NUMBER and DESCRIPTION	COL. 3 ENGINEERS ESTIMATE OF QUANTITY	SOL 4	COL S UNIT PRICE (IN FIGURES) DOLLARS	COL 6 EXTENDED AMOUNT (IN FRONES.)	
660	65.31FF FURNISHING, DELIVERING AND PLACING FILTER FABRIC Unit price bid shelf not be less then: \$0.10	25,930.00	ο, F.			2
100	65.41PS20 FURNISHING, DELIVERING AND INSTALLING.20-INCH PIPE-TO-WALL PENETRATION SEAL, INCLUDING STEEL SLEEVE AND ANCHORMATER STOP PLATE	4.00	EACH			
101	65.41PS48 FURNISHING, DELIVERING AND INSTALLING 48-INCH PIPE-TO-WALL PENETRATION SEAL, INCLUDING STEEL SLEEVE AND ANCHORWATER STOP PLATE	6.00	ЕАСН			
102	65.51PC FURNISHING AND PLACING CAST-IN-PLACE CONCRETE CLASS 40 AND PRECAST CONCRETE CLASS 50	74.00	C.Y.			
<b>201</b>	65.61SS FURNISHING, DELIVERING AND PLACING STRUCTURAL, REINFORCING AND MISCELLANEOUS STEEL	6,050.00	LBS.			
<u>\$</u>	65,71SG FURNISHING, DELIVERING AND PLACING SCREENED GRAVEL OR SCREENED BROKEN STONE BEDDING	205.00	C.Y.			
105	7.13 B MAINTENANCE OF SITE Unit price bld shall not be less than: \$5,000.00	18.00	MONTH			




5/1/2019 1:53 PM

NEW YORK CITY DEPARTMENT OF DESIGN AND CONSTRUCTION DIVISION OF INFRASTRUCTURE - BUREAU OF DESIGN

PROJECT ID: BED778A CONTRACT PIN: 8502014WM0004C REBID: N/A

Ş						
ON OES		ENGINEERS ESTIMATE	<b>7</b>	H &	COL. 6 (EXTENDED AMOUNT (IN FIGURES)	
106	7.36 PEDESTRIAN S	1,030.00		DOLARS CIS		S D
107	7.88 AA RODENT INFESTATION SURVEY AND MONITORING Unit price bid shell not be less then: \$2,500.00	1.00	L.S.			
108	7.88 AB RODENT BAIT STATIONS Unit price bid shell not be less then: \$ 60.00	25.00	ЕАСН			
109	7.88 AC BAITING OF RODENT BAIT STATIONS Unit price bid shall not be less than: \$ 9.25	25.00	ЕАСН			
110	7.88 AD WATERBUG BAIT APPLICATIONS Unit price bid shall not be less than: \$65.00	3.00	BLOCK			
111	70.21DK DECKING	1,105.00	S.Y.			




5/1/2019 1:53 PM

NEW YORK CITY DEPARTMENT OF DESIGN AND CONSTRUCTION PROJECT ID: BED778A DIVISION OF INFRASTRUCTURE - BUREAU OF DESIGN

CONTRACT PIN: 8502014WM0004C

REBID: NA

SP. 1		60.3	8 100			Γ
		ENGINEER'S ESTIMATE	<b>i</b>	UNIT PRICE	EXTENDED AMOUNT	
SEQ. NO	ITEM NUMBER: and DESCRIPTION	ÖF QUANTITIY	CNF.		SUPPLIES CES	J <sub>o</sub>
112	70.31FN	6,395.00	F.			
	FENCING				• ••	
	Unit price bid shall not be less than: \$2.00				••••	
113	70.51EO	40.00	C.Y.			T
	EXCAVATION OF BOULDERS IN OPEN CUT			• •• •		
	Unit price bid shall not be less than: \$ 75.00		:	<b></b>		· ·
114	70.61RE	20.00	C.Y.			T
	ROCK EXCAVATION					
115	70.81CB	2,220,00	C.Y.			Τ
	CLEAN BACKFILL			• • •		
	Unit price bid shall not be less than: \$ 15.00			• • • •		
116	70.91SW12	6,000.00	S.F.			T
	FURNISHING AND PLACING SHEETING AND BRACING IN TRENCH FOR WATER MAIN PIPE 12-INCH IN DIAMETER AND LESS			P 40 4 4	• • • •	
117	70.91SW20	4,365.00	S.F.		-	T
	FURNISHING AND PLACING SHEETING AND BRACING IN TRENCH FOR WATER MAIN PIPE 20-INCH IN DIAMETER		•			
118	72.11HF	175.00	C.Y.			T
	HYDRAULIC FILL FOR ABANDONED SEWERS AND WATER MAINS			• • • •		




NEW YORK CITY DEPARTMENT OF DESIGN AND CONSTRUCTION DIVISION OF INFRASTRUCTURE - BUREAU OF DESIGN

PROJECT ID: BED778A
CONTRACT PIN: 8502014WM0004C
REBID: N/A

5/1/2019 1:53 PM

73.21AC ADDITIONAL CONCRETE Unit price bid shell not be less than: \$62.50 73.31AE0 ADDITIONAL EARTH EXCAVATION INCLUDING TEST PITS (ALL DEPTHS) Unit price bid shall not be less than: \$20.00	40.00	C	DOLLARS	(M.FIGURES)  DOLLARS  CTS
ADDITIONAL SELECT GRANULAR BACKFILL Unit price bid shall not be less than: \$ 15.00 73.51AS ADDITIONAL STEEL REINFORCING BARS Unit price bid shall not be less than: \$ 1.00 75.11RT REMOVAL OF ARANDONED TRACKS	200.00	LES.		




5/1/2019 1:53 PM

NEW YORK CITY DEPARTMENT OF DESIGN AND CONSTRUCTION DIVISION OF INFRASTRUCTURE - BUREAU OF DESIGN

PROJECT ID: BED778A CONTRACT PIN: 8502014WM0004C

REBID: N/A

COL 1 SEQ. NO	COL. 2 TIEM NUMBER and DESCRIPTION	COL. 3 FENGINEERS ESTIMATE OF QUANTITY	COL 4	COL.5 UNIT.PRICE (IN.FICURES) DOLIVES CIS	COL. 6 EXTENDED AMOUNT (IN FIGURES) DOLLARS	8
125	76.31CM CONTINUOUS REAL-TIME MONITORING FOR VIBRATIONS AND MOVEMENTS AND POST-CONSTRUCTION REPORT	18.00	MONTH			
126	8.02 A SPECIAL CARE EXCAVATION AND RESTORATION FOR SIDEWALK WORK	150.00	ю. T			
127	8.02 B SPECIAL CARE EXCAVATION AND RESTORATION FOR CURB WORK	20.00	Ľ,			
128	8.08 Variable message board	1.00	EACH			
129	9.04 HW ALLOWANCE FOR ANTI-FREEZE ADDITIVE IN CONCRETE PRICE BID SHALL BE FOR THE FIXED SUM OF \$ 24,000.00	1.00	R. Q.	24,000 00	\$24,000	8
130	9.99 FLASHING ARROW BOARD	3.00	EACH			
131	T-1.1 INSTALL TYPE "S" OR "T" FOUNDATION	1.00	EACH			
132	T-1.18 REMOVE TYPE "A", "B", "S" OR "T" SERIES FOUNDATION	1.00	ЕАСН			



5/1/2019 1:53 PM

It of NEW YORK CITY DEPARTMENT OF DESIGN AND CONSTRUCTION DIVISION OF INFRASTRUCTURE - BUREAU OF DESIGN

CTION PROJECT ID: BED778A
CONTRACT PIN: 8502014WM0004C

REBID: N/A

SF.1	<b>7.100</b>	COL 3 ENGINEERS	<b>7</b> 700	COLS UNIT PRICE	COL 6 ECTENDED ANCHAT	
SEQ. NO	TEM NOMBER and DESCRIPTION	ESTIMATE ÖF QUANTITY	<b>Lis</b>	(IN FIGURES)	ŀ	1
133	T-2.1 INSTALL TYPE 'S-1" OR T1" SERIES POST	1.00	EACH			
134	T-2.22 REMOVE TYPE "S-1" OR "T-1" SERIES POST	1.00	ЕАСН			
135	T-20000 FURNISH TEN FOOT ALUMINUM SIGNAL POST TYPE "S-1"	1.00	EACH			
136	T-20020 a) FURNISH 3/4" ANCHOR BOLT ASSEMBLIES FOR S-1 (EACH) (3 REQUIRED PER POST)	3.00	ЕАСН			
137	T-3.21 REMOVE PEDESTRIAN SIGNAL OR SIGN UNIT OR OTHER ILLUMINATED SIGNS FROM ANY POST	2.00	EACH			
138	<b>T-3.6</b> INSTALL PEDESTRIAN SIGNAL ON ANY TYPE POST	2.00	EACH			
139	T-31210 h) "HUB" ASSEMBLY "ASSEMBLY IS EQUAL TO ONE PAIR	1.00	EACH			
140	T-31351 g) "VB-2P" ASSEMBLY "ASSEMBLY IS EQUAL TO ONE PAIR	1.00	ЕАСН		-	

5/1/2019 1:53 PM

NEW YORK CITY DEPARTMENT OF DESIGN AND CONSTRUCTION PROJECT ID: BED778A DIVISION OF INFRASTRUCTURE - BUREAU OF DESIGN

CONTRACT PIN: 8502014WM0004C

REBID: N/A


7	「「「「「「「「「「「「」」」」」「「「「」」」「「「」」」「「」」「「」」					
		COL 3 ENGINEERS ESTIMATE	COL4	S ACE	COL 6 EXTENDED AMOUNT (IN FIGURES)	
141	Т-33001-Г	2.00	EACH			\$ <u>1</u>
	FURNISH POLYCARBONATE PEDESTRIAN SIGNAL (16 X 16) WILED COUNT LENS (SPECIFICATION A-L)					
142	1-4.22	1.00	FACH	a description of the second of		
	INSTALL ANY TYPE OF ADVANCED SOLID STATE TRAFFIC SIGNAL CONTROLLER AND CABINET ON METAL POLE			<b>.</b>		
143	<b>14.8</b>	1.00	EACH			
	REMOVE ONE CONTROL BOX AND CONTROLLER FROM ANY POST OR SUPPORT			<b>0 00 0 0</b> 01		
4	T-5.32	100.00	<u>"</u>			
	RESTORING PERMANENT ROADWAY (INCLUDING SAWCUT)					(
145	T-5.50	100.00	[ F			
	FURNISH AND INSTALL 2" HDPE UNDERGROUND CONDUIT IN PAVED ROADWAY					
146	T-5.52	15.00	<u>.</u>			<u></u>
	FURNISH AND INSTALL 2" HDPE UNDERGROUND CONDUIT IN UNPAVED AREA					
147	T-6.1	800.00	٢	2.7		
	INSTALL CABLE (INCLUDES OVERHEAD)					
148	T-6.10 REMOVE CARLE (INCLLIDES OWEDLEAD)	800.00	П.			
			:			

5/1/2019 1:53 PM

INTERPORT OF DESIGN AND CONSTRUCTION OF DESIGN AND CONSTRUCTION OF INFRASTRUCTURE - BUREAU OF DESIGN

ON PROJECT ID: BED778A
CONTRACT PIN: 8502014WM0004C
REBID: NA

‰_1	2702	s Too	<b>20.4</b>	<b>.e.</b> [00	9700	
		ENGINEER'S ESTIMATE		UNIT PRICE (INFIGURES)	EXTENDED AMOUNT (IN FRQURES)	
OF 4000	NOUNTER BUT DESCRIPTION	OF QUANTITY	LING	DOULARS		CIS
- - -	T-6.2	200.00	<u>"</u>			
	INSTALL MULTIPLE CABLE (INCLUDES OVERHEAD)				, gii • • ·	
150	T-60000B	300.00	<u> </u>			Ī
	FURNISH 2 c # 10B (BREAKDOWN = 2#10 WITH 3RD WIRE FOR GROUNDING).					injai
151	T-60040	300.00	Ľ			
	e) 7 CONDUCTOR, 14 A.W.G.		· .			
152	T-60190	800.00				
	e) 13 CONDUCTOR, 14 A.W.G.			*****		
153	T-8;8	1.00	FACH			
	INSTALL CONCRETE PYLON		• · ·	· · · · · · · · · · · · · · · · · · ·		
154	T-8.9	1.00	EACH	-		
	REMOVE CONCRETE PYLON					
155	T-81000	1.00	F			
	FURNISH CONCRETE PYLON					
156	UTL-6.01.1	3.00	EACH			
	GAS MAIN CROSSING SEWER UP TO 24" IN DIAMETER (S6.01)	-		<b>3 84 6 5</b>		
	Unit price bid shall not be less then: \$ 1,040.00					· · · · · · · · · · · · · · · · · · ·



Design and Construction

5/1/2019 1:53 PM

NEW YORK CITY DEPARTMENT OF DESIGN AND CONSTRUCTION DIVISION OF INFRASTRUCTURE - BUREAU OF DESIGN

CONTRACT PIN: 8502014WM0004C PROJECT ID: BED778A

REBID: N/A

(IN FRURES)  (IN FRURES)  (OTS DOLLARS
--

Design and Construction


5/1/2019 1:53 PM

NEW YORK CITY DEPARTMENT OF DESIGN AND CONSTRUCTION DIVISION OF INFRASTRUCTURE - BUREAU OF DESIGN

CONTRACT PIN: 8502014WM0004C PROJECT ID: BED778A

REBID: NA

}	<b>N 3</b>	GOL 3 ENGINEERS	7 700	COLS	COL 8	
SEQ. NO	TIEM NUMBER and DESCRIPTION	ESTIMATE GF QUANTITY		(IN FIGURES)	A TO SHAPE SA	į
163	UTL-6.05	2.00	EACH	1		2
	ADJUST HARDWARE TO GRADE BY RESETTING. (ROAD RECONSTRUCTION.) (\$6.05) Unit price bid shall not be less then: \$65.00					
至	UTL-6.06	200.00	C.Y.			
	SPECIAL CARE EXCAVATION AND BACKFILLING (S6.06) Unit price bid shell not be less then: \$180.00		•			
165	UTL-6.07	20.00	C.Y.			
	TEST PITS FOR GAS FACILITIES (\$6.07)					
	Unit price bid shall not be less than: \$ 100.00			•		
166	UTL-GCS-2WS	1.00	Щ. 8.	75.000	411	8
	GAS INTERFERENCES AND ACCOMMODATIONS			000'6/	00.000,674	3
	PRICE BID SHALL BE FOR THE FIXED SUM OF \$ 75,000.00			-		



Descriment of Design and Design and Construction

NEW YORK CITY DEPARTMENT OF DESIGN AND CONSTRUCTION DIVISION OF INFRASTRUCTURE - BUREAU OF DESIGN C

A PROJECT ID: BED778A CONTRACT PIN: 8502014WM0004C

REBID: NA

5/1/2019 1:53 PM

# **BID SCHEDULE FORM**

		UNIT PRICE EXTENDED ANOUNT	CN FIGURES.		
The second secon	4700 - SOE 4	<b>ENGINEERS</b>			
	<b>X 18</b> 5			TIEM NUMBER and DESCRIPTION	
	- COL-1			SEQ. NO	

SUB-TOTAL: \$\_

167	6.39 B	1.00	L.S.			-	
	MOBILIZATION						
	BID PRICE OF MOBILIZATION SHALL NOT EXCEED 8% OF THE ABOVE SUB-TOTAL PRICE.			-			
					·		•

TOTAL BID PRICE: \$

PLEASE BE SURE A LEGIBLE BID IS ENTERED FOR EACH ITEM.
THE BIDDER SHALL INSERT THE TOTAL BID PRICE IN
THE BID FORM IN THIS BID BOOKLET.

### QUESTIONS SUBMITTED BY BIDDERS AND DDC'S RESPONSES

### Question 1:

Addendum #2 bid Item 60.22BR4T48 quantity has been increased from 80 LF to 100 LF.

No drawings have been included in this addendum that might signify a change in the pipe layout. In fact, from our take-off from your drawings, we found four 22.5 degree elbows in the pipe run for a small "jog" in the pipe run. This calculates to approx. 16 LF of bends. In addition there are two 48" X36" reducers included that traditionally run about 7 feet long for each 1 foot diameter difference. The 16LF of bends added to the 14LF of reducers equals approx. 30 LF of total bends and reducers.

The original quantity on the bid form was 80 LF (which in fact was more than doubles the take-off amount.) With the add. 20 added feet to the bid form under this addendum for this above bid item, it is close to 2½ times more than what is required.

This added footage to a quite expensive bid item will increase the total dollar amount in excess of \$150K! This amount skews the entire bid quotation totals.

We are mystified and confused about this. Could you review this issue for us. **DDC's Response:** 

Refer to Article No. 3 on page No. A3-1 of this Addendum.

,



### INFRASTRUCTURE DIVISION BUREAU OF DESIGN

### **VOLUME 1 OF 3**

PROJECT ID: BED-778A


INSTALLATION OF TRUNK AND DISTRIBUTION WATER MAINS, COMBINED SEWER REPLACEMENT AND APPURTENANCES

IN ATLANTIC AVENUE
BETWEEN CARLTON AVENUE AND S. OXFORD STREET

TOGETHER WITH ALL WORK INCIDENTAL THERETO

BOROUGH OF BROOKLYN CITY OF NEW YORK

	<u> </u>	:	Contractor
Dated			, 20





### INFRASTRUCTURE DIVISION BUREAU OF DESIGN

### **VOLUME 1 OF 3**

PROJECT ID: BED-778A

INSTALLATION OF TRUNK AND DISTRIBUTION WATER MAINS, COMBINED SEWER REPLACEMENT AND APPURTENANCES

IN ATLANTIC AVENUE
BETWEEN CARLTON AVENUE AND S. OXFORD STREET

TOGETHER WITH ALL WORK INCIDENTAL THERETO

BOROUGH OF BROOKLYN CITY OF NEW YORK

	A - 40 m		Contractor
Dated			



### THE CITY OF NEW YORK DEPARTMENT OF DESIGN AND CONSTRUCTION DIVISION OF INFRASTRUCTURE

30-30 THOMSON AVENUE LONG ISLAND CITY, NEW YORK 11101-3045 TELEPHONE (718) 391-1000 WEBSITE www1.nyc.gov/site/ddc/index.page

**VOLUME 2 OF 3** 

### INFORMATION FOR BIDDERS CONTRACT PERFORMANCE AND PAYMENT BONDS PREVAILING WAGE SCHEDULE

FOR FURNISHING ALL LABOR AND MATERIALS NECESSARY AND REQUIRED FOR:

PROJECT ID: BED-778A

INSTALLATION OF TRUNK AND DISTRIBUTION WATER MAINS, COMBINED SEWER REPLACEMENT AND APPURTENANCES

### IN ATLANTIC AVENUE BETWEEN CARLTON AVENUE AND S. OXFORD STREET

TOGETHER WITH ALL WORK INCIDENTAL THERETO

BOROUGH OF BROOKLYN CITY OF NEW YORK



FOR THE DEPARTMENT OF ENVIRONMENTAL PROTECTION PREPARED BY IN-HOUSE DESIGN

**APRIL 29, 2019** 

### **CITY OF NEW YORK**

### DEPARTMENT OF DESIGN AND CONSTRUCTION DIVISION OF INFRASTRUCTURES

INFORMATION FOR BIDDERS

**JUNE 2015** 

(NO TEXT ON THIS PAGE)

### CITY OF NEW YORK CITY DEPARTMENT OF DESIGN AND CONSTRUCTION INFORMATION FOR BIDDERS

### TABLE OF CONTENTS

SECTION 1.	DESCRIPTION AND LOCATION OF WORK		1
SECTION 2.	TIME AND PLACE FOR RECEIPT OF BIDS		1
SECTION 3.	DEFINITIONS		1
SECTION 4.	INVITATION FOR BIDS AND CONTRACT DOCUMENTS		1
SECTION 5.	PRE-BID CONFERENCE		2
SECTION 6.	AGENCY CONTACT		2
SECTION 7.	BIDDER'S OATH		2
SECTION 8.	EXAMINATION AND VIEWING OF SITE,		
	CONSIDERATION OF OTHER SOURCES OF INFORMATION		
•	AND CHANGED CONDITIONS		2
SECTION 9.	EXAMINATION OF PROPOSED CONTRACT		3
SECTION 10.	FORM OF BID		3
SECTION 11.	IRREVOCABILITY OF BID		3
SECTION 12.	ACKNOWLEDGMENT OF AMENDMENTS		4
SECTION 13.	BID SAMPLES AND DESCRIPTIVE LITERATURE		4
SECTION 14.	PROPRIETARY INFORMATION/TRADE SECRETS		4
SECTION 15.	PRE-OPENING MODIFICATION OR WITHDRAWAL OF BIDS		4
SECTION 16.	BID EVALUATION AND AWARD		4
SECTION 17.	LATE BIDS, LATE WITHDRAWALS AND LATE MODIFICATIONS		5
SECTION 18.	WITHDRAWAL OF BIDS.		5
SECTION 19.	MISTAKE IN BIDS		5
SECTION 20.	LOW TIE BIDS		6
SECTION 21.	REJECTION OF BIDS		6
SECTION 22.	RIGHT TO APPEAL DETERMINATIONS OF		
	NON-RESPONSIVENESS OR NON-RESPONSIBILITY AND		
	RIGHT TO PROTEST SOLICITATIONS AND AWARD		7
SECTION 23.	AFFIRMATIVE ACTION AND EQUAL		
	EMPLOYMENT OPPORTUNITY		7
SECTION 24.	VENDEX QUESTIONNAIRES		7
SECTION 25.	COMPLAINTS ABOUT THE BID PROCESS	-	8
SECTION 26.	BID, PERFORMANCE AND PAYMENT SECURITY		8
SECTION 27.	FAILURE TO EXECUTE CONTRACT		9
SECTION 28.	BIDDER RESPONSIBILITIES AND QUALIFICATIONS		9
SECTION 29.	EMPLOYMENT REPORT		10
SECTION 30.	LABOR LAW REQUIREMENTS		10
SECTION 31.	INSURANCE		10
SECTION 32.	LUMP SUM CONTRACTS		11
SECTION 33.	UNIT PRICE CONTRACTS		11
SECTION 34.	EXCISE TAX		11
SECTION 35.	LICENSES AND PERMITS		11
SECTION 36.	MULTIPLE PRIME CONTRACTORS		11
SECTION 37.	LOCALLY BASED ENTERPRISE REQUIREMENTS (LBE)		12
SECTION 38.	BID SUBMISSION REQUIREMENTS		13
SECTION 39.	COMPTROLLER'SCERTIFICATE		14
SECTION 40.	PROCUREMENT POLICY BOARD RULES		14
SECTION 41.	DDC SAFETY REQUIREMENTS		14

(NO TEXT ON THIS PAGE)

### INFORMATION FOR BIDDERS

### 1. <u>Description and Location of Work</u>

The description and location of the work for which bids are requested are specified in Attachment 1, "Bid Information". Attachment 1 is included as page A-l of the Bid Booklet.

### 2. Time and Place for Receipt of Bids

Sealed bids shall be received on or before the date and hour specified in Attachment 1, at which time they will be publicly opened and read aloud in the presence of the Commissioner or his or her representative, and any bidders who may desire to be present.

### 3. Definitions

The definitions set forth in the Procurement Policy Board Rules shall apply to this Invitation For Bids.

### 4. Invitation For Bids and Contract Documents

- (A) Except for titles, sub-titles, headings, running headlines, tables of contents and indices (all of which are printed herein merely for convenience) the following, except for such portions thereof as may be specifically excluded, shall be deemed to be part of the Contract and the Invitation for Bids.
  - (1) All provisions required by law to be inserted in this Contract, whether actually inserted or not
  - (2) The Contract Drawings and Specifications
  - (3) The General Conditions, the General Requirements and the Special Conditions, if any
  - (4) The Contract
  - (5) The Information for Bidders; Request for Proposals; Notice of Solicitation and Proposal For Bids; Bid or Proposal, and, if used, the Bid Booklet
  - (6) The Budget Director's Certificate; all Addenda issued prior to the receipt of the bids; the Notice of Award; Performance and Payment Bonds, if required; and the Notice to Proceed with the Work.
- (B) For particulars as to this procurement, including quantity and quality of the purchase, extent of the work or labor to be performed, delivery and performance schedule, and any other special instructions, prospective bidders are referred to the Invitation For Bids Documents. A copy of such documents can be obtained at the location set forth in Attachment 1.
- (C) <u>Deposit for Copy of Invitation For Bids Documents</u>: Prospective bidders may obtain a copy of the Invitation For Bids Documents by complying with the conditions set forth in the Notice of Solicitation. The deposit must be in the form of a check or money order made payable to the City of New York, and drawn upon a state or national bank or trust company, or a check of such bank or trust company signed by a duly authorized officer thereof.
- (D) Return of Invitation For Bids Documents: All Invitation For Bids Documents must be returned to the Department upon request. If the bidder elects not to submit a bid thereunder, the

Invitation For Bids Documents shall be returned to the Department, along with a statement that no bid will be submitted.

- (E) Return of Deposit: Such deposit will be returned within 30 days after the award of the contract or the rejection of all bids as set forth in the advertisement, provided the Invitation For Bids Documents are returned to the location specified in Attachment 1, in physical condition satisfactory to the Commissioner.
- (F) Additional Copies: Additional copies of the Invitation For Bids Documents may be obtained, subject to the conditions set forth in the advertisement for bids.

### 5. <u>Pre-Bid Conference</u>

A pre-bid conference shall be held as set forth in Attachment 1. Nothing stated at the pre-bid conference shall change the terms or conditions of the Invitation For Bids Documents, unless a change is made by written amendment as provided in Section 9 below. Failure to attend a mandatory pre-bid conference shall constitute grounds for the rejection of the bid.

### 6. Agency Contact

Any questions or correspondence relating to this bid solicitation shall be addressed to the Agency Contact person specified in Attachment 1.

### 7. Bidder's Oath

- (A) The bid-shall be properly signed by an authorized representative of the bidder and the bid shall be verified by the written oath of the authorized representative who signed the bid, that the several matters stated and information furnished therein are in all aspects true.
- (B) A materially false statement willfully or fraudulently made in connection with the bid or any of the forms completed and submitted with the bid may result in the termination of any Contract between the City and the Bidder. As a result, the Bidder may be barred from participating in future City contracts as well as be subject to possible criminal prosecution.

### 8. Examination and Viewing of Site

- (A) Pre-Bidding (Investigation) Viewing of Site -Bidders must carefully view and examine the site of the proposed work, as well as its adjacent area, and seek other usual sources of information, for they will be conclusively presumed to have full knowledge of any and all conditions on, about or above the site relating to or affecting in any way the performance of the work to be done under the Contract which were or should have been indicated to a reasonably prudent bidder. To arrange a date for visiting the work site, bidders are to contact the Agency Contact person specified in Attachment 1.
- (B) Should the contractor encounter during the progress of the work subsurface conditions at the site materially differing from any shown on the Contract Drawings or indicated in the Specifications or such subsurface conditions as could not reasonably have been anticipated by the contractor and were not anticipated by the City, which conditions will materially affect the cost of the work to be done under the

Contract, the attention of the Commissioner must be called immediately to such conditions before they are disturbed. The Commissioner shall thereupon promptly investigate the conditions. If he finds that they do so materially differ, or that they could not have been reasonably anticipated by the contractor and were not anticipated by the City, the Contract may be modified with his written approval.

### 9. Examination of Proposed Contract

- (A) Request for Interpretation or Correction: Prospective bidders must examine the Contract Documents carefully and before bidding must request the Commissioner in writing for an interpretation or correction of every patent ambiguity, inconsistency or error therein which should have been discovered by a reasonably prudent bidder. Such interpretation or correction, as well as any additional contract provisions the Commissioner may decide to include, will be issued in writing by the Commissioner as an addendum to the Contract, which will be transmitted to each person recorded as having received a copy of the Contract Documents from the Department. Transmission of such addendum will be by mail, e-mail, facsimile or hand delivery. Such addendum will also be posted at the place where the Contract Documents are available for the inspection of prospective bidders. Upon transmission as provided for herein, such addendum shall become a part of the Contract Documents, and binding on all bidders, whether or not actual notice of such addendum is shown.
- (B) Only Commissioner's Interpretation or Correction Binding: Only the written interpretation or correction so given by the Commissioner shall be binding, and prospective bidders are warned that no other officer, agent or employee of the City is authorized to give information concerning, or to explain or interpret, the Contract.
- (C) Documents given to a subcontractor for the purpose of soliciting the subcontractor's bid shall include either a copy of the bid cover sheet or a separate information sheet setting forth the project name, the Contract number (if available), the contracting agency and the Project's location.

### 10. Form of Bid

Each bid must be submitted upon the prescribed form and must contain: a) the name, residence and place of business of the person or persons making the same; b) the names of all persons interested therein, and if no other person is so interested, such fact must be distinctly stated; c) a statement to the effect that it is made without any connection with any other person making a bid for the same purpose and that it is in all respects fair and without collusion or fraud; d) a statement that no Council member or other officer or employee or person whose salary is payable in whole or part from the City Treasury is directly or indirectly interested therein or in the supplies, materials or equipment and work or labor to which it relates, or in any portion of the profits thereof; e) a statement that the bidder is not in arrears to the City or to any agency upon a debt or contract or taxes, and is not a defaulter as surety or otherwise upon any obligation to the City to any agency thereof, except as set forth in the bid.

THE BID SHALL BE TYPEWRITTEN OR WRITTEN LEGIBLY IN INK. THE BID SHALL BE SIGNED IN INK. ERASURES OR ALTERATIONS SHALL BE INITIALED BY THE SIGNER IN INK. FAILURE TO CONFORM TO THE REQUIREMENTS OF THIS SECTION 10 SHALL RESULT IN THE REJECTION OF THE BID.

### 11. <u>Irrevocability of Bid</u>

The prices set forth in the bid cannot be revoked and shall be effective until the award of the Contract, unless the bid is withdrawn as provided for in Sections 15 and 18 below.

### 12. Acknowledgment of Amendments

The receipt of any amendment to the Contract Documents shall be acknowledged by the bidder in its bid submission.

### 13. <u>Bid Samples and Descriptive Literature</u>

Bid samples and descriptive literature shall not be submitted by the bidder, unless expressly requested elsewhere in the Contract or Contract Documents. Any unsolicited bid samples or descriptive literature which are submitted shall not be examined or tested and shall not be deemed to vary any of the provisions of this Contract.

### 14. <u>Proprietary Information/Trade Secrets</u>

- (A) The bidder shall identify those portions of the bid which it deems to be confidential, proprietary information or trade secrets, and provide justification why such materials shall not be disclosed by the City. All such materials shall be clearly indicated by stamping the pages on which such information appears, at the top and bottom thereof with the word "Confidential". Such materials stamped "Confidential" must be easily separable from the non-confidential sections of the bid.
- (B) All such materials so indicated shall be reviewed by the Agency and any decision not to honor a request for confidentiality shall be communicated in writing to the bidder. For those bids which are unsuccessful, all such confidential materials shall be returned to the bidder. Prices, makes and model or catalog numbers of the items offered, deliveries, and terms of payment shall be publicly available after bid opening, regardless of any designation of confidentiality made by the bidder.

### 15. Pre-Opening Modification or Withdrawal of Bids

Bids may be modified or withdrawn by written notice received in the office designated in Attachment 1, before the time and date set for the bid opening. If a bid is withdrawn in accordance with this Section, the bid security, if any, shall be returned to the bidder.

### 16. Bid Evaluation and Award

In accordance with the New York City Charter, the Procurement Policy Board Rules and the terms and conditions of this Invitation For Bids, this Contract shall be awarded, if at all, to the responsible bidder whose bid meets the requirements and evaluation criteria set forth in the Invitation For Bids, and whose bid price is either the most favorable bid price or, if the Invitation For Bids so states, the most favorable evaluated bid price. A bid may not be evaluated for any requirement or criterion that is not disclosed in the Invitation For Bids.

Restriction: No negotiations with any bidder shall be allowed to take place except under the circumstances and in the manner set forth in Section 21. Nothing in this Section shall be deemed to permit a contract award to a bidder submitting a higher quality item than that designated in the Invitation For Bids, if that bid is not also the most favorable bid.

### 17. Late Bids, Late Withdrawals and Late Modifications

Any bid received at the place designated in the solicitation after the time and date set for receipt of bids is late and shall not be considered. Any request for withdrawal or modification received at the place designated in the solicitation after the time and date set for receipt of bids is late and shall not be considered. The exception to this provision is that a late modification of a successful bid that makes the bid terms more favorable to the City shall be considered at any time it is received.

### 18. Withdrawal of Bids.

Except as provided for in Section 15, above, a bidder may not withdraw its bid before the expiration of forty-five (45) days after the date of the opening of bids; thereafter, a bidder may withdraw its bid only in writing and in advance of an actual award. If within sixty (60) days after the execution of the Contract, the Commissioner fails to fix the date for commencement of work by written notice to the bidder, the bidder, at his option, may ask to be relieved of his obligation to perform the work called for by written notice to the Commissioner. If such notice is given to the Commissioner, and the request to withdraw is granted, the bidder waives all claims in connection with this Contract.

### 19. Mistake in Bids

(A) <u>Mistake Discovered Before Bid Opening</u>: A bidder may correct mistakes discovered before the time and date set for bid opening by withdrawing or correcting the bid as provided in Section 15 above.

### (B) <u>Mistakes Discovered Before Award</u>

- (1) In accordance with General Municipal Law (Section 103, subdivision 11), where a unilateral error or mistake is discovered in a bid, such bid may be withdrawn upon written approval of the Agency Chief Contracting Officer if the following conditions are met:
  - (a) The mistake is known or made known to the agency prior to the awarding of the Contract or within 3 days after the opening of the bid, whichever period is shorter; and
  - (b) The price bid was based upon an error of such magnitude that enforcement would be unconscionable; and
  - (c) The bid was submitted in good faith and the bidder submits credible evidence that the mistake was a clerical error as opposed to a judgment error; and
  - (d) The error in the bid is actually due to an unintentional and substantial arithmetic error or an unintentional omission of a substantial quantity of work, labor, material or services made directly in the compilation of the bid, which unintentional arithmetic error or unintentional omission can be clearly shown by objective evidence drawn from inspection of the original work paper, documents, or materials used in the preparation of the bid sought to be withdrawn; and
  - (e) It is possible to place the agency in the same position as existed prior to the bid.
- (2) Unless otherwise required by law, the sole remedy for a bid mistake in accordance with this Article shall be withdrawal of the bid, and the return of the bid bond, or other security, if any, to the bidder. Thereafter, the agency may, in its discretion, award the Contract to the next lowest bidder or rebid the Contract. Any amendment to or reformation of a bid or a Contract to rectify such an error or mistake

therein is strictly prohibited.

(3) If the mistake and the intended correct bid are clearly evident on the face of the bid document, the bid shall be corrected to the intended correct bid and may not be withdrawn. Examples of mistakes that may be corrected are typographical errors, errors in extending unit prices, transposition errors and arithmetical errors.

### 20. Low Tie Bids

- (A) When two or more low responsive bids from responsible bidders are identical in price, meeting all the requirements and criteria set forth in the Invitation For Bids, the Agency Chief Contracting Officer will break the tie in the following manner and order of priority:
  - (1) Award to a certified New York City small, minority or woman-owned business entity bidder;
  - (2) Award to a New York City bidder;
  - (3) Award to a certified New York State small, minority or woman-owned business bidder;
  - (4) Award to a New York State bidder.
- (B) If two or more bidders still remain equally eligible after application of paragraph (A) above, award shall be made by a drawing by lot limited to those bidders. The bidders involved shall be invited to attend the drawing. A witness shall be present to verify the drawing and shall certify the results on the bid tabulation sheet.

### 21. Rejection of Bids

- (A) Rejection of Individual Bids: The Agency may reject a bid if:
- (1) The bidder fails to furnish any of the information required pursuant to Section 24 or 28 hereof; or if
- (2) The bidder is determined to be not responsible pursuant to the Procurement Policy Board Rules; or if
- (3) The bid is determined to be non-responsive pursuant to the Procurement Policy Board Rules; or if
- (4) The bid, in the opinion of the Agency Chief Contracting Officer, contains unbalanced bid prices and is thus non-responsive, unless the bidder can show that the prices are not unbalanced for the probable required quantity of items, or if the imbalance is corrected pursuant to Section 15.
- (B) <u>Rejection of All Bids</u>: The Agency, upon written approval by the Agency Chief Contracting Officer, may reject all bids and may elect to resolicit bids if in its sole opinion it shall deem it in the best interest of the City so to do.
- (C) Rejection of All Bids and Negotiation With All Responsible Bidders: The Agency Head may determine that it is appropriate to cancel the Invitation For Bids after bid opening and before award and to complete the acquisition by negotiation. This determination shall be based on one of the following reasons:

- (1) All otherwise acceptable bids received are at unreasonable prices, or only one bid is received and the Agency Chief Contracting Officer cannot determine the reasonableness of the bid price, or no responsive bid has been received from a responsible bidder; or
- (2) In the judgment of the Agency Chief Contracting Officer, the bids were not independently arrived at in open competition, were collusive, or were submitted in bad faith.
- (D) When the Agency has determined that the Invitation for Bids is to be canceled and that use of negotiation is appropriate to complete the acquisition, the contracting officer may negotiate and award the Contract without issuing a new solicitation, subject to the following conditions:
  - (1) prior notice of the intention to negotiate and a reasonable opportunity to negotiate have been given by the contracting officer to each responsible bidder that submitted a bid in response to the Invitation for Bids;
  - (2) the negotiated price is the lowest negotiated price offered by a responsible bidder; and
  - the negotiated price is lower than the lowest rejected bid price of a responsible bidder that submitted a bid in response to the Invitation for Bids.

### 22. Right to Appeal Determinations of Non-Responsiveness or Non-Responsibility and Right to Protest Solicitations and Award

The bidder has the right to appeal a determination of non-responsiveness or non-responsibility and has the right to protest a solicitation and award. For further information concerning these rights, the bidder is directed to the Procurement Policy Board Rules.

### 23. Affirmative Action and Equal Employment Opportunity

This Invitation For Bids is subject to applicable provisions of Federal, State and Local Laws and executive orders requiring affirmative action and equal employment opportunity.

### 24. VENDEX Ouestionnaires

- (A) Requirement: Pursuant to Administrative Code Section 6-116.2 and the PPB Rules, bidders may be obligated to complete and submit VENDEX Questionnaires. Generally, if this bid is \$100,000 or more, or if this bid when added to the sum total of all contracts, concessions and franchises the bidder has received from the City and any subcontracts received from City contractors over the past twelve months, equals or exceeds \$100,000, Vendex Questionnaires must be completed. If required, Vendex Questionnaires must be completed and submitted before any award of contract may be made or before approval is given for a proposed subcontractor. Non-compliance with these submission requirements may result in the disqualification of the bid, disapproval of a subcontractor, subsequent withdrawal of approval for the use of an approved subcontractor, or the cancellation of the contract after its award.
- (B) <u>Submission</u>: Vendex Questionnaires must be submitted directly to the Mayor's Office of Contract Services, ATTN: Vendex, 253 Broadway, 9th Floor, New York, New York 10007. In addition, the bidder must submit a Confirmation of Vendex Compliance to the agency. A form for this confirmation is set forth in the Bid Booklet.
- (C) Obtaining Forms: Vendex Questionnaires, as well as detailed instructions, may be obtained at www.nyc.gov/vendex. The bidder may also obtain Vendex forms and instructions by contacting the

Agency Chief Contracting Office or the contract person for this contract.

# 25. Complaints About the Bid Process

The New York City Comptroller is charged with the audit of contracts in New York City. Any vendor who believes that there has been unfairness, favoritism or impropriety in the bid process should inform the Comptroller, Office of Contract Administration, One Centre Street, Room 835, New York, New York; telephone number (212)669-2797.

# 26. Bid, Performance and Payment Security

- (A) Bid Security: Each bid must be accompanied by bid security in an amount and type specified in Attachment 1 (page A-1 of the Bid Booklet). The bid security shall assure the City of New York of the adherence of the bidder to its proposal, the execution of the Contract, and the furnishing of Performance and Payment Bonds by the bidder, if required in Attachment 1. Bid security shall be returned to the bidder as follows:
  - (1) Within ten (10) days after the bid opening, the Comptroller will be notified to return the deposits of all but the three (3) lowest bidders. Within five (5) days after the award, the Comptroller will be notified to return the deposits of the remaining two unsuccessful bidders.
  - (2) Within five (5) days after the execution of the Contract and acceptance of the Contractor's bonds, the Comptroller will be notified to return the bid security of the successful bidder or, if performance and payment bonds are not required, only after the sum retained under Article 21 of the Contract equals the amount of the bid security.
  - (3) Where all bids are rejected, the Comptroller will be notified to return the deposit of the three (3) lowest bidders at the time of rejection.
- (B) Performance and Payment Security: Performance and Payment Security must be provided in an amount and type specified in Attachment 1 (page A-l of the Bid Booklet). The performance and payment security shall be delivered by the contractor prior to or at the time of execution of the Contract. If a contractor fails to deliver the required performance and payment security, its bid security shall be enforced, and an award of Contract may be made to the next lowest responsible and responsive bidder, or the contract may be rebid.
- (C) <u>Acceptable Types of Security</u>: Acceptable types of security for bids, performance, and payment shall be limited to the following:
  - (1) a one-time bond in a form satisfactory to the City;
  - (2) a bank certified check or money order;
  - (3) obligations of the City of New York; or
  - (4) other financial instruments as determined by the Office of Construction in consultation with the Comptroller.

Whenever the successful bidder deposits obligations of the City of New York as performance and payment security, the Comptroller may sell and use the proceeds thereof for any purpose for which the principal or surety on such bond would be liable under the terms of the Contract. If the money is deposited with the Comptroller, the successful bidder shall not be entitled to receive interest on such money from the City.

(D) Form of Bonds: Security provided in the form of bonds must be prepared on the form of bonds authorized by the City of New York. Forms for bid, performance, and payment bonds are included in the Invitation for Bids Documents. Such bonds must have as surety thereunder such surety company or companies as are: (I) approved by the City of New York; (2) authorized to do business in the State of New York, and (3) approved by the Department of the Treasury of the United States. Premiums for any required bonds must be included in the base bid.

The bidder is advised that submission of a bid bond where the surety on such bond fails to meet the criteria set forth herein, shall result in the rejection of the bid as non-responsive.

The Department of the Treasury of the United States advises that information concerning approved surety companies may be obtained as follows: (1) from the Government Printing Office at 202-512-1800; (2) through the Internet at <a href="http://www.fms.treas.gov/c570/index.html">http://www.fms.treas.gov/c570/index.html</a>, and (3) through a computerized public bulletin board, which can be accessed by using your computer modem and dialing 202-874-6887.

(E) <u>Power of Attorney</u>: Attorneys in fact who sign bid, performance, or payment bonds must file with each bond a certified copy of their power of attorney to sign said bonds.

# 27. Failure to Execute Contract

In the event of failure of the successful bidder to execute the Contract and furnish the required security within ten (10) days after notice of the award of the Contract, the deposit of the successful bidder or so much thereof as shall be applicable to the amount of the award made shall be retained by the City, and the successful bidder shall be liable for and hereby agrees to pay on demand the difference between the price bid and the price for which such Contract shall be subsequently awarded, including the cost of any required reletting and less the amount of such deposit. No plea of mistake in such accepted bid shall be available to the bidder for the recovery of the deposit or as a defense to any action based upon such accepted bid. Further, should the bidder's failure to comply with this Section cause any funding agency, body or group (Federal, State, City, Public, Private, etc.) to terminate, cancel or reduce the funding on this project, the bidder in such event shall be liable also to the City for the amount of actual funding withdrawn by such agency on this project, less the amount of the forfeited deposit.

# 28. <u>Bidder Responsibilities and Qualifications</u>

- (A) Bidders must include with their bids all information necessary for a determination of bidder responsibility, as set forth in the Specifications.
- (B) The Agency may require any bidder or prospective bidder to furnish all books of account, records, vouchers, statements or other information concerning the bidder's financial status for examination as may be required by the Agency to ascertain the bidder's responsibility and capability to perform the Contract. If required, a bidder must also submit a sworn statement setting forth such information as the Agency may require concerning present and proposed plant and equipment, the personnel and qualifications of his working organizations, prior experience and performance record.
- (C) Oral Examination on Qualifications: In addition thereto, and when directed by the Agency, the bidder, or a responsible officer, agent or employee of the bidder, must submit to an oral examination to be conducted by the Agency in relation to his proposed tentative plan and schedule of

operations, and such other matters as the Agency may deem necessary in order to determine the bidder's ability and responsibility to perform the work in accordance with the Contract. Each person so examined must sign and verify a stenographic transcript of such examination noting thereon such corrections as such person may desire to make.

(D) If the bidder fails or refuses to supply any of the documents or information set forth in paragraph (B) hereof or fails to comply with any of the requirements thereof, the Agency may reject the bid.

# 29. Employment Report

In accordance with Executive Order No. 50 (1980) as modified by Executive Order 108 (1986), the filing of a completed Employment Report (ER) is a requirement of doing business with the City of New York for construction contractors with contracts of \$1,000,000 or more and subcontractors with construction subcontracts of \$750,000 or more. The required forms and information are included in the Bid Booklet.

# 30. Labor Law Requirements

- (A) <u>General</u>: The successful bidder will be required to comply strictly with all Federal, State and local labor laws and regulations.
- (B) New York State Labor Law: This Contract is subject to New York State Labor Law Section 220, which requires that construction workers on the site be paid prevailing wages and supplements. The Contractor is reminded that all wage provisions of this Contract will be enforced strictly and failure to comply will be considered when evaluating performance. Noncompliance may result in the contractor being debarred by the City from future contracts. Complaints filed with the Comptroller may result in decisions which may debar a contractor from bidding contracts with any state governmental entity and other political subdivisions.
- (C) Records: The Contractor is expected to submit accurate payroll reports and other required documents and verify attendance and job classifications being utilized in compliance with the law, Contract provisions and agency procedures.

#### 31. Insurance

- (A) Bidders are advised that the insurance requirements contained herein are regarded as material terms of the Contract. As required by Article 22 of the Contract, the contractor must effect and maintain with companies licensed and authorized to do business in the State of New York, the types of insurance set forth therein, when required by and in the amounts set forth in Schedule A of the General Conditions. Such required insurance must be provided from the date the contractor is ordered to commence work and up to the date of final acceptance of all required work.
- (B) The contractor must, within ten days of receipt of the notice of award, submit the following insurance documentation: (a) original certificate of insurance for general liability in the amount required by Schedule A of the General Conditions, and (b) original certificates of insurance or other proof of coverage for workers' compensation and disability benefits, as required by Section 57 of the New York State Workers' Compensation Law and Section 220 of the Disability Benefits Law.

# 32. <u>Lump Sum Contracts</u>

- (A) Comparison of Bids: Bids on Lump Sum Contracts will be compared on the basis of the lump sum price bid, adjusted for alternate prices bid, if any.
- (B) Lump Sum Bids for "General Construction Work" which include excavation shall include all necessary excavation work defined in the Specifications as being included in the lump sum bid. The bidder shall also bid a unit price for the additional cost of excavating material which is defined in the Specifications as excavation for which additional payment will be made. The total estimated additional cost of removing such material will be taken as the quantity set forth in the Engineer's Estimate multiplied by the unit price bid. This total estimated cost of additional excavation shall be added to the lump sum bid for the General Construction Work for the purpose of comparing bids to determine the low bidder.
- (C) <u>Variations from Engineer's Estimate</u>: The Engineer's Estimate of the quantity of excavation for which additional payment will be made is approximate only and is given solely to be used as a uniform basis for the comparison of bids and such estimate is not to be considered as part of this contract. The quantities actually required to complete the contract work may be more or less than the quantities in the Engineer's Estimate and, if so, no action for damages or for loss of profits shall accrue to the contractor by reason thereof.

### 33. Unit Price Contracts

- (A) <u>Comparison of Bids</u>: Bids on Unit Price Contracts will be compared on the basis of a total estimated price, arrived at by taking the sum of the estimated quantities of such items, in accordance with the Engineer's Estimate of Quantities set forth in the Bid Schedule, multiplied by the corresponding unit prices, and including any lump sum bids on individual items.
- (B) <u>Variations from Engineer's Estimate</u>: Bidders are warned that the Engineer's Estimate of Quantities on the various items of work and materials is approximate only, given solely to be used as a uniform basis for the comparison of bids, and is not be considered part of this contract. The quantities actually required to complete the contract work may be less or more than so estimated, and if so, no action for damages or for loss of profits shall accrue to the contractor by reason thereof.
- (C) Overruns: The terms and conditions applicable to overruns of unit price items are set forth in Article 26 of the Contract.

#### 34. Excise Tax

Bidders are referred to the Specifications for information on Federal Excise Tax exemptions.

# 35. Licenses and Permits

The successful bidder will be required to obtain all necessary licenses and permits necessary to perform the work.

# 36. Multiple Prime Contractors

If more than one prime contractor will be involved on this project, all contractors are required to examine the Invitation for Bid packages for all other parts of the project.

# 37. Locally Based Enterprise Requirements (LBE)

This Contract is subject to the requirements of Administrative Code, Section 6-108.1, and the regulations promulgated thereunder. No construction contract will be awarded unless and until these requirements have been complied with in their entirety. The bidder is advised of the provisions set forth below, as well as the provisions with respect to the Locally Based Enterprise Program contained in Article 67 of the Contract. The contractor is advised that:

- (A) If any portion of the Contract is subcontracted, not less than ten percent of the total dollar amount of the contract shall be awarded to locally based enterprises ("LBEs"); except, where less than ten percent of the total dollar amount of the Contract is subcontracted, such lesser percentage shall be so awarded.
  - (B) No contractor shall require performance and payment bonds from LBE subcontractors.
  - (C) No Contract shall be awarded unless the contractor first identifies in its bid:
  - (1) the percentage, dollar amount and type of work to be subcontracted; and
  - (2) the percentage, dollar amount and type of work to be subcontracted to LBEs.
- (D) Within ten calendar days after notification of low bid, the apparent low bidder shall submit an "LBE Participation Schedule" to the contracting agency. If such schedule does not identify sufficient LBE subcontractors to meet the requirements of Administrative Code Section 6-108.1, the apparent low bidder shall submit documentation of its good faith efforts to meet such requirements.
  - (1) The "LBE Participation Schedule" shall include:
    - (a) the name and address of each LBE that will be given a subcontract,
    - (b) the percentage, dollar amount and type of work to be subcontracted to the LBE, and
    - (c) the dates when the LBE subcontract work will commence and end.
  - (2) The following documents shall be attached to the "LBE Participation Schedule":
    - (a) verification letters from each subcontractor listed in the "LBE Participation Schedule" stating that the LBE will enter into a formal agreement for work.
    - (b) certification documents of any proposed LBE subcontractor which is not on the LBE certified list, and
    - (c) copies of the certification letter of any proposed subcontractor which is an LBE.
  - Occumentation of good faith efforts to achieve the required LBE percentage shall include as appropriate but not limited to the following:
    - (a) attendance at prebid meetings, when scheduled by the agency, to advise bidders of contract requirements;

- (b) advertisement where appropriate in general circulation media, trade association publications and small business media of the specific subcontracts that would be at least equal to the percentage goal for LBE utilization specified by the contractor;
- (c) written notification to association of small, minority and women contractors soliciting specific subcontractors;
- (d) written notification by certified mail to LBE firms that their interest in the contract is solicited for specific work items and their estimated values;
- (e) demonstration of efforts made to select portions of the work for performance by LBE firms in order to increase the likelihood of achieving the stated goal;
- (f) documented efforts to negotiate with LBE firms for specific subcontracts, including at a minimum:
  - (i) The names, address and telephone numbers of LBE firms that are contacted;
  - (ii) A description of the information provided to LBE firms regarding the plans and specifications for portions of the work to be performed;
  - (iii) Documentation showing that no reasonable price can be obtained from LBE firms:
  - (iv) A statement of why agreements with LBE firms were not reached;
- (g) a statement of the reason for rejecting any LBE firm which the contractor deemed to be unqualified; and
- (h) documentation of efforts made to assist the LBE firms contacted that needed assistance in obtaining required insurance.
- (E) Unless otherwise waived by the Commissioner with the approval of the Office of Economic and Financial Opportunity, failure of a proposed contractor to provide the information required by paragraphs (C) and (D) above may render the bid non-responsive and the Contract may not be awarded to the bidder. If the contractor states that it will subcontract a specific portion of the work, but can demonstrate despite good faith efforts it cannot achieve its required LBE percentage for subcontracted work until after award of Contract, the Contract may be awarded, subject to a letter of compliance from the contractor stating that it will comply with Administrative Code Section 6-108.1 and subject to approval by the Commissioner. If the contractor has not met its required LBE percentage prior to award, the contractor shall demonstrate that a good faith effort has been made subsequent to award to obtain LBEs on each subcontract until its meets the required percentage.
- (F) When a bidder indicates prior to award that no work will be subcontracted, no work may be subcontracted without the prior written approval of the Commissioner, which shall be granted only if the contractor in good faith seeks LBE subcontractors at least six weeks prior to the start of work.
- (G) The contractor may not substitute or change any LBE which was identified prior to award of the contract without the written permission of the Commissioner. The contractor shall make a written application to the Commissioner for permission to make such substitution or change, explaining why the contractor needs to change its LBE subcontractor and how the contractor will meet its LBE subcontracting requirement. Copies of such application must be served on the originally identified LBE by certified mail return receipt requested, as well as the proposed substitute LBE. The Commissioner shall determine whether or not to grant the contractor's request for substitution.

#### 38. <u>Bid Submission Requirements</u>

The following forms, all of which are contained in the Bid Booklet, are to be completed and submitted with the bid:

- (1) Bid Schedule and Bid Form, including Affirmation
- (2) Bid Security (if required, see Attachment 1 on Page A-1)
- (3) M/WBE Subcontactor Utilization Plan (if participation goals have been established)

# FAILURE TO SUBMIT ITEMS (1), (2) AND (3) WILL RESULT IN THE DISQUALIFICATION OF THE BID.

- (4) Safety Questionnaire
- (5) Construction Employment Report (if bid is \$1,000,000 or more)
- (6) Contract Certificate (if bid is less than \$1,000,000)
- (7) Confirmation of Vendex Compliance
- (8) Special Experience Requirements (if applicable to this contract)
- (9) Apprenticeship Program Questionnaire (if applicable)

# FAILURE TO SUBMIT ITEMS (4) THROUGH (9) MAY RESULT IN THE DISQUALIFICATION OF THE BID.

# 39. Comptroller's Certificate

This Contract shall not be binding or of any force unless it is registered by the Comptroller in accordance with Section 328 of the City Charter and the Procurement Policy Board Rules. This Contract shall continue in force only after annual appropriation of funds by the City of New York and certification as hereinabove set forth.

# 40. Procurement Policy Board Rules

This Invitation For Bids is subject to the Rules of the Procurement Policy Board of the City of New York. In the event of a conflict between said Rules and a provision of this Invitation For Bids, the Rules shall take precedence.

# 41. DDC Safety Requirements

The DDC Safety Requirements apply to the work to be performed pursuant to the Contract. The DDC Safety Requirements are set forth on the following pages.

# CITY OF NEW YORK DEPARTMENT OF DESIGN AND CONSTRUCTION SAFETY REQUIREMENTS FOR CONSTRUCTION CONTRACTS

February 2019

THE DDC SAFETY REQUIREMENTS FOR CONSTRUCTION CONTRACTS INCLUDE THE FOLLOWING SECTIONS:

- I. POLICY ON SITE SAFETY
- II. PURPOSE
- III. DEFINITIONS
- IV. RESPONSIBILITIES
- V. SAFETY QUESTIONNAIRE
- VI. SITE SAFETY PLAN
- VII. KICK-OFF/PRE-CONSTRUCTION MEETINGS AND SAFETY REVIEW
- VIII. EVALUATION DURING WORK IN PROGRESS
- IX. SAFETY PERFORMANCE EVALUATION

#### I. POLICY ON SITE SAFETY

The City of New York Department of Design and Construction (DDC) is committed to a policy of injury and illness prevention and risk management for construction work that will ensure the safety and health of the workers engaged in the projects and the protection of the general public. Therefore, it is DDC's policy that work carried out by Contractors on DDC contracts must, at a minimum, comply with the most current versions of all applicable federal, state and city laws, rules, and regulations, including without limitation:

- □ Code of Federal Regulations, Title 29, Part 1926 (29 CFR 1926) and applicable Sub-parts of Part 1910 U.S. Occupational Safety and Health Administration (OSHA);
- ☐ Federal Highway Administration Manual on Uniform Traffic Control Devices (MUTCD);
- New York Codes, Rules and Regulations (NYCRR), Title 12, Part 23 Protection in Construction, Demolition and Excavation Operations;
- □ New York Codes, Rules and Regulations (NYCRR), Title 16, Part 753 Protection of Underground Facilities;
- □ New York City Administrative Code, Title 28 New York City Construction Codes;
- Rules of the City of New York, Title 15, Chapter 13 Rules Pertaining To the Prevention of the Emission of Dust from Construction Related Activities;
- □ Rules of the City of New York, Title 15, Chapter 28 Citywide Construction Noise Mitigation;
- □ Rules of the City of New York, Title 34 Chapter 2 NYCDOT Highway Rules.

The Contractor will be required to comply with all new and/or revised federal, state and city laws, rules, and regulations, issued during the course of the project, at the expense of the Contractor without any additional costs to the DDC.

#### II. PURPOSE

The purpose of this policy is to ensure that Contractors perform their work and supervise their employees in accordance with all applicable federal, state and city rules and regulations. Further, Contractors will be expected to minimize or eliminate jobsite and public hazards, through a planning, inspection, auditing and corrective action process. The goal is to control risks so that injuries, illnesses, and accidents to contractors' employees, DDC employees and the general public, as well as damage to city-owned and private property, are reduced to the lowest level feasible.

#### III. DEFINITIONS

Agency Chief Contracting Officer (ACCO): The ACCO will mean the person delegated authority by the Commissioner to organize and supervise the procurement activity of subordinate Agency staff in conjunction with the City Chief Procurement Officer (CCPO).

Competent Person: As defined by OSHA, an individual who is capable of identifying existing and predictable hazards in the surroundings or working conditions that are unsanitary, hazardous, or dangerous to employees or the general public, and who has authorization to take prompt corrective measures to eliminate them. This individual will have completed, at a minimum an authorized 30-hour OSHA Construction Safety Course. The Contractor may be required to provide more than one competent person due to construction operations and based on the number of active work sites.

Construction Safety Auditor: A representative of the Construction Safety Unit who provides inspection and assessment services to enhance health and safety on all DDC construction projects. The activities of the Construction Safety Auditor include performing site audits, reviewing safety plans, reviewing construction permits, drawings, verifying Contractor's compliance with applicable federal, state and city laws, rules, regulations, and DDC Contract Safety Requirements, etc. and rendering technical advice and assistance to DDC Resident Engineers and Project Managers.

Construction Safety Unit: A unit of DDC Safety and Site Support that assesses contractor's safety on DDC jobsites and advises responsible parties of needed corrective actions.

**Registered Construction Superintendent**: For certain projects, as defined in New York City Construction Codes — Title 28, the contractor will provide a Construction Superintendent registered with the NYC Department of Buildings and responsible for all duties as defined in Chapter 33 of Title 1 of the Rules of the City of New York.

Contractor: For purposes of these Safety Requirements, the term "Contractor" will mean any person or entity that enters into a contract for the performance of construction work on a DDC project. The term "Contractor" will include any person or entity which enters into any of the following types of contracts: (1) a prime construction contract for a specific project, (2) a prime construction contract using the Job Order Contracting System ("JOCS Contract"), and (3) a subcontract with a CM/Builder ("First Tier Subcontract").

Daily Safety Job Briefing: Daily jobsite safety briefings, given to all jobsite personnel at project site by the Contractor before work begins and/or if hazards or potential hazards are discovered while working, with the purpose of discussing the scheduled activities for the day, the hazards related to these activities, activity specific safety procedures, and Job Hazard Analysis associated with the scheduled construction work. Daily jobsite briefings will be documented, available at the jobsite, and will include at a minimum, topics, name and signature of the person conducting the briefing session, names and signatures of attendants, name of the designated competent person, contactor's name, DDC Project ID, date, time, and location.

**Director - Construction Safety**: Responsible for the operations of the Construction Safety Unit and the DDC Site Safety management programs.

Job Hazard Analysis (JHA): A process of identifying the major job tasks and any potential site-specific hazards that may be present during construction and establishing the means and methods to eliminate or control those hazards. A JHA will be documented, available at the jobsite and will include at a minimum work tasks, being performed, identified hazards, control methods for the identified hazards, contractor's name, DDC Project ID, location, date, name and signature of certifying person. A JHA is a living document that will be re-evaluated and revised to address new hazards and tasks that may develop and will be present at the worksite and produced upon request.

Qualified Person: As defined by OSHA, an individual who, by possession of a recognized degree, certificate, license, or professional standing, or who by extensive knowledge, training, and experience, has successfully demonstrated his or her ability to solve problems relating to the subject matter, the work, or the project. Qualified Persons are required under regulation to address issues pertaining, but without limit, to fall protection, scaffold design, maintenance and protection of traffic, and excavation protective system, among others.

Project Site: Those areas indicated in the Contract Documents where the Work is to be performed.

**Project Safety Representative:** The designated Project Safety Representative will have at a minimum an OSHA 30-hour Construction Safety Course and other safety training applicable to Contractor's/subcontractor's project work. This individual will be responsible to oversee safety performance of the required construction work, conduct documented daily safety inspections, and implement corrective actions to maintain a safe work site. The Project Safety Representative must have sufficient experience and skills necessary to thoroughly understand the health and safety hazards and controls and must have authority to undertake corrective actions. A dedicated full-time Project Safety Representative may be required on large projects and projects deemed by DDC to be particularly high risk. DDC reserves the right to request a dedicated full-time Project Safety Representative for any reason at any time during the course of the project at the expense of the Contractor without any additional costs to the DDC. The full-time Project Safety Representative will be present at the site during all work activities.

Resident Engineer ("RE"): Representative of the Commissioner duly designated by the Commissioner to be his/her representative at the site of the work. The RE may be a consultant retained by DDC, including a Construction Management (CM) or Resident Engineer Inspection (REI) firm. If DDC has retained a CM, REI or other consultant firm to perform management and oversite for the Project (e.g., CM-Builder, CM-Design-Builder, Project Manager, Program Manager), that CM, REI or other consultant is the Resident Engineer for purposes of these Safety Requirements.

**Safety Questionnaire**: Used by DDC to evaluate Contractor's current and past safety performance. It is required to be completed by all Contractors initially when submitting bids for Construction work, or when being pre-qualified and updated annually or as requested by the DDC.

Site Safety Manager: For certain projects, as defined in New York City Construction Codes – Title 28, the Contractor will provide a Site Safety Manager with a Site Safety Manager License issued by the New York City Department of Building.

Site Safety Plan: A site-specific safety plan developed by the Contractor for a DDC project. The Site Safety Plan will identify hazards associated with the project work and include project specific safety procedures and training appropriate and necessary to complete the work. The Site Safety Plan will be submitted within 30 days from the Award Date or as otherwise directed and is subject to review and acceptance by the Construction Safety Unit prior to the commencement of work at the site.

Unsafe or Unhealthy Condition: A condition that could be potentially hazardous to the health and safety of personnel or the public, and/or damaging to equipment, machinery, property, or the environment.

Weekly Safety Meetings: Weekly jobsite safety meetings, given to all jobsite personnel by Contractor, with the purpose of discussing general safety topics and job specific requirements encountered at the DDC work site. Weekly safety meetings will be documented and will include at a minimum, topics, name and signature of the person conducting the meeting, names and signatures of attendees, contractor's name, DDC Project ID, date, and location.

**Work:** The construction required by the Contractor's Contract Documents whether completed or partially completed, performed by the Contractor/ subcontractors. Work refers to the furnishing of labor, furnishing and incorporating materials and equipment into the construction and providing any service required by the Contract Documents to fulfill the Contractor's obligation to complete the Project.

# IV. RESPONSIBILITIES

All persons who manage, perform, and provide support for construction projects will conduct operations in compliance with the requirements identified in this Policy and all applicable governing regulatory agency requirements and guidelines pertaining to safety in construction.

#### A. Resident Engineer

- 1. Review and facilitate Contractor(s) Site Safety Plan submittals to DDC for acceptability.
- 2. Notify the Construction Safety Unit of the commencement of construction work.
- 3. Develop and implement a training verification process to ensure that all CM/REI, consultant, Contractor, and subcontractor employees are properly trained. Maintain all applicable initial and refresher training records and assures documentation availability on site.
- 4. Maintain documentation of and attend weekly safety meetings and daily safety job briefings.
- 5. Assure that Contractor(s) JHA's are current to reflect the work tasks being performed, hazards, and control methods to mitigate the identified hazards. Verify that all employees at the job site are trained on the JHAs and maintain supporting documentation on site.
- 6. Assure adequate planning for all critical construction activities (crane operation, excavation, confined space entry, etc.) including coordination between Contractor(s) /DDC/ other Agencies as required.
- 7. Maintain custody of all construction related permits, plans, approvals, drawings, etc., related to the project and assure their availability on site.
- 8. Recognize, minimize, or eliminate jobsite and public hazards, through required planning, inspection, verification, and corrective action process.
- 9. Monitor the conditions at the site for conformance with the Contractor's Site Safety Plan, DDC policies, permits, and all applicable regulations and documentation that pertain to construction safety.
- 10. Notify the Contractor and DDC immediately upon determination of any condition or activity existing which is not in compliance with the Contractor's Site Safety Plan, applicable federal, state or local codes or any condition that presents a potential risk of injury to the public or workers or possible damage to property. Direct the Contractor to provide such labor, materials, equipment, and supervision to remedy such conditions.

- 11. Notify the Construction Safety Unit and the ACCO's Insurance and Risk Management Unit of project-related accidents, incidents, and near misses as per DDC's Construction Safety Emergency and Accident Notification and Response Procedure within two (2) hours.
- 12. In case of an accident, incident, or near miss, RE is responsible to protect the integrity of the accident site including but not limited to: the safeguarding of all evidence, documentation of all personnel on site at the time of the accident, gather facts related to all accidents, incidents, or near miss, and prepare required DDC Construction Accident Report as per DDC's Construction Safety Emergency and Accident Notification and Response Procedure. Maintain all records pertaining to accidents, incidents, and near miss and have them available upon request.
- 13. Notify the Construction Safety Unit within two (2) hours of the start of an inspection by any outside/ regulatory agency personnel, including NYS, OSHA, NYC DOB or any other City/State/Federal oversight entity and forward a copy of the inspection report within one business day of its receipt.
- 14. Escort and assist Construction Safety Auditors during all field and record audits.
- 15. Report any emergency conditions to the Construction Safety Unit immediately.

Note: In addition to the responsibilities listed above, if the Resident Engineer is a CM/REI or other non-City party hired by the City to manage the Project, the Resident Engineer is also required to do the following:

- 16. Provide personnel who are certified and or trained appropriately for the requirements of the project.
- 17. Perform an investigation for any project-related accidents, incidents, and near misses. Within 24-hours of the time of the accident, incident, or near miss, the CM/REI will submit an investigation report to the Construction Safety Unit. Such report will include proposed remedial measures and implementation of corrective actions to prevent recurrence.

DDC reserves the right to request that the CM/REI replace any CM/REI personnel for any reason at any time during the project.

# **B.** Construction Contractors

Note: For CM-Build and CM-Design-Build Projects, the CM will meet all requirements listed in this section, as well as the Resident Engineer section above.

- Submit a completed Safety Questionnaire and other safety performance related documentation with its bid or as part of a pre-qualification package.
- 2. Submit a Site Safety Plan within 30 days from the Award Date or as otherwise directed. The Site Safety Plan is subject to review and acceptance by the Construction Safety Unit prior to the commencement of work at the site. The Site Safety Plan will be revised and updated as necessary during the course of the project.
- 3. Designate and identify a Project Safety Representative in the Site Safety Plan. The Contractor will immediately notify the Construction Safety Unit, in a form and manner acceptable to the Construction Safety Unit, of any permanent change to the designated Project Safety Representative. In the event the primary designated Project Safety Representative is temporary unable to perform his or her duties, an alternate Project Safety Representative will be provided. Resumes, outlining the qualification and experience for the Project Safety Representative (s) will be included in the Site Safety Plan and available upon request. DDC reserves the right to request the Contractor to replace a Project Safety Representative for any reason at any time during the course of the project.
- 4. Designate and identify a Competent Person(s) in the Site Safety Plan. Contractor/subcontractor may be required to provide more than one competent person due to construction operations and based on a number of work tasks/areas. DDC reserves the right to request the Contractor to replace a Competent Person or provide additional Competent Person(s) for any reason at any time during the course of the project. The Competent Person will be present at the site during all work activities.
- 5. For certain projects, as defined in New York City Construction Codes Title 28, designate and identify the Licensed Site Safety Manager or Registered Construction Superintendent. Resumes, outlining the qualification and experience for the Licensed Site Safety Manager or Registered Construction Superintendent will be included in the Site Safety Plan and available upon request. The Contractor will immediately notify the Construction Safety Unit, in a form and manner acceptable to the Construction Safety Unit, of any permanent change to the designated Site Safety Manager and/or Construction Superintendent. In the event the primary designated Site Safety Manager or Construction Superintendent is temporarily unable to perform his

- or her duties, an alternate Licensed Site Safety Manager and/or Registered Construction Superintendent will be provided. The Construction Safety Unit must be informed of such change. DDC reserves the right to request the Contractor to replace Site Safety Manager or Construction Superintendent for any reason at any time during the course of the project.
- Develop a written Job Hazard Analysis (JHA) that identifies safety hazards and control methods for project specific work tasks. A preliminary JHA will be included in the Site Safety Plan submitted by the Contractor. A JHA is a living document that will be re-evaluated and revised to address new hazards and tasks that may develop during the course of the project and will be present at the worksite and produced upon request.
- Develop project specific safety procedures to protect employees, general public, and property during all construction activities for the duration of the project.
- Ensure that all employees are aware of the hazards associated with the project through documented formal and informal training and/or other communications. Conduct and document new employee and site-specific safety orientation for all Contractor and subcontractor personnel to review the hazards associated with the project as identified in the Site Safety Plan and the specific safety procedures and controls that will be used to protect workers, the general public and property. The Project Safety Representative will conduct this training prior to mobilization and if necessary during the course of the project. Documentation will be provided to the
- Prior to performing any work on DDC project all Contractor's and subcontractor's employees will have successfully completed, within the previous five calendar years, an OSHA 10-hour construction safety course. All training records (OSHA 10-hour, flagger, scaffold, fall protection, confined space, etc.) will be provided to the RE prior to mobilization, included in the Site Safety Plan, kept current during the course of the project, and available for review.
- 10. Conduct and document weekly safety meetings and daily job briefing sessions for the duration of the project. Attendance at weekly safety meetings and daily job briefing sessions is mandatory. A written record of weekly safety meetings will be available upon request and job briefing sessions will be available at the worksite.
- 11. As part of the Site Safety Plan, prepare site specific procedures, such as maintenance and protection of traffic plan, steel erection plan, confined space program, fall protection plan, demolition plan, site specific emergency evacuation plan, etc. (if not otherwise provided in the contract documents) and comply with all of its provisions.
- 12. Have immediately available for review at the project site where actual construction activities are being performed all applicable documentation, including but not limited to: JHAs for work tasks being performed, all required training records, MPT plan (where applicable), Noise and Dust Mitigation Plans, excavation protective system drawings (where applicable), Emergency Evacuation plan, fall protection program (where applicable), confined space program (where applicable), all required permits, daily job briefing records, all required documentation for crane operation (where applicable), daily inspection checklist, scaffold and sidewalk drawings (when applicable), safety data sheets for chemicals in use.
- 13. Comply with all federal, state and local safety and health rules, laws, and regulations.
- 14. Comply with all provisions of the Site Safety Plan.
- 15. Provide, replace, and adequately maintain at or around the project site, suitable and sufficient signage, lights, barricades and enclosures (fences, sidewalk sheds, netting, bracing, etc.). The project specific MPT plan will be developed, implemented, and reviewed during the course of the project.
- 16. The Project Safety Representative will conduct daily safety inspections, document the inspection results, implement corrective actions for the identified hazards. Maintain the inspection records and have them available upon request.
- 17. Report unsafe or unhealthy conditions to the RE as soon as practical, but no more than 24 hours after discovery, and take prompt actions to remove or abate such conditions. Should an imminent dangerous condition be discovered, Contractor will stop all work in the area of danger until corrections are made.
- 18. Report all accidents, incidents and near misses involving injuries to workers or the general public, as well as property damage, to the RE within one (1) hour.
- 19. Following an accident or incident, unless otherwise directed, the Contractor will not remove or alter any equipment, structure, material, or evidence related to the accident or incident. Exception: Immediate emergency procedures taken to secure structures, temporary construction, operations, or equipment that pose a continued imminent danger or facilitate assistance for persons who are trapped or who have sustained

bodily injury. Take additional measures as necessary to secure the accident or incident site and to protect against any further injury or property damage.

20. The Contractor will perform an investigation into the root cause of the accident, incident, or near miss. Within 24 hours of an accident, incident, or near miss, the Contractor will prepare and submit to the RE a written investigation report detailing findings, corrective actions, and hazard mitigation implementation to prevent recurrence.

21. Notify the RE within two (2) hours of the start of an inspection by any outside regulatory agency personnel, including OSHA, NYC DOB, or others.

22. Maintain all records pertaining to all required safety compliance documents, accidents and incidents reports. DDC reserves the right to request copy of any records pertaining to the safety of the project and required by DDC and other federal, state, and city agencies, including but not limited to permits, training records, safety inspection records, drawings, equipment records, etc.

23. Cooperate with DDC Construction Safety Unit/ RE and address DDC recommendations on safety, which will in no way relieve the Contractor of its responsibilities for safety on the project. The Contractor has sole responsibility for safety.

# V. SAFETY QUESTIONNAIRE

DDC requires that all Contractors provide information regarding their current and past safety performance and programs. This will be accomplished by the use of the DDC Safety Questionnaire. As a part of the bid submittal package, the contractor will submit a completed DDC Safety Questionnaire listing company workers' compensation experience modification rating and OSHA Incident Rates for the three (3) years prior to the date of the bid opening. DDC may request a Contractor to update its Questionnaire at any time or to provide more detailed information. The Contractor will provide the requested information within 15 days.

The following criteria will be used by DDC in reviewing the Contractor's responsibility, which will be based on the information provided on the questionnaire:

Criteria 1: OSHA Injury and Illness Rates (I&IR) are no greater than the average for the industry (based on the most current Bureau of Labor Statistics data for the Contractors SIC code); and

Criteria 2: Insurance workers compensation Experience Modification Rate (EMR) equal to or less than 1.0; and

Criteria 3: Any willful violations issued by OSHA or NYC DOB within the last three (3) years; and

Criteria 4: A fatality (worker or member of public) and injuries, requiring OSHA notification, experienced on or near Contractor's worksite within the last three (3) years; and

Criteria 5: Past safety performance on DDC projects (accidents; status of site safety plan submittals; etc.)

Criteria 6: OSHA violation history for the last three (3) years;

Criteria 7: Contractor will provide OSHA Injury and Illness Records (currently OSHA 300 and 300A Logs) for the last three (3) years.

If the Contractor fails to meet the basic criteria listed above, the Construction Safety Unit may request, through the ACCO, more details concerning the Contractor's safety experience. DDC may request the Contractor to provide copies of, among other things, accident investigation reports, OSHA records, OSHA and NYC DOB citations, EPA citations and written corrective action plan.

#### VI. SITE SAFETY PLAN

Within thirty (30) days from the Award Date or as otherwise directed, the Contractor will submit the Site Safety Plan. The Site Safety Plan will identify project work scope, safety hazards associated with the project tasks, and include specific safety procedures and training appropriate and necessary to complete the work. The Site Safety Plan is subject to review and acceptance by the Construction Safety Unit prior to the commencement of work at the site. Due to the project work scope and project duration, the Construction Safety Unit may grant a conditional acceptance

for a Site Safety Plan without all sections being complete. In a case of a "Conditional Acceptance" of a Site Safety Plan, the Contractor will provide the remaining sections previously incomplete and/or not submitted for review and acceptance by the Construction Safety Unit prior to the commencement of the construction activities. The Construction Safety Unit reserves the right to withdraw the initial "Conditional Acceptance" if the Contractor fails to provide the remaining sections of a Site Safety Plan. Failure by the Contractor to submit an acceptable Site Safety Plan will be grounds for default.

Site Safety Plan requirements: The Site Safety Plan will be a written document and will apply to all project specific Contractor and subcontractor operations, and will have at a minimum, the following elements with each described in a separate section (It may be necessary to modify the basic format for certain unique or high-risk projects, such as tunnels or high-rise construction). All Site Safety Plan sections will be numbered in the order listed below. For sections, which are not applicable for the type of the work being performed by the Contractor on DDC project, the Contractor will in writing indicate "Not applicable based on the project work scope." The Site Safety Plan will include Contractor's name, DDC project ID, project location (s), and development and revision dates. The Site Safety Plan will include the sections, attachments, and appendixes provided in the Site Safety Plan. All pages of the Site Safety Plan will be numbered.

- 1. Project Work Scope Detailed information regarding work tasks that will be performed by Contractor and subcontractors under the project.
- Responsibility and Organization Contractor's organization chart with responsible personnel for the project, including titles, names, contact information, roles, and responsibilities. All Contractor's personnel required by the DDC Safety Requirements will be identified.
- Safety Training and Education OSHA 10 Hours training, requirements for daily safety briefings and weekly safety meetings, any work task specific training, responsible staff for implementation of training program for the project.
- 4. Job Hazard Analysis (JHA) Project specific Job Hazard Analysis including work tasks, identified hazards, hazard control methods (administrative, engineering, PPE) to protect workers, property and general public, Contractor's name, project id, location, name and signature of a certifying person, hazard assessment date.
- Protection of Public Project specific procedures covering safety of the general public during all project construction activities.
- Hazard Corrective Actions Procedures for hazard identification, including responsible person(s), frequency of safety inspections, implementation of corrective actions, safety inspection checklist.
- Accident/Exposure Investigation Project specific procedures for accident/incident/near miss investigation and implementation of corrective actions. Accident/incident/near miss notification procedure of DDC project staff (timer frame and responsible personnel).
- Recording and Reporting Injuries Procedures to meet 29 CFR 1904 requirements.
- 9. First Aid and Medical Attention Responsible staff, location and inspection of First Aid kit, directions to local hospitals; emergency telephone numbers.
- 10. Project Specific Fire Protection and Prevention Program Project specific procedures, including responsible staff, fire alarm system/methods, hot work procedures, etc.
- 11. Housekeeping Procedure.
- 12. Project Specific Illumination Procedure.
- 13. Project Specific Sanitation Procedure.
- 14. Personal Protective Equipment (PPE), including Respiratory Protection Program and Hearing Conservation Program, if required.
- 15. Hazard Communication Program Contractor's Hazard Communication Program, responsible staff; training; SDS records, project specific list of chemicals; location of the program and SDS records.
- 16. Means of Egress Information regarding free and unobstructed egress from all parts of the building or structure; exit marking; maintenance of means of egress, etc.
- 17. Employee Emergency Action Plan Project specific: responsible staff, emergency alarm system/devices, evacuation procedure, procedure to account for employees after evacuation, etc.
- 18. Evacuation Plan Project specific evacuation plan (drawing/scheme) with exists and evacuation routes.
- 19. Ionizing/Nonionizing Radiation Competent person, license and qualification requirements, type of radiation, employee's exposure and protection, safety procedures, etc.

- 20. Material Handling, Storage, Use and Disposal Project specific information regarding material storage, disposal, and handling: procedures, plan/drawings, etc.
- 21. Signs, Signals, and Barricades Use of danger/warning signs, safety instruction signs, sidewalk closure and pedestrian fencing and barricades (if not included in the MPT plan), etc.
- 22. Tools Hand and Power Safety procedures for the type of tools to be used.
- 23. Scaffold Project specific scaffold types, procedures, training requirements, scaffold drawings, designed, sealed, and signed by NYS Licensed Professional Engineer, or as otherwise directed; competent person, criteria for project specific scaffold, falling object protection, procedures for aerial lifts/scissor lifts.
- 24. Welding and Cutting Project specific procedure for welding and cutting, including all necessary safety requirements such as fire prevention, personal protective equipment, hot work permits (if not covered by Contractor's Fire Prevention and Protection program, FDNY certificate requirements).
- 25. Electrical Safety Project specific procedures, including lock out-tag out.
- 26. Fall Protection Project specific information regarding selected fall protection systems, fall protection plan, responsible staff.
- 27. Cranes, Derrick, Hoists, Elevators, Conveyors project specific equipment information including type, rated load capacity, manufacture specification requirements, competent person, exposure to falling load, inspection, recordkeeping, clearance requirements, communication procedure, ground lines, permits.
- 28. Excavation Safety Competent person; excavation procedures; project specific protective system, including drawings, designed, sealed, and signed by NYS Licensed Professional Engineer, or as otherwise directed.
- 29. Protection of Underground Facilities and Utilities Procedure, including responsible staff and responsibilities.
- 30. Concrete and Masonry Construction Procedures
- 31. Maintenance and Protection of Traffic Plan Project specific MPT plan, designed, sealed, and signed by NYS Licensed Professional Engineer, or as otherwise directed; flagmen training, public safety, etc.
- 32. Steel Erection Site specific erection plan, requirements for applicable written notifications, competent person, fall protection plan, training requirements, etc.
- 33. Demolition Engineering survey, including written evidence, disconnection of all effected utilities, identification of all hazardous chemicals, materials, gases, etc., floor openings, chutes, inspection and maintenance of all stairs/passageways, removal of materials/debris/structural elements, lock out/tag out, competent person.
- 34. Blasting and the Use of Explosives Project specific safety procedures, warning signs, training/qualification, transportation, storage and use of explosives, inspection.
- 35. Stairways and Ladders Types of stairs and ladders, safety procedures, training requirements.
- 36. Alcohol and Drug Abuse Policy
- 37. Rodents and Vermin Controls
- 38. Toxic and Hazardous Substances Safety procedures for substances that Contractor's and subcontractor's employees can be exposed on project.
- 39. Noise Mitigation Plan Completed project specific Noise Mitigation Plan, and noise mitigation procedures.
- 40. Confined Space Program Project specific Confined Space Program, responsible staff, training records, equipment information, rescue procedure, list of project specific confined spaces, forms.
- 41. Construction Vehicles/Heavy Equipment Type of construction vehicles/heavy equipment to be used on site, procedures
- 42. Dust Mitigation Plan Completed project specific Dust Mitigation Plan, and dust mitigation procedures.
- 43. Working Over and Near Water. Diving Operations safety procedures including personal protective equipment, fall protection, rescue services, etc.

The most critical component of the Site Safety Plan is the Job Hazard Analysis (JHA) section. The JHA form is a written document prepared by the Contractor. The Contractor will conduct a site and task assessment to identify the tasks and any potential safety or environmental hazards related to performance of the work, eliminate or implement controls for the potential hazards, and identify proper personal protective equipment for the task. The JHA will be communicated to all Contractor/subcontractor personnel on site. The JHA will include safety hazard identification and controls to protect employees, general public, and property.

The initial JHA will be included in the Contractor's Site Safety Plan and the current JHA form will be available at the construction site for reference. A JHA is a living document that will be re-evaluated and revised to address new hazards and tasks that may develop and will be present at the worksite and produced upon request.

#### VII. KICK-OFF MEETINGS/PRE-CONSTRUCTION AND SAFETY REVIEW

Prior to the start of construction activities on all DDC projects, RE will invite the Construction Safety Unit to the construction kick-off meeting. The Construction Safety Unit representative(s) will participate in this meeting with the Contractor and RE for the purpose of:

- A. Reviewing DDC Contract Safety Requirements
- B. Reviewing site-specific safety issues based on a project work scope, location, and any other factors which may impact safety of workers and general public.
- C. Reviewing the Site Safety Plan and JHA requirements.
- D. Reviewing Accident/Incident reporting and investigation procedures.
- E. Reviewing designated safety contacts, roles, and responsibilities.
- F. Discussing planned inspections and audits of the site by Construction Safety Unit personnel.

#### VIII. EVALUATION DURING WORK IN PROGRESS

The Contractor's adherence to these Safety Requirements will be monitored throughout the project. This will be accomplished by the following:

- A. Use of a safety checklist by a representative of the Construction Safety Unit (or other designated DDC representative) and the RE during regular inspections and comprehensive audits of the job site. Field Exit Conferences will be held with the RE and Contractor Project Safety Representatives.
- B. The RE will continually monitor the safety and environmental performance of the Contractor's employees and work methods. Deficiencies will be brought to the attention of the Contractor's Project Safety Representative on site for immediate correction. The RE will maintain a written record of these deficiencies and have these records available upon request. Any critical deficiencies will be immediately reported to the Construction Safety Unit via telephone (718)391-1911.
- C. If the Contractor's safety performance during the project is not up to DDC standards (safety performance measure, accident/incident rate, etc.) the Director Construction Safety, or his/her designee will meet with the Contractor's Project Safety Representative and other representatives, the RE, and the DDC Environmental Specialist (if environmental issues are involved). The purpose of this meeting is to 1) determine the level of non-compliance; 2) explain and clarify the safety/environmental provisions; 3) agree on a future course of action to correct the deficiencies.
- D. If the deficiencies continue, the Commissioner may, without limitation, declare the Contractor in default.
- E. The Contractor will within 1 hour inform the RE of all accidents/incidents/near misses including all fatalities, any injuries to employees or members of the general public, and property damage (e.g., structural damage, equipment rollovers, utility damage, loads dropped from crane). The RE will notify the Construction Safety Unit as per DDC's Construction Safety Emergency and Accident Notification and Response Procedure and will maintain a record of all Contractor accidents/incidents for the project.
- F. The Contractor and the RE will notify the Construction Safety Unit within two (2) hours of the start of any NYS-DOL/NYC-COSH/OSHA/EPA inspections.

#### IX. SAFETY PERFORMANCE EVALUATION

The Contractor's safety record, including accident/incident history and DDC safety inspection results, will be considered as part of the Contractor's performance evaluation at the conclusion of the project. Poor safety performance during the course of the project will be a reason to rate a Contractor unsatisfactory which may be reflected in the City's PASSPort system and will be considered for future procurement actions as set forth in the City's Procurement Policy Board Rules.

# CITY OF NEW YORK STANDARD CONSTRUCTION CONTRACT

**March 2017** 

( NO TEXT ON THIS PAGE )

# CITY OF NEW YORK STANDARD CONSTRUCTION CONTRACT

# **TABLE OF CONTENTS**

CHAPTER I: THE CONTRACT AND DEFINITIONS	1
ARTICLE 1. THE CONTRACT	1
ARTICLE 2. DEFINITIONS	1
CHAPTER II: THE WORK AND ITS PERFORMANCE	4
ARTICLE 3. CHARACTER OF THE WORK	4
ARTICLE 4. MEANS AND METHODS OF CONSTRUCTION	4
ARTICLE 5. COMPLIANCE WITH LAWS	5
ARTICLE 6 INSPECTION	10
ARTICLE 7. PROTECTION OF WORK AND OF PERSONS AND PROPERTY; NOTICES AN	D
INDEMNIFICATION	11
CHAPTER III. TIME PROVISIONS	12
ARTICLE 8. COMMENCEMENT AND PROSECUTION OF THE WORK	12
ARTICLE 9. PROGRESS SCHEDULES	13
ARTICLE 10. REQUESTS FOR INFORMATION OR APPROVAL	13
ADDICE E 11 NOTICE OF CONDITIONS CAUSING DELAY AND DOCUMENTATION OF	
DAMAGES CAUSED BY DELAY	14
ARTICLE 12. COORDINATION WITH UTHER CUNTRACTURS	
ARTICLE 13. EXTENSION OF TIME FOR PERFORMANCE	19
ARTICLE 14. COMPLETION AND FINAL ACCEPTANCE OF THE WORK	21
ARTICLE 15. LIQUIDATED DAMAGES	23
ARTICLE 16. OCCUPATION OR USE PRIOR TO COMPLETION	23
CHAPTER IV: SUBCONTRACTS AND ASSIGNMENTS	24
ARTICLE 17. SUBCONTRACTS	24
ARTICLE 18. ASSIGNMENTS	26
CHAPTER V: CONTRACTOR'S SECURITY AND GUARANTEE	26
ARTICLE 19. SECURITY DEPOSIT	26
ARTICLE 20. PAYMENT GUARANTEE	27
ARTICLE 21. RETAINED PERCENTAGE	29
ARTICLE 22. INSURANCE	30
ARTICLE 23. MONEY RETAINED AGAINST CLAIMS	36
ARTICLE 24. MAINTENANCE AND GUARANTY	37
CHAPTER VI: CHANGES, EXTRA WORK, AND DOCUMENTATION OF CLAIM	38
ARTICLE 25 CHANGES.	38
ARTICLE 26. METHODS OF PAYMENT FOR OVERRUNS AND EXTRA WORK	38
ARTICLE 27. RESOLUTION OF DISPUTES	41
ARTICLE 28. RECORD KEEPING FOR EXTRA OR DISPUTED WORK OR WORK ON A TI	ME &
MATERIALS BASIS	45
ARTICLE 29. OMITTED WORK	46
ARTICLE 30. NOTICE AND DOCUMENTATION OF COSTS AND DAMAGES; PRODUCTION	N OF
FINANCIAL RECORDS	46
CHAPTER VII: POWERS OF THE RESIDENT ENGINEER, THE ENGINEER OR ARCHITEC	CT AND
THE COMMISSIONER	48
ARTICLE 31. THE RESIDENT ENGINEER	48
ARTICLE 32. THE ENGINEER OR ARCHITECT OR PROJECT MANAGER	48
ARTICLE 33. THE COMMISSIONER	48
ARTICLE 34. NO ESTOPPEL	49
CHAPTER VIII: LABOR PROVISIONS	49
ARTICLE 35. EMPLOYEES	49
ARTICLE 36. NO DISCRIMINATION	57
ARTICLE 37. LABOR LAW REQUIREMENTS	59

	ARTICLE 38. PAYROLE REPORTS	
	ARTICLE 39. DUST HAZARDS	64
(	CHAPTER IX: PARTIAL AND FINAL PAYMENTS	65
	ARTICLE 40. CONTRACT PRICE	65
	ARTICLE 41. BID BREAKDOWN ON LUMP SUM	65
	ARTICLE 42. PARTIAL PAYMENTS	65
	ARTICLE 43. PROMPT PAYMENT	66
	ARTICLE 44. SUBSTANTIAL COMPLETION PAYMENT	66
	ARTICLE 45. FINAL PAYMENT	67
	ARTICLE 46. ACCEPTANCE OF FINAL PAYMENT	68
	ARTICLE 47. APPROVAL BY PUBLIC DESIGN COMMISSION	69
C	HAPTER X: CONTRACTOR'S DEFAULT	69
	ARTICLE 48. COMMISSIONER'S RIGHT TO DECLARE CONTRACTOR IN DEFAULT	69
	ARTICLE 49. EXERCISE OF THE RIGHT TO DECLARE DEFAULT	71
	ARTICLE 50. QUITTING THE SITE	71
	ARTICLE 51. COMPLETION OF THE WORK	71
	ARTICLE 52. PARTIAL DEFAULT	71
	ARTICLE 53. PERFORMANCE OF UNCOMPLETED WORK	72.
	ARTICLE 54. OTHER REMEDIES	72
C	HAPTER XI: MISCELLANEOUS PROVISIONS	72
	ARTICLE 55. CONTRACTOR'S WARRANTIES	72.
	ARTICLE 56. CLAIMS AND ACTIONS THEREON	73
	ARTICLE 57. INFRINGEMENT	73
	ARTICLE 58. NO CLAIM AGAINST OFFICIALS, AGENTS OR EMPLOYEES	74
	ARTICLE 59. SERVICE OF NOTICES	74
	ARTICLE 60. UNLAWFUL PROVISIONS DEEMED STRICKEN FROM CONTRACT	74
	ARTICLE 61. ALL LEGAL PROVISIONS DEEMED INCLUDED	74
	ARTICLE 62. TAX EXEMPTION	74
	ARTICLE 63. INVESTIGATION(S) CLAUSE	76
	ARTICLE 64. TERMINATION BY THE CITY	78
	ARTICLE 65. CHOICE OF LAW, CONSENT TO JURISDICTION AND VENUE	80
	ARTICLE 66. PARTICIPATION IN AN INTERNATIONAL BOYCOTT	81
	ARTICLE 67. LOCALLY BASED ENTERPRISE PROGRAM	82
	ARTICLE 68. ANTITRUST	82
	ARTICLE 69. MACBRIDE PRINCIPLES PROVISIONS	83
	ARTICLE 70. ELECTRONIC FILING/NYC DEVELOPMENT HUB	85
	ARTICLE 71. PROHIBITION OF TROPICAL HARDWOODS	85
	ARTICLE 72. CONFLICTS OF INTEREST	85
	ARTICLE 73. MERGER CLAUSE	85
	ARTICLE 74. STATEMENT OF WORK	85
	ARTICLE 75. COMPENSATION TO BE PAID TO CONTRACTOR	85
	ARTICLE 76. ELECTRONIC FUNDS TRANSFER	.85
	ARTICLE 77. RECORDS RETENTION	.86
	ARTICLE 78. EXAMINATION AND VIEWING OF SITE, CONSIDERATION OF OTHER SOURCE	
	OF INFORMATION AND CHANGED SITE CONDITIONS	.86

ARTICLE 79: PARTICIPATION BY MINORITY-OWNED AND WOMEN-OWNED BUSINESS ENTERPRISES IN CITY PROCUREMENT		
SIGNATURES	95	
ACKNOWLEDGMENT BY CORPORATION	96	
ACKNOWLEDGMENT BY PARTNERSHIP	96	
ACKNOWLEDGMENT BY INDIVIDUAL	96	
ACKNOWLEDGMENT BY COMMISSIONER	97	
AUTHORITY	98	
COMPTROLLER'S CERTIFICATE	98	
MAYOR'S CERTIFICATE	99	
PERFORMANCE BOND #1	100	
PERFORMANCE BOND #2		
PAYMENT BOND	108	

( NO TEXT ON THIS PAGE )

#### WITNESSETH:

The parties, in consideration of the mutual agreements contained herein, agree as follows:

# **CHAPTER I: THE CONTRACT AND DEFINITIONS**

# ARTICLE 1. THE CONTRACT

- 1.1 Except for titles, subtitles, headings, running headlines, tables of contents and indices (all of which are printed herein merely for convenience), the following, except for such portions thereof as may be specifically excluded, shall be deemed to be part of this **Contract**:
  - 1.1.1 All provisions required by law to be inserted in this Contract, whether actually inserted or not;
  - 1.1.2 The Contract Drawings and Specifications;
  - 1.1.3 The General Conditions and Special Conditions, if any;
  - 1.1.4 The Contract;
  - 1.1.5 The Information for Bidders; Request for Proposals; Notice of Solicitation and Proposal For Bids; Bid or Proposal, and, if used, the Bid Booklet;
  - 1.1.6 All Addenda issued prior to the receipt of the bids; the Notice of Award; Performance and Payment Bonds, if required; and the Notice to Proceed or the Order to Work.
- 1.2 Should any conflict occur in or between the Drawings and Specifications, the Contractor shall be deemed to have estimated the most expensive way of doing the Work, unless the Contractor shall have asked for and obtained a decision in writing from the Commissioner of the Agency that is entering into this Contract, before the submission of its bid, as to what shall govern.

# **ARTICLE 2. DEFINITIONS**

- 2.1 The following words and expressions, or pronouns used in their stead, shall, wherever they appear in this Contract, be construed as follows, unless a different meaning is clear from the context:
  - 2.1.1 "Addendum" or "Addenda" shall mean the additional Contract provisions and/or technical clarifications issued in writing by the Commissioner prior to the receipt of bids.
  - 2.1.2 "Agency" shall mean a city, county, borough or other office, position, department, division, bureau, board or commission, or a corporation, institution or agency of government, the expenses of which are paid in whole or in part from the City treasury.
  - 2.1.3 "Agency Chief Contracting Officer" (ACCO) shall mean a person delegated authority by the Commissioner to organize and supervise the procurement activity of subordinate Agency staff in conjunction with the CCPO, or his/her duly authorized representative.

- 2.1.4 "Allowance" shall mean a sum of money which the Agency may include in the total amount of the Contract for such specific contingencies as the Agency believes may be necessary to complete the Work, e.g., lead or asbestos remediation, and for which the Contractor will be paid on the basis of stipulated unit prices or a formula set forth in the Contract or negotiated between the parties provided, however, that if the Contractor is not directed to use the Allowance, the Contractor shall have no right to such money and it shall be deducted from the total amount of the Contract.
- 2.1.5 "City" shall mean the City of New York.
- 2.1.6 "City Chief Procurement Officer" (CCPO) shall mean a person delegated authority by the Mayor to coordinate and oversee the procurement activity of Mayoral agency staff, including the ACCO and any offices which have oversight responsibility for the procurement of construction, or his/her duly authorized representative.
- 2.1.7 "Commissioner" shall mean the head of the Agency that has entered into this Contract, or his/her duly authorized representative.
- 2.1.8 "Comptroller" shall mean the Comptroller of the City of New York.
- 2.1.9 "Contract" or "Contract Documents" shall mean each of the various parts of the contract referred to in Article 1 hereof, both as a whole and severally.
- 2.1.10 "Contract Drawings" shall mean only those drawings specifically entitled as such and listed in the Specifications or in any Addendum, or any drawings furnished by the Commissioner, pertaining or supplemental thereto.
- 2.1.11 "Contract Work" shall mean everything required to be furnished and done by the Contractor by any one or more of the parts of the Contract referred to in Article 1, except Extra Work as hereinafter defined.
- 2.1.12 "Contractor" shall mean the entity which executed this Contract, whether a corporation, firm, partnership, joint venture, individual, or any combination thereof, and its, their, his/her successors, personal representatives, executors, administrators, and assigns, and any person, firm, partnership, joint venture, individual, or corporation which shall at any time be substituted in the place of the Contractor under this Contract.
- 2.1.13 "Days" shall mean calendar days, except where otherwise specified.
- 2.1.14 "Engineer" or "Architect" or "Project Manager" shall mean the person so designated in writing by the Commissioner in the Notice to Proceed or the Order to Work to act as such in relation to this Contract, including a private Architect or Engineer or Project Manager, as the case may be. Subject to written approval by the Commissioner, the Engineer, Architect or Project Manager may designate an authorized representative.
- 2.1.15 "Engineering Audit Officer" (EAO) shall mean the person so designated by the Commissioner to perform responsible auditing functions hereunder.
- 2.1.16 "Extra Work" shall mean Work other than that required by the Contract at the time of award which is authorized by the Commissioner pursuant to Chapter VI of this Contract.

- 2.1.17 "Federal-Aid Contract" shall mean a contract in which the United States (federal) Government provides financial funding as so designated in the Information for Bidders.
- 2.1.18 "Final Acceptance" shall mean final written acceptance of all the Work by the Commissioner, a copy of which shall be sent to the Contractor.
- 2.1.19 "Final Approved Punch List" shall mean a list, approved pursuant to Article 14.2.2, specifying those items of Work to be completed by the Contractor after Substantial Completion and dates for the completion of each item of Work.
- 2.1.20 "Law" or "Laws" shall mean the Constitution of the State of New York, the New York City Charter, the New York City Administrative Code, a statute of the United States or of the State of New York, a local law of the City of New York, any ordinance, rule or regulation having the force of law, or common law.
- 2.1.21 "Materialman" shall mean any corporation, firm, partnership, joint venture, or individual, other than employees of the Contractor, who or which contracts with the Contractor or any Subcontractor, to fabricate or deliver, or who actually fabricates or delivers, plant, materials or equipment to be incorporated in the Work.
- 2.1.22 "Means and Methods of Construction" shall mean the labor, materials, temporary structures, tools, plant, and construction equipment, and the manner and time of their use, necessary to accomplish the result intended by this Contract.
- 2.1.23 "Notice to Proceed" or "Order to Work" shall mean the written notice issued by the Commissioner specifying the time for commencement of the Work and the Engineer, Architect or Project Manager.
- 2.1.24 "Other Contractor(s)" shall mean any contractor (other than the entity which executed this Contract or its Subcontractors) who or which has a contract with the City for work on or adjacent to the building or Site of the Work.
- 2.1.25 "Payroll Taxes" shall mean State Unemployment Insurance (SUI), Federal Unemployment Insurance (FUI), and payments pursuant to the Federal Insurance Contributions Act (FICA).
- 2.1.26 "Project" shall mean the public improvement to which this Contract relates.
- 2.1.27 "Procurement Policy Board" (PPB) shall mean the Agency of the City of New York whose function is to establish comprehensive and consistent procurement policies and rules which shall have broad application throughout the City.
- 2.1.28 "Required Quantity" in a unit price Contract shall mean the actual quantity of any item of Work or materials which is required to be performed or furnished in order to comply with the Contract.
- 2.1.29 "Resident Engineer" shall mean the representative of the Commissioner duly designated by the Commissioner to be his/her representative at the site of the Work.
- 2.1.30 "Site" shall mean the area upon or in which the Contractor's operations are carried on, and such other areas adjacent thereto as may be designated as such by the Engineer.

- 2.1.31 "Small Tools" shall mean items that are ordinarily required for a worker's job function, including but not limited to, equipment that ordinarily has no licensing, insurance or substantive storage costs associated with it; such as circular and chain saws, impact drills, threaders, benders, wrenches, socket tools, etc.
- 2.1.32 "Specifications" shall mean all of the directions, requirements, and standards of performance applying to the Work as hereinafter detailed and designated under the Specifications.
- 2.1.33 "Subcontractor" shall mean any person, firm or corporation, other than employees of the Contractor, who or which contracts with the Contractor or with its subcontractors to furnish, or actually furnishes labor, or labor and materials, or labor and equipment, or superintendence, supervision and/or management at the Site. Wherever the word Subcontractor appears, it shall also mean sub-Subcontractor.
- 2.1.34 "Substantial Completion" shall mean the written determination by the Engineer that the Work required under this Contract is substantially, but not entirely, complete and the approval of the Final Approved Punch List.
- 2.1.35 "Work" shall mean all services required to complete the Project in accordance with the Contract Documents, including without limitation, labor, material, superintendence, management, administration, equipment, and incidentals, and obtaining any and all permits, certifications and licenses as may be necessary and required to complete the Work, and shall include both Contract Work and Extra Work.

# CHAPTER II: THE WORK AND ITS PERFORMANCE

# ARTICLE 3. CHARACTER OF THE WORK

3.1 Unless otherwise expressly provided in the Contract Drawings, Specifications, and Addenda, the Work shall be performed in accordance with the best modern practice, utilizing, unless otherwise specified in writing, new and unused materials of standard first grade quality and workmanship and design of the highest quality, to the satisfaction of the Commissioner.

# ARTICLE 4. MEANS AND METHODS OF CONSTRUCTION

- 4.1 Unless otherwise expressly provided in the Contract Drawings, Specifications, and Addenda, the Means and Methods of Construction shall be such as the Contractor may choose; subject, however, to the Engineer's right to reject the Means and Methods of Construction proposed by the Contractor which in the opinion of the Engineer:
  - 4.1.1 Will constitute or create a hazard to the Work, or to persons or property; or
  - 4.1.2 Will not produce finished Work in accordance with the terms of the Contract; or
  - 4.1.3 Will be detrimental to the overall progress of the **Project**.
- 4.2 The Engineer's approval of the Contractor's Means and Methods of Construction, or his/her failure to exercise his/her right to reject such means or methods, shall not relieve the Contractor

of its obligation to complete the Work as provided in this Contract; nor shall the exercise of such right to reject create a cause of action for damages.

# ARTICLE 5. COMPLIANCE WITH LAWS

- 5.1 The Contractor shall comply with all Laws applicable to this Contract and to the Work to be done hereunder.
- 5.2 Procurement Policy Board Rules: This Contract is subject to the Rules of the PPB ("PPB Rules") in effect at the time of the bid opening for this Contract. In the event of a conflict between the PPB Rules and a provision of this Contract, the PPB Rules shall take precedence.
  - 5.3 Noise Control Code provisions.
    - 5.3.1 In accordance with the provisions of Section 24-216(b) of the Administrative Code of the City ("Administrative Code"), Noise Abatement Contract Compliance, devices and activities which will be operated, conducted, constructed or manufactured pursuant to this Contract and which are subject to the provisions of the City Noise Control Code shall be operated, conducted, constructed, or manufactured without causing a violation of the Administrative Code. Such devices and activities shall incorporate advances in the art of noise control development for the kind and level of noise emitted or produced by such devices and activities, in accordance with regulations issued by the Commissioner of the City Department of Environmental Protection.
    - 5.3.2 The Contractor agrees to comply with Section 24-219 of the Administrative Code and implementing rules codified at 15 Rules of the City of New York ("RCNY") Section 28-100 et seq. In accordance with such provisions, the Contractor, if the Contractor is the responsible party under such regulations, shall prepare and post a Construction Noise Mitigation Plan at each Site, in which the Contractor shall certify that all construction tools and equipment have been maintained so that they operate at normal manufacturers operating specifications. If the Contractor cannot make this certification, it must have in place an Alternative Noise Mitigation Plan approved by the City Department of Environmental Protection. In addition, the Contractor's certified Construction Noise Mitigation Plan is subject inspection by the City Department of Environmental Protection in accordance with Section 28-101 of Title 15 of RCNY. No Contract Work may take place at a Site unless there is a Construction Noise Mitigation Plan or approved Alternative Noise Mitigation Plan in place. In addition, the Contractor shall create and implement a noise mitigation training program. Failure to comply with these requirements may result in fines and other penalties pursuant to the applicable provisions of the Administrative Code and RCNY.
- 5.4 Ultra Low Sulfur Diesel Fuel: In accordance with the provisions of Section 24-163.3 of the Administrative Code, the Contractor specifically agrees as follows:
  - 5.4.1 Definitions. For purposes of this Article 5.4, the following definitions apply:
    - 5.4.1(a) "Contractor" means any person or entity that enters into a Public Works Contract with a City Agency, or any person or entity that enters into an agreement with such person or entity, to perform work or provide labor or services related to such Public Works Contract.

- 5.4.1(b) "Motor Vehicle" means any self-propelled vehicle designed for transporting persons or property on a street or highway.
- 5.4.1(c) "Nonroad Engine" means an internal combustion engine (including the fuel system) that is not used in a Motor Vehicle or a vehicle used solely for competition, or that is not subject to standards promulgated under Section 7411 or Section 7521 of Title 42 of the United States Code, except that this term shall apply to internal combustion engines used to power generators, compressors or similar equipment used in any construction program or project.
- 5.4.1(d) "Nonroad Vehicle" means a vehicle that is powered by a Nonroad Engine, fifty (50) horsepower and greater, and that is not a Motor Vehicle or a vehicle used solely for competition, which shall include, but not be limited to, excavators, backhoes, cranes, compressors, generators, bulldozers, and similar equipment, except that this term shall not apply to horticultural maintenance vehicles used for landscaping purposes that are powered by a Nonroad Engine of sixty-five (65) horsepower or less and that are not used in any construction program or project.
- 5.4.1(e) "Public Works Contract" means a contract with a City Agency for a construction program or project involving the construction, demolition, restoration, rehabilitation, repair, renovation, or abatement of any building, structure, tunnel, excavation, roadway, park or bridge; a contract with a City Agency for the preparation for any construction program or project involving the construction, demolition, restoration, rehabilitation, repair, renovation, or abatement of any building, structure, tunnel, excavation, roadway, park or bridge; or a contract with a City Agency for any final work involved in the completion of any construction program or project involving the construction, demolition, restoration, rehabilitation, repair, renovation, or abatement of any building, structure, tunnel, excavation, roadway, park or bridge.
- 5.4.1(f) "Ultra Low Sulfur Diesel Fuel" means diesel fuel that has a sulfur content of no more than fifteen parts per million (15 ppm).

#### 5.4.2 Ultra Low Sulfur Diesel Fuel

- 5.4.2(a) All Contractors shall use Ultra Low Sulfur Diesel Fuel in diesel-powered Nonroad Vehicles in the performance of this Contract.
- 5.4.2(b) Notwithstanding the requirements of Article 5.4.2(a), Contractors may use diesel fuel that has a sulfur content of no more than thirty parts per million (30 ppm) to fulfill the requirements of this Article 5.4.2, where the Commissioner of the City Department of Environmental Protection ("DEP Commissioner") has issued a determination that a sufficient quantity of Ultra Low Sulfur Diesel Fuel is not available to meet the needs of Agencies and Contractors. Any such determination shall expire after six (6) months unless renewed.
- 5.4.2(c) Contractors shall not be required to comply with this Article 5.4.2 where the City Agency letting this Contract makes a written finding, which is approved, in writing, by the DEP Commissioner, that a sufficient quantity of Ultra Low Sulfur Diesel Fuel, or diesel fuel that has a sulfur content of no more than thirty parts per million (30 ppm) is not available to meet the requirements of Section 24-163.3 of the Administrative Code, provided that such Contractor in its fulfillment of the

requirements of this Contract, to the extent practicable, shall use whatever quantity of Ultra Low Sulfur Diesel Fuel or diesel fuel that has a sulfur content of no more than thirty parts per million (30 ppm) is available. Any finding made pursuant to this Article 5.4.2(c) shall expire after sixty (60) Days, at which time the requirements of this Article 5.4.2 shall be in full force and effect unless the City Agency renews the finding in writing and such renewal is approved by the DEP Commissioner.

5.4.2(d) Contractors may check on determinations and approvals issued by the DEP Commissioner pursuant to Section 24-163.3 of the Administrative Code, if any, at <a href="https://www.dep.nyc.gov">www.dep.nyc.gov</a> or by contacting the City Agency letting this Contract.

5.4.2(e) The requirements of this Article 5.4.2 do not apply where they are precluded by federal or State funding requirements or where the **Contract** is an emergency procurement.

# 5.4.3 Best Available Technology

5.4.3(a) All Contractors shall utilize the best available technology for reducing the emission of pollutants for diesel-powered Nonroad Vehicles in the performance of this Contract. For determinations of best available technology for each type of diesel-powered Nonroad Vehicle, Contractors shall comply with the regulations of the City Department of Environmental Protection, as and when adopted, Chapter 14 of Title 15 of the Rules of the City of New York (RCNY). The Contractor shall fully document all steps in the best available technology selection process and shall furnish such documentation to the City Agency or the DEP Commissioner upon request. The Contractor shall retain all documentation generated in the best available technology selection process for as long as the selected best available technology is in use.

5.4.3(b) No Contractor shall be required to replace best available technology for reducing the emission of pollutants or other authorized technology utilized for a diesel-powered Nonroad Vehicle in accordance with the provisions of this Article 5.4.3 within three (3) years of having first utilized such technology for such vehicle.

5.4.3(c) This Article 5.4.3 shall not apply to any vehicle used to satisfy the requirements of a specific Public Works Contract for fewer than twenty (20) **Days**.

5.4.3(d) The Contractor shall not be required to comply with this Article 5.4.3 with respect to a diesel-powered Nonroad Vehicle under the following circumstances:

5.4.3(d)(i) Where the City Agency makes a written finding, which is approved, in writing, by the DEP Commissioner, that the best available technology for reducing the emission of pollutants as required by this Article 5.4.3 is unavailable for such vehicle, the Contractor shall use whatever technology for reducing the emission of pollutants, if any, is available and appropriate for such vehicle.

5.4.3(d)(ii) Where the DEP Commissioner has issued a written waiver based upon the Contractor having demonstrated to the DEP Commissioner that the use of the best available technology for reducing the emission of pollutants might endanger the operator of such vehicle or those working near such vehicle, due to engine malfunction, the Contractor shall use whatever technology for

reducing the emission of pollutants, if any, is available and appropriate for such vehicle, which would not endanger the operator of such vehicle or those working near such vehicle.

5.4.3(d)(iii) In determining which technology to use for the purposes of Articles 5.4.3(d)(i) and 5.4.3(d)(ii) above, the **Contractor** shall primarily consider the reduction in emissions of particulate matter and secondarily consider the reduction in emissions of nitrogen oxides associated with the use of such technology, which shall in no event result in an increase in the emissions of either such pollutant.

5.4.3(d)(iv) The Contractor shall submit requests for a finding or a waiver pursuant to this Article 5.4.3(d) in writing to the DEP Commissioner, with a copy to the ACCO of the City Agency letting this Contract. Any finding or waiver made or issued pursuant to Articles 5.4.3(d)(i) and 5.4.3(d)(ii) above shall expire after one hundred eighty (180) Days, at which time the requirements of Article 5.4.3(a) shall be in full force and effect unless the City Agency renews the finding, in writing, and the DEP Commissioner approves such finding, in writing, or the DEP Commissioner renews the waiver, in writing.

5.4.3(e) The requirements of this Article 5.4.3 do not apply where they are precluded by federal or State funding requirements or where the **Contract** is an emergency procurement.

5.4.4 Section 24-163 of the Administrative Code. The **Contractor** shall comply with Section 24-163 of the Administrative Code related to the idling of the engines of motor vehicles while parking.

#### 5.4.5 Compliance

- 5.4.5(a) The Contractor's compliance with Article 5.4 may be independently monitored. If it is determined that the Contractor has failed to comply with any provision of Article 5.4, any costs associated with any independent monitoring incurred by the City shall be reimbursed by the Contractor.
- 5.4.5(b) Any Contractor who violates any provision of Article 5.4, except as provided in Article 5.4.5(c) below, shall be liable for a civil penalty between the amounts of one thousand (\$1,000) and ten thousand (\$10,000) dollars, in addition to twice the amount of money saved by such Contractor for failure to comply with Article 5.4.
- 5.4.5(c) No Contractor shall make a false claim with respect to the provisions of Article 5.4 to a City Agency. Where a Contractor has been found to have done so, such Contractor shall be liable for a civil penalty of twenty thousand (\$20,000) dollars, in addition to twice the amount of money saved by such Contractor in association with having made such false claim.

# 5.4.6 Reporting

5.4.6(a) For all Public Works Contracts covered by this Article 5.4, the Contractor shall report to the City Agency the following information:

- 5.4.6(a)(i) The total number of diesel-powered Nonroad Vehicles used to fulfill the requirements of this Public Works Contract;
- 5.4.6(a)(ii) The number of such Nonroad Vehicles that were powered by Ultra Low Sulfur Diesel Fuel;
- 5.4.6(a)(iii) The number of such Nonroad Vehicles that utilized the best available technology for reducing the emission of pollutants, including a breakdown by vehicle model and the type of technology;
- 5.4.6(a)(iv) The number of such Nonroad Vehicles that utilized such other authorized technology in accordance with Article 5.4.3, including a breakdown by vehicle model and the type of technology used for each such vehicle;
  - 5.4.6(a)(v) The locations where such Nonroad Vehicles were used; and
- 5.4.6(a)(vi) Where a determination is in effect pursuant to Article 5.4.2(b) or 5.4.2(c), detailed information concerning the **Contractor's** efforts to obtain Ultra Low Sulfur Diesel Fuel or diesel fuel that has a sulfur content of no more than thirty parts per million (30 ppm).
- 5.4.6(b) The Contractor shall submit the information required by Article 5.4.6(a) at the completion of Work under the Public Works Contract and on a yearly basis no later than August 1 throughout the term of the Public Works Contract. The yearly report shall cover Work performed during the preceding fiscal year (July 1 June 30).
- 5.5 Ultra Low Sulfur Diesel Fuel. In accordance with the Coordinated Construction Act for Lower Manhattan, as amended:
  - 5.5.1 Definitions. For purposes of this Article 5.5, the following definitions apply:
    - 5.5.1(a) "Lower Manhattan" means the area to the south of and within the following lines: a line beginning at a point where the United States pierhead line in the Hudson River as it exists now or may be extended would intersect with the southerly line of West Houston Street in the Borough of Manhattan extended, thence easterly along the southerly side of West Houston Street to the southerly side of Houston Street, thence easterly along the southerly side of Houston Street to the southerly side of East Houston Street, thence northeasterly along the southerly side of East Houston Street to the point where it would intersect with the United States pierhead line in the East River as it exists now or may be extended, including tax lots within or immediately adjacent thereto.
    - 5.5.1(b) "Lower Manhattan Redevelopment Project" means any project in Lower Manhattan that is funded in whole or in part with federal or State funding, or any project intended to improve transportation between Lower Manhattan and the two air terminals in the City known as LaGuardia Airport and John F. Kennedy International Airport, or between Lower Manhattan and the air terminal in Newark known as Newark Liberty International Airport, and that is funded in whole or in part with federal funding.

- 5.5.1(c) "Nonroad Engine" means an internal combustion engine (including the fuel system) that is not used in a Motor Vehicle or a vehicle used solely for competition, or that is not subject to standards promulgated under Section 7411 or Section 7521 of Title 42 of the United States Code, except that this term shall apply to internal combustion engines used to power generators, compressors or similar equipment used in any construction program or project.
- 5.5.1(d) "Nonroad Vehicle" means a vehicle that is powered by a Nonroad Engine, fifty (50) horsepower (HP) and greater, and that is not a Motor Vehicle or a vehicle used solely for competition, which shall include, but not be limited to, excavators, backhoes, cranes, compressors, generators, bulldozers, and similar equipment, except that this terms shall not apply to horticultural maintenance vehicles used for landscaping purposes that are powered by a Nonroad Engine of sixty-five (65) HP or less and that are not used in any construction program or project.
- 5.5.1(e) "Ultra Low Sulfur Diesel Fuel" means diesel fuel that has a sulfur content of no more than fifteen parts per million (15 ppm).
- 5.5.2 Requirements. Contractors and Subcontractors are required to use only Ultra Low Sulfur Diesel Fuel to power the diesel-powered Nonroad Vehicles with engine HP rating of fifty (50) HP and above used on a Lower Manhattan Redevelopment Project and, where practicable, to reduce the emission of pollutants by retrofitting such Nonroad Vehicles with oxidation catalysts, particulate filters, or technology that achieves lowest particulate matter emissions.
- 5.6 Pesticides. In accordance with Section 17-1209 of the Administrative Code, to the extent that the Contractor or any Subcontractor applies pesticides to any property owned or leased by the City, the Contractor, and any Subcontractor shall comply with Chapter 12 of the Administrative Code.
- 5.7 Waste Treatment, Storage, and Disposal Facilities and Transporters. In connection with the Work, the Contractor and any Subcontractor shall use only those waste treatment, storage, and disposal facilities and waste transporters that possess the requisite license, permit or other governmental approval necessary to treat, store, dispose, or transport the waste, materials or hazardous substances.
- 5.8 Environmentally Preferable Purchasing. The **Contractor** shall ensure that products purchased or leased by the **Contractor** or any **Subcontractor** for the **Work** that are not specified by the **City** or are submitted as equivalents to a product specified by the **City** comply with the requirements of the New York City Environmentally Preferable Purchasing Program contained in Chapter 11 of Title 43 of the RCNY, pursuant to Chapter 3 of Title 6 of the Administrative Code.

#### **ARTICLE 6. INSPECTION**

- 6.1 During the progress of the Work and up to the date of Final Acceptance, the Contractor shall at all times afford the representatives of the City every reasonable, safe, and proper facility for inspecting all Work done or being done at the Site and also for inspecting the manufacture or preparation of materials and equipment at the place of such manufacture or preparation.
- 6.2 The Contractor's obligation hereunder shall include the uncovering or taking down of finished Work and its restoration thereafter; provided, however, that the order to uncover, take down and restore shall be in writing, and further provided that if Work thus exposed proves satisfactory, and if the Contractor has complied with Article 6.1, such uncovering or taking down and restoration shall be

considered an item of Extra Work to be paid for in accordance with the provisions of Article 26. If the Work thus exposed proves unsatisfactory, the City has no obligation to compensate the Contractor for the uncovering, taking down or restoration.

- 6.3 Inspection and approval by the Commissioner, the Engineer, Project Manager, or Resident Engineer, of finished Work or of Work being performed, or of materials and equipment at the place of manufacture or preparation, shall not relieve the Contractor of its obligation to perform the Work in strict accordance with the Contract. Finished or unfinished Work not found to be in strict accordance with the Contract shall be replaced as directed by the Engineer, even though such Work may have been previously approved and paid for. Such corrective Work is Contract Work and shall not be deemed Extra Work.
- 6.4 Rejected Work and materials shall be promptly taken down and removed from the Site, which must at all times be kept in a reasonably clean and neat condition.

# ARTICLE 7. PROTECTION OF WORK AND OF PERSONS AND PROPERTY; NOTICES AND INDEMNIFICATION

- 7.1 During the performance of the Work and up to the date of Final Acceptance, the Contractor shall be under an absolute obligation to protect the finished and unfinished Work against any damage, loss, injury, theft and/or vandalism and in the event of such damage, loss, injury, theft and/or vandalism, it shall promptly replace and/or repair such Work at the Contractor's sole cost and expense, as directed by the Resident Engineer. The obligation to deliver finished Work in strict accordance with the Contract prior to Final Acceptance shall be absolute and shall not be affected by the Resident Engineer's approval of, or failure to prohibit, the Means and Methods of Construction used by the Contractor.
- 7.2 During the performance of the Work and up to the date of Final Acceptance, the Contractor shall take all reasonable precautions to protect all persons and the property of the City and of others from damage, loss or injury resulting from the Contractor's, and/or its Subcontractors' operations under this Contract. The Contractor's obligation to protect shall include the duty to provide, place or replace, and adequately maintain at or about the Site suitable and sufficient protection such as lights, barricades, and enclosures.
- 7.3 The Contractor shall comply with the notification requirements set forth below in the event of any loss, damage or injury to Work, persons or property, or any accidents arising out of the operations of the Contractor and/or its Subcontractors under this Contract.
  - 7.3.1 The Contractor shall make a full and complete report in writing to the Resident Engineer within three (3) Days after the occurrence.
  - 7.3.2 The Contractor shall also send written notice of any such event to all insurance carriers that issued potentially responsive policies (including commercial general liability insurance carriers for events relating to the Contractor's own employees) no later than twenty (20) days after such event and again no later than twenty (20) days after the initiation of any claim and/or action resulting therefrom. Such notice shall contain the following information: the number of the insurance policy, the name of the Named Insured, the date and location of the incident, and the identity of the persons injured or property damaged. For any policy on which the City and/or the Engineer, Architect, or Project Manager are Additional Insureds, such notice shall expressly specify that "this notice is

being given on behalf of the City of New York as Additional Insured, such other Additional Insureds, as well as the Named Insured."

- 7.3.2(a) Whenever such notice is sent under a policy on which the City is an Additional Insured, the Contractor shall provide copies of the notice to the Comptroller, the Commissioner and the City Corporation Counsel. The copy to the Comptroller shall be sent to the Insurance Unit, NYC Comptroller's Office, 1 Centre Street Room 1222, New York, New York, 10007. The copy to the Commissioner shall be sent to the address set forth in Schedule A of the General Conditions. The copy to the City Corporation Counsel shall be sent to Insurance Claims Specialist, Affirmative Litigation Division, New York City Law Department, 100 Church Street, New York, New York 10007.
- 7.3.2(b) If the Contractor fails to provide any of the foregoing notices to any appropriate insurance carrier(s) in a timely and complete manner, the Contractor shall indemnify the City for all losses, judgments, settlements, and expenses, including reasonable attorneys' fees, arising from an insurer's disclaimer of coverage citing late notice by or on behalf of the City.
- 7.4 To the fullest extent permitted by law, the Contractor shall defend, indemnify, and hold the City, its employees, and officials (the "Indemnitees") harmless against any and all claims (including but not limited to claims asserted by any employee of the Contractor and/or its Subcontractors) and costs and expenses of whatever kind (including but not limited to payment or reimbursement of attorneys' fees and disbursements) allegedly arising out of or in any way related to the operations of the Contractor and/or its Subcontractors in the performance of this Contract or from the Contractor's and/or its Subcontractors' failure to comply with any of the provisions of this Contract or of the Law. Such costs and expenses shall include all those incurred in defending the underlying claim and those incurred in connection with the enforcement of this Article 7.4 by way of cross-claim, third-party claim, declaratory action or otherwise. The parties expressly agree that the indemnification obligation hereunder contemplates (1) full indemnity in the event of liability imposed against the Indemnitees without negligence and solely by reason of statute, operation of Law or otherwise; and (2) partial indemnity in the event of any actual negligence on the part of the Indemnitees either causing or contributing to the underlying claim (in which case, indemnification will be limited to any liability imposed over and above that percentage attributable to actual fault whether by statute, by operation of Law, or otherwise). Where partial indemnity is provided hereunder, all costs and expenses shall be indemnified on a pro rata basis.
  - 7.4.1 Indemnification under Article 7.4 or any other provision of the Contract shall operate whether or not Contractor or its Subcontractors have placed and maintained the insurance specified under Article 22.
- 7.5 The provisions of this Article 7 shall not be deemed to create any new right of action in favor of third parties against the **Contractor** or the **City**.

#### **CHAPTER III: TIME PROVISIONS**

# **ARTICLE 8. COMMENCEMENT AND PROSECUTION OF THE WORK**

8.1 The Contractor shall commence the Work on the date specified in the Notice to Proceed or the Order to Work. The time for performance of the Work under the Contract shall be computed from

the date specified in the Notice to Proceed or the Order to Work. TIME BEING OF THE ESSENCE to the City, the Contractor shall thereafter prosecute the Work diligently, using such Means and Methods of Construction as are in accord with Article 4 herein and as will assure its completion not later than the date specified in this Contract, or on the date to which the time for completion may be extended.

# ARTICLE 9. PROGRESS SCHEDULES

- 9.1 To enable the Work to be performed in an orderly and expeditious manner, the Contractor, within fifteen (15) Days after the Notice to Proceed or Order to Work, unless otherwise directed by the Engineer, shall submit to the Engineer a proposed progress schedule based on the Critical Path Method in the form of a bar graph or in such other form as specified by the Engineer, and monthly cash flow requirements, showing:
  - 9.1.1 The anticipated time of commencement and completion of each of the various operations to be performed under this Contract; and
  - 9.1.2 The sequence and interrelation of each of these operations with the others and with those of other related contracts; and
  - 9.1.3 The estimated time required for fabrication or delivery, or both, of all materials and equipment required for the Work, including the anticipated time for obtaining required approvals pursuant to Article 10; and
  - 9.1.4 The estimated amount in dollars the Contractor will claim on a monthly basis.
- 9.2 The proposed schedule shall be revised as directed by the Engineer, until finally approved by the Engineer, and after such approval, subject to the provisions of Article 11, shall be strictly adhered to by the Contractor.
- 9.3 If the Contractor shall fail to adhere to the approved progress schedule, or to the schedule as revised pursuant to Article 11, it shall promptly adopt such other or additional Means and Methods of Construction, at its sole cost and expense, as will make up for the time lost and will assure completion in accordance with the approved progress schedule. The approval by the City of a progress schedule which is shorter than the time allotted under the Contract shall not create any liability for the City if the approved progress schedule is not met.
- 9.4 The Contractor will not receive any payments until the proposed progress schedule is submitted.

#### ARTICLE 10. REQUESTS FOR INFORMATION OR APPROVAL

10.1 From time to time as the Work progresses and in the sequence indicated by the approved progress schedule, the Contractor shall submit to the Engineer a specific request in writing for each item of information or approval required by the Contractor. These requests shall state the latest date upon which the information or approval is actually required by the Contractor, and shall be submitted in a reasonable time in advance thereof to provide the Engineer a sufficient time to act upon such submissions, or any necessary re-submissions thereof.

10.2 The Contractor shall not have any right to an extension of time on account of delays due to the Contractor's failure to submit requests for the required information or the required approval in accordance with the above requirements.

# ARTICLE 11. NOTICE OF CONDITIONS CAUSING DELAY AND DOCUMENTATION OF DAMAGES CAUSED BY DELAY

- 11.1 After the commencement of any condition which is causing or may cause a delay in completion of the **Work**, including conditions for which the **Contractor** may be entitled to an extension of time, the following notifications and submittals are required:
  - 11.1.1 Within fifteen (15) **Days** after the **Contractor** becomes aware or reasonably should be aware of each such condition, the **Contractor** must notify the **Resident Engineer** or **Engineer**, as directed by the **Commissioner**, in writing of the existence, nature and effect of such condition upon the approved progress schedule and the **Work**, and must state why and in what respects, if any, the condition is causing or may cause a delay. Such notice shall include a description of the construction activities that are or could be affected by the condition and may include any recommendations the **Contractor** may have to address the delay condition and any activities the **Contractor** may take to avoid or minimize the delay.
  - 11.1.2 If the Contractor shall claim to be sustaining damages for delay as provided for in this Article 11, within forty-five (45) Days from the time such damages are first incurred for each such condition, the Contractor shall submit to the Commissioner a verified written statement of the details and estimates of the amounts of such damages, including categories of expected damages and projected monthly costs, together with documentary evidence of such damages as the Contractor may have at the time of submission ("statement of delay damages"), as further detailed in Article 11.6. The Contractor may submit the above statement within such additional time as may be granted by the Commissioner in writing upon written request therefor.
  - 11.1.3 Articles 11.1.1 and 11.1.2 do not relieve the **Contractor** of its obligation to comply with the provisions of Article 44.
- 11.2 Failure of the **Contractor** to strictly comply with the requirements of Article 11.1.1 may, in the discretion of the **Commissioner**, be deemed sufficient cause to deny any extension of time on account of delay arising out of such condition. Failure of the **Contractor** to strictly comply with the requirements of both Articles 11.1.1 and 11.1.2 shall be deemed a conclusive waiver by the **Contractor** of any and all claims for damages for delay arising from such condition and no right to recover on such claims shall exist.
- 11.3 When appropriate and directed by the **Engineer**, the progress schedule shall be revised by the **Contractor** until finally approved by the **Engineer**. The revised progress schedule must be strictly adhered to by the **Contractor**.

#### 11.4 Compensable Delays

11.4.1 The Contractor agrees to make claim only for additional costs attributable to delay in the performance of this Contract necessarily extending the time for completion of the Work or resulting from acceleration directed by the Commissioner and required to maintain the progress schedule, occasioned solely by any act or omission to act of the City listed below. The Contractor also agrees that delay from any other cause shall be

compensated, if at all, solely by an extension of time to complete the performance of the Work.

- 11.4.1.1 The failure of the **City** to take reasonable measures to coordinate and progress the **Work** to the extent required by the **Contract**, except that the City shall not be responsible for the **Contractor's** obligation to coordinate and progress the **Work** of its **Subcontractors**.
- 11.4.1.2 Unreasonable delays attributable to the review of shop drawings, the issuance of change orders, or the cumulative impact of change orders that were not brought about by any act or omission of the **Contractor**.
- 11.4.1.3 The unavailability of the Site caused by acts or omissions of the City...
- 11.4.1.4 The issuance by the **Engineer** of a stop work order that was not brought about through any act or omission of the **Contractor**.
- 11.4.1.5 Differing site conditions or environmental hazards that were neither known nor reasonably ascertainable on a pre-bid inspection of the Site or review of the bid documents or other publicly available sources, and that are not ordinarily encountered in the **Project**'s geographical area or neighborhood or in the type of **Work** to be performed.
- 11.4.1.6 Delays caused by the City's bad faith or its willful, malicious, or grossly negligent conduct;
- 11.4.1.7 Delays not contemplated by the parties;
- 11.4.1.8 Delays so unreasonable that they constitute an intentional abandonment of the **Contract** by the **City**; and
- 11.4.1.9 Delays resulting from the City's breach of a fundamental obligation of the Contract.
- 11.4.2 No claim may be made for any alleged delay in Substantial Completion of the Work if the Work will be or is substantially completed by the date of Substantial Completion provided for in Schedule A unless acceleration has been directed by the Commissioner to meet the date of Substantial Completion set forth in Schedule A, or unless there is a provision in the Contract providing for additional compensation for early completion.
- 11.4.3 The provisions of this Article 11 apply only to claims for additional costs attributable to delay and do not preclude determinations by the **Commissioner** allowing reimbursements for additional costs for **Extra Work** pursuant to Articles 25 and 26 of this **Contract**. To the extent that any cost attributable to delay is reimbursed as part of a change order, no additional claim for compensation under this Article 11 shall be allowed.
- 11.5 Non-Compensable Delays. The Contractor agrees to make no claim for, and is deemed to have included in its bid prices for the various items of the Contract, the extra/additional costs attributable to any delays caused by or attributable to the items set forth below. For such items, the Contractor shall be compensated, if at all, solely by an extension of time to complete the performance of the Work, in accordance with the provisions of Article 13. Such extensions of time will be granted, if at all, pursuant to the grounds set forth in Article 13.3.
  - 11.5.1 The acts or omissions of any third parties, including but not limited to Other Contractors, public/ governmental bodies (other than City Agencies), utilities or private enterprises, who are disclosed in the Contract Documents or are ordinarily encountered or generally recognized as related to the Work;

- 11.5.2 Any situation which was within the contemplation of the parties at the time of entering into the Contract, including any delay indicated or disclosed in the Contract Documents or that would be generally recognized by a reasonably prudent contractor as related to the nature of the Work, and/or the existence of any facility or appurtenance owned, operated or maintained by any third party, as indicated or disclosed in the Contract Documents or ordinarily encountered or generally recognized as related to the nature of the Work;
- 11.5.3 Restraining orders, injunctions or judgments issued by a court which were caused by a Contractor's submission, action or inaction or by a Contractor's **Means and Methods of Construction**, or by third parties, unless such order, injunction or judgment was the result of an act or omission by the **City**;
- 11.5.4 Any labor boycott, strike, picketing, lockout or similar situation;
- 11.5.5 Any shortages of supplies or materials, or unavailability of equipment, required by the Contract Work;
- 11.5.6 Climatic conditions, storms, floods, droughts, tidal waves, fires, hurricanes, earthquakes, landslides or other catastrophes or acts of God, or acts of war or of the public enemy or terrorist acts, including the City's reasonable responses thereto; and
- 11.5.7 Extra Work which does not significantly affect the overall completion of the Contract, reasonable delays in the review or issuance of change orders or field orders and/or in shop drawing reviews or approvals.
- 11.6 Required Content of Submission of Statement of Delay Damages
  - 11.6.1 In the verified written statement of delay damages required by Article 11.1.2, the following information shall be provided by the Contractor:
    - 11.6.1.1 For each delay, the start and end dates of the claimed periods of delay and, in addition, a description of the operations that were delayed, an explanation of how they were delayed, and the reasons for the delay, including identifying the applicable act or omission of the City listed in Article 11.4.
    - 11.6.1.2 A detailed factual statement of the claim providing all necessary dates, locations and items of **Work** affected by the claim.
    - 11.6.1.3 The estimated amount of additional compensation sought and a breakdown of that amount into categories as described in Article 11.7.
    - 11.6.1.4 Any additional information requested by the Commissioner.

#### 11.7 Recoverable Costs

- 11.7.1 Delay damages may be recoverable for the following costs actually and necessarily incurred in the performance of the Work:
  - 11.7.1.1 Direct labor, including payroll taxes (subject to statutory wage caps) and supplemental benefits, based on time and materials records;
  - 11.7.1.2 Necessary materials (including transportation to the **Site**), based on time and material records;

- 11.7.1.3 Reasonable rental value of necessary plant and equipment other than small tools, plus fuel/energy costs according to the applicable formula set forth in Articles 26.2.4 and/or 26.2.8, based on time and material records:
- 11.7.1.4 Additional insurance and bond costs;
- 11.7.1.5 Extended Site overhead, field office rental, salaries of field office staff, on-site project managers and superintendents, field office staff vehicles, **Project**-specific storage, field office utilities and telephone, and field office consumables:
- 11.7.1.6 Labor escalation costs based on actual costs;
- 11.7.1.7 Materials and equipment escalation costs based on applicable industry indices unless documentation of actual increased cost is provided;
- 11.7.1.8 Additional material and equipment storage costs based on actual documented costs and additional costs necessitated by extended manufacturer warranty periods; and
- 11.7.1.9 Extended home office overhead calculated based on the following formula:
  - (1) Subtract from the original Contract amount the amount earned by original contractual Substantial Completion date (not including change orders);
  - (2) Remove 15% overhead and profit from the calculation in item (1) by dividing the results of item (1) by 1.15;
  - (3) Multiply the result of item (2) by 7.25% for the total home office overhead;
  - (4) Multiply the result of item (3) by 7.25% for the total profit; and
  - (5) The total extended home office overhead will be the total of items (3) and (4).
- 11.7.2 Recoverable Subcontractor Costs. When the Work is performed by a Subcontractor, the Contractor may be paid the actual and necessary costs of such subcontracted Work as outlined above in Articles 11.7.1.1 through 11.7.1.8, and an additional overhead of 5% of the costs outlined in Articles 11.7.1.1 through 11.7.1.3.
- 11.7.3 Non-Recoverable Costs. The parties agree that the City will have no liability for the following items and the Contractor agrees it shall make no claim for the following items:
  - 11.7.3.1Profit, or loss of anticipated or unanticipated profit, except as provided in Article 11.7.1.9;
  - 11.7.3.2Consequential damages, including, but not limited to, construction or bridge loans or interest paid on such loans, loss of bonding capacity, bidding opportunities, or interest in investment, or any resulting insolvency;
  - 11.7.3.3 Indirect costs or expenses of any nature except those included in Article 11.7.1;
  - 11.7.3.4 Direct or indirect costs attributable to performance of Work where the Contractor, because of situations or conditions within its control, has not progressed the Work in a satisfactory manner; and
  - 11.7.3.5 Attorneys' fees and dispute and claims preparation expenses.

- 11.8 Any claims for delay under this Article 11 are not subject to the jurisdiction of the Contract Dispute Resolution Board pursuant to the dispute resolution process set forth in Article 27.
- 11.9 Any compensation provided to the **Contractor** in accordance with this Article 11 will be made pursuant to a claim filed with the **Comptroller**. Nothing in this Article 11 extends the time for the **Contractor** to file an action with respect to a claim within six months after **Substantial Completion** pursuant to Article 56.

## ARTICLE 12. COORDINATION WITH OTHER CONTRACTORS

- 12.1 During the progress of the Work, Other Contractors may be engaged in performing other work or may be awarded other contracts for additional work on this Project. In that event, the Contractor shall coordinate the Work to be done hereunder with the work of such Other Contractors and the Contractor shall fully cooperate with such Other Contractors and carefully fit its own Work to that provided under other contracts as may be directed by the Engineer. The Contractor shall not commit or permit any act which will interfere with the performance of work by any Other Contractors.
- 12.2 If the Engineer determines that the Contractor is failing to coordinate its Work with the work of Other Contractors as the Engineer has directed, then the Commissioner shall have the right to withhold any payments otherwise due hereunder until the Contractor completely complies with the Engineer's directions.
- 12.3 The Contractor shall notify the Engineer in writing if any Other Contractor on this Project is failing to coordinate its work with the Work of this Contract. If the Engineer finds such charges to be true, the Engineer shall promptly issue such directions to the Other Contractor with respect thereto as the situation may require. The City shall not, however, be liable for any damages suffered by any Other Contractor's failure to coordinate its work with the Work of this Contract or by reason of the Other Contractor's failure to promptly comply with the directions so issued by the Engineer, or by reason of any Other Contractor's default in performance, it being understood that the City does not guarantee the responsibility or continued efficiency of any contractor. The Contractor agrees to make no claim against the City for any damages relating to or arising out of any directions issued by the Engineer pursuant to this Article 12 (including but not limited to the failure of any Other Contractor to comply or promptly comply with such directions), or the failure of any Other Contractor to coordinate its work, or the default in performance of any Other Contractor.
- 12.4 The Contractor shall indemnify and hold the City harmless from any and all claims or judgments for damages and from costs and expenses to which the City may be subjected or which it may suffer or incur by reason of the Contractor's failure to comply with the Engineer's directions promptly; and the Comptroller shall have the right to exercise the powers reserved in Article 23 with respect to any claims which may be made for damages due to the Contractor's failure to comply with the Engineer's directions promptly. Insofar as the facts and Law relating to any claim would preclude the City from being completely indemnified by the Contractor, the City shall be partially indemnified by the Contractor to the fullest extent provided by Law.
- 12.5 Should the Contractor sustain any damage through any act or omission of any Other Contractor having a contract with the City for the performance of work upon the Site or of work which may be necessary to be performed for the proper prosecution of the Work to be performed hereunder, or through any act or omission of a subcontractor of such Other Contractor, the Contractor shall have no claim against the City for such damage, but shall have a right to recover such damage from the Other

Contractor under the provision similar to the following provisions which apply to this Contract and have been or will be inserted in the contracts with such Other Contractors:

- 12.5.1 Should any Other Contractor having or who shall hereafter have a contract with the City for the performance of work upon the Site sustain any damage through any act or omission of the Contractor hereunder or through any act or omission of any Subcontractor of the Contractor, the Contractor agrees to reimburse such Other Contractor for all such damages and to defend at its own expense any action based upon such claim and if any judgment or claim (even if the allegations of the action are without merit) against the City shall be allowed the Contractor shall pay or satisfy such judgment or claim and pay all costs and expenses in connection therewith and agrees to indemnify and hold the City harmless from all such claims. Insofar as the facts and Law relating to any claim would preclude the City from being completely indemnified by the Contractor, the City shall be partially indemnified by the Contractor to the fullest extent provided by Law.
- 12.6 The City's right to indemnification hereunder shall in no way be diminished, waived or discharged by its recourse to assessment of liquidated damages as provided in Article 15, or by the exercise of any other remedy provided for by Contract or by Law.

## **ARTICLE 13. EXTENSION OF TIME FOR PERFORMANCE**

- 13.1 If performance by the Contractor is delayed for a reason set forth in Article 13.3, the Contractor may be allowed a reasonable extension of time in conformance with this Article 13 and the PPB Rules.
- 13.2 Any extension of time may be granted only by the ACCO or by the Board for the Extension of Time (hereafter "Board") (as set forth below) upon written application by the Contractor.
- 13.3 Grounds for Extension: If such application is made, the Contractor shall be entitled to an extension of time for delay in completion of the Work caused solely:
  - 13.3.1 By the acts or omissions of the City, its officials, agents or employees; or
  - 13.3.2 By the act or omissions of Other Contractors on this Project; or
  - 13.3.3 By supervening conditions entirely beyond the control of either party hereto (such as, but not limited to, acts of God or the public enemy, excessive inclement weather, war or other national emergency making performance temporarily impossible or illegal, or strikes or labor disputes not brought about by any act or omission of the **Contractor**).
  - 13.3.4 The Contractor shall, however, be entitled to an extension of time for such causes only for the number of **Days** of delay which the ACCO or the Board may determine to be due solely to such causes, and then only if the Contractor shall have strictly complied with all of the requirements of Articles 9 and 10.
- 13.4 The Contractor shall not be entitled to receive a separate extension of time for each of several causes of delay operating concurrently, but, if at all, only for the actual period of delay in completion of the Work as determined by the ACCO or the Board, irrespective of the number of causes contributing to produce such delay. If one of several causes of delay operating concurrently results from any act, fault or omission of the Contractor or of its Subcontractors or Materialmen, and would of itself (irrespective

of the concurrent causes) have delayed the Work, no extension of time will be allowed for the period of delay resulting from such act, fault or omission.

- 13.5 The determination made by the ACCO or the Board on an application for an extension of time shall be binding and conclusive on the Contractor.
- 13.6 The ACCO or the Board acting entirely within their discretion may grant an application for an extension of time for causes of delay other than those herein referred.
- 13.7 Permitting the **Contractor** to continue with the **Work** after the time fixed for its completion has expired, or after the time to which such completion may have been extended has expired, or the making of any payment to the **Contractor** after such time, shall in no way operate as a waiver on the part of the **City** of any of its rights under this **Contract**.
  - 13.8 Application for Extension of Time:
    - 13.8.1 Before the **Contractor's** time extension request will be considered, the **Contractor** shall notify the **ACCO** of the condition which allegedly has caused or is causing the delay, and shall submit a written application to the **ACCO** identifying:
      - 13.8.1(a) The Contractor; the registration number; and Project description;
      - 13.8.1(b) Liquidated damage assessment rate, as specified in the Contract;
      - 13.8.1(c) Original total bid price;
      - 13.8.1(d) The original Contract start date and completion date;
      - 13.8.1(e) Any previous time extensions granted (number and duration); and
      - 13.8.1(f) The extension of time requested.
    - 13.8.2 In addition, the application for extension of time shall set forth in detail:
      - 13.8.2(a) The nature of each alleged cause of delay in completing the Work;
      - 13.8.2(b) The date upon which each such cause of delay began and ended and the number of **Days** attributable to each such cause;
      - 13.8.2(c) A statement that the **Contractor** waives all claims except for those delineated in the application, and the particulars of any claims which the **Contractor** does not agree to waive. For time extensions for **Substantial Completion** and final completion payments, the application shall include a detailed statement of the dollar amounts of each element of claim item reserved; and
      - 13.8.2(d) A statement indicating the Contractor's understanding that the time extension is granted only for purposes of permitting continuation of Contract performance and payment for Work performed and that the City retains its right to conduct an investigation and assess liquidated damages as appropriate in the future.
  - 13.9 Analysis and Approval of Time Extensions:

- 13.9.1 For time extensions for partial payments, a written determination shall be made by the ACCO who may, for good and sufficient cause, extend the time for the performance of the Contract as follows:
  - 13.9.1(a) If the Work is to be completed within six (6) months, the time for performance may be extended for sixty (60) Days;
  - 13.9.1(b) If the Work is to be completed within less than one (1) year but more than six (6) months, an extension of ninety (90) Days may be granted;
  - 13.9.1(c) If the **Contract** period exceeds one (1) year, besides the extension granted in Article 13.9.1(b), an additional thirty (30) **Days** may be granted for each multiple of six (6) months involved beyond the one (1) year period; or
  - 13.9.1(d) If exceptional circumstances exist, the ACCO may extend the time for performance beyond the extensions in Articles 13.9.1(a), 13.9.1(b), and 13.9.1(c). In that event, the ACCO shall file with the Mayor's Office of Contract Services a written explanation of the exceptional circumstances.
- 13.9.2 For extensions of time for **Substantial Completion** and final completion payments, the **Engineer**, in consultation with the **ACCO**, shall prepare a written analysis of the delay (including a preliminary determination of the causes of delay, the beginning and end dates for each such cause of delay, and whether the delays are excusable under the terms of this **Contract**). The report shall be subject to review by and approval of the Board, which shall have authority to question its analysis and determinations and request additional facts or documentation. The report as reviewed and made final by the Board shall be made a part of the **Agency** contract file. Neither the report itself nor anything contained therein shall operate as a waiver or release of any claim the **City** may have against the **Contractor** for either actual or liquidated damages.
- 13.9.3 Approval Mechanism for Time Extensions for Substantial Completion or Final Completion Payments: An extension shall be granted only with the approval of the Board which is comprised of the ACCO of the Agency, the City Corporation Counsel, and the Comptroller, or their authorized representatives.
- 13.9.4 Neither the granting of any application for an extension of time to the Contractor or any Other Contractor on this Project nor the papers, records or reports related to any application for or grant of an extension of time or determination related thereto shall be referred to or offered in evidence by the Contractor or its attorneys in any action or proceeding.
- 13.10 No Damage for Delay: The Contractor agrees to make no claim for damages for delay in the performance of this Contract occasioned by any act or omission to act of the City or any of its representatives, except as provided for in Article 11.

## ARTICLE 14. COMPLETION AND FINAL ACCEPTANCE OF THE WORK

14.1 Date for **Substantial Completion**: The **Contractor** shall substantially complete the **Work** within the time fixed in Schedule A of the General Conditions, or within the time to which such **Substantial Completion** may be extended.

- 14.2 Determining the Date of **Substantial Completion**: The **Work** will be deemed to be substantially complete when the two conditions set forth below have been met.
  - 14.2.1 Inspection: The Engineer or Resident Engineer, as applicable, has inspected the Work and has made a written determination that it is substantially complete.
  - 14.2.2 Approval of Final Approved Punch List and Date for Final Acceptance: Following inspection of the Work, the Engineer/Resident Engineer shall furnish the Contractor with a final punch list, specifying all items of Work to be completed and proposing dates for the completion of each specified item of Work. The Contractor shall then submit in writing to the Engineer/Resident Engineer within ten (10) Days of the Engineer/Resident Engineer furnishing the final punch list either acceptance of the dates or proposed alternative dates for the completion of each specified item of Work. If the Contractor neither accepts the dates nor proposes alternative dates within ten (10) Days, the schedule proposed by the Engineer/Resident Engineer shall be deemed accepted. If the Contractor proposes alternative dates, then, within a reasonable time after receipt, the Engineer/Resident Engineer, in a written notification to the Contractor, shall approve the Contractor's completion dates or, if they are unable to agree, the Engineer/Resident Engineer shall establish dates for the completion of each item of Work. The latest completion date specified shall be the date for Final Acceptance of the Work.
- 14.3 Date of Substantial Completion. The date of approval of the Final Approved Punch List, shall be the date of Substantial Completion. The date of approval of the Final Approved Punch List shall be either (a) if the Contractor approves the final punch list and proposed dates for completion furnished by the Engineer/Resident Engineer, the date of the Contractor's approval; or (b) if the Contractor neither accepts the dates nor proposes alternative dates, ten (10) Days after the Engineer/Resident Engineer furnishes the Contractor with a final punch list and proposed dates for completion; or (c) if the Contractor proposes alternative dates, the date that the Engineer/Resident Engineer sends written notification to the Contractor either approving the Contractor's proposed alternative dates or establishing dates for the completion for each item of Work.
- 14.4 Determining the Date of Final Acceptance: The Work will be accepted as final and complete as of the date of the Engineer's/Resident Engineer's inspection if, upon such inspection, the Engineer/Resident Engineer finds that all items on the Final Approved Punch List are complete and no further Work remains to be done. The Commissioner will then issue a written determination of Final Acceptance.
- 14.5 Request for Inspection: Inspection of the Work by the Engineer/Resident Engineer for the purpose of Substantial Completion or Final Acceptance shall be made within fourteen (14) Days after receipt of the Contractor's written request therefor.
- 14.6 Request for Re-inspection: If upon inspection for the purpose of Substantial Completion or Final Acceptance, the Engineer/Resident Engineer determines that there are items of Work still to be performed, the Contractor shall promptly perform them and then request a re-inspection. If upon reinspection, the Engineer/Resident Engineer determines that the Work is substantially complete or finally accepted, the date of such re-inspection shall be the date of Substantial Completion or Final Acceptance. Re-inspection by the Engineer/Resident Engineer shall be made within ten (10) Days after receipt of the Contractor's written request therefor.

14.7 Initiation of Inspection by the Engineer/Resident Engineer: If the Contractor does not request inspection or re-inspection of the Work for the purpose of Substantial Completion or Final Acceptance, the Engineer/Resident Engineer may initiate such inspection or re-inspection.

## ARTICLE 15. LIQUIDATED DAMAGES

- 15.1 In the event the Contractor fails to substantially complete the Work within the time fixed for such Substantial Completion in Schedule A of the General Conditions, plus authorized time extensions, or if the Contractor, in the sole determination of the Commissioner, has abandoned the Work, the Contractor shall pay to the City the sum fixed in Schedule A of the General Conditions, for each and every Day that the time consumed in substantially completing the Work exceeds the time allowed therefor; which said sum, in view of the difficulty of accurately ascertaining the loss which the City will suffer by reason of delay in the Substantial Completion of the Work hereunder, is hereby fixed and agreed as the liquidated damages that the City will suffer by reason of such delay, and not as a penalty. This Article 15 shall also apply to the Contractor whether or not the Contractor is defaulted pursuant to Chapter X of this Contract. Neither the failure to assess liquidated damages nor the granting of any time extension shall operate as a waiver or release of any claim the City may have against the Contractor for either actual or liquidated damages.
- 15.2 Liquidated damages received hereunder are not intended to be nor shall they be treated as either a partial or full waiver or discharge of the City's right to indemnification, or the Contractor's obligation to indemnify the City, or to any other remedy provided for in this Contract or by Law.
- 15.3 The **Commissioner** may deduct and retain out of the monies which may become due hereunder, the amount of any such liquidated damages; and in case the amount which may become due hereunder shall be less than the amount of liquidated damages suffered by the **City**, the **Contractor** shall be liable to pay the difference.

## ARTICLE 16. OCCUPATION OR USE PRIOR TO COMPLETION

- 16.1 Unless otherwise provided for in the Specifications, the Commissioner may take over, use, occupy or operate any part of the Work at any time prior to Final Acceptance, upon written notification to the Contractor. The Engineer or Resident Engineer, as applicable, shall inspect the part of the Work to be taken over, used, occupied, or operated, and will furnish the Contractor with a written statement of the Work, if any, which remains to be performed on such part. The Contractor shall not object to, nor interfere with, the Commissioner's decision to exercise the rights granted by Article 16. In the event the Commissioner takes over, uses, occupies, or operates any part of the Work:
  - 16.1.1 the Engineer/Resident Engineer shall issue a written determination of Substantial Completion with respect to such part of the Work;
  - 16.1.2 the Contractor shall be relieved of its absolute obligation to protect such part of the unfinished Work in accordance with Article 7;
  - 16.1.3 the Contractor's guarantee on such part of the Work shall begin on the date of such use by the City; and;
  - 16.1.4 the Contractor shall be entitled to a return of so much of the amount retained in accordance with Article 21 as it relates to such part of the Work, except so much thereof as may be retained under Articles 24 and 44.

### CHAPTER IV: SUBCONTRACTS AND ASSIGNMENTS

## **ARTICLE 17. SUBCONTRACTS**

- 17.1 The Contractor shall not make subcontracts totaling an amount more than the percentage of the total Contract price fixed in Schedule A of the General Conditions, without prior written permission from the Commissioner. All subcontracts made by the Contractor shall be in writing. No Work may be performed by a Subcontractor prior to the Contractor entering into a written subcontract with the Subcontractor and complying with the provisions of this Article 17.
- 17.2 Before making any subcontracts, the Contractor shall submit a written statement to the Commissioner giving the name and address of the proposed Subcontractor; the portion of the Work and materials which it is to perform and furnish; the cost of the subcontract; the VENDEX questionnaire if required; the proposed subcontract if requested by the Commissioner; and any other information tending to prove that the proposed Subcontractor has the necessary facilities, skill, integrity, past experience, and financial resources to perform the Work in accordance with the terms and conditions of this Contract.
- 17.3 In addition to the requirements in Article 17.2, Contractor is required to list the Subcontractor in the web based Subcontractor Reporting System through the City's Payee Information Portal (PIP), available at <a href="https://www.nyc.gov/pip.">www.nyc.gov/pip.</a> For each Subcontractor listed, Contractor is required to provide the following information: maximum contract value, description of Subcontractor's Work, start and end date of the subcontract and identification of the Subcontractor's industry. Thereafter, Contractor will be required to report in the system the payments made to each Subcontractor within 30 days of making the payment. If any of the required information changes throughout the Term of the Contract, Contractor will be required to revise the information in the system.

Failure of the Contractor to list a Subcontractor and/or to report Subcontractor payments in a timely fashion may result in the Commissioner declaring the Contractor in default of the Contract and will subject Contractor to liquidated damages in the amount of \$100 per day for each day that the Contractor fails to identify a Subcontractor along with the required information about the Subcontractor and/or fails to report payments to a Subcontractor, beyond the time frames set forth herein or in the notice from the City. Article 15 shall govern the issue of liquidated damages.

- 17.4 If an approved **Subcontractor** elects to subcontract any portion of its subcontract, the proposed sub-subcontract shall be submitted in the same manner as directed above.
- 17.5 The Commissioner will notify the Contractor in writing whether the proposed Subcontractor is approved. If the proposed Subcontractor is not approved, the Contractor may submit another proposed Subcontractor unless the Contractor decides to do the Work. No Subcontractor shall be permitted to enter or perform any work on the Site unless approved.
- 17.6 Before entering into any subcontract hereunder, the Contractor shall provide the proposed Subcontractor with a complete copy of this document and inform the proposed Subcontractor fully and completely of all provisions and requirements of this Contract relating either directly or indirectly to the Work to be performed and the materials to be furnished under such subcontract, and every such

<sup>&</sup>lt;sup>1</sup> In order to use the new system, a PIP account will be required. Detailed instructions on creating a PIP account and using the new system are also available at <a href="www.nyc.gov/pip">www.nyc.gov/pip</a>. Additional assistance with PIP may be obtained by emailing the Financial Information Services Agency Help Desk at <a href="mailto:pip@fisa.nyc.gov">pip@fisa.nyc.gov</a>.

Subcontractor shall expressly stipulate that all labor performed and materials furnished by the Subcontractor shall strictly comply with the requirements of this Contract.

- 17.7 Documents given to a prospective **Subcontractor** for the purpose of soliciting the **Subcontractor's** bid shall include either a copy of the bid cover or a separate information sheet setting forth the **Project** name, the **Contract** number (if available), the **Agency** (as noted in Article 2.1.6), and the **Project's** location.
- 17.8 The Commissioner's approval of a Subcontractor shall not relieve the Contractor of any of its responsibilities, duties, and liabilities hereunder. The Contractor shall be solely responsible to the City for the acts or defaults of its Subcontractor and of such Subcontractor's officers, agents, and employees, each of whom shall, for this purpose, be deemed to be the agent or employee of the Contractor to the extent of its subcontract.
- 17.9 If the Subcontractor fails to maintain the necessary facilities, skill, integrity, past experience, and financial resources (other than due to the Contractor's failure to make payments where required) to perform the Work in accordance with the terms and conditions of this Contract, the Contractor shall promptly notify the Commissioner and replace such Subcontractor with a newly approved Subcontractor in accordance with this Article 17.
- 17.10 The Contractor shall be responsible for ensuring that all Subcontractors performing Work at the Site maintain all insurance required by Law.
- 17.11 The Contractor shall promptly, upon request, file with the Engineer a conformed copy of the subcontract and its cost. The subcontract shall provide the following:
  - 17.11.1 Payment to Subcontractors: The agreement between the Contractor and its Subcontractor shall contain the same terms and conditions as to method of payment for Work, labor, and materials, and as to retained percentages, as are contained in this Contract.
  - 17.11.2 Prevailing Rate of Wages: The agreement between the Contractor and its Subcontractor shall include the prevailing wage rates and supplemental benefits to be paid in accordance with Labor Law Section 220.
  - 17.11.3 Section 6-123 of the Administrative Code: Pursuant to the requirements of Section 6-123 of the Administrative Code, every agreement between the Contractor and a Subcontractor in excess of fifty thousand (\$50,000) dollars shall include a provision that the Subcontractor shall not engage in any unlawful discriminatory practice as defined in Title VIII of the Administrative Code (Section 8-101 et seq.).
  - 17.11.4 All requirements required pursuant to federal and/or state grant agreement(s), if applicable to the Work.
- 17.12 The Commissioner may deduct from the amounts certified under this Contract to be due to the Contractor, the sum or sums due and owing from the Contractor to the Subcontractors according to the terms of the said subcontracts, and in case of dispute between the Contractor and its Subcontractor, or Subcontractors, as to the amount due and owing, the Commissioner may deduct and withhold from the amounts certified under this Contract to be due to the Contractor such sum or sums as may be claimed by such Subcontractor, or Subcontractors, in a sworn affidavit, to be due and owing until such time as such claim or claims shall have been finally resolved.

- 17.13 On contracts where performance bonds and payment bonds are executed, the Contractor shall include on each requisition for payment the following data: Subcontractor's name, value of the subcontract, total amount previously paid to Subcontractor for Work previously requisitioned, and the amount, including retainage, to be paid to the Subcontractor for Work included in the requisition.
- 17.14 On Contracts where performance bonds and payment bonds are not executed, the Contractor shall include with each requisition for payment submitted hereunder, a signed statement from each and every Subcontractor and/or Materialman for whom payment is requested in such requisition. Such signed statement shall be on the letterhead of the Subcontractor and/or Materialman for whom payment is requested and shall (i) verify that such Subcontractor and/or Materialman has been paid in full for all Work performed and/or material supplied to date, exclusive of any amount retained and any amount included on the current requisition, and (ii) state the total amount of retainage to date, exclusive of any amount retained on the current requisition.

## **ARTICLE 18. ASSIGNMENTS**

- 18.1 The Contractor shall not assign, transfer, convey or otherwise dispose of this Contract, or the right to execute it, or the right, title or interest in or to it or any part thereof, or assign, by power of attorney or otherwise any of the monies due or to become due under this Contract, unless the previous written consent of the Commissioner shall first be obtained thereto, and the giving of any such consent to a particular assignment shall not dispense with the necessity of such consent to any further or other assignments.
- 18.2 Such assignment, transfer, conveyance or other disposition of this Contract shall not be valid until filed in the office of the Commissioner and the Comptroller, with the written consent of the Commissioner endorsed thereon or attached thereto.
- 18.3 Failure to obtain the previous written consent of the Commissioner to such an assignment, transfer, conveyance or other disposition, may result in the revocation and annulment of this Contract. The City shall thereupon be relieved and discharged from any further liability to the Contractor, its assignees, transferees or sublessees, who shall forfeit and lose all monies therefor earned under the Contract, except so much as may be required to pay the Contractor's employees.
- 18.4 The provisions of this clause shall not hinder, prevent, or affect an assignment by the Contractor for the benefit of its creditors made pursuant to the Laws of the State of New York.
- 18.5 This **Contract** may be assigned by the **City** to any corporation, agency or instrumentality having authority to accept such assignment.

## CHAPTER V: CONTRACTOR'S SECURITY AND GUARANTEE

## **ARTICLE 19. SECURITY DEPOSIT**

19.1 If performance and payment bonds are required, the City shall retain the bid security to ensure that the successful bidder executes the Contract and furnishes the required payment and performance security within ten (10) Days after notice of the award of the Contract. If the successful bidder fails to execute the Contract and furnish the required payment and performance security, the City shall retain such bid security as set forth in the Information for Bidders. If the successful bidder executes the

Contract and furnishes the required payment and performance security, the City shall return the bid security within a reasonable time after the furnishing of such bonds and execution of the Contract by the City.

- 19.2 If performance and payment bonds are not required, the bid security shall be retained by the City as security for the Contractor's faithful performance of the Contract. If partial payments are provided, the bid security will be returned to the Contractor after the sum retained under Article 21 equals the amount of the bid security, subject to other provisions of this Contract. If partial payments are not provided, the bid security will be released when final payment is certified by the City for payment.
- 19.3 If the Contractor is declared in default under Article 48 prior to the return of the deposit, or if any claim is made such as referred to in Article 23, the amount of such deposit, or so much thereof as the Comptroller may deem necessary, may be retained and then applied by the Comptroller:
  - 19.3.1 To compensate the City for any expense, loss or damage suffered or incurred by reason of or resulting from such default, including the cost of re-letting and liquidated damages; or
    - 19.3.2 To indemnify the City against any and all claims.

## ARTICLE 20. PAYMENT GUARANTEE

- 20.1 On Contracts where one hundred (100%) percent performance bonds and payment bonds are executed, this Article 20 does not apply.
- 20.2 In the event the terms of this Contract do not require the Contractor to provide a payment bond or where the Contract does not require a payment bond for one hundred (100%) percent of the Contract price, the City shall, in accordance with the terms of this Article 20, guarantee payment of all lawful claims for:
  - 20.2.1 Wages and compensation for labor performed and/or services rendered; and
  - 20.2.2 Materials, equipment, and supplies provided, whether incorporated into the Work or not, when demands have been filed with the City as provided hereinafter by any person, firm, or corporation which furnished labor, material, equipment, supplies, or any combination thereof, in connection with the Work performed hereunder (hereinafter referred to as the "beneficiary") at the direction of the City or the Contractor.
  - 20.3 The provisions of Article 20.2 are subject to the following limitations and conditions:
    - 20.3.1 If the Contractor provides a payment bond for a value that is less than one hundred (100%) percent of the value of the Contract Work, the payment bond provided by the Contractor shall be primary (and non-contributing) to the payment guarantee provided under this Article 20.
    - 20.3.2 The guarantee is made for the benefit of all beneficiaries as defined in Article 20.2 provided that those beneficiaries strictly adhere to the terms and conditions of Article 20.3.4 and 20.3.5.

- 20.3.3 Nothing in this Article 20 shall prevent a beneficiary providing labor, services or material for the Work from suing the Contractor for any amounts due and owing the beneficiary by the Contractor.
- 20.3.4 Every person who has furnished labor or material, to the Contractor or to a Subcontractor of the Contractor, in the prosecution of the Work and who has not been paid in full therefor before the expiration of a period of ninety (90) Days after the date on which the last of the labor was performed or material was furnished by him/her for which the claim is made, shall have the right to sue on this payment guarantee in his/her own name for the amount, or the balance thereof, unpaid at the time of commencement of the action; provided, however, that a person having a direct contractual relationship with a Subcontractor of the Contractor but no contractual relationship express or implied with the Contractor shall not have a right of action upon the guarantee unless he/she shall have given written notice to the Contractor within one hundred twenty (120) Days from the date on which the last of the labor was performed or the last of the material was furnished, for which his/her claim is made, stating with substantial accuracy the amount claimed and the name of the party to whom the material was furnished or for whom the labor was performed. The notice shall be served by delivering the same personally to the Contractor or by mailing the same by registered mail, postage prepaid, in an envelope addressed to the Contractor at any place where it maintains an office or conducts its business; provided, however, that where such notice is actually received by the Contractor by other means, such notice shall be deemed sufficient.
- 20.3.5 Except as provided in Labor Law Section 220-g, no action on this payment guarantee shall be commenced after the expiration of the one-year limitations period set forth in Section 137(4)(b) of the State Finance Law.
- 20.3.6 The Contractor shall promptly forward to the City any notice or demand received pursuant to Article 20.3.4. The Contractor shall inform the City of any defenses to the notice or demand and shall forward to the City any documents the City requests concerning the notice or demand.
- 20.3.7 All demands made against the City by a beneficiary of this payment guarantee shall be presented to the Engineer along with all written documentation concerning the demand which the Engineer deems reasonably appropriate or necessary, which may include, but shall not be limited to: the subcontract; any invoices presented to the Contractor for payment; the notarized statement of the beneficiary that the demand is due and payable, that a request for payment has been made of the Contractor and that the demand has not been paid by the Contractor within the time allowed for such payment by the subcontract; and copies of any correspondence between the beneficiary and the Contractor concerning such demand. The City shall notify the Contractor that a demand has been made. The Contractor shall inform the City of any defenses to the demand and shall forward to the City any documents the City requests concerning the demand.
- 20.3.8 The City shall make payment only if, after considering all defenses presented by the Contractor, it determines that the payment is due and owing to the beneficiary making the demand.
- 20.3.9 No beneficiary shall be entitled to interest from the City, or to any other costs, including, but not limited to, attorneys' fees, except to the extent required by State Finance Law Section 137.

- 20.4 Upon the receipt by the City of a demand pursuant to this Article 20, the City may withhold from any payment otherwise due and owing to the Contractor under this Contract an amount sufficient to satisfy the demand.
  - 20.4.1 In the event the City determines that the demand is valid, the City shall notify the Contractor of such determination and the amount thereof and direct the Contractor to immediately pay such amount to the beneficiary. In the event the Contractor, within seven (7) Days of receipt of such notification from the City, fails to pay the beneficiary, such failure shall constitute an automatic and irrevocable assignment of payment by the Contractor to the beneficiary for the amount of the demand determined by the City to be valid. The Contractor, without further notification or other process, hereby gives its unconditional consent to such assignment of payment to the beneficiary and authorizes the City, on its behalf, to take all necessary actions to implement such assignment of payment, including without limitation the execution of any instrument or documentation necessary to effectuate such assignment.
  - 20.4.2In the event that the amount otherwise due and owing to the Contractor by the City is insufficient to satisfy such demand, the City may, at its option, require payment from the Contractor of an amount sufficient to cover such demand and exercise any other right to require or recover payment which the City may have under Law or Contract.
  - 20.4.3 In the event the City determines that the demand is invalid, any amount withheld pending the City's review of such demand shall be paid to the Contractor; provided, however, no lien has been filed. In the event a claim or an action has been filed, the terms and conditions set forth in Article 23 shall apply. In the event a lien has been filed, the parties will be governed by the provisions of the Lien Law of the State of New York.
- 20.5 The provisions of this Article 20 shall not prevent the City and the Contractor from resolving disputes in accordance with the PPB Rules, where applicable.
- 20.6 In the event the City determines that the beneficiary is entitled to payment pursuant to this Article 20, such determination and any defenses and counterclaims raised by the Contractor shall be taken into account in evaluating the Contractor's performance.
- 20.7 Nothing in this Article 20 shall relieve the Contractor of the obligation to pay the claims of all persons with valid and lawful claims against the Contractor relating to the Work.
- 20.8 The Contractor shall not require any performance, payment or other bonds of any Subcontractor if this Contract does not require such bonds of the Contractor.
- 20.9 The payment guarantee made pursuant to this Article 20 shall be construed in a manner consistent with Section 137 of the State Finance Law and shall afford to persons furnishing labor or materials to the Contractor or its Subcontractors in the prosecution of the Work under this Contract all of the rights and remedies afforded to such persons by such section, including but not limited to, the right to commence an action against the City on the payment guarantee provided by this Article 20 within the one-year limitations period set forth in Section 137(4)(b).

## **ARTICLE 21. RETAINED PERCENTAGE**

21.1 If this Contract requires one hundred (100%) percent performance and payment security, then as further security for the faithful performance of this Contract, the Commissioner shall deduct, and

retain until the substantial completion of the Work, five (5%) percent of the value of Work certified for payment in each partial payment voucher.

- 21.2 If this Contract does not require one hundred (100%) percent performance and payment security and if the price for which this Contract was awarded does not exceed one million (\$1,000,000) dollars, then as further security for the faithful performance of this Contract, the Commissioner shall deduct, and retain until the substantial completion of the Work, five (5%) percent of the value of Work certified for payment in each partial payment voucher.
- 21.3 If this Contract does not require one hundred (100%) percent performance and payment security and if the price for which this Contract was awarded exceeds one million (\$1,000,000) dollars, then as further security for the faithful performance of this Contract, the Commissioner shall deduct, and retain until the substantial completion of the Work, up to ten (10%) percent of the value of Work certified for payment in each partial payment voucher. The percentage to be retained is set forth in Schedule A of the General Conditions.

## **ARTICLE 22. INSURANCE**

- 22.1 Types of Insurance: The Contractor shall procure and maintain the following types of insurance if, and as indicated, in Schedule A of the General Conditions (with the minimum limits and special conditions specified in Schedule A). Such insurance shall be maintained from the date the Contractor is required to provide Proof of Insurance pursuant to Article 22.3.1 through the date of completion of all required Work (including punch list work as certified in writing by the Resident Engineer), except for insurance required pursuant to Article 22.1.4, which may terminate upon Substantial Completion of the Contract. All insurance shall meet the requirements set forth in this Article 22. Wherever this Article requires that insurance coverage be "at least as broad" as a specified form (including all ISO forms), there is no obligation that the form itself be used, provided that the Contractor can demonstrate that the alternative form or endorsement contained in its policy provides coverage at least as broad as the specified form.
  - 22.1.1Commercial General Liability Insurance: The Contractor shall provide Commercial General Liability Insurance covering claims for property damage and/or bodily injury, including death, which may arise from any of the operations under this Contract. Coverage under this insurance shall be at least as broad as that provided by the latest edition of Insurance Services Office ("ISO") Form CG 0001. Such insurance shall be "occurrence" based rather than "claims-made" and include, without limitation, the following types of coverage: premises operations; products and completed operations; contractual liability (including the tort liability of another assumed in a contract); broad form property damage; independent contractors; explosion, collapse and underground (XCU); construction means and methods; and incidental malpractice. Such insurance shall contain a "per project" aggregate limit, as specified in Schedule A, that applies separately to operations under this Contract.
    - 22.1.1(a) Such Commercial General Liability Insurance shall name the City as an Additional Insured. Coverage for the City shall specifically include the City's officials and employees, be at least as broad as the latest edition of ISO Form CG 20 10 and provide completed operations coverage at least as broad as the latest edition of ISO Form CG 20 37.
    - 22.1.1(b) Such Commercial General Liability Insurance shall name all other entities designated as additional insureds in Schedule A but only for claims arising from the

Contractor's operations under this Contract, with coverage at least as broad as the latest edition of ISO Form CG 20 26.

- 22.1.1(c) If the **Work** requires a permit from the Department of Buildings pursuant to 1 RCNY Section 101-08, the **Contractor** shall provide Commercial General Liability Insurance with limits of at least those required by 1 RCNY section 101-08 or greater limits required by the Agency in accordance with Schedule A. If the **Work** does not require such a permit, the minimum limits shall be those provided for in Schedule A.
- 22.1.1(d) If any of the Work includes repair of a waterborne vessel owned by or to be delivered to the City, such Commercial General Liability shall include, or be endorsed to include, Ship Repairer's Legal Liability Coverage to protect against, without limitation, liability arising from navigation of such vessels prior to delivery to and acceptance by the City.
- 22.1.2 Workers' Compensation Insurance, Employers' Liability Insurance, and Disability Benefits Insurance: The **Contractor** shall provide, and shall cause its **Subcontractors** to provide, Workers Compensation Insurance, Employers' Liability Insurance, and Disability Benefits Insurance in accordance with the **Laws** of the State of New York on behalf of all employees providing services under this **Contract** (except for those employees, if any, for which the **Laws** require insurance only pursuant to Article 22.1.3).
- 22.1.3 United States Longshoremen's and Harbor Workers Act and/or Jones Act Insurance: If specified in Schedule A of the General Conditions or if required by **Law**, the **Contractor** shall provide insurance in accordance with the United States Longshoremen's and Harbor Workers Act and/or the Jones Act, on behalf of all qualifying employees providing services under this **Contract**.
- 22.1.4 Builders Risk Insurance: If specified in Schedule A of the General Conditions, the Contractor shall provide Builders Risk Insurance on a completed value form for the total value of the Work through Substantial Completion of the Work in its entirety. Such insurance shall be provided on an All Risk basis and include coverage, without limitation, for windstorm (including named windstorm), storm surge, flood and earth movement. Unless waived by the Commissioner, it shall include coverage for ordinance and law, demolition and increased costs of construction, debris removal, pollutant clean up and removal, and expediting costs. Such insurance shall cover, without limitation, (a) all buildings and/or structures involved in the Work, as well as temporary structures at the Site, and (b) any property that is intended to become a permanent part of such building or structure, whether such property is on the Site, in transit or in temporary storage. Policies shall name the Contractor as Named Insured and list the City as both an Additional Insured and a Loss Payee as its interest may appear.
  - 22.1.4(a) Policies of such insurance shall specify that, in the event a loss occurs at an occupied facility, occupancy of such facility is permitted without the consent of the issuing insurance company.
  - 22.1.4(b) Such insurance may be provided through an Installation Floater, at the Contractor's option, if it otherwise conforms with the requirements of this Article 22.1.4.
- 22.1.5 Commercial Automobile Liability Insurance: The Contractor shall provide Commercial Automobile Liability Insurance for liability arising out of ownership,

maintenance or use of any owned (if any), non-owned and hired vehicles to be used in connection with this Contract. Coverage shall be at least as broad as the latest edition of ISO Form CA0001. If vehicles are used for transporting hazardous materials, the Automobile Liability Insurance shall be endorsed to provide pollution liability broadened coverage for covered vehicles (endorsement CA 99 48) as well as proof of MCS 90.

22.1.6 Contractors Pollution Liability Insurance: If specified in Schedule A of the General Conditions, the Contractor shall maintain, or cause the Subcontractor doing such Work to maintain, Contractors Pollution Liability Insurance covering bodily injury and property damage. Such insurance shall provide coverage for actual, alleged or threatened emission, discharge, dispersal, seepage, release or escape of pollutants (including asbestos), including any loss, cost or expense incurred as a result of any cleanup of pollutants (including asbestos) or in the investigation, settlement or defense of any claim, action, or proceedings arising from the operations under this Contract. Such insurance shall be in the Contractor's name and list the City as an Additional Insured and any other entity specified in Schedule A. Coverage shall include, without limitation, (a) loss of use of damaged property or of property that has not been physically injured, (b) transportation, and (c) nonowned disposal sites.

22.1.6(a) Coverage for the City as Additional Insured shall specifically include the City's officials and employees and be at least as broad as provided to the Contractor for this Project.

22.1.6(b) If such insurance is written on a claims-made policy, such policy shall have a retroactive date on or before the effective date of this Contract, and continuous coverage shall be maintained, or an extended discovery period exercised, for a period of not less than three (3) years from the time the Work under this Contract is completed.

#### 22.1.7 Marine Insurance:

22.1.7(a) Marine Protection and Indemnity Insurance: If specified in Schedule A of the General Conditions or if the Contractor engages in marine operations in the execution of any part of the Work, the Contractor shall maintain, or cause the Subcontractor doing such Work to maintain, Marine Protection and Indemnity Insurance with coverage at least as broad as Form SP-23. The insurance shall provide coverage for the Contractor or Subcontractor (whichever is doing this Work) and for the City (together with its officials and employees) and any other entity specified in Schedule A as an Additional Insured for bodily injury and property damage arising from marine operations under this Contract. Coverage shall include, without limitation, injury or death of crew members (if not fully provided through other insurance), removal of wreck, damage to piers, wharves and other fixed or floating objects and loss of or damage to any other vessel or craft, or to property on such other vessel or craft.

22.1.7(b) Hull and Machinery Insurance: If specified in Schedule A of the General Conditions or if the Contractor engages in marine operations in the execution of any part of the Work, the Contractor shall maintain, or cause the Subcontractor doing such Work to maintain, Hull and Machinery Insurance with coverage for the Contractor or Subcontractor (whichever is doing this Work) and for the City (together with its officials and employees) as Additional Insured at least as broad as the latest edition of American Institute Tug Form for all tugs used under this

Contract and Collision Liability at least as broad as the latest edition of American Institute Hull Clauses.

- 22.1.7(c) Marine Pollution Liability Insurance: If specified in Schedule A of the General Conditions or if the Contractor engages in marine operations in the execution of any part of the Work, the Contractor shall maintain, or cause the Subcontractor doing such Work to maintain, Marine Pollution Liability Insurance covering itself (or the Subcontractor doing such Work) as Named Insured and the City (together with its officials and employees) and any other entity specified in Schedule A as an Additional Insured. Coverage shall be at least as broad as that provided by the latest edition of Water Quality Insurance Syndicate Form and include, without limitation, liability arising from the discharge or substantial threat of a discharge of oil, or from the release or threatened release of a hazardous substance including injury to, or economic losses resulting from, the destruction of or damage to real property, personal property or natural resources.
- 22.1.8 The Contractor shall provide such other types of insurance, at such minimum limits and with such conditions, as are specified in Schedule A of the General Conditions.
- 22.2 General Requirements for Insurance Coverage and Policies:
  - 22.2.1 All required insurance policies shall be maintained with companies that may lawfully issue the required policy and have an A.M. Best rating of at least A-/VII or a Standard and Poor's rating of at least A, unless prior written approval is obtained from the City Corporation Counsel.
  - 22.2.2 The Contractor shall be solely responsible for the payment of all premiums for all required policies and all deductibles and self-insured retentions to which such policies are subject, whether or not the City is an insured under the policy.
  - 22.2.3 In his/her sole discretion, the Commissioner may, subject to the approval of the Comptroller and the City Corporation Counsel, accept Letters of Credit and/or custodial accounts in lieu of required insurance.
  - 22.2.4 The City's limits of coverage for all types of insurance required pursuant to Schedule A of the General Conditions shall be the greater of (i) the minimum limits set forth in Schedule A or (ii) the limits provided to the Contractor as Named Insured under all primary, excess, and umbrella policies of that type of coverage.
  - 22.2.5 The Contractor may satisfy its insurance obligations under this Article 22 through primary policies or a combination of primary and excess/umbrella policies, so long as all policies provide the scope of coverage required herein.
  - 22.2.6 Policies of insurance provided pursuant to this Article 22 shall be primary and noncontributing to any insurance or self-insurance maintained by the City.

#### 22.3 Proof of Insurance:

For all types of insurance required by Article 22.1 and Schedule A, except for insurance required by Articles 22.1.4 and 22.1.7, the Contractor shall file proof of insurance in accordance with this Article 22.3 within ten (10) Days of award. For insurance

33

provided pursuant to Articles 22.1.4 and 22.1.7, proof shall be filed by a date specified by the **Commissioner** or ten (10) **Days** prior to the commencement of the portion of the **Work** covered by such policy, whichever is earlier.

- 22.3.2 For Workers' Compensation Insurance provided pursuant to Article 22.1.2, the Contractor shall submit one of the following forms: C-105.2 Certificate of Workers' Compensation Insurance; U-26.3 State Insurance Fund Certificate of Workers' Compensation Insurance; Request for WC/DB Exemption (Form CE-200); equivalent or successor forms used by the New York State Workers' Compensation Board; or other proof of insurance in a form acceptable to the Commissioner. For Disability Benefits Insurance provided pursuant to Article 22.1.2, the Contractor shall submit DB-120.1 Certificate Of Insurance Coverage Under The NYS Disability Benefits Law, Request for WC/DB Exemption (Form CE-200); equivalent or successor forms used by the New York State Workers' Compensation Board; or other proof of insurance in a form acceptable to the Commissioner. ACORD forms are not acceptable.
- 22.3.3 For policies provided pursuant to all of Article 22.1 other than Article 22.1.2, the Contractor shall submit one or more Certificates of Insurance on forms acceptable to the Commissioner. All such Certificates of Insurance shall certify (a) the issuance and effectiveness of such policies of insurance, each with the specified minimum limits (b) for insurance secured pursuant to Article 22.1.1 that the City and any other entity specified in Schedule A is an Additional Insured thereunder; (c) in the event insurance is required pursuant to Article 22.1.6 and/or Article 22.1.7, that the City is an Additional Insured thereunder; (d) the company code issued to the insurance company by the National Association of Insurance Commissioners (the NAIC number); and (e) the number assigned to the Contract by the City. All such Certificates of Insurance shall be accompanied by either a duly executed "Certification by Insurance Broker or Agent" in the form contained in Part III of Schedule A or copies of all policies referenced in such Certificate of Insurance as certified by an authorized representative of the issuing insurance carrier. If any policy is not available at the time of submission, certified binders may be submitted until such time as the policy is available, at which time a certified copy of the policy shall be submitted.
- 22.3.4 Documentation confirming renewals of insurance shall be submitted to the **Commissioner** prior to the expiration date of coverage of policies required under this **Contract**. Such proofs of insurance shall comply with the requirements of Articles 22.3.2 and 22.3.3.
- 22.3.5 The Contractor shall be obligated to provide the City with a copy of any policy of insurance provided pursuant to this Article 22 upon the demand for such policy by the Commissioner or the City Corporation Counsel.

#### 22.4 Operations of the Contractor:

- 22.4.1 The Contractor shall not commence the Work unless and until all required certificates have been submitted to and accepted by the Commissioner. Acceptance by the Commissioner of a certificate does not excuse the Contractor from securing insurance consistent with all provisions of this Article 22 or of any liability arising from its failure to do so.
- 22.4.2 The Contractor shall be responsible for providing continuous insurance coverage in the manner, form, and limits required by this Contract and shall be authorized to perform Work only during the effective period of all required coverage.

- 22.4.3 In the event that any of the required insurance policies lapse, are revoked, suspended or otherwise terminated, for whatever cause, the Contractor shall immediately stop all Work, and shall not recommence Work until authorized in writing to do so by the Commissioner. Upon quitting the Site, except as otherwise directed by the Commissioner, the Contractor shall leave all plant, materials, equipment, tools, and supplies on the Site. Contract time shall continue to run during such periods and no extensions of time will be granted. The Commissioner may also declare the Contractor in default for failure to maintain required insurance.
- 22.4.4 In the event the Contractor receives notice, from an insurance company or other person, that any insurance policy required under this Article 22 shall be cancelled or terminated (or has been cancelled or terminated) for any reason, the Contractor shall immediately forward a copy of such notice to both the Commissioner and the New York City Comptroller, attn: Office of Contract Administration, Municipal Building, One Centre Street, room 1005, New York, New York 10007. Notwithstanding the foregoing, the Contractor shall ensure that there is no interruption in any of the insurance coverage required under this Article 22.
- 22.4.5 Where notice of loss, damage, occurrence, accident, claim or suit is required under an insurance policy maintained in accordance with this Article 22, the Contractor shall notify in writing all insurance carriers that issued potentially responsive policies of any such event relating to any operations under this Contract (including notice to Commercial General Liability insurance carriers for events relating to the Contractor's own employees) no later than 20 days after such event. For any policy where the City is an Additional Insured, such notice shall expressly specify that "this notice is being given on behalf of the City of New York as Insured as well as the Named Insured." Such notice shall also contain the following information: the number of the insurance policy, the name of the named insured, the date and location of the damage, occurrence, or accident, and the identity of the persons or things injured, damaged or lost. The Contractor shall simultaneously send a copy of such notice to the City of New York c/o Insurance Claims Specialist, Affirmative Litigation Division, New York City Law Department, 100 Church Street, New York, New York 10007.
- 22.4.6 In the event of any loss, accident, claim, action, or other event that does or can give rise to a claim under any insurance policy required under this Article 22, the Contractor shall at all times fully cooperate with the City with regard to such potential or actual claim.
- 22.5 Subcontractor Insurance: In the event the Contractor requires any Subcontractor to procure insurance with regard to any operations under this Contract and requires such Subcontractor to name the Contractor as an Additional Insured thereunder, the Contractor shall ensure that the Subcontractor name the City, including its officials and employees, as an Additional Insured with coverage at least as broad as the most recent edition of ISO Form CG 20 26.
- 22.6 Wherever reference is made in Article 7 or this Article 22 to documents to be sent to the Commissioner (e.g., notices, filings, or submissions), such documents shall be sent to the address set forth in Schedule A of the General Conditions. In the event no address is set forth in Schedule A, such documents are to be sent to the Commissioner's address as provided elsewhere in this Contract.
- 22.7 Apart from damages or losses covered by insurance provided pursuant to Articles 22.1.2, 22.1.3, or 22.1.5, the **Contractor** waives all rights against the **City**, including its officials and employees, for any damages or losses that are covered under any insurance required under this Article 22 (whether or

not such insurance is actually procured or claims are paid thereunder) or any other insurance applicable to the operations of the Contractor and/or its employees, agents, or Subcontractors.

- 22.8 In the event the **Contractor** utilizes a self-insurance program to satisfy any of the requirements of this Article 22, the **Contractor** shall ensure that any such self-insurance program provides the **City** with all rights that would be provided by traditional insurance under this Article 22, including but not limited to the defense and indemnification obligations that insurers are required to undertake in liability policies.
- 22.9 Materiality/Non-Waiver: The Contractor's failure to secure policies in complete conformity with this Article 22, or to give an insurance company timely notice of any sort required in this Contract or to do anything else required by this Article 22 shall constitute a material breach of this Contract. Such breach shall not be waived or otherwise excused by any action or inaction by the City at any time.
- 22.10 Pursuant to General Municipal Law Section 108, this Contract shall be void and of no effect unless Contractor maintains Workers' Compensation Insurance for the term of this Contract to the extent required and in compliance with the New York State Workers' Compensation Law.
- 22.11 Other Remedies: Insurance coverage provided pursuant to this Article 22 or otherwise shall not relieve the **Contractor** of any liability under this **Contract**, nor shall it preclude the **City** from exercising any rights or taking such other actions available to it under any other provisions of this **Contract** or **Law**.

## ARTICLE 23. MONEY RETAINED AGAINST CLAIMS

- 23.1 If any claim shall be made by any person or entity (including Other Contractors with the City on this Project) against the City or against the Contractor and the City for any of the following:
  - (a) An alleged loss, damage, injury, theft or vandalism of any of the kinds referred to in Articles 7 and 12, plus the reasonable costs of defending the **City**, which in the opinion of the **Comptroller** may not be paid by an insurance company (for any reason whatsoever); or
  - (b) An infringement of copyrights, patents or use of patented articles, tools, etc., as referred to in Article 57; or
  - (c) Damage claimed to have been caused directly or indirectly by the failure of the Contractor to perform the Work in strict accordance with this Contract,

the amount of such claim, or so much thereof as the Comptroller may deem necessary, may be withheld by the Comptroller, as security against such claim, from any money due hereunder. The Comptroller, in his/her discretion, may permit the Contractor to substitute other satisfactory security in lieu of the monies so withheld.

23.2 If an action on such claim is timely commenced and the liability of the City, or the Contractor, or both, shall have been established therein by a final judgment of a court of competent jurisdiction, or if such claim shall have been admitted by the Contractor to be valid, the Comptroller shall pay such judgment or admitted claim out of the monies retained by the Comptroller under the provisions of this Article 23, and return the balance, if any, without interest, to the Contractor.

## **ARTICLE 24. MAINTENANCE AND GUARANTY**

- 24.1 The Contractor shall promptly repair, replace, restore or rebuild, as the Commissioner may determine, any finished Work in which defects of materials or workmanship may appear or to which damage may occur because of such defects, during the one (1) year period subsequent to the date of Substantial Completion (or use and occupancy in accordance with Article 16), except where other periods of maintenance and guaranty are provided for in Schedule A.
- 24.2 As security for the faithful performance of its obligations hereunder, the Contractor, upon filing its requisition for payment on Substantial Completion, shall deposit with the Commissioner a sum equal to one (1%) percent of the price (or the amount fixed in Schedule A of the General Conditions) in cash or certified check upon a state or national bank and trust company or a check of such bank and trust company signed by a duly authorized officer thereof and drawn to the order of the Comptroller, or obligations of the City, which the Comptroller may approve as of equal value with the sum so required.
- 24.3 In lieu of the above, the **Contractor** may make such security payment to the **City** by authorizing the **Commissioner** in writing to deduct the amount from the **Substantial Completion** payment which shall be deemed the deposit required above.
- 24.4 If the Contractor has faithfully performed all of its obligations hereunder the Commissioner shall so certify to the Comptroller within five (5) Days after the expiration of one (1) year from the date of Substantial Completion and acceptance of the Work or within thirty (30) Days after the expiration of the guarantee period fixed in the Specifications. The security payment shall be repaid to the Contractor without interest within thirty (30) Days after certification by the Commissioner to the Comptroller that the Contractor has faithfully performed all of its obligations hereunder.
- 24.5 Notice by the Commissioner to the Contractor to repair, replace, rebuild or restore such defective or damaged Work shall be timely, pursuant to this article, if given not later than ten (10) Days subsequent to the expiration of the one (1) year period or other periods provided for herein.
- 24.6 If the Contractor shall fail to repair, replace, rebuild or restore such defective or damaged Work promptly after receiving such notice, the Commissioner shall have the right to have the Work done by others in the same manner as provided for in the completion of a defaulted Contract, under Article 51.
- 24.7 If the security payment so deposited is insufficient to cover the cost of such Work, the Contractor shall be liable to pay such deficiency on demand by the Commissioner.
- 24.8 The Engineer's certificate setting forth the fair and reasonable cost of repairing, replacing, rebuilding or restoring any damaged or defective Work when performed by one other than the Contractor, shall be binding and conclusive upon the Contractor as to the amount thereof.
- 24.9 The Contractor shall obtain all manufacturers' warranties and guaranties of all equipment and materials required by this Contract in the name of the City and shall deliver same to the Commissioner. All of the City's rights and title and interest in and to said manufacturers' warranties and guaranties may be assigned by the City to any subsequent purchasers of such equipment and materials or lessees of the premises into which the equipment and materials have been installed.

## CHAPTER VI: CHANGES, EXTRA WORK, AND DOCUMENTATION OF CLAIM

## **ARTICLE 25. CHANGES**

- 25.1 Changes may be made to this Contract only as duly authorized in writing by the Commissioner in accordance with the Law and this Contract. All such changes, modifications, and amendments will become a part of the Contract. Work so ordered shall be performed by the Contractor.
- 25.2 Contract changes will be made only for Work necessary to complete the Work included in the original scope of the Contract and/or for non-material changes to the scope of the Contract. Changes are not permitted for any material alteration in the scope of Work in the Contract.
- 25.3 The Contractor shall be entitled to a price adjustment for Extra Work performed pursuant to a written change order. Adjustments to price shall be computed in one or more of the following ways:
  - 25.3.1 By applicable unit prices specified in the Contract; and/or
  - 25.3.2 By agreement of a fixed price; and/or
  - 25.3.3 By time and material records; and/or
  - 25.3.4 In any other manner approved by the CCPO.
- 25.4 All payments for change orders are subject to pre-audit by the Engineering Audit Officer and may be post-audited by the Comptroller and/or the Agency.

## ARTICLE 26. METHODS OF PAYMENT FOR OVERRUNS AND EXTRA WORK

- 26.1 Overrun of Unit Price Item: An overrun is any quantity of a unit price item which the **Contractor** is directed to provide which is in excess of one hundred twenty-five (125%) percent of the estimated quantity for that item set forth in the bid schedule.
  - 26.1.1For any unit price item, the Contractor will be paid at the unit price bid for any quantity up to one hundred twenty-five (125%) percent of the estimated quantity for that item set forth in the bid schedule. If during the progress of the Work, the actual quantity of any unit price item required to complete the Work approaches the estimated quantity for that item, and for any reason it appears that the actual quantity of any unit price item necessary to complete the Work will exceed the estimated quantity for that item by twenty-five (25%) percent, the Contractor shall immediately notify the Engineer of such anticipated overrun. The Contractor shall not be compensated for any quantity of a unit price item provided which is in excess of one hundred twenty-five (125%) percent of the estimated quantity for that item set forth in the bid schedule without written authorization from the Engineer.
  - 26.1.2 If the actual quantity of any unit price item necessary to complete the Work will exceed one hundred twenty five (125%) percent of the estimated quantity for that item set forth in the bid schedule, the City reserves the right and the Contractor agrees to negotiate a new unit price for such item. In no event shall such negotiated new unit price exceed the unit bid price. If the City and Contractor cannot agree on a new unit price, then the City shall order the Contractor and the Contractor agrees to provide additional quantities of

the item on the basis of time and material records for the actual and reasonable cost as determined under Article 26.2, but in no event at a unit price exceeding the unit price bid.

- 26.2 Extra Work: For Extra Work where payment is by agreement on a fixed price in accordance with Article 25.3.2, the price to be paid for such Extra Work shall be based on the fair and reasonable estimated cost of the items set forth below. For Extra Work where payment is based on time and material records in accordance with Article 25.3.3, the price to be paid for such Extra Work shall be the actual and reasonable cost of the items set forth below, calculated in accordance with the formula specified therein, if any.
  - 26.2.1 Necessary materials (including transportation to the Site); plus
  - 26.2.2 Necessary direct labor, including payroll taxes (subject to statutory wage caps) and supplemental benefits; plus
  - 26.2.3 Sales and personal property taxes, if any, required to be paid on materials not incorporated into such Extra Work; plus
  - Reasonable rental value of Contractor-owned (or Subcontractor-owned, as applicable), necessary plant and equipment other than Small Tools, plus fuel/energy costs. Except for fuel costs for pick-up trucks which shall be reimbursed based on a consumption of five (5) gallons per shift, fuel costs shall be reimbursed based on actual costs or, in the absence of auditable documentation, the following fuel consumption formula per operating hour: (.035) x (HP rating) x (Fuel cost/gallon). Reasonable rental value is defined as the lower of either seventy-five percent of the monthly prorated rental rates established in "The AED Green Book, Rental Rates and Specifications for Construction Equipment" published by Equipment Watch (the "Green Book"), or seventy-five percent of the monthly prorated rental rates established in the "Rental Rate Blue Book for Construction Equipment" published by Equipment Watch (the "Blue Book") (the applicable Blue Book rate being for rental only without the addition of any operational costs listed in the Blue Book). The reasonable rental value is deemed to be inclusive of all operating costs except for fuel/energy consumption and equipment operator's wages/costs. For multiple shift utilization, reimbursement shall be calculated as follows: first shift shall be seventy-five (75%) percent of such rental rates; second shift shall be sixty (60%) percent of the first shift rate; and third shift shall be forty (40%) percent of the first shift rate. Equipment on standby shall be reimbursed at one-third (1/3) the prorated monthly rental rate. Contractor-owned (or Subcontractor-owned, as applicable) equipment includes equipment from rental companies affiliated with or controlled by the Contractor (or Subcontractor, as applicable), as determined by the Commissioner. In establishing cost reimbursement for non-operating Contractor-owned (or Subcontractor-owned, as applicable) equipment (scaffolding, sheeting systems, road plates, etc.), the City may restrict reimbursement to a purchase-salvage/life cycle basis if less than the computed rental costs; plus
  - 26.2.5 Necessary installation and dismantling of such plant and equipment, including transportation to and from the **Site**, if any, provided that, in the case of non-Contractor-owned (or non-Subcontractor-owned, as applicable) equipment rented from a third party, the cost of installation and dismantling are not allowable if such costs are included in the rental rate; plus
  - 26.2.6 Necessary fees charged by governmental entities; plus

- 26.2.7 Necessary construction-related service fees charged by non-governmental entities, such as landfill tipping fees; plus
- 26.2.8 Reasonable rental costs of non-Contractor-owned (or non-Subcontractor-owned, as applicable) necessary plant and equipment other than Small Tools, plus fuel/energy costs. Except for fuel costs for pick-up trucks which shall be reimbursed based on a consumption of five (5) gallons per shift, fuel costs shall be reimbursed based on actual costs or, in the absence of auditable documentation, the following fuel consumption formula per hour of operation: (.035) x (HP rating) x (Fuel cost/gallon). In lieu of renting, the City reserves the right to direct the purchase of non-operating equipment (scaffolding, sheeting systems, road plates, etc.), with payment on a purchase-salvage/life cycle basis, if less than the projected rental costs; plus
- 26.2.9 Workers' Compensation Insurance, and any insurance coverage expressly required by the City for the performance of the Extra Work which is different than the types of insurance required by Article 22 and Schedule A of the General Conditions. The cost of Workers' Compensation Insurance is subject to applicable payroll limitation caps and shall be based upon the carrier's Manual Rate for such insurance derived from the applicable class Loss Cost ("LC") and carrier's Lost Cost Multiplier ("LCM") approved by the New York State Department of Financial Services, and with the exception of experience rating, rate modifiers as promulgated by the New York Compensation Insurance Rating Board ("NYCIRB"); plus
- 26.2.10 Additional costs incurred as a result of the Extra Work for performance and payment bonds; plus
- 26.2.11 Twelve percent (12%) percent of the total of items in Articles 26.2.1 through 26.2.5 as compensation for overhead, except that no percentage for overhead will be allowed on **Payroll Taxes** or on the premium portion of overtime pay or on sales and personal property taxes. Overhead shall include without limitation, all costs and expenses in connection with administration, management superintendence, small tools, and insurance required by Schedule A of the General Conditions other than Workers' Compensation Insurance; plus
- 26.2.12 Ten (10%) percent of the total of items in Articles 26.2.1 through 26.2.5, plus the items in Article 26.2.11, as compensation for profit, except that no percentage for profit will be allowed on **Payroll Taxes** or on the premium portion of overtime pay or on sales and personal property taxes; plus
- 26.2.13 Five (5%) percent of the total of items in Articles 26.2.6 through 26.2.10 as compensation for overhead and profit.
- 26.3 Where the Extra Work is performed in whole or in part by other than the Contractor's own forces pursuant to Article 26.2, the Contractor shall be paid, subject to pre-audit by the Engineering Audit Officer, the cost of such Work computed in accordance with Article 26.2 above, plus an additional allowance of five (5%) percent to cover the Contractor's overhead and profit.
- 26.4 Where a change is ordered, involving both Extra Work and omitted or reduced Contract Work, the Contract price shall be adjusted, subject to pre-audit by the EAO, in an amount based on the difference between the cost of such Extra Work and of the omitted or reduced Work.
- 26.5 Where the Contractor and the Commissioner can agree upon a fixed price for Extra Work in accordance with Article 25.3.2 or another method of payment for Extra Work in accordance with

Article 25.3.4, or for Extra Work ordered in connection with omitted Work, such method, subject to pre-audit by the EAO, may, at the option of the Commissioner, be substituted for the cost plus a percentage method provided in Article 26.2; provided, however, that if the Extra Work is performed by a Subcontractor, the Contractor shall not be entitled to receive more than an additional allowance of five (5%) percent for overhead and profit over the cost of such Subcontractor's Work as computed in accordance with Article 26.2.

## **ARTICLE 27. RESOLUTION OF DISPUTES**

- 27.1 All disputes between the City and the Contractor of the kind delineated in this Article 27.1 that arise under, or by virtue of, this Contract shall be finally resolved in accordance with the provisions of this Article 27 and the PPB Rules. This procedure for resolving all disputes of the kind delineated herein shall be the exclusive means of resolving any such disputes.
  - 27.1.1 This Article 27 shall not apply to disputes concerning matters dealt with in other sections of the **PPB** Rules, or to disputes involving patents, copyrights, trademarks, or trade secrets (as interpreted by the courts of New York State) relating to proprietary rights in computer software.
  - 27.1.2 This Article 27 shall apply only to disputes about the scope of Work delineated by the Contract, the interpretation of Contract documents, the amount to be paid for Extra Work or disputed work performed in connection with the Contract, the conformity of the Contractor's Work to the Contract, and the acceptability and quality of the Contractor's Work; such disputes arise when the Engineer, Resident Engineer, Engineering Audit Officer, or other designee of the Commissioner makes a determination with which the Contractor disagrees.
- 27.2 All determinations required by this Article 27 shall be made in writing clearly stated, with a reasoned explanation for the determination based on the information and evidence presented to the party making the determination. Failure to make such determination within the time required by this Article 27 shall be deemed a non-determination without prejudice that will allow application to the next level.
- 27.3 During such time as any dispute is being presented, heard, and considered pursuant to this Article 27, the Contract terms shall remain in force and the Contractor shall continue to perform Work as directed by the ACCO or the Engineer. Failure of the Contractor to continue Work as directed shall constitute a waiver by the Contractor of its claim.
  - 27.4 Presentation of Disputes to Commissioner.

Notice of Dispute and Agency Response. The Contractor shall present its dispute in writing ("Notice of Dispute") to the Commissioner within thirty (30) Days of receiving written notice of the determination or action that is the subject of the dispute. This notice requirement shall not be read to replace any other notice requirements contained in the Contract. The Notice of Dispute shall include all the facts, evidence, documents, or other basis upon which the Contractor relies in support of its position, as well as a detailed computation demonstrating how any amount of money claimed by the Contractor in the dispute was arrived at. Within thirty (30) Days after receipt of the detailed written submission comprising the complete Notice of Dispute, the Engineer, Resident Engineer, Engineering Audit Officer, or other designee of the Commissioner shall submit to the Commissioner all materials he or she deems pertinent to the dispute. Following initial submissions to the Commissioner, either party may demand of the other the production of any document or other material the demanding party believes may be relevant to the dispute. The requested party shall produce all relevant materials that are not otherwise

protected by a legal privilege recognized by the courts of New York State. Any question of relevancy shall be determined by the **Commissioner** whose decision shall be final. Willful failure of the **Contractor** to produce any requested material whose relevancy the **Contractor** has not disputed, or whose relevancy has been affirmatively determined, shall constitute a waiver by the **Contractor** of its claim.

- 27.4.1 Commissioner Inquiry. The Commissioner shall examine the material and may, in his or her discretion, convene an informal conference with the Contractor, the ACCO, and the Engineer, Resident Engineer, Engineering Audit Officer, or other designee of the Commissioner to resolve the issue by mutual consent prior to reaching a determination. The Commissioner may seek such technical or other expertise as he or she shall deem appropriate, including the use of neutral mediators, and require any such additional material from either or both parties as he or she deems fit. The Commissioner's ability to render, and the effect of, a decision hereunder shall not be impaired by any negotiations in connection with the dispute presented, whether or not the Commissioner participated therein. The Commissioner may or, at the request of any party to the dispute, shall compel the participation of any Other Contractor with a contract related to the Work of this Contract, and that Contractor shall be bound by the decision of the Commissioner. Any Other Contractor thus brought into the dispute resolution proceeding shall have the same rights and obligations under this Article 27 as the Contractor initiating the dispute.
- 27.4.2 Commissioner Determination. Within thirty (30) Days after the receipt of all materials and information, or such longer time as may be agreed to by the parties, the Commissioner shall make his or her determination and shall deliver or send a copy of such determination to the Contractor, the ACCO, and Engineer, Resident Engineer, Engineering Audit Officer, or other designee of the Commissioner, as applicable, together with a statement concerning how the decision may be appealed.
- 27.4.3 Finality of Commissioner's Decision. The Commissioner's decision shall be final and binding on all parties, unless presented to the Contract Dispute Resolution Board pursuant to this Article 27. The City may not take a petition to the Contract Dispute Resolution Board. However, should the Contractor take such a petition, the City may seek, and the Contract Dispute Resolution Board may render, a determination less favorable to the Contractor and more favorable to the City than the decision of the Commissioner.
- 27.5 Presentation of Dispute to the Comptroller. Before any dispute may be brought by the Contractor to the Contract Dispute Resolution Board, the Contractor must first present its claim to the Comptroller for his or her review, investigation, and possible adjustment.
  - 27.5.1 Time, Form, and Content of Notice. Within thirty (30) Days of its receipt of a decision by the Commissioner, the Contractor shall submit to the Comptroller and to the Commissioner a Notice of Claim regarding its dispute with the Agency. The Notice of Claim shall consist of (i) a brief written statement of the substance of the dispute, the amount of money, if any, claimed and the reason(s) the Contractor contends the dispute was wrongly decided by the Commissioner; (ii) a copy of the written decision of the Commissioner; and (iii) a copy of all materials submitted by the Contractor to the Agency, including the Notice of Dispute. The Contractor may not present to the Comptroller any material not presented to the Commissioner, except at the request of the Comptroller.

- 27.5.2 Response. Within thirty (30) Days of receipt of the Notice of Claim, the Agency shall make available to the Comptroller a copy of all material submitted by the Agency to the Commissioner in connection with the dispute. The Agency may not present to the Comptroller any material not presented to the Commissioner except at the request of the Comptroller.
- 27.5.3 Comptroller Investigation. The Comptroller may investigate the claim in dispute and, in the course of such investigation, may exercise all powers provided in Sections 7-201 and 7-203 of the Administrative Code. In addition, the Comptroller may demand of either party, and such party shall provide, whatever additional material the Comptroller deems pertinent to the claim, including original business records of the Contractor. Willful failure of the Contractor to produce within fifteen (15) Days any material requested by the Comptroller shall constitute a waiver by the Contractor of its claim. The Comptroller may also schedule an informal conference to be attended by the Contractor, Agency representatives, and any other personnel desired by the Comptroller.
- 27.5.4 Opportunity of Comptroller to Compromise or Adjust Claim. The Comptroller shall have forty-five (45) Days from his or her receipt of all materials referred to in Article 27.5.3 to investigate the disputed claim. The period for investigation and compromise may be further extended by agreement between the Contractor and the Comptroller, to a maximum of ninety (90) Days from the Comptroller's receipt of all materials. The Contractor may not present its petition to the Contract Dispute Resolution Board until the period for investigation and compromise delineated in this Article 27.5.4 has expired. In compromising or adjusting any claim hereunder, the Comptroller may not revise or disregard the terms of the Contract between the parties.
- 27.6 Contract Dispute Resolution Board. There shall be a Contract Dispute Resolution Board composed of:
  - 27.6.1 The chief administrative law judge of the Office of Administrative Trials and Hearings (OATH) or his/her designated OATH administrative law judge, who shall act as chairperson, and may adopt operational procedures and issue such orders consistent with this Article 27 as may be necessary in the execution of the Contract Dispute Resolution Board's functions, including, but not limited to, granting extensions of time to present or respond to submissions;
  - 27.6.2 The CCPO or his/her designee; any designee shall have the requisite background to consider and resolve the merits of the dispute and shall not have participated personally and substantially in the particular matter that is the subject of the dispute or report to anyone who so participated; and
  - 27.6.3 A person with appropriate expertise who is not an employee of the City. This person shall be selected by the presiding administrative law judge from a prequalified panel of individuals, established and administered by OATH with appropriate background to act as decision-makers in a dispute. Such individual may not have a contract or dispute with the City or be an officer or employee of any company or organization that does, or regularly represents persons, companies, or organizations having disputes with the City.
- 27.7 Petition to the Contract Dispute Resolution Board. In the event the claim has not been settled or adjusted by the Comptroller within the period provided in this Article 27, the Contractor,

within thirty (30) Days thereafter, may petition the Contract Dispute Resolution Board to review the Commissioner's determination.

- 27.7.1 Form and Content of Petition by Contractor. The Contractor shall present its dispute to the Contract Dispute Resolution Board in the form of a petition, which shall include (i) a brief written statement of the substance of the dispute, the amount of money, if any, claimed, and the reason(s) the Contractor contends the dispute was wrongly decided by the Commissioner; (ii) a copy of the written Decision of the Commissioner, (iii) copies of all materials submitted by the Contractor to the Agency; (iv) a copy of the written decision of the Comptroller, if any, and (v) copies of all correspondence with, or written material submitted by the Contractor, to the Comptroller. The Contractor shall concurrently submit four (4) complete sets of the Petition: one set to the City Corporation Counsel (Attn: Commercial and Real Estate Litigation Division) and three (3) sets to the Contract Dispute Resolution Board at OATH's offices with proof of service on the City Corporation Counsel. In addition, the Contractor shall submit a copy of the written statement of the substance of the dispute, cited in (i) above, to both the Commissioner and the Comptroller.
- 27.7.2 Agency Response. Within thirty (30) Days of its receipt of the Petition by the City Corporation Counsel, the Agency shall respond to the brief written statement of the Contractor and make available to the Contract Dispute Resolution Board all material it submitted to the Commissioner and Comptroller. Three (3) complete copies of the Agency response shall be provided to the Contract Dispute Resolution Board and one to the Contractor. Extensions of time for submittal of the Agency response shall be given as necessary upon a showing of good cause or, upon consent of the parties, for an initial period of up to thirty (30) Days.
- 27.7.3 Further Proceedings. The Contract Dispute Resolution Board shall permit the Contractor to present its case by submission of memoranda, briefs, and oral argument. The Contract Dispute Resolution Board shall also permit the Agency to present its case in response to the Contractor by submission of memoranda, briefs, and oral argument. If requested by the City Corporation Counsel, the Comptroller shall provide reasonable assistance in the preparation of the Agency's case. Neither the Contractor nor the Agency may support its case with any documentation or other material that was not considered by the Comptroller, unless requested by the Contract Dispute Resolution Board. The Contract Dispute Resolution Board, in its discretion, may seek such technical or other expert advice as it shall deem appropriate and may seek, on its own or upon application of a party, any such additional material from any party as it deems fit. The Contract Dispute Resolution Board, in its discretion, may combine more than one dispute between the parties for concurrent resolution.
- 27.7.4 Contract Dispute Resolution Board Determination. Within forty-five (45) Days of the conclusion of all written submissions and oral arguments, the Contract Dispute Resolution Board shall render a written decision resolving the dispute. In an unusually complex case, the Contract Dispute Resolution Board may render its decision in a longer period, not to exceed ninety (90) Days, and shall so advise the parties at the commencement of this period. The Contract Dispute Resolution Board's decision must be consistent with the terms of the Contract. Decisions of the Contract Dispute Resolution Board shall only resolve matters before the Contract Dispute Resolution Board and shall not have precedential effect with respect to matters not before the Contract Dispute Resolution Board.

- 27.7.5 Notification of Contract Dispute Resolution Board Decision. The Contract Dispute Resolution Board shall send a copy of its decision to the Contractor, the ACCO, the Engineer, the Comptroller, the City Corporation Counsel, the CCPO, and the PPB. A decision in favor of the Contractor shall be subject to the prompt payment provisions of the PPB Rules. The Required Payment Date shall be thirty (30) Days after the date the parties are formally notified of the Contract Dispute Resolution Board's decision.
- 27.7.6 Finality of Contract Dispute Resolution Board Decision. The Contract Dispute Resolution Board's decision shall be final and binding on all parties. Any party may seek review of the Contract Dispute Resolution Board's decision solely in the form of a challenge, filed within four (4) months of the date of the Contract Dispute Resolution Board's decision, in a court of competent jurisdiction of the State of New York, County of New York pursuant to Article 78 of the Civil Practice Law and Rules. Such review by the court shall be limited to the question of whether or not the Contract Dispute Resolution Board's decision was made in violation of lawful procedure, was affected by an error of Law, or was arbitrary and capricious or an abuse of discretion. No evidence or information shall be introduced or relied upon in such proceeding that was not presented to the Contract Dispute Resolution Board in accordance with this Article 27.
- Any termination, cancellation, or alleged breach of the Contract prior to or during the pendency of any proceedings pursuant to this Article 27 shall not affect or impair the ability of the Commissioner or Contract Dispute Resolution Board to make a binding and final decision pursuant to this Article 27.

# ARTICLE 28. RECORD KEEPING FOR EXTRA OR DISPUTED WORK OR WORK ON A TIME & MATERIALS BASIS

- 28.1 While the Contractor or any of its Subcontractors is performing Work on a time and material basis or Extra Work on a time and material basis ordered by the Commissioner under Article 25, or where the Contractor believes that it or any of its Subcontractors is performing Extra Work but a final determination by Agency has not been made, or the Contractor or any of its Subcontractors is performing disputed Work (whether on or off the Site), or complying with a determination or order under protest in accordance with Articles 11, 27, and 30, in each such case the Contractor shall furnish the Resident Engineer daily with three (3) copies of written statements signed by the Contractor's representative at the Site showing:
  - 28.1.1 The name, trade, and number of each worker employed on such Work or engaged in complying with such determination or order, the number of hours employed, and the character of the Work each is doing; and
  - 28.1.2 The nature and quantity of any materials, plant and equipment furnished or used in connection with the performance of such **Work** or compliance with such determination or order, and from whom purchased or rented.
- 28.2 A copy of such statement will be countersigned by the **Resident Engineer**, noting thereon any items not agreed to or questioned, and will be returned to the **Contractor** within two (2) **Days** after submission.
- 28.3 The Contractor and its Subcontractors, when required by the Commissioner, or the Comptroller, shall also produce for inspection, at the office of the Contractor or Subcontractor, any and all of its books, bid documents, financial statements, vouchers, records, daily job diaries and reports,

and cancelled checks, and any other documents relating to showing the nature and quantity of the labor, materials, plant and equipment actually used in the performance of such Work, or in complying with such determination or order, and the amounts expended therefor, and shall permit the Commissioner and the Comptroller to make such extracts therefrom, or copies thereof, as they or either of them may desire.

- 28.4 In connection with the examination provided for herein, the Commissioner, upon demand therefor, will produce for inspection by the Contractor such records as the Agency may have with respect to such Extra Work or disputed Work performed under protest pursuant to order of the Commissioner, except those records and reports which may have been prepared for the purpose of determining the accuracy and validity of the Contractor's claim.
- 28.5 Failure to comply strictly with these requirements shall constitute a waiver of any claim for extra compensation or damages on account of the performance of such **Work** or compliance with such determination or order.

## **ARTICLE 29. OMITTED WORK**

- 29.1 If any Contract Work in a lump sum Contract, or if any part of a lump sum item in a unit price, lump sum, or percentage-bid Contract is omitted by the Commissioner pursuant to Article 33, the Contract price, subject to audit by the EAO, shall be reduced by a pro rata portion of the lump sum bid amount based upon the percent of Work omitted subject to Article 29.4. For the purpose of determining the pro rata portion of the lump sum bid amount, the bid breakdown submitted in accordance with Article 41 shall be considered, but shall not be the determining factor.
- 29.2 If the whole of a lump sum item or units of any other item is so omitted by the **Commissioner** in a unit price, lump sum, or percentage-bid **Contract**, then no payment will be made therefor except as provided in Article 29.4.
- 29.3 For units that have been ordered but are only partially completed, the unit price shall be reduced by a pro rata portion of the unit price bid based upon the percentage of **Work** omitted subject to Article 29.4.
- 29.4 In the event the Contractor, with respect to any omitted Work, has purchased any non-cancelable material and/or equipment that is not capable of use except in the performance of this Contract and has been specifically fabricated for the sole purpose of this Contract, but not yet incorporated into the Work, the Contractor shall be paid for such material and/or equipment in accordance with Article 64.2.1(b); provided, however, such payment is contingent upon the Contractor's delivery of such material and/or equipment in acceptable condition to a location designated by the City.
- 29.5 The Contractor agrees to make no claim for damages or for loss of overhead and profit with regard to any omitted Work.

# ARTICLE 30. NOTICE AND DOCUMENTATION OF COSTS AND DAMAGES; PRODUCTION OF FINANCIAL RECORDS

30.1 If the Contractor shall claim to be sustaining damages by reason of any act or omission of the City or its agents, it shall submit to the Commissioner within forty-five (45) Days from the time such damages are first incurred, and every thirty (30) Days thereafter to the extent additional damages are being incurred for the same condition, verified statements of the details and the amounts of such

damages, together with documentary evidence of such damages. The Contractor may submit any of the above statements within such additional time as may be granted by the Commissioner in writing upon written request therefor. Failure of the Commissioner to respond in writing to a written request for additional time within thirty (30) Days shall be deemed a denial of the request. On failure of the Contractor to strictly comply with the foregoing provisions, such claims shall be deemed waived and no right to recover on such claims shall exist. Damages that the Contractor may claim in any action or dispute resolution procedure arising under or by reason of this Contract shall not be different from or in excess of the statements and documentation made pursuant to this Article 30. This Article 30.1 does not apply to claims submitted to the Commissioner pursuant to Article 11 or to claims disputing a determination under Article 27.

- 30.2 In addition to the foregoing statements, the Contractor shall, upon notice from the Commissioner, produce for examination at the Contractor's office, by the Engineer, Architect or Project Manager, all of its books of account, bills, invoices, payrolls, subcontracts, time books, daily reports, bank deposit books, bank statements, check books, and cancelled checks, showing all of its acts and transactions in connection with or relating to or arising by reason of this Contract, and submit itself and persons in its employment, for examination under oath by any person designated by the Commissioner or Comptroller to investigate claims made or disputes against the City under this Contract. At such examination, a duly authorized representative of the Contractor may be present.
- 30.3 In addition to the statements required under Article 28 and this Article 30, the Contractor and/or its Subcontractor shall, within thirty (30) Days upon notice from the Commissioner or Comptroller, produce for examination at the Contractor's and/or Subcontractor's office, by a representative of either the Commissioner or Comptroller, all of its books of account, bid documents, financial statements, accountant workpapers, bills, invoices, payrolls, subcontracts, time books, daily reports, bank deposit books, bank statements, check books, and cancelled checks, showing all of its acts and transactions in connection with or relating to or arising by reason of this Contract. Further, the Contractor and/or its Subcontractor shall submit any person in its employment, for examination under oath by any person designated by the Commissioner or Comptroller to investigate claims made or disputes against the City under this Contract. At such examination, a duly authorized representative of the Contractor may be present.
- 30.4 Unless the information and examination required under Article 30.3 is provided by the Contractor and/or its Subcontractor upon thirty (30) Days' notice from the Commissioner or Comptroller, or upon the Commissioner's or Comptroller's written authorization to extend the time to comply, the City shall be released from all claims arising under, relating to or by reason of this Contract, except for sums certified by the Commissioner to be due under the provisions of this Contract. It is further stipulated and agreed that no person has the power to waive any of the foregoing provisions and that in any action or dispute resolution procedure against the City to recover any sum in excess of the sums certified by the Commissioner to be due under or by reason of this Contract, the Contractor must allege in its complaint and prove, at trial or during such dispute resolution procedure, compliance with the provisions of this Article 30.
- 30.5 In addition, after the commencement of any action or dispute resolution procedure by the Contractor arising under or by reason of this Contract, the City shall have the right to require the Contractor to produce for examination under oath, up until the trial of the action or hearing before the Contract Dispute Resolution Board, the books and documents described in Article 30.3 and submit itself and all persons in its employ for examination under oath. If this Article 30 is not complied with as required, then the Contractor hereby consents to the dismissal of the action or dispute resolution procedure.

# CHAPTER VII: POWERS OF THE RESIDENT ENGINEER, THE ENGINEER OR ARCHITECT AND THE COMMISSIONER

## ARTICLE 31. THE RESIDENT ENGINEER

31.1 The **Resident Engineer** shall have the power to inspect, supervise, and control the performance of the **Work**, subject to review by the **Commissioner**. The **Resident Engineer** shall not, however, have the power to issue an **Extra Work** order, except as specifically designated in writing by the **Commissioner**.

## ARTICLE 32. THE ENGINEER OR ARCHITECT OR PROJECT MANAGER

- 32.1 The Engineer or Architect or Project Manager, in addition to those matters elsewhere herein delegated to the Engineer and expressly made subject to his/her determination, direction or approval, shall have the power, subject to review by the Commissioner:
  - 32.1.1 To determine the amount, quality, and location of the Work to be paid for hereunder; and
  - 32.1.2 To determine all questions in relation to the Work, to interpret the Contract Drawings, Specifications, and Addenda, and to resolve all patent inconsistencies or ambiguities therein; and
  - 32.1.3 To determine how the Work of this Contract shall be coordinated with Work of Other Contractors engaged simultaneously on this Project, including the power to suspend any part of the Work, but not the whole thereof; and
  - 32.1.4 To make minor changes in the Work as he/she deems necessary, provided such changes do not result in a net change in the cost to the City or to the Contractor of the Work to be done under the Contract; and
  - 32.1.5 To amplify the Contract Drawings, add explanatory information and furnish additional Specifications and drawings, consistent with this Contract.
- 32.2 The foregoing enumeration shall not imply any limitation upon the power of the Engineer or Architect or Project Manager, for it is the intent of this Contract that all of the Work shall generally be subject to his/her determination, direction, and approval, except where the determination, direction or approval of someone other than the Engineer or Architect or Project Manager is expressly called for herein.
- 32.3 The Engineer or Architect or Project Manager shall not, however, have the power to issue an Extra Work order, except as specifically designated in writing by the Commissioner.

## **ARTICLE 33. THE COMMISSIONER**

33.1 The **Commissioner**, in addition to those matters elsewhere herein expressly made subject to his/her determination, direction or approval, shall have the power:

- 33.1.1 To review and make determinations on any and all questions in relation to this **Contract** and its performance; and
- 33.1.2 To modify or change this Contract so as to require the performance of Extra Work (subject, however, to the limitations specified in Article 25) or the omission of Contract Work; and
- 33.1.3 To suspend the whole or any part of the Work whenever in his/her judgment such suspension is required:
  - 33.1.3(a) In the interest of the City generally; or
  - 33.1.3(b) To coordinate the Work of the various contractors engaged on this **Project** pursuant to the provisions of Article 12; or
  - 33.1.3(c) To expedite the completion of the entire **Project** even though the completion of this particular **Contract** may thereby be delayed.

## **ARTICLE 34. NO ESTOPPEL**

- 34.1 Neither the City nor any Agency, official, agent or employee thereof, shall be bound, precluded or estopped by any determination, decision, approval, order, letter, payment or certificate made or given under or in connection with this Contract by the City, the Commissioner, the Engineer, the Resident Engineer, or any other official, agent or employee of the City, either before or after the final completion and acceptance of the Work and payment therefor:
  - 34.1.1 From showing the true and correct classification, amount, quality or character of the Work actually done; or that any such determination, decision, order, letter, payment or certificate was untrue, incorrect or improperly made in any particular, or that the Work, or any part thereof, does not in fact conform to the requirements of this Contract; and
  - 34.1.2 From demanding and recovering from the Contractor any overpayment made to it, or such damages as the City may sustain by reason of the Contractor's failure to perform each and every part of its Contract.

## **CHAPTER VIII: LABOR PROVISIONS**

#### **ARTICLE 35. EMPLOYEES**

- 35.1 The Contractor and its Subcontractors shall not employ on the Work:
  - 35.1.1 Anyone who is not competent, faithful and skilled in the Work for which he/she shall be employed; and whenever the Commissioner shall inform the Contractor, in writing, that any employee is, in his/her opinion, incompetent, unfaithful or disobedient, that employee shall be discharged from the Work forthwith, and shall not again be employed upon it; or

- 35.1.2 Any labor, materials or means whose employment, or utilization during the course of this Contract, may tend to or in any way cause or result in strikes, work stoppages, delays, suspension of Work or similar troubles by workers employed by the Contractor or its Subcontractors, or by any of the trades working in or about the buildings and premises where Work is being performed under this Contract, or by Other Contractors or their Subcontractors pursuant to other contracts, or on any other building or premises owned or operated by the City, its Agencies, departments, boards or authorities. Any violation by the Contractor of this requirement may, upon certification of the Commissioner, be considered as proper and sufficient cause for declaring the Contractor to be in default, and for the City to take action against it as set forth in Chapter X of this Contract, or such other article of this Contract as the Commissioner may deem proper; or
- 35.1.3 In accordance with Section 220.3-e of the Labor Law of the State of New York (hereinafter "Labor Law"), the Contractor and its Subcontractors shall not employ on the Work any apprentice, unless he/she is a registered individual, under a bona fide program registered with the New York State Department of Labor. The allowable ratio of apprentices to journey-level workers in any craft classification shall not be greater than the ratio permitted to the Contractor as to its work force on any job under the registered program. Any employee listed on a payroll at an apprentice wage rate, who is not registered as above, shall be paid the wage rate determined by the Comptroller of the City for the classification of Work actually performed. The Contractor or Subcontractor will be required to furnish written evidence of the registration of its program and apprentices as well as all the appropriate ratios and wage rates, for the area of the construction prior to using any apprentices on the Contract Work.
- 35.2 If the total cost of the Work under this Contract is at least two hundred fifty thousand (\$250,000) dollars, all laborers, workers, and mechanics employed in the performance of the Contract on the public work site, either by the Contractor, Subcontractor or other person doing or contracting to do the whole or a part of the Work contemplated by the Contract, shall be certified prior to performing any Work as having successfully completed a course in construction safety and health approved by the United States Department of Labor's Occupational Safety and Health Administration that is at least ten (10) hours in duration.
- 35.3 In accordance with Local Law Nos. 30-2012 and 33-2012, codified at sections 6-132 and 12-113 of the Administrative Code, respectively,
  - 35.3.1 The Contractor shall not take an adverse personnel action with respect to an officer or employee in retaliation for such officer or employee making a report of information concerning conduct which such officer or employee knows or reasonably believes to involve corruption, criminal activity, conflict of interest, gross mismanagement or abuse of authority by any officer or employee relating to this Contract to (a) the Commissioner of the Department of Investigation, (b) a member of the New York City Council, the Public Advocate, or the Comptroller, or (c) the CCPO, ACCO, Agency head, or Commissioner.
  - 35.3.2 If any of the Contractor's officers or employees believes that he or she has been the subject of an adverse personnel action in violation of Article 35.3.1, he or she shall be entitled to bring a cause of action against the Contractor to recover all relief necessary to make him or her whole. Such relief may include but is not limited to: (a) an injunction to restrain continued retaliation, (b) reinstatement to the position such employee would have had but for the retaliation or to an equivalent position, (c) reinstatement of full fringe benefits and seniority rights, (d) payment of two times back

pay, plus interest, and (e) compensation for any special damages sustained as a result of the retaliation, including litigation costs and reasonable attorney's fees.

- 35.3.3 The Contractor shall post a notice provided by the City in a prominent and accessible place on any site where work pursuant to the Contract is performed that contains information about:
  - 35.3.3(a) how its employees can report to the New York City Department of Investigation allegations of fraud, false claims, criminality or corruption arising out of or in connection with the **Contract**; and
  - 35.3.3(b) the rights and remedies afforded to its employees under Administrative Code sections 7-805 (the New York City False Claims Act) and 12-113 (the Whistleblower Protection Expansion Act) for lawful acts taken in connection with the reporting of allegations of fraud, false claims, criminality or corruption in connection with the **Contract**.
- 35.3.4 For the purposes of this Article 35.3, "adverse personnel action" includes dismissal, demotion, suspension, disciplinary action, negative performance evaluation, any action resulting in loss of staff, office space, equipment or other benefit, failure to appoint, failure to promote, or any transfer or assignment or failure to transfer or assign against the wishes of the affected officer or employee.
- 35.3.5 This Article 35.3 is applicable to all of the Contractor's Subcontractors having subcontracts with a value in excess of \$100,000; accordingly, the Contractor shall include this rider in all subcontracts with a value a value in excess of \$100,000.
- 35.4 Article 35.3 is not applicable to this Contract if it is valued at \$100,000 or less. Articles 35.3.1, 35.3.2, 35.3.4, and 35.3.5 are not applicable to this Contract if it was solicited pursuant to a finding of an emergency.
  - 35.5 Paid Sick Leave Law.
    - 35.5.1 Introduction and General Provisions.
      - 35.5.1(a) The Earned Sick Time Act, also known as the Paid Sick Leave Law ("PSLL"), requires covered employees who annually perform more than 80 hours of work in New York City to be provided with paid sick time. Contractors of the City or of other governmental entities may be required to provide sick time pursuant to the PSLL.
      - 35.5.1(b) The PSLL became effective on April 1, 2014, and is codified at Title 20, Chapter 8, of the New York City Administrative Code. It is administered by the City's Department of Consumer Affairs ("DCA"); DCA's rules promulgated under the PSLL are codified at Chapter 7 of Title 6 of the Rules of the City of New York ("Rules").

<sup>&</sup>lt;sup>2</sup> Pursuant to the PSLL, if fewer than five employees work for the same employer, as determined pursuant to New York City Administrative Code § 20-912(g), such employer has the option of providing such employees uncompensated sick time.

- 35.5.1(c) The Contractor agrees to comply in all respects with the PSLL and the Rules, and as amended, if applicable, in the performance of this Contract. The Contractor further acknowledges that such compliance is a material term of this Contract and that failure to comply with the PSLL in performance of this Contract may result in its termination.
- 35.5.1(d) The Contractor must notify the Agency Chief Contracting Officer of the Agency with whom it is contracting in writing within ten (10) days of receipt of a complaint (whether oral or written) regarding the PSLL involving the performance of this Contract. Additionally, the Contractor must cooperate with DCA's education efforts and must comply with DCA's subpoenas and other document demands as set forth in the PSLL and Rules.
- 35.5.1(e) The PSLL is summarized below for the convenience of the Contractor. The Contractor is advised to review the PSLL and Rules in their entirety. On the website www.nyc.gov/PaidSickLeave there are links to the PSLL and the associated Rules as well as additional resources for employers, such as Frequently Asked Questions, timekeeping tools and model forms, and an event calendar of upcoming presentations and webinars at which the Contractor can get more information about how to comply with the PSLL. The Contractor acknowledges that it is responsible for compliance with the PSLL notwithstanding any inconsistent language contained herein.
- 35.5.2 Pursuant to the PSLL and the Rules: Applicability, Accrual, and Use.
  - 35.5.2(a) An employee who works within the City of New York for more than eighty hours in any consecutive 12-month period designated by the employer as its "calendar year" pursuant to the PSLL ("Year") must be provided sick time. Employers must provide a minimum of one hour of sick time for every 30 hours worked by an employee and compensation for such sick time must be provided at the greater of the employee's regular hourly rate or the minimum wage. Employers are not required to provide more than 40 hours of sick time to an employee in any Year.
  - 35.5.2(b) An employee has the right to determine how much sick time he or she will use, provided that employers may set a reasonable minimum increment for the use of sick time not to exceed four hours per **Day**. In addition, an employee may carry over up to 40 hours of unused sick time to the following Year, provided that no employer is required to allow the use of more than forty hours of sick time in a Year or carry over unused paid sick time if the employee is paid for such unused sick time and the employer provides the employee with at least the legally required amount of paid sick time for such employee for the immediately subsequent Year on the first **Day** of such Year.
  - 35.5.2(c) An employee entitled to sick time pursuant to the PSLL may use sick time for any of the following:
    - such employee's mental illness, physical illness, injury, or health condition
      or the care of such illness, injury, or condition or such employee's need for
      medical diagnosis or preventive medical care;
    - ii. such employee's care of a family member (an employee's child, spouse, domestic partner, parent, sibling, grandchild or grandparent, or the child or parent of an employee's spouse or domestic partner) who has a mental

- illness, physical illness, injury or health condition or who has a need for medical diagnosis or preventive medical care;
- iii. closure of such employee's place of business by order of a public official due to a public health emergency; or
- iv. such employee's need to care for a child whose school or childcare provider has been closed due to a public health emergency.
- 35.5.2(d) An employer must not require an employee, as a condition of taking sick time, to search for a replacement. However, an employer may require an employee to provide: reasonable notice of the need to use sick time; reasonable documentation that the use of sick time was needed for a reason above if for an absence of more than three consecutive work days; and/or written confirmation that an employee used sick time pursuant to the PSLL. However, an employer may not require documentation specifying the nature of a medical condition or otherwise require disclosure of the details of a medical condition as a condition of providing sick time and health information obtained solely due to an employee's use of sick time pursuant to the PSLL must be treated by the employer as confidential.
- 35.5.2(e) If an employer chooses to impose any permissible discretionary requirement as a condition of using sick time, it must provide to all employees a written policy containing those requirements, using a delivery method that reasonably ensures that employees receive the policy. If such employer has not provided its written policy, it may not deny sick time to an employee because of non-compliance with such a policy.
- 35.5.2(f) Sick time to which an employee is entitled must be paid no later than the payday for the next regular payroll period beginning after the sick time was used.
- 35.5.3 Exemptions and Exceptions. Notwithstanding the above, the PSLL does not apply to any of the following:
  - 35.5.3(a) an independent contractor who does not meet the definition of employee under section 190(2) of the New York State Labor Law;
  - 35.5.3(b) an employee covered by a valid collective bargaining agreement in effect on April 1, 2014, until the termination of such agreement;
  - 35.5.3(c) an employee in the construction or grocery industry covered by a valid collective bargaining agreement if the provisions of the PSLL are expressly waived in such collective bargaining agreement;
  - 35.5.3(d) an employee covered by another valid collective bargaining agreement if such provisions are expressly waived in such agreement and such agreement provides a benefit comparable to that provided by the PSLL for such employee;
  - 35.5.3(e) an audiologist, occupational therapist, physical therapist, or speech language pathologist who is licensed by the New York State Department of Education and who calls in for work assignments at will, determines his or her own schedule, has the ability to reject or accept any assignment referred to him or her, and is paid an average hourly wage that is at least four times the federal minimum wage;

- 35.5.3(f) an employee in a work study program under Section 2753 of Chapter 42 of the United States Code;
- 35.5.3(g) an employee whose work is compensated by a qualified scholarship program as that term is defined in the Internal Revenue Code, Section 117 of Chapter 20 of the United States Code; or
- 35.5.3(h) a participant in a Work Experience Program (WEP) under section 336-c of the New York State Social Services Law.
- 35.5.4 Retaliation Prohibited. An employer may not threaten or engage in retaliation against an employee for exercising or attempting in good faith to exercise any right provided by the PSLL. In addition, an employer may not interfere with any investigation, proceeding, or hearing pursuant to the PSLL.

### 35.5.5 Notice of Rights.

- 35.5.5(a) An employer must provide its employees with written notice of their rights pursuant to the PSLL. Such notice must be in English and the primary language spoken by an employee, provided that DCA has made available a translation into such language. Downloadable notices are available on DCA's website at http://www.nyc.gov/html/dca/html/law/PaidSickLeave.shtml.
- 35.5.5(b) Any person or entity that willfully violates these notice requirements is subject to a civil penalty in an amount not to exceed fifty dollars for each employee who was not given appropriate notice.
- 35.5.6 Records. An employer must retain records documenting its compliance with the PSLL for a period of at least three years, and must allow DCA to access such records in furtherance of an investigation related to an alleged violation of the PSLL.

### 35.5.7 Enforcement and Penalties.

- 35.5.7(a) Upon receiving a complaint alleging a violation of the PSLL, DCA has the right to investigate such complaint and attempt to resolve it through mediation. Within 30 **Days** of written notification of a complaint by DCA, or sooner in certain circumstances, the employer must provide DCA with a written response and such other information as DCA may request. If DCA believes that a violation of the PSLL has occurred, it has the right to issue a notice of violation to the employer.
- 35.5.7(b) DCA has the power to grant an employee or former employee all appropriate relief as set forth in New York City Administrative Code § 20-924(d). Such relief may include, among other remedies, treble damages for the wages that should have been paid, damages for unlawful retaliation, and damages and reinstatement for unlawful discharge. In addition, DCA may impose on an employer found to have violated the PSLL civil penalties not to exceed \$500 for a first violation, \$750 for a second violation within two years of the first violation, and \$1,000 for each succeeding violation within two years of the previous violation.
- 35.5.8 More Generous Polices and Other Legal Requirements. Nothing in the PSLL is intended to discourage, prohibit, diminish, or impair the adoption or retention of a more generous sick time policy, or the obligation of an employer to comply with any contract,

collective bargaining agreement, employment benefit plan or other agreement providing more generous sick time. The PSLL provides minimum requirements pertaining to sick time and does not preempt, limit or otherwise affect the applicability of any other law, regulation, rule, requirement, policy or standard that provides for greater accrual or use by employees of sick leave or time, whether paid or unpaid, or that extends other protections to employees. The PSLL may not be construed as creating or imposing any requirement in conflict with any federal or state law, rule or regulation.

35.6 HireNYC: Hiring and Reporting Requirements. This Article 35.6 applies to construction contracts of \$1,000,000 or more. The **Contractor** shall comply with the requirements of Articles 35.6.1-35.6.5 for all non-trades jobs (e.g., for an administrative position arising out of **Work** ant located in New York City). The **Contractor** shall reasonably cooperate with SBS and the **City** on specific outreach events, including "Hire-on-the-Spot" events, for the hiring of trades workers in connection with the **Work**. If provided elsewhere in this **Contract**, this **Contract** is subject to a project labor agreement.

35.6.1 Enrollment. The Contractor shall enroll with the HireNYC system, found at www.nyc.gov/sbs, within thirty (30) days after the registration of this Contract pursuant to Section 328 of the New York City Charter. The Contractor shall provide information about the business, designate a primary contact and say whether it intends to hire for any entry to mid-level job opportunities arising from this Contract and located in New York City, and, if so, the approximate start date of the first hire.

## 35.6.2 Job Posting Requirements.

35.6.2(a) Once enrolled in HireNYC, the Contractor agrees to update the HireNYC portal with all entry to mid-level job opportunities arising from this Contract and located in New York City, if any, which shall be defined as jobs requiring no more than an associate degree, as provided by the New York State Department of Labor (see Column F of https://labor.ny.gov/stats/2012-2022- NYS-Employment-Prospects.xls). The information to be updated includes the types of entry and mid-level positions made available from the work arising from the Contract and located in New York City, the number of positions, the anticipated schedule of initiating the hiring process for these positions, and the contact information for the Contractor's representative charged with overseeing hiring. The Contractor must update the HireNYC portal with any hiring needs arising from the contract and located in New York City, and the requirements of the jobs to be filled, no less than three weeks prior to the intended first day of employment for each new position, except with the permission of SBS, not to be unreasonably withheld, and must also update the HireNYC portal as set forth below.

35.6.2(b) After enrollment through HireNYC and submission of relevant information, SBS will work with the **Contractor** to develop a recruitment plan which will outline the candidate screening process, and will provide clear instructions as to when, where, and how interviews will take place. HireNYC will screen applicants based on employer requirements and refer applicants whom it believes are qualified to the **Contractor** for interviews. The **Contractor** must interview referred applicants whom it believes are qualified.

35.6.2(c) After completing an interview of a candidate referred by HireNYC, the Contractor must provide feedback via the portal within twenty (20) business days to indicate which candidates were interviewed and hired, if any. In addition, the Contractor shall provide the start date of new hires, and additional information

reasonably related to such hires, within twenty (20) business days after the start date. In the event the **Contractor** does not have any job openings covered by this Rider in any given year, the **Contractor** shall be required to provide an annual update to HireNYC to that effect. For this purpose, the reporting year shall run from the date of the registration of the **Contract** pursuant to Charter section 328 and each anniversary date.

35.6.2(d) These requirements do not limit the **Contractor's** ability to assess the qualifications of prospective workers, and to make final hiring and retention decisions. No provision of this Article 35.6 shall be interpreted so as to require the **Contractor** to employ any particular worker.

35.6.2(e) In addition, the provisions of this Article 35.6 shall not apply to positions that the **Contractor** intends to fill with employees employed pursuant to the job retention provision of Section 22-505 of the Administrative Code of the City of New York. The **Contractor** shall not be required to report such openings with HireNYC. However, the **Contractor** shall enroll with the HireNYC system pursuant to Article 35.6.1, above, and, if such positions subsequently become open, then the remaining provisions of this Article 35.6 will apply.

35.6.3 Breach and Liquidated Damages. If the Contractor fails to comply with the terms of the ContrSact and this Article 35.6 (1) by not enrolling its business with HireNYC; (2) by not informing HireNYC, as required, of open positions; or (3) by failing to interview a qualified candidate, the Agency may assess liquidated damages in the amount of two-thousand five hundred dollars (\$2,500) per breach. For all other events of noncompliance with the terms of this Article 35.6, the Agency may assess liquidated damages in the amount of five hundred dollars (\$500) per breach. Furthermore, in the event the Contractor breaches the requirements of this Article 35.6 during the term of the Contract, the City may hold the Contractor in default of this Contract.

35.6.4 Audit Compliance. In addition to the auditing requirements set forth in other parts of the Contract, the Contractor shall permit SBS and the City to inspect any and all records concerning or relating to job openings or the hiring of individuals for work arising from the Contract and located in New York City. The Contractor shall permit an inspection within seven (7) business days of the request.

35.6.5 Other Reporting Requirements. The Contractor shall report to the City, on a monthly basis, all information reasonably requested by the City that is necessary for the City to comply with any reporting requirements imposed by Law, including any requirement that the City maintain a publicly accessible database. In addition, the Contractor agrees to comply with all reporting requirements imposed by Law, or as otherwise requested by the City.

35.6.6 Federal Hiring Requirements. If this Contract is federally funded (as indicated elsewhere in this Contract), the Contractor shall comply with all federal hiring requirements as may be set forth in this Contract, including, as applicable: (a) Section 3 of the HUD Act of 1968, which requires, to the greatest extent feasible, economic opportunities for 30 percent of new hires be given to low- and very low-income persons, particularly persons who are recipients of HUD assistance for housing and Executive Order 11246, which prohibits discrimination in employment due to race, color, religion, sex or national origin, and requires the implementation of goals for minority and female participation for work involving any construction trade.

## **ARTICLE 36. NO DISCRIMINATION**

- 36.1 The Contractor specifically agrees, as required by Labor Law Section 220-e, as amended, that:
  - 36.1.1 In the hiring of employees for the performance of Work under this Contract or any subcontract hereunder, neither the Contractor, Subcontractor, nor any person acting on behalf of such Contractor or Subcontractor, shall by reason of race, creed, color or national origin discriminate against any citizen of the State of New York who is qualified and available to perform the Work to which the employment relates;
  - 36.1.2 Neither the Contractor, Subcontractor, nor any person on its behalf shall, in any manner, discriminate against or intimidate any employee hired for the performance of Work under this Contract on account of race, creed, color or national origin;
  - 36.1.3 There may be deducted from the amount payable to the Contractor by the City under this Contract a penalty of fifty (\$50.00) dollars for each person for each Day during which such person was discriminated against or intimidated in violation of the provisions of this Contract; and
  - 36.1.4 This Contract may be cancelled or terminated by the City and all moneys due or to become due hereunder may be forfeited, for a second or any subsequent violation of the terms or conditions of this Article 36.
  - 36.1.5 This Article 36 covers all construction, alteration and repair of any public building or public work occurring in the State of New York and the manufacture, sale, and distribution of materials, equipment, and supplies to the extent that such operations are performed within the State of New York pursuant to this Contract.
- 36.2 The Contractor specifically agrees, as required by Section 6-108 of the Administrative Code, as amended, that:
  - 36.2.1 It shall be unlawful for any person engaged in the construction, alteration or repair of buildings or engaged in the construction or repair of streets or highways pursuant to a **Contract** with the **City** or engaged in the manufacture, sale or distribution of materials, equipment or supplies pursuant to a **Contract** with the **City** to refuse to employ or to refuse to continue in any employment any person on account of the race, color or creed of such person.
  - 36.2.2 It shall be unlawful for any person or any servant, agent or employee of any person, described in Article 36.1.2, to ask, indicate or transmit, orally or in writing, directly or indirectly, the race, color or creed or religious affiliation of any person employed or seeking employment from such person, firm or corporation.
  - 36.2.3 Breach of the foregoing provisions shall be deemed a violation of a material provision of this **Contract**.
  - 36.2.4 Any person, or the employee, manager or owner of or officer of such firm or corporation who shall violate any of the provisions of this Article 36.2 shall, upon

conviction thereof, be punished by a fine of not more than one hundred (\$100.00) dollars or by imprisonment for not more than thirty (30) **Days**, or both.

- 36.3 This Contract is subject to the requirements of Executive Order No. 50 (1980) ("E.O. 50"), as revised, and the rules and regulations promulgated thereunder. No contract will be awarded unless and until these requirements have been complied with in their entirety. By signing this Contract, the Contractor agrees that it:
  - 36.3.1 Will not engage in any unlawful discrimination against any employee or applicant for employment because of race, creed, color, national origin, sex, age, disability, marital status or sexual orientation with respect to all employment decisions including, but not limited to, recruitment, hiring, upgrading, demotion, downgrading, transfer, training, rates of pay or other forms of compensation, layoff, termination, and all other terms and conditions of employment; and
  - 36.3.2 Will not engage in any unlawful discrimination in the selection of **Subcontractors** on the basis of the owner's race, color, creed, national origin, sex, age, disability, marital status or sexual orientation; and
  - 36.3.3 Will state in all solicitations or advertisements for employees placed by or on behalf of the **Contractor** that all qualified applicants will receive consideration for employment without unlawful discrimination based on race, creed, color, national origin, sex, age, citizens status, disability, marital status, sexual orientation, or that it is an equal employment opportunity employer; and
  - 36.3.4 Will send to each labor organization or representative of workers with which it has a collective bargaining agreement or other contract or memorandum of understanding, written notification of its equal employment opportunity commitments under E.O. 50 and the rules and regulations promulgated thereunder; and
  - 36.3.5 Will furnish, before the award of the **Contract**, all information and reports, including an employment report, that are required by E.O. 50, the rules and regulations promulgated thereunder, and orders of the **City** Department of Business Services, Division of Labor Services (**DLS**) and will permit access to its books, records, and accounts by the **DLS** for the purposes of investigation to ascertain compliance with such rules, regulations, and orders.
- 36.4 The Contractor understands that in the event of its noncompliance with the nondiscrimination clauses of this Contract or with any of such rules, regulations, or orders, such noncompliance shall constitute a material breach of this Contract and noncompliance with E.O. 50 and the rules and regulations promulgated thereunder. After a hearing held pursuant to the rules of the DLS, the Director of the DLS may direct the Commissioner to impose any or all of the following sanctions:
  - 36.4.1 Disapproval of the Contractor; and/or
  - 36.4.2 Suspension or termination of the Contract; and/or
  - 36.4.3 Declaring the Contractor in default; and/or
  - 36.4.4 In lieu of any of the foregoing sanctions, the Director of the **DLS** may impose an employment program.

In addition to any actions taken under this Contract, failure to comply with E.O. 50 and the rules and regulations promulgated thereunder, in one or more instances, may result in a City Agency declaring the Contractor to be non-responsible in future procurements. The Contractor further agrees that it will refrain from entering into any Contract or Contract modification subject to E.O. 50 and the rules and regulations promulgated thereunder with a Subcontractor who is not in compliance with the requirements of E.O. 50 and the rules and regulations promulgated thereunder.

- 36.5 The Contractor specifically agrees, as required by Section 6-123 of the Administrative Code, that:
  - 36.5.1 The Contractor will not engage in any unlawful discriminatory practice in violation of Title 8 of the Administrative Code; and
  - 36.5.2 Any failure to comply with this Article 36.5 may subject the Contractor to the remedies set forth in Section 6-123 of the Administrative Code, including, where appropriate, sanctions such as withholding of payment, imposition of an employment program, finding the Contractor to be in default, cancellation of the Contract, or any other sanction or remedy provided by Law or Contract.

## ARTICLE 37. LABOR LAW REQUIREMENTS

- 37.1 The Contractor shall strictly comply with all applicable provisions of the Labor Law, as amended. Such compliance is a material term of this Contract.
- 37.2 The Contractor specifically agrees, as required by Labor Law Sections 220 and 220-d, as amended, that:
  - 37.2.1 Hours of Work: No laborer, worker, or mechanic in the employ of the Contractor, Subcontractor or other person doing or contracting to do the whole or a part of the Work contemplated by this Contract shall be permitted or required to work more than eight (8) hours in any one (1) Day, or more than five (5) Days in any one (1) week, except as provided in the Labor Law and in cases of extraordinary emergency including fire, flood, or danger to life or property, or in the case of national emergency when so proclaimed by the President of the United States of America.
  - 37.2.2 In situations in which there are not sufficient laborers, workers, and mechanics who may be employed to carry on expeditiously the Work contemplated by this Contract as a result of such restrictions upon the number of hours and Days of labor, and the immediate commencement or prosecution or completion without undue delay of the Work is necessary for the preservation of the Site and/or for the protection of the life and limb of the persons using the same, such laborers, workers, and mechanics shall be permitted or required to work more than eight (8) hours in any one (1) Day; or five (5) Days in any one (1) week; provided, however, that upon application of any Contractor, the Commissioner shall have first certified to the Commissioner of Labor of the State of New York (hereinafter "Commissioner of Labor") that such public Work is of an important nature and that a delay in carrying it to completion would result in serious disadvantage to the public; and provided, further, that such Commissioner of Labor shall have determined that such an emergency does in fact exist as provided in Labor Law Section 220.2.
  - 37.2.3 Failure of the Commissioner to make such a certification to the Commissioner of Labor shall not entitle the Contractor to damages for delay or for any cause whatsoever.

- 37.2.4 Prevailing Rate of Wages: The wages to be paid for a legal day's Work to laborers, workers, or mechanics employed upon the Work contemplated by this Contract or upon any materials to be used thereon shall not be less than the "prevailing rate of wage" as defined in Labor Law Section 220, and as fixed by the Comptroller in the attached Schedule of Wage Rates and in updated schedules thereof. The prevailing wage rates and supplemental benefits to be paid are those in effect at the time the Work is being performed.
- 37.2.5 Requests for interpretation or correction in the Information for Bidders includes all requests for clarification of the classification of trades to be employed in the performance of the Work under this Contract. In the event that a trade not listed in the Contract is in fact employed during the performance of this Contract, the Contractor shall be required to obtain from the Agency the prevailing wage rates and supplementary benefits for the trades used and to complete the performance of this Contract at the price at which the Contract was awarded.
- 37.2.6 Minimum Wages: Except for employees whose wage is required to be fixed pursuant to Labor Law Section 220, all persons employed by the **Contractor** and any **Subcontractor** in the manufacture or furnishing of the supplies, materials, or equipment, or the furnishing of work, labor, or services, used in the performance of this **Contract**, shall be paid, without subsequent deduction or rebate unless expressly authorized by **Law**, not less than the sum mandated by **Law**.
- 37.3 Working Conditions: No part of the **Work**, labor or services shall be performed or rendered by the **Contractor** in any plants, factories, buildings or surroundings or under working conditions which are unsanitary or hazardous or dangerous to the health and safety of employees engaged in the performance of this **Contract**. Compliance with the safety, sanitary, and factory inspection **Laws** of the state in which the **Work** is to be performed shall be prima facie evidence of compliance with this Article 37.3.
- 37.4 Prevailing Wage Enforcement: The Contractor agrees to pay for all costs incurred by the City in enforcing prevailing wage requirements, including the cost of any investigation conducted by or on behalf of the Agency or the Comptroller, where the City discovers a failure to comply with any of the requirements of this Article 37 by the Contractor or its Subcontractor(s). The Contractor also agrees that, should it fail or refuse to pay for any such investigation, the Agency is hereby authorized to deduct from a Contractor's account an amount equal to the cost of such investigation.
  - 37.4.1 The Labor Law Section 220 and Section 220-d, as amended, provide that this Contract shall be forfeited and no sum paid for any Work done hereunder on a second conviction for willfully paying less than:
    - 37.4.1(a) The stipulated prevailing wage scale as provided in Labor Law section 220, as amended, or
    - 37.4.1(b) The stipulated minimum hourly wage scale as provided in Labor Law section 220-d, as amended.
  - 37.4.2 For any breach or violation of either working conditions (Article 37.3) or minimum wages (Article 37.2.6) provisions, the party responsible therefor shall be liable to the City for liquidated damages, which may be withheld from any amounts due on any contracts with the City of such party responsible, or may be recovered in actions brought by the City

Corporation Counsel in the name of the City, in addition to damages for any other breach of this Contract, for a sum equal to the amount of any underpayment of wages due to any employee engaged in the performance of this Contract. In addition, the Commissioner shall have the right to cancel contracts and enter into other contracts for the completion of the original contract, with or without public letting, and the original Contractor shall be liable for any additional cost. All sums withheld or recovered as deductions, rebates, refunds, or underpayment of wages hereunder, shall be held in a special deposit account and shall be paid without interest, on order of the Comptroller, directly to the employees who have been paid less than minimum rates of pay as set forth herein and on whose account such sums were withheld or recovered, provided that no claims by employees for such payments shall be entertained unless made within two (2) years from the date of actual notice to the Contractor of the withholding or recovery of such sums by the City.

- 37.4.3 A determination by the Comptroller that a Contractor and/or its Subcontractor willfully violated Labor Law Section 220 will be forwarded to the City's five District Attorneys for review.
- 37.4.4 The Contractor's or Subcontractor's noncompliance with this Article 37.4 and Labor Law Section 220 may result in an unsatisfactory performance evaluation and the Comptroller may also find and determine that the Contractor or Subcontractor willfully violated the New York Labor Law.
  - 37.4.4(a) An unsatisfactory performance evaluation for noncompliance with this Article 37.4 may result in a determination that the **Contractor** is a non-responsible bidder on subsequent procurements with the **City** and thus a rejection of a future award of a contract with the **City**, as well as any other sanctions provided for by **Law**.
  - 37.4.4(b) Labor Law Section 220-b, as amended, provides that when two (2) final determinations have been rendered against a Contractor or Subcontractor within any consecutive six (6) year period determining that such Contractor or Subcontractor has willfully failed to pay the prevailing rate of wages or to provide supplements in accordance with the Labor Law and this Article 37.4, whether such failures were concurrent or consecutive and whether or not such final determinations concerning separate public works projects are rendered simultaneously, such Contractor or Subcontractor shall be ineligible to submit a bid on or be awarded any public works contract with the City for a period of five (5) years from the second final determination. If the final determination involves the falsification of payroll records or the kickback of wages or supplements, the Contractor or Subcontractor shall be ineligible to submit a bid on or be awarded any public works contract with the City for a period of five (5) years from the first final determination.
  - 37.4.4(c) Labor Law Section 220, as amended, provides that the **Contractor** or **Subcontractor** found to have violated this Article 37.4 may be directed to make payment of wages or supplements including interest found to be due, and the **Contractor** or **Subcontractor** may be directed to make payment of a further sum as a civil penalty in an amount not exceeding twenty-five (25%) percent of the total amount found to be due.
- 37.5 The Contractor and its Subcontractors shall within ten (10) Days after mailing of a Notice of Award or written order, post in prominent and conspicuous places in each and every plant, factory, building, and structure where employees of the Contractor and its Subcontractors engaged in the

performance of this Contract are employed, notices furnished by the City, in relation to prevailing wages and supplements, minimum wages, and other stipulations contained in Sections 220 and 220-h of the Labor Law, and the Contractor and its Subcontractors shall continue to keep such notices posted in such prominent and conspicuous places until Final Acceptance of the supplies, materials, equipment, or Work, labor, or services required to be furnished or rendered under this Contract.

37.6 The Contractor shall strictly comply with all of the provisions of Articles 37.6.1 through 37.6.5, and provide for all workers, laborers or mechanics in its employ, the following:

37.6.1 Notices Posted At Site: Post, in a location designated by the City, schedules of prevailing wages and supplements for this Project, a copy of all re-determinations of such schedules for the Project, the Workers' Compensation Law Section 51 notice, all other notices required by Law to be posted at the Site, the City notice that this Project is a public works project on which each worker is entitled to receive the prevailing wages and supplements for the occupation at which he or she is working, and all other notices which the City directs the Contractor to post. The Contractor shall provide a surface for such notices which is satisfactory to the City. The Contractor shall maintain and keep current such notices in a legible manner and shall replace any notice or schedule which is damaged, defaced, illegible or removed for any reason. The Contractor shall post such notices before commencing any Work on the Site and shall maintain such notices until all Work on the Site is complete; and

37.6.2 Daily Site Sign-in Sheets: Maintain daily Site sign-in sheets, and require that Subcontractors maintain daily Site sign-in sheets for its employees, which include blank spaces for an employee's name to be both printed and signed, job title, date started and Social Security number, the time the employee began work and the time the employee left work, until Final Acceptance of the supplies, materials, equipment, or Work, labor, or services to be furnished or rendered under this Contract unless exception is granted by the Comptroller upon application by the Agency. In the alternative, subject to the approval of the CCPO, the Contractor and Subcontractor may maintain an electronic or biometric sign-in system, which provides the information required by this Article 37.6.2; and

37.6.3 Individual Employee Information Notices: Distribute a notice to each worker, laborer or mechanic employed under this Contract, in a form provided by the Agency, that this **Project** is a public works project on which each worker, laborer or mechanic is entitled to receive the prevailing rate of wages and supplements for the occupation at which he or she is working. If the total cost of the Work under this Contract is at least two hundred fifty thousand (\$250,000) dollars, such notice shall also include a statement that each worker, laborer or mechanic must be certified prior to performing any Work as having successfully completed a course in construction safety and health approved by the United States Department of Labor's Occupational Safety and Health Administration that is at least ten (10) hours in duration. Such notice shall be distributed to each worker before he or she starts performing any Work of this Contract and with the first paycheck after July first of each year. "Worker, laborer or mechanic" includes employees of the Contractor and all Subcontractors and all employees of suppliers entering the Site. At the time of distribution, the Contractor shall have each worker, laborer or mechanic sign a statement, in a form provided by the Agency, certifying that the worker has received the notice required by this Article 37.6.3, which signed statement shall be maintained with the payroll records required by this Contract; and

37.6.3(a) The Contractor and each Subcontractor shall notify each worker, laborer or mechanic employed under this Contract in writing of the prevailing rate of

wages for their particular job classification. Such notification shall be given to every worker, laborer, and mechanic on their first pay stub and with every pay stub thereafter; and

- 37.6.4 Site Laminated Identification Badges: The Contractor shall provide laminated identification badges which include a photograph of the worker's, laborer's or mechanic's face and indicate the worker's, laborer's or mechanic's name, trade, employer's name, and employment starting date (month/day/year). Further, the Contractor shall require as a condition of employment on the Site, that each and every worker, laborer or mechanic wear the laminated identification badge at all times and that it may be seen by any representative of the City. The Commissioner may grant a written waiver from the requirement that the laminated identification badge include a photograph if the Contractor demonstrates that the identity of an individual wearing a laminated identification badge can be easily verified by another method; and
- 37.6.5 Language Other Than English Used On Site: Provide the ACCO notice when three (3) or more employees (worker and/or laborer and/or mechanic) on the Site, at any time, speak a language other than English. The ACCO will then provide the Contractor the notices described in Article 37.6.1 in that language or languages as may be required. The Contractor is responsible for all distributions under this Article 37; and
- 37.6.6 Provision of Records: The Contractor and Subcontractor(s) shall produce within five (5) Days on the Site of the Work and upon a written order of the Engineer, the Commissioner, the ACCO, the Agency EAO, or the Comptroller, such records as are required to be kept by this Article 37.6; and
- 37.6.7 The Contractor and Subcontractor(s) shall pay employees by check or direct deposit. If this Contract is for an amount greater than one million (\$1,000,000) dollars, checks issued by the Contractor to covered employees shall be generated by a payroll service or automated payroll system (an in-house system may be used if approved by the Agency). For any subcontract for an amount greater than seven hundred fifty thousand (\$750,000) dollars, checks issued by a Subcontractor to covered employees shall be generated by a payroll service or automated payroll system (an in-house system may be used if approved by the Agency); and
- 37.6.8 The failure of the Contractor or Subcontractor(s) to comply with the provisions of Articles 37.6.1 through 37.6.7 may result in the Commissioner declaring the Contractor in default and/or the withholding of payments otherwise due under the Contract.
- 37.7 The Contractor and its Subcontractors shall keep such employment and payroll records as are required by Section 220 of the Labor Law. The failure of the Contractor or Subcontractor(s) to comply with the provisions of this Article 37.7 may result in the Commissioner declaring the Contractor in default and/or the withholding of payments otherwise due under the Contract.
- 37.8 At the time the Contractor makes application for each partial payment and for final payment, the Contractor shall submit to the Commissioner a written payroll certification, in the form provided by this Contract, of compliance with the prevailing wage, minimum wage, and other provisions and stipulations required by Labor Law Section 220 and of compliance with the training requirements of Labor Law Section 220-h set forth in Article 35.2. This certification of compliance shall be a condition precedent to payment and no payment shall be made to the Contractor unless and until each such certification shall have been submitted to and received by the Commissioner.

- 37.9 This Contract is executed by the Contractor with the express warranty and representation that the Contractor is not disqualified under the provisions of Section 220 of the Labor Law from the award of the Contract.
- 37.10 Any breach or violation of any of the foregoing shall be deemed a breach or violation of a material provision of this **Contract**, and grounds for cancellation thereof by the City.

## **ARTICLE 38. PAYROLL REPORTS**

- 38.1 The Contractor and its Subcontractor(s) shall maintain on the Site during the performance of the Work the original payrolls or transcripts thereof which the Contractor and its Subcontractor(s) are required to maintain and shall submit such original payrolls or transcripts, subscribed and affirmed by it as true, within thirty (30) Days after issuance of its first payroll, and every thirty (30) Days thereafter, pursuant to Labor Law Section 220(3-a)(a)(iii). The Contractor and Subcontractor(s) shall submit such original payrolls or transcripts along with each and every payment requisition. If payment requisitions are not submitted at least once a month, the Contractor and its Subcontractor(s) shall submit original payrolls and transcripts both along with its payment requisitions and independently of its payment requisitions.
- 38.2 The Contractor shall maintain payrolls or transcripts thereof for six (6) years from the date of completion of the Work on this Contract. If such payrolls and transcripts are maintained outside of New York City after the completion of the Work and their production is required pursuant to this Article 38, the Contractor shall produce such records in New York City upon request by the City.
- 38.3 The Contractor and Subcontractor(s) shall comply with any written order, direction, or request made by the Engineer, the Commissioner, the ACCO, the Agency EAO, the Agency Labor Law Investigator(s), or the Comptroller, to provide to the requesting party any of the following information and/or records within five (5) Days of such written order, direction, or request:
  - 38.3.1 Such original payrolls or transcripts thereof subscribed and affirmed by it as true and the statements signed by each worker pursuant to this Chapter VIII; and/or
  - 38.3.2 Attendance sheets for each **Day** on which any employee of the **Contractor** and/or any of the **Subcontractor(s)** performed **Work** on the **Site**, which attendance sheet shall be in a form acceptable to the **Agency** and shall provide information acceptable to the **Agency** to identify each such employee; and/or
  - 38.3.3 Any other information to satisfy the Engineer, the Commissioner, the ACCO, the Agency EAO, the Agency Labor Law Investigator(s) or the Comptroller, that this Chapter VIII and the Labor Law, as to the hours of employment and prevailing rates of wages and/or supplemental benefits, are being observed.
- 38.4 The failure of the Contractor or Subcontractor(s) to comply with the provisions of Articles 38.1 and/or 38.2 may result in the Commissioner declaring the Contractor in default and/or the withholding of payments otherwise due under the Contract.

### **ARTICLE 39. DUST HAZARDS**

39.1 Should a harmful dust hazard be created in performing the Work of this Contract, for the elimination of which appliances or methods have been approved by the Board of Standards and Appeals

of the City of New York, such appliances and methods shall be installed, maintained, and effectively operated during the continuance of such harmful dust hazard. Failure to comply with this provision after notice shall make this **Contract** voidable at the sole discretion of the **City**.

### **CHAPTER IX: PARTIAL AND FINAL PAYMENTS**

## ARTICLE 40. CONTRACT PRICE

40.1 The City shall pay, and the Contractor agrees to accept, in full consideration for the Contractor's performance of the Work subject to the terms and conditions hereof, the lump sum price or unit prices for which this Contract was awarded, plus the amount required to be paid for any Extra Work ordered by the Commissioner under Article 25, less credit for any Work omitted pursuant to Article 29.

# ARTICLE 41. BID BREAKDOWN ON LUMP SUM

- 41.1 Within fifteen (15) Days after the commencement date specified in the Notice to Proceed or Order to Work, unless otherwise directed by the Resident Engineer, the Contractor shall submit to the Resident Engineer a breakdown of its bid price, or of lump sums bid for items of the Contract, showing the various operations to be performed under the Contract, as directed in the progress schedule required under Article 9, and the value of each of such operations, the total of such items to equal the lump sum price bid. Said breakdown must be approved in writing by the Resident Engineer.
- 41.2 No partial payment will be approved until the Contractor submits a bid breakdown that is acceptable to the Resident Engineer.
- 41.3 The Contractor shall also submit such other information relating to the bid breakdown as directed by the Resident Engineer. Thereafter, the breakdown may be used only for checking the Contractor's applications for partial payments hereunder, but shall not be binding upon the City, the Commissioner, or the Engineer for any purpose whatsoever.

### **ARTICLE 42. PARTIAL PAYMENTS**

- 42.1 From time to time as the Work progresses satisfactorily, but not more often than once each calendar month (except where the Commissioner approves in writing the submission of invoices on a more frequent basis and for invoices relating to Work performed pursuant to a change order), the Contractor may submit to the Engineer a requisition for a partial payment in the prescribed form, which shall contain an estimate of the quantity and the fair value of the Work done during the payment period.
- 42.2 Partial payments may be made for materials, fixtures, and equipment in advance of their actual incorporation in the Work, as the Commissioner may approve, and upon the terms and conditions set forth in the General Conditions.
- 42.3 The Contractor shall also submit to the Commissioner in connection with every application for partial payment a verified statement in the form prescribed by the Comptroller setting forth the information required under Labor Law Section 220-a.

42.4 Within thirty (30) **Days** after receipt of a satisfactory payment application, and within sixty (60) **Days** after receipt of a satisfactory payment application in relation to **Work** performed pursuant to a change order, the **Engineer** will prepare and certify, and the **Commissioner** will approve, a voucher for a partial payment in the amount of such approved estimate, less any and all deductions authorized to be made by the **Commissioner** under the terms of this **Contract** or by **Law**.

### **ARTICLE 43. PROMPT PAYMENT**

- 43.1 The Prompt Payment provisions of the **PPB** Rules in effect at the time of the bid will be applicable to payments made under this **Contract**. The provisions require the payment to the **Contractor** of interest on payments made after the required payment date, except as set forth in the **PPB** Rules.
- 43.2 The Contractor shall submit a proper invoice to receive payment, except where the Contract provides that the Contractor will be paid at predetermined intervals without having to submit an invoice for each scheduled payment.
  - 43.3 Determination of interest due will be made in accordance with the **PPB** Rules.
- 43.4 If the Contractor is paid interest, the proportionate share(s) of that interest shall be forwarded by the Contractor to its Subcontractor(s).
- 43.5 The Contractor shall pay each Subcontractor or Materialman not later than seven (7) Days after receipt of payment out of amounts paid to the Contractor by the City for Work performed by the Subcontractor or Materialman under this Contract.
  - 43.5.1 If Contractor fails to make any payment to any Subcontractor or Materialman within seven (7) Days after receipt of payment by the City pursuant to this Article 43.5, then the Contractor shall pay interest on amounts due to such Subcontractor or Materialman at the rate of interest in effect on the date such payment is made by the Contractor computed in accordance with Section 756-b (1)(b) of the New York General Business Law. Accrual of interest shall commence on the Day immediately following the expiration of the seventh Day following receipt of payment by the Contractor from the City and shall end on the date on which payment is made.
- 43.6 The Contractor shall include in each of its subcontracts a provision requiring each Subcontractor to make payment to each of its Subcontractors or Materialmen for Work performed under this Contract in the same manner and within the same time period set forth above.

#### ARTICLE 44. SUBSTANTIAL COMPLETION PAYMENT

- 44.1 The Contractor shall submit with the Substantial Completion requisition:
  - 44.1.1 A final verified statement of any pending Article 27 disputes in accordance with the **PPB** Rules and this **Contract** and any and all alleged claims against the **City**, in any way connected with or arising out of this **Contract** (including those as to which details may have been furnished pursuant to Articles 11, 27, 28, and 30) setting forth with respect to each such claim the total amount thereof, the various items of labor and materials included therein, and the alleged value of each item; and if the alleged claim be one for delay, the alleged cause of each such delay, the period or periods of time, giving the dates when the

Contractor claims the performance of the Work or a particular part thereof was delayed, and an itemized statement and breakdown of the amount claimed for each such delay.

44.1.1(a) With respect to each such claim, the Commissioner, the Comptroller and, in the event of litigation, the City Corporation Counsel shall have the same right to inspect, and to make extracts or copies of, the Contractor's books, vouchers, records, etc., as is referred to in Articles 11, 27, 28, and 30. Nothing contained in this Article 44.1.1(a) is intended to or shall relieve the Contractor from the obligation of complying strictly with Articles 11, 27, 28, and 30. The Contractor is warned that unless such claims are completely set forth as herein required, the Contractor upon acceptance of the Substantial Completion payment pursuant to this Article 44, will have waived any such claims.

# 44.1.2 A Final Approved Punch List.

- 44.1.3 Where required, a request for an extension of time to achieve Substantial Completion or final extension of time.
- 44.2 The Commissioner shall issue a voucher calling for payment of any part or all of the balance due for Work performed under the Contract, including monies retained under Article 21, less any and all deductions authorized to be made by the Commissioner, under this Contract or by Law, and less twice the amount the Commissioner considers necessary to ensure the completion of the balance of the Work by the Contractor. Such a payment shall be considered a partial and not a final payment. No Substantial Completion payment shall be made under this Article 44 where the Contractor failed to complete the Work within the time fixed for such completion in the Schedule A of the General Conditions, or within the time to which completion may have been extended, until an extension or extensions of time for the completion of Work have been acted upon pursuant to Article 13.
- 44.3 No further partial payments shall be made to the Contractor after Substantial Completion, except the Substantial Completion payment and payment pursuant to any Contractor's requisition that were properly filed with the Commissioner prior to the date of Substantial Completion; however, the Commissioner may grant a waiver for further partial payments after the date of Substantial Completion to permit payments for change order Work and/or release of retainage and deposits pursuant to Articles 21 and 24. Such waiver shall be in writing.
- 44.4 The Contractor acknowledges that nothing contained in this Article 44 is intended to or shall in any way diminish the force and effect of Article 13.

### ARTICLE 45. FINAL PAYMENT

45.1 After completion and Final Acceptance of the Work, the Contractor shall submit all required certificates and documents, together with a requisition for the balance claimed to be due under the Contract, less the amount authorized to be retained for maintenance under Article 24. Such submission shall be within 90 days of the date of the Commissioner's written determination of Final Acceptance, or within such additional time as may be granted by the Commissioner in writing. If the Contractor fails to submit all required certificates and documents within the time allowed, no payment of the balance claimed shall be made to the Contractor and the Contractor shall be deemed to have forfeited its right to payment of any balance claimed. A verified statement similar to that required in connection with applications for partial payments shall also be submitted to the Commissioner.

- 45.2 Amended Verified Statement of Claims: The Contractor shall also submit with the final requisition any amendments to the final verified statement of any pending dispute resolution procedures in accordance with the PPB Rules and this Contract and any and all alleged claims against the City, in any way connected with or arising out of this Contract (including those as to which details may have been furnished pursuant to Articles 11, 27, 28, and 30) that have occurred subsequent to Substantial Completion, setting forth with respect to each such claim the total amount thereof, the various items of labor and materials included therein, and the alleged value of each such item; and if the alleged claim be one for delay, the alleged cause of each such delay, the period or periods of time, giving the dates when the Contractor claims the performance of the Work or a particular part thereof was delayed, and an itemized statement and breakdown of the amount claimed for each such delay. With reference to each such claim, the Commissioner, the Comptroller and, in the event of litigation, the City Corporation Counsel shall have the same right to inspect, and to make extracts or copies of, the Contractor's books. vouchers, records, etc., as is referred to in Articles 11, 27, 28, and 30. Nothing contained in this Article 45.2, is intended to or shall relieve the Contractor from the obligation of complying strictly with Articles 11, 27, 28, and 30. The Contractor is warned that unless such claims are completely set forth as herein required, the Contractor, upon acceptance of the Final Payment pursuant to Article 46, will have waived any such claims.
- 45.3 Preparation of Final Voucher: Upon determining the balance due hereunder other than on account of claims, the **Engineer** will prepare and certify, for the Commissioner's approval, a voucher for final payment in that amount less any and all deductions authorized to be made by the **Commissioner** under this **Contract** or by **Law**. In the case of a lump sum **Contract**, the **Commissioner** shall certify the voucher for final payment within thirty (30) **Days** from the date of completion and acceptance of the **Work**, provided all requests for extensions of time have been acted upon.
  - 45.3.1 All prior certificates and vouchers upon which partial payments were made, being merely estimates made to enable the **Contractor** to prosecute the **Work** more advantageously, shall be subject to correction in the final voucher, and the certification of the **Engineer** thereon and the approval of the **Commissioner** thereof, shall be conditions precedent to the right of the **Contractor** to receive any money hereunder. Such final voucher shall be binding and conclusive upon the **Contractor**.
  - 45.3.2 Payment pursuant to such final voucher, less any deductions authorized to be made by the Commissioner under this Contract or by Law, shall constitute the final payment, and shall be made by the Comptroller within thirty (30) Days after the filing of such voucher in his/her office.
- 45.4 The Contractor acknowledges that nothing contained in this Article 45 is intended to or shall in any way diminish the force and effect of Article 13.

### ARTICLE 46. ACCEPTANCE OF FINAL PAYMENT

46.1 The acceptance by the Contractor, or by anyone claiming by or through it, of the final payment, whether such payment be made pursuant to any judgment of any court, or otherwise, shall constitute and operate as a release of the City from any and all claims of and liability to the Contractor for anything heretofore done or furnished for the Contractor relating to or arising out of this Contract and the Work done hereunder, and for any prior act, neglect or default on the part of the City or any of its officials, agents or employees, excepting only a claim against the City for the amounts deducted or retained in accordance with the terms and provisions of this Contract or by Law, and excepting any claims, not otherwise waived, or any pending dispute resolution procedures which are contained in the

verified statement filed with the Contractor's substantial and final requisitions pursuant to Articles 44 and 45.

- 46.2 The Contractor is warned that the execution by it of a release, in connection with the acceptance of the final payment, containing language purporting to reserve claims other than those herein specifically excepted from the operation of this Article 46, or those for amounts deducted by the Commissioner from the final requisition or from the final payment as certified by the Engineer and approved by the Commissioner, shall not be effective to reserve such claims, anything stated to the Contractor orally or in writing by any official, agent or employee of the City to the contrary notwithstanding.
- 46.3 Should the **Contractor** refuse to accept the final payment as tendered by the **Comptroller**, it shall constitute a waiver of any right to interest thereon.
- 46.4 The Contractor, however, shall not be barred by this Article 46 from commencing an action for breach of Contract to the extent permitted by Law and by the terms of the Contract for any claims that are contained in the verified statement filed with the Contractor's substantial and final requisitions pursuant to Articles 44 and 45 or that arose after submission of the final payment requisition, provided that a detailed and verified statement of claim is served upon the contracting Agency and Comptroller not later than forty (40) Days after the making of such final payment by electronic funds transfer (EFT) or the mailing of such final payment. The statement shall specify the items upon which the claim will be based and any such claim shall be limited to such items.

# ARTICLE 47. APPROVAL BY PUBLIC DESIGN COMMISSION

47.1 All works of art, including paintings, mural decorations, stained glass, statues, bas-reliefs, and other sculptures, monuments, fountains, arches, and other structures of a permanent character intended for ornament or commemoration, and every design of the same to be used in the performance of this Contract, and the design of all bridges, approaches, buildings, gates, fences, lamps, or structures to be erected, pursuant to the terms of this Contract, shall be submitted to the Art Commission, d/b/a the Public Design Commission of the City of New York, and shall be approved by the Public Design Commission prior to the erection or placing in position of the same. The final payment shall not become due or payable under this Contract unless and until the Public Design Commission shall certify that the design for the Work herein contracted for has been approved by the said Public Design Commission, and that the same has been executed in substantial accordance with the design so approved, pursuant to the provisions of Chapter 37, Section 854 of the City Charter, as amended.

## **CHAPTER X: CONTRACTOR'S DEFAULT**

# ARTICLE 48. COMMISSIONER'S RIGHT TO DECLARE CONTRACTOR IN DEFAULT

- 48.1 In addition to those instances specifically referred to in other Articles herein, the Commissioner shall have the right to declare the Contractor in default of this Contract if:
  - 48.1.1 The Contractor fails to commence Work when notified to do so by the Commissioner; or if
  - 48.1.2 The Contractor shall abandon the Work; or if

- 48.1.3 The Contractor shall refuse to proceed with the Work when and as directed by the Commissioner; or if
- 48.1.4 The Contractor shall, without just cause, reduce its working force to a number which, if maintained, would be insufficient, in the opinion of the Commissioner, to complete the Work in accordance with the progress schedule; or if
- 48.1.5 The Contractor shall fail or refuse to increase sufficiently such working force when ordered to do so by the Commissioner; or if
- 48.1.6 The Contractor shall sublet, assign, transfer, convert or otherwise dispose of this Contract other than as herein specified; or sell or assign a majority interest in the Contractor; or if
- 48.1.7 The Contractor fails to secure and maintain all required insurance; or if
- 48.1.8 A receiver or receivers are appointed to take charge of the Contractor's property or affairs; or if
- 48.1.9 The Commissioner shall be of the opinion that the Contractor is or has been unnecessarily or unreasonably or willfully delaying the performance and completion of the Work, or the award of necessary subcontracts, or the placing of necessary material and equipment orders; or if
- 48.1.10 The Commissioner shall be of the opinion that the Contractor is or has been willfully or in bad faith violating any of the provisions of this Contract; or if
- 48.1.11 The Commissioner shall be of the opinion that the Work cannot be completed within the time herein provided therefor or within the time to which such completion may have been extended; provided, however, that the impossibility of timely completion is, in the Commissioner's opinion, attributable to conditions within the Contractor's control; or if
- 48.1.12 The Work is not completed within the time herein provided therefor or within the time to which the Contractor may be entitled to have such completion extended; or if
- 48.1.13 Any statement or representation of the Contractor in the Contract or in any document submitted by the Contractor with respect to the Work, the Project, or the Contract (or for purposes of securing the Contract) was untrue or incorrect when made; or if
- 48.1.14 The Contractor or any of its officers, directors, partners, five (5%) percent shareholders, principals, or other persons substantially involved in its activities, commits any of the acts or omissions specified as the grounds for debarment in the PPB Rules.
- 48.2 Before the Commissioner shall exercise his/her right to declare the Contractor in default, the Commissioner shall give the Contractor an opportunity to be heard, upon not less than two (2) Days' notice.

# ARTICLE 49. EXERCISE OF THE RIGHT TO DECLARE DEFAULT

- 49.1 The right to declare the **Contractor** in default for any of the grounds specified or referred to in Article 48 shall be exercised by sending the **Contractor** a notice, signed by the **Commissioner**, setting forth the ground or grounds upon which such default is declared (hereinafter referred to as a "Notice of Default").
- 49.2 The Commissioner's determination that the Contractor is in default shall be conclusive, final, and binding on the parties and such a finding shall preclude the Contractor from commencing a plenary action for any damages relating to the Contract. If the Contractor protests the determination of the Commissioner, the Contractor may commence an action in a court of competent jurisdiction of the State of New York under Article 78 of the New York Civil Practice Law and Rules.

## ARTICLE 50. QUITTING THE SITE

50.1 Upon receipt of such notice the Contractor shall immediately discontinue all further operations under this Contract and shall immediately quit the Site, leaving untouched all plant, materials, equipment, tools, and supplies then on the Site.

## ARTICLE 51. COMPLETION OF THE WORK

- 51.1 The Commissioner, after declaring the Contractor in default, may then have the Work completed by such means and in such manner, by contract with or without public letting, or otherwise, as he/she may deem advisable, utilizing for such purpose such of the Contractor's plant, materials, equipment, tools, and supplies remaining on the Site, and also such Subcontractors, as he/she may deem advisable.
- 51.2 After such completion, the Commissioner shall make a certificate stating the expense incurred in such completion, which shall include the cost of re-letting and also the total amount of liquidated damages (at the rate provided for in the Contract) from the date when the Work should have been completed by the Contractor in accordance with the terms hereof to the date of actual completion of the Work. Such certificate shall be binding and conclusive upon the Contractor, its sureties, and any person claiming under the Contractor, as to the amount thereof.
- 51.3 The expense of such completion, including any and all related and incidental costs, as so certified by the Commissioner, and any liquidated damages assessed against the Contractor, shall be charged against and deducted out of monies which are earned by the Contractor prior to the date of default. Should the expense of such completion, as certified by the Commissioner, exceed the total sum which would have been payable under the Contract if it had been completed by the Contractor, any excess shall be paid by the Contractor.

# **ARTICLE 52. PARTIAL DEFAULT**

52.1 In case the Commissioner shall declare the Contractor in default as to a part of the Work only, the Contractor shall discontinue such part, shall continue performing the remainder of the Work in strict conformity with the terms of this Contract, and shall in no way hinder or interfere with any Other Contractor(s) or persons whom the Commissioner may engage to complete the Work as to which the Contractor was declared in default.

52.2 The provisions of this Chapter relating to declaring the Contractor in default as to the entire Work shall be equally applicable to a declaration of partial default, except that the Commissioner shall be entitled to utilize for completion of the part of the Work as to which the Contractor was declared in default only such plant, materials, equipment, tools, and supplies as had been previously used by the Contractor on such part.

### **ARTICLE 53. PERFORMANCE OF UNCOMPLETED WORK**

53.1 In completing the whole or any part of the Work under the provisions of this Chapter X, the Commissioner shall have the power to depart from or change or vary the terms and provisions of this Contract, provided, however, that such departure, change or variation is made for the purpose of reducing the time or expense of such completion. Such departure, change or variation, even to the extent of accepting a lesser or different performance, shall not affect the conclusiveness of the Commissioner's certificate of the cost of completion referred to in Article 51, nor shall it constitute a defense to an action to recover the amount by which such certificate exceeds the amount which would have been payable to the Contractor hereunder but for its default.

## **ARTICLE 54. OTHER REMEDIES**

- 54.1 In addition to the right to declare the Contractor in default pursuant to this Chapter X, the Commissioner shall have the absolute right, in his/her sole discretion and without a hearing, to complete or cause to be completed in the same manner as described in Articles 51 and 53, any or all unsatisfactory or uncompleted punch list Work that remains after the completion date specified in the Final Approved Punch List. A written notice of the exercise of this right shall be sent to the Contractor who shall immediately quit the Site in accordance with the provisions of Article 50.
- 54.2 The expense of completion permitted under Article 54.1, including any and all related and incidental costs, as so certified by the **Commissioner**, shall be charged against and deducted out of monies which have been earned by the **Contractor** prior to the date of the exercise of the right set forth in Article 54.1; the balance of such monies, if any, subject to the other provisions of this **Contract**, to be paid to the **Contractor** without interest after such completion. Should the expense of such completion, as certified by the **Commissioner**, exceed the total sum which would have been payable under the **Contract** if it had been completed by the **Contractor**, any excess shall be paid by the **Contractor**.
- 54.3 The previous provisions of this Chapter X shall be in addition to any and all other remedies available under Law or in equity.
- 54.4 The exercise by the City of any remedy set forth herein shall not be deemed a waiver by the City of any other legal or equitable remedy contained in this Contract or provided under Law.

### **CHAPTER XI: MISCELLANEOUS PROVISIONS**

#### ARTICLE 55. CONTRACTOR'S WARRANTIES

55.1 In consideration of, and to induce, the award of this Contract to the Contractor, the Contractor represents and warrants:

- 55.1.1 That it is financially solvent, sufficiently experienced and competent to perform the Work; and
- 55.1.2 That the facts stated in its bid and the information given by it pursuant to the Information for Bidders is true and correct in all respects; and
- 55.1.3 That it has read and complied with all requirements set forth in the Contract.

### ARTICLE 56. CLAIMS AND ACTIONS THEREON

- 56.1 Any claim, that is not subject to dispute resolution under the **PPB** Rules or this **Contract**, against the **City** for damages for breach of **Contract** shall not be made or asserted in any action, unless the **Contractor** shall have strictly complied with all requirements relating to the giving of notice and of information with respect to such claims, as herein before provided.
- 56.2 Nor shall any action be instituted or maintained on any such claims unless such action is commenced within six (6) months after **Substantial Completion**; except that:
  - 56.2.1 Any claims arising out of events occurring after Substantial Completion and before Final Acceptance of the Work shall be asserted within six (6) months of Final Acceptance of the Work;
  - 56.2.2 If the Commissioner exercises his/her right to complete or cause to complete any or all unsatisfactory or uncompleted punch list Work that remains after the completion date specified in the Final Approved Punch List pursuant to Article 54, any such action shall be commenced within six (6) months from the date the Commissioner notifies the Contractor in writing that he/she has exercised such right. Any claims for monies deducted, retained or withheld under the provisions of this Contract shall be asserted within six (6) months after the date when such monies otherwise become due and payable hereunder; and
  - 56.2.3 If the Commissioner exercises his/her right to terminate the Contract pursuant to Article 64, any such action shall be commenced within six (6) months of the date the Commissioner exercises said right.

### **ARTICLE 57. INFRINGEMENT**

57.1 The Contractor shall be solely responsible for and shall defend, indemnify, and hold the City harmless from any and all claims (even if the allegations of the lawsuit are without merit) and judgments for damages and from costs and expenses to which the City may be subject to or which it may suffer or incur allegedly arising out of or in connection with any infringement by the Contractor of any copyright, trade secrets, trademark or patent rights or any other property or personal right of any third party by the Contractor and/or its Subcontractors in the performance or completion of the Work. Insofar as the facts or Law relating to any claim would preclude the City from being completely indemnified by the Contractor, the City shall be partially indemnified by the Contractor to the fullest extent permitted by Law.

### ARTICLE 58. NO CLAIM AGAINST OFFICIALS, AGENTS OR EMPLOYEES

58.1 No claim whatsoever shall be made by the **Contractor** against any official, agent or employee of the **City** for, or on account of, anything done or omitted to be done in connection with this **Contract**.

## **ARTICLE 59. SERVICE OF NOTICES**

- 59.1 The **Contractor** hereby designates the business address, fax number, and email address specified in its bid, as the place where all notices, directions or other communications to the **Contractor** may be delivered, or to which they may be mailed. Any notice, direction, or communication from either party to the other shall be in writing and shall be deemed to have been given when (i) delivered personally; (ii) sent by certified mail, return receipt requested; (iii) delivered by overnight or same day courier service in a properly addressed envelope with confirmation; or (iv) sent by fax or email and, unless receipt of the fax or e-mail is acknowledged by the recipient by fax or e-mail, deposited in a post office box regularly maintained by the United States Postal Service in a properly addressed, postage prepaid envelope.
- 59.2 Contractor's notice address, email address, or fax number may be changed at any time by an instrument in writing, executed and acknowledged by the Contractor, and delivered to the Commissioner.
- 59.3 Nothing herein contained shall, however, be deemed to preclude or render inoperative the service of any notice, direction or other communication upon the **Contractor** personally, or, if the **Contractor** is a corporation, upon any officer thereof.

### ARTICLE 60. UNLAWFUL PROVISIONS DEEMED STRICKEN FROM CONTRACT

60.1 If this Contract contains any unlawful provision not an essential part of the Contract and which shall not appear to have been a controlling or material inducement to the making thereof, the same shall be deemed of no effect and shall, upon notice by either party, be deemed stricken from the Contract without affecting the binding force of the remainder.

### ARTICLE 61. ALL LEGAL PROVISIONS DEEMED INCLUDED

61.1 It is the intent and understanding of the parties to this Contract that each and every provision of Law required to be inserted in this Contract shall be and is inserted herein. Furthermore, it is hereby stipulated that every such provision is to be deemed to be inserted herein, and if, through mistake or otherwise, any such provision is not inserted, or is not inserted in correct form, then this Contract shall forthwith upon the application of either party be amended by such insertion so as to comply strictly with the Law and without prejudice to the rights of either party hereunder.

## **ARTICLE 62. TAX EXEMPTION**

62.1 The City is exempt from payment of Federal, State, and local taxes, including sales and compensating use taxes of the State of New York and its cities and counties on all tangible personal property sold to the City pursuant to the provisions of this Contract. These taxes are not to be included in bids. However, this exemption does not apply to tools, machinery, equipment or other property leased by or to the Contractor, Subcontractor or Materialman or to tangible personal property which, even

though it is consumed, is not incorporated into the completed Work (consumable supplies) and tangible personal property that the Contractor is required to remove from the Site during or upon completion of the Work. The Contractor and its Subcontractors and Materialmen shall be responsible for and pay any and all applicable taxes, including sales and compensating use taxes, on such leased tools, machinery, equipment or other property and upon all such consumable supplies and tangible personal property that the Contractor is required to remove from the Site during or upon completion of the Work.

- 62.2 The Contractor agrees to sell and the City agrees to purchase all tangible personal property, other than consumable supplies and other tangible personal property that the Contractor is required to remove from the Site during or upon completion of the Work, that is required, necessary or proper for or incidental to the construction of the Project covered by this Contract. The sum paid under this Contract for such tangible personal property shall be in full payment and consideration for the sale of such tangible personal property.
  - 62.2.1 The Contractor agrees to construct the Project and to perform all Work, labor and services rendered, necessary, proper or incidental thereto for the sum shown in the bid for the performance of such Work, labor, and services, and the sum so paid pursuant to this Contract for such Work, labor, and services, shall be in full consideration for the performance by the Contractor of all its duties and obligations under this Contract in connection with said Work, labor, and services.
- 62.3 20 NYCRR Section 541.3(d) provides that a **Contractor**'s purchases of tangible personal property that is either incorporated into real property owned by a governmental entity or purchased for and sold to a governmental entity are exempt from sales and use tax. The **City** shall not pay sales tax for any such tangible personal property that it purchases from the **Contractor** pursuant to the **Contract**. With respect to such tangible personal property, the **Contractor**, at the request of the **City**, shall furnish to the **City** such bills of sale and other instruments as may be required by the **City**, properly executed, acknowledged and delivered assuring to the **City** title to such tangible personal property, free of liens and/or encumbrances, and the **Contractor** shall mark or otherwise identify all such tangible personal property as the property of the **City**.
- 62.4 Title to all tangible personal property to be sold by the Contractor to the City pursuant to the provisions of the Contract shall immediately vest in and become the sole property of the City upon delivery of such tangible personal property to the Site. Notwithstanding such transfer of title, the Contractor shall have the full and continuing responsibility to install such tangible personal property in accordance with the provisions of this Contract, protect it, maintain it in a proper condition and forthwith repair, replace and make good any damage thereto, theft or disappearance thereof, and furnish additional tangible personal property in place of any that may be lost, stolen or rendered unusable, without cost to the City, until such time as the Work covered by the Contract is fully accepted by the City. Such transfer of title shall in no way affect any of the Contractor's obligations hereunder. In the event that, after title has passed to the City, any of the tangible personal property is rejected as being defective or otherwise unsatisfactory, title to all such tangible personal property shall be deemed to have been transferred back to the Contractor.
- 62.5 The purchase by **Subcontractors** or **Materialmen** of tangible personal property to be sold hereunder shall be a purchase or procurement for resale to the **Contractor** (either directly or through other **Subcontractors**) and therefore not subject to the aforesaid sales and compensating use taxes, provided that the subcontracts and purchase agreements provide for the resale of such tangible personal property and that such subcontracts and purchase agreements are in a form similar to this **Contract** with respect to the separation of the sale of consumable supplies and tangible personal property that the

Contractor is required to remove from the Site during or upon completion of the Work from the Work and labor, services, and any other matters to be provided, and provided further that the subcontracts and purchase agreements provide separate prices for tangible personal property and all other services and matters. Such separation shall actually be followed in practice, including the separation of payments for tangible personal property from the payments for other Work and labor and other things to be provided.

- 62.6 The Contractor and its Subcontractors and Materialmen shall furnish a Contractor Exempt Purchase Certificate to all persons, firms or corporations from which they purchase tangible personal property for the performance of the Work covered by this Contract.
- 62.7 In the event any of the provisions of this Article 62 shall be deemed to be in conflict with any other provisions of this Contract or create any ambiguity, then the provisions of this Article 62 shall control.

## **ARTICLE 63. INVESTIGATION(S) CLAUSE**

- 63.1 The parties to this **Contract** agree to cooperate fully and faithfully with any investigation, audit or inquiry conducted by a United States, a State of New York (State) or a **City** governmental agency or authority that is empowered directly or by designation to compel the attendance of witnesses and to examine witnesses under oath, or conducted by the Inspector General of a governmental agency that is a party in interest to the transaction, submitted bid, submitted proposal, contract, lease, permit or license that is the subject of the investigation, audit or inquiry.
- 63.2 If any person who has been advised that his/her statement, and any information from such statement, will not be used against him/her in any subsequent criminal proceeding refuses to testify before a grand jury or other governmental agency or authority empowered directly or by designation to compel the attendance of witnesses and to examine witnesses under oath concerning the award of or performance under any transaction, agreement, lease, permit, contract, or license entered into with the City, the State, or any political subdivision or public authority thereof, or the Port Authority of New York and New Jersey, or any local development corporation within the City, or any public benefit corporation organized under the Laws of the State of New York, or;
- 63.3 If any person refuses to testify for a reason other than the assertion of his/her privilege against self incrimination in an investigation, audit or inquiry conducted by a **City** or State governmental agency or authority empowered directly or by designation to compel the attendance of witnesses and to take testimony under oath, or by the Inspector General of the governmental agency that is a party in interest in, and is seeking testimony concerning the award of, or performance under any transaction, agreement, lease, permit, contract, or license entered into with the **City**, the State, or any political subdivision thereof or any local development corporation within the **City**, then;
- 63.4 The Commissioner whose Agency is a party in interest to the transaction, submitted bid, submitted proposal, contract, lease, permit, or license shall convene a hearing, upon not less than five (5) **Days'** written notice to the parties involved to determine if any penalties should attach for the failure of a person to testify.
- 63.5 If any non-governmental party to the hearing requests an adjournment, the **Commissioner** who convened the hearing may, upon granting the adjournment, suspend any contract, lease, permit, or license, pending the final determination pursuant to Article 63.7 without the **City** incurring any penalty or damages for delay or otherwise.

- 63.6 The penalties which may attach after a final determination by the Commissioner may include but shall not exceed:
  - 63.6.1 The disqualification for a period not to exceed five (5) years from the date of an adverse determination for any person, or any entity of which such person was a member at the time the testimony was sought, from submitting bids for, or transacting business with, or entering into or obtaining any contract, lease, permit or license with or from the City; and/or
  - 63.6.2 The cancellation or termination of any and all such existing City contracts, leases, permits or licenses that the refusal to testify concerns and that have not been assigned as permitted under this Contract, nor the proceeds of which pledged, to an unaffiliated and unrelated institutional lender for fair value prior to the issuance of the notice scheduling the hearing, without the City incurring any penalty or damages on account of such cancellation or termination; monies lawfully due for goods delivered, work done, rentals, or fees accrued prior to the cancellation or termination shall be paid by the City.
- 63.7 The **Commissioner** shall consider and address in reaching his/her determination and in assessing an appropriate penalty the factors in Articles 63.7.1 and 63.7.2. The **Commissioner** may also consider, if relevant and appropriate, the criteria established in Articles 63.7.3 and 63.7.4, in addition to any other information which may be relevant and appropriate:
  - 63.7.1 The party's good faith endeavors or lack thereof to cooperate fully and faithfully with any governmental investigation or audit, including but not limited to the discipline, discharge, or disassociation of any person failing to testify, the production of accurate and complete books and records, and the forthcoming testimony of all other members, agents, assignees or fiduciaries whose testimony is sought.
  - 63.7.2 The relationship of the person who refused to testify to any entity that is a party to the hearing, including but not limited to, whether the person whose testimony is sought has an ownership interest in the entity and/or the degree of authority and responsibility the person has within the entity.
  - 63.7.3 The nexus of the testimony sought to the subject entity and its contracts, leases, permits or licenses with the City.
  - 63.7.4 The effect a penalty may have on an unaffiliated and unrelated party or entity that has a significant interest in an entity subject to penalties under Article 63.6, provided that the party or entity has given actual notice to the **Commissioner** upon the acquisition of the interest, or at the hearing called for in Article 63.4, gives notice and proves that such interest was previously acquired. Under either circumstance the party or entity shall present evidence at the hearing demonstrating the potential adverse impact a penalty will have on such person or entity.

## 63.8 Definitions:

- 63.8.1 The term "license" or "permit" as used in this Article 63 shall be defined as a license, permit, franchise or concession not granted as a matter of right.
- 63.8.2 The term "person" as used in this Article 63 shall be defined as any natural person doing business alone or associated with another person or entity as a partner, director, officer, principal or employee.

- 63.8.3 The term "entity" as used in this Article 63 shall be defined as any firm, partnership, corporation, association, joint venture, or person that receives monies, benefits, licenses, leases, or permits from or through the **City** or otherwise transacts business with the **City**.
- 63.8.4 The term "member" as used in this Article 63 shall be defined as any person associated with another person or entity as a partner, director, officer, principal or employee.
- 63.9 In addition to and notwithstanding any other provision of this Contract, the Commissioner may in his/her sole discretion terminate this Contract upon not less than three (3) Days' written notice in the event the Contractor fails to promptly report in writing to the Commissioner of the Department of Investigations ("DOI") of the City any solicitation of money, goods, requests for future employment or other benefit or thing of value, by or on behalf of any employee of the City or other person, firm, corporation or entity for any purpose which may be related to the procurement or obtaining of this Contract by the Contractor, or affecting the performance of this Contract.

# **ARTICLE 64. TERMINATION BY THE CITY**

- 64.1 In addition to termination pursuant to any other article of this Contract, the Commissioner may, at any time, terminate this Contract by written notice to the Contractor. In the event of termination, the Contractor shall, upon receipt of such notice, unless otherwise directed by the Commissioner:
  - 64.1.1 Stop Work on the date specified in the notice;
  - 64.1.2 Take such action as may be necessary for the protection and preservation of the City's materials and property;
  - 64.1.3 Cancel all cancelable orders for material and equipment;
  - 64.1.4 Assign to the City and deliver to the Site or another location designated by the Commissioner, any non-cancelable orders for material and equipment that is not capable of use except in the performance of this Contract and has been specifically fabricated for the sole purpose of this Contract and not incorporated in the Work;
  - 64.1.5 Take no action which will increase the amounts payable by the City under this Contract.
- 64.2 In the event of termination by the City pursuant to this Article 64, payment to the Contractor shall be in accordance with Articles 64.2.1, 64.2.2 or 64.2.3, to the extent that each respective article applies.
  - 64.2.1 Lump Sum Contracts or Items: On all lump sum Contracts, or on lump sum items in a Contract, the City will pay the Contractor the sum of the amounts described in Articles 64.2.1(a) and 64.2.1(b), less all payments previously made pursuant to this Contract. On lump sum Contracts only, the City will also pay the Contractor an additional sum as provided in Article 64.2.1(c).
    - 64.2.1(a) For Work completed prior to the notice of termination, the Contractor shall be paid a pro rata portion of the lump sum bid amount, plus approved change orders, based upon the percent completion of the Work, as determined by the

Commissioner. For the purpose of determining the pro rata portion of the lump sum bid amount to which the Contractor is entitled, the bid breakdown submitted in accordance with Article 41 shall be considered, but shall not be dispositive. The Commissioner's determination hereunder shall be final, binding, and conclusive.

64.2.1(b) For non-cancelable material and equipment that is not capable of use except in the performance of this Contract and has been specifically fabricated for the sole purpose of this Contract, but not yet incorporated in the Work, the Contractor shall be paid the lesser of the following, less salvage value:

64.2.1(b)(i) The Direct Cost, as defined in Article 64.2.4; or

64.2.1(b)(ii) The fair and reasonable value, if less than Direct Cost, of such material and equipment, plus necessary and reasonable delivery costs.

64.2.1(b)(iii) In addition, the **Contractor** shall be paid five (5%) percent of the amount described in Article 64.2.1(b)(i) or Article 64.2.1(b)(ii), whichever applies.

64.2.1(c) Except as otherwise provided in Article 64.2.1(d), on all lump sum Contracts, the Contractor shall be paid the percentage indicated below applied to the difference between the total lump sum bid amount and the total of all payments made prior to the notice of termination plus all payments allowed pursuant to Articles 64.2.1(a) and 64.2.1(b):

64.2.1(c)(i) Five (5%) percent of the first five million (\$5,000,000) dollars; and

64.2.1(c)(ii) Three (3%) percent of any amount between five million (\$5,000,000) dollars and fifteen million (\$15,000,000) dollars; plus

64.2.1(c)(iii) One (1%) percent of any amount over fifteen million (\$15,000,000) dollars.

64.2.1(d) In the event the City terminates a lump sum Contract pursuant to this Article 64 within ninety (90) Days after registration of the Contract with the Comptroller, the Contractor shall be paid one (1%) percent of the difference between the lump sum bid amount and the total of all payments made pursuant to this Article 64.2.

64.2.2 Unit Price Contracts or Items: On all unit price Contracts, or on unit price items in a Contract, the City will pay the Contractor the sum of the amounts described in Articles 64.2.2(a) and 64.2.2(b), less all payments previously made pursuant to this Contract:

64.2.2(a) For all completed units, the unit price stated in the Contract, and

64.2.2(b) For units that have been ordered but are only partially completed, the **Contractor** will be paid:

64.2.2(b)(i) A pro rata portion of the unit price stated in the Contract based upon the percent completion of the unit and

- 64.2.2(b)(ii) For non-cancelable material and equipment, payment will be made pursuant to Article 64.2.1(b).
- 64.2.3 Time and Materials Contracts or Items Based on Time and Material Records: On all Contracts or items in a Contract where payment for the Work is based on time and material records, the Contractor shall be paid in accordance with Article 26, less all payments previously made pursuant to this Contract.
- 64.2.4 Direct Costs: Direct Costs as used in this Article 64.2 shall mean:
  - 64.2.4(a) The actual purchase price of material and equipment, plus necessary and reasonable delivery costs,
  - 64.2.4(b) The actual cost of labor involved in construction and installation at the Site, and
  - 64.2.4(c) The actual cost of necessary bonds and insurance purchased pursuant to requirements of this **Contract** less any amounts that have been or should be refunded by the **Contractor's** sureties or insurance carriers.
  - 64.2.4(d) Direct Costs shall not include overhead.
- 64.3 In no event shall any payments under this Article 64 exceed the Contract price for such items.
- 64.4 All payments pursuant to Article 64 shall be in the nature of liquidated damages and shall be accepted by the **Contractor** in full satisfaction of all claims against the **City**.
- 64.5 The City may deduct or set off against any sums due and payable pursuant to this Article 64, any deductions authorized by this Contract or by Law (including but not limited to liquidated damages) and any claims it may have against the Contractor. The City's exercise of the right to terminate the Contract pursuant to this Article 64 shall not impair or otherwise effect the City's right to assert any claims it may have against the Contractor in a plenary action.
- 64.6 Where the Work covered by the Contract has been substantially completed, as determined in writing by the Commissioner, termination of the Work shall be handled as an omission of Work pursuant to Articles 29 and 33, in which case a change order will be issued to reflect an appropriate reduction in the Contract sum, or if the amount is determined after final payment, such amount shall be paid by the Contractor.

# ARTICLE 65. CHOICE OF LAW, CONSENT TO JURISDICTION AND VENUE

- 65.1 This Contract shall be deemed to be executed in the City regardless of the domicile of the Contractor, and shall be governed by and construed in accordance with the Laws of the State of New York and the Laws of the United States, where applicable.
- 65.2 The parties agree that any and all claims asserted against the City arising under this Contract or related thereto shall be heard and determined in the courts of the State of New York ("New York State Courts") located in the City and County of New York. To effect this Contract and intent, the Contractor agrees:

- 65.2.1 If the City initiates any action against the Contractor in Federal court or in a New York State Court, service of process may be made on the Contractor either in person, wherever such Contractor may be found, or by registered mail addressed to the Contractor at its address as set forth in this Contract, or to such other address as the Contractor may provide to the City in writing; and
- 65.2.2 With respect to any action between the City and the Contractor in a New York State Court, the Contractor hereby expressly waives and relinquishes any rights it might otherwise have:
  - 65.2.2(a) To move to dismiss on grounds of forum non conveniens;
  - 65.2.2(b) To remove to Federal Court; and
  - 65.2.2(c) To move for a change of venue to a New York State Court outside New York County.
- 65.2.3 With respect to any action brought by the City against the Contractor in a Federal Court located in the City, the Contractor expressly waives and relinquishes any right it might otherwise have to move to transfer the action to a Federal Court outside the City.
- 65.2.4 If the Contractor commences any action against the City in a court located other than in the City and County of New York, upon request of the City, the Contractor shall either consent to a transfer of the action to a New York State Court of competent jurisdiction located in the City and County of New York or, if the Court where the action is initially brought will not or cannot transfer the action, the Contractor shall consent to dismiss such action without prejudice and may thereafter reinstate the action in a New York State Court of competent jurisdiction in New York County.
- 65.3 If any provision(s) of this Article 65 is held unenforceable for any reason, each and all other provision(s) shall nevertheless remain in full force and effect.

# ARTICLE 66. PARTICIPATION IN AN INTERNATIONAL BOYCOTT

- 66.1 The Contractor agrees that neither the Contractor nor any substantially owned affiliated company is participating or shall participate in an international boycott in violation of the provisions of the Federal Export Administration Act of 1979, as amended, or the regulations of the United States Department of Commerce (Commerce Department) promulgated thereunder.
- 66.2 Upon the final determination by the Commerce Department or any other agency of the United States as to, or conviction of the Contractor or a substantially-owned affiliated company thereof for participation in an international boycott in violation of the provisions of the Export Administration Act of 1979, as amended, or the regulations promulgated thereunder, the Comptroller may, at his/her option, render forfeit and void this Contract.
- 66.3 The Contractor shall comply in all respects, with the provisions of Section 6-114 of the Administrative Code and the rules and regulations issued by the Comptroller thereunder.

## ARTICLE 67. LOCALLY BASED ENTERPRISE PROGRAM

- 67.1 This Contract is subject to the requirements of Section 6-108.1 of the Administrative Code and regulations promulgated thereunder. No construction contract shall be awarded unless and until these requirements have been complied with in their entirety; however, compliance with this Article 67 is not required if the Agency sets Subcontractor Participation Goals for Minority- and Women-Owned Business Enterprises (M/WBEs).
- 67.2 Unless specifically waived by the **Commissioner** with the approval of the Division of Economic and Financial Opportunity of the **City** Department of Business Services, if any portion of the **Contract** is subcontracted, not less than ten (10%) percent of the total dollar amount of the **Contract** shall be awarded to locally based enterprises (LBEs); except that where less than ten (10%) percent of the total dollar amount of the **Contract** is subcontracted, such lesser percentage shall be so awarded.
  - 67.3 The Contractor shall not require performance and payment bonds from LBE Subcontractors.
- 67.4 If the Contractor has indicated prior to award that no Work will be subcontracted, no Work shall be subcontracted without the prior approval of the Commissioner, which shall be granted only if the Contractor makes a good faith effort beginning at least six (6) weeks before the Work is to be performed to obtain LBE Subcontractors to perform the Work.
- 67.5 If the Contractor has not identified sufficient LBE Subcontractors prior to award, it shall sign a letter of compliance stating that it complies with Section 6-108.1 of the Administrative Code, recognizes that achieving the LBE requirement is a condition of its Contract, and shall submit documentation demonstrating its good faith efforts to obtain LBEs. After award, the Contractor shall begin to solicit LBE's to perform subcontracted Work at least six (6) weeks before the date such Work is to be performed and shall demonstrate that a good faith effort has been made to obtain LBEs on each subcontract until it meets the required percentage.
- 67.6 Failure of the **Contractor** to comply with the requirements of Section 6-108.1 of the Administrative Code and the regulations promulgated thereunder shall constitute a material breach of this **Contract**. Remedy for such breach may include the imposition of any or all of the following sanctions:
  - 67.6.1 Reducing the **Contractor's** compensation by an amount equal to the dollar value of the percentage of the LBE subcontracting requirement not complied with;
  - 67.6.2 Declaring the Contractor in default;
  - 67.6.3 If the Contractor is an LBE, de-certifying and declaring the Contractor ineligible to participate in the LBE program for a period of up to three (3) years.

### **ARTICLE 68. ANTITRUST**

68.1 The Contractor hereby assigns, sells, and transfers to the City all right, title, and interest in and to any claims and causes of action arising under the antitrust Laws of New York State or of the United States relating to the particular goods or services purchased or procured by the City under this Contract.

## ARTICLE 69. MacBRIDE PRINCIPLES PROVISIONS

- 69.1 Notice To All Prospective Contractors:
  - 69.1.1 Local Law No. 34 of 1991 became effective on September 10, 1991 and added Section 6-115.1 of the Administrative Code. The local Law provides for certain restrictions on City Contracts to express the opposition of the people of the City to employment discrimination practices in Northern Ireland to promote freedom of work-place opportunity.
  - 69.1.2 Pursuant to Section 6-115.1, prospective Contractors for Contracts to provide goods or services involving an expenditure of an amount greater than ten thousand (\$10,000.) dollars, or for construction involving an amount greater than fifteen thousand (\$15,000.) dollars, are asked to sign a rider in which they covenant and represent, as a material condition of their Contract, that any business operations in Northern Ireland conducted by the Contractor and any individual or legal entity in which the Contractor holds a ten (10%) percent or greater ownership interest in the Contractor will be conducted in accordance with the MacBride Principles of nondiscrimination in employment.
  - 69.1.3 Prospective Contractors are not required to agree to these conditions. However, in the case of Contracts let by competitive sealed bidding, whenever the lowest responsible bidder has not agreed to stipulate to the conditions set forth in this notice and another bidder who has agreed to stipulate to such conditions has submitted a bid within five (5%) percent of the lowest responsible bid for a Contract to supply goods, services or contraction of comparable quality, the Agency shall refer such bids to the Mayor, the Speaker or other officials, as appropriate, who may determine, in accordance with applicable Law, that it is in the best interest of the City that the Contract be awarded to other than the lowest responsible pursuant to Section 313(b)(2) of the City Charter.
  - 69.1.4 In the case of Contracts let by other than competitive sealed bidding, if a prospective Contractor does not agree to these conditions, no Agency, elected official or the City Council shall award the Contract to that bidder unless the Agency seeking to use the goods, services or construction certifies in writing that the Contract is necessary for the Agency to perform its functions and there is no other responsible Contractor who will supply goods, services or construction of comparable quality at a comparable price.
- 69.2 In accordance with Section 6-115.1 of the Administrative Code, the Contractor stipulates that such Contractor and any individual or legal entity in which the Contractor holds a ten (10%) percent or greater ownership interest in the Contractor either:
  - 69.2.1 Have no business operations in Northern Ireland, or
  - 69.2.2 Shall take lawful steps in good faith to conduct any business operations they have in Northern Ireland in accordance with the MacBride Principles, and shall permit independent monitoring of their compliance with such principles.
  - 69.3 For purposes of this Article, the following terms shall have the following meanings:
    - 69.3.1 "MacBride Principles" shall mean those principles relating to nondiscrimination in employment and freedom of work-place opportunity which require employers doing business in Northern Ireland to:

- 69.3.1(a) increase the representation of individuals from under-represented religious groups in the workforce, including managerial, supervisory, administrative, clerical and technical jobs;
- 69.3.1(b) take steps to promote adequate security for the protection of employees from under-represented religious groups both at the work-place and while traveling to and from **Work**;
- 69.3.1(c) ban provocative religious or political emblems from the workplace;
- 69.3.1(d) publicly advertise all job openings and make special recruitment efforts to attract applicants from under-represented religious groups;
- 69.3.1(e) establish layoff, recall, and termination procedures which do not in practice favor a particular religious group;
- 69.3.1(f) abolish all job reservations, apprenticeship restrictions and different employment criteria which discriminate on the basis of religion;
- 69.3.1(g) develop training programs that will prepare substantial numbers of current employees from under-represented religious groups for skilled jobs, including the expansion of existing programs and the creation of new programs to train, upgrade, and improve the skills of workers from under-represented religious groups;
- 69.3.1(h) establish procedures to asses, identify, and actively recruit employees from under-represented religious groups with potential for further advancement; and
- 69.3.1(i) appoint a senior management staff member to oversee affirmative action efforts and develop a timetable to ensure their full implementation.
- 69.4 The Contractor agrees that the covenants and representations in Article 69.2 are material conditions to this Contract. In the event the Agency receives information that the Contractor who made the stipulation required by this Article 69 is in violation thereof, the Agency shall review such information and give the Contractor an opportunity to respond. If the Agency finds that a violation has occurred, the Agency shall have the right to declare the Contractor in default in default and/or terminate this Contract for cause and procure supplies, services or Work from another source in the manner the Agency deems proper. In the event of such termination, the Contractor shall pay to the Agency, or the Agency in its sole discretion may withhold from any amounts otherwise payable to the Contractor, the difference between the Contract price for the uncompleted portion of this Contract and the cost to the Agency of completing performance of this Contract either itself or by engaging another Contractor or Contractors. In the case of a requirement Contract, the Contractor shall be liable for such difference in price for the entire amount of supplies required by the Agency for the uncompleted term of Contractor's Contract. In the case of a construction Contract, the Agency shall also have the right to hold the Contractor in partial or total default in accordance with the default provisions of this Contract, and/or may seek debarment or suspension of the Contractor. The rights and remedies of the Agency hereunder shall be in addition to, and not in lieu of, any rights and remedies the Agency has pursuant to this Contract or by operation of Law.

## ARTICLE 70. ELECTRONIC FILING/NYC DEVELOPMENT HUB

70.1 The Contractor shall electronically file all alteration type-2 and alteration type-3 applications via the New York City Development Hub Web site, except applications for the following types of minor alterations: enlargements, curb cuts, legalizations, fire alarms, builders pavement plans, and jobs filed on Landmark Preservation Commission calendared properties. All such filings must be professionally certified. Information about electronic filing via the New York City Development Hub is available on the City Department of Buildings Web site at www.nyc.gov/buildings.

## ARTICLE 71. PROHIBITION OF TROPICAL HARDWOODS

71.1 Tropical hardwoods, as defined in Section 165 of the New York State Finance Law (Finance Law), shall not be utilized in the performance of this Contract except as expressly permitted by Section 165 of the Finance Law.

## ARTICLE 72. CONFLICTS OF INTEREST

72.1 Section 2604 of the City Charter and other related provisions of the City Charter, the Administrative Code, and the Penal Law are applicable under the terms of this Contract in relation to conflicts of interest and shall be extended to Subcontractors authorized to perform Work, labor and services pursuant to this Contract and further, it shall be the duty and responsibility of the Contractor to so inform its respective Subcontractors. Notice is hereby given that, under certain circumstances, penalties may be invoked against the donor as well as the recipient of any form of valuable gift.

### **ARTICLE 73. MERGER CLAUSE**

73.1 The written Contract herein, contains all the terms and conditions agreed upon by the parties hereto, and no other agreement, oral or otherwise, regarding the subject matter of this Contract shall be deemed to exist or to bind any of the parties hereto, or to vary any of the terms contained herein.

### ARTICLE 74. STATEMENT OF WORK

74.1 The Contractor shall furnish all labor and materials and perform all Work in strict accordance with the Specifications and Addenda thereto, numbered as shown in Schedule A.

# ARTICLE 75. COMPENSATION TO BE PAID TO CONTRACTOR

75.1 The City will pay and the Contractor will accept in full consideration for the performance of the Contract, subject to additions and deductions as provided herein, the total sum shown in Schedule A, this said sum being the amount at which the Contract was awarded to the Contractor at a public letting thereof, based upon the Contractor's bid for the Contract.

# **ARTICLE 76. ELECTRONIC FUNDS TRANSFER**

76.1 In accordance with Section 6-107.1 of the Administrative Code, the Contractor agrees to accept payments under this Contract from the City by electronic funds transfer (EFT). An EFT is any

transfer of funds, other than a transaction originated by check, draft or similar paper instrument, which is initiated through an electronic terminal, telephonic instrument or computer or magnetic tape so as to order, instruct or authorize a financial institution to debit or credit an account. Prior to the first payment made under this Contract, the Contractor shall designate one financial institution or other authorized payment agent and shall complete the attached "EFT Vendor Payment Enrollment Form" in order to provide the Commissioner of the City Department of Finance with information necessary for the Contractor to receive electronic funds transfer payments through a designated financial institution or authorized payment agent. The crediting of the amount of a payment to the appropriate account on the books of a financial institution or other authorized payment agent designated by the Contractor shall constitute full satisfaction by the City for the amount of the payment under this Contract. The account information supplied by the Contractor to facilitate the electronic funds transfer shall remain confidential to the fullest extent provided by Law.

76.2 The Commissioner may waive the application of the requirements of this Article 76 to payments on contracts entered into pursuant to Section 315 of the City Charter. In addition, the Commissioner of the Department of Finance and the Comptroller may jointly issue standards pursuant to which the Agency may waive the requirements of this Article 76 for payments in the following circumstances: (i) for individuals or classes of individuals for whom compliance imposes a hardship; (ii) for classifications or types of checks; or (iii) in other circumstances as may be necessary in the interest of the City.

# ARTICLE 77. RECORDS RETENTION

77.1 The Contractor agrees to retain all books, records, and other documents relevant to this Contract for six years after the final payment or termination of this Contract, whichever is later. City, state, and federal auditors and any other persons duly authorized by the City shall have full access to and the right to examine any such books, records, and other documents during the retention period.

# ARTICLE 78. EXAMINATION AND VIEWING OF SITE, CONSIDERATION OF OTHER SOURCES OF INFORMATION AND CHANGED SITE CONDITIONS

78.1 Pre-Bidding (Investigation) Viewing of Site – Bidders must carefully view and examine the Site of the proposed Work, as well as its adjacent area, and seek other usual sources of information, for they will be conclusively presumed to have full knowledge of any and all conditions and hazards on, about or above the Site relating to or affecting in any way the performance of the Work to be done under the Contract that were or should have been known by a reasonably prudent bidder. To arrange a date for visiting the Site, bidders are to contact the Agency contact person specified in the bid documents.

78.2 Should the Contractor encounter during the progress of the Work site conditions or environmental hazards at the Site materially differing from any shown on the Contract Drawings or indicated in the Specifications or such conditions or environmental hazards as could not reasonably have been anticipated by the Contractor, which conditions or hazards will materially affect the cost of the Work to be done under the Contract, the attention of the Commissioner must be called immediately to such conditions or hazards before they are disturbed. The Commissioner shall thereupon promptly investigate the conditions or hazards. If the Commissioner finds that they do so materially differ, and that they could not have been reasonably anticipated by the Contractor, the Contract may be modified with the Commissioner's written approval.

# ARTICLE 79. PARTICIPATION BY MINORITY-OWNED AND WOMEN-OWNED BUSINESS ENTERPRISES IN CITY PROCUREMENT

## NOTICE TO ALL PROSPECTIVE CONTRACTORS

## ARTICLE I. M/WBE PROGRAM

Local Law No. 129 of 2005 added and Local Law 1 of 2013 amended Section 6-129 of the Administrative Code of the City of New York (hereinafter "Section 6-129"). Section 6-129 establishes the program for participation in City procurement ("M/WBE Program") by minority- owned business enterprises ("MBEs") and women-owned business enterprises ("WBEs"), certified in accordance with Section 1304 of the New York City Charter. As stated in Section 6-129, the intent of the program is to address the impact of discrimination on the City's procurement process, and to promote the public interest in avoiding fraud and favoritism in the procurement process, increasing competition for City business, and lowering contract costs. The contract provisions contained herein are pursuant to Section 6-129, and the rules of the Department of Small Business Services ("DSBS") promulgated thereunder.

If this Contract is subject to the M/WBE Program established by Section 6-129, the specific requirements of MBE and/or WBE participation for this Contract are set forth in Schedule B of the Contract (entitled the "M/WBE Utilization Plan"), and are detailed below. The Contractor must comply with all applicable MBE and WBE requirements for this Contract.

All provisions of Section 6-129 are hereby incorporated in the Contract by reference and all terms used herein that are not defined herein shall have the meanings given such terms in Section 6-129. Article I, Part A, below, sets forth provisions related to the participation goals for construction, standard and professional services contracts. Article I, Part B, below, sets forth miscellaneous provisions related to the M/WBE Program.

## PART A

# <u>PARTICIPATION GOALS FOR CONSTRUCTION, STANDARD</u> AND PROFESSIONAL SERVICES CONTRACTS OR TASK ORDERS

1. The MBE and/or WBE Participation Goals established for this Contract or Task Orders issued pursuant to this Contract, ("Participation Goals"), as applicable, are set forth on Schedule B, Part I to this Contract (see Page 1, line 1 Total Participation Goals) or will be set forth on Schedule B, Part I to Task Orders issued pursuant to this Contract, as applicable.

The Participation Goals represent a percentage of the total dollar value of the Contract or Task Order, as applicable, that may be achieved by awarding subcontracts to firms certified with New York City Department of Small Business Services as MBEs and/or WBEs, and/or by crediting the participation of prime contractors and/or qualified joint ventures as provided in Section 3 below, unless the goals have been waived or modified by Agency in accordance with Section 6-129 and Part A, Sections 10 and 11 below, respectively.

- 2. If **Participation Goals** have been established for this Contract or Task Orders issued pursuant to this Contract, Contractor agrees or shall agree as a material term of the Contract that Contractor shall be subject to the **Participation Goals**, unless the goals are waived or modified by Agency in accordance with Section 6-129 and Part A, Sections 10 and 11 below, respectively.
- 3. If Participation Goals have been established for this Contract or Task Order issued pursuant to this Contract, a Contractor that is an MBE and/or WBE shall be permitted to count its own participation toward fulfillment of the relevant Participation Goal, provided that in accordance with Section 6-129 the value of Contractor's participation shall be determined by subtracting from the total value of the Contract or Task Order, as applicable, any amounts that the Contractor pays to direct subcontractors (as defined in Section 6-129(c)(13)), and provided further that a Contractor that is certified as both an MBE and a WBE may count its own participation either toward the goal for MBEs or the goal for WBEs, but not both.

A Contractor that is a qualified joint venture (as defined in Section 6-129(c)(30)) shall be permitted to count a percentage of its own participation toward fulfillment of the relevant **Participation Goal**. In accordance with Section 6-129, the value of Contractor's participation shall be determined by subtracting from the total value of the Contract or Task Order, as applicable, any amounts that Contractor pays to direct subcontractors, and then multiplying the remainder by the percentage to be applied to total profit to determine the amount to which an MBE or WBE is entitled pursuant to the joint venture agreement, provided that where a participant in a joint venture is certified as both an MBE and a WBE, such amount shall be counted either toward the goal for MBEs or the goal for WBEs, but not both.

- 4. A. If Participation Goals have been established for this Contract, a prospective contractor shall be required to submit with its bid or proposal, as applicable, a completed Schedule B, M/WBE Utilization Plan, Part II (see Pages 2-4) indicating: (a) whether the contractor is an MBE or WBE, or qualified joint venture; (b) the percentage of work it intends to award to direct subcontractors; and (c) in cases where the contractor intends to award direct subcontracts, a description of the type and dollar value of work designated for participation by MBEs and/or WBEs, and the time frames in which such work is scheduled to begin and end. In the event that this M/WBE Utilization Plan indicates that the bidder or proposer, as applicable, does not intend to meet the Participation Goals, the bid or proposal, as applicable, shall be deemed non-responsive, unless Agency has granted the bidder or proposer, as applicable, a pre-award waiver of the Participation Goals in accordance with Section 6-129 and Part A, Section 10 below.
- B. (i) If this Contract is for a master services agreement or other requirements type contract that will result in the issuance of Task Orders that will be individually registered ("Master Services Agreement") and is subject to M/WBE Participation Goals, a prospective contractor shall be required to submit with its bid or proposal, as applicable, a completed Schedule B, M/WBE Participation Requirements for Master Services Agreements That Will Require Individually Registered Task Orders, Part II (page 2) indicating the prospective contractor's certification and required affirmations to make all reasonable good faith efforts to meet participation goals established on each individual Task Order issued pursuant to this Contract, or if a partial waiver is obtained or such goals are modified by the Agency, to meet the modified Participation Goals by soliciting and obtaining the participation of certified MBE and/or WBE firms. In the event that the Schedule B indicates that the bidder or proposer, as applicable, does not intend to meet the Participation Goals that may be established on Task Orders issued pursuant to this Contract, the bid or proposal, as applicable, shall be deemed nonresponsive.

88

- (ii) Participation Goals on a Master Services Agreement will be established for individual Task Orders issued after the Master Services Agreement is awarded. If Participation Goals have been established on a Task Order, a contractor shall be required to submit a Schedule B M/WBE Utilization Plan For Independently Registered Task Orders That Are Issued Pursuant to Master Services Agreements, Part II (see Pages 2-4) indicating: (a) whether the contractor is an MBE or WBE, or qualified joint venture; (b) the percentage of work it intends to award to direct subcontractors; and (c) in cases where the contractor intends to award direct subcontracts, a description of the type and dollar value of work designated for participation by MBEs and/or WBEs, and the time frames in which such work is scheduled to begin and end. The contractor must engage in good faith efforts to meet the Participation Goals as established for the Task Order unless Agency has granted the contractor a pre-award waiver of the Participation Goals in accordance with Section 6-129 and Part A, Section 10 below.
- THE BIDDER/PROPOSER MUST COMPLETE THE SCHEDULE B INCLUDED SCHEDULE B SUBMITTED BY THE (SCHEDULE B, PART II). A HEREIN BIDDER/PROPOSER WHICH DOES NOT INCLUDE THE VENDOR CERTIFICATION AND REQUIRED AFFIRMATIONS (SEE SECTION V OF PART II) WILL BE DEEMED TO BE NON-RESPONSIVE, UNLESS A FULL WAIVER OF THE PARTICIPATION GOALS IS GRANTED (SCHEDULE B, PART III). IN THE EVENT THAT THE CITY DETERMINES THAT THE BIDDER/PROPOSER HAS SUBMITTED A SCHEDULE B WHERE THE **VENDOR** CERTIFICATION AND REQUIRED AFFIRMATIONS ARE COMPLETED BUT OTHER ASPECTS OF THE SCHEDULE B ARE NOT COMPLETE, OR CONTAIN A COPY OR COMPUTATION ERROR THAT IS AT ODDS WITH THE VENDOR CERTIFICATION AND AFFIRMATIONS, THE BIDDER/PROPOSER WILL BE NOTIFIED BY THE AGENCY AND WILL BE GIVEN FOUR (4) CALENDAR DAYS FROM RECEIPT OF NOTIFICATION TO CURE THE SPECIFIED DEFICIENCIES AND RETURN A COMPLETED SCHEDULE B TO THE AGENCY. FAILURE TO DO SO WILL RESULT IN A DETERMINATION THAT THE BID/PROPOSAL IS NON-RESPONSIVE. RECEIPT OF NOTIFICATION IS DEFINED AS THE DATE NOTICE IS E-MAILED OR FAXED (IF THE BIDDER/PROPOSER HAS PROVIDED AN E-MAIL ADDRESS OR FAX NUMBER), OR NO LATER THAN FIVE (5) CALENDAR DAYS FROM THE DATE OF MAILING OR UPON DELIVERY, IF DELIVERED.
- Where an M/WBE Utilization Plan has been submitted, the Contractor shall, within 30 days of issuance by Agency of a notice to proceed, submit a list of proposed persons or entities to which it intends to award subcontracts within the subsequent 12 months. In the case of multiyear contracts, such list shall also be submitted every year thereafter. The Agency may also require the Contractor to report periodically about the contracts awarded by its direct subcontractors to indirect subcontractors (as defined in Section 6-129(c)(22)). PLEASE NOTE: If this Contract is a public works project subject to GML §101(5) (i.e., a contract valued at or below \$3M for projects in New York City) or if the Contract is subject to a project labor agreement in accordance with Labor Law §222, and the bidder is required to identify at the time of bid submission its intended subcontractors for the Wicks trades (plumbing and gas fitting; steam heating, hot water heating, ventilating and air conditioning (HVAC); and electric wiring), the Contractor must identify all those to which it intends to award construction subcontracts for any portion of the Wicks trade work at the time of bid submission, regardless of what point in the life of the contract such subcontracts will occur. In identifying intended subcontractors in the bid submission, bidders may satisfy any Participation Goals established for this Contract by proposing one or more subcontractors that are MBEs and/or WBEs for any portion of the Wicks trade work. In the event that the Contractor's selection of a subcontractor is disapproved, the Contractor shall have a reasonable time to propose alternate subcontractors.
- 6. MBE and WBE firms must be certified by DSBS in order for the Contractor to credit such firms' participation toward the attainment of the **Participation Goals**. Such certification must occur prior to the

firms' commencement of work. A list of MBE and WBE firms may be obtained from the DSBS website at www.nyc.gov/buycertified, by emailing DSBS at buyer@sbs.nyc.gov, by calling (212) 513-6356, or by visiting or writing DSBS at 110 William St., New York, New York, 10038, 7th floor. Eligible firms that have not yet been certified may contact DSBS in order to seek certification by visiting www.nyc.gov/getcertified, emailing MWBE@sbs.nyc.gov, or calling the DSBS certification helpline at (212) 513-6311. A firm that is certified as both an MBE and a WBE may be counted either toward the goal for MBEs or the goal for WBEs, but not both. No credit shall be given for participation by a graduate MBE or graduate WBE, as defined in Section 6-129(c)(20).

- 7. Where an M/WBE Utilization Plan has been submitted, the Contractor shall, with each voucher for payment, and/or periodically as Agency may require, submit statements, certified under penalty of perjury, which shall include, but not be limited to; the total amount the Contractor paid to its direct subcontractors, and, where applicable pursuant to Section 6-129(j), the total amount direct subcontractors paid to indirect subcontractors; the names, addresses and contact numbers of each MBE or WBE hired as a subcontractor by the Contractor, and, where applicable, hired by any of the Contractor's direct subcontractors; and the dates and amounts paid to each MBE or WBE. The Contractor shall also submit, along with its voucher for final payment: the total amount it paid to subcontractors, and, where applicable pursuant to Section 6-129(j), the total amount its direct subcontractors paid directly to their indirect subcontractors; and a final list, certified under penalty of perjury, which shall include the name, address and contact information of each subcontractor that is an MBE or WBE, the work performed by, and the dates and amounts paid to each.
- 8. If payments made to, or work performed by, MBEs or WBEs are less than the amount specified in the Contractor's M/WBE Utilization Plan, Agency shall take appropriate action, in accordance with Section 6-129 and Article II below, unless the Contractor has obtained a modification of its M/WBE Utilization Plan in accordance with Section 6-129 and Part A, Section 11 below.
- 9. Where an M/WBE Utilization Plan has been submitted, and the Contractor requests a change order the value of which exceeds the greater of 10 percent of the Contract or Task Order, as applicable, or \$500,000, Agency shall review the scope of work for the Contract or Task Order, as applicable, and the scale and types of work involved in the change order, and determine whether the Participation Goals should be modified.
- 10. Pre-award waiver of the **Participation Goals**. (a) A bidder or proposer, or contractor with respect to a Task Order, may seek a pre-award full or partial waiver of the **Participation Goals** in accordance with Section 6-129, which requests that Agency change one or more **Participation Goals** on the grounds that the **Participation Goals** are unreasonable in light of the availability of certified firms to perform the services required, or by demonstrating that it has legitimate business reasons for proposing a lower level of subcontracting in its M/WBE Utilization Plan.
- (b) To apply for a full or partial waiver of the Participation Goals, a bidder, proposer, or contractor, as applicable, must complete Part III (Page 5) of Schedule B and submit such request no later than seven (7) calendar days prior to the date and time the bids, proposals, or Task Orders are due, in writing to the Agency by email at <a href="mailto:poped@ddc.nyc.gov">poped@ddc.nyc.gov</a> or via facsimile at (718) 391-1886. Bidders, proposers, or contractors, as applicable, who have submitted requests will receive an Agency response by no later than two (2) calendar days prior to the due date for bids, proposals, or Task Orders; provided, however, that if that date would fall on a weekend or holiday, an Agency response will be provided by close-of-business on the business day before such weekend or holiday date.
- (c) If the Agency determines that the **Participation Goals** are unreasonable in light of the availability of certified firms to perform the services required, it shall revise the solicitation and extend the deadline for bids and proposals, or revise the Task Order, as applicable.

- (d) Agency may grant a full or partial waiver of the Participation Goals to a bidder, proposer or contractor, as applicable, who demonstrates—before submission of the bid, proposal or Task Order, as applicable—that it has legitimate business reasons for proposing the level of subcontracting in its M/WBE Utilization Plan. In making its determination, Agency shall consider factors that shall include, but not be limited to, whether the bidder, proposer or contractor, as applicable, has the capacity and the bona fide intention to perform the Contract without any subcontracting, or to perform the Contract without awarding the amount of subcontracts represented by the Participation Goals. In making such determination, Agency may consider whether the M/WBE Utilization Plan is consistent with past subcontracting practices of the bidder, proposer or contractor, as applicable, whether the bidder, proposer or contractor, as applicable, has made efforts to form a joint venture with a certified firm, and whether the bidder, proposer, or contractor, as applicable, has made good faith efforts to identify other portions of the Contract that it intends to subcontract.
- 11. Modification of M/WBE Utilization Plan. (a) A Contractor may request a modification of its M/WBE Utilization Plan after award of this Contract. PLEASE NOTE: If this Contract is a public works project subject to GML §101(5) (i.e., a contract valued at or below \$3M for projects in New York City) or if the Contract is subject to a project labor agreement in accordance with Labor Law §222, and the bidder is required to identify at the time of bid submission its intended subcontractors for the Wicks trades (plumbing and gas fitting; steam heating, hot water heating, ventilating and air conditioning (HVAC); and electric wiring), the Contractor may request a Modification of its M/WBE Utilization Plan as part of its bid submission. The Agency may grant a request for Modification of a Contractor's M/WBE Utilization Plan if it determines that the Contractor has established, with appropriate documentary and other evidence, that it made reasonable, good faith efforts to meet the Participation Goals. In making such determination, Agency shall consider evidence of the following efforts, as applicable, along with any other relevant factors:
- (i) The Contractor advertised opportunities to participate in the Contract, where appropriate, in general circulation media, trade and professional association publications and small business media, and publications of minority and women's business organizations;
- (ii) The Contractor provided notice of specific opportunities to participate in the Contract, in a timely manner, to minority and women's business organizations;
- (iii) The Contractor sent written notices, by certified mail or facsimile, in a timely manner, to advise MBEs or WBEs that their interest in the Contract was solicited;
- (iv) The Contractor made efforts to identify portions of the work that could be substituted for portions originally designated for participation by MBEs and/or WBEs in the M/WBE Utilization Plan, and for which the Contractor claims an inability to retain MBEs or WBEs;
- (v) The Contractor held meetings with MBEs and/or WBEs prior to the date their bids or proposals were due, for the purpose of explaining in detail the scope and requirements of the work for which their bids or proposals were solicited;
- (vi) The Contractor made efforts to negotiate with MBEs and/or WBEs as relevant to perform specific subcontracts, or act as suppliers or service providers;
- (vii) Timely written requests for assistance made by the Contractor to Agency's M/WBE liaison officer and to DSBS;
- (viii) Description of how recommendations made by DSBS and Agency were acted upon and an explanation of why action upon such recommendations did not lead to the desired level of participation of MBEs and/or WBEs.

Agency's M/WBE officer shall provide written notice to the Contractor of the determination.

(b) The Agency may modify the **Participation Goals** when the scope of the work has been changed by the Agency in a manner that affects the scale and types of work that the Contractor indicated in its **M/WBE** Utilization Plan would be awarded to subcontractors.

- 12. If this Contract is for an indefinite quantity of construction, standard or professional services or is a requirements type contract and the Contractor has submitted an M/WBE Utilization Plan and has committed to subcontract work to MBEs and/or WBEs in order to meet the Participation Goals, the Contractor will not be deemed in violation of the M/WBE Program requirements for this Contract with regard to any work which was intended to be subcontracted to an MBE and/or WBE to the extent that the Agency has determined that such work is not needed.
- 13. If Participation Goals have been established for this Contract or a Task Order issued pursuant to this Contract, at least once annually during the term of the Contract or Task Order, as applicable, Agency shall review the Contractor's progress toward attainment of its M/WBE Utilization Plan, including but not limited to, by reviewing the percentage of work the Contractor has actually awarded to MBE and/or WBE subcontractors and the payments the Contractor made to such subcontractors.
- 14. If Participation Goals have been established for this Contract or a Task Order issued pursuant to this Contract, Agency shall evaluate and assess the Contractor's performance in meeting those goals, and such evaluation and assessment shall become part of the Contractor's overall contract performance evaluation.

## PART B: MISCELLANEOUS

- 1. The Contractor shall take notice that, if this solicitation requires the establishment of an M/WBE Utilization Plan, the resulting contract may be audited by DSBS to determine compliance with Section 6-129. See §6-129(e)(10). Furthermore, such resulting contract may also be examined by the City's Comptroller to assess compliance with the M/WBE Utilization Plan.
- 2. Pursuant to DSBS rules, construction contracts that include a requirement for an M/WBE Utilization Plan shall not be subject to the law governing Locally Based Enterprises set forth in Section 6-108.1 of the Administrative Code of the City of New York.
- 3. DSBS is available to assist contractors and potential contractors in determining the availability of MBEs and/or WBEs to participate as subcontractors, and in identifying opportunities that are appropriate for participation by MBEs and/or WBEs in contracts.
- 4. Prospective contractors are encouraged to enter into qualified joint venture agreements with MBEs and/or WBEs as defined by Section 6-129(c)(30).
- 5. By submitting a bid or proposal the Contractor hereby acknowledges its understanding of the M/WBE Program requirements set forth herein and the pertinent provisions of Section 6-129, and any rules promulgated thereunder, and if awarded this Contract, the Contractor hereby agrees to comply with the M/WBE Program requirements of this Contract and pertinent provisions of Section 6-129, and any rules promulgated thereunder, all of which shall be deemed to be material terms of this Contract. The Contractor hereby agrees to make all reasonable, good faith efforts to solicit and obtain the participation of MBEs and/or WBEs to meet the required **Participation Goals**.

#### ARTICLE II. ENFORCEMENT

1. If Agency determines that a bidder or proposer, as applicable, has, in relation to this procurement, violated Section 6-129 or the DSBS rules promulgated pursuant to Section 6-129, Agency may disqualify such bidder or proposer, as applicable, from competing for this Contract and the Agency may revoke such bidder's or proposer's prequalification status, if applicable.

- 2. Whenever Agency believes that the Contractor or a subcontractor is not in compliance with Section 6-129 or the DSBS rules promulgated pursuant to Section 6-129, or any provision of this Contract that implements Section 6-129, including, but not limited to any M/WBE Utilization Plan, Agency shall send a written notice to the Contractor describing the alleged noncompliance and offering the Contractor an opportunity to be heard. Agency shall then conduct an investigation to determine whether such Contractor or subcontractor is in compliance.
- 3. In the event that the Contractor has been found to have violated Section 6-129, the DSBS rules promulgated pursuant to Section 6-129, or any provision of this Contract that implements Section 6-129, including, but not limited to, any M/WBE Utilization Plan, Agency may determine that one of the following actions should be taken:
- (a) entering into an agreement with the Contractor allowing the Contractor to cure the violation;
- (b) revoking the Contractor's pre-qualification to bid or make proposals for future contracts;
- (c) making a finding that the Contractor is in default of the Contract;
- (d) terminating the Contract;
- (e) declaring the Contractor to be in breach of Contract;
- (f) withholding payment or reimbursement;
- (g) determining not to renew the Contract;
- (h) assessing actual and consequential damages;
- (i) assessing liquidated damages or reducing fees, provided that liquidated damages may be based on amounts representing costs of delays in carrying out the purposes of the M/WBE Program, or in meeting the purposes of the Contract, the costs of meeting utilization goals through additional procurements, the administrative costs of investigation and enforcement, or other factors set forth in the Contract;
- (j) exercising rights under the Contract to procure goods, services or construction from another contractor and charge the cost of such contract to the Contractor that has been found to be in noncompliance; or
- (k) taking any other appropriate remedy.
- 4. If an M/WBE Utilization Plan has been submitted, and pursuant to this Article II, Section 3, the Contractor has been found to have failed to fulfill its Participation Goals contained in its M/WBE Utilization Plan or the Participation Goals as modified by Agency pursuant to Article I, Part A, Section 11, Agency may assess liquidated damages in the amount of ten percent (10%) of the difference between the dollar amount of work required to be awarded to MBE and/or WBE firms to meet the Participation Goals and the dollar amount the Contractor actually awarded and paid, and/or credited, to MBE and/or WBE firms. In view of the difficulty of accurately ascertaining the loss which the City will suffer by reason of Contractor's failure to meet the Participation Goals, the foregoing amount is hereby fixed and agreed as the liquidated damages that the City will suffer by reason of such failure, and not as a penalty. Agency may deduct and retain out of any monies which may become due under this Contract the amount of any such liquidated damages; and in case the amount which may become due under this Contract shall be less than the amount of liquidated damages suffered by the City, the Contractor shall be liable to pay the difference.
- 5. Whenever Agency has reason to believe that an MBE and/or WBE is not qualified for certification, or is participating in a contract in a manner that does not serve a commercially useful function (as defined in Section 6-129(c)(8)), or has violated any provision of Section 6-129, Agency shall notify the Commissioner of DSBS who shall determine whether the certification of such business enterprise should be revoked.

- 6. Statements made in any instrument submitted to Agency pursuant to Section 6-129 shall be submitted under penalty of perjury and any false or misleading statement or omission shall be grounds for the application of any applicable criminal and/or civil penalties for perjury. The making of a false or fraudulent statement by an MBE and/or WBE in any instrument submitted pursuant to Section 6-129 shall, in addition, be grounds for revocation of its certification.
- 7. The Contractor's record in implementing its M/WBE Utilization Plan shall be a factor in the evaluation of its performance. Whenever Agency determines that a Contractor's compliance with an M/WBE Utilization Plan has been unsatisfactory, Agency shall, after consultation with the City Chief Procurement Officer, file an advice of caution form for inclusion in VENDEX as caution data.

IN WITNESS WHEREOF, the Commissioner, on behalf of the City of New York, and the Contractor, have executed this agreement in quadruplicate, two parts of which are to remain with the Commissioner, another to be filed with the Comptroller of the City, and the fourth to be delivered to the Contractor.

THE CITY OF NEW YORK

By: Music Fulls
Commissioner

CONTRACTOR:

DIFAZIO Infrastructe / DIFAZIO Industries, J.V.

By: (Member of Firm or Officer of Corporation)

Title: business licector

(Where Contractor is a Corporation, add):

Attest:

Secretary

(Seal)

# ACKNOWLEDGEMENT OF PRINCIPAL, IF A CORPORATION \_\_ County of QULING 2 day of Jy 2019, before me personally came Toseph WBINTO to me known who, being by me duly sworn did depose and say that he resides at 29-47 166 9t. Overs M. that he is the pusiness lirected of the corporation described in and which executed the foregoing instrument; that he knows the seal of said corporation; that one of the seals affixed to said instrument is such seal; that it was so affixed by order of the directors of said corporation, and that he signed his name thereto by like order. BRENDA A. BARREIRO Notary Public, State of New York No. 01BA6351073 Qualified in Kings County Commission Expires Nov. 28, 20 Notary Public or Commissioner of Deeds ACKNOWLEDGEMENT OF PRINCIPAL, IF A PARTNERSHIP State of \_\_\_\_\_\_ County of \_\_\_\_\_ ss: On this \_\_\_\_\_ day of \_\_\_\_\_, \_\_\_\_, before me personally appeared \_ to me known, and known to me to be one of the members of the firm of described in and who executed the foregoing instrument; and he acknowledged to me that he executed the same as and for the act and deed of said firm. Notary Public or Commissioner of Deeds ACKNOWLEDGEMENT OF PRINCIPAL, IF AN INDIVIDUAL County of \_\_\_\_\_ss: State of On this \_\_\_\_\_ day of \_\_\_\_\_, \_\_\_\_, before me personally appeared \_\_\_ to me known, and known to me to be the person described in and who executed the foregoing instrument; and acknowledged that he executed the same.

Notary Public or Commissioner of Deeds

# ACKNOWLEDGEMENT BY COMMISSIONER

State of New York	County of Quens	ss:	
On this 6th day of 114 to me known, and known to be to The City of New York, the personand acknowledged to me that he	ne Deputy Commissioner of on described as such in and	the Department of Design who as such executed the	n and Construction of foregoing instrument
mentioned.	Budit	+ Pano	BRENDA A. BARREIRO Notary Public, State of New York No. 01BA6351073 Qualified in Kings County ommission Expires Nov. 28, 20

Notary Public or Commissioner of Deeds

# AUTHORITY

# MAYOR'S CERTIFICATE NO. CBX BUDGET DIRECTOR'S CERTIFICATE NO.

DATED DATED

# APPROPRIATION COMMISSIONER'S CERTIFICATE

In conformity with the provisions of Section 6-101 of the Administrative Code of the York, it is hereby certified that the estimated cost of the work, materials and supplies required to Contract amounting to	City of New by the within
Contract, amounting to	
Eight million eight hundred eighty-eight thousand eight	
Eight pullion eight hundred eighty-eight thousand eight hundred eighty-eight dollars and eighty-eight cepts	
Dollars (\$	
is chargeable to the fund of the Department of Design and Construction entitled Code	
Department of Design and Construction	
I hereby certify that the specifications contained herein comply with the terms and contained herein	ditions of the
COMPTROLLER'S CERTIFICATE	
The City of New York	
Pursuant to the provisions of Section 6-101 of the Administrative Code of the City of hereby certify that there remains unapplied and unexpended a balance of the above meapplicable to this Contract sufficient to pay the estimated expense of executing the same viz:	New York, I
\$	
Comptroller	
	· · · · · · · · · · · · · · · · · · ·

# MAYOR'S CERTIFICATE OR CERTIFICATE OF THE DIRECTOR OF THE BUDGET

<u>Performance Bond #1 (Pages 100 to 103)</u>: Use if the total contract price is \$5 Million Or Less. Performance Bond #1 has been approved by the U.S. Small Business Administration ("SBA") for participation in its Bond Guarantee Program.

PERFORMANCE BOND #1 (Page 1)

# PERFORMANCE BOND #1

KNOW ALL PERSO	NS BY THESE PRESE	ENTS:,			
					·
hereinafter referred to a	as the "Principal,"				
					·
hereinafter referred to YORK, hereinafter refe of	as the "Surety" ("Sureterred to as the "City" or t	ties") are held to its successors	and firmly bound and assigns in the	to THE CITY penal sum	OF NEW
administrators, success	Dollars, ell and truly to be made sors and assigns, jointly a	e, we, and each and severally, fir	of us, bind ourse mly by these pres	elves, our heirs, ents.	, executors,
WHEREAS, the Fine	ipai is about to effici, or	nas entered, into	a Contract in with	will the co	ity 101
		<u> </u>			
full;  NOW, THER representatives or ass amendments, additions true intent and mean maintenance for the p from all cost and dama	ract is annexed to and he REFORE, the conditions igns, shall well and fa s and alterations thereto ing, including repair a eriods stated in the Con- age which it may suffer the	s of this obligate ithfully perform that may herea and or replacen tract, and shall by reason of the	ion are such that n the said Contra- fter be made, acc nent of defective fully indemnify a Principal's defaul	if the Principa act and all mo ording to its te work and gu nd save harmle t of the Contrac	l, his or its odifications, arms and its arantees of ess the City ot, and shall

<u>Performance Bond #1 (Pages 100 to 103)</u>: Use if the total contract price is \$5 Million Or Less. Performance Bond #1 has been approved by the U.S. Small Business Administration ("SBA") for participation in its Bond Guarantee Program.

PERFORMANCE BOND #1 (Page 2)

good any such default and shall protect the said City of New York against, and pay any and all amounts, damages, cost and judgments which may or shall be recovered against said City or its officers or agents or which the said City of New York may be called upon to pay any person or corporation by reason of any damages arising or growing out of the Principal's default of the Contract, then this obligation shall be null and void, otherwise to remain in full force and effect.

The Surety (Sureties), for value received, hereby stipulates and agrees, upon written notice from the City that the City has determined that the Principal is in default of the Contract, to (1) pay the City the cost to complete the contract as determined by the City in excess of the balance of the Contract held by the City, plus any damages or costs to which the City is entitled, up to the full amount of the above penal sum, (2) fully perform and complete the Work to be performed under the Contract, pursuant to the terms, conditions, and covenants thereof, or (3) tender a completion Contractor that is acceptable to the City. The Surety (Sureties) further agrees, at its option, either to notify the City that it elects to pay the city the cost of completion plus any applicable damages and costs under option (1) above, or to commence and diligently perform the Work specified in the Contract, including physical site work, within twenty-five (25) business days after written notice thereof from the City and, if the Surety elects to fully perform and complete the Work, then to complete all Work within the time set forth in the Contract or such other time as agreed to between the City and Surety in accordance with the Contract. If the Surety elects to tender payment pursuant to (1) above, then the Surety shall tender such amount within fifteen (15) business days notification from the City of the cost of completion. The Surety and the City reserve all rights and defenses each may have against the other; provided, however, that the Surety expressly agrees that its reservation of rights shall not provide a basis for non-performance of its obligation to pay the City the cost of completion, to commence and complete all Work as provided herein, or to tender a completion contractor.

The Surety (Sureties), for value received, for itself and its successors and assigns, hereby stipulates and agrees that the obligation of said Surety (Sureties) and its bond shall be in no way impaired or affected by any extension of time, modification, omission, addition, or change in or to the said Contract or the Work to be performed thereunder, or by any payment thereunder before the time required therein, or by any waiver of any provisions thereof, or any moneys due or to become due thereunder; and said Surety (Sureties) does hereby waive notice of any and all of such extensions, modifications, omissions, additions, changes, payments, and waivers, and hereby expressly stipulates and agrees that any and all things done and omitted to be done by and in relation to subcontractors shall have the same effect as to said Surety (Sureties) as though done or omitted to be done by or in relation to said Principal. Notwithstanding the above, if the City makes payments to the Principal before the time required by the contract that in the aggregate exceed \$100,000 or 10% of the Contract price, whichever is less, and that have not become earned prior to the Principal being found to be in default, then all payments made to the Principal before the time required by the Contract shall be added to the remaining contract value available to be paid for the completion of the Contract as if such sums had not been paid to the Principal, but shall not provide a basis for non-performance of its obligation to pay the City the cost of completion, to commence and to complete all Work as provided herein, or to tender a completion contractor.

Performance Bond #1 (Pages 100 to 103): Use if the total contract price is \$5 Million Or Less. Performance Bond #1 has been approved by the U.S. Small Business Administration ("SBA") for participation in its Bond Guarantee Program.

PERFORMANCE BOND #1 (Page 3)

IN WITNESS WHEREOF, The Principal and the Surety (Sureties) have hereunto set their hands and seals, and such of them as are corporations have caused their corporate seals to be hereunto affixed and these presents to be signed by their proper officers, this

	day of		, 20	
(Seal)			•	٠
			·	(L.S.)
	•		Principal	
		D	· · · · · · · · · · · · · · · · · · ·	
(C1)		Ву:		
Seal)			Surety	
				•
e sellen		Dar		
		By:		
(Seal)			Surety	
		D		
		By:		
(Seal)		:	Surety	
		By:		
(Seal)			Surety	
(2002)				
		By:		
(Seal)			Surety	
(Bour)				
		By:		<u> </u>
Bond Premium Rate	e		•	
Bond Premium Cos	t		1	

ire partners.

If the Contractor (Principal) is a corporation, the bond should be signed in its correct corporate name by a duly authorized officer, agent, or attorney-in-fact.

There should be executed an appropriate number of counterparts of the bond corresponding to the number of counterparts of the Contract.

CITY OF NEW YORK DDC

Performance Bond #1 (Pages 100 to 103): Use if the total contract price is \$5 Million Or Less. Performance Bond #1 has been approved by the U.S. Small Business Administration ("SBA") for participation in its Bond Guarantee Program.

PERFORMANCE BOND #1 (Page 4)

# ACKNOWLEDGMENT OF PRINCIPAL IF A CORPORATION

State of	Count	y of	ss:
On this	day of	. 20	hefore me nemenally
to me known, who, be	eing by me duly sworn did dep	ose and say that he/she resid	es
at		Abotholes (-1)	
of the cornoration des	scribed in and which executed	; that he/she is the	d that he/she signed his/her name to
the foregoing instrum	ent by order of the directors of	soid comparation as the July	d that he/she signed his/her name to authorized and binding act thereof.
	one of the discount of	said corporation as the duly	authorized and binding act thereof.
Notary Public or Com	missioner of Deeds.		
	ACKNOWLEDGMENT (	OF PRINCIPAL IF A PAR	TNERSHIP
tate of	County		
	County	01	ss:
)n this	day of	. 20	hefore me nersonally
ame	,		before me personally
o me known, who, be	ing by me duly sworn did disp	ose and say that he/she resid	es
	<del></del>		
· · · · · · · · · · · · · · · · · · ·	4	; that he/she is	partner of
	, a limited/general partn	ership existing under the lav	vs of the State of
otary Public or Com	missioner of Deeds.	$= \frac{1}{2} \left( \frac{1}{2} \right) $	
	ACKNOWLEDGMENT O	F PRINCIPAL IF AN INI	NIVIDITAT
		The second of th	the state of the s
ate of	County	of	ss:
me_	uay or	, 20	before me personally
	ng by me duly sworn did depos	se and say that he/she resider	3 3
		_, and that he/she is the ind	ividual whose name is
bscribed to the within	instrument and acknowledged	I to me that by his/her signat	ure on the
strument, said individ	lual executed the instrument.	·	
•			
otary Public or Comm	pissioner of Deeds	•	
* .			
oresentative of Principal Attorney or other cert	al or Surety; (c) a duly certified ificate of authority of its agent.	cate of authority where bond extract from By-Laws or res officer or representative was	the respective parties; (b) appropriate is executed by agent, officer or other olutions of Surety under which Power issued, and (d) certified copy of lates
ublished financial stater	ment of assets and liabilities of S	urety.	and (a) certified copy of late

Affix Acknowledgments and Justification of Sureties.

# PERFORMANCE BOND #2 (Page 1)

# PERFORMANCE BOND #2

BOND NO. 09322213

	DiFazio Infrastructure / DiFazio Industries, J.V.
	38 Kinsey Place
	Staten Island, NY 10303
	r referred to as the "Principal,"  Fidelity And Deposit Company of Maryland
and,	
	1400 American Lane, Tower I, 18th Floor
	Schaumburg, IL 60196-1056
VADE 1	er referred to as the "Surety" ("Sureties") are held and firmly bound to THE CITY OF NEW ereinafter referred to as the "City" or to its successors and assigns in the penal sum at Million Eight Hundred Eighty-Eight Thousand Eight Hundred
Eigl	ty-Eight and 88/100
	C. 1. III. States for the normant of
	Dollars, lawful money of the United States for the payment of sum of money well and truly to be made, we, and each of us, bind ourselves, our heirs, administrators, successors and assigns, jointly and severally, firmly by these presents.
which sa executor	id sum of money well and truly to be made, we, and each of us, bind ourselves, our none, administrators, successors and assigns, jointly and severally, firmly by these presents.
which so executor WHERI	id sum of money well and truly to be made, we, and each of us, bind ourselves, our none, administrators, successors and assigns, jointly and severally, firmly by these presents.  CAS, the Principal is about to enter, or has entered, into a Contract in writing with the City for
which so executor  WHERI  FMS ID	id sum of money well and truly to be made, we, and each of us, bind ourselves, our none, administrators, successors and assigns, jointly and severally, firmly by these presents.  CAS, the Principal is about to enter, or has entered, into a Contract in writing with the City for BED-778A E-PIN: 85019B0045001 DDC PIN: 8502014WM0004C Installation of trunk and
which so executor  WHERI  FMS ID  Distribu	id sum of money well and truly to be made, we, and each of us, bind ourselves, our none, administrators, successors and assigns, jointly and severally, firmly by these presents.  CAS, the Principal is about to enter, or has entered, into a Contract in writing with the City for BED-778A E-PIN: 85019B0045001 DDC PIN: 8502014WM0004C Installation of trunk and ion of Water Mains, Combined Sewer Replacement And Appurtenances in Atlantic Avenue
which so executor  WHERI  FMS ID  Distribut  Between	id sum of money well and truly to be made, we, and each of us, bind ourselves, our house, administrators, successors and assigns, jointly and severally, firmly by these presents.  CAS, the Principal is about to enter, or has entered, into a Contract in writing with the City for BED-778A E-PIN: 85019B0045001 DDC PIN: 8502014WM0004C Installation of trunk and ion of Water Mains, Combined Sewer Replacement And Appurtenances in Atlantic Avenue Carlton Ave & S. Portland Ave-Borough of Brooklyn
which so executor  WHERI  FMS ID  Distribut  Between	id sum of money well and truly to be made, we, and each of us, bind ourselves, our none, administrators, successors and assigns, jointly and severally, firmly by these presents.  CAS, the Principal is about to enter, or has entered, into a Contract in writing with the City for BED-778A E-PIN: 85019B0045001 DDC PIN: 8502014WM0004C Installation of trunk and ion of Water Mains, Combined Sewer Replacement And Appurtenances in Atlantic Avenue

shall fully reimburse and repay the City for all outlay and expense which the City may incur in making

PERFORMANCE BOND #2 (Page 2)

good any such default and shall protect the said City of New York against, and pay any and all amounts, damages, cost and judgments which may or shall be recovered against said City or its officers or agents or which the said City of New York may be called upon to pay any person or corporation by reason of any damages arising or growing out of the Principal's default of the Contract, then this obligation shall be null and void, otherwise to remain in full force and effect.

The Surety (Sureties), for value received, hereby stipulates and agrees, upon written notice from the City that the City has determined that the Principal is in default of the Contract, to either (1) pay the full amount of the above penal sum in complete discharge and exoneration of this bond and of all the liabilities of the Surety relating to this bond, or (2) fully perform and complete the Work to be performed under the Contract, pursuant to the terms, conditions, and covenants thereof. The Surety (Sureties) further agrees, at its option, either to tender the penal sum or to commence and diligently perform the Work specified in the Contract, including physical site work, within twenty-five (25) business days after written notice thereof from the City and to complete all Work within the time set forth in the Contract or such other time as agreed to between the City and Surety in accordance with the Contract. The Surety and the City reserve all rights and defenses each may have against the other; provided, however, that the Surety expressly agrees that its reservation of rights shall not provide a basis for non-performance of its obligation to commence and to complete all Work as provided herein.

The Surety (Sureties), for value received, for itself and its successors and assigns, hereby stipulates and agrees that the obligation of said Surety (Sureties) and its bond shall be in no way impaired or affected by any extension of time, modification, omission, addition, or change in or to the said Contract or the Work to be performed thereunder, or by any payment thereunder before the time required therein, or by any waiver of any provisions thereof, or by any assignment, subletting or other transfer thereof or of any Work to be performed or any moneys due or to become due thereunder; and said Surety (Sureties) does hereby waive notice of any and all of such extensions, modifications, omissions, additions, changes, payments, waivers, assignments, subcontracts and transfers, and hereby expressly stipulates and agrees that any and all things done and omitted to be done by and in relation to assignees, subcontractors, and other transferees shall have the same effect as to said Surety (Sureties) as though done or omitted to be done by or in relation to said Principal.

# PERFORMANCE BOND #2 (Page 3)

IN WITNESS WHEREOF, The Principal and the Surety (Sureties) have hereunto set their hands and seals, and such of them as are corporations have caused their corporate seals to be hereunto affixed and these presents to be signed by their proper officers, this

9th	day of	July20
(Seal)		DiFazio Infrastructure / DiFazio Industries, J.V. (L.S.)
(Seal)		By: Surety
		By: Aklima Norhagan Attantonia Rest
(Seal)		Aklima Noorhassan, Attorney-in-Fact Surety
		By:
(Seal)		Surety
		Ву:
(Seal)		Surety
		By:
(Seal)		Surety
•		Ву:
Bond Premium Rate	Sliding Scale	· · · · · · · · · · · · · · · · · · ·
Bond Premium Cost	\$54,093.00	
If the Contractor (Prin partners.	ncipal) is a partnership, th	e bond should be signed by each of the individuals who ar

If the Contractor (Principal) is a corporation, the bond should be signed in its correct corporate name by a duly authorized officer, agent, or attorney-in-fact.

There should be executed an appropriate number of counterparts of the bond corresponding to the number

of counterparts of the Contract.

# ACKNOWLEDGEMENT BY JOINT VENTURE

STATE OF New York
COUNTY OF Richmond

ON THE DAY OF JULY 2019, BEFORE ME PERSONALLY CAME

A MEMBER OF THE JOINT VENTURE OF DIFAZIO

INFRASTRUCTURE / DIFAZIO INDUSTRIES JOINT VENTURE TO ME KNOWN AND KNOWN TO ME TO BE THE PERSON DESCRIBED IN AND WHO EXECUTED THE FOREGOING INSTRUMENT AND ACKNOWLEDGED TO ME THAT (S)HE EXECUTED THE SAME AS AND FOR THE ACT AND DEED OF THE SAID JOINT VENTURE.

SOFIA PAVLIDIS
Notary Public, State of New York
No. 43-4931677
Qualified in Richmond County
Commission Expires July 18, 20 22

Notary Public

**ACKNOWLEDGEMENT OF SURETY** 

STATE OF NEW YORK,)
COUNTY OF NEW YORK,)

ON THE 9th DAY OF July, 2019, BEFORE ME PERSONALLY CAME Aklima Noorhassan TO ME KNOWN, WHO, BEING BY ME DULY SWORN, DID DEPOSE AND SAY THAT (S)HE RESIDES AT New York, New York THAT (S)HE IS THE ATTORNEY-IN-FACT OF FIDELITY AND DEPOSITY Company of Maryland THE CORPORATION DESCRIBED IN AND WHICH EXECUTED THE ABOVE INSTRUMENT; THAT (S)HE KNOWS THE SEAL OF SAID CORPORATION; THAT ONE OF THE SEALS AFFIXED TO THE FOREFGOING INSTRUMENT IS SUCH SEAL; THAT IT WAS SO AFFIXED BY ORDER OF THE BOARD OF DIRECTORS OF SAID CORPORATION; AND THAT (S)HE SIGNED HIS/HER NAME THERETO BY LIKE ORDER.

Notary Public

ANNE L. POTTER
NOTARY PUBLIC-STATE OF NEW YORK
No. 01PO6283845
Qualified In Queens County
My Commission Expires 06-17-2021

PERFORMANCE BOND #2 (Page 4)

## ACKNOWLEDGMENT OF PRINCIPAL IF A CORPORATION

State of		County of		ss:	•
On this	day of	. 20	 	before me personally	
come			•		
to me known, who	o, being by me duly swo	rn did depose and say the	at he resides		
at	•	; that he/she	is the	•	
or the corporation	i nescriben in ana amici	ii everning me minelenini	E THOU WILLOUIS MINN.	he/she signed his/her name zed and binding act thereof.	to the
Notary Public or 0	Commissioner of Deeds.	<del>-</del>			
	ACKNOWLEDO	EMENT OF PRINCIP	AL IF A PART!	<u>vership</u>	
State of		County of		ss:	
				•	
On this	day of	, 20	)	before me personally	
to me known, who	o, being by me duly swo	rn did depose and say th	at he/she resides		
at		•			
		; , 4b -4 b -/-b -		partne	r of
		; that he/she nited/general partnership	1Sthe	lowe of the State of	1.01
	, a lim	nted/general partnership	existing under the	forescing instrument:	•
	, the partie	ership described in and v	All a duly authorize	d and hinding act of	
	gned his/her name to the	foregoing instrument as	the duly additionize	at and billding act of	•
said partnership.			•	•	
	•				
Notary Public or	Commissioner of Deeds	<del>-</del>			
	ACKNOWLED	GMENT OF PRINCI	AL IF AN IND	VIDUAL	•
State of		County of		ss:	
•					
On this	day of	, 20	)	before me personally	
came		•		<del>-</del>	
to me known, who	o, being by me duly swo	rn did depose and say th	at he/she resides		
at				_	
		, and that he			
		cknowledged to me that I	by his/her signatur	e on the	
instrument, said is	ndividual executed the in	nstrument.			
•	;				
	C CD - 1-	<u>.</u>			
Notary Public or	Commissioner of Deeds	•	,		•
duly certified copy representative of I of Attorney or oth	y of Power of Attorney or Principal or Surety: (c) a	r other certificate of auth- duly certified extract from of its agent, officer or re	ority where bond is n By-Laws or resol	ne respective parties; (b) appropries executed by agent, officer of utions of Surety under which sued, and (d) certified copy of the copy	r other Power
		*****	*		

# ZURICH AMERICAN INSURANCE COMPANY COLONIAL AMERICAN CASUALTY AND SURETY COMPANY FIDELITY AND DEPOSIT COMPANY OF MARYLAND POWER OF ATTORNEY

KNOW ALL MEN BY THESE PRESENTS: That the ZURICH AMERICAN INSURANCE COMPANY, a corporation of the State of New York, the COLONIAL AMERICAN CASUALTY AND SURETY COMPANY, a corporation of the State of Illinois, and the FIDELITY AND DEPOSIT COMPANY OF MARYLAND a corporation of the State of Illinois (herein collectively called the "Companies"), by Robert D. Murray, Vice President, in pursuance of authority granted by Article V, Section 8, of the By-Laws of said Companies, which are set forth on the reverse side hereof and are hereby certified to be in full force and effect on the date hereof, do hereby nominate, constitute, and appoint Debra A. DEMING, Cynthia FARRELL, Sandra DIAZ, Susan A. WELSH, Aklima NOORHASSAN, Francesca KAZMIERCZAK, Frances RODRIQUEZ and Peter HEALY, all of New York, New York, EACH, its true and lawful agent and Attorney-in-Fact, to make, execute, seal and deliver, for, and on its behalf as surety, and as its act and deed: any and all bonds and undertakings, and the execution of such bonds or undertakings in pursuance of these presents, shall be as binding upon said Companies, as fully and amply, to all intents and purposes, as if they had been duly executed and acknowledged by the regularly elected officers of the ZURICH AMERICAN INSURANCE COMPANY at its office in New York, New York., the regularly elected officers of the FIDELITY AND SURETY COMPANY at its office in Owings Mills, Maryland., and the regularly elected officers of the FIDELITY AND DEPOSIT COMPANY OF MARYLAND at its office in Owings Mills, Maryland., in their own proper persons.

The said Vice President does hereby certify that the extract set forth on the reverse side hereof is a true copy of Article V, Section 8, of the By-Laws of said Companies, and is now in force.

IN WITNESS WHEREOF, the said Vice-President has hereunto subscribed his/her names and affixed the Corporate Seals of the said ZURICH AMERICAN INSURANCE COMPANY, COLONIAL AMERICAN CASUALTY AND SURETY COMPANY, and FIDELITY AND DEPOSIT COMPANY OF MARYLAND, this 6<sup>th</sup> day of March, A.D. 2019.







ATTEST: ZURICH AMERICAN INSURANCE COMPANY COLONIAL AMERICAN CASUALTY AND SURETY COMPANY FIDELITY AND DEPOSIT COMPANY OF MARYLAND

By: Robert D. Murray Vice President

Dawn & Brown

By: Dawn E. Brown
Secretary

State of Maryland County of Baltimore

On this 6th day of March, A.D. 2019, before the subscriber, a Notary Public of the State of Maryland, duly commissioned and qualified, **Robert D. Murray, Vice President and Dawn E. Brown, Secretary** of the Companies, to me personally known to be the individuals and officers described in and who executed the preceding instrument, and acknowledged the execution of same, and being by me duly sworn, deposeth and saith, that he/she is the said officer of the Company aforesaid, and that the seals affixed to the preceding instrument are the Corporate Seals of said Companies, and that the said Corporate Seals and the signature as such officer were duly affixed and subscribed to the said instrument by the authority and direction of the said Corporations.

IN TESTIMONY WHEREOF, I have hereunto set my hand and affixed my Official Seal the day and year first above written.

Pyst

Constance A. Dunn, Notary Public My Commission Expires: July 9, 2019

# **EXTRACT FROM BY-LAWS OF THE COMPANIES**

"Article V, Section 8, <u>Attorneys-in-Fact</u>. The Chief Executive Officer, the President, or any Executive Vice President or Vice President may, by written instrument under the attested corporate seal, appoint attorneys-in-fact with authority to execute bonds, policies, recognizances, stipulations, undertakings, or other like instruments on behalf of the Company, and may authorize any officer or any such attorney-in-fact to affix the corporate seal thereto; and may with or without cause modify of revoke any such appointment or authority at any time."

#### CERTIFICATE

I, the undersigned, Secretary of the ZURICH AMERICAN INSURANCE COMPANY, the COLONIAL AMERICAN CASUALTY AND SURETY COMPANY, and the FIDELITY AND DEPOSIT COMPANY OF MARYLAND, do hereby certify that the foregoing Power of Attorney is still in full force and effect on the date of this certificate; and I do further certify that Article V, Section 8, of the By-Laws of the Companies is still in force.

This Power of Attorney and Certificate may be signed by facsimile under and by authority of the following resolution of the Board of Directors of the ZURICH AMERICAN INSURANCE COMPANY at a meeting duly called and held on the 15th day of December 1998.

RESOLVED: "That the signature of the President or a Vice President and the attesting signature of a Secretary or an Assistant Secretary and the Seal of the Company may be affixed by facsimile on any Power of Attorney...Any such Power or any certificate thereof bearing such facsimile signature and seal shall be valid and binding on the Company."

This Power of Attorney and Certificate may be signed by facsimile under and by authority of the following resolution of the Board of Directors of the COLONIAL AMERICAN CASUALTY AND SURETY COMPANY at a meeting duly called and held on the 5th day of May, 1994, and the following resolution of the Board of Directors of the FIDELITY AND DEPOSIT COMPANY OF MARYLAND at a meeting duly called and held on the 10th day of May, 1990.

RESOLVED: "That the facsimile or mechanically reproduced seal of the company and facsimile or mechanically reproduced signature of any Vice-President, Secretary, or Assistant Secretary of the Company, whether made heretofore or hereafter, wherever appearing upon a certified copy of any power of attorney issued by the Company, shall be valid and binding upon the Company with the same force and effect as though manually affixed.

IN TESTIMONY WHEREOF, thereunto subscribed my name and affixed the corporate seals of the said Companies, this day of





By:

Brian M. Hodges Vice President

Kum Hodge

TO REPORT A CLAIM WITH REGARD TO A SURETY BOND, PLEASE SUBMIT A COMPLETE DESCRIPTION OF THE CLAIM INCLUDING THE PRINCIPAL ON THE BOND, THE BOND NUMBER, AND YOUR CONTACT INFORMATION TO:

Zurich Surety Claims 1299 Zurich Way Schaumburg, IL 60196-1056 www.reportsfclaims@zurichna.com 800-626-4577

# THE FIDELITY AND DEPOSIT COMPANY

OF MARYLAND 1299 Zurich Way Schaumburg, IL 60196

## Statement of Financial Condition As Of December 31, 2018

#### **ASSETS**

ASSETS		
Bonds	\$	245,255,635
Stocks		22,855,569
Cash and Short Term Investments		3,092,872
		73,242,781
Reinsurance Recoverable	***************************************	
Federal Income Tax Recoverable		42,258
Other Accounts Receivable		4,801,363
TOTAL ADMITTED ASSETS	. \$	349,290,278
TOTAL ADMITTED ASSETS	***************************************	
LIABILITIES, SURPLUS AND OTHER FUNDS  Reserve for Taxes and Expenses	\$\$\$\$ 5,000,000	125,000 28,621,373
Surplus	200,709,710	
Surplus as regards Policyholders		273,709,716
TOTAL	\$	349,290,478
1U1AL		

Securities carried at \$162,739,508 in the above statement are deposited with various states as required by law.

Securities carried on the basis prescribed by the National Association of Insurance Commissioners. On the basis of market quotations for all bonds and stocks owned, the Company's total admitted assets at December 31, 2018 would be \$349,736,423 and surplus as regards policyholders \$274,155,661.

I, DENNIS F. KERRIGAN, Corporate Secretary of the FIDELITY AND DEPOSIT COMPANY OF MARYLAND, do hereby certify that the foregoing statement is a correct exhibit of the assets and liabilities of the said Company on the 31st day of December, 2018.

Corporate Secretary

State of Illinois City of Schaumburg

SS:

Subscribed and sworn to, before me, a Notary Public of the State of Illinois, in the City of Schaumburg, this 20th day of March, 2019.

Notary Public

KATHERINE R SCHULTZ
Official Seal
Notary Public - State of Illinois
My Commission Expires Nov 16, 2019

# CERTIFICATE OF SOLVENCY UNDER SECTION 1111 OF THE NEW YORK INSURANCE LAW

# STATE OF NEW YORK DEPARTMENT OF FINANCIAL SERVICES

It is hereby certified that

# FIDELITY AND DEPOSIT COMPANY OF MARYLAND

Owings Mills, Maryland

a corporation organized under the laws of the State of Maryland and duly authorized to transact the business of insurance in this State, is qualified to become surety or guarantor on all bonds, undertakings, recognizances, guaranties and other obligations required or permitted by law; and that the said corporation is possessed of a capital and surplus including gross paid-in and contributed surplus and unassigned funds (surplus) aggregating the sum of \$171,211,226 (Capital \$5,000,000) as is shown by its sworn financial statement for Year-End as of December 31, 2017, on file in this Department, prior to audit.

The said corporation cannot lawfully expose itself to loss on any one risk or hazard to an amount exceeding 10% of its surplus to policyholders, unless it shall be protected in excess of that amount in the manner provided in Section 4118 of the Insurance Law of this State.



In Witness Whereof, I have hereunto set my hand and affixed the official seal of this Department at the City of Albany, this 18th day of April, 2018

Maria T. Vullo Superintendent

Jabqueline Catalfamo

**Special Deputy Superintendent** 

acqueline Catalfamo

www.dfs.ny.gov

# State of New York

# DEPARTMENT OF FINANCIAL SERVICES

#### WHEREAS IT APPEARS THAT

# Fidelity and Deposit Company of Maryland

**Home Office Address** 

Owings Mills, Maryland

Organized under the Laws of

Maryland

has complied with the necessary requirements of or pursuant to law, it is hereby

## licensed to do within this State the business of

fire, miscellaneous property, water damage, burglary and theft, glass, boiler and machinery, elevator, collision, personal injury liability, property damage liability, workers' compensation and employers' liability, fidelity and surety, credit, motor vehicle and aircraft physical damage and marine and inland marine (inland only) insurance, as specified in paragraph(s) 4, 5, 6, 7, 8, 9, 10, 12, 13, 14, 15, 16, 17, 19 and 20 of Section 1113(a) of the New York Insurance Law, and as authorized by Section 4102(c), reinsurance of every kind or description to the extent permitted by certified copy of its charter document on file in this Department until July 1, 2019.



In Witness Whereof, I have hereunto set my hand and affixed the official seal of this Department at the City of Albany, New York, this 1st day of July, 2018

Maria T. Vullo Superintendent

By

Kathlew Grandwork

Kathleen Granderath
Special Deputy Superintendent

PAYMENT BOND (Page 1)

BOND NO. 09322213

•	DiFazio Infrastructure / DiFazio Industries, J.V.
	38 Kinsey Place
	Staten Island, NY 10303
nafter refe	red to as the "Principal", and
	Fidelity And Deposit Company of Maryland
	1400 American Lane, Tower 1, 18th Floor
	Schaumburg, IL 60196-1056
inafter refe inafter refe	rred to as the "Surety" ("Sureties") are held and firmly bound to THE CITY OF NEW rred to as the "City" or to its successors and assigns, in the penal sum of  Eight Million Eight Hundred Eighty-Eight Thousand Eight  Hundred Eighty-Eight And 88/100
inafter refe inafter refe	Eight Million Eight Hundred Eighty-Eight Thousand Eight
, 888, 888 truly to be	Eight Million Eight Hundred Eighty-Eight Thousand Eight  Hundred Eighty-Eight And 88/100  Dollars, lawful money of the United States, for the payment of which said sum of mone made, we, and each of us, bind ourselves, our heirs, executors, administrators, successes and severally, firmly by these presents.
, 888, 888 truly to b gns, jointly	Eight Million Eight Hundred Eighty-Eight Thousand Eight  Hundred Eighty-Eight And 88/100  OO) Dollars, lawful money of the United States, for the payment of which said sum of money made, we, and each of us, bind ourselves, our heirs, executors, administrators, successes
, 888, 888 truly to be gns, jointly WHE	Eight Million Eight Hundred Eighty-Eight Thousand Eight  Hundred Eighty-Eight And 88/100  OO) Dollars, lawful money of the United States, for the payment of which said sum of mone made, we, and each of us, bind ourselves, our heirs, executors, administrators, success and severally, firmly by these presents.  REAS, the Principal is about to enter, or has entered, into a Contract in writing with the Cit
, 888, 888. truly to begans, jointly WHE	Eight Million Eight Hundred Eighty-Eight Thousand Eight  Hundred Eighty-Eight And 88/100  Dollars, lawful money of the United States, for the payment of which said sum of mone made, we, and each of us, bind ourselves, our heirs, executors, administrators, success and severally, firmly by these presents.  REAS, the Principal is about to enter, or has entered, into a Contract in writing with the Cit D-778A E-PIN: 85019B0045001 DDC PIN: 8502014WM0004C Installation of Trust.

Wages and compensation for labor performed and services rendered by all persons engaged in the prosecution of the Work under said Contract, and any amendment or extension thereof or addition thereto, whether such persons be agents servants or employees of the Principal or any such Subcontractor, including all persons so engaged who perform the work of laborers or mechanics at or in the vicinity of the site

PAYMENT BOND (Page 2)

of the Project regardless of any contractual relationship between the Principal or such Subcontractors, or his or their successors or assigns, on the one hand and such laborers or mechanics on the other, but not including office employees not regularly stationed at the site of the project; and

(b) Materials and supplies (whether incorporated in the permanent structure or not), as well as teams, fuels, oils, implements or machinery furnished, used or consumed by said Principal or any subcontractor at or in the vicinity of the site of the Project in the prosecution of the Work under said Contract and any amendment or extension thereof or addition thereto; then this obligation shall be void, otherwise to remain in full force and effect.

This bond is subject to the following additional conditions, limitations and agreements:

- (a) The Principal and Surety (Sureties) agree that this bond shall be for the benefit of any materialmen or laborer having a just claim, as well as the City itself.
- (b) All persons who have performed labor, rendered services or furnished materials and supplies, as aforesaid, shall have a direct right of action against the Principal and his, its or their successors and assigns, and the Surety (Sureties) herein, or against either or both or any of them and their successors and assigns. Such persons may sue in their own name, and may prosecute the suit to judgment and execution without the necessity of joining with any other persons as party plaintiff.
- (c) The Principal and Surety (Sureties) agree that neither of them will hold the City liable for any judgment for costs of otherwise, obtained by either or both of them against a laborer or materialman in a suit brought by either a laborer or materialman under this bond for moneys allegedly due for performing work or furnishing material.
- (d) The Surety (Sureties) or its successors and assigns shall not be liable for any compensation recoverable by an employee or laborer under the Workmen's Compensation Law.
- (e) In no event shall the Surety (Sureties), or its successors or assigns, be liable for a greater sum than the penalty of this bond or be subject to any suit, action or proceeding hereon that is instituted by any person, firm, or corporation hereunder later than two years after the complete performance of said Contract and final settlement thereof.

The Principal, for himself and his successors and assigns, and the Surety (Sureties), for itself and its successors and assigns, do hereby expressly waive any objection that might be interposed as to the right of the City to require a bond containing the foregoing provisions, and they do hereby further expressly waive any defense which they or either of them might interpose to an action brought hereon by any person, firm or corporation, including subcontractors, materialmen and third persons, for work, labor, services, supplies or material performed rendered, or furnished as aforesaid upon the ground that there is no law authorizing the City to require the foregoing provisions to be place in this bond.

And the Surety (Sureties), for value received, for itself and its successors and assigns, hereby stipulates and agrees that the obligation of said Surety (Sureties), and its bonds shall be in no way impaired or affected by any extension of time, modification, omission, addition, or change in or of the said Contract or the work to be performed thereunder, or by any payment thereunder before the time required therein, or by any waiver of any provisions thereof, or by any assignment, subletting or other transfer thereof or of any part thereof, or of any Work to be performed, or any moneys due to become due thereunder and said Surety (Sureties) does hereby waive notice of any and all of such extensions, modifications, omissions, additions, changes, payments, waivers, assignments, subcontracts and transfers, and hereby expressly stipulates and agrees that any and all things done and omitted to be done by and in relation to assignees, Subcontractors, and other transferees shall have the same effect as to said Surety (Sureties) as though done or omitted to be done or in relation to said Principal.

CITY OF NEW YORK

# PAYMENT BOND (Page 3)

(Seal)	DiFazio Infrastructure / DiFazio Industries, J.V. (L.S.)
(Seal)	By:  Fidelity And Deposit Company of Maryland  Surety  By:  Aklima Noorhassan, Attorney-in-Fact
(Seal)	Surety  By:
(Seal)	Surety
(Seal)	By:
partners.	partnership, the bond should be signed by each of the individuals who are
duly authorized officer, agent, or	corporation, the bond should be signed in its correct corporate name by a attorney-in-fact.  Tropriate number of counterparts of the bond corresponding to the number

of counterparts of the Contract.

PAYMENT BOND (Page 4)

State of	County of	ss:	
On this day of	, before m	e personally came	
to me known, who, be	,, before meing by me duly sworn did depo	ose and say that he resides	at
	AT	4 1 ! - 41	_4
corporation; that one	ibed in and which executed the of the seals affixed to said instorporation, and that he signed h	rument is such seal; that i	t was so affixed by order of
	Notary Pub	lic or Commissioner of De	eds
ACKNOWLEDGMI	ENT OF PRINCIPAL, IF A I	PARTNERSHIP	
State of	County of	ss:	
On this day of	,, before m	91	
to me known, and kno	own to me to be one of the men	ibers of the firm of	•
to me known, and kno	own to me to be one of the men described in and what he executed the same as an	nbers of the firm of who executed the forego	oing instrument; and he
to me known, and kno	own to me to be one of the men described in and w	nbers of the firm of who executed the forego	oing instrument; and he
to me known, and kno	own to me to be one of the men described in and w	nbers of the firm of who executed the forego	oing instrument; and he
to me known, and kno	own to me to be one of the men described in and very that he executed the same as an	nbers of the firm of who executed the forego	oing instrument; and he
to me known, and kno	own to me to be one of the men described in and very that he executed the same as an	the sof the firm of who executed the foregod for the act and deed of so	oing instrument; and he
to me known, and known acknowledged to me to the control of the co	own to me to be one of the men described in and what he executed the same as an Notary Pub.	who executed the foregod for the act and deed of so	oing instrument; and he
acknowledged to me t  ACKNOWLEDGMI  State of day of to me known, and known, and known,	what he executed the same as an Notary Pub.  ENT OF PRINCIPAL, IF AN County of, before mown to me to be the person de	abers of the firm of	oing instrument; and he aid firm.
to me known, and known acknowledged to me known, and know	own to me to be one of the men described in and what he executed the same as an Notary Pub ENT OF PRINCIPAL, IF AN County of , before m	abers of the firm of	oing instrument; and he aid firm.

Each executed bond should be accompanied by: (a) appropriate acknowledgments of the respective parties; (b) appropriate duly certified copy of Power of Attorney or other certificate of authority where bond is executed by agent, officer or other representative of Principal or Surety; (c) a duly certified extract from By-Laws or resolutions of Surety under which Power of Attorney or other certificate of authority of its agent, officer or representative was issued, and (d) certified copy of latest published financial statement of assets and liabilities of Surety.

Affix Acknowledgments and Justification of Sureties.

CITY OF NEW YORK DDC

#### ACKNOWLEDGEMENT BY JOINT VENTURE

STATE OF New York
COUNTY OF Richmond

ON THE DOWN DAY OF JULY 2019, BEFORE ME PERSONALLY CAME A MEMBER OF THE JOINT VENTURE OF DIFAZIO INFRASTRUCTURE / DIFAZIO INDUSTRIES JOINT VENTURE TO ME KNOWN AND KNOWN TO ME TO BE THE PERSON DESCRIBED IN AND WHO EXECUTED THE FOREGOING INSTRUMENT AND ACKNOWLEDGED TO ME THAT (S)HE EXECUTED THE SAME AS AND FOR THE ACT AND DEED OF THE SAID JOINT VENTURE.

SOFIA PAVLIDIS
Notary Public, State of New York
No. 43-4931677
Qualified in Richmond County
Commission Expires July 18, 20 22

Notar Public

### **ACKNOWLEDGEMENT OF SURETY**

STATE OF NEW YORK,)
COUNTY OF NEW YORK,)

ON THE 9th DAY OF July, 2019, BEFORE ME PERSONALLY CAME Aklima Noorhassan TO ME KNOWN, WHO, BEING BY ME DULY SWORN, DID DEPOSE AND SAY THAT (S)HE RESIDES AT New York, New York THAT (S)HE IS THE ATTORNEY-IN-FACT OF Fidelity And Deposit Company of Maryland THE CORPORATION DESCRIBED IN AND WHICH EXECUTED THE ABOVE INSTRUMENT; THAT (S)HE KNOWS THE SEAL OF SAID CORPORATION; THAT ONE OF THE SEALS AFFIXED TO THE FOREFGOING INSTRUMENT IS SUCH SEAL; THAT IT WAS SO AFFIXED BY ORDER OF THE BOARD OF DIRECTORS OF SAID CORPORATION; AND THAT (S)HE SIGNED HIS/HER NAME THERETO BY LIKE ORDER.

Nótary Public

ANNE L. POTTER
NOTARY PUBLIC-STATE OF NEW YORK
No. 01PO6283845
Qualified In Queens County
My Commission Expires 06-17-2021

### ZURICH AMERICAN INSURANCE COMPANY COLONIAL AMERICAN CASUALTY AND SURETY COMPANY FIDELITY AND DEPOSIT COMPANY OF MARYLAND POWER OF ATTORNEY

KNOW ALL MEN BY THESE PRESENTS: That the ZURICH AMERICAN INSURANCE COMPANY, a corporation of the State of New York, the COLONIAL AMERICAN CASUALTY AND SURETY COMPANY, a corporation of the State of Illinois, and the FIDELITY AND DEPOSIT COMPANY OF MARYLAND a corporation of the State of Illinois (herein collectively called the "Companies"), by Robert D. Murray, Vice President, in pursuance of authority granted by Article V, Section 8, of the By-Laws of said Companies, which are set forth on the reverse side hereof and are hereby certified to be in full force and effect on the date hereof, do hereby nominate, constitute, and appoint Debra A. DEMING, Cynthia FARRELL, Sandra DIAZ, Susan A. WELSH, Aklima NOORHASSAN, Francesca KAZMIERCZAK, Frances RODRIQUEZ and Peter HEALY, all of New York, New York, EACH, its true and lawful agent and Attorney-in-Fact, to make, execute, seal and deliver, for, and on its behalf as surety, and as its act and deed: any and all bonds and undertakings, and the execution of such bonds or undertakings in pursuance of these presents, shall be as binding upon said Companies, as fully and amply, to all intents and purposes, as if they had been duly executed and acknowledged by the regularly elected officers of the ZURICH AMERICAN INSURANCE COMPANY at its office in New York, New York., the regularly elected officers of the FIDELITY AND DEPOSIT COMPANY OF MARYLAND at its office in Owings Mills, Maryland., in their own proper persons.

The said Vice President does hereby certify that the extract set forth on the reverse side hereof is a true copy of Article V, Section 8, of the By-Laws of said Companies, and is now in force.

IN WITNESS WHEREOF, the said Vice-President has hereunto subscribed his/her names and affixed the Corporate Seals of the said ZURICH AMERICAN INSURANCE COMPANY, COLONIAL AMERICAN CASUALTY AND SURETY COMPANY, and FIDELITY AND DEPOSIT COMPANY OF MARYLAND, this 6<sup>th</sup> day of March, A.D. 2019.







ATTEST: ZURICH AMERICAN INSURANCE COMPANY COLONIAL AMERICAN CASUALTY AND SURETY COMPANY FIDELITY AND DEPOSIT COMPANY OF MARYLAND

By: Robert D. Murray
Vice President

Dawn & Brown

By: Dawn E. Brown
Secretary

State of Maryland County of Baltimore

On this 6th day of March, A.D. 2019, before the subscriber, a Notary Public of the State of Maryland, duly commissioned and qualified, Robert D. Murray, Vice President and Dawn E. Brown, Secretary of the Companies, to me personally known to be the individuals and officers described in and who executed the preceding instrument, and acknowledged the execution of same, and being by me duly sworn, deposeth and saith, that he/she is the said officer of the Company aforesaid, and that the seals affixed to the preceding instrument are the Corporate Seals of said Companies, and that the said Corporate Seals and the signature as such officer were duly affixed and subscribed to the said instrument by the authority and direction of the said Corporations.

IN TESTIMONY WHEREOF, I have hereunto set my hand and affixed my Official Seal the day and year first above written.

Total Value

Constance A. Dunn, Notary Public My Commission Expires: July 9, 2019

Constance a. Dunn

#### **EXTRACT FROM BY-LAWS OF THE COMPANIES**

"Article V, Section 8, <u>Attorneys-in-Fact</u>. The Chief Executive Officer, the President, or any Executive Vice President or Vice President may, by written instrument under the attested corporate seal, appoint attorneys-in-fact with authority to execute bonds, policies, recognizances, stipulations, undertakings, or other like instruments on behalf of the Company, and may authorize any officer or any such attorney-in-fact to affix the corporate seal thereto; and may with or without cause modify of revoke any such appointment or authority at any time."

#### CERTIFICATE

I, the undersigned, Secretary of the ZURICH AMERICAN INSURANCE COMPANY, the COLONIAL AMERICAN CASUALTY AND SURETY COMPANY, and the FIDELITY AND DEPOSIT COMPANY OF MARYLAND, do hereby certify that the foregoing Power of Attorney is still in full force and effect on the date of this certificate; and I do further certify that Article V, Section 8, of the By-Laws of the Companies is still in force.

This Power of Attorney and Certificate may be signed by facsimile under and by authority of the following resolution of the Board of Directors of the ZURICH AMERICAN INSURANCE COMPANY at a meeting duly called and held on the 15th day of December 1998.

RESOLVED: "That the signature of the President or a Vice President and the attesting signature of a Secretary or an Assistant Secretary and the Seal of the Company may be affixed by facsimile on any Power of Attorney...Any such Power or any certificate thereof bearing such facsimile signature and seal shall be valid and binding on the Company."

This Power of Attorney and Certificate may be signed by facsimile under and by authority of the following resolution of the Board of Directors of the COLONIAL AMERICAN CASUALTY AND SURETY COMPANY at a meeting duly called and held on the 5th day of May, 1994, and the following resolution of the Board of Directors of the FIDELITY AND DEPOSIT COMPANY OF MARYLAND at a meeting duly called and held on the 10th day of May, 1990.

RESOLVED: "That the facsimile or mechanically reproduced seal of the company and facsimile or mechanically reproduced signature of any Vice-President, Secretary, or Assistant Secretary of the Company, whether made heretofore or hereafter, wherever appearing upon a certified copy of any power of attorney issued by the Company, shall be valid and binding upon the Company with the same force and effect as though manually affixed.

IN TESTIMONY WHEREOF, I have hereunto subscribed my name and affixed the corporate seals of the said Companies, this \_\_\_\_\_ day of \_\_\_\_\_\_ 9 2019\_\_\_\_.







By:

Brian M. Hodges Vice President

Burn Hodge

TO REPORT A CLAIM WITH REGARD TO A SURETY BOND, PLEASE SUBMIT A COMPLETE DESCRIPTION OF THE CLAIM INCLUDING THE PRINCIPAL ON THE BOND, THE BOND NUMBER, AND YOUR CONTACT INFORMATION TO:

Zurich Surety Claims 1299 Zurich Way Schaumburg, IL 60196-1056 www.reportsfclaims@zurichna.com 800-626-4577

# THE FIDELITY AND DEPOSIT COMPANY

OF MARYLAND 1299 Zurich Way Schaumburg, IL 60196

## Statement of Financial Condition As Of December 31, 2018

#### ASSETS

1852115	
Bonds	245,255,635
Stocks	22,855,569
Cash and Short Term Investments	3,092,872
Reinsurance Recoverable	73,242,781
Federal Income Tax Recoverable	42,258
Other Accounts Receivable	4,801,363
TOTAL ADMITTED ASSETS\$	349,290,278
LIABILITIES, SURPLUS AND OTHER FUNDS  Reserve for Taxes and Expenses	106,785 46,727,605
Remittances and Items Unallocated	125,000
Payable to parents, subs and affiliates	28,621,373
Securities Lending Collateral Liability	75,580,762
Capital Stock, Paid Up       \$ 5,000,000         Surplus       268,709,716	
Surplus as regards Policyholders	273,709,716
TOTAL\$	349,290,478

Securities carried at \$162,739,508 in the above statement are deposited with various states as required by law.

Securities carried on the basis prescribed by the National Association of Insurance Commissioners. On the basis of market quotations for all bonds and stocks owned, the Company's total admitted assets at December 31, 2018 would be \$349,736,423 and surplus as regards policyholders \$274,155,661.

I, DENNIS F. KERRIGAN, Corporate Secretary of the FIDELITY AND DEPOSIT COMPANY OF MARYLAND, do hereby certify that the foregoing statement is a correct exhibit of the assets and liabilities of the said Company on the 31st day of December, 2018.

Corporate Secretary

State of Illinois City of Schaumburg

SS:

Subscribed and sworn to, before me, a Notary Public of the State of Illinois, in the City of Schaumburg, this 20th day of March, 2019.

Notary Public

KATHERINE R SCHULTZ
Official Seal
Notary Public - State of Illinois
My Commission Expires Nov 16, 2019

# CERTIFICATE OF SOLVENCY UNDER SECTION 1111 OF THE NEW YORK INSURANCE LAW

# STATE OF NEW YORK DEPARTMENT OF FINANCIAL SERVICES

It is hereby certified that

#### FIDELITY AND DEPOSIT COMPANY OF MARYLAND

Owings Mills, Maryland

a corporation organized under the laws of the State of Maryland and duly authorized to transact the business of insurance in this State, is qualified to become surety or guarantor on all bonds, undertakings, recognizances, guaranties and other obligations required or permitted by law; and that the said corporation is possessed of a capital and surplus including gross paid-in and contributed surplus and unassigned funds (surplus) aggregating the sum of \$171,211,226 (Capital \$5,000,000) as is shown by its sworn financial statement for Year-End as of December 31, 2017, on file in this Department, prior to audit.

The said corporation cannot lawfully expose itself to loss on any one risk or hazard to an amount exceeding 10% of its surplus to policyholders, unless it shall be protected in excess of that amount in the manner provided in Section 4118 of the Insurance Law of this State.



In Witness Whereof, I have hereunto set my hand and affixed the official seal of this Department at the City of Albany, this 18<sup>th</sup> day of April, 2018

Maria T. Vullo Superintendent

Jaoqueline Catalfamo

**Special Deputy Superintendent** 

acqueline Catalfamo

www.dfs.ny.gov

#### State of New York

#### DEPARTMENT OF FINANCIAL SERVICES

#### WHEREAS IT APPEARS THAT

#### Fidelity and Deposit Company of Maryland

**Home Office Address** 

Owings Mills, Maryland

Organized under the Laws of

Maryland

has complied with the necessary requirements of or pursuant to law, it is hereby

#### licensed to do within this State the business of

fire, miscellaneous property, water damage, burglary and theft, glass, boiler and machinery, elevator, collision, personal injury liability, property damage liability, workers' compensation and employers' liability, fidelity and surety, credit, motor vehicle and aircraft physical damage and marine and inland marine (inland only) insurance, as specified in paragraph(s) 4, 5, 6, 7, 8, 9, 10, 12, 13, 14, 15, 16, 17, 19 and 20 of Section 1113(a) of the New York Insurance Law, and as authorized by Section 4102(c), reinsurance of every kind or description to the extent permitted by certified copy of its charter document on file in this Department until July 1, 2019.



In Witness Whereof, I have hereunto set my hand and affixed the official seal of this Department at the City of Albany, New York, this 1st day of July, 2018

Maria T. Vullo Superintendent

Ву

Kathlew Grandwork

Kathleen Granderath
Special Deputy Superintendent



#### CERTIFICATE OF LIABILITY INSURANCE

DATE (MM/DD/YYYY) 7/3/2019

THIS CERTIFICATE IS ISSUED AS A MATTER OF INFORMATION ONLY AND CONFERS NO RIGHTS UPON THE CERTIFICATE HOLDER. THIS CERTIFICATE DOES NOT AFFIRMATIVELY OR NEGATIVELY AMEND, EXTEND OR ALTER THE COVERAGE AFFORDED BY THE POLICIES BELOW. THIS CERTIFICATE OF INSURANCE DOES NOT CONSTITUTE A CONTRACT BETWEEN THE ISSUING INSURER(S), AUTHORIZED EPRESENTATIVE OR PRODUCER, AND THE CERTIFICATE HOLDER.

PORTANT: If the certificate holder is an ADDITIONAL INSURED, the policy(ies) must be endorsed. If SUBROGATION IS WAIVED, subject to the terms and conditions of the policy, certain policies may require an endorsement. A statement on this certificate does not confer rights to the certificate holder in lieu of such endorsement(s).

PRODUCER		CONTACT Michael Rella	
Vanguard Coverage			FAX (A/C, No): (516) 349-8667
101 SUNNYSIDE BLVD		E-MAIL ADDRESS: certificates@vanguargcoverage	e. com
SUITE 100		INSURER(S) AFFORDING COVERAGE	NAIC #
PLAINVIEW 1	IY 11803	INSURER A: Travelers Indemnity Company	25658
INSURED		INSURERB: Travelers Indemnity Co. of A	merica 25666
DIFAZIO INFRASTRUCTURE-DI	FAZIO	INSURERC: Travelers Prop Casualty Co.	of Amer 25674
INDUSTRIES JV		INSURER D: Phoenix Insurance Co.	25623
38 Kinsey Place Suite 4		INSURER E: Navigator Ins. Co.	42307
Staten Island	YY 10303	INSURER F: St. Paul Surplus Lines Ins C	30481
COVERAGES	CEDTICICATE NUMBED:19-20 Difa	zio Infrastruct PEVISION NUM	ARER.

THIS IS TO CERTIFY THAT THE POLICIES OF INSURANCE LISTED BELOW HAVE BEEN ISSUED TO THE INSURED NAMED ABOVE FOR THE POLICY PERIOD INDICATED. NOTWITHSTANDING ANY REQUIREMENT, TERM OR CONDITION OF ANY CONTRACT OR OTHER DOCUMENT WITH RESPECT TO WHICH THIS CERTIFICATE MAY BE ISSUED OR MAY PERTAIN, THE INSURANCE AFFORDED BY THE POLICIES DESCRIBED HEREIN IS SUBJECT TO ALL THE TERMS,

4		SIONS AND CONDITIONS OF SUCH PO			MITS SHOWN MAY HAVE BEEN RED				
INSR LTR		TYPE OF INSURANCE	ADDL S	SUBR WVD	POLICY NUMBER	POLICY EFF (MM/DD/YYYY)	POLICY EXP (MM/DD/YYYY)	LIMIT	S
	х	COMMERCIAL GENERAL LIABILITY					1	EACH OCCURRENCE	\$ 1,000,000
A		CLAIMS-MADE X OCCUR						DAMAGE TO RENTED PREMISES (Ea occurrence)	\$ 100,000
	х	Contractual Liability			VT1NK-EXGL-2E971312-IND-19	2/21/2019	2/21/2020	MED EXP (Any one person)	\$ 5,000
	x	XCU Included						PERSONAL & ADV INJURY	\$ 1,000,000
	GEN	I'L AGGREGATE LIMIT APPLIES PER:						GENERAL AGGREGATE	\$ 2,000,000
		POLICY X PRO-						PRODUCTS - COMP/OP AGG	\$ 2,000,000
		OTHER:							\$
	AUT	OMOBILE LIABILITY						COMBINED SINGLE LIMIT (Ea accident)	\$ 1,000,000
	Х	ANY AUTO	ļ					BODILY INJURY (Per person)	\$
-		ALL OWNED SCHEDULED AUTOS AUTOS			VTH-CAP-2E971324-PHX-19	2/21/2019	2/21/2020	BODILY INJURY (Per accident)	\$
	x	HIRED AUTOS X NON-OWNED AUTOS						PROPERTY DAMAGE (Per accident)	\$
1									\$
		UMBRELLA LIAB X OCCUR						EACH OCCURRENCE	\$ 5,000,000
l c	х	EXCESS LIAB CLAIMS-MADE			VTSM-CUP-2E971336-TIL-19			AGGREGATE	\$ 5,000,000
		DED RETENTION \$				2/21/2019	2/21/2020		\$
		KERS COMPENSATION EMPLOYERS' LIABILITY						X PER OTH- STATUTE ER	
İ	ANY	PROPRIETOR/PARTNER/EXECUTIVE	N/A					E.L. EACH ACCIDENT	\$ 1,000,000
D	(Man	CER/MEMBER EXCLUDED?	"'^		UB-2L597156-19-25-G	2/21/2019	2/21/2020	E.L. DISEASE - EA EMPLOYEE	\$ 1,000,000
	If yes, describe under DESCRIPTION OF OPERATIONS below				,			E.L. DISEASE - POLICY LIMIT	\$ 1,000,000
E	Exc	cess Liability			IS19EXC864545IV	2/21/2019	2/21/2020	Occurrence/Aggregate	5M/5M
F	Pol	lution Liability			ZCC-16N48117-19-SK	2/21/2019	2/21/2020	Occurrence/Aggregate	5M/5M
	.1							<u> </u>	

DESCRIPTION OF OPERATIONS / LOCATIONS / VEHICLES (ACORD 101, Additional Remarks Schedule, may be attached if more space is required)

RE: Contract No. BED-778A, PIN 85019B0045001,

Installation of Trunk and Distribution Water mains, Combined Sewer Replacement and Appurtenances in

Atlantic Avenue Between Carlton Ave & S. Portland Ave - Borough of Brooklyn.

The following are included as additional insureds where required by written contract:

City of New York, including its officials and employees, All person (s) or organization (s), if any, that Article 22.1.1 (b) of the Contract requires to be named as additional insured (s), with coverage at least as broad as ISO Form CG 2026 and National Grid.

С	EF	₹Т	IFI	CA	۱T	Е	Н	O	LE	DEI	R

NYC Department of Design and Construction 30-30 Thomson Avenue

Long Island City, NY 11101

#### CANCELLATION

SHOULD ANY OF THE ABOVE DESCRIBED POLICIES BE CANCELLED BEFORE THE EXPIRATION DATE THEREOF, NOTICE WILL BE DELIVERED IN ACCORDANCE WITH THE POLICY PROVISIONS.

AUTHORIZED REPRESENTATIVE

Joseph Sforzo/LYNN

© 1988-2014 ACORD CORPORATION. All rights reserved.

# COMMENTS/REMARKS

	bo on a maimana	l non-gont mi but s	hagia whoma ware	ired by
ten contract.	be on a primary and			
ten contract.	is included in favor	or the additional	, insureus where	redurred by

POLICY NUMBER: VT1NK-EXGL-2E971312-IND-19

### THIS ENDORSEMENT CHANGES THE POLICY. PLEASE READ IT CAREFULLY.

# ADDITIONAL INSURED – DESIGNATED PERSON OR ORGANIZATION

This endorsement modifies insurance provided under the following: COMMERCIAL GENERAL LIABILITY COVERAGE PART

**SCHEDULE** 

Name of Additional Insured Person(s) or Organization(s):

The City of New York, including its officials and employees and National Grid

Section II – Who Is An Insured is amended to include as an additional insured the person(s) or organization(s) shown in the Schedule, but only with respect to liability for "bodily injury", "property damage", "personal injury" or "advertising injury" caused, in whole or in part, by your acts or omissions or the acts or omissions of those acting on your behalf:

- A. In the performance of your ongoing operations; or
- B. In connection with your premises owned by or rented to you.



# **CERTIFICATE OF PROPERTY INSURANCE**

If this certificate is being prepared for a party who has an insurable interest in the property, do not use this form. Use ACORD 27 or ACORD 28.

DATE (MM/DD/YYYY) 7/18/2019

THIS CERTIFICATE IS ISSUED AS A MATTER OF INFORMATION ONLY AND CONFERS NO RIGHTS UPON THE CERTIFICATE HOLDER. THIS CERTIFICATE DOES NOT AFFIRMATIVELY OR NEGATIVELY AMEND, EXTEND OR ALTER THE COVERAGE AFFORDED BY THE POLICIES BELOW. THIS CERTIFICATE OF INSURANCE DOES NOT CONSTITUTE A CONTRACT BETWEEN THE ISSUING INSURER(S), AUTHORIZED REPRESENTATIVE OR PRODUCER, AND THE CERTIFICATE HOLDER.

				1		•						
PRO	DUCE	R			CONTACT Mich	hael Rella						
Var	ıgua	rd Coverag	te		PHONE /	516)349-1333		FAX (A/C No.)	(516)34	9~8667		
101 SUNNYSIDE BLVD					E-MAIL CAT	PHONE (AIC, No. Ext): (516)349-1333 FAX (AIC, No): (516)349-8667 E-MAIL ADDRESS: certificates@vanguardcoverage.com						
SUI	TE	100			PRODUCER	00002115	9 44.					
PL	ZIN	IEW	NY	11803	CUSTOMER ID:					1		
						INSURER(S) AFFOR				NAIC #		
INSURED DIFAZIO INDUSTRIES LLC					INSURER A : As	en American 1	Inst	rance Company		43460		
DII	MUJ	.O INDUSTRI	.BB IIIC		INSURER B :					<u> </u>		
	•				INSURER C:							
		sey Place			INSURER D :							
Sta	ter	Island	NY	10303	INSURER E :							
					INSURER F :							
CO	VER	AGES		CERTIFICATE NUMBER: 19-20 E			RE'	VISION NUMBER:				
				PERTY (Attach ACORD 101, Additional Remarks		s required)						
	HIS I	S TO CERTIFY 1	THAT THE POLICIE	A, Atlantic Ave between Carlton Ave ES OF INSURANCE LISTED BELOW HAV	E BEEN ISSUED TO T							
С	ERTI	FICATE MAY BE	ISSUED OR MAY	REQUIREMENT, TERM OR CONDITION ( PERTAIN, THE INSURANCE AFFORDED	BY THE POLICIES DI	ESCRIBED HEREIN	NT V	VITH RESPECT TO WH JBJECT TO ALL THE TI	ICH THI: ERMS,	S		
	XCLL	ISIONS AND CO	UNDITIONS OF SU	CH POLICIES. LIMITS SHOWN MAY HAV			_		<del>.</del>			
INSR LTR		TYPE OF INS	BURANCE	POLICY NUMBER	POLICY EFFECTIVE DATE (MM/DD/YYYY)	POLICY EXPIRATION DATE (MM/DD/YYYY)		COVERED PROPERTY		LIMITS		
	X	PROPERTY					<u></u>	BUILDING	\$			
	GAI	JSES OF LOSS	DEDUCTIBLES				X	PERSONAL PROPERTY	\$	50,000		
		BASIC	BUILDING					BUSINESS INCOME	\$			
		BROAD	CONTENTS			1		EXTRA EXPENSE	\$			
A	x	SPECIAL		IMAF73119	2/21/2019	2/21/2020		RENTAL VALUE	\$			
		EARTHQUAKE						BLANKET BUILDING	\$			
		WIND			·		Г	BLANKET PERS PROP	\$			
		FLOOD						BLANKET BLDG & PP	\$			
							$\vdash$	1	\$			
							$\vdash$	1				
		INLAND MARINE	<u> </u>	TYPE OF POLICY			$\vdash$	· · · · · · · · · · · · · · · · · · ·	\$			
	CAL	JSES OF LOSS	•	THE OF FOLIOT			$\vdash$		\$			
	CA	1		DOLLOY NUMBER			$\vdash$	1	\$			
		NAMED PERILS		POLICY NUMBER			$\vdash$	-	\$	<u> </u>		
							-		\$			
		CRIME		·			-		\$			
	TYF	E OF POLICY					<u> </u>		\$			
									\$			
		BOILER & MACH				1		Į	\$			
		-wormen DRI					L		\$			
									\$			
									\$			
Re	: F	ield Offi	ce Contract	ach ACORD 101, Additional Remarks Schedule, i BED-778A, Atlantic Ave ed as Loss Payee NYC DEP.	between Carl							
		TOATE HOLD	ED		CANCELLAT	ION						
UE	KIII	ICATE HOLD	EK		CANCELLAT	IUN				·		
	3	0-30 Thom	son Avenue	sign and Construction	THE EXPIRA	TION DATE THEREO CE WITH THE POLIC	F, NC	RIBED POLICIES BE CA DTICE WILL BE DELIVE OVISIONS.		D BEFORE		
	-	_	d City, NY	11101	Joseph Sfo	rzo/LYNN		Ganph				
AC	<b>NDF</b>	24 /2009/09	1			© 1995-2009 AC	ORI	CORPORATION.	All ria	hte reserved		



# CERTIFICATE OF NYS WORKERS' COMPENSATION INSURANCE COVERAGE

	Doard	
a. Legal Name &	Address of Insured (use street address only)	1b. Business Telephone Number of Insured 718-720-6966
NEATIO INSPAC	TRUCTURE-DIFAZIO INDUSTRIES JV	710-120-0900
DIFAZIO INFRAS 38 Kinsey Place ,		ANYO Have and Incurrence Employer Registration Number of
Staten Island, NY	10303	1c. NYS Unemployment Insurance Employer Registration Number of
Statem Island, 141		Insured
Work Location of	Insured (Only required if coverage is specifically limited to	1d. Federal Employer Identification Number of Insured or Social Security
certain locations i	in New York State, i.e., a Wrap-Up Policy)	Number
ALL LOCATIONS		84-1742218
2. Name and Add	Iress of Entity Requesting Proof of Coverage	3a. Name of Insurance Carrier Phoenix Insurance Co.
(Entity Being List	ed as the Certificate Holder)	Prideritx insulance Co.
NYC Departmen	t of Design and Construction	3b. Policy Number of Entity Listed in Box "1a"
30-30 Thomson	Avenue	VTN-UB-2E971300-19
Long Island City	, NY 11101	
		3c. Policy effective period
		6/17/2019 to 2/21/20
		3d. The Proprietor, Partners or Executive Officers are
		included. (Only check box if all partners/officers included)
cancelled for a the policy effect	ny other reason or if the insured is otherwise eliminate tive period? ⊠YES □NO	being cancelled for non-payment of premium or within 30 days if ad from the coverage indicated on this certificate prior to the end of
This certificate extend or alter referenced poli	the coverage afforded by the policy listed, nor does it	no rights upon the certificate holder. This certificate does not amend confer any rights or responsibilities beyond those contained in the
This certificate	may be used as evidence of a Workers' Compensation	n contract of insurance only while the underlying policy is in effect.
named on a p	armit_license or contract issued by a certificate he	olicy indicated on this form, if the business continues to be older, the business must provide that certificate holder with a athorized proof that the business is complying with the ers' Compensation Law.
Under penalty above and tha	of perjury, I certify that I am an authorized repres at the named insured has the coverage as depicted	entative or licensed agent of the insurance carrier referenced d on this form.
	Approved by: Robin Burge	
	(Print name of authorized representa	ative or licensed agent of insurance carrier)
		7/2/19
	Approved by: (Signature)	(Date)
	Title: Senior Account Manager	<b>\</b>

Please Note: Only insurance carriers and their licensed agents are authorized to issue Form C-105.2. Insurance brokers are NOT authorized to issue it.

lephone Number of authorized representative or licensed agent of insurance carrier: 516-349-1333

#### **Workers' Compensation Law**

Section 57. Restriction on issue of permits and the entering into contracts unless compensation is secured.

The head of a state or municipal department, board, commission or office authorized or required by law to issue any permit for or in connection with any work involving the employment of employees in a hazardous employment defined by this chapter, and notwithstanding any general or special statute requiring or authorizing the issue of such permits, shall not issue such permit unless proof duly subscribed by an insurance carrier is produced in a form satisfactory to the chair, that compensation for all employees has been secured as provided by this chapter. Nothing herein, however, shall be construed as creating any liability on the part of such state or municipal department, board, commission or office to pay any compensation to any such employee if so employed.

2. The head of a state or municipal department, board, commission or office authorized or required by law to enter into any contract for or in connection with any work involving the employment of employees in a hazardous employment defined by this chapter, notwithstanding any general or special statute requiring or authorizing any such contract, shall not enter into any such contract unless proof duly subscribed by an insurance carrier is produced in a form satisfactory to the chair, that compensation for all employees has been secured as provided by this chapter.



# CERTIFICATE OF INSURANCE COVERAGE DISABILITY AND PAID FAMILY LEAVE BENEFITS LAW

PART 1. To be completed by Disability and Paid Family Leave	Benefits Carrier or Licensed Insurance Agent of that Carrier							
DIFAZIO INFRASTRUCTURE-DIFAZIO INDUSTRIES JV 38 Kinsey Place, Suite #4 Staten Island, NY 10303	1b. Business Telephone Number of Insured 718-720-6966							
Work Location of Insured (Only required if coverage is specifically limited to certain locations in New York State, i.e., Wrap-Up Policy)	1c. Federal Employer Identification Number of Insured  84-1742218							
Name and Address of Entity Requesting Proof of Coverage     (Entity Being Listed as the Certificate Holder)     NYC Department of Design and Construction	3a. Name of Insurance Carrier Standard Security Life Insurance Company of New York							
30-30 Thomson Ave	3b. Policy Number of Entity Listed in Box "1a"							
Long Island City , NY 11101	R18666-001							
	3c. Policy effective period  11/9/2017 to 7/1/2020							
<ul> <li>4. Policy provides the following benefits: <ul> <li>A. Both disability and paid family leave benefits.</li> <li>B. Disability benefits only.</li> <li>C. Paid family leave benefits only.</li> </ul> </li> <li>5. Policy covers: <ul> <li>A. All of the employer's employees eligible under the NYS Disability and Paid Family Leave Benefits Law.</li> <li>B. Only the following class or classes of employer's employees:</li> </ul> </li> </ul>								
insured has NYS Disability and/or Paid Family Leave Benefits insurance of Date Signed 7/3/2019  By	licensed agent of the insurance carrier referenced above and that the named overage as described above.  Lebi G. Lebingill  carrier's authorized representative or NYS Licensed Insurance Agent of that insurance carrier)							
Telephone Number (212) 355-4141 Name and Title	SUPERVISOR-DBL/POLICY SERVICES							
IMPORTANT: If Boxes 4A and 5A are checked, and this form is Licensed Insurance Agent of that carrier, this cer	s signed by the insurance carrier's authorized representative or NYS tificate is COMPLETE. Mail it directly to the certificate holder.							
If Box 4B, 4C or 5B is checked, this certificate is NOT COMPLETE for purposes of Section 220, Subd. 8 of the NYS Disability and Paid Family Leave Benefits Law. It must be mailed for completion to the Workers' Compensation Board, Plans Acceptance Unit, PO Box 5200, Binghamton, NY 13902-5200.								
PART 2. To be completed by the NYS Workers' Compensation	tion Board (Only if Box 4C or 5B of Part 1 has been checked)							
State of New York  Workers' Compensation Board  According to information maintained by the NYS Workers' Compensation Board, the above-named employer has complied with the NYS Disability and Paid Family Leave Benefits Law with respect to all of his/her employees.								
Date Signed By	(Signature of Authorized NYS Workers' Compensation Board Employee)							
Telephone Number Name and Title								

lease Note: Only insurance carriers licensed to write NYS disability and paid family leave benefits insurance policies and NYS licensed insurance agents of those insurance carriers are authorized to issue Form DB-120.1. Insurance brokers are NOT authorized to issue this form.



#### Additional Instructions for Form DB-120.1

By signing this form, the insurance carrier identified in Box 3 on this form is certifying that it is insuring the business referenced in box "1a" for disability and/or paid family leave benefits under the New York State Disability and Paid Family leave Benefits Law. The Insurance Carrier or its licensed agent will send this Certificate of Insurance to the entity listed as the certificate holder in Box 2.

The insurance carrier must notify the above certificate holder and the Workers' Compensation Board within 10 days IF a policy is cancelled due to nonpayment of premiums or within 30 days IF there are reasons other than nonpayment of premiums that cancel the policy or eliminate the insured from coverage indicated on this Certificate. (These notices my be sent by regular mail.) Otherwise, this Certificate is valid for one year after this form is approved by the insurance carrier or its licensed agent, or until the policy expiration date listed in Box 3c, whichever is earlier

This certificate is issued as a matter of information only and confers no rights upon the certificate holder. This certificate does not amend, extend or alter the coverage afforded by the policy listed, nor does it confer any rights or responsibilities beyond those contained in the referenced policy.

This certificate may be used as evidence of a Disability and/or Paid Family Leave Benefits contract of insurance only while the underlying policy is in effect.

Please Note: Upon the cancellation of the disability and/or paid family leave benefits policy indicated on this form, if the business continues to be named on a permit, license or contract issued by a certificate holder, the business must provide that certificate holder with a new Certificate of NYS Disability and/or Paid Family Leave Benefits Coverage or other authorized proof that the business is complying with the mandatory coverage requirements of the New York State Disability and Paid Family Leave Benefits Law.

#### DISABILITY AND PAID FAMILY LEAVE BENEFITS LAW

#### §220. Subd. 8

- (a) The head of a state or municipal department, board, commission or office authorized or required by law to issue any permit for or in connection with any work involving the employment of employees in employment as defined in this article, and not withstanding any general or special statute requiring or authorizing the issue of such permits, shall not issue such permit unless proof duly subscribed by an insurance carrier is produced in a form satisfactory to the chair, that the payment of disability benefits and after January first, two thousand and twenty-one, the payment of family leave benefits for all employees has been secured as provided by this article. Nothing herein, however, shall be construed as creating any liability on the part of such state or municipal department, board, commission or office to pay any disability benefits to any such employee if so employed.
- (b) The head of a state or municipal department, board, commission or office authorized or required by law to enter into any contract for or in connection with any work involving the employment of employees in employment as defined in this article and notwithstanding any general or special statute requiring or authorizing any such contract, shall not enter into any such contract unless proof duly subscribed by an insurance carrier is produced in a form satisfactory to the chair, that the payment of disability benefits and after January first, two thousand eighteen, the payment of family leave benefits for all employees has been secured as provided by this article.

Project ID.: BED-778A

# CITY OF NEW YORK

### **CERTIFICATION BY INSURANCE BROKER OR AGENT**

The undersigned insurance broker represents to the City of New York that the attached Certificate of Insurance is accurate in all material respects.

v anguaru Coverage
[Name of broker or agent (typewritten)]
101 Sunnyside Blvd, Suite 100, Plainview, NY 11803
[Address of broker or agent (typewritten)]
Rburger@vanguardcoverage.com
[Email address of broker or agent (typewritten)]
516-349-1333
[Phone number/Fax number of broker or agent (typewritten)]
[Signature of authorized official, broker, or agent]
Robin Burger, Senior Account Manager
[Name and title of authorized official, broker, or agent (typewritten)]
State of)
State of
Sworn to before me this 3 day of 0, 20 5
NOTARY PUBLIC FOR THE STATE OF

#### LABOR LAW ARTICLE 8 - NYC PUBLIC WORKS

Workers, Laborers and Mechanics employed on a public work project must receive not less than the prevailing rate of wage and benefits for the classification of work performed by each upon such public work. Pursuant to Labor Law Article 8 the Comptroller of the City of New York has promulgated this schedule solely for Workers, Laborers and Mechanics engaged by private contractors on New York City public work projects. Prevailing rates are required to be annexed to and form part of the public work contract pursuant to § 220 (3).

This schedule is a compilation of separate determinations of the prevailing rate of wage and supplements made by the Comptroller for each trade classification listed herein pursuant to New York State Labor Law section § 220 (5). The source of the wage and supplement rates, whether a collective bargaining agreement, survey data or other, is listed at the end of each classification.

Agency Chief Contracting Officers should contact the Bureau of Labor Law's Classification Unit with any questions concerning trade classifications, prevailing rates or prevailing practices with respect to procurement on New York City public work contracts. Contractors are advised to review the Comptroller's Prevailing Wage Schedule before bidding on public work contracts. Contractors with questions concerning trade classifications, prevailing rates or prevailing practices with respect to public work contracts in the procurement stage must contact the contracting agency responsible for the procurement.

Any error as to compensation under the prevailing wage law or other information as to trade classification, made by the contracting agency in the contract documents or in any other communication, will not preclude a finding against the contractor of prevailing wage violation.

Any questions concerning trade classifications, prevailing rates or prevailing practices on New York City public work contracts that have already been awarded may be directed to the Bureau of Labor Law's Classification Unit by calling (212) 669-4443. All callers must have the agency name and contract registration number available when calling with questions on public work contracts. Please direct all other compliance issues to: Bureau of Labor Law, Attn: Wasyl Kinach, P.E., Office of the Comptroller, 1 Centre Street, Room 651, New York, N.Y. 10007; Fax (212) 669-4002.

The appropriate schedule of prevailing wages and benefits must be posted at all public work sites pursuant to Labor Law § 220 (3-a) (a).

This schedule is applicable to work performed during the effective period, unless otherwise noted. Changes to this schedule are published on our web site <u>comptroller.nyc.gov/wages</u>. Contractors must pay the wages and supplements in effect when the worker, laborer, mechanic performs the work. Preliminary schedules for future one-year periods appear in the City Record on or about June 1 each succeeding year. Final schedules appear on or about July 1 in the City Record and on our web site <u>comptroller.nyc.gov/wages</u>.

The Comptroller's Office has attempted to include all overtime, shift and night differential, Holiday, Saturday, Sunday or other premium time work. However, this schedule does not set forth every prevailing practice with respect to such rates with which employers must comply. All such practices are nevertheless part of the employer's prevailing wage obligation and contained in the collective bargaining agreements of the prevailing wage unions. These collective bargaining agreements are available for inspection by appointment. Requests for appointments may be made by calling (212) 669-4443, Monday through Friday between the hours of 9 a.m. and 5 p.m.

Prevailing rates and ratios for apprentices are published in the Construction Apprentice Prevailing Wage Schedule. Pursuant to Labor Law § 220 (3-e), only apprentices who are individually registered in a bona fide program to which the employer contractor is a participant, registered with the New York State Department of Labor, may be paid at the apprentice rates. Apprentices who are not so registered must be paid as journey persons.

New York City public work projects awarded pursuant to a Project Labor Agreement ("PLA") in accordance with Labor Law section 222 may have different labor standards for shift, premium and overtime work. Please refer to the PLA's pre-negotiated labor agreements for wage and benefit rates applicable to work performed outside of the regular workday. More information is available at the Mayor's Office of Contract Services (MOCS) web page at:

https://www1.nyc.gov/site/mocs/contract/project-labor-agreements.page

All the provisions of Labor Law Article 8 remain applicable to PLA work including, but not limited to, the enforcement of prevailing wage requirements by the Comptroller in accordance with the trade classifications in this schedule; however, we will enforce shift, premium, overtime and other non-standard rates as they appear in a project's pre-negotiated labor agreement.

In order to meet their obligation to provide prevailing supplemental benefits to each covered employee, employers must either:

1) Provide bona fide fringe benefits which cost the employer no less than the prevailing supplemental benefits rate; or

2) Supplement the employee's hourly wage by an amount no less than the prevailing

supplemental benefits rate; or

3) Provide a combination of bona fide fringe benefits and wage supplements which cost the employer no less than the prevailing supplemental benefits rate in total.

Although prevailing wage laws do not require employers to provide bona fide fringe benefits (as opposed to wage supplements) to their employees, other laws may. For example, the Employee Retirement Income Security Act, 29 U.S.C. § 1001 et seq., the Patient Protection and Affordable Care Act, 42 U.S.C. § 18001 et seq., and the New York City Paid Sick Leave Law, N.Y.C. Admin. Code § 20-911 et seq., require certain employers to provide certain benefits to their employees. Labor agreements to which employers are a party may also require certain benefits. The Comptroller's Office does not enforce these laws or agreements.

Employers must provide prevailing supplemental benefits at the straight time rate for <u>each hour worked</u> unless otherwise noted in the classification.

Paid Holidays, Vacation and Sick Leave when listed must be paid or provided in addition to the prevailing hourly supplemental benefit rate.

For more information, please refer to the Comptroller's Prevailing Wage Law Regulations in Title 44 of the Rules of the City of New York, Chapter 2, available at <a href="mailto:comptroller.nyc.gov/wages">comptroller.nyc.gov/wages</a>.

Wasyl Kinach, P.E.
Director of Classifications
Bureau of Labor Law

# **TABLE OF CONTENTS**

CLASSIFICATION	<u>PAGE</u>
ASBESTOS HANDLER	5
BLASTER	5
BOILERMAKER	6
BRICKLAYER	7
CARPENTER - BUILDING COMMERCIAL	8
CARPENTER - HEAVY CONSTRUCTION WORK	9
CARPENTER - HIGH RISE CONCRETE FORMS	10
CARPENTER - SIDEWALK SHED. SCAFFOLD AND HOIST	11
CEMENT & CONCRETE WORKER	11
CEMENT MASON	13
CORE DRILLER	13
DERRICKPERSON AND RIGGER	15
DIVER	16
DOCKBUILDER - PILE DRIVER	16
DRIVER: TRUCK (TEAMSTER)	17
FLECTRICIAN	19
ELECTRICIAN - ALARM TECHNICIAN	22
ELECTRICIAN-STREET LIGHTING WORKER	23
ELEVATOR CONSTRUCTOR	24
ELEVATOR REPAIR & MAINTENANCE	25
ENGINEER	26
ENGINEER - CITY SURVEYOR AND CONSULTANT	31
ENGINEER - FIFI D (BUILDING CONSTRUCTION)	
ENGINEER - FIELD (HEAVY CONSTRUCTION)	
ENGINEER - FIELD (STEEL ERECTION)	34
ENGINEER - OPERATING	
FLOOR COVERER	43
GLAZIER	44
GLAZIER - REPAIR & MAIN I ENANCE	***************************************
HAZARDOUS MATERIAL HANDLER	45
HEAT AND FROST INSULATOR	40
HOUSE WRECKER	41
IRON WORKER - ORNAMENTAL	48
IRON WORKER - STRUCTURAL	4\
LABORER	
LANDSCAPING	5°
MARBLE MECHANIC	52

MASON TENDER	52
MASON TENDER (INTERIOR DEMOLITION WORKER)	55 5.4
METALLIC LATHER	54 EE
MILLWRIGHT	55 56
MOSAIC MECHANIC	50
PAINTER	50
PAINTER - METAL POLISHER	50 50
PAINTER - SIGN	-
PAINTER - STRIPER	00
PAINTER - STRUCTURAL STEEL	64
PAPERHANGER	01
PAVER AND ROADBUILDER	62
PLASTERER	. 65
PLASTERER - TENDER	05
PLUMBER	67
PLUMBER (MECHNICAL EQUIPMENT AND SERVICE)	68
PLUMBER (RESIDENTIAL RATES FOR 1, 2 AND 3 FAMILY HOME CONSTRUCTION)	60
PLUMBER: PUMP & TANK	60
POINTER, WATERPROOFER, CAULKER, SANDBLASTER, STEAMBLASTER	70
ROOFER	. 74
SHEET METAL WORKER	70
SHEET METAL WORKER - SPECIALTY	73
SHIPYARD WORKER	7.4
SIGN ERECTOR	75
STEAMFITTER	76
STEAMFITTER - REFRIGERATION AND AIR CONDITIONER	70
STONE MASON - SETTER	90
TAPER	<b>Θ</b> Λ
TELECOMMUNICATION WORKER	21
IILE FINISHER	92
TILE LAYER - SETTER	92
TIMBERPERSON	24
FUNNEL WORKER	85
WFI DFR	97

# ASBESTOS HANDLER SEE HAZARDOUS MATERIAL HANDLER

#### **BLASTER**

#### **Blaster**

Effective Period: 7/1/2018 - 6/30/2019

Wage Rate per Hour: \$55.21

Supplemental Benefit Rate per Hour: \$42.53

#### Blaster- Hydraulic Trac Drill

Effective Period: 7/1/2018 - 6/30/2019

Wage Rate per Hour: \$49.35

Supplemental Benefit Rate per Hour: \$42.53

# Blaster - Wagon: Air Trac: Quarry Bar: Drillrunners

Effective Period: 7/1/2018 - 6/30/2019

Wage Rate per Hour: \$48.52

Supplemental Benefit Rate per Hour: \$42.53

#### Blaster - Journeyperson

(Laborer, Chipper/Jackhammer including Walk Behind Self Propelled Hydraulic Asphalt and Concrete Breakers and Hydro (Water) Demolition, Powder Carrier, Hydraulic Chuck Tender, Chuck Tender and Nipper)

Effective Period: 7/1/2018 - 6/30/2019

Wage Rate per Hour: \$42.00

Supplemental Benefit Rate per Hour: \$42.53

## Blaster - Magazine Keepers: (Watch Person)

Effective Period: 7/1/2018 - 6/30/2019

Wage Rate per Hour: \$21.00

Supplemental Benefit Rate per Hour: \$42.53

#### **Overtime**

Time and one half the regular rate after an 8 hour day. Time and one half the regular rate for Saturday. Double time the regular rate for Sunday.

PUBLISH DATE: 7/1/2018 EFFECTIVE PERIOD: JULY 1, 2018 THROUGH JUNE 30, 2019 Page 5 of 87

#### **Overtime Holidays**

Double time the regular rate for work on the following holiday(s).
New Year's Day
Memorial Day
Independence Day
Labor Day
Columbus Day
Thanksgiving Day
Christmas Day

#### **Paid Holidays**

Labor Day Thanksgiving Day

#### **Shift Rates**

When two shifts are employed, single time rate shall be paid for each shift. When three shifts are found necessary, each shift shall work seven and one half hours (7 ½), but shall be paid for eight (8) hours of labor, and be permitted one half hour for lunch.

(Local #731)

### **BOILERMAKER**

#### **Boilermaker**

Effective Period: 7/1/2018 - 6/30/2019

Wage Rate per Hour: \$57.17

Supplemental Benefit Rate per Hour: \$43.62

Supplemental Note: For time and one half overtime - \$64.81 For double overtime - \$86.00

### **Overtime Description**

For Repair and Maintenance work:

Time and one half the regular rate after an 8 hour day.

Time and one half the regular rate for Saturday.

Double time the regular rate for Sunday.

For New Construction work:

Double time the regular rate after an 8 hour day.

Double time the regular time rate for Saturday.

Double time the regular rate for Sunday.

#### Overtime Holidays

Double time the regular rate for work on the following holiday(s). New Year's Day
President's Day
Memorial Day
Independence Day

Columbus Day Election Day Veteran's Day Thanksgiving Day Christmas Day

Quadruple time the regular rate for work on the following holiday(s). Labor Day

#### **Paid Holidays**

Good Friday
Day after Thanksgiving
Day before Christmas
Day before New Year's Day

#### **Shift Rates**

When shifts are required, the first shift shall work eight (8) hours at the regular straight-time hourly rate. The second shift shall work seven and one-half (7 ½) hours and receive eight hours at the regular straight time hourly rate plus twenty-five cents (\$0.25) per hour. The third shift shall work seven (7) hours and receive eight hours at the regular straight time hourly rate plus fifty cents (\$0.50) per hour. A thirty (30) minute lunch period shall not be considered as time worked. Work in excess of the above shall be paid overtime at the appropriate new construction work or repair work overtime wage and supplemental benefit hourly rate.

(Local #5)

### **BRICKLAYER**

### **Bricklayer**

Effective Period: 7/1/2018 - 6/30/2019

Wage Rate per Hour: \$55.10

Supplemental Benefit Rate per Hour: \$31.20

#### **Overtime**

Time and one half the regular rate after a 7 hour day.

Time and one half the regular rate for Saturday.

Double time the regular rate for Sunday.

Saturday may be used as a make-up day at straight time when a day is lost during that week to inclement weather.

#### **Overtime Holidays**

Double time the regular rate for work on the following holiday(s).

**New Year's Day** 

President's Day

**Memorial Day** 

Independence Day

Labor Day

Thanksgiving Day Christmas Day

#### Paid Holidays

None

#### **Shift Rates**

Overtime rates to be paid outside the regular scheduled work day.

(Bricklayer District Council)

# **CARPENTER - BUILDING COMMERCIAL**

### **Building Commercial**

Effective Period: 7/1/2018 - 6/30/2019

Wage Rate per Hour: \$52.50

Supplemental Benefit Rate per Hour: \$46.28

#### **Overtime**

Time and one half the regular rate after an 8 hour day.

Time and one half the regular rate for Saturday.

Double time the regular rate for Sunday.

Saturday may be used as a make-up day at straight time when a day is lost during that week to inclement weather.

#### **Overtime Holidays**

Double time the regular rate for work on the following holiday(s). New Year's Day
Washington's Birthday
Memorial Day
Independence Day
Labor Day
Columbus Day
Presidential Election Day
Thanksgiving Day
Day after Thanksgiving
Christmas Day

## **Paid Holidays**

None

#### Shift Rates

The employer may work two (2) shifts with the first shift at the straight time wage rate starting at the established time between 7 a.m. and 9 a.m. The second shift will receive one hour at the double time rate of pay for the last hour of the shift; eight (8) hours pay for seven (7) hours of work, nine (9) hours pay for eight (8) hours of work.

When it is not possible to conduct alteration work during regular working hours in a building occupied by tenants, the rule for the second shift will apply.

(Carpenters District Council)

#### CARPENTER - HEAVY CONSTRUCTION WORK

(Construction of Engineering Structures and Building Foundations)

#### **Heavy Construction Work**

Effective Period: 7/1/2018 - 6/30/2019

Wage Rate per Hour: \$53.63

Supplemental Benefit Rate per Hour: \$50.67

#### **Overtime**

Time and one half the regular rate after an 8 hour day.

Time and one half the regular rate for Saturday.

Double time the regular rate for Sunday.

Saturday may be used as a make-up day at straight time when a day is lost during that week to inclement weather.

#### **Overtime Holidays**

Double time the regular rate for work on the following holiday(s).

**New Year's Day** 

President's Day

**Memorial Day** 

**Independence Day** 

**Labor Day** 

**Columbus Day** 

**Presidential Election Day** 

**Thanksgiving Day** 

**Christmas Day** 

#### Paid Holidays

None

#### **Shift Rates**

Off shift work commencing between 5:00 P.M. and 11:00 P.M. shall work eight and one half hours allowing for one half hour for lunch. The wage rate shall be 113% of the straight time hourly wage rate.

(Carpenters District Council)

# **CARPENTER - HIGH RISE CONCRETE FORMS** (Excludes Engineering Structures and Building Foundations)

#### Carpenter High Rise A

Effective Period: 7/1/2018 - 6/30/2019

Wage Rate per Hour: \$50.78

Supplemental Benefit Rate per Hour: \$43.34

#### Carpenter High Rise B

Carpenter High Rise B worker is excluded from high risk operations such as erection decking, perimeter debris netting, leading edge work, self-climbing form systems, and the installation of cocoon systems unless directly supervised by a Carpenter High Rise A worker.

Effective Period: 7/1/2018 - 6/30/2019

Wage Rate per Hour: \$40.19

Supplemental Benefit Rate per Hour: \$16.65

#### **Overtime**

Time and one half the regular rate after an 8 hour day. Time and one half the regular rate for Saturday. Double time the regular rate for Sunday.

Saturday may be used as a make-up day at straight time when a day is lost during that week to inclement weather.

#### Overtime Holidays

Time and one half the regular rate for work on the following holiday(s).

New Year's Day **President's Day** 

**Good Friday** 

**Memorial Day** 

**Independence Day** 

**Labor Day** 

**Columbus Day** 

**Presidential Election Day** 

Thanksgiving Day

**Christmas Day** 

#### Paid Holidays

None

#### Shift Rates

The second shift wage rate shall be 113% of the straight time hourly wage rate. There must be a first shift in order to work a second shift.

(Carpenters District Council)

### **CARPENTER - SIDEWALK SHED, SCAFFOLD AND HOIST**

#### **Carpenter - Hod Hoist**

(Assisted by Mason Tender)

Effective Period: 7/1/2018 - 6/30/2019

Wage Rate per Hour: \$50.50

Supplemental Benefit Rate per Hour: \$39.46

#### **Overtime**

Time and one half the regular rate after an 8 hour day.

Time and one half the regular rate for Saturday.

Double time the regular rate for Sunday.

Saturday may be used as a make-up day at straight time when a day is lost during that week to inclement weather.

# **Overtime Holidays**

Double time the regular rate for work on the following holiday(s).

New Year's Day

President's Day

Memorial Day

Independence Day

**Labor Day** 

**Columbus Day** 

**Presidential Election Day** 

Thanksgiving Day

Day after Thanksgiving

**Christmas Day** 

#### **Paid Holidays**

None

#### **Shift Rates**

The second shift will receive one hour at the double time rate of pay for the last hour of the shift; eight hours pay for seven hours of work, nine hours pay for eight hours of work. There must be a first shift in order to work a second shift.

(Carpenters District Council)

#### **CEMENT & CONCRETE WORKER**

#### **Cement & Concrete Worker**

Effective Period: 7/1/2018 - 6/30/2019

Wage Rate per Hour: \$42.48

Supplemental Benefit Rate per Hour: \$26.00

Supplemental Note: \$29.50 on Saturdays; \$33.00 on Sundays & Holidays

#### Cement & Concrete Worker - (Hired after 2/6/2016)

Effective Period: 7/1/2018 - 6/30/2019

Wage Rate per Hour: \$32.00

Supplemental Benefit Rate per Hour: \$18.00

Supplemental Note: \$19.50 on Saturdays; \$21.00 on Sundays & Holidays

#### **Overtime Description**

Time and one half the regular rate after 7 hour day (time and one half the regular rate after an 8 hour day when working with Dockbuilders on pile cap forms and for work below street level to the top of the foundation wall, not to exceed 2 feet or 3 feet above the sidewalk-brick shelf, when working on the foundation and structure.)

#### **Overtime**

Time and one half the regular rate for Saturday. Double time the regular rate for Sunday.

#### **Overtime Holidays**

Double time the regular rate for work on the following holiday(s).

New Year's Day

President's Day

Good Friday

Memorial Day

Independence Day

Labor Day

Columbus Day

Presidential Election Day

Thanksgiving Day

#### Paid Holidays

**Christmas Day** 

1/2 day before Christmas Day 1/2 day before New Year's Day

#### **Shift Rates**

On shift work extending over a twenty-four hour period, all shifts are paid at straight time.

(Cement Concrete Workers District Council)

### **CEMENT MASON**

#### Cement Mason

Effective Period: 7/1/2018 - 6/30/2019

Wage Rate per Hour: \$43.97

Supplemental Benefit Rate per Hour: \$39.71

Supplemental Note: Supplemental benefit contributions are to be made at the applicable overtime rates.

#### **Overtime Description**

Time and one-half the regular rate after an 8 hour day, double time the regular rate after 10 hours. Time and one-half the regular rate on Saturday, double time the regular rate after 10 hours. Double time the regular rate on Sunday.

#### **Overtime Holidays**

Double time the regular rate for work on the following holiday(s).

New Year's Day

President's Day

Good Friday

Memorial Day

Independence Day

Labor Day

Columbus Day

Presidential Election Day

Thanksgiving Day

#### **Paid Holidays**

**Christmas Day** 

Any worker who reports to work on Christmas Eve or New Year's Eve pursuant to his employer's instruction shall be entitled to three (3) hours afternoon pay without working.

#### **Shift Rates**

For an off shift day, (work at times other than the regular 7:00 A.M. to 3:30 P.M. work day) a cement mason shall be paid at the regular hourly rate plus a 25% per hour differential. Four Days a week at Ten (10)hour day.

(Local #780) (BCA)

#### **CORE DRILLER**

## Core Driller

Effective Period: 7/1/2018 - 6/30/2019

Wage Rate per Hour: \$39.69

Supplemental Benefit Rate per Hour: \$25.45

#### **Core Driller Helper**

Effective Period: 7/1/2018 - 6/30/2019

Wage Rate per Hour: \$31.62

Supplemental Benefit Rate per Hour: \$25.45

#### Core Driller Helper(Third year in the industry)

Effective Period: 7/1/2018 - 6/30/2019

Wage Rate per Hour: \$28.46

Supplemental Benefit Rate per Hour: \$25.45

#### Core Driller Helper (Second year in the industry)

Effective Period: 7/1/2018 - 6/30/2019

Wage Rate per Hour: \$25.30

Supplemental Benefit Rate per Hour: \$25.45

#### **Core Driller Helper (First year in the industry)**

Effective Period: 7/1/2018 - 6/30/2019

Wage Rate per Hour: \$22.13

Supplemental Benefit Rate per Hour: \$25.45

#### **Overtime Description**

Time and one half the regular rate for work on a holiday plus Holiday pay when worked.

#### Overtime

Time and one half the regular rate after an 8 hour day.

Time and one half the regular rate for Saturday.

Double time the regular rate for Sunday.

Time and one half the regular rate for work on the following holiday(s).

#### **Paid Holidays**

New Year's Day
Memorial Day
Independence Day
Labor Day
Thanksgiving Day
Christmas Day

#### **Shift Rates**

The shift day shall be the continuous eight and one-half (8½) hours from 6:00 A.M. to 2:30 P.M. and from 2:30 P.M. to 11:00 P.M., including one-half (½) hour of employees regular rate of pay for lunch. When two (2) or more shifts are employed, single time shall be paid for each shift, but those employees employed on a shift other than from 8:00 A.M. to 5:00 P.M. shall, in addition, receive seventy-five cents (\$0.75) per hour differential for each hour worked. When three (3) shifts are needed, each shift shall work seven and one-half (7½) hours paid for eight (8) hours of labor and be permitted one-half (½) hour for mealtime.

(Carpenters District Council)

# DERRICKPERSON AND RIGGER

#### Derrick Person & Rigger

Effective Period: 7/1/2018 - 6/30/2019

Wage Rate per Hour: \$46.86

Supplemental Benefit Rate per Hour: \$51.40

Supplemental Note: The above supplemental rate applies for work performed in Manhattan, Bronx, Brooklyn and

Queens. \$52.82 - For work performed in Staten Island.

# **Derrick Person & Rigger - Site Work**

Assists the Stone Mason-Setter in the setting of stone

Effective Period: 7/1/2018 - 6/30/2019

Wage Rate per Hour: \$40.29

Supplemental Benefit Rate per Hour: \$39.23

**Overtime Description** 

The first two hours of overtime on weekdays and the first seven hours of work on Saturdays are paid at time and one half for wages and supplemental benefits. All additional overtimes is paid at double time for wages and supplemental benefits. Deduct \$1.42 from the Staten Island hourly benefits rate before computing overtime.

#### Overtime

Double time the regular rate for Sunday.

Overtime Holidays

Double time the regular rate for work on the following holiday(s). New Year's Dav Washington's Birthday Good Friday **Memorial Day Independence Day Labor Day** Thanksgiving Day **Christmas Day** 

Paid Holidays

1/2 day on Christmas Eve if work is performed in the A.M.

(Local #197)

#### **DIVER**

### **Diver (Marine)**

Effective Period: 7/1/2018 - 6/30/2019

Wage Rate per Hour: \$67.94

Supplemental Benefit Rate per Hour: \$50.67

### **Diver Tender (Marine)**

Effective Period: 7/1/2018 - 6/30/2019

Wage Rate per Hour: \$48.24

Supplemental Benefit Rate per Hour: \$50.67

#### **Overtime**

Time and one half the regular rate after an 8 hour day.

Time and one half the regular rate for Saturday.

Double time the regular rate for Sunday.

Saturday may be used as a make-up day at straight time when a day is lost during that week to inclement weather.

#### **Overtime Holidays**

Double time the regular rate for work on the following holiday(s).

New Year's Day

**President's Day** 

**Memorial Day** 

**Independence Day** 

Labor Day

**Columbus Day** 

Presidential Election Day

**Thanksgiving Day** 

**Christmas Day** 

#### **Paid Holidays**

None

#### **Shift Rates**

When three shifts are utilized each shift shall work seven and one half-hours (7 1/2 hours) and paid for 8 hours, allowing for one half hour for lunch.

(Carpenters District Council)

# **DOCKBUILDER - PILE DRIVER**

### **Dockbuilder - Pile Driver**

Effective Period: 7/1/2018 - 6/30/2019

Wage Rate per Hour: \$53.63

Supplemental Benefit Rate per Hour: \$50.67

#### Overtime

Time and one half the regular rate after an 8 hour day.

Time and one half the regular rate for Saturday.

Double time the regular rate for Sunday.

Saturday may be used as a make-up day at straight time when a day is lost during that week to inclement

weather.

#### **Overtime Holidays**

Double time the regular rate for work on the following holiday(s).

**New Year's Day** 

President's Day

**Memorial Day** 

**Independence Day** 

**Labor Day** 

**Columbus Day** 

**Presidential Election Day** 

Thanksgiving Day

**Christmas Day** 

#### Paid Holidays

None

#### **Shift Rates**

Off shift work commencing between 5:00 P.M. and 11:00 P.M. shall work eight and one half hours allowing for one half hour for lunch. The wage rate shall be 113% of the straight time hourly wage rate.

(Carpenters District Council)

# **DRIVER: TRUCK (TEAMSTER)**

### **Driver - Dump Truck**

Effective Period: 7/1/2018 - 6/30/2019

Wage Rate per Hour: \$41.18

Supplemental Benefit Rate per Hour: \$47.22

Supplemental Note: Over 40 hours worked: at time and one half rate - \$20.58; at double time rate - \$27.44

# **Driver - Tractor Trailer**

Effective Period: 7/1/2018 - 6/30/2019

EFFECTIVE PERIOD: JULY 1, 2018 THROUGH JUNE 30, 2019 Page 17 of 87 **PUBLISH DATE: 7/1/2018** 

Wage Rate per Hour: \$42.97

Supplemental Benefit Rate per Hour: \$47.15

Supplemental Note: Over 40 hours worked: at time and one half rate - \$18.30; at double time rate - \$24.41

### **Driver - Euclid & Turnapull Operator**

Effective Period: 7/1/2018 - 6/30/2019

Wage Rate per Hour: \$43.53

Supplemental Benefit Rate per Hour: \$47.15

Supplemental Note: Over 40 hours worked: at time and one half rate - \$18.30 at double time rate - \$24.41

#### **Overtime Description**

For Paid Holidays: Holiday pay for all holidays shall be prorated based two hours per day for each day worked in the holiday week, not to exceed 8 hours of holiday pay. For Thanksgiving week, the prorated share shall be 5 1/3 hours of holiday pay for each day worked in Thanksgiving week.

#### **Overtime**

Time and one half the regular rate after an 8 hour day. Time and one half the regular rate for Saturday. Double time the regular rate for Sunday.

#### **Overtime Holidays**

Double time the regular rate for work on the following holiday(s). New Year's Day
President's Day
Memorial Day
Independence Day
Labor Day
Columbus Day
Veteran's Day
Thanksgiving Day
Day after Thanksgiving
Christmas Day

### **Paid Holidays**

New Year's Day
President's Day
Memorial Day
Independence Day
Labor Day
Columbus Day
Veteran's Day
Thanksgiving Day
Day after Thanksgiving
Christmas Day

#### **Shift Rates**

Off single shift work commencing between 6:00 P.M. and 5:00 A.M. shall work eight and one half (8 1/2) hours allowing for one half hour for lunch and be paid 117.3% of the straight time hourly wage rate.

## **Driver Redi-Mix (Sand & Gravel)**

Effective Period: 7/1/2018 - 6/30/2019

Wage Rate per Hour: \$38.40

Supplemental Benefit Rate per Hour: \$44.12

Supplemental Note: Over 40 hours worked: time and one half rate \$15.99, double time rate \$21.33

**Overtime Description** 

For Paid Holidays: Employees working two (2) days in the calendar week in which the holiday falls are to paid for

these holidays, provided they shape each remaining workday during that calendar week.

#### **Overtime**

Time and one half the regular rate after an 8 hour day. Time and one half the regular rate for Saturday.

Double time the regular rate for Sunday.

**Overtime Holidays** 

Double time the regular rate for work on the following holiday(s). President's Day
Columbus Day

Triple time the regular rate for work on the following holiday(s). New Year's Day Memorial Day Independence Day Labor Day

Thanksgiving Day Christmas Day

Veteran's Day

#### **Paid Holidays**

New Year's Day President's Day Memorial Day Independence Day Labor Day Columbus Day Election Day Thanksgiving Day Christmas Day

(Local #282)

## **ELECTRICIAN**

(Including installation of low voltage cabling carrying data, video and/or voice on building construction/alteration/renovation projects.)

PUBLISH DATE: 7/1/2018 EFFECTIVE PERIOD: JULY 1, 2018 THROUGH JUNE 30, 2019 Page 19 of 87

# Electrician "A" (Regular Day / Day Shift)

Effective Period: 7/1/2018 - 6/30/2019

Wage Rate per Hour: \$56.00

Supplemental Benefit Rate per Hour: \$55.72

# Electrician "A" (Regular Day Overtime after 7 hrs / Day Shift Overtime after 8 hrs)

Effective Period: 7/1/2018 - 6/30/2019

Wage Rate per Hour: \$84.00

Supplemental Benefit Rate per Hour: \$59.23

## Electrician "A" (Swing Shift)

Effective Period: 7/1/2018 - 6/30/2019

Wage Rate per Hour: \$65.71

Supplemental Benefit Rate per Hour: \$63.52

# **Electrician "A" (Swing Shift Overtime After 7.5 hours)**

Effective Period: 7/1/2018 - 6/30/2019

Wage Rate per Hour: \$98.57

Supplemental Benefit Rate per Hour: \$67.64

# Electrician "A" (Graveyard Shift)

Effective Period: 7/1/2018 - 6/30/2019

Wage Rate per Hour: \$73.60

Supplemental Benefit Rate per Hour: \$70.09

# Electrician "A" (Graveyard Shift Overtime After 7 hours)

Effective Period: 7/1/2018 - 6/30/2019

Wage Rate per Hour: \$110.40

Supplemental Benefit Rate per Hour: \$74.70

#### **Overtime**

Time and one half the regular rate after a 7 hour day. Time and one half the regular rate for Saturday. Time and one half the regular rate for Sunday.

#### Overtime Holidays

Time and one half the regular rate for work on a holiday. New Year's Day Martin Luther King Jr. Day President's Day Memorial Day

PUBLISH DATE: 7/1/2018 EFFECTIVE PERIOD: JULY 1, 2018 THROUGH JUNE 30, 2019 Page 20 of 87

Independence Day Labor Day Columbus Day Veteran's Day Thanksgiving Day Day after Thanksgiving Christmas Day

#### **Paid Holidays**

None

#### **Shift Rates**

When so elected by the Employer, one or more shifts of at least five days duration may be scheduled as follows: Day Shift: 8:00 am to 4:30 pm, Swing Shift 4:30 pm to 12:30 am, Graveyard Shift: 12:30 am to 8:00 am.

For multiple shifts of temporary light and/or power, the temporary light and/or power employee shall be paid for 8 hours at the straight time rate. For three or less workers performing 8 hours temporary light and/or power the supplemental benefit rate is \$25.92.

#### Electrician "M" (First 8 hours)

"M" rated work shall be defined as jobbing: electrical work of limited duration and scope, also consisting of repairs and/or replacement of electrical and tele-data equipment. Includes all work necessary to retrofit, service, maintain and repair all kinds of lighting fixtures and local lighting controls and washing and cleaning of foregoing fixtures.

Effective Period: 7/1/2018 - 6/30/2019

Wage Rate per Hour: \$29.00

Supplemental Benefit Rate per Hour: \$22.65

First and Second Year "M" Wage Rate Per Hour: \$24.50 First and Second Year "M" Supplemental Rate: \$20.30

## Electrician "M" (Overtime After First 8 hours)

"M" rated work shall be defined as jobbing: electrical work of limited duration and scope, also consisting of repairs and/or replacement of electrical and tele-data equipment. Includes all work necessary to retrofit, service, maintain and repair all kinds of lighting fixtures and local lighting controls and washing and cleaning of foregoing fixtures.

Effective Period: 7/1/2018 - 6/30/2019

Wage Rate per Hour: \$43.50

Supplemental Benefit Rate per Hour: \$24.47

First and Second Year "M" Wage Rate Per Hour: \$36.75 First and Second Year "M" Supplemental Rate: \$21.84

#### **Overtime**

Time and one half the regular rate after an 8 hour day. Time and one half the regular rate for Saturday. Time and one half the regular rate for Sunday.

PUBLISH DATE: 7/1/2018 EFFECTIVE PERIOD: JULY 1, 2018 THROUGH JUNE 30, 2019 Page 21 of 87

#### **Overtime Holidays**

Time and one half the regular rate for work on the following holiday(s).

New Year's Day

Martin Luther King Jr. Day

President's Day

Memorial Day

Independence Day

Labor Day

Columbus Day

Veteran's Day

Thanksgiving Day

Day after Thanksgiving

Christmas Day

#### Paid Holidays

None

(Local #3)

### **ELECTRICIAN - ALARM TECHNICIAN**

(Scope of Work - Inspect, test, repair, and replace defective, malfunctioning, or broken devices, components and controls of Fire, Burglar and Security Systems)

## Alarm Technician

Effective Period: 7/1/2018 - 3/9/2019

Wage Rate per Hour: \$32.90

Supplemental Benefit Rate per Hour: \$16.82

Supplemental Note: \$15.32 only after 8 hours worked in a day

Effective Period: 3/10/2019 - 6/30/2019

Wage Rate per Hour: \$33.40

Supplemental Benefit Rate per Hour: \$17.68

Supplemental Note: \$16.06 only after 8 hours worked in a day

### **Overtime Description**

Time and one half the regular rate for work on the following holidays: Columbus Day, Veterans Day, Day after Thanksgiving.

Double time the regular rate for work on the following holidays: New Year's day, Martin Luther King Jr. Day, President's Day, Memorial Day, Independence Day, Labor Day, Thanksgiving Day, Christmas Day.

#### **Overtime**

Time and one half the regular rate after an 8 hour day.

PUBLISH DATE: 7/1/2018 EFFECTIVE PERIOD: JULY 1, 2018 THROUGH JUNE 30, 2019 Page 22 of 87

Time and one half the regular rate for Saturday. Double time the regular rate for Sunday.

#### **Paid Holidays**

New Year's Day
Martin Luther King Jr. Day
President's Day
Memorial Day
Independence Day
Labor Day
Columbus Day
Veteran's Day
Thanksgiving Day
Day after Thanksgiving
Christmas Day

#### **Shift Rates**

Night Differential is based upon a ten percent (10%) differential between the hours of 4:00 P.M. and 12:30 A.M. and a fifteen percent (15%) differential for the hours 12:00 A.M. to 8:00 A.M.

#### Vacation

At least 1 year of employment......ten (10) days 5 years or more of employment.....fifteen (15) days 10 years of employment......twenty (20) days Plus one Personal Day per year

Sick Days:

One day per Year. Up to 4 vacation days may be used as sick days.

(Local #3)

# **ELECTRICIAN-STREET LIGHTING WORKER**

## Electrician - Electro Pole Electrician

Effective Period: 7/1/2018 - 6/30/2019

Wage Rate per Hour: \$56.00

Supplemental Benefit Rate per Hour: \$57.63

# **Electrician - Electro Pole Foundation Installer**

Effective Period: 7/1/2018 - 6/30/2019

Wage Rate per Hour: \$42.16

Supplemental Benefit Rate per Hour: \$42.19

# Electrician - Electro Pole Maintainer

PUBLISH DATE: 7/1/2018 EFFECTIVE PERIOD: JULY 1, 2018 THROUGH JUNE 30, 2019 Page 23 of 87

Effective Period: 7/1/2018 - 6/30/2019

Wage Rate per Hour: \$36.11

Supplemental Benefit Rate per Hour: \$37.93

### **Overtime Description**

Electrician - Electro Pole Electrician: Time and one half the regular rate after a 7 hour day and after 5 consecutive days worked per week.

Electrician - Electro Pole Foundation Installer: Time and one half the regular rate after 8 hours within a 24 hour period and Saturday and Sunday.

Electrician - Electro Pole Maintainer: Time and one half the regular rate after a 7 hour day and after 5 consecutive days worked per week. Saturdays and Sundays may be used as a make-up day at straight time when a day is lost during the week to inclement weather.

#### **Overtime Holidays**

Time and one half the regular rate for work on the following holiday(s).

New Year's Day

Martin Luther King Jr. Day

President's Day

Memorial Day

Independence Day

Labor Day

Columbus Day

Veteran's Day

Thanksgiving Day

Day after Thanksgiving

Christmas Day

## **Paid Holidays**

None

(Local #3)

## **ELEVATOR CONSTRUCTOR**

## Elevator Constructor

Effective Period: 7/1/2018 - 6/30/2019

Wage Rate per Hour: \$64.48

Supplemental Benefit Rate per Hour: \$35.80

## **Overtime Description**

For New Construction: work performed after 7 or 8 hour day, Saturday, Sunday or between 4:30pm and 7:00am shall be paid at double time rate.

Existing buildings: work performed after an 8 hour day, Saturday, Sunday or between 5:30pm and 7:00 am shall be paid time and one half.

PUBLISH DATE: 7/1/2018 EFFECTIVE PERIOD: JULY 1, 2018 THROUGH JUNE 30, 2019 Page 24 of 87

#### **Overtime**

Double time the regular rate for work on the following holiday(s).

#### **Paid Holidays**

New Year's Day
President's Day
Good Friday
Memorial Day
Independence Day
Labor Day
Columbus Day
Veteran's Day
Thanksgiving Day
Day after Thanksgiving
Christmas Day

#### Vacation

Employer contributes 8% of regular basic hourly rate as vacation pay for employees with more than 15 years of service, and 6% for employees with 5 to 15 years of service, and 4% for employees with less than 5 years of service.

(Local #1)

## **ELEVATOR REPAIR & MAINTENANCE**

# **Elevator Service/Modernization Mechanic**

Effective Period: 7/1/2018 - 6/30/2019

Wage Rate per Hour: \$50.49

Supplemental Benefit Rate per Hour: \$35.65

**Overtime Description** 

For Scheduled Service Work: Double time - work scheduled in advance by two or more workers performed on Sundays, Holidays, and between midnight and 7:00am.

#### **Overtime**

Time and one half the regular rate after an 8 hour day.

Time and one half the regular rate for Saturday.

Time and one half the regular rate for Sunday.

Time and one half the regular rate for work on a holiday plus the day's pay.

### **Paid Holidays**

New Year's Day President's Day Good Friday Memorial Day Independence Day Labor Day

PUBLISH DATE: 7/1/2018 EFFECTIVE PERIOD: JULY 1, 2018 THROUGH JUNE 30, 2019 Page 25 of 87

Columbus Day Veteran's Day Thanksgiving Day Day after Thanksgiving Christmas Day

#### **Shift Rates**

Afternoon shift - regularly hourly rate plus a (15%) fifteen percent differential. Graveyard shift - time and one half the regular rate.

#### Vacation

Employer contributes 8% of regular basic hourly rate as vacation pay for employees with more than 15 years of service, and 6% for employees with 5 to 15 years of service, and 4% for employees with less than 5 years of service.

(Local #1)

### **ENGINEER**

# **Engineer - Heavy Construction Operating Engineer I**

Cherrypickers 20 tons and over and Loaders (rubber tired and/or tractor type with a manufacturer's minimum rated capacity of six cubic yards and over).

Effective Period: 7/1/2018 - 6/30/2019

Wage Rate per Hour: \$68.99

Supplemental Benefit Rate per Hour: \$38.28 Supplemental Note: \$69.16 on overtime

Shift Wage Rate: \$110.38

# **Engineer - Heavy Construction Operating Engineer II**

Backhoes, Basin Machines, Groover, Mechanical Sweepers, Bobcat, Boom Truck, Barrier Transport (Barrier Mover) & machines of similar nature. Operation of Churn Drills and machines of a similar nature, Stetco Silent Hoist and machines of similar nature, Vac-Alls, Meyers Machines, John Beam and machines of a similar nature, Ross Carriers and Travel Lifts and machines of a similar nature, Bulldozers, Scrapers and Turn-a-Pulls: Tugger Hoists (Used exclusively for handling excavated material); Tractors with attachments, Hyster and Roustabout Cranes, Cherrypickers. Austin Western, Grove and machines of a similar nature, Scoopmobiles, Monorails, Conveyors, Trenchers: Loaders-Rubber Tired and Tractor: Barber Greene and Eimco Loaders and Eimco Backhoes; Mighty Midget and similar breakers and Tampers, Curb and Gutter Pavers and Motor Patrol, Motor Graders and all machines of a similar nature. Locomotives 10 Tons or under. Mini-Max, Break-Tech and machines of a similar nature; Milling machines, robotic and demolition machines and machines of a similar nature, shot blaster, skid steer machines and machines of a similar nature including bobcat, pile rig rubber-tired excavator (37,000 lbs. and under), 2 man auger.

Effective Period: 7/1/2018 - 6/30/2019

Wage Rate per Hour: \$66.92

Supplemental Benefit Rate per Hour: \$38.28

PUBLISH DATE: 7/1/2018 EFFECTIVE PERIOD: JULY 1, 2018 THROUGH JUNE 30, 2019 Page 26 of 87

Supplemental Note: \$69.16 on overtime

Shift Wage Rate: \$107.07

### **Engineer - Heavy Construction Operating Engineer III**

Minor Equipment such as Tractors, Post Hole Diggers, Ditch Witch (Walk Behind), Road Finishing Machines, Rollers five tons and under, Tugger Hoists, Dual Purpose Trucks, Fork Lifts, and Dempsey Dumpers, Fireperson.

Effective Period: 7/1/2018 - 6/30/2019

Wage Rate per Hour: \$63.44

Supplemental Benefit Rate per Hour: \$38.28 Supplemental Note: \$69.16 on overtime

Shift Wage Rate: \$101.50

## **Engineer - Heavy Construction Maintenance Engineer I**

Installing, Repairing, Maintaining, Dismantling and Manning of all equipment including Steel Cutting, Bending and Heat Sealing Machines, Mechanical Heaters, Grout Pumps, Bentonite Pumps & Plants, Screening Machines, Fusion Coupling Machines, Tunnel Boring Machines Moles and Machines of a similar nature, Power Packs, Mechanical Hydraulic Jacks; all drill rigs including but not limited to Churn, Rotary Caisson, Raised Bore & Drills of a similar nature; Personnel, Inspection & Safety Boats or any boats used to perform functions of same, Mine Hoists, Whirlies, all Climbing Cranes, all Tower Cranes, including but not limited to Truck Mounted and Crawler Type and machines of similar nature; Maintaining Hydraulic Drills and machines of a similar nature; Well Point System-Installation and dismantling; Burning, Welding, all Pumps regardless of size and/or motor power, except River Cofferdam Pumps and Wells Point Pumps; Motorized Buggies (three or more); equipment used in the cleaning and televising of sewers, but not limited to jet-rodder/vacuum truck, vacall/vactor, closed circuit television inspection equipment; high powered water pumps, jet pumps; screed machines and concrete finishing machines of a similar nature; vermeers.

Effective Period: 7/1/2018 - 6/30/2019

Wage Rate per Hour: \$66.60

Supplemental Benefit Rate per Hour: \$38.28 Supplemental Note: \$69.16 on overtime

Shift Wage Rate: \$106.56

## **Engineer - Heavy Construction Maintenance Engineer II**

**On Base Mounted Tower Cranes** 

Effective Period: 7/1/2018 - 6/30/2019

Wage Rate per Hour: \$87.74

Supplemental Benefit Rate per Hour: \$38.28 Supplemental Note: \$69.16 on overtime

Shift Wage Rate: \$140.38

## **Engineer - Heavy Construction Maintenance Engineer III**

On Generators, Light Towers

Effective Period: 7/1/2018 - 6/30/2019

Wage Rate per Hour: \$43.66

PUBLISH DATE: 7/1/2018 EFFECTIVE PERIOD: JULY 1, 2018 THROUGH JUNE 30, 2019 Page 27 of 87

Supplemental Benefit Rate per Hour: \$38.28 Supplemental Note: \$69.16 on overtime

Shift Wage Rate: \$69.86

## **Engineer - Heavy Construction Maintenance Engineer IV**

On Pumps and Mixers including mud sucking

Effective Period: 7/1/2018 - 6/30/2019

Wage Rate per Hour: \$44.82

Supplemental Benefit Rate per Hour: \$38.28 Supplemental Note: \$69.16 on overtime

Shift Wage Rate: \$71.71

### Engineer - Heavy Construction Oilers I

Gradalls, Cold Planer Grader, Concrete Pumps, Driving Truck Cranes, Driving and Operating Fuel and Grease Trucks.

Effective Period: 7/1/2018 - 6/30/2019

Wage Rate per Hour: \$59.97

Supplemental Benefit Rate per Hour: \$38.28 Supplemental Note: \$69.16 on overtime

Shift Wage Rate: \$95.95

### **Engineer - Heavy Construction Oilers II**

All gasoline, electric, diesel or air operated Shovels, Draglines, Backhoes, Keystones, Pavers, Gunite Machines, Battery of Compressors, Crawler Cranes, two-person Trenching Machines.

Effective Period: 7/1/2018 - 6/30/2019

Wage Rate per Hour: \$41.22

Supplemental Benefit Rate per Hour: \$38.28 Supplemental Note: \$69.16 on overtime

Shift Wage Rate: \$65.95

## **Engineer - Steel Erection Maintenance Engineers**

Derrick, Travelers, Tower, Crawler Tower and Climbing Cranes

Effective Period: 7/1/2018 - 6/30/2019

Wage Rate per Hour: \$63.75

Supplemental Benefit Rate per Hour: \$38.28 Supplemental Note: \$69.16 on overtime

Shift Wage Rate: \$102.00

## Engineer - Steel Erection Oiler I

On a Truck Crane

PUBLISH DATE: 7/1/2018 EFFECTIVE PERIOD: JULY 1, 2018 THROUGH JUNE 30, 2019 Page 28 of 87

Effective Period: 7/1/2018 - 6/30/2019

Wage Rate per Hour: \$59.61

Supplemental Benefit Rate per Hour: \$38.28 Supplemental Note: \$69.16 on overtime

Shift Wage Rate: \$95.38

### **Engineer - Steel Erection Oiler II**

On a Crawler Crane

Effective Period: 7/1/2018 - 6/30/2019

Wage Rate per Hour: \$45.16

Supplemental Benefit Rate per Hour: \$38.28 Supplemental Note: \$69.16 on overtime

Shift Wage Rate: \$72.26

**Overtime Description** 

On jobs of more than one shift, if the next shift employee fails to report for work through any cause over which the employer has no control, the employee on duty who works the next shift continues to work at the single time rate.

#### **Overtime**

Double time the regular rate after an 8 hour day.

Double time the regular time rate for Saturday.

Double time the regular rate for Sunday.

Double time the regular rate for work on the following holiday(s).

#### **Paid Holidays**

New Year's Day
Lincoln's Birthday
President's Day
Memorial Day
Independence Day
Labor Day
Columbus Day
Veteran's Day
Thanksgiving Day
Day after Thanksgiving
Christmas Day

Employees must work at least one day in the payroll week in which the holiday occurs to receive the paid holiday

# Engineer - Building Work Maintenance Engineers I

Installing, repairing, maintaining, dismantling (of all equipment including: Steel Cutting and Bending Machines, Mechanical Heaters, Mine Hoists, Climbing Cranes, Tower Cranes, Linden Peine, Lorain, Liebherr, Mannes, or machines of a similar nature, Well Point Systems, Deep Well Pumps, Concrete Mixers with loading Device, Concrete Plants, Motor Generators when used for temporary power and lights), skid steer machines of a similar nature including bobcat.

PUBLISH DATE: 7/1/2018 EFFECTIVE PERIOD: JULY 1, 2018 THROUGH JUNE 30, 2019 Page 29 of 87

Effective Period: 7/1/2018 - 6/30/2019

Wage Rate per Hour: \$61.05

Supplemental Benefit Rate per Hour: \$38.28 Supplemental Note: \$69.16 on overtime

# Engineer - Building Work Maintenance Engineers II

On Pumps, Generators, Mixers and Heaters

Effective Period: 7/1/2018 - 6/30/2019

Wage Rate per Hour: \$47.25

Supplemental Benefit Rate per Hour: \$38.28 Supplemental Note: \$69.16 on overtime

## **Engineer - Building Work Oilers I**

All gasoline, electric, diesel or air operated Gradealls: Concrete Pumps, Overhead Cranes in Power Houses: Their duties shall be to assist the Engineer in oiling, greasing and repairing of all machines; Driving Truck Cranes: Driving and Operating Fuel and Grease Trucks, Cherrypickers (hydraulic cranes) over 70,000 GVW, and machines of a similar nature.

Effective Period: 7/1/2018 - 6/30/2019

Wage Rate per Hour: \$58.01

Supplemental Benefit Rate per Hour: \$38.28 Supplemental Note: \$69.16 on overtime

## **Engineer - Building Work Oilers II**

Oilers on Crawler Cranes, Backhoes, Trenching Machines, Gunite Machines, Compressors (three or more in Battery).

Effective Period: 7/1/2018 - 6/30/2019

Wage Rate per Hour: \$42.89

Supplemental Benefit Rate per Hour: \$38.28 Supplemental Note: \$69.16 on overtime

## **Overtime Description**

On jobs of more than one shift, if an Employee fails to report for work through any cause over which the Employer has no control, the Employee on duty will continue to work at the rate of single time.

#### **Overtime**

Double time the regular rate after an 8 hour day.

Double time the regular time rate for Saturday.

Double time the regular rate for Sunday.

Double time the regular rate for work on the following holiday(s).

### **Paid Holidays**

New Year's Day Lincoln's Birthday President's Day

PUBLISH DATE: 7/1/2018 EFFECTIVE PERIOD: JULY 1, 2018 THROUGH JUNE 30, 2019 Page 30 of 87

Memorial Day Independence Day Labor Day Columbus Day Veteran's Day Thanksgiving Day Christmas Day

Employees must work at least one day in the payroll week in which the holiday occurs to receive the paid holiday

#### Shift Rates

Off Shift: double time the regular hourly rate.

(Local #15)

#### **ENGINEER - CITY SURVEYOR AND CONSULTANT**

### Party Chief

Effective Period: 7/1/2018 - 6/30/2019

Wage Rate per Hour: \$39.90

Supplemental Benefit Rate per Hour: \$21.60

Supplemental Note: Overtime Benefit Rate - \$29.83 per hour (time & one half) \$38.05 per hour (double time).

## <u>Instrument Person</u>

Effective Period: 7/1/2018 - 6/30/2019

Wage Rate per Hour: \$32.81

Supplemental Benefit Rate per Hour: \$21.60

Supplemental Note: Overtime Benefit Rate - \$29,83 per hour (time & one half) \$38.05 per hour (double time).

## <u>Rodperson</u>

Effective Period: 7/1/2018 - 6/30/2019

Wage Rate per Hour: \$28.34

Supplemental Benefit Rate per Hour: \$21.60

Supplemental Note: Overtime Benefit Rate - \$29.83 per hour (time & one half) \$38.05 per hour (double time).

## **Overtime Description**

Time and one half the regular rate after an 8 hour day, Time and one half the regular rate for Saturday for the first eight hours worked, Double time the regular time rate for Saturday for work performed in excess of eight hours, Double time the regular rate for Sunday and Double time the regular rate for work on a holiday.

## **Paid Holidays**

New Year's Day Lincoln's Birthday President's Day

Memorial Day Independence Day Labor Day Columbus Day Veteran's Day Thanksgiving Day Day after Thanksgiving Christmas Day

Employees must work at least one day in the payroll week in which the holiday occurs to receive the paid holiday

(Operating Engineer Local #15-D)

## **ENGINEER - FIELD (BUILDING CONSTRUCTION)**

(Construction of Building Projects, Concrete Superstructures, etc.)

### Field Engineer - BC Party Chief

Effective Period: 7/1/2018 - 6/30/2019

Wage Rate per Hour: \$63.81

Supplemental Benefit Rate per Hour: \$33.93

Supplemental Note: Overtime Benefit Rate - \$47.57 per hour (time & one half) \$61.21 per hour (double time).

## Field Engineer - BC Instrument Person

Effective Period: 7/1/2018 - 6/30/2019

Wage Rate per Hour: \$49.60

Supplemental Benefit Rate per Hour: \$33.93

Supplemental Note: Overtime Benefit Rate - \$47.57 per hour (time & one half) \$61.21 per hour (double time).

## Field Engineer - BC Rodperson

Effective Period: 7/1/2018 - 6/30/2019

Wage Rate per Hour: \$32.11

Supplemental Benefit Rate per Hour: \$33.93

Supplemental Note: Overtime Benefit Rate - \$47.57 per hour (time & one half) \$61.21 per hour (double time).

#### **Overtime Description**

Time and one half the regular rate after a 7 hour work and time and one half the regular rate for Saturday for the first seven hours worked, Double time the regular time rate for Saturday for work performed in excess of seven hours, Double time the regular rate for Sunday and Double time the regular rate for work on a holiday.

### **Paid Holidays**

New Year's Day President's Day Good Friday

PUBLISH DATE: 7/1/2018 EFFECTIVE PERIOD: JULY 1, 2018 THROUGH JUNE 30, 2019 Page 32 of 87

Memorial Day Independence Day Labor Day Columbus Day Veteran's Day Thanksgiving Day Christmas Day

Employees must work at least one day in the payroll week in which the holiday occurs to receive the paid holiday

(Operating Engineer Local #15-D)

## **ENGINEER - FIELD (HEAVY CONSTRUCTION)**

(Construction of Roads, Tunnels, Bridges, Sewers, Building Foundations, Engineering Structures etc.)

### Field Engineer - HC Party Chief

Effective Period: 7/1/2018 - 6/30/2019

Wage Rate per Hour: \$72.19

Supplemental Benefit Rate per Hour: \$35.32

Supplemental Note: Overtime benefit rate - \$49.53 per hour (time & one half), \$63.74 per hour (double time).

## <u>Field Engineer - HC Instrument Person</u>

Effective Period: 7/1/2018 - 6/30/2019

Wage Rate per Hour: \$53.03

Supplemental Benefit Rate per Hour: \$35.32

Supplemental Note: Overtime benefit rate - \$49.53 per hour (time & one half), \$63.74 per hour (double time).

## Field Engineer - HC Rodperson

Effective Period: 7/1/2018 - 6/30/2019

Wage Rate per Hour: \$44.51

Supplemental Benefit Rate per Hour: \$35.32

Supplemental Note: Overtime benefit rate - \$49.53 per hour (time & one half), \$63.74 per hour (double time).

#### **Overtime Description**

Time and one half the regular rate after an 8 hour day, Time and one half the regular rate for Saturday for the first eight hours worked, Double time the regular time rate for Saturday for work performed in excess of eight hours, Double time the regular rate for Sunday and Double time the regular rate for work on a holiday.

## **Paid Holidays**

New Year's Day Lincoln's Birthday

PUBLISH DATE: 7/1/2018 EFFECTIVE PERIOD: JULY 1, 2018 THROUGH JUNE 30, 2019 Page 33 of 87

President's Day Memorial Day Independence Day Labor Day Columbus Day Veteran's Day Thanksgiving Day Christmas Day

Employees must work at least one day in the payroll week in which the holiday occurs to receive the paid holiday

(Operating Engineer Local #15-D)

## **ENGINEER - FIELD (STEEL ERECTION)**

### Field Engineer - Steel Erection Party Chief

Effective Period: 7/1/2018 - 6/30/2019

Wage Rate per Hour: \$67.31

Supplemental Benefit Rate per Hour: \$34.82

Supplemental Note: Overtime benefit rate - \$48.78 per hour (time & one half), \$62.74 per hour (double time).

### <u>Field Engineer - Steel Erection Instrument Person</u>

Effective Period: 7/1/2018 - 6/30/2019

Wage Rate per Hour: \$52.47

Supplemental Benefit Rate per Hour: \$34.82

Supplemental Note: Overtime benefit rate - \$48.78per hour (time & one half), \$62.74 per hour (double time).

### Field Engineer - Steel Erection Rodperson

Effective Period: 7/1/2018 - 6/30/2019

Wage Rate per Hour: \$35.14

Supplemental Benefit Rate per Hour: \$34.82

Supplemental Note: Overtime benefit rate - \$48.78 per hour (time & one half), \$62.74 per hour (double time).

### **Overtime Description**

Time and one half the regular rate for Saturday for the first eight hours worked.

Double time the regular rate for Saturday for work performed in excess of eight hours.

#### **Overtime**

Time and one half the regular rate after an 8 hour day.

Double time the regular rate for Sunday.

Double time the regular rate for work on the following holiday(s).

#### Paid Holidays

**New Year's Day** 

PUBLISH DATE: 7/1/2018 EFFECTIVE PERIOD: JULY 1, 2018 THROUGH JUNE 30, 2019 Page 34 of 87

Lincoln's Birthday President's Day Memorial Day Independence Day Labor Day Columbus Day Veteran's Day Thanksgiving Day Christmas Day

Employees must work at least one day in the payroll week in which the holiday occurs to receive the paid holiday

(Operating Engineer Local #15-D)

#### **ENGINEER - OPERATING**

## **Operating Engineer - Road & Heavy Construction I**

Back Filling Machines, Cranes, Mucking Machines and Dual Drum Paver.

Effective Period: 7/1/2018 - 6/30/2019

Wage Rate per Hour: \$79.03

Supplemental Benefit Rate per Hour: \$31.85 Supplemental Note: \$57.75 overtime hours

Shift Wage Rate: \$126.45

## Operating Engineer - Road & Heavy Construction II

Backhoes, Power Shovels, Hydraulic Clam Shells, Steel Erection, Moles and machines of a similar nature.

Effective Period: 7/1/2018 - 6/30/2019

Wage Rate per Hour: \$81.79

Supplemental Benefit Rate per Hour: \$31.85 Supplemental Note: \$57.75 overtime hours

Shift Wage Rate: \$130.86

## Operating Engineer - Road & Heavy Construction III

Mine Hoists, Cranes, etc. (Used as Mine Hoists)

Effective Period: 7/1/2018 - 6/30/2019

Wage Rate per Hour: \$84.39

Supplemental Benefit Rate per Hour: \$31.85 Supplemental Note: \$57.75 overtime hours

Shift Wage Rate: \$135.02

## Operating Engineer - Road & Heavy Construction IV

Gradealls, Keystones, Cranes on land or water (with digging buckets), Bridge Cranes, Vermeer Cutter and machines of a similar nature, Trenching Machines.

Effective Period: 7/1/2018 - 6/30/2019

Wage Rate per Hour: \$82.38

Supplemental Benefit Rate per Hour: \$31.85 Supplemental Note: \$57.75 overtime hours

Shift Wage Rate: \$131.81

### Operating Engineer - Road & Heavy Construction V

Pile Drivers & Rigs (employing Dock Builder foreperson): Derrick Boats, Tunnel Shovels.

Effective Period: 7/1/2018 - 6/30/2019

Wage Rate per Hour: \$80.77

Supplemental Benefit Rate per Hour: \$31.85 Supplemental Note: \$57.75overtime hours

Shift Wage Rate: \$129.23

### Operating Engineer - Road & Heavy Construction VI

Mixers (Concrete with loading attachment), Concrete Pavers, Cableways, Land Derricks, Power Houses (Low Air Pressure Units).

Effective Period: 7/1/2018 - 6/30/2019

Wage Rate per Hour: \$76.78

Supplemental Benefit Rate per Hour: \$31.85 Supplemental Note: \$57.75 overtime hours

Shift Wage Rate: \$122.85

## **Operating Engineer - Road & Heavy Construction VII**

Barrier Movers, Barrier Transport and Machines of a Similar Nature.

Effective Period: 7/1/2018 - 6/30/2019

Wage Rate per Hour: \$62.16

Supplemental Benefit Rate per Hour: \$31.85 Supplemental Note: \$57.75 overtime hours

Shift Wage Rate: \$99.46

## Operating Engineer - Road & Heavy Construction VIII

**Utility Compressors** 

Effective Period: 7/1/2018 - 6/30/2019

Wage Rate per Hour: \$48.42

Supplemental Benefit Rate per Hour: \$31.85 Supplemental Note: \$57.75 overtime hours

Shift Wage Rate: \$60.82

PUBLISH DATE: 7/1/2018 EFFECTIVE PERIOD: JULY 1, 2018 THROUGH JUNE 30, 2019 Page 36 of 87

# **Operating Engineer - Road & Heavy Construction IX**

**Horizontal Boring Rig** 

Effective Period: 7/1/2018 - 6/30/2019

Wage Rate per Hour: \$73.05

Supplemental Benefit Rate per Hour: \$31.85 Supplemental Note: \$57.75 overtime hours

Shift Wage Rate: \$116.88

## Operating Engineer - Road & Heavy Construction X

Elevators (manually operated as personnel hoist).

Effective Period: 7/1/2018 - 6/30/2019

Wage Rate per Hour: \$67.21

Supplemental Benefit Rate per Hour: \$31.85 Supplemental Note: \$57.75 overtime hours

Shift Wage Rate: \$107.54

## **Operating Engineer - Road & Heavy Construction XI**

Compressors (Portable 3 or more in battery), Driving of Truck Mounted Compressors, Well-point Pumps, Tugger Machines Well Point Pumps, Churn Drill.

Effective Period: 7/1/2018 - 6/30/2019

Wage Rate per Hour: \$52.38

Supplemental Benefit Rate per Hour: \$31.85 Supplemental Note: \$57.75 overtime hours

Shift Wage Rate: \$83.81

# **Operating Engineer - Road & Heavy Construction XII**

All Drills and Machines of a similar nature.

Effective Period: 7/1/2018 - 6/30/2019

Wage Rate per Hour: \$77.58

Supplemental Benefit Rate per Hour: \$31.85 Supplemental Note: \$57.75 overtime hours

Shift Wage Rate: \$124.13

# **Operating Engineer - Road & Heavy Construction XIII**

Concrete Pumps, Concrete Plant, Stone Crushers, Double Drum Hoist, Power Houses (other than above).

Effective Period: 7/1/2018 - 6/30/2019

Wage Rate per Hour: \$75.16

Supplemental Benefit Rate per Hour: \$31.85 Supplemental Note: \$57.75 overtime hours

PUBLISH DATE: 7/1/2018 EFFECTIVE PERIOD: JULY 1, 2018 THROUGH JUNE 30, 2019 Page 37 of 87

Shift Wage Rate: \$120.26

## **Operating Engineer - Road & Heavy Construction XIV**

**Concrete Mixer** 

Effective Period: 7/1/2018 - 6/30/2019

Wage Rate per Hour: \$71.89

Supplemental Benefit Rate per Hour: \$31.85 Supplemental Note: \$57.75 overtime hours

Shift Wage Rate: \$115.02

## Operating Engineer - Road & Heavy Construction XV

Compressors (Portable Single or two in Battery, not over 100 feet apart), Pumps (River Cofferdam) and Welding Machines, Push Button Machines, All Engines Irrespective of Power (Power-Pac) used to drive auxiliary equipment, Air, Hydraulic, etc.

Effective Period: 7/1/2018 - 6/30/2019

Wage Rate per Hour: \$48.73

Supplemental Benefit Rate per Hour: \$31.85 Supplemental Note: \$57.75 overtime hours

Shift Wage Rate: \$77.97

## **Operating Engineer - Road & Heavy Construction XVI**

Concrete Breaking Machines, Hoists (Single Drum), Load Masters, Locomotives (over ten tons) and Dinkies over ten tons, Hydraulic Crane-Second Engineer.

Effective Period: 7/1/2018 - 6/30/2019

Wage Rate per Hour: \$68.69

Supplemental Benefit Rate per Hour: \$31.85 Supplemental Note: \$57.75 overtime hours

Shift Wage Rate: \$109.90

## **Operating Engineer - Road & Heavy Construction XVII**

On-Site concrete plant engineer, On-site Asphalt Plant Engineer, and Vibratory console.

Effective Period: 7/1/2018 - 6/30/2019

Wage Rate per Hour: \$69.21

Supplemental Benefit Rate per Hour: \$31.85 Supplemental Note: \$57.75 overtime hours

Shift Wage Rate: \$110.74

# Operating Engineer - Road & Heavy Construction XVIII

**Tower Crane** 

Effective Period: 7/1/2018 - 6/30/2019

PUBLISH DATE: 7/1/2018 EFFECTIVE PERIOD: JULY 1, 2018 THROUGH JUNE 30, 2019 Page 38 of 87

Wage Rate per Hour: \$98.99

Supplemental Benefit Rate per Hour: \$31.85 Supplemental Note: \$57.75 overtime hours

Shift Wage Rate: \$158.38

## **Operating Engineer - Paving I**

Asphalt Spreaders, Autogrades (C.M.I.), Roto/Mil

Effective Period: 7/1/2018 - 6/30/2019

Wage Rate per Hour: \$76.78

Supplemental Benefit Rate per Hour: \$31.85 Supplemental Note: \$57.75 overtime hours

Shift Wage Rate: \$122.85

## **Operating Engineer - Paving II**

**Asphalt Roller** 

Effective Period: 7/1/2018 - 6/30/2019

Wage Rate per Hour: \$74.81

Supplemental Benefit Rate per Hour: \$31.85 Supplemental Note: \$57.75 overtime hours

Shift Wage Rate: \$119.70

## Operating Engineer - Paving III

**Asphalt Plants** 

Effective Period: 7/1/2018 - 6/30/2019

Wage Rate per Hour: \$63.40

Supplemental Benefit Rate per Hour: \$31.85 Supplemental Note: \$57.75 overtime hours

Shift Wage Rate: \$101.44

## Operating Engineer - Concrete I

Cranes

Effective Period: 7/1/2018 - 6/30/2019

Wage Rate per Hour: \$82.02

Supplemental Benefit Rate per Hour: \$31.85 Supplemental Note: \$57.75 overtime hours

## Operating Engineer - Concrete II

Compressors

Effective Period: 7/1/2018 - 6/30/2019

PUBLISH DATE: 7/1/2018 EFFECTIVE PERIOD: JULY 1, 2018 THROUGH JUNE 30, 2019 Page 39 of 87

Wage Rate per Hour: \$49.10

Supplemental Benefit Rate per Hour: \$31.85 Supplemental Note: \$57.75 overtime hours

## **Operating Engineer - Concrete III**

Micro-traps (Negative Air Machines), Vac-All Remediation System.

Effective Period: 7/1/2018 - 6/30/2019

Wage Rate per Hour: \$65.70

Supplemental Benefit Rate per Hour: \$31.85 Supplemental Note: \$57.75 overtime hours

## **Operating Engineer - Steel Erection I**

**Three Drum Derricks** 

Effective Period: 7/1/2018 - 6/30/2019

Wage Rate per Hour: \$84.83

Supplemental Benefit Rate per Hour: \$31.85 Supplemental Note: \$57.75 overtime hours

Shift Wage Rate: \$135.73

## **Operating Engineer - Steel Erection II**

Cranes, 2 Drum Derricks, Hydraulic Cranes, Fork Lifts and Boom Trucks.

Effective Period: 7/1/2018 - 6/30/2019

Wage Rate per Hour: \$81.54

Supplemental Benefit Rate per Hour: \$31.85 Supplemental Note: \$57.75 overtime hours

Shift Wage Rate: \$130.46

## Operating Engineer - Steel Erection III

Compressors, Welding Machines.

Effective Period: 7/1/2018 - 6/30/2019

Wage Rate per Hour: \$48.69

Supplemental Benefit Rate per Hour: \$31.85 Supplemental Note: \$57.75 overtime hours

Shift Wage Rate: \$77.90

## **Operating Engineer - Steel Erection IV**

Compressors - Not Combined with Welding Machine.

Effective Period: 7/1/2018 - 6/30/2019

Wage Rate per Hour: \$46.39

PUBLISH DATE: 7/1/2018 EFFECTIVE PERIOD: JULY 1, 2018 THROUGH JUNE 30, 2019 Page 40 of 87

Supplemental Benefit Rate per Hour: \$31.85 Supplemental Note: \$57.75 overtime hours

Shift Wage Rate: \$74.22

## Operating Engineer - Building Work I

Forklifts, Plaster (Platform machine), Plaster Bucket, Concrete Pump and all other equipment used for hoisting material.

Effective Period: 7/1/2018 - 6/30/2019

Wage Rate per Hour: \$67.78

Supplemental Benefit Rate per Hour: \$31.85 Supplemental Note: \$57.75 overtime hours

## Operating Engineer - Building Work II

Compressors, Welding Machines (Cutting Concrete-Tank Work), Paint Spraying, Sandblasting, Pumps (with the exclusion of Concrete Pumps), All Engines irrespective of Power (Power-Pac) used to drive Auxiliary Equipment, Air, Hydraulic, Jacking System, etc.

Effective Period: 7/1/2018 - 6/30/2019

Wage Rate per Hour: \$50.96

Supplemental Benefit Rate per Hour: \$31.85 Supplemental Note: \$57.75 overtime hours

## Operating Engineer - Building Work III

**Double Drum** 

Effective Period: 7/1/2018 - 6/30/2019

Wage Rate per Hour: \$77.03

Supplemental Benefit Rate per Hour: \$31.85 Supplemental Note: \$57.75 overtime hours

## Operating Engineer - Building Work IV

Stone Derrick, Cranes, Hydraulic Cranes Boom Trucks.

Effective Period: 7/1/2018 - 6/30/2019

Wage Rate per Hour: \$81.56

Supplemental Benefit Rate per Hour: \$31.85 Supplemental Note: \$57.75 overtime hours

## Operating Engineer - Building Work V

Dismantling and Erection of Cranes, Relief Engineer.

Effective Period: 7/1/2018 - 6/30/2019

Wage Rate per Hour: \$75.21

Supplemental Benefit Rate per Hour: \$31.85

PUBLISH DATE: 7/1/2018 EFFECTIVE PERIOD: JULY 1, 2018 THROUGH JUNE 30, 2019 Page 41 of 87

Supplemental Note: \$57.75 overtime hours

## Operating Engineer - Building Work VI

4 Pole Hoist, Single Drum Hoists.

Effective Period: 7/1/2018 - 6/30/2019

Wage Rate per Hour: \$74.43

Supplemental Benefit Rate per Hour: \$31.85 Supplemental Note: \$57.75 overtime hours

## **Operating Engineer - Building Work VII**

**Rack & Pinion and House Cars** 

Effective Period: 7/1/2018 - 6/30/2019

Wage Rate per Hour: \$59.35

Supplemental Benefit Rate per Hour: \$31.85 Supplemental Note: \$57.75 overtime hours

For New House Car projects Wage Rate per Hour \$47.54

#### **Overtime Description**

On jobs of more than one shift, if an Employee fails to report for work through any cause over which the Employer has no control, the Employee on duty will continue to work at the rate of single time.

For House Cars and Rack & Pinion only: Overtime paid at time and one-half for all hours in excess of eight hours in a day, Saturday, Sunday and Holidays worked.

#### **Overtime**

Double time the regular rate after an 8 hour day.

Double time the regular time rate for Saturday.

Double time the regular rate for Sunday.

Double time the regular rate for work on the following holiday(s).

#### **Paid Holidays**

New Year's Day
Lincoln's Birthday
President's Day
Memorial Day
Independence Day
Labor Day
Columbus Day
Veteran's Day
Thanksgiving Day
Day after Thanksgiving
Christmas Day

Employees must work at least one day in the payroll week in which the holiday occurs to receive the paid holiday

#### Shift Rates

For Steel Erection Only: Shifts may be worked at the single time rate at other than the regular working hours (8:00 A.M. to 4:30 P.M.) on the following work ONLY: Heavy construction jobs on work below the street level, over railroad tracks and on building jobs.

PUBLISH DATE: 7/1/2018 EFFECTIVE PERIOD: JULY 1, 2018 THROUGH JUNE 30, 2019 Page 42 of 87

(Operating Engineer Local #14)

#### **FLOOR COVERER**

(Interior vinyl composition tile, sheath vinyl linoleum and wood parquet tile including site preparation and synthetic turf not including site preparation)

#### **Floor Coverer**

Effective Period: 7/1/2018 - 6/30/2019

Wage Rate per Hour: \$50.50

Supplemental Benefit Rate per Hour: \$45.88

#### **Overtime**

Time and one half the regular rate after an 8 hour day. Time and one half the regular rate for Saturday. Double time the regular rate for Sunday.

#### **Overtime Holidays**

Double time the regular rate for work on the following holiday(s).

New Year's Day
President's Day
Memorial Day
Independence Day
Labor Day
Columbus Day
Presidential Election Day

Thanksgiving Day Day after Thanksgiving

**Christmas Day** 

## Paid Holidays

1/2 day on Christmas Eve if work is performed in the A.M. 1/2 day on New Year's Eve if work is performed in the A.M.

#### Shift Rates

Two shifts may be utilized with the first shift working 8:00 A.M. to the end of the shift at the straight time of pay. The second shift will receive one hour at double time rate for the last hour of the shift. (eight for seven, nine for eight).

(Carpenters District Council)

#### **GLAZIER**

(New Construction, Remodeling, and Alteration)

## **Glazier**

Effective Period: 7/1/2018 - 6/30/2019

Wage Rate per Hour: \$45.55

Supplemental Benefit Rate per Hour: \$41.39

Supplemental Note: Supplemental Benefit Overtime Rate: \$62.10

#### **Overtime Description**

An optional 8th hour can be worked at straight time rate. If 9th hour is worked, then both hours or more (8th & 9th or more) will be at the double time rate of pay.

#### **Overtime**

Double time the regular rate after a 7 hour day. Double time the regular time rate for Saturday. Double time the regular rate for Sunday.

#### **Overtime Holidays**

Double time the regular rate for work on the following holiday(s).

New Year's Day

President's Day

Memorial Day

Independence Day

Labor Day

Thanksgiving Day

Day after Thanksgiving

Christmas Day

## **Paid Holidays**

None

#### Shift Rates

Shifts shall be any 7 hours beyond 4:00 P.M. for which the glazier shall receive 8 hours pay for 7 hours worked.

(Local #1281)

# **GLAZIER - REPAIR & MAINTENANCE**

(For the Installation of Glass - All repair and maintenance work on a particular building, whenever performed, where the total cumulative contract value is

under \$141,750. Except where enumerated (i.e. plate glass windows) does not apply to non-residential buildings.)

## Craft Jurisdiction for repair, maintenance and fabrication

Plate glass replacement, Residential glass replacement, Residential mirrors and shower doors, Storm windows and storm doors, Residential replacement windows, Herculite door repairs, Door closer repairs, Retrofit apartment house (non commercial buildings), Glass tinting.

Effective Period: 7/1/2018 - 6/30/2019

Wage Rate per Hour: \$25.06

Supplemental Benefit Rate per Hour: \$21.54

#### **Overtime**

Time and one half the regular rate after an 8 hour day.

Double time the regular rate for Sunday.

Time and one half the regular rate for work on the following holiday(s).

Time and one half the regular hourly rate after 40 hours in any work week.

#### **Paid Holidays**

New Year's Day
President's Day
Memorial Day
Independence Day
Labor Day
Thanksgiving Day
Day after Thanksgiving
Christmas Day

(Local #1281)

## HAZARDOUS MATERIAL HANDLER

(Removal, abatement, encapsulation or decontamination of asbestos, lead, mold, or other toxic or hazardous waste/materials)

## **Handler**

Effective Period: 7/1/2018 - 6/30/2019

Wage Rate per Hour: \$36.00

Supplemental Benefit Rate per Hour: \$16.45

#### Overtime

Time and one half the regular rate after an 8 hour day.

PUBLISH DATE: 7/1/2018 EFFECTIVE PERIOD: JULY 1, 2018 THROUGH JUNE 30, 2019 Page 45 of 87

Time and one half the regular rate for Sunday.

Time and one half the regular hourly rate after 40 hours in any work week.

### **Overtime Holidays**

Time and one half the regular rate for work on the following holiday(s). New Year's Day
Good Friday
Memorial Day
Independence Day
Labor Day
Thanksgiving Day
Christmas Day
Easter

### **Paid Holidays**

None

(Local #78 and Local #12A)

# **HEAT AND FROST INSULATOR**

### **Heat & Frost Insulator**

Effective Period: 7/1/2018 - 6/30/2019

Wage Rate per Hour: \$61.21

Supplemental Benefit Rate per Hour: \$39.46

## **Overtime Description**

Double time shall be paid for supplemental benefits during overtime work. 8th hour paid at time and one half.

#### **Overtime**

Double time the regular rate after an 8 hour day. Double time the regular time rate for Saturday. Double time the regular rate for Sunday.

### **Overtime Holidays**

Double time the regular rate for work on the following holiday(s).
New Year's Day
Martin Luther King Jr. Day
President's Day
Memorial Day
Independence Day
Columbus Day
Veteran's Day
Thanksgiving Day
Day after Thanksgiving

**Christmas Day** 

Triple time the regular rate for work on the following holiday(s). Labor Day

## **Paid Holidays**

None

#### **Shift Rates**

The first shift shall work seven hours at the regular straight time rate. The second and third shift shall work seven hours the regular straight time hourly rate plus a fourteen percent wage and benefit premium. Off hour work in occupied or retail buildings may be worked on weekdays with an increment of \$1.00 per hour and eight hours pay for seven (7) hours worked. Double time will apply for over seven (7) hours worked on weekdays, weekends or holidays.

(Local #12) (BCA)

# HOUSE WRECKER (TOTAL DEMOLITION)

## **House Wrecker - Tier A**

On all work sites the first, second, eleventh and every third House Wrecker thereafter will be Tier A House Wreckers (i.e. 1st, 2nd, 11th, 14th etc). Other House Wreckers may be Tier B House Wreckers.

Effective Period: 7/1/2018 - 6/30/2019

Wage Rate per Hour: \$36.88

Supplemental Benefit Rate per Hour: \$29.47

### House Wrecker - Tier B

Effective Period: 7/1/2018 - 6/30/2019

Wage Rate per Hour: \$26.11

Supplemental Benefit Rate per Hour: \$21.88

#### **Overtime**

Time and one half the regular rate after an 8 hour day. Time and one half the regular rate for Saturday. Double time the regular rate for Sunday.

#### **Overtime Holidays**

Double time the regular rate for work on the following holiday(s). New Year's Day President's Day Memorial Day

PUBLISH DATE: 7/1/2018 EFFECTIVE PERIOD: JULY 1, 2018 THROUGH JUNE 30, 2019 Page 47 of 87

Independence Day **Labor Day** Thanksgiving Day **Christmas Day** 

## **Paid Holidays**

None

(Mason Tenders District Council)

## **IRON WORKER - ORNAMENTAL**

## Iron Worker - Ornamental

Effective Period: 7/1/2018 - 6/30/2019

Wage Rate per Hour: \$44.40

Supplemental Benefit Rate per Hour: \$52.62

Supplemental Note: Supplemental benefits are to be paid at the applicable overtime rate when overtime is in

effect.

### **Overtime Description**

Time and one half the regular rate after a 7 hour day for a maximum of two hours on any regular work day (the 8th and 9th hour) and double time shall be paid for all work on a regular work day thereafter, time and one half the regular rate for Saturday for the first seven hours of work and double time shall be paid for all work on a Saturday thereafter.

#### Overtime

Double time the regular rate for Sunday.

## **Overtime Holidays**

Double time the regular rate for work on the following holiday(s). New Year's Day **President's Day Memorial Day Independence Day Labor Day** Thanksgiving Day **Christmas Day** 

## Paid Holidays

None

#### Shift Rates

For off shift work - 8 hours pay for 7 hours of work. When two or three shifts are employed on a job, Monday through Friday, the workday for each shift shall be seven hours and paid for ten and one-half hours at the single

**PUBLISH DATE: 7/1/2018 EFFECTIVE PERIOD: JULY 1, 2018 THROUGH JUNE 30, 2019** Page 48 of 87

time rate. When two or three shifts are worked on Saturday, Sunday or holidays, each shift shall be seven hours and paid fifteen and three-quarters hours.

(Local #580)

### **IRON WORKER - STRUCTURAL**

## Iron Worker - Structural

Effective Period: 7/1/2018 - 6/30/2019

Wage Rate per Hour: \$50.35

Supplemental Benefit Rate per Hour: \$73.95

Supplemental Note: Supplemental benefits are to be paid at the applicable overtime rate when overtime is in

effect.

#### **Overtime Description**

Monday through Friday- the first eight hours are paid at straight time, the 9th and 10th hours are paid at time and one-half the regular rate, all additional weekday overtime is paid at double the regular rate. Saturdays- the first eight hours are paid at time and one-half the regular rate, double time thereafter. Sunday-all shifts are paid at double time.

#### **Overtime**

Time and one half the regular rate after an 8 hour day. Time and one half the regular rate for Saturday. Double time the regular rate for Sunday.

#### **Overtime Holidays**

Double time the regular rate for work on the following holiday(s).
New Year's Day
President's Day
Memorial Day
Independence Day
Labor Day
Thanksgiving Day
Christmas Day

#### Paid Holidays

1/2 day on Christmas Eve if work is performed in the A.M. 1/2 day on New Year's Eve if work is performed in the A.M.

#### Shift Rates

Monday through Friday - First Shift: First eight hours are paid at straight time, the 9th & 10th hours are paid at time and a half, double time paid thereafter. Second and third Shifts: First eight hours are paid at time and one-half, double time thereafter. Saturdays: All shifts, first eight hours paid at time and one-half, double time thereafter: Sunday all shifts are paid at double time.

(Local #40 & #361)

#### LABORER

(Foundation, Concrete, Excavating, Street Pipe Layer and Common)

#### Laborer

Excavation and foundation work for buildings, heavy construction, engineering work, and hazardous waste removal in connection with the above work. Landscaping tasks in connection with heavy construction work, engineering work and building projects. Projects include, but are not limited to pollution plants, sewers, parks, subways, bridges, highways, etc.

Effective Period: 7/1/2018 - 6/30/2019

Wage Rate per Hour: \$42.00

Supplemental Benefit Rate per Hour: \$42.63

#### **Overtime**

Time and one half the regular rate after an 8 hour day. Time and one half the regular rate for Saturday. Double time the regular rate for Sunday.

### **Overtime Holidays**

Double time the regular rate for work on the following holiday(s).

New Year's Day

Memorial Day
Independence Day
Labor Day
Columbus Day
Thanksgiving Day
Christmas Day

## **Paid Holidays**

Labor Day
Thanksgiving Day

#### **Shift Rates**

When two shifts are employed, single time rate shall be paid for each shift. When three shifts are found necessary, each shift shall work seven and one half hours (7  $\frac{1}{2}$ ), but shall be paid for eight (8) hours of labor, and be permitted one half hour for lunch.

(Local #731)

### **LANDSCAPING**

(Landscaping tasks, as well as tree pruning, tree removing, spraying and maintenance in connection with the planting of street trees and the planting of trees in city parks but not when such activities are performed as part of, or in connection with, other construction or reconstruction projects.)

## Landscaper (Above 6 years experience)

Effective Period: 7/1/2018 - 6/30/2019

Wage Rate per Hour: \$30.25

Supplemental Benefit Rate per Hour: \$16.05

## <u>Landscaper (3 - 6 years experience)</u>

Effective Period: 7/1/2018 - 6/30/2019

Wage Rate per Hour: \$29.25

Supplemental Benefit Rate per Hour: \$16.05

## Landscaper (up to 3 years experience)

Effective Period: 7/1/2018 - 6/30/2019

Wage Rate per Hour: \$26.75

Supplemental Benefit Rate per Hour: \$16.05

## Groundperson

Effective Period: 7/1/2018 - 6/30/2019

Wage Rate per Hour: \$26.75

Supplemental Benefit Rate per Hour: \$16.05

## **Tree Remover / Pruner**

Effective Period: 7/1/2018 - 6/30/2019

Wage Rate per Hour: \$35.25

Supplemental Benefit Rate per Hour: \$16.05

# Landscaper Sprayer (Pesticide Applicator)

Effective Period: 7/1/2018 - 6/30/2019

Wage Rate per Hour: \$25.25

Supplemental Benefit Rate per Hour: \$16.05

## Watering - Plant Maintainer

Effective Period: 7/1/2018 - 6/30/2019

Wage Rate per Hour: \$20.22

Supplemental Benefit Rate per Hour: \$16.05

### **Overtime Description**

For all overtime work performed, supplemental benefits shall include an additional seventy-five (\$0.75) cents per hour.

#### **Overtime**

Time and one half the regular rate after an 8 hour day.

Time and one half the regular rate for Saturday.

Double time the regular rate for Sunday.

Time and one half the regular rate for work on a holiday plus the day's pay.

#### **Paid Holidays**

New Year's Day Memorial Day Independence Day Labor Day Thanksgiving Day Christmas Day

#### **Shift Rates**

Work performed on a 4pm to 12am shift has a 15% differential. Work performed on a 12am to 8am shift has a 20% differential.

(Local #175)

#### MARBLE MECHANIC

## Marble Setter

Effective Period: 7/1/2018 - 6/30/2019

Wage Rate per Hour: \$53.63

Supplemental Benefit Rate per Hour: \$40.35

## <u> Marble Finisher</u>

Effective Period: 7/1/2018 - 6/30/2019

Wage Rate per Hour: \$42.21

Supplemental Benefit Rate per Hour: \$37.71

### Marble Polisher

Effective Period: 7/1/2018 - 6/30/2019

Wage Rate per Hour: \$37.99

Supplemental Benefit Rate per Hour: \$29.48

PUBLISH DATE: 7/1/2018 EFFECTIVE PERIOD: JULY 1, 2018 THROUGH JUNE 30, 2019 Page 52 of 87

### Overtime Description

Supplemental Benefit contributions are to be made at the applicable overtime rates. Time and one half the regular rate after a 7 hour day or time and one half the regular rate after an 8 hour day - chosen by Employer at the start of the project and then would last for the full duration of the project.

#### **Overtime**

Time and one half the regular rate for Saturday. Double time the regular rate for Sunday.

#### **Overtime Holidays**

Double time the regular rate for work on the following holiday(s).

New Year's Day

President's Day

Good Friday

Memorial Day

Independence Day

Labor Day

Columbus Day

Veteran's Day

Thanksgiving Day

Day after Thanksgiving

Christmas Day

#### **Paid Holidays**

None

(Local #7)

#### **MASON TENDER**

## **Mason Tender**

Effective Period: 7/1/2018 - 6/30/2019

Wage Rate per Hour: \$38.40

Supplemental Benefit Rate per Hour: \$31.04

#### **Overtime**

Time and one half the regular rate after an 8 hour day.

Time and one half the regular rate for Saturday.

Double time the regular rate for Sunday.

Saturday may be used as a make-up day at straight time when a day is lost during that week to inclement weather.

#### Overtime Holidays

Double time the regular rate for work on the following holiday(s).

PUBLISH DATE: 7/1/2018 EFFECTIVE PERIOD: JULY 1, 2018 THROUGH JUNE 30, 2019 Page 53 of 87

New Year's Day President's Day Memorial Day Independence Day Labor Day Thanksgiving Day Christmas Day

#### **Paid Holidays**

None

#### **Shift Rates**

The employer may work two (2) shifts with the first shift at the straight time wage rate and the second shift receiving eight (8) hours paid for seven (7) hours work at the straight time wage rate. When it is not possible to conduct alteration work during regular working hours in a building occupied by tenants, the rule for the second shift will apply.

(Local #79)

## MASON TENDER (INTERIOR DEMOLITION WORKER)

### **Mason Tender Tier A**

Tier A Interior Demolition Worker performs all burning, chopping, and other technically skilled tasks related to interior demolition work.

Effective Period: 7/1/2018 - 6/30/2019

Wage Rate per Hour: \$36.44

Supplemental Benefit Rate per Hour: \$24.50

## **Mason Tender Tier B**

Tier B Interior Demolition Worker performs manual work and work incidental to demolition work, such as loading and carting of debris from the work site to an area where it can be loaded in to bins/trucks for removal. Also performs clean-up of the site when demolition is completed.

Effective Period: 7/1/2018 - 6/30/2019

Wage Rate per Hour: \$25.63

Supplemental Benefit Rate per Hour: \$18.82

#### Overtime

Time and one half the regular rate after an 8 hour day. Time and one half the regular rate for Sunday.

#### **Overtime Holidays**

Double time the regular rate for work on the following holiday(s).

PUBLISH DATE: 7/1/2018 EFFECTIVE PERIOD: JULY 1, 2018 THROUGH JUNE 30, 2019 Page 54 of 87

New Year's Day President's Day Memorial Day Independence Day Labor Day Thanksgiving Day Christmas Day

### **Paid Holidays**

None

(Local #79)

### **METALLIC LATHER**

### Metallic Lather

Effective Period: 7/1/2018 - 6/30/2019

Wage Rate per Hour: \$46.28

Supplemental Benefit Rate per Hour: \$44.92

Supplemental Note: Supplemental benefits for overtime are paid at the appropriate overtime rate.

### **Overtime Description**

Overtime would be time and one half the regular rate after a seven (7) or eight (8) hours workday, which would be set at the start of the job.

#### Overtime

Time and one half the regular rate for Saturday. Double time the regular rate for Sunday.

### Overtime Holidays

Double time the regular rate for work on the following holiday(s).
New Year's Day
Washington's Birthday
Memorial Day
Independence Day
Labor Day
Columbus Day
Thanksgiving Day
Christmas Day

### Paid Holidays

1/2 day on Christmas Eve if work is performed in the A.M. 1/2 day on New Year's Eve if work is performed in the A.M.

#### Shift Rates

There will be no shift differential paid on the first shift if more than one shift is employed. The shift differential will remain \$12/hour on the second and third shift for the first eight (8) hours if worked. There will be no pyramiding on overtime worked on second and third shifts. The time and one half (1.5x) rate will be against the base wage rate, not the shift differential

(Local #46)

#### MILLWRIGHT

### **Millwright**

Effective Period: 7/1/2018 - 6/30/2019

Wage Rate per Hour: \$52.70

Supplemental Benefit Rate per Hour: \$53.21

#### **Overtime**

Time and one half the regular rate after an 8 hour day.

Time and one half the regular rate for Saturday.

Double time the regular rate for Sunday.

Saturday may be used as a make-up day at straight time when a day is lost during that week to inclement weather.

#### **Overtime Holidays**

Double time the regular rate for work on the following holiday(s).

New Year's Day

**President's Day** 

**Good Friday** 

**Memorial Day** 

Independence Day

**Labor Day** 

Columbus Day

**Presidential Election Day** 

Thanksgiving Day

**Christmas Day** 

#### Paid Holidays

1/2 day on Christmas Eve if work is performed in the A.M.

1/2 day on New Year's Eve if work is performed in the A.M.

#### Shift Rates

The first shift shall receive the straight time rate of pay. The second shift receives the straight time rate of pay plus fifteen (15%) per cent. Members of the second shift shall be allowed one half hour to eat, with this time being included in the hours of the workday established. There must be a first shift to work a second shift. All additional hours worked shall be paid at the time and one-half rate of pay plus fifteen (15%) per cent for weekday hours.

(Local #740)

### **MOSAIC MECHANIC**

# Mosaic Mechanic - Mosaic & Terrazzo Mechanic

Effective Period: 7/1/2018 - 6/30/2019

Wage Rate per Hour: \$48.85

Supplemental Benefit Rate per Hour: \$41.33

Supplemental Note: Supplemental benefits for overtime to be paid at the rate of \$52.35 per hour.

# Mosaic Mechanic - Mosaic & Terrazzo Finisher

Effective Period: 7/1/2018 - 6/30/2019

Wage Rate per Hour: \$47.25

Supplemental Benefit Rate per Hour: \$41.31

Supplemental Note: Supplemental benefits for overtime to be paid at the rate of \$52.33 per hour.

# Mosaic Mechanic - Machine Operator Grinder

Effective Period: 7/1/2018 - 6/30/2019

Wage Rate per Hour: \$47.25

Supplemental Benefit Rate per Hour: \$41.33

Supplemental Note: Supplemental benefits for overtime to be paid at the rate of \$52.33 per hour.

#### **Overtime**

Time and one half the regular rate after a 7 hour day. Time and one half the regular rate for Saturday. Double time the regular rate for Sunday.

## **Overtime Holidays**

Double time the regular rate for work on the following holiday(s).

New Year's Day

Washington's Birthday

Good Friday
Independence Day
Labor Day

Columbus Day

Veteran's Day

Thanksgiving Day

Day after Thanksgiving

Christmas Day

## Paid Holidays

None

(Local #7)

#### **PAINTER**

## Painter - Brush & Roller

Effective Period: 7/1/2018 - 6/30/2019

Wage Rate per Hour: \$42.50

Supplemental Benefit Rate per Hour: \$30.87 Supplemental Note: \$ 35.50 on overtime

# Spray & Scaffold / Decorative / Sandblast

Effective Period: 7/1/2018 - 6/30/2019

Wage Rate per Hour: \$45.50

Supplemental Benefit Rate per Hour: \$30.87 Supplemental Note: \$35.50 on overtime

#### **Overtime**

Time and one half the regular rate after a 7 hour day. Time and one half the regular rate for Saturday. Time and one half the regular rate for Sunday.

## **Overtime Holidays**

Time and one half the regular rate for work on the following holiday(s).

New Year's Day

President's Day

Memorial Day

Independence Day

Labor Day

Columbus Day

Thanksgiving Day

Christmas Day

## **Paid Holidays**

None

(District Council of Painters #9)

# **PAINTER - METAL POLISHER**

## METAL POLISHER

Effective Period: 7/1/2018 - 6/30/2019

Wage Rate per Hour: \$30.58

Supplemental Benefit Rate per Hour: \$7.16

## **METAL POLISHER - NEW CONSTRUCTION**

Effective Period: 7/1/2018 - 6/30/2019

Wage Rate per Hour: \$31.53

Supplemental Benefit Rate per Hour: \$7.16

## **METAL POLISHER - SCAFFOLD OVER 34 FEET**

Effective Period: 7/1/2018 - 6/30/2019

Wage Rate per Hour: \$34.08

Supplemental Benefit Rate per Hour: \$7.16

**Overtime Description** 

All work performed on Saturdays shall be paid at time-in-a half. The exception being; for suspended scaffold work and work deemed as a construction project; an eight (8) hour shift lost during the week due to circumstances beyond the control of the employer, up to a maximum of eight (8) hours per week, may be worked on Saturday at the straight time rate.

#### **Overtime**

Time and one half the regular rate after an 8 hour day.

Time and one half the regular rate for Saturday.

Double time the regular rate for Sunday.

Saturday may be used as a make-up day at straight time when a day is lost during that week to inclement

Triple time the regular rate for work on the following holiday(s).

## **Paid Holidays**

New Year's Day
Martin Luther King Jr. Day
President's Day
Memorial Day
Independence Day
Labor Day
Columbus Day
Veteran's Day
Thanksgiving Day
Day after Thanksgiving
Christmas Day

#### **Shift Rates**

Four Days a week at Ten (10) hours straight a day.

Local 8A-28A

### **PAINTER - SIGN**

### <u>Sign Painter</u>

Effective Period: 7/1/2018 - 6/30/2019

Wage Rate per Hour: \$41.16

Supplemental Benefit Rate per Hour: \$16.04

### **Assistant Sign Painter**

Effective Period: 7/1/2018 - 6/30/2019

Wage Rate per Hour: \$34.97

Supplemental Benefit Rate per Hour: \$14.92

#### **Overtime**

Time and one half the regular rate after an 8 hour day.
Time and one half the regular rate for Saturday.
Time and one half the regular rate for Sunday.
Double time the regular rate for work on the following holiday(s).

### **Paid Holidays**

New Year's Day
President's Day
Memorial Day
Independence Day
Labor Day
Columbus Day
Election Day
Thanksgiving Day
Day after Thanksgiving
Christmas Day

#### **Vacation**

At least 1 year of employment	1 week
2 years or more of employment	2 weeks
8 years or more of employment.	3 wooks

(Local #8A-28A)

### **PAINTER - STRIPER**

### Striper (paint)

Effective Period: 7/1/2018 - 6/30/2019

Wage Rate per Hour: \$35.00

Supplemental Benefit Rate per Hour: \$12.37

Supplemental Note: Overtime Supplemental Benefit rate - \$8.02; New Hire Rate (0-3 months) - \$0.00

### Lineperson (thermoplastic)

Effective Period: 7/1/2018 - 6/30/2019

Wage Rate per Hour: \$39.00

Supplemental Benefit Rate per Hour: \$12.37

Supplemental Note: Overtime Supplemental Benefit rate - \$8.02; New Hire Rate (0-3 months) - \$0.00

#### **Overtime**

Time and one half the regular rate after an 8 hour day.

Time and one half the regular rate for Saturday.

Double time the regular rate for Sunday.

Time and one half the regular rate for work on the following holiday(s).

### **Paid Holidays**

New Year's Day
Good Friday
Memorial Day
Independence Day
Labor Day
Columbus Day
Presidential Election Day
Thanksgiving Day
Day after Thanksgiving
Christmas Day

#### **Shift Rates**

Employees hired before April 1, 2003: 15% night shift premium differential for work commenced at 9:00 PM or later.

#### Vacation

Employees with one to two years service shall accrue vacation based on hours worked: 250 hours worked - 1 day vacation; 500 hours worked - 2 days vacation; 750 hours worked - 3 days vacation; 900 hours worked - 4 days vacation; 1,000 hours worked - 5 days vacation. Employees with two to five years service receive two weeks vacation. Employees with five to twenty years service receive three weeks vacation. Employees with twenty to twenty-five years service receive four weeks vacation. Employees with 25 or more years service receive five weeks vacation. Vacation must be taken during winter months. 2 Personal Days except employees hired after 4/1/12 who do not have 2 years of service.

(Local #917)

### **PAINTER - STRUCTURAL STEEL**

### Painters on Structural Steel

Effective Period: 7/1/2018 - 6/30/2019

Wage Rate per Hour: \$49.50

Supplemental Benefit Rate per Hour: \$38.83

### <u>Painter - Power Tool</u>

Effective Period: 7/1/2018 - 6/30/2019

Wage Rate per Hour: \$55.50

Supplemental Benefit Rate per Hour: \$38.83

Overtime Wage Rate: \$6.00 above the "Painters on Structural Steel" overtime rate.

### **Overtime Description**

Supplemental Benefits shall be paid for each hour worked, up to forty (40) hours per week for the period of May 1st to November 15th or up to fifty (50) hours per week for the period of November 16th to April 30th.

#### **Overtime**

Time and one half the regular rate after a 7 hour day. Time and one half the regular rate for Saturday. Time and one half the regular rate for Sunday.

### **Overtime Holidays**

Double time the regular rate for work on the following holiday(s).
New Year's Day
Memorial Day
Independence Day
Labor Day
Thanksgiving Day
Christmas Day

### **Paid Holidays**

None

#### **Shift Rates**

Regular hourly rates plus a ten per cent (10%) differential

(Local #806)

### **PAPERHANGER**

### <u>Paperhanger</u>

Effective Period: 7/1/2018 - 6/30/2019

Wage Rate per Hour: \$44.89

Supplemental Benefit Rate per Hour: \$33.13

Supplemental Note: Supplemental benefits are to be paid at the appropriate straight time and overtime rate.

#### Overtime

Time and one half the regular rate after a 7 hour day. Time and one half the regular rate for Saturday. Time and one half the regular rate for Sunday.

### **Overtime Holidays**

Time and one half the regular rate for work on the following holiday(s).

New Year's Day

President's Day

Memorial Day

Independence Day

Labor Day

Thanksgiving Day

Day after Thanksgiving

Christmas Day

#### **Paid Holidays**

None

#### **Shift Rates**

Evening shift - 4:30 P.M. to 12:00 Midnight (regular rate of pay); any work performed before 7:00 A.M. shall be at time and one half the regular base rate of pay.

(District Council of Painters #9)

### PAVER AND ROADBUILDER

### Paver & Roadbuilder - Formsetter

Effective Period: 7/1/2018 - 6/30/2019

Wage Rate per Hour: \$46.35

Supplemental Benefit Rate per Hour: \$43.01

Supplemental Note: For time and one half overtime - \$46.89 For double overtime - \$50.76

### Paver & Roadbuilder - Laborer

Paving and road construction work, regardless of material used, including but not limited to preparation of job sites, removal of old surfaces, asphalt and/or concrete, by whatever method, including but not limited to milling; laying of concrete; laying of asphalt for temporary, patchwork, and utility paving (but not production paving); site preparation and incidental work before the installation of rubberized materials and similar surfaces; installation and repair of temporary construction fencing; slurry seal coating, maintenance of safety surfaces; play equipment installation, and other related work.

Effective Period: 7/1/2018 - 6/30/2019

PUBLISH DATE: 7/1/2018 EFFECTIVE PERIOD: JULY 1, 2018 THROUGH JUNE 30, 2019 Page 63 of 87

Wage Rate per Hour: \$42.48

Supplemental Benefit Rate per Hour: \$43.01

Supplemental Note: For time and one half overtime - \$46.89 For double overtime - \$50.76

### **Production Paver & Roadbuilder - Screed Person**

(Production paving is asphalt paving when using a paving machine or on a project where a paving machine is traditionally used)

Adjustment of paving machinery on production paving jobs.

Effective Period: 7/1/2018 - 6/30/2019

Wage Rate per Hour: \$46.95

Supplemental Benefit Rate per Hour: \$43.01

Supplemental Note: For time and one half overtime - \$46.89 For double overtime - \$50.76

### Production Paver & Roadbuilder - Raker

Effective Period: 7/1/2018 - 6/30/2019

Wage Rate per Hour: \$46.35

Supplemental Benefit Rate per Hour: \$43.01

Supplemental Note: For time and one half overtime - \$46.89 For double overtime - \$50.76

### Production Paver & Roadbuilder - Shoveler

General laborer (except removal of surfaces - see Paver and Roadbuilder-Laborer) including but not limited to tamper, AC paint and liquid tar work.

Effective Period: 7/1/2018 - 6/30/2019

Wage Rate per Hour: \$42.48

Supplemental Benefit Rate per Hour: \$43.01

Supplemental Note: For time and one half overtime - \$46.89 For double overtime - \$50.76

### **Overtime Description**

If an employee works New Year's Day or Christmas Day, they receive the single time rate plus 25%.

For Paid Holidays: Holiday pay for all holidays shall be prorated based two hours per day for each day worked in the holiday week, not to exceed 8 hours of holiday pay.

#### Overtime

Time and one half the regular rate after an 8 hour day. Time and one half the regular rate for Saturday. Double time the regular rate for Sunday.

#### Overtime Holidays

Double time the regular rate for work on the following holiday(s). Memorial Day Independence Day Labor Day Columbus Day Thanksgiving Day

PUBLISH DATE: 7/1/2018 EFFECTIVE PERIOD: JULY 1, 2018 THROUGH JUNE 30, 2019 Page 64 of 87

### **Paid Holidays**

Memorial Day Independence Day Labor Day Thanksgiving Day

#### Shift Rates

When two shifts are employed, the work period for each shift shall be a continuous eight (8) hours. When three shifts are employed, each shift will work seven and one half (7  $\frac{1}{2}$ ) hours but will be paid for eight (8) hours since only one half (1/2) hour is allowed for meal time.

When two or more shifts are employed, single time will be paid for each shift.

Night Work - On night work, the first eight (8) hours of work will be paid for at the single time rate, except that production paving work shall be paid at 10% over the single time rate for the screed person, rakers and shovelers directly involved only. This differential is to be paid when there is only one shift and the shift works at night. All other workers will be exempt. Hours worked over eight (8) hours during said shift shall be paid for at the time and one-half rate.

(Local #1010)

### **PLASTERER**

### **Plasterer**

Effective Period: 7/1/2018 - 7/31/2018

Wage Rate per Hour: \$45.58

Supplemental Benefit Rate per Hour: \$25.87

Effective Period: 8/1/2018 - 6/30/2019

Wage Rate per Hour: \$45.93

Supplemental Benefit Rate per Hour: \$26.52

#### **Overtime**

Time and one haif the regular rate after an 8 hour day.

Time and one half the regular rate for Saturday.

Double time the regular rate for Sunday.

Saturday may be used as a make-up day at straight time when a day is lost during that week to inclement weather.

#### Overtime Holidays

Double time the regular rate for work on the following holiday(s).

New Year's Day

**President's Day** 

**Memorial Day** 

Independence Day

**Labor Day** 

PUBLISH DATE: 7/1/2018 EFFECTIVE PERIOD: JULY 1, 2018 THROUGH JUNE 30, 2019 Page 65 of 87

Thanksgiving Day Christmas Day

### **Paid Holidays**

None

#### **Shift Rates**

When it is not possible to conduct work during regular working hours (between 6:30am and 4:30pm), a shift differential shall be paid at the regular hourly rate plus a twelve per cent (12%) per hour differential. Workers on shift work shall be allowed a paid one-half hour meal break.

(Local #262)

### **PLASTERER - TENDER**

### Plasterer - Tender

Effective Period: 7/1/2018 - 6/30/2019

Wage Rate per Hour: \$38.40

Supplemental Benefit Rate per Hour: \$31.04

#### **Overtime**

Time and one half the regular rate after an 8 hour day.

Time and one half the regular rate for Saturday.

Double time the regular rate for Sunday.

Saturday may be used as a make-up day at straight time when a day is lost during that week to inclement weather.

### Overtime Holidays

Double time the regular rate for work on the following holiday(s). New Year's Day
Washington's Birthday
Memorial Day
Independence Day
Labor Day
Presidential Election Day
Thanksgiving Day
Christmas Day

### **Paid Holidays**

None

#### Shift Rates

When work commences outside regular work hours, workers receive an hour additional (differential) wage and supplement payment. Eight hours pay for seven hours work or nine hours pay for eight hours work.

(Mason Tenders District Council)

### **PLUMBER**

### <u>Plumber</u>

Effective Period: 7/1/2018 - 6/30/2019

Wage Rate per Hour: \$68.40

Supplemental Benefit Rate per Hour: \$33.80

Supplemental Note: Supplemental benefit contributions are to be made at the applicable overtime rates.

### <u> Plumber - Temporary Services</u>

Temporary Services - When there are no Plumbers on the job site, there may be three shifts designed to cover the entire twenty-four hour period, including weekends if necessary, at the following rate straight time.

Effective Period: 7/1/2018 - 6/30/2019

Wage Rate per Hour: \$54.80

Supplemental Benefit Rate per Hour: \$26.96

### **Overtime Description**

Double time the regular rate after a 7 hour day - unless for new construction site work where the plumbing contract price is \$1.5 million or less, the hours of labor can be 8 hours per day at the employers option. On Alteration jobs when other mechanical trades at the site are working an eighth hour at straight time, then the plumber shall also work an eighth hour at straight time.

#### **Overtime**

Double time the regular time rate for Saturday. Double time the regular rate for Sunday.

### **Overtime Holidays**

Double time the regular rate for work on the following holiday(s).

New Year's Day President's Day Memorial Day Independence Day

Labor Day
Columbus Day
Veteran's Day
Thanksgiving Day

Day after Thanksgiving

**Christmas Day** 

#### **Shift Rates**

Shift work, when directly specified in public agency or authority documents where plumbing contract is \$8 million or less, will be permitted. 30% shift premium shall be paid for wages and fringe benefits for 4:00 pm and

PUBLISH DATE: 7/1/2018 EFFECTIVE PERIOD: JULY 1, 2018 THROUGH JUNE 30, 2019 Page 67 of 87

midnight shifts Monday to Friday. 50% shift premium shall be paid for wages and fringe benefits for 4:00 pm and midnight shift work performed on weekends. For shift work on holidays, double time wages and fringe benefits shall be paid.



(Plumbers Local #1)

## PLUMBER (MECHNICAL EQUIPMENT AND SERVICE)

(Mechanical Equipment and Service work shall include any repair and/or replacement of the present plumbing system.)

### <u>Plumber</u>

Effective Period: 7/1/2018 - 6/30/2019

Wage Rate per Hour: \$41.55

Supplemental Benefit Rate per Hour: \$16.61

#### **Overtime**

Time and one half the regular rate after an 8 hour day. Time and one half the regular rate for Saturday. Time and one half the regular rate for Sunday.

### **Overtime Holidays**

Time and one half the regular rate for work on the following holiday(s).

New Year's Day

President's Day

Memorial Day

Independence Day

Thanksgiving Day

Day after Thanksgiving

Christmas Day

### **Paid Holidays**

None

(Plumbers Local # 1)

# PLUMBER (RESIDENTIAL RATES FOR 1, 2 AND 3 FAMILY HOME CONSTRUCTION)

Effective Period: 7/1/2018 - 6/30/2019

PUBLISH DATE: 7/1/2018 EFFECTIVE PERIOD: JULY 1, 2018 THROUGH JUNE 30, 2019 Page 68 of 87

Wage Rate per Hour: \$47.47

Supplemental Benefit Rate per Hour: \$24.36

#### **Overtime**

Double time the regular rate after an 8 hour day. Double time the regular time rate for Saturday. Double time the regular rate for Sunday.

#### **Overtime Holidays**

Double time the regular rate for work on the following holiday(s).

New Year's Day

President's Day

Memorial Day

Independence Day

Labor Day

Columbus Day

Veteran's Day

Thanksgiving Day

Day after Thanksgiving

Christmas Day

### Paid Holidays

None

#### **Shift Rates**

30% shift premium shall be paid for wages and fringe benefits for 4:00 pm and midnight shifts Monday to Friday. 50% shift premium shall be paid for wages and fringe benefits for 4:00 pm and midnight shift work performed on weekends. For shift work on holidays, double time wages and fringe benefits shall be paid.

(Plumbers Local #1)

### PLUMBER: PUMP & TANK

Oil Trades (Installation and Maintenance)

### Plumber - Pump & Tank

Effective Period: 7/1/2018 - 6/30/2019

Wage Rate per Hour: \$65.65

Supplemental Benefit Rate per Hour: \$25.06

#### **Overtime**

Time and one half the regular rate after an 8 hour day. Time and one half the regular rate for Saturday. Time and one half the regular rate for Sunday.

### **Overtime Holidays**

Time and one half the regular rate for work on the following holiday(s).

New Year's Day

President's Day

Memorial Day

Independence Day

Labor Day

Columbus Day

Veteran's Day

Thanksgiving Day

Day after Thanksgiving

Christmas Day

#### **Paid Holidays**

None

#### **Shift Rates**

All work outside the regular workday (8:00 A.M. to 3:30 P.M.) is to be paid at time and one half the regular hourly rate

(Plumbers Local #1)

# POINTER, WATERPROOFER, CAULKER, SANDBLASTER, STEAMBLASTER

(Exterior Building Renovation)

### **Journeyperson**

Effective Period: 7/1/2018 - 6/30/2019

Wage Rate per Hour: \$52.57

Supplemental Benefit Rate per Hour: \$25.80

#### **Overtime**

Time and one half the regular rate after an 8 hour day.

Time and one half the regular rate for Saturday.

Time and one half the regular rate for Sunday.

Saturday may be used as a make-up day at straight time when a day is lost during that week to inclement weather.

#### Overtime Holidays

Time and one half the regular rate for work on the following holiday(s).
New Year's Day
Martin Luther King Jr. Day
President's Day
Memorial Day

PUBLISH DATE: 7/1/2018 EFFECTIVE PERIOD: JULY 1, 2018 THROUGH JUNE 30, 2019 Page 70 of 87

Independence Day Labor Day Thanksgiving Day Christmas Day

### Paid Holidays

None

#### **Shift Rates**

All work outside the regular work day (an eight hour workday between the hours of 6:00 A.M. and 4:30 P.M.) is to be paid at time and one half the regular rate.

(Bricklayer District Council)

### ROOFER

### Roofer

Effective Period: 7/1/2018 - 6/30/2019

Wage Rate per Hour: \$42.50

Supplemental Benefit Rate per Hour: \$33.37

#### **Overtime**

Time and one half the regular rate after an 8 hour day. Time and one half the regular rate for Saturday. Time and one half the regular rate for Sunday.

### **Overtime Holidays**

Time and one half the regular rate for work on the following holiday(s).

New Year's Day

Memorial Day

Independence Day

Labor Day

Thanksgiving Day

Christmas Day

### **Paid Holidays**

None

#### **Shift Rates**

Second shift - Regular hourly rate plus a 10% differential. Third shift - Regular hourly rate plus a 15% differential.

(Local #8)

### SHEET METAL WORKER

### Sheet Metal Worker

Effective Period: 7/1/2018 - 6/30/2019

Wage Rate per Hour: \$49.65

Supplemental Benefit Rate per Hour: \$49.15

Supplemental Note: Supplemental benefit contributions are to be made at the applicable overtime rates.

### **Sheet Metal Worker - Fan Maintenance**

(The temporary operation of fans or blowers in new or existing buildings for heating and/or ventilation, and/or air conditioning prior to the completion of the project.)

Effective Period: 7/1/2018 - 6/30/2019

Wage Rate per Hour: \$39.72

Supplemental Benefit Rate per Hour: \$49.15

### **Sheet Metal Worker - Duct Cleaner**

Effective Period: 7/1/2018 - 6/30/2019

Wage Rate per Hour: \$12.90

Supplemental Benefit Rate per Hour: \$8.07

#### **Overtime**

Time and one half the regular rate after an 8 hour day. Time and one half the regular rate for Saturday. Double time the regular rate for Sunday.

### **Overtime Holidays**

Double time the regular rate for work on the following holiday(s).
New Year's Day
Martin Luther King Jr. Day
President's Day
Memorial Day
Independence Day
Labor Day
Columbus Day
Veteran's Day
Thanksgiving Day
Day after Thanksgiving
Christmas Day

### **Paid Holidays**

None

#### **Shift Rates**

Work that can only be performed outside regular working hours (eight hours of work between 7:30 A.M. and 3:30 P.M.) - First shift (work between 3:30 P.M. and 11:30 P.M.) - 10% differential above the established hourly rate. Second shift (work between 11:30 P.M. and 7:30 A.M.) - 15% differential above the established hourly rate.

For Fan Maintenance: On all full shifts of fan maintenance work the straight time hourly rate of pay will be paid for each shift, including nights, Saturdays, Sundays, and holidays.

(Local #28

### SHEET METAL WORKER - SPECIALTY

(Decking & Siding)

### **Sheet Metal Specialty Worker**

The first worker to perform this work must be paid at the rate of the Sheet Metal Worker. The second and third workers shall be paid the Specialty Worker Rate. The ratio of One Sheet Metal Worker, then Two Specialty Workers shall be utilized thereafter.

Effective Period: 7/1/2018 - 6/30/2019

Wage Rate per Hour: \$45.26

Supplemental Benefit Rate per Hour: \$25.66

Supplemental Note: Supplemental benefit contributions are to be made at the applicable overtime rates.

#### **Overtime**

Time and one half the regular rate after an 8 hour day. Time and one half the regular rate for Saturday. Double time the regular rate for Sunday.

#### Overtime Holidays

Double time the regular rate for work on the following holiday(s). New Year's Day
Martin Luther King Jr. Day
President's Day
Memorial Day
Independence Day
Labor Day
Columbus Day
Veteran's Day
Thanksgiving Day
Christmas Day

### **Paid Holidays**

None

(Local #28)

### SHIPYARD WORKER

### **Shipyard Mechanic - First Class**

Effective Period: 7/1/2018 - 6/30/2019

Wage Rate per Hour: \$28.19

Supplemental Benefit Rate per Hour: \$3.03

### **Shipyard Mechanic - Second Class**

Effective Period: 7/1/2018 - 6/30/2019

Wage Rate per Hour: \$20.87

Supplemental Benefit Rate per Hour: \$2.75

### **Shipyard Laborer - First Class**

Effective Period: 7/1/2018 - 6/30/2019

Wage Rate per Hour: \$21.89

Supplemental Benefit Rate per Hour: \$2.79

### Shipyard Laborer - Second Class

Effective Period: 7/1/2018 - 6/30/2019

Wage Rate per Hour: \$15.71

Supplemental Benefit Rate per Hour: \$2.55

### **Shipyard Dockhand - First Class**

Effective Period: 7/1/2018 - 6/30/2019

Wage Rate per Hour: \$21.57

Supplemental Benefit Rate per Hour: \$2.78

### Shipyard Dockhand - Second Class

Effective Period: 7/1/2018 - 6/30/2019

Wage Rate per Hour: \$16.96

Supplemental Benefit Rate per Hour: \$2.60

### **Overtime Description**

Work performed on holiday is paid double time the regular hourly wage rate plus holiday pay.

#### Overtime

Time and one half the regular rate after an 8 hour day. Time and one half the regular rate for Saturday.

PUBLISH DATE: 7/1/2018 EFFECTIVE PERIOD: JULY 1, 2018 THROUGH JUNE 30, 2019 Page 74 of 87

Double time the regular rate for Sunday.

Time and one half the regular hourly rate after 40 hours in any work week.

### **Paid Holidays**

New Year's Day
Martin Luther King Jr. Day
President's Day
Good Friday
Memorial Day
Independence Day
Labor Day
Thanksgiving Day
Day after Thanksgiving
Christmas Day

**Based on Survey Data** 

#### SIGN ERECTOR

(Sheet Metal, Plastic, Electric, and Neon)

### Sign Erector

Effective Period: 7/1/2018 - 6/30/2019

Wage Rate per Hour: \$48.50

Supplemental Benefit Rate per Hour: \$52.89

#### **Overtime**

Time and one half the regular rate after a 7 hour day.

Time and one half the regular rate for Saturday.

Time and one half the regular rate for Sunday.

Time and one half the regular rate for work on the following holiday(s).

### **Paid Holidays**

New Year's Day
President's Day
Memorial Day
Independence Day
Labor Day
Columbus Day
Election Day
Thanksgiving Day
Day after Thanksgiving
Christmas Day

#### **Shift Rates**

Time and one half the regular hourly rate is to be paid for all hours worked outside the regular workday either (7:00 A.M. through 2:30 P.M.) or (8:00 A.M. through 3:30 P.M.)

(Local #137)

#### STEAMFITTER

### Steamfitter I

Effective Period: 7/1/2018 - 6/30/2019

Wage Rate per Hour: \$57.25

Supplemental Benefit Rate per Hour: \$55.79

Supplemental Note: Overtime supplemental benefit rate: \$110.84

### **Steamfitter -Temporary Services**

The steamfitters shall not do any other work and shall not be permitted to work more than one shift in a twentyfour hour day. When steamfitters are present during the regular working day, no temporary services steamfitter will be required

Effective Period: 7/1/2018 - 6/30/2019

Wage Rate per Hour: \$43.51

Supplemental Benefit Rate per Hour: \$45.22

#### **Overtime**

Double time the regular rate after a 7 hour day. Double time the regular time rate for Saturday. Double time the regular rate for Sunday.

#### **Overtime Holidays**

Double time the regular rate for work on the following holiday(s).

New Year's Day

President's Day

Memorial Day

Independence Day

Labor Day

Columbus Day

Veteran's Day

Thanksgiving Day

Day after Thanksgiving

Christmas Day

### **Paid Holidays**

None

#### **Shift Rates**

Work performed between 3:30 P.M. and 7:00 A.M. and on Saturdays, Sundays and Holidays shall be at double time the regular hourly rate and paid at the overtime supplemental benefit rate above.

### Steamfitter II

For heating, ventilation, air conditioning and mechanical public work contracts with a dollar value not to exceed \$15,000,000 and for fire protection/sprinkler public work contracts not to exceed \$1,500,000.

Effective Period: 7/1/2018 - 6/30/2019

Wage Rate per Hour: \$57.25

Supplemental Benefit Rate per Hour: \$55.79

Supplemental Note: Overtime supplemental benefit rate: \$110.84

### **Steamfitter -Temporary Services**

The steamfitters shall not do any other work and shall not be permitted to work more than one shift in a twentyfour hour day. When steamfitters are present during the regular working day, no temporary services steamfitter will be required.

Effective Period: 7/1/2018 - 6/30/2019

Wage Rate per Hour: \$43.51

Supplemental Benefit Rate per Hour: \$45.22

#### **Overtime**

Double time the regular rate after an 8 hour day. Double time the regular time rate for Saturday. Double time the regular rate for Sunday.

#### **Overtime Holidays**

Double time the regular rate for work on the following holiday(s). New Year's Day
President's Day
Memorial Day
Independence Day
Labor Day
Columbus Day
Veteran's Day
Thanksgiving Day
Day after Thanksgiving
Christmas Day

### **Paid Holidays**

None

#### **Shift Rates**

May be performed outside of the regular workday except Saturday, Sunday and Holidays. A shift shall consist of eight working hours. All work performed in excess of eight hours shall be paid at double time. No shift shall commence after 7:00 P.M. on Friday or 7:00 P.M. the day before holidays. All work performed after 12:01 A.M.

PUBLISH DATE: 7/1/2018 EFFECTIVE PERIOD: JULY 1, 2018 THROUGH JUNE 30, 2019 Page 77 of 87

Saturday or 12:01 A.M. the day before a Holiday will be paid at double time. When shift work is performed the wage rate for regular time worked is a thirty percent premium together with fringe benefits.

On Transit Authority projects, where work is performed in the vicinity of tracks all shift work on weekends and holidays may be performed at the regular shift rates.

Local #638

# STEAMFITTER - REFRIGERATION AND AIR CONDITIONER (Maintenance and Installation Service Person)

### Refrigeration and Air Conditioner Mechanic

Effective Period: 7/1/2018 - 6/30/2019

Wage Rate per Hour: \$41.50

Supplemental Benefit Rate per Hour: \$16.56

### Refrigeration and Air Conditioner Service Person V

Effective Period: 7/1/2018 - 6/30/2019

Wage Rate per Hour: \$34.10

Supplemental Benefit Rate per Hour: \$14.80

### Refrigeration and Air Conditioner Service Person IV

Effective Period: 7/1/2018 - 6/30/2019

Wage Rate per Hour: \$28.25

Supplemental Benefit Rate per Hour: \$13.36

## Refrigeration and Air Conditioner Service Person III

Filter changing and maintenance thereof, oil and greasing, tower and coil cleaning, scraping and painting, general housekeeping, taking of water samples.

Effective Period: 7/1/2018 - 6/30/2019

Wage Rate per Hour: \$24,24

Supplemental Benefit Rate per Hour: \$12.29

### Refrigeration and Air Conditioner Service Person II

Filter changing and maintenance thereof, oil and greasing, tower and coil cleaning, scraping and painting, general housekeeping, taking of water samples.

Effective Period: 7/1/2018 - 6/30/2019

PUBLISH DATE: 7/1/2018 EFFECTIVE PERIOD: JULY 1, 2018 THROUGH JUNE 30, 2019 Page 78 of 87

Wage Rate per Hour: \$20.10

Supplemental Benefit Rate per Hour: \$11.29

### Refrigeration and Air Conditioner Service Person I

Filter changing and maintenance thereof, oil and greasing, tower and coil cleaning, scraping and painting, general housekeeping, taking of water samples.

Effective Period: 7/1/2018 - 6/30/2019

Wage Rate per Hour: \$14.71

Supplemental Benefit Rate per Hour: \$10.12

### **Overtime**

Time and one half the regular rate after an 8 hour day. Time and one half the regular rate for Saturday. Double time the regular rate for Sunday.

### Overtime Holidays

Double time the regular rate for work on the following holiday(s).

New Year's Day
Independence Day
Labor Day
Veteran's Day
Thanksgiving Day
Christmas Day

Double time and one half the regular rate for work on the following holiday(s).

Martin Luther King Jr. Day

President's Day

Memorial Day

Columbus Day

### **Paid Holidays**

New Year's Day
Martin Luther King Jr. Day
President's Day
Memorial Day
Independence Day
Labor Day
Columbus Day
Veteran's Day
Thanksgiving Day
Christmas Day

(Local #638B)

### STONE MASON - SETTER

### Stone Mason - Setter

Effective Period: 7/1/2018 - 6/30/2019

Wage Rate per Hour: \$53.62

Supplemental Benefit Rate per Hour: \$41.65

#### Overtime

Time and one half the regular rate after a 7 hour day. Time and one half the regular rate for Saturday. Double time the regular rate for Sunday.

#### Overtime Holidays

Double time the regular rate for work on the following holiday(s).

New Year's Day 
Washington's Birthday

Good Friday

Memorial Day

Independence Day

Labor Day

Thanksgiving Day

Christmas Day

### **Paid Holidays**

1/2 day on Christmas Eve if work is performed in the A.M.

#### **Shift Rates**

For all work outside the regular workday (8:00 A.M. to 3:30 P.M. Monday through Friday), the pay shall be straight time plus a ten percent (10%) differential.

(Bricklayers District Council)

### **TAPER**

### **Drywall Taper**

Effective Period: 7/1/2018 - 6/30/2019

Wage Rate per Hour: \$47.82

Supplemental Benefit Rate per Hour: \$25.61

#### **Overtime**

Time and one half the regular rate after a 7 hour day. Time and one half the regular rate for Saturday. Time and one half the regular rate for Sunday.

PUBLISH DATE: 7/1/2018 EFFECTIVE PERIOD: JULY 1, 2018 THROUGH JUNE 30, 2019 Page 80 of 87

### **Overtime Holidays**

Time and one half the regular rate for work on the following holiday(s).

New Year's Day

Martin Luther King Jr. Day

President's Day

Good Friday

Memorial Day

Independence Day

Labor Day

Columbus Day
Thanksgiving Day

Christmas Day

### Paid Holidays

Any worker who reports to work on Christmas Eve or New Year's Eve pursuant to his employer's instruction shall be entitled to three (3) hours afternoon pay without working.

(Local #1974)

### **TELECOMMUNICATION WORKER**

(Install/maintain/repair telecommunications cables carrying data, video, and/or voice except for installation on building construction/alteration/renovation projects. Locate & mark underground telecommunications cables and utilities for street excavation.)

### **Telecommunication Worker**

Effective Period: 7/1/2018 - 6/30/2019

Wage Rate per Hour: \$43.66

Supplemental Benefit Rate per Hour: \$23.15

Supplemental Note: The above rate applies for Manhattan, Bronx, Brooklyn, Queens. \$22.84 for Staten Island

only.

#### **Overtime**

Time and one half the regular rate after an 8 hour day. Time and one half the regular rate for Saturday. Time and one half the regular rate for Sunday.

#### Overtime Holidays

Time and one half the regular rate for work on the following holiday(s). New Year's Day Lincoln's Birthday Washington's Birthday Memorial Day

Independence Day Labor Day Columbus Day Election Day Veteran's Day Thanksgiving Day Christmas Day

### **Paid Holidays**

New Year's Day
Lincoln's Birthday
Washington's Birthday
Memorial Day
Independence Day
Labor Day
Columbus Day
Election Day
Veteran's Day
Thanksgiving Day
Christmas Day

Employees have the option of observing either Martin Luther King's Birthday or the day after Thanksgiving instead of Lincoln's Birthday

#### **Shift Rates**

For any workday that starts before 8A.M. or ends after 6P.M. there is a 10% differential for the applicable worker's hourly rate.

#### Vacation

After 6 months.......one week.

After 12 months but less than 7 years......two weeks.

After 7 or more but less than 15 years......three weeks.

After 15 years or more but less than 25 years......four weeks.

(C.W.A.)

### **TILE FINISHER**

### **Tile Finisher**

Effective Period: 7/1/2018 - 6/30/2019

Wage Rate per Hour: \$41.77

Supplemental Benefit Rate per Hour: \$30.87

#### **Overtime**

Time and one half the regular rate after a 7 hour day. Time and one half the regular rate for Saturday. Double time the regular rate for Sunday.

### **Overtime Holidays**

Double time the regular rate for work on the following holiday(s).

New Year's Day

President's Day

**Good Friday** 

**Memorial Day** 

Independence Day

Labor Day

**Columbus Day** 

Veteran's Day

Thanksgiving Day

Day after Thanksgiving

**Christmas Day** 

### **Paid Holidays**

None

#### **Shift Rates**

Off shift work day (work performed outside the regular 8:00 A.M. to 3:30 P.M. workday): shift differential of one and one quarter (1½) times the regular straight time rate of pay for the seven hours of actual off-shift work.

(Local #7)

### TILE LAYER - SETTER

### Tile Layer - Setter

Effective Period: 7/1/2018 - 6/30/2019

Wage Rate per Hour: \$53.98

Supplemental Benefit Rate per Hour: \$35.38

#### **Overtime**

Time and one half the regular rate after a 7 hour day.

Time and one half the regular rate for Saturday.

Double time the regular rate for Sunday.

#### **Overtime Holidays**

Double time the regular rate for work on the following holiday(s).

**New Year's Day** 

**President's Day** 

Good Friday

**Memorial Day** 

**Independence Day** 

**Labor Day** 

Columbus Day

Veteran's Day

Thanksgiving Day

Day after Thanksgiving Christmas Day

#### **Shift Rates**

Off shift work day (work performed outside the regular 8:00 A.M. to 3:30 P.M. workday): shift differential of one and one quarter (1½) times the regular straight time rate of pay for the seven hours of actual off-shift work.

(Local #7)

### **TIMBERPERSON**

### **Timberperson**

Effective Period: 7/1/2018 - 6/30/2019

Wage Rate per Hour: \$49.10

Supplemental Benefit Rate per Hour: \$49.97

#### **Overtime**

Time and one half the regular rate after an 8 hour day.

Time and one half the regular rate for Saturday.

Double time the regular rate for Sunday.

Saturday may be used as a make-up day at straight time when a day is lost during that week to inclement

weather.

Time and one half the regular hourly rate after 40 hours in any work week.

### **Overtime Holidays**

Double time the regular rate for work on the following holiday(s).

**New Year's Day** 

President's Day

Memorial Day

Independence Day

**Labor Day** 

**Columbus Day** 

**Presidential Election Day** 

Thanksgiving Day

**Christmas Day** 

#### Paid Holidays

None

#### **Shift Rates**

Off shift work commencing between 5:00 P.M. and 11:00 P.M. shall work eight and one half hours allowing for one half hour for lunch. The wage rate shall be 113% of the straight time hourly wage rate.

(Local #1536)

#### TUNNEL WORKER

### **Blasters, Mucking Machine Operators (Compressed Air Rates)**

Effective Period: 7/1/2018 - 6/30/2019

Wage Rate per Hour: \$62.37

Supplemental Benefit Rate per Hour: \$52.39

### **Tunnel Workers (Compressed Air Rates)**

Effective Period: 7/1/2018 - 6/30/2019

Wage Rate per Hour: \$60.21

Supplemental Benefit Rate per Hour: \$50.65

### **Top Nipper (Compressed Air Rates)**

Effective Period: 7/1/2018 - 6/30/2019

Wage Rate per Hour: \$59.11

Supplemental Benefit Rate per Hour: \$49.74

# <u>Outside Lock Tender, Outside Gauge Tender, Muck Lock Tender (Compressed Air Rates)</u>

Effective Period: 7/1/2018 - 6/30/2019

Wage Rate per Hour: \$58.04

Supplemental Benefit Rate per Hour: \$48.81

### Bottom Bell & Top Bell Signal Person: Shaft Person (Compressed Air Rates)

Effective Period: 7/1/2018 - 6/30/2019

Wage Rate per Hour: \$58.04

Supplemental Benefit Rate per Hour: \$48.81

### Changehouse Attendant: Powder Watchperson (Compressed Air Rates)

Effective Period: 7/1/2018 - 6/30/2019

Wage Rate per Hour: \$50.87

Supplemental Benefit Rate per Hour: \$46.11

### **Blasters (Free Air Rates)**

Effective Period: 7/1/2018 - 6/30/2019

Wage Rate per Hour: \$59.52

PUBLISH DATE: 7/1/2018 EFFECTIVE PERIOD: JULY 1, 2018 THROUGH JUNE 30, 2019 Page 85 of 87

Supplemental Benefit Rate per Hour: \$50.03

### **Tunnel Workers (Free Air Rates)**

Effective Period: 7/1/2018 - 6/30/2019

Wage Rate per Hour: \$56.97

Supplemental Benefit Rate per Hour: \$47.89

### All Others (Free Air Rates)

Effective Period: 7/1/2018 - 6/30/2019

Wage Rate per Hour: \$52.63

Supplemental Benefit Rate per Hour: \$44.29

### Microtunneling (Free Air Rates)

Effective Period: 7/1/2018 - 6/30/2019

Wage Rate per Hour: \$45.58

Supplemental Benefit Rate per Hour: \$38.31

### **Overtime Description**

For Repair-Maintenance Work on Existing Equipment and Facilities - Time and one half the regular rate after a 7 hour day, or for Saturday, or for Sunday. Double time the regular rate for work on a holiday. For Small-Bore Micro Tunneling Machines - Time and one-half the regular rate shall be paid for all overtime.

#### **Overtime**

Double time the regular rate after an 8 hour day.

Double time the regular time rate for Saturday.

Double time the regular rate for Sunday.

Double time the regular rate for work on the following holiday(s).

#### **Paid Holidays**

New Year's Day
Lincoln's Birthday
President's Day
Memorial Day
Independence Day
Labor Day
Columbus Day
Election Day
Veteran's Day
Thanksgiving Day
Christmas Day

(Local #147)

WELDER
TO BE PAID AT THE RATE OF THE JOURNEYPERSON IN THE TRADE
PERFORMING THE WORK.

**ARTICLE 8 – NYC PUBLIC WORKS** 

# OFFICE OF THE COMPTROLLER CITY OF NEW YORK

# CONSTRUCTION APPRENTICE PREVAILING WAGE SCHEDULE

Pursuant to Labor Law § 220 (3-e), only apprentices who are individually registered in a bona fide program to which the employer contractor is a participant and registered with the New York State Department of Labor, may be paid at the apprentice rates in this schedule. Apprentices who are not so registered must be paid as journey persons in accordance with the trade classification of the work they actually performed.

Apprentice ratios are established to ensure the proper safety, training and supervision of apprentices. A ratio establishes the number of journey workers required for each apprentice in a program and on a job site. Ratios are interpreted as follows: in the case of a 1:1, 1:4 ratio, there must be one journey worker for the first apprentice, and four additional journey workers for each subsequent apprentice.

# **TABLE OF CONTENTS**

CLASSIFICATION	PAGE
BOILERMAKER	3
BRICKLAYER	4
CARPENTER	
CARPENTER - HIGH RISE CONCRETE FORMS	5
CEMENT MASON	
CEMENT AND CONCRETE WORKER	7
DERRICKPERSON & RIGGER (STONE)	
DOCKBUILDER/PILE DRIVER	8
ELECTRICIAN	g
ELEVATOR CONSTRUCTOR	11
ELEVATOR REPAIR & MAINTENANCE	11
ENGINEER	
ENGINEER - OPERATING	13
FLOOR COVERER	13
GLAZIER	14
HAZARDOUS MATERIAL HANDLER	15
HEAT & FROST INSULATOR	15
HOUSE WRECKER	16
IRON WORKER - ORNAMENTAL	17
IRON WORKER - STRUCTURAL	17
LABORER (FOUNDATION, CONCRETE, EXCAVATING, STREET PIPE LAYER & COMMON)	18
MARBLE MECHANICS	
MASON TENDER	20
METALLIC LATHER	21
MILLWRIGHT	
PAINTER	
PAINTER - METAL POLISHER	
PAINTER - STRUCTURAL STEEL	
PAVER AND ROADBUILDER	24
PLASTERER	
PLASTERER - TENDER	
PLUMBER	
POINTER, WATERPROOFER, CAULKER, SANDBLASTER, STEAMBLASTER	
ROOFER	
SHEET METAL WORKER	
SIGN ERECTOR	
STEAMFITTER	
STONE MASON - SETTER	
TAPER	
TILE LAYER - SETTER	
TIMBERPERSON	35

### **BOILERMAKER**

(Ratio of Apprentice to Journeyperson: 1 to 1, 1 to 3)

### **Boilermaker (First Year)**

Effective Period: 7/1/2018 - 6/30/2019

Wage Rate Per Hour: 65% of Journeyperson's rate Supplemental Benefit Rate Per Hour: \$31.26

### **Boilermaker (Second Year: 1st Six Months)**

Effective Period: 7/1/2018 - 6/30/2019

Wage Rate Per Hour: 70% of Journeyperson's rate Supplemental Benefit Rate Per Hour: \$33.02

### **Boilermaker (Second Year: 2nd Six Months)**

Effective Period: 7/1/2018 - 6/30/2019

Wage Rate Per Hour: 75% of Journeyperson's rate Supplemental Benefit Rate Per Hour: \$34.78

### **Boilermaker (Third Year: 1st Six Months)**

Effective Period: 7/1/2018 - 6/30/2019

Wage Rate Per Hour: 80% of Journeyperson's rate Supplemental Benefit Rate Per Hour: \$36.56

### **Boilermaker (Third Year: 2nd Six Months)**

Effective Period: 7/1/2018 - 6/30/2019

Wage Rate Per Hour: 85% of Journeyperson's rate Supplemental Benefit Rate Per Hour: \$38.32

### **Boilermaker (Fourth Year: 1st Six Months)**

Effective Period: 7/1/2018 - 6/30/2019

Wage Rate Per Hour: 90% of Journeyperson's rate Supplemental Benefit Rate Per Hour: \$40.09

### **Boilermaker (Fourth Year: 2nd Six Months)**

Effective Period: 7/1/2018 - 6/30/2019

Wage Rate Per Hour: 95% of Journeyperson's rate Supplemental Benefit Rate Per Hour: \$41.84

(Local #5)

### **BRICKLAYER**

(Ratio of Apprentice to Journeyperson: 1 to 1, 1 to 4)

### **Bricklayer (First 750 Hours)**

Effective Period: 7/1/2018 - 6/30/2019

Wage Rate Per Hour: 50% of Journeyperson's rate Supplemental Benefit Rate Per Hour: \$18.80

### **Bricklayer (Second 750 Hours)**

Effective Period: 7/1/2018 - 6/30/2019

Wage Rate Per Hour: 60% of Journeyperson's rate Supplemental Benefit Rate Per Hour: \$18.80

### **Bricklayer (Third 750 Hours)**

Effective Period: 7/1/2018 - 6/30/2019

Wage Rate Per Hour: 70% of Journeyperson's rate Supplemental Benefit Rate Per Hour: \$18.80

### **Bricklayer** (Fourth 750 Hours)

Effective Period: 7/1/2018 - 6/30/2019

Wage Rate Per Hour: 80% of Journeyperson's rate Supplemental Benefit Rate Per Hour: \$18.80

### **Bricklayer (Fifth 750 Hours)**

Effective Period: 7/1/2018 - 6/30/2019

Wage Rate Per Hour: 90% of Journeyperson's rate Supplemental Benefit Rate Per Hour: \$18.80

### **Bricklayer (Sixth 750 Hours)**

Effective Period: 7/1/2018 - 6/30/2019

Wage Rate Per Hour: 95% of Journeyperson's rate Supplemental Benefit Rate Per Hour: \$18.80

(Bricklayer District Council)

### **CARPENTER**

(Ratio of Apprentice to Journeyperson: 1 to 1, 1 to 4)

### **Carpenter (First Year)**

Effective Period: 7/1/2018 - 6/30/2019

Wage Rate Per Hour: 40% of Journeyperson's rate

Supplemental Benefit Rate Per Hour For Building Apprentice: \$31.34 Supplemental Benefit Rate Per Hour For Heavy Apprentice: \$33.54

### Carpenter (Second Year)

Effective Period: 7/1/2018 - 6/30/2019

Wage Rate Per Hour: 50% of Journeyperson's rate

Supplemental Benefit Rate Per Hour For Building Apprentice: \$31.34 Supplemental Benefit Rate Per Hour For Heavy Apprentice: \$33.54

### **Carpenter (Third Year)**

Effective Period: 7/1/2018 - 6/30/2019

Wage Rate Per Hour: 65% of Journeyperson's rate

Supplemental Benefit Rate Per Hour For Building Apprentice: \$31.34 Supplemental Benefit Rate Per Hour For Heavy Apprentice: \$33.54

### **Carpenter (Fourth Year)**

Effective Period: 7/1/2018 - 6/30/2019

Wage Rate Per Hour: 80% of Journeyperson's rate

Supplemental Benefit Rate Per Hour For Building Apprentice: \$31.34 Supplemental Benefit Rate Per Hour For Heavy Apprentice: \$33.54

(Carpenters District Council)

### **CARPENTER - HIGH RISE CONCRETE FORMS**

(Ratio of Apprentice to Journeyperson: 1 to 1, 2 to 5)

### Carpenter - High Rise (First Year)

Effective Period: 7/1/2018 - 6/30/2019

Wage Rate per Hour: \$17.52

Supplemental Benefit Rate per Hour: \$16.20

### Carpenter - High Rise (Second Year)

PUBLISH DATE: 7/1/2018 EFFECTIVE PERIOD: JULY 1, 2018 THROUGH JUNE 30, 2019 Page 5 of 35

Effective Period: 7/1/2018 - 6/30/2019

Wage Rate per Hour: \$23.95

Supplemental Benefit Rate per Hour: \$16.33

### Carpenter - High Rise (Third Year)

Effective Period: 7/1/2018 - 6/30/2019

Wage Rate per Hour: \$30.53

Supplemental Benefit Rate per Hour: \$16.46

### **Carpenter - High Rise (Fourth Year)**

Effective Period: 7/1/2018 - 6/30/2019

Wage Rate per Hour: \$38.15

Supplemental Benefit Rate per Hour: \$16.61

(Carpenters District Council)

### **CEMENT MASON**

(Ratio of Apprentice to Journeyperson: 1 to 1, 1 to 4)

### **Cement Mason (First Year)**

Effective Period: 7/1/2018 - 6/30/2019

Wage and Supplemental Rate Per Hour: 50% of Journeyperson's Rate

### **Cement Mason (Second Year)**

Effective Period: 7/1/2018 - 6/30/2019

Wage and Supplemental Rate Per Hour: 60% of Journeyperson's Rate

### Cement Mason (Third Year)

Effective Period: 7/1/2018 - 6/30/2019

Wage and Supplemental Rate Per Hour: 70% of Journeyperson's Rate

(Local #780)

### **CEMENT AND CONCRETE WORKER**

(Ratio of Apprentice to Journeyperson: 1 to 1, 1 to 3)

### Cement & Concrete Worker (First 1333 hours)

Effective Period: 7/1/2018 - 6/30/2019

Wage Rate Per Hour: 50% of Journeyperson's rate Supplemental Benefit Rate Per Hour: \$17.75

### Cement & Concrete Worker (Second 1333 hours)

Effective Period: 7/1/2018 - 6/30/2019

Wage Rate Per Hour: 65% of Journeyperson's rate Supplemental Benefit Rate Per Hour: \$23.03

### Cement & Concrete Worker (Last 1334 hours)

Effective Period: 7/1/2018 - 6/30/2019

Wage Rate Per Hour: 80% of Journeyperson's rate Supplemental Benefit Rate Per Hour: \$24.30

### Cement & Concrete Worker (Hired after 2/6/2016 - First 1334 hours)

Effective Period: 7/1/2018 - 6/30/2019

Wage Rate Per Hour: \$16.96

Supplemental Benefit Rate Per Hour: \$11.80

### Cement & Concrete Worker (Hired after 2/6/2016 - Second 1334 hours)

Effective Period: 7/1/2018 - 6/30/2019

Wage Rate Per Hour: \$22.08

Supplemental Benefit Rate Per Hour: \$16.49

### Cement & Concrete Worker (Hired after 2/6/2016 - Last 1334 hours)

Effective Period: 7/1/2018 - 6/30/2019

Wage Rate Per Hour: \$27.20

Supplemental Benefit Rate Per Hour: \$17.33

(Cement Concrete Workers District Council)

### **DERRICKPERSON & RIGGER (STONE)**

(Ratio of Apprentice to Journeyperson: 1 to 1, 1 to 4)

PUBLISH DATE: 7/1/2018 EFFECTIVE PERIOD: JULY 1, 2018 THROUGH JUNE 30, 2019 Page 7 of 35

### Derrickperson & Rigger (stone) - First Year

Effective Period: 7/1/2018 - 6/30/2019

Wage Rate Per Hour: 50% of Journeyperson's rate

Supplemental Benefit Rate Per Hour: 50% of Journeyperson's rate

### <u>Derrickperson & Rigger (stone) - Second Year: 1st Six Months</u>

Effective Period: 7/1/2018 - 6/30/2019

Wage Rate Per Hour: 70% of Journeyperson's rate

Supplemental Benefit Rate Per Hour: 75% of Journeyperson's rate

### <u>Derrickperson & Rigger (stone) - Second Year: 2nd Six Months</u>

Effective Period: 7/1/2018 - 6/30/2019

Wage Rate Per Hour: 80% of Journeyperson's rate

Supplemental Benefit Rate Per Hour: 75% of Journeyperson's rate

### **Derrickperson & Rigger (stone) - Third Year**

Effective Period: 7/1/2018 - 6/30/2019

Wage Rate Per Hour: 90% of Journeyperson's rate

Supplemental Benefit Rate Per Hour: 75% of Journeyperson's rate

(Local #197)

### DOCKBUILDER/PILE DRIVER

(Ratio of Apprentice to Journeyperson: 1 to 1, 1 to 6)

### **Dockbuilder/Pile Driver (First Year)**

Effective Period: 7/1/2018 - 6/30/2019

Wage Rate Per Hour: 40% of Journeyperson's rate Supplemental Benefit Rate Per Hour: \$33.54

### **Dockbuilder/Pile Driver (Second Year)**

Effective Period: 7/1/2018 - 6/30/2019

Wage Rate Per Hour: 50% of Journeyperson's rate Supplemental Benefit Rate Per Hour: \$33.54

### **Dockbuilder/Pile Driver (Third Year)**

Effective Period: 7/1/2018 - 6/30/2019

Wage Rate Per Hour: 65% of Journeyperson's rate Supplemental Benefit Rate Per Hour: \$33.54

#### **Dockbuilder/Pile Driver (Fourth Year)**

Effective Period: 7/1/2018 - 6/30/2019

Wage Rate Per Hour: 80% of Journeyperson's rate Supplemental Benefit Rate Per Hour: \$33.54

(Carpenters District Council)

#### **ELECTRICIAN**

(Ratio of Apprentice to Journeyperson: 1 to 1, 1 to 3)

#### **Electrician (First Term: 0-6 Months)**

Effective Period: 7/1/2018 - 6/30/2019

Wage Rate per Hour: \$14.50

Supplemental Benefit Rate per Hour: \$12.63
Overtime Supplemental Rate Per Hour: \$13.58

#### **Electrician (First Term: 7-12 Months)**

Effective Period: 7/1/2018 - 6/30/2019

Wage Rate per Hour: \$15.50

Supplemental Benefit Rate per Hour: \$13.14
Overtime Supplemental Rate Per Hour: \$14.16

#### **Electrician (Second Term: 0-6 Months)**

Effective Period: 7/1/2018 - 6/30/2019

Wage Rate per Hour: \$16.50

Supplemental Benefit Rate per Hour: \$13.64
Overtime Supplemental Rate Per Hour: \$14.73

#### **Electrician (Second Term: 7-12 Months)**

Effective Period: 7/1/2018 - 6/30/2019

Wage Rate per Hour: \$17.50

Supplemental Benefit Rate per Hour: \$14.15
Overtime Supplemental Rate Per Hour: \$15.31

#### **Electrician (Third Term: 0-6 Months)**

Effective Period: 7/1/2018 - 6/30/2019

Wage Rate per Hour: \$18.50

Supplemental Benefit Rate per Hour: \$14.66

Overtime Supplemental Rate Per Hour: \$15.88

#### Electrician (Third Term: 7-12 Months)

Effective Period: 7/1/2018 - 6/30/2019

Wage Rate per Hour: \$19.50

Supplemental Benefit Rate per Hour: \$15.17
Overtime Supplemental Rate Per Hour: \$16.45

#### Electrician (Fourth Term: 0-6 Months)

Effective Period: 7/1/2018 - 6/30/2019

Wage Rate per Hour: \$20.50

Supplemental Benefit Rate per Hour: \$15.68
Overtime Supplemental Rate Per Hour: \$17.03

#### Electrician (Fourth Term: 7-12 Months)

Effective Period: 7/1/2018 - 6/30/2019

Wage Rate per Hour: \$22.50

Supplemental Benefit Rate per Hour: \$16.70
Overtime Supplemental Rate Per Hour: \$18.18

#### <u> Electrician (Fifth Term: 0-12 Months)</u>

Effective Period: 7/1/2018 - 6/30/2019

Wage Rate per Hour: \$24.50

Supplemental Benefit Rate per Hour: \$20.30 Overtime Supplemental Rate Per Hour: \$21.84

#### Electrician (Fifth Term: 13-18 Months)

Effective Period: 7/1/2018 - 6/30/2019

Wage Rate per Hour: \$29.00

Supplemental Benefit Rate per Hour: \$22.65
Overtime Supplemental Rate Per Hour: \$24.47

#### Overtime Description

Overtime Wage paid at time and one half the regular rate

(Local #3)

#### **ELEVATOR CONSTRUCTOR**

(Ratio of Apprentice to Journeyperson: 1 to 1, 1 to 2)

#### **Elevator (Constructor) - First Year**

Effective Period: 7/1/2018 - 6/30/2019

Wage Rate Per Hour: 50% of Journeyperson's rate

Supplemental Rate Per Hour: \$30.89

#### **Elevator (Constructor) - Second Year**

Effective Period: 7/1/2018 - 6/30/2019

Wage Rate Per Hour: 55% of Journeyperson's rate

Supplemental Rate Per Hour: \$31.38

#### Elevator (Constructor) - Third Year

Effective Period: 7/1/2018 - 6/30/2019

Wage Rate Per Hour: 65% of Journeyperson's rate

Supplemental Rate Per Hour: \$32.36

#### **Elevator (Constructor) - Fourth Year**

Effective Period: 7/1/2018 - 6/30/2019

Wage Rate Per Hour: 75% of Journeyperson's rate

Supplemental Rate Per Hour: \$33.34

(Local #1)

#### ELEVATOR REPAIR & MAINTENANCE

(Ratio of Apprentice to Journeyperson: 1 to 1, 1 to 2)

### **Elevator Service/Modernization Mechanic (First Year)**

Effective Period: 7/1/2018 - 6/30/2019

Wage Rate Per Hour: 50% of Journeyperson's rate

Supplemental Benefit Per Hour: \$30.82

## **Elevator Service/Modernization Mechanic (Second Year)**

Effective Period: 7/1/2018 - 6/30/2019

Wage Rate Per Hour: 55% of Journeyperson's rate

Supplemental Benefit Per Hour: \$31.30

PUBLISH DATE: 7/1/2018 EFFECTIVE PERIOD: JULY 1, 2018 THROUGH JUNE 30, 2019 Page 11 of 35

#### Elevator Service/Modernization Mechanic (Third Year)

Effective Period: 7/1/2018 - 6/30/2019

Wage Rate Per Hour: 65% of Journeyperson's rate

Supplemental Benefit Per Hour: \$32.26

## **Elevator Service/Modernization Mechanic (Fourth Year)**

Effective Period: 7/1/2018 - 6/30/2019

Wage Rate Per Hour: 75% of Journeyperson's rate

Supplemental Benefit Per Hour: \$33.23

(Local #1)

#### **ENGINEER**

(Ratio of Apprentice to Journeyperson: 1 to 1, 1 to 5)

#### **Engineer - First Year**

Effective Period: 7/1/2018 - 6/30/2019

Wage Rate per Hour: \$25.38

Supplemental Benefit Rate per Hour: \$25.53

#### **Engineer - Second Year**

Effective Period: 7/1/2018 - 6/30/2019

Wage Rate per Hour: \$31.72

Supplemental Benefit Rate per Hour: \$25.53

#### **Engineer - Third Year**

Effective Period: 7/1/2018 - 6/30/2019

Wage Rate per Hour: \$34.89

Supplemental Benefit Rate per Hour: \$25.53

#### <u> Engineer - Fourth Year</u>

Effective Period: 7/1/2018 - 6/30/2019

Wage Rate per Hour: \$38.06

Supplemental Benefit Rate per Hour: \$25.53

PUBLISH DATE: 7/1/2018 EFFECTIVE PERIOD: JULY 1, 2018 THROUGH JUNE 30, 2019 Page 12 of 35

(Local #15)

#### **ENGINEER - OPERATING**

(Ratio of Apprentice to Journeyperson: 1 to 1, 1 to 5)

#### **Operating Engineer - First Year**

Effective Period: 7/1/2018 - 6/30/2019

Wage Rate Per Hour 40% of Journeyperson's Rate

Supplemental Benefit Per Hour: \$21.60

#### **Operating Engineer - Second Year**

Effective Period: 7/1/2018 - 6/30/2019

Wage Rate Per Hour: 50% of Journeyperson's Rate

Supplemental Benefit Per Hour: \$21.60

#### **Operating Engineer - Third Year**

Effective Period: 7/1/2018 - 6/30/2019

Wage Rate Per Hour: 60% of Journeyperson's Rate

Supplemental Benefit Per Hour: \$21.60

(Local #14)

#### **FLOOR COVERER**

(Ratio of Apprentice to Journeyperson: 1 to 1, 1 to 4)

#### Floor Coverer (First Year)

Effective Period: 7/1/2018 - 6/30/2019

Wage Rate Per Hour: 40% of Journeyperson's rate

Supplemental Rate Per Hour: \$31.14

#### Floor Coverer (Second Year)

Effective Period: 7/1/2018 - 6/30/2019

Wage Rate Per Hour: 50% of Journeyperson's rate

Supplemental Rate Per Hour: \$31.14

PUBLISH DATE: 7/1/2018 EFFECTIVE PERIOD: JULY 1, 2018 THROUGH JUNE 30, 2019 Page 13 of 35

#### Floor Coverer (Third Year)

Effective Period: 7/1/2018 - 6/30/2019

Wage Rate Per Hour: 65% of Journeyperson's rate

Supplemental Rate Per Hour: \$31.14

#### Floor Coverer (Fourth Year)

Effective Period: 7/1/2018 - 6/30/2019

Wage Rate Per Hour: 80% of Journeyperson's rate

Supplemental Rate Per Hour: \$31.14

(Carpenters District Council)

#### **GLAZIER**

(Ratio of Apprentice to Journeyperson: 1 to 1, 1 to 3)

#### **Glazier (First Year)**

Effective Period: 7/1/2018 - 6/30/2019

Wage Rate Per Hour: 40% of Journeyperson's rate

Supplemental Rate Per Hour: \$15.66

#### Glazier (Second Year)

Effective Period: 7/1/2018 - 6/30/2019

Wage Rate Per Hour: 50% of Journeyperson's rate

Supplemental Rate Per Hour: \$25.76

#### Glazier (Third Year)

Effective Period: 7/1/2018 - 6/30/2019

Wage Rate Per Hour: 60% of Journeyperson's rate

Supplemental Rate Per Hour: \$29.02

#### Glazier (Fourth Year)

Effective Period: 7/1/2018 - 6/30/2019

Wage Rate Per Hour: 80% of Journeyperson's rate

Supplemental Rate Per Hour: \$35.07

(Local #1281)

PUBLISH DATE: 7/1/2018 EFFECTIVE PERIOD: JULY 1, 2018 THROUGH JUNE 30, 2019 Page 14 of 35

#### HAZARDOUS MATERIAL HANDLER

(Ratio of Apprentice Journeyperson: 1 to 1, 1 to 3)

#### **Handler (First 1000 Hours)**

Effective Period: 7/1/2018 - 6/30/2019

Wage Rate Per Hour: 78% of Journeyperson's rate Supplemental Benefit Rate Per Hour: \$14.25

#### Handler (Second 1000 Hours)

Effective Period: 7/1/2018 - 6/30/2019

Wage Rate Per Hour: 80% of Journeyperson's rate Supplemental Benefit Rate Per Hour: \$14.25

#### Handler (Third 1000 Hours)

Effective Period: 7/1/2018 - 6/30/2019

Wage Rate Per Hour: 83% of Journeyperson's rate Supplemental Benefit Rate Per Hour: \$14.25

#### **Handler (Fourth 1000 Hours)**

Effective Period: 7/1/2018 - 6/30/2019

Wage Rate Per Hour: 89% of Journeyperson's rate

Supplemental Benefit Rate Per Hour: \$14.25

(Local #78)

#### **HEAT & FROST INSULATOR**

(Ratio of Apprentice to Journeyperson: 1 to 1, 1 to 3)

#### **Heat & Frost Insulator (First Year)**

Effective Period: 7/1/2018 - 6/30/2019

Wage and Supplemental Rate Per Hour: 40% of Journeyperson's rate

#### **Heat & Frost Insulator (Second Year)**

Effective Period: 7/1/2018 - 6/30/2019

Wage and Supplemental Rate Per Hour: 60% of Journeyperson's rate

PUBLISH DATE: 7/1/2018 EFFECTIVE PERIOD: JULY 1, 2018 THROUGH JUNE 30, 2019 Page 15 of 35

#### **Heat & Frost Insulator (Third Year)**

Effective Period: 7/1/2018 - 6/30/2019

Wage and Supplemental Rate Per Hour: 70% of Journeyperson's rate

#### **Heat & Frost Insulator (Fourth Year)**

Effective Period: 7/1/2018 - 6/30/2019

Wage and Supplemental Rate Per Hour: 80% of Journeyperson's rate

(Local #12)

# HOUSE WRECKER (TOTAL DEMOLITION)

(Ratio of Apprentice to Journeyperson: 1 to 1, 1 to 3)

#### **House Wrecker - First Year**

Effective Period: 7/1/2018 - 6/30/2019

Wage Rate per Hour: \$21.17

Supplemental Benefit Rate per Hour: \$18.79

#### House Wrecker - Second Year

Effective Period: 7/1/2018 - 6/30/2019

Wage Rate per Hour: \$22.32

Supplemental Benefit Rate per Hour: \$18.79

#### House Wrecker - Third Year

Effective Period: 7/1/2018 - 6/30/2019

Wage Rate per Hour: \$23.97

Supplemental Benefit Rate per Hour: \$18.79

#### House Wrecker - Fourth Year

Effective Period: 7/1/2018 - 6/30/2019

Wage Rate per Hour: \$26.53

Supplemental Benefit Rate per Hour: \$18.79

(Mason Tenders District Council)

#### **IRON WORKER - ORNAMENTAL**

(Ratio of Apprentice to Journeyperson: 1 to 1, 1 to 4)

#### Iron Worker (Ornamental) - 1st Ten Months

Effective Period: 7/1/2018 - 6/30/2019

Wage Rate Per Hour: 50% of Journeyperson's rate

Supplemental Rate Per Hour: \$40.20

#### Iron Worker (Ornamental) - 11 -16 Months

Effective Period: 7/1/2018 - 6/30/2019

Wage Rate Per Hour: 55% of Journeyperson's rate

Supplemental Rate Per Hour: \$41.44

#### Iron Worker (Ornamental) - 17 - 22 Months

Effective Period: 7/1/2018 - 6/30/2019

Wage Rate Per Hour: 60% of Journeyperson's rate

Supplemental Rate Per Hour: \$42.68

#### <u>Iron Worker (Ornamental) - 23 - 28 Months</u>

Effective Period: 7/1/2018 - 6/30/2019

Wage Rate Per Hour: 70% of Journeyperson's rate

Supplemental Rate Per Hour: \$45.17

#### Iron Worker (Ornamental) - 29 - 36 Months

Effective Period: 7/1/2018 - 6/30/2019

Wage Rate Per Hour: 80% of Journeyperson's rate

Supplemental Rate Per Hour: \$47.65

(Local #580)

#### **IRON WORKER - STRUCTURAL**

(Ratio of Apprentice to Journeyperson: 1 to 1, 1 to 6)

#### Iron Worker (Structural) - 1st Six Months

Effective Period: 7/1/2018 - 6/30/2019

Wage Rate per Hour: \$26.27

Supplemental Benefit Rate per Hour: \$51.18

#### Iron Worker (Structural) - 7- 18 Months

Effective Period: 7/1/2018 - 6/30/2019

Wage Rate per Hour: \$26.87

Supplemental Benefit Rate per Hour: \$51.18

#### Iron Worker (Structural) - 19 - 36 months

Effective Period: 7/1/2018 - 6/30/2019

Wage Rate per Hour: \$27.47

Supplemental Benefit Rate per Hour: \$51.18

(Local #40 and #361)

# LABORER (FOUNDATION, CONCRETE, EXCAVATING, STREET PIPE LAYER & COMMON)

(Ratio Apprentice to Journeyperson: 1 to 1, 1 to 3)

## <u>Laborer (Foundation, Concrete, Excavating, Street Pipe Layer & Common) - First</u> 1000 hours

Effective Period: 7/1/2018 - 6/30/2019

Wage Rate Per Hour: 50% of Journeyperson's rate

Supplemental Rate Per Hour: \$42.63

## <u>Laborer (Foundation, Concrete, Excavating, Street Pipe Layer & Common) - Second 1000 hours</u>

Effective Period: 7/1/2018 - 6/30/2019

Wage Rate Per Hour: 60% of Journeyperson's rate

Supplemental Rate Per Hour: \$42.63

# <u>Laborer (Foundation, Concrete, Excavating, Street Pipe Layer & Common) - Third 1000 hours</u>

Effective Period: 7/1/2018 - 6/30/2019

PUBLISH DATE: 7/1/2018 EFFECTIVE PERIOD: JULY 1, 2018 THROUGH JUNE 30, 2019 Page 18 of 35

Wage Rate Per Hour: 75% of Journeyperson's rate

Supplemental Rate Per Hour: \$42.63

# <u>Laborer (Foundation, Concrete, Excavating, Street Pipe Layer & Common) - Fourth 1000 hours</u>

Effective Period: 7/1/2018 - 6/30/2019

Wage Rate Per Hour: 90% of Journeyperson's rate

Supplemental Rate Per Hour: \$42.63

(Local #731)

#### **MARBLE MECHANICS**

(Ratio of Apprentice to Journeyperson: 1 to 1, 1 to 4)

#### **Cutters & Setters - First 750 Hours**

Effective Period: 7/1/2018 - 6/30/2019

Wage and Supplemental Rate Per Hour: 50% of Journeyperson's rate

NO BENEFITS PAID DURING THE FIRST TWO MONTHS (PROBATIONARY PERIOD)

#### Cutters & Setters - Second 750 Hours

Effective Period: 7/1/2018 - 6/30/2019

Wage and Supplemental Rate Per Hour: 55% of Journeyperson's rate

#### Cutters & Setters - Third 750 Hours

Effective Period: 7/1/2018 - 6/30/2019

Wage and Supplemental Rate Per Hour: 65% of Journeyperson's rate

#### **Cutters & Setters - Fourth 750 Hours**

Effective Period: 7/1/2018 - 6/30/2019

Wage and Supplemental Rate Per Hour: 75% of Journeyperson's rate

#### Cutters & Setters - Fifth 750 Hours

Effective Period: 7/1/2018 - 6/30/2019

Wage and Supplemental Rate Per Hour: 85% of Journeyperson's rate

#### Cutters & Setters - Sixth 750 Hours

PUBLISH DATE: 7/1/2018 EFFECTIVE PERIOD: JULY 1, 2018 THROUGH JUNE 30, 2019 Page 19 of 35

Effective Period: 7/1/2018 - 6/30/2019

Wage and Supplemental Rate Per Hour: 95% of Journeyperson's rate

#### Polishers & Finishers - First 750 Hours

Effective Period: 7/1/2018 - 6/30/2019

Wage and Supplemental Rate Per Hour: 50% of Journeyperson's rate

NO BENEFITS PAID DURING THE FIRST TWO MONTHS (PROBATIONARY PERIOD)

#### Polishers & Finishers - Second 750 Hours

Effective Period: 7/1/2018 - 6/30/2019

Wage and Supplemental Rate Per Hour: 60% of Journeyperson's rate

#### Polishers & Finishers - Third 750 Hours

Effective Period: 7/1/2018 - 6/30/2019

Wage and Supplemental Rate Per Hour: 75% of Journeyperson's rate

#### Polishers & Finishers - Fourth 750 Hours

Effective Period: 7/1/2018 - 6/30/2019

Wage and Supplemental Rate Per Hour: 90% of Journeyperson's rate

(Local #7)

#### **MASON TENDER**

(Ratio of Apprentice to Journeyperson: 1 to 1, 1 to 3)

#### Mason Tender - First Year

Effective Period: 7/1/2018 - 6/30/2019

Wage Rate per Hour: \$21.39

Supplemental Benefit Rate per Hour: \$19.90

#### **Mason Tender - Second Year**

Effective Period: 7/1/2018 - 6/30/2019

Wage Rate per Hour: \$22.54

Supplemental Benefit Rate per Hour: \$19.90

#### Mason Tender - Third Year

PUBLISH DATE: 7/1/2018 EFFECTIVE PERIOD: JULY 1, 2018 THROUGH JUNE 30, 2019 Page 20 of 35

Effective Period: 7/1/2018 - 6/30/2019

Wage Rate per Hour: \$24.29

Supplemental Benefit Rate per Hour: \$19.95

#### **Mason Tender - Fourth Year**

Effective Period: 7/1/2018 - 6/30/2019

Wage Rate per Hour: \$26.95

Supplemental Benefit Rate per Hour: \$19.95

(Local #79)

#### **METALLIC LATHER**

(Ratio of Apprentice to Journeyperson: 1 to 1, 1 to 3)

#### **Metallic Lather (First Year)**

Effective Period: 7/1/2018 - 6/30/2019

Wage Rate per Hour: \$26.38

Supplemental Benefit Rate per Hour: \$14.96

#### **Metallic Lather (Second Year)**

Effective Period: 7/1/2018 - 6/30/2019

Wage Rate per Hour: \$30.38

Supplemental Benefit Rate per Hour: \$16.96

#### **Metallic Lather (Third Year)**

Effective Period: 7/1/2018 - 6/30/2019

Wage Rate per Hour: \$35.38

Supplemental Benefit Rate per Hour: \$18.92

#### Metallic Lather (Fourth Year)

Effective Period: 7/1/2018 - 6/30/2019

Wage Rate per Hour: \$37.38

Supplemental Benefit Rate per Hour: \$19.92

(Local #46)

#### MILLWRIGHT

(Ratio of Apprentice to Journeyperson: 1 to 1, 1 to 4)

#### Millwright (First Year)

Effective Period: 7/1/2018 - 6/30/2019

Wage Rate per Hour: \$28.33

Supplemental Benefit Rate per Hour: \$34.28

#### Millwright (Second Year)

Effective Period: 7/1/2018 - 6/30/2019

Wage Rate per Hour: \$33.48

Supplemental Benefit Rate per Hour: \$37.88

#### Millwright (Third Year)

Effective Period: 7/1/2018 - 6/30/2019

Wage Rate per Hour: \$38.63

Supplemental Benefit Rate per Hour: \$42.13

#### Millwright (Fourth Year)

Effective Period: 7/1/2018 - 6/30/2019

Wage Rate per Hour: \$48.93

Supplemental Benefit Rate per Hour: \$48.69

(Local #740)

#### **PAINTER**

(Ratio of Apprentice to Journeyperson: 1 to 1, 1 to 3)

#### Painter - Brush & Roller - First Year

Effective Period: 7/1/2018 - 6/30/2019

Wage Rate per Hour: \$17.00

Supplemental Benefit Rate per Hour: \$14.46

#### Painter - Brush & Roller - Second Year

Effective Period: 7/1/2018 - 6/30/2019

Wage Rate per Hour: \$21.25

Supplemental Benefit Rate per Hour: \$18.63

#### Painter - Brush & Roller - Third Year

Effective Period: 7/1/2018 - 6/30/2019

Wage Rate per Hour: \$25.50

Supplemental Benefit Rate per Hour: \$21.86

#### Painter - Brush & Roller - Fourth Year

Effective Period: 7/1/2018 - 6/30/2019

Wage Rate per Hour: \$34.00

Supplemental Benefit Rate per Hour: \$27.88

(District Council of Painters)

#### **PAINTER - METAL POLISHER**

(Ratio of Apprentice to Journeyperson: 1 to 1, 1 to 3)

#### **Metal Polisher (First Year)**

Effective Period: 7/1/2018 - 6/30/2019

Wage Rate per Hour: \$13.00

Supplemental Benefit Rate per Hour: \$5.13

#### **Metal Polisher (Second Year)**

Effective Period: 7/1/2018 - 6/30/2019

Wage Rate per Hour: \$13.00

Supplemental Benefit Rate per Hour: \$5.13

#### Metal Polisher (Third Year)

Effective Period: 7/1/2018 - 6/30/2019

Wage Rate per Hour: \$15.75

Supplemental Benefit Rate per Hour: \$5.13

(Local 8A-28)

PUBLISH DATE: 7/1/2018 EFFECTIVE PERIOD: JULY 1, 2018 THROUGH JUNE 30, 2019 Page 23 of 35

#### **PAINTER - STRUCTURAL STEEL**

(Ratio of Apprentice to Journeyperson: 1 to 1, 1 to 3)

#### Painters - Structural Steel (First Year)

Effective Period: 7/1/2018 - 6/30/2019

Wage and Supplemental Rate Per Hour: 40% of Journeyperson's rate

#### Painters - Structural Steel (Second Year)

Effective Period: 7/1/2018 - 6/30/2019

Wage and Supplemental Rate Per Hour: 60% of Journeyperson's rate

#### Painters - Structural Steel (Third Year)

Effective Period: 7/1/2018 - 6/30/2019

Wage and Supplemental Rate Per Hour: 80% of Journeyperson's rate

(Local #806)

#### PAVER AND ROADBUILDER

(Ratio of Apprentice to Journeyperson: 1 to 1, 1 to 3)

#### Paver and Roadbuilder - First Year (Minimum 1000 hours)

Effective Period: 7/1/2018 - 6/30/2019

Wage Rate per Hour: \$28.36

Supplemental Benefit Rate per Hour: \$20.30

#### Paver and Roadbuilder - Second Year (Minimum 1000 hours)

Effective Period: 7/1/2018 - 6/30/2019

Wage Rate per Hour: \$30.00

Supplemental Benefit Rate per Hour: \$20.30

(Local #1010)

#### **PLASTERER**

(Ratio of Apprentice to Journeyperson: 1 to 1, 1 to 3)

#### Plasterer - First Year: 1st Six Months

Effective Period: 7/1/2018 - 7/31/2018

Wage Rate Per Hour: 40% of Journeyperson's rate

Supplemental Rate Per Hour: \$13.43

Effective Period: 8/1/2018 - 6/30/2019

Wage Rate Per Hour: 40% of Journeyperson's rate

Supplemental Rate Per Hour: \$13.88

#### Plasterer - First Year: 2nd Six Months

Effective Period: 7/1/2018 - 7/31/2018

Wage Rate Per Hour: 45% of Journeyperson's rate

Supplemental Rate Per Hour: \$13.91

Effective Period: 8/1/2018 - 6/30/2019

Wage Rate Per Hour: 45% of Journeyperson's rate

Supplemental Rate Per Hour: \$14.36

#### Plasterer - Second Year: 1st Six Months

Effective Period: 7/1/2018 - 7/31/2018

Wage Rate Per Hour: 55% of Journeyperson's rate

Supplemental Rate Per Hour: \$15.88

Effective Period: 8/1/2018 - 6/30/2019

Wage Rate Per Hour: 55% of Journeyperson's rate

Supplemental Rate Per Hour: \$16.44

#### Plasterer - Second Year: 2nd Six Months

Effective Period: 7/1/2018 - 7/31/2018

Wage Rate Per Hour: 60% of Journeyperson's rate

Supplemental Rate Per Hour: \$16.96

Effective Period: 8/1/2018 - 6/30/2019

Wage Rate Per Hour: 60% of Journeyperson's rate

Supplemental Rate Per Hour: \$17.53

#### Plasterer - Third Year: 1st Six Months

Effective Period: 7/1/2018 - 7/31/2018

Wage Rate Per Hour: 70% of Journeyperson's rate

Supplemental Rate Per Hour: \$19.13

PUBLISH DATE: 7/1/2018 EFFECTIVE PERIOD: JULY 1, 2018 THROUGH JUNE 30, 2019 Page 25 of 35

Effective Period: 8/1/2018 - 6/30/2019

Wage Rate Per Hour: 70% of Journeyperson's rate

Supplemental Rate Per Hour: \$19.72

#### Plasterer - Third Year: 2nd Six Months

Effective Period: 7/1/2018 - 7/31/2018

Wage Rate Per Hour: 75% of Journeyperson's rate

Supplemental Rate Per Hour: \$20.21

Effective Period: 8/1/2018 - 6/30/2019

Wage Rate Per Hour: 75% of Journeyperson's rate

Supplemental Rate Per Hour: \$20.81

(Local #530)

#### PLASTERER - TENDER

(Ratio of Apprentice to Journeyperson: 1 to 1, 1 to 3)

#### Plasterer Tender - First Year

Effective Period: 7/1/2018 - 6/30/2019

Wage Rate per Hour: \$21.39

Supplemental Benefit Rate per Hour: \$19.90

#### Plasterer Tender - Second Year

Effective Period: 7/1/2018 - 6/30/2019

Wage Rate per Hour: \$22.54

Supplemental Benefit Rate per Hour: \$19.90

#### <u>Plasterer Tender - Third Year</u>

Effective Period: 7/1/2018 - 6/30/2019

Wage Rate per Hour: \$24.29

Supplemental Benefit Rate per Hour: \$19.95

#### <u> Plasterer Tender - Fourth Year</u>

Effective Period: 7/1/2018 - 6/30/2019

Wage Rate per Hour: \$26.95

Supplemental Benefit Rate per Hour: \$19.95

PUBLISH DATE: 7/1/2018 EFFECTIVE PERIOD: JULY 1, 2018 THROUGH JUNE 30, 2019 Page 26 of 35

(Local #79)

#### **PLUMBER**

(Ratio of Apprentice to Journeyperson: 1 to 1, 1 to 3)

#### Plumber - First Year: 1st Six Months

Effective Period: 7/1/2018 - 6/30/2019

Wage Rate per Hour: \$16.28

Supplemental Benefit Rate per Hour: \$5.43

#### Plumber - First Year: 2nd Six Months

Effective Period: 7/1/2018 - 6/30/2019

Wage Rate per Hour: \$19.28

Supplemental Benefit Rate per Hour: \$6.43

#### Plumber - Second Year

Effective Period: 7/1/2018 - 6/30/2019

Wage Rate per Hour: \$26.93

Supplemental Benefit Rate per Hour: \$18.10

#### Plumber - Third Year

Effective Period: 7/1/2018 - 6/30/2019

Wage Rate per Hour: \$29.03

Supplemental Benefit Rate per Hour: \$18.10

#### Plumber - Fourth Year

Effective Period: 7/1/2018 - 6/30/2019

Wage Rate per Hour: \$31.88

Supplemental Benefit Rate per Hour: \$18.10

#### Plumber - Fifth Year: 1st Six Months

Effective Period: 7/1/2018 - 6/30/2019

Wage Rate per Hour: \$33.28

Supplemental Benefit Rate per Hour: \$18.10

#### Plumber - Fifth Year: 2nd Six Months

PUBLISH DATE: 7/1/2018 EFFECTIVE PERIOD: JULY 1, 2018 THROUGH JUNE 30, 2019 Page 27 of 35

Effective Period: 7/1/2018 - 6/30/2019

Wage Rate per Hour: \$45.35

Supplemental Benefit Rate per Hour: \$18.10

(Plumbers Local #1)

## POINTER, WATERPROOFER, CAULKER, SANDBLASTER, STEAMBLASTER

(Exterior Building Renovation)

(Ratio of Apprentice to Journeyperson: 1 to 1, 1 to 4)

### Pointer, Waterproofer, Caulker, Sandblaster, Steamblaster - First Year

Effective Period: 7/1/2018 - 6/30/2019

Wage Rate per Hour: \$25.89

Supplemental Benefit Rate per Hour: \$13.64

#### Pointer, Waterproofer, Caulker, Sandblaster, Steamblaster - Second Year

Effective Period: 7/1/2018 - 6/30/2019

Wage Rate per Hour: \$28.97

Supplemental Benefit Rate per Hour: \$18.15

#### Pointer, Waterproofer, Caulker, Sandblaster, Steamblaster - Third Year

Effective Period: 7/1/2018 - 6/30/2019

Wage Rate per Hour: \$34.12

Supplemental Benefit Rate per Hour: \$20.90

#### Pointer, Waterproofer, Caulker, Sandblaster, Steamblaster - Fourth Year

Effective Period: 7/1/2018 - 6/30/2019

Wage Rate per Hour: \$41.33

Supplemental Benefit Rate per Hour: \$21.60

(Bricklayer District Council)

#### **ROOFER**

(Ratio of Apprentice to Journeyperson: 1 to 1, 1 to 2)

#### Roofer - First Year

Effective Period: 7/1/2018 - 6/30/2019

Wage Rate Per Hour: 35% of Journeyperson's Rate

Supplemental Rate Per Hour: 20% of Journeyperson's Rate

#### Roofer - Second Year

Effective Period: 7/1/2018 - 6/30/2019

Wage and Supplemental Rate Per Hour: 50% of Journeyperson's Rate

#### Roofer - Third Year

Effective Period: 7/1/2018 - 6/30/2019

Wage and Supplemental Rate Per Hour: 60% of Journeyperson's Rate

#### **Roofer - Fourth Year**

Effective Period: 7/1/2018 - 6/30/2019

Wage and Supplemental Rate Per Hour: 75% of Journeyperson's Rate

(Local #8)

#### SHEET METAL WORKER

(Ratio of Apprentice to Journeyperson: 1 to 1, 1 to 3)

#### **Sheet Metal Worker (0-6 Months)**

Effective Period: 7/1/2018 - 6/30/2019

Wage Rate Per Hour: 25% of Journeyperson's rate

Supplemental Rate Per Hour: \$6.45

#### Sheet Metal Worker (7-18 Months)

Effective Period: 7/1/2018 - 6/30/2019

Wage Rate Per Hour: 35% of Journeyperson's rate

Supplemental Rate Per Hour: \$18.07

#### **Sheet Metal Worker (19-30 Months)**

PUBLISH DATE: 7/1/2018 EFFECTIVE PERIOD: JULY 1, 2018 THROUGH JUNE 30, 2019 Page 29 of 35

Effective Period: 7/1/2018 - 6/30/2019

Wage Rate Per Hour: 45% of Journeyperson's rate

Supplemental Rate Per Hour: \$24.76

#### **Sheet Metal Worker (31-36 Months)**

Effective Period: 7/1/2018 - 6/30/2019

Wage Rate Per Hour: 55% of Journeyperson's rate

Supplemental Rate Per Hour: \$29.17

#### Sheet Metal Worker (37-42 Months)

Effective Period: 7/1/2018 - 6/30/2019

Wage Rate Per Hour: 55% of Journeyperson's rate

Supplemental Rate Per Hour: \$29.17

#### Sheet Metal Worker (43-48 Months)

Effective Period: 7/1/2018 - 6/30/2019

Wage Rate Per Hour: 70% of Journeyperson's rate

Supplemental Rate Per Hour: \$35.85

#### **Sheet Metal Worker (49-54 Months)**

Effective Period: 7/1/2018 - 6/30/2019

Wage Rate Per Hour: 70% of Journeyperson's rate

Supplemental Rate Per Hour: \$35.85

#### **Sheet Metal Worker (55-60 Months)**

Effective Period: 7/1/2018 - 6/30/2019

Wage Rate Per Hour: 80% of Journeyperson's rate

Supplemental Rate Per Hour: \$40.30

(Local #28)

#### SIGN ERECTOR

(Ratio of Apprentice to Journeyperson: 1 to 1, 1 to 4)

#### <u> Sign Erector - First Year: 1st Six Months</u>

Effective Period: 7/1/2018 - 6/30/2019

Wage Rate Per Hour: 35% of Journeyperson's rate

Supplemental Rate Per Hour: \$15.28

PUBLISH DATE: 7/1/2018 EFFECTIVE PERIOD: JULY 1, 2018 THROUGH JUNE 30, 2019 Page 30 of 35

#### Sign Erector - First Year: 2nd Six Months

Effective Period: 7/1/2018 - 6/30/2019

Wage Rate Per Hour: 40% of Journeyperson's rate

Supplemental Rate Per Hour: \$17.33

#### Sign Erector - Second Year: 1st Six Months

Effective Period: 7/1/2018 - 6/30/2019

Wage Rate Per Hour: 45% of Journeyperson's rate

Supplemental Rate Per Hour: \$19.38

#### Sign Erector - Second Year: 2nd Six Months

Effective Period: 7/1/2018 - 6/30/2019

Wage Rate Per Hour: 50% of Journeyperson's rate

Supplemental Rate Per Hour: \$21.45

#### Sign Erector - Third Year: 1st Six Months

Effective Period: 7/1/2018 - 6/30/2019

Wage Rate Per Hour: 55% of Journeyperson's rate

Supplemental Rate Per Hour: \$28.98

#### Sign Erector - Third Year: 2nd Six Months

Effective Period: 7/1/2018 - 6/30/2019

Wage Rate Per Hour: 60% of Journeyperson's rate

Supplemental Rate Per Hour: \$31.53

#### Sign Erector - Fourth Year: 1st Six Months

Effective Period: 7/1/2018 - 6/30/2019

Wage Rate Per Hour: 65% of Journeyperson's rate

Supplemental Rate Per Hour: \$34.80

#### Sign Erector - Fourth Year: 2nd Six Months

Effective Period: 7/1/2018 - 6/30/2019

Wage Rate Per Hour: 70% of Journeyperson's rate

Supplemental Rate Per Hour: \$37.43

#### Sign Erector - Fifth Year

Effective Period: 7/1/2018 - 6/30/2019

Wage Rate Per Hour: 75% of Journeyperson's rate

Supplemental Rate Per Hour: \$40.03

#### Sign Erector - Sixth Year

Effective Period: 7/1/2018 - 6/30/2019

PUBLISH DATE: 7/1/2018 EFFECTIVE PERIOD: JULY 1, 2018 THROUGH JUNE 30, 2019 Page 31 of 35

Wage Rate Per Hour: 80% of Journeyperson's rate Supplemental Rate Per Hour: \$42.63

(Local #137)

#### **STEAMFITTER**

(Ratio of Apprentice to Journeyperson: 1 to 1, 1 to 3)

#### Steamfitter - First Year

Effective Period: 7/1/2018 - 6/30/2019

Wage Rate and Supplemental Per Hour: 40% of Journeyperson's rate

#### Steamfitter - Second Year

Effective Period: 7/1/2018 - 6/30/2019

Wage Rate and Supplemental Rate Per Hour: 50% of Journeyperson's rate.

#### Steamfitter - Third Year

Effective Period: 7/1/2018 - 6/30/2019

Wage Rate and Supplemental Rate per Hour: 65% of Journeyperson's rate.

#### Steamfitter - Fourth Year

Effective Period: 7/1/2018 - 6/30/2019

Wage Rate and Supplemental Rate Per Hour: 80% of Journeyperson's rate.

#### Steamfitter - Fifth Year

Effective Period: 7/1/2018 - 6/30/2019

Wage Rate and Supplemental Rate Per Hour: 85% of Journeyperson's rate.

(Local #638)

#### **STONE MASON - SETTER**

(Ratio Apprentice of Journeyperson: 1 to 1, 1 to 2)

#### Stone Mason - Setters - First 750 Hours

Effective Period: 7/1/2018 - 6/30/2019

Wage and Supplemental Rate Per Hour: 50% of Journeyperson's rate

#### Stone Mason - Setters - Second 750 Hours

Effective Period: 7/1/2018 - 6/30/2019

Wage Rate Per Hour: 60% of Journeyperson's rate

Supplemental Rate Per Hour: 50% of Journeyperson's rate

#### Stone Mason - Setters - Third 750 Hours

Effective Period: 7/1/2018 - 6/30/2019

Wage Rate Per Hour: 70% of Journeyperson's rate

Supplemental Rate Per Hour: 50% of Journeyperson's rate

#### Stone Mason - Setters - Fourth 750 Hours

Effective Period: 7/1/2018 - 6/30/2019

Wage Rate Per Hour: 80% of Journeyperson's rate

Supplemental Rate Per Hour: 50% of Journeyperson's rate

#### Stone Mason - Setters - Fifth 750 Hours

Effective Period: 7/1/2018 - 6/30/2019

Wage Rate Per Hour: 90% of Journeyperson's rate

Supplemental Rate Per Hour: 50% of Journeyperson's rate

#### <u>Stone Mason - Setters - Sixth 750 Hours</u>

Effective Period: 7/1/2018 - 6/30/2019

Wage Rate Per Hour: 100% of Journeyperson's rate Supplemental Rate Per Hour: 50% of Journeyperson's rate

(Bricklayers District Council)

#### **TAPER**

(Ratio of Apprentice to Journeyperson: 1 to 1, 1 to 4)

#### **Drywall Taper - First Year**

Effective Period: 7/1/2018 - 6/30/2019

Wage and Supplemental Rate Per Hour: 40% of Journeyperson's rate

PUBLISH DATE: 7/1/2018 EFFECTIVE PERIOD: JULY 1, 2018 THROUGH JUNE 30, 2019 Page 33 of 35

#### **Drywall Taper - Second Year**

Effective Period: 7/1/2018 - 6/30/2019

Wage and Supplemental Rate Per Hour: 60% of Journeyperson's rate

#### **Drywall Taper - Third Year**

Effective Period: 7/1/2018 - 6/30/2019

Wage and Supplemental Rate Per Hour: 80% of Journeyperson's rate

(Local #1974)

#### **TILE LAYER - SETTER**

(Ratio of Apprentice to Journeyperson: 1 to 1, 1 to 4)

#### <u>Tile Layer - Setter - First 750 Hours</u>

Effective Period: 7/1/2018 - 6/30/2019

Wage and Supplemental Rate Per Hour: 50% of Journeyperson's rate

#### Tile Layer - Setter - Second 750 Hours

Effective Period: 7/1/2018 - 6/30/2019

Wage and Supplemental Rate Per Hour: 55% of Journeyperson's rate

#### Tile Layer - Setter - Third 750 Hours

Effective Period: 7/1/2018 - 6/30/2019

Wage and Supplemental Rate Per Hour: 65% of Journeyperson's rate

#### Tile Layer - Setter - Fourth 750 Hours

Effective Period: 7/1/2018 - 6/30/2019

Wage and Supplemental Rate Per Hour: 75% of Journeyperson's rate

#### <u>Tile Layer - Setter - Fifth 750 Hours</u>

Effective Period: 7/1/2018 - 6/30/2019

Wage and Supplemental Rate Per Hour: 85% of Journeyperson's rate

#### <u>Tile Layer - Setter - Sixth 750 Hours</u>

Effective Period: 7/1/2018 - 6/30/2019

Wage and Supplemental Rate Per Hour: 95% of Journeyperson's rate

PUBLISH DATE: 7/1/2018 EFFECTIVE PERIOD: JULY 1, 2018 THROUGH JUNE 30, 2019 Page 34 of 35

(Local #7)

#### **TIMBERPERSON**

(Ratio of Apprentice to Journeyperson: 1 to 1, 1 to 6)

#### <u>Timberperson - First Year</u>

Effective Period: 7/1/2018 - 6/30/2019

Wage Rate Per Hour: 40% of Journeyperson's rate

Supplemental Rate Per Hour: \$33.19

#### <u>Timberperson - Second Year</u>

Effective Period: 7/1/2018 - 6/30/2019

Wage Rate Per Hour: 50% of Journeyperson's rate

Supplemental Rate Per Hour: \$33.19

#### **Timberperson - Third Year**

Effective Period: 7/1/2018 - 6/30/2019

Wage Rate Per Hour: 65% of Journeyperson's rate

Supplemental Rate Per Hour: \$33.19

#### **Timberperson - Fourth Year**

Effective Period: 7/1/2018 - 6/30/2019

Wage Rate Per Hour: 80% of Journeyperson's rate

Supplemental Rate Per Hour: \$33.19

(Local #1536)



# THE CITY OF NEW YORK OFFICE OF THE COMPTROLLER 1 CENTRE STREET ROOM 1120 NEW YORK, N.Y. 10007-2341

TELEPHONE: (212) 669-3622 FAX NUMBER: (212) 669-8499

ALAN G. HEVESI COMPTROLLER

#### MEMORANDUM

November 6, 2000

To

Agency Chief Contracting Officers

From:

Leonard A. Mancusi

2 (a) your

Re:

Security at Construction Sites

Prior to the enactment of Administrative Code §6-109, security guards on construction sites were not subject to prevailing wages. Security guards under the New York State labor law are covered under §230 which provides that prevailing wages are to be paid for security guards in existing buildings. §6-109 of the Administrative Code which was enacted in 1996 closed this loophole by including all security guards working pursuant to a city contract as a prevailing wage trade.

Although some construction contract boilerplate language has been amended to include §6-109, sub-contractors performing security services have advised us that they were not aware of this provision and, since traditionally, security guards were not a covered trade on construction sites, and they were not advised by a prime contractor that they would have to pay prevailing wages, they have not been doing so.

To avoid the possibility of issuing stop payments against prime contractors for the failure of their security service sub-contractors to pay

prevailing wages, we suggest that you write to all your existing security guard sub-contractors and their primes and in the future, upon approval of a security guard sub-contractor, advise the contractors of their obligation to pay prevailing wages under §6-109 of the Administrative Code.

As always, your cooperation is appreciated.

LAM:er acco.security at sites



#### INFRASTRUCTURE DIVISION BUREAU OF DESIGN

#### **VOLUME 2 OF 3**

PROJECT ID: BED-778A

INSTALLATION OF TRUNK AND DISTRIBUTION WATER MAINS, COMBINED SEWER REPLACEMENT AND APPURTENANCES

IN ATLANTIC AVENUE
BETWEEN CARLTON AVENUE AND S. OXFORD STREET

TOGETHER WITH ALL WORK INCIDENTAL THERETO

BOROUGH OF BROOKLYN CITY OF NEW YORK

DIFAZIO INFRASTPUCTURE/DIFAZIO TADUST	Contractor
Dated July 18th	, 20 <u>19</u>
APPROVED AS TO FORM CERTIFIED AS TO LEGAL AUTHORITY	Acting Corporation Counsel (1) 3/22/19
	Acting Corporation Counsel
Dated Mach 22	



# THE CITY OF NEW YORK DEPARTMENT OF DESIGN AND CONSTRUCTION DIVISION OF INFRASTRUCTURE

30-30 THOMSON AVENUE LONG ISLAND CITY, NEW YORK 11101-3045 TELEPHONE (718) 391-1000 WEBSITE www1.nyc.gov/site/ddc/index.page

**VOLUME 3 OF 3** 

SCHEDULE A
SPECIFICATIONS AND
REVISIONS TO STANDARD SPECIFICATIONS

FOR FURNISHING ALL LABOR AND MATERIALS NECESSARY AND REQUIRED FOR:

**PROJECT ID: BED-778A** 

INSTALLATION OF TRUNK AND DISTRIBUTION WATER MAINS, COMBINED SEWER REPLACEMENT AND APPURTENANCES

IN ATLANTIC AVENUE
BETWEEN CARLTON AVENUE AND S. OXFORD STREET

TOGETHER WITH ALL WORK INCIDENTAL THERETO

BOROUGH OF BROOKLYN CITY OF NEW YORK



FOR THE DEPARTMENT OF ENVIRONMENTAL PROTECTION PREPARED BY IN-HOUSE DESIGN

**APRIL 29, 2019** 

## **VOLUME 3 OF 3**

## TABLE OF CONTENTS

<b>SECTION</b>	<b>DESCRIPTION</b>	<u>PAGES</u>
SPECIFICATION	S AND STANDARDS OF NEW YORK CITY	1 OF 2 AND 2 OF 2
SCHEDULE A	GENERAL CONDITIONS TO CONSTRUCTION CONTRACT	SA-1 to SA-14
R - PAGES	REVISIONS TO STANDARD SPECIFICATIONS	R-1 to R-2
SW - PAGES	SEWER AND WATER MAIN SPECIFICATIONS	SW-1 to SW-12
EP7 – PAGES	GAS COST SHARING (EP-7) STANDARD SPECIFICATIONS	EP7-1 to EP7-28B
UI – PAGES	SECTION UI	UI-1 to UI-37

(NO TEXT ON THIS PAGE)

#### SPECIFICATIONS AND STANDARDS OF NEW YORK CITY

The following New York City Department of Transportation (NYCDOT) reference documents are available online at: <a href="http://www1.nyc.gov/site/ddc/resources/publications.page">http://www1.nyc.gov/site/ddc/resources/publications.page</a> or for purchase between 9:00 A.M. and 3:00 P.M., Bid Window, at 55 Water St., Ground Floor, NYC, N.Y. 10041. Tel. (212) 839-9435.

- 1. NYCDOT Standard Highway Specifications, August 1, 2015
- 2. NYCDOT Standard Highway Details of Construction, July 1, 2010
- 3. NYCDOT Division of Street Lighting Specifications
- 4. NYCDOT Division of Street Lighting Standard Drawings
- 5. NYCDOT Standard Specifications for Traffic Signals
- 6. NYCDOT Standard Drawings for Traffic Signals

The following reference documents for New York City Department of Environmental Protection (NYCDEP) are available online at: <a href="http://www1.nyc.gov/site/ddc/resources/publications.page">http://www1.nyc.gov/site/ddc/resources/publications.page</a> or for pick up between 8:00 A.M. and 4:00 P.M. at 30-30 Thomson Avenue, 3rd Floor, Division of Infrastructure, Long Island City, N.Y. 11101.

Contact: Mr. Nader Soliman, Tel. (718) 391-1179

- 1. NYCDEP Standard Sewer and Water Main Specifications, July 1, 2014
- 2. NYCDEP Instructions for Concrete Specifications, Jan. 92
- 3. NYCDEP General Specification 11-Concrete, November 1991
- 4. NYCDEP Sewer Design Standards, (September 2007) Revised August 2018

The following reference documents for New York City Department of Environmental Protection (NYCDEP) are available online at: <a href="http://www1.nyc.gov/site/ddc/resources/publications.page">http://www1.nyc.gov/site/ddc/resources/publications.page</a> or for pick up between 8:00 A.M. and 4:00 P.M. at 30-30 Thomson Avenue, 3rd Floor, Division of Infrastructure, Long Island City, N.Y. 11101.

Contact: Mr. Robert Kuhlmann, Tel. (718) 391-2145

- 1. NYCDEP Water Main Standard Drawings, November 2010
- 2. Specifications for Trunk Main Work, July 2014
- 3. Standard Design and Guidelines for Green Infrastructure Practices, latest version, available only online at: <a href="http://www.nyc.gov/html/dep/html/stormwater/green">http://www.nyc.gov/html/dep/html/stormwater/green</a> infrastructure standards.shtml

Water main work material specifications are available at the Department of Environmental Protection, 59-17 Junction Boulevard, 3rd Floor Low-Rise Building, Flushing, N.Y. 11373-5108.

Contact: Mr. Tarlock Sahansra, P.E., Tel. (718) 595-5302

E-mail: TSAHANSRA@DEP.NYC.GOV

Standard Specifications and Drawings for New York City Fire Department Communications facilities of New York City are available online at <a href="https://www1.nyc.gov/assets/fdny/downloads/pdf/about/fdny-plant-operations-standard-drawings-specifications.pdf">https://www1.nyc.gov/assets/fdny/downloads/pdf/about/fdny-plant-operations-standard-drawings-specifications.pdf</a> or for pick up from the FDNY Facilities Management Bureau, Plant Operations Engineering, 316 Sgt. Beers Avenue Cluster 1 Box 16, Fort Totten, N.Y. 11359. Contact: Mr. Ed Durkin, Tel. (718) 281-3933

Tree Planting Standards of the City of New York Parks & Recreation are available at the following Department of Parks & Recreation website:

http://www.nycgovparks.org/pagefiles/53/Tree-Planting-Standards.pdf

#### **SPECIFICATIONS AND STANDARDS OF PRIVATE UTILITIES**

The Following reference document for Private Utility Work is available for pick up between 8:30 A.M. and 4:00 P.M. at 30-30 Thomson Avenue, First Floor Bid Procurement Room, L.I.C., N.Y. 11101.

1. CET SPECIFICATIONS AND SKETCHES dated November 2010.

Project ID.: BED-778A

#### **SCHEDULE A**

# (GENERAL CONDITIONS TO CONSTRUCTION CONTRACT (INCLUDING GENERAL CONDITIONS RELATED TO ARTICLE 22 – INSURANCE) PART I. REQUIRED INFORMATION

INFORMATION FOR BIDDERS SECTION 26	Required provided the TOTAL BID PRICE set forth on the Bid Form is
BID SECURITY	\$1,000,000. or more.
The Contractor shall obtain a bid security in the	Certified Check: 2% of Bid Amount
amount indicated to the right.	or Bond: 10% of Bid Amount
INFORMATION FOR BIDDERS SECTION 26	Required for contracts in the amount of
PERFORMANCE AND PAYMENT BONDS	\$1,000,000 or more.
The Contractor shall obtain performance and	Performance Security and Payment
payment bonds in the amount indicated to the	Security shall each be in an amount
right. INFORMATION FOR BIDDERS	equal to 100% of the Contract Price.
DEPARTMENT OF DESIGN AND CONSTRUCTION SAFETY REQUIREMENTS	■ Project Safety Representative
	■ Dedicated, full-time Project Safety
The Contractor shall provide the safety personnel	Manager
as indicated to the right.  CONTRACT ARTICLE 14	
DATE FOR SUBSTANTIAL COMPLETION	
	See Page SA-4
The Contractor shall substantially complete the	occ rage on-4
<b>Work</b> in the number of calendar days indicated to the right.	
CONTRACT ARTICLE 15	
LIQUIDATED DAMAGES	
If the Contractor fails to substantially complete the	#0.500.00 for a state of the st
Work within the time fixed for substantial	\$ <u>2,500.00</u> for each consecutive calendar day over substantial
completion plus authorized time extensions or if	completion time
the Contractor, in the sole determination of the	Completion time
Commissioner, has abandoned the Work, the	
Contractor shall pay to the City the amount indicated to the right.	·
CONTRACT ARTICLE 17.	
SUB-CONTRACTOR	Not to exceed <u>35</u> % of the <b>Contract</b>
The Contractor shall not make subcontracts	price
totaling an amount more than the percentage of	
the total Contract price indicated to the right.	

	_
CONTRACT ARTICLE 21. RETAINAGE	
The Commissioner shall deduct and retain until	5 % of the value of the <b>Work</b>
the substantial completion of the <b>Work</b> the percent	
value of the <b>Work</b> indicated to the right.	
CONTRACT ARTICLE 22.	Construction CA 5 through CA 40
(Per Directions Below)	See pages SA-5 through SA-13
CONTRACT ARTICLE 24.	
DEPOSIT GUARANTEE	
As security for the faithful performance of its	40/ 25 0 2 24 22 24 22 24
obligations, the Contractor, upon filing its	1% of Contract price
requisition for payment on Substantial	
Completion, shall deposit with the Commissioner	
a sum equal to the percentage of the Contract	
price indicated to the right.	· ·
CONTRACT ARTICLE 24. PERIOD OF GUARANTEE	Fightoon (19) Months evaluating
PERIOD OF GUARANTEE	Eighteen (18) Months, excluding Trees
Periods of maintenance and guarantee other than	Trees
the period set forth in Article 24.1 are indicated to	Twenty-four (24) Months for Tree Planting
the right.	
CONTRACT ARTICLE 74.	
STATEMENT OF WORK	
The Contractor shall furnish all labor and	Addenda, numbered:
materials and perform all Work in strict	(3)
accordance with the Contract Drawings,	
Specifications, and all Addenda thereto, as	
shown in the column to the right.	
CONTRACT ARTICLE 75.	
COMPENSATION TO BE PAID TO CONTRACTOR	Amount for which the Contract was
The City shall pay and the Contractor shall accept	Awarded:
in full consideration for the performance of the	
Contract, subject to additions and deductions as	eight million eighthundred eighty-eighthousand
provided herein, the total sum <b>shown in the</b>	eight hundred eighty- eighty-eight dollars and eighty-eight cents Dollars
column to the right, being the amount at which	different eighty eight cents Dollars
the Contract was awarded to the Contractor at a	016 000 00
public letting thereof, based upon the Contractor's	(\$ \$, \$8\$, \$8\$. 88
bid for the <b>Contract</b> .	ţ
CONTRACT ARTICLE 79.	
PARTICIPATION BY MINORITY-OWNED AND	See M/WBE Utilization Plan in the Bid
WOMEN-OWNED BUSINESS ENTERPRISES IN CITY	Booklet
PROCUREMENT	

## STANDARD HIGHWAY SPECIFICATIONS SECTION 6.40 LIQUIDATED DAMAGES FOR ENGINEER'S FIELD OFFICE

If the Contractor fails to satisfactorily provide the field office and all equipment specified in **Section 6.40 - Engineer's Field Office**, and/or if a cited deficiency exceed seventy two (72) hours after notice from the Engineer in writing, or is permitted to recur, liquidated damages will be assessed in the amount specified herein for each subsequent calendar day or part thereof that a cited deficiency resulting in nonpayment, as described in **Section 6.40.5**, is not corrected.

\$ <u>500.00</u> for each calendar day of deficiency

# STANDARD HIGHWAY SPECIFICATIONS SECTION 6.70 LIQUIDATED DAMAGES FOR MAINTENANCE AND PROTECTION OF TRAFFIC

- \$ <u>250.00</u> for each instance of failure to comply with the Maintenance and Protection of Traffic requirements within three (3) hours after written notice from the Engineer.
- \$ 500.00 for each and every hour of failing to open the entire width of roadway to traffic the morning following a night/weekend work operation.

# STANDARD HIGHWAY SPECIFICATIONS SECTION 7.13 LIQUIDATED DAMAGES FOR MAINTENANCE OF SITE

If the Contractor fails to comply, within three (3) consecutive hours after written notice from the Engineer, with the requirements of **Section 7.13** - **Maintenance of Site**, the Contractor shall pay to the City of New York, until such notice has been complied with or rescinded, the sum specified above per calendar day, for each instance of such failure, as liquidated damages and not as a penalty, for such default.

\$ 500.00 for each calendar day, for each occurrence

#### Date for Substantial Completion (Reference: Article 14)

The Contractor shall substantially complete the Work within the Final Contract Duration determined in accordance with the terms and conditions set forth herein.

The Base Contract Duration for this project is \_\_\_\_\_\_consecutive calendar days ("ccds").

The Final Contract Duration shall be the Base Contract Duration when a check mark is indicated before the word "NO", below, and shall be the Base Contract Duration adjusted by the table set forth below when a check mark is indicated before the word "YES", below.

- 1	VEC	NC
<b>1</b> /	V L C	NII '
V	152	110
<u> </u>		

When the Final Contract Duration is indicated above to be adjusted by the table below, the table may increase the Base Contract Duration depending on the date of scheduled substantial completion to avoid a scheduled substantial completion of the Work during the winter months. The date of scheduled substantial completion shall be determined by adding the Base Contract Duration to the date specified to commence work in the written Notice to Proceed. The Final Contract Duration shall then be determined as follows:

- (a) Find the row that corresponds to the month of substantial completion based on the Base Contract Duration added to the date specified to commence work in the written Notice to Proceed.
- (b) Find the number of days to be added to the Base Contract Duration in the table below. Add that number of days to the Base Contract Duration to obtain the Final Contract Duration in consecutive calendar days.

Month of Substantial Completion based on the Base Contract Duration	Number of Days of adjustment	
January	150	
February	120	
March	90	
April	60	
May	30	
June	0	
July	0	
August	0	
September	0	
October	0	
November – December 15	0	
December 16 – December 31	180	

In addition, should Item No. 9.30, "Storm Water Pollution Prevention," exist in the Contract and the required Storm Water Pollution Prevention Plan (SWPPP) does not conform to NYSDEC's recommended Standards, an additional 60 ccd shall be added to the above Final Contract Duration.

#### (GENERAL CONDITIONS RELATING TO ARTICLE 22 – INSURANCE)

#### PART II. TYPES OF INSURANCE, MINIMUM LIMITS AND SPECIAL CONDITIONS

<u>Note</u>: All certificate(s) of insurance submitted pursuant to Contract Article 22.3. 3 must be accompanied by a Certification by Broker consistent with Part III below and include the following information:

- For each insurance policy, the name and NAIC number of issuing company, number of policy, and effective dates;
- Policy limits consistent with the requirements listed below;
- Additional insureds or loss payees consistent with the requirements listed below;
   and
- The number assigned to the Contract by the City (in the "Description of Operations" field).

Insurance indicated by a blackened box (■) or by X in a □ to left will be required under this contract

Types of Insurance (per Article 22 in its entirety, including listed paragraph)	Minimum Limits and Special Conditions
	The minimum limits shall be \$ 3,000,000 per occurrence and \$ 6,000,000 per project aggregate applicable to this <b>Contract.</b>
■ Commercial General Liability Art. 22.1.1	Additional Insureds:  1. City of New York, including its officials and employees, with coverage at least as broad as ISO Form CG 20 10 and CG 20 37,  2. All person(s) or organization(s), if any, that Article 22.1.1(b) of the Contract requires to be named as Additional Insured(s), with coverage at least as broad as ISO Form CG 20 26. The Additional Insured endorsement shall either specify the entity's name, if known, or the entity's title (e.g., Project Manager),  3. National Grid.

		Workers' Compensation, Employers' Liability, and Disability Benefits Insurance: Statutory per New York State law without regard to jurisdiction.
<ul> <li>■ Workers' Compensation</li> <li>■ Disability Benefits Insurance</li> <li>■ Employers' Liability</li> <li>□ Jones Act</li> </ul>	Art. 22.1.2 Art. 22.1.2 Art. 22.1.2 Art. 22.1.3	Note: The following forms are acceptable: (1) New York State Workers' Compensation Board Form No. C-105.2, (2) State Insurance Fund Form No. U-26.3, (3) New York State Workers' Compensation Board Form No. DB-120.1 and (4) Request for WC/DB Exemption Form No. CE-200. The City will not accept an ACORD form as proof of Workers' Compensation or Disability Insurance.
☐ U.S. Longshoremen's and Hard Compensation Act	bor Workers Art. 22.1.3	Jones Act and U.S. Longshoremen's and Harbor Workers' Compensation Act: Statutory per U.S. Law.
		□ Additional Requirements:  (1) NYCTA "OUTSIDE CONTRACT" INSURANCE REQUIREMENTS: Workers' Compensation Insurance (including Employer's Liability Insurance) with limits of not less than \$2,000,000, which limit may be met by a combination of primary and excess insurance meeting the statutory limits of New York State.  (2) Two (2) certificates of such insurance shall be furnished to the Director, Risk Management, MTA Risk and Insurance Management Standards, Enforcement and Claims Unit, 2 Broadway, 21st Floor, New York, NY 10004.

		☐ Required: 100% of total bid amount		
		☐ Required: 100 % of total bid amount for		
		Item(s):		
□ Builders' Risk	Art. 22.1.4	of a new building or gut renovation work, the <b>Contractor</b> may provide an installation floater in lieu of Builders Risk insurance.  Note: Builders Risk Insurance may terminate upon <b>Substantial Completion</b> of		
		If the <b>Work</b> does not involve construction of a new building or gut renovation work, the <b>Contractor</b> may provide an installation floater in lieu of Builders Risk insurance.		
		Note: Builders Risk Insurance may terminate upon <b>Substantial Completion</b> of the <b>Work</b> in its entirety.		
■ Commercial Auto Liability Art. 22		\$ 2,000,000 per accident combined single limit		
	Art. 22.1.5	If vehicles are used for transporting hazardous materials, the <b>Contractor</b> shall provide pollution liability broadened coverage for covered vehicles (endorsement CA 99 48) as well as proof of MCS 90		
		Additional Insureds:		
		\$ 5,000,000 per conurrence		
		\$ <u>5,000,000</u> per occurrence \$ <u>5,000,000</u> aggregate		
□Contractors Pollution Liability	Art. 22.1.6	Additional Insureds: 1. City of New York, including its officials and employees, and 2		

☐ Marine Protection and Indemnity Art. 22.1.7(a)	\$each occurrence \$aggregate  Additional Insureds: 1. City of New York, including its officials and employees, and 2 3
☐ Hull and Machinery Insurance Art. 22.1.7(b)	\$per occurrence \$aggregate  Additional Insureds:  1. City of New York, including its officials and employees, and  2  3
☐ Marine Pollution Liability Art. 22.1.7	\$\frac{1,000,000}{1,000,000}\$ per occurrence \$\frac{1,000,000}{2,000}\$ aggregate  Additional Insureds:  1. City of New York, including its officials and employees, and  2.  3.

#### [OTHER]

Art. 22.1.8

☐ Railroad Protection Liability Policy

(ISO-RIMA or equivalent form) approved by Permittor covering the work to be performed at the designated site and affording protection for damages arising out of bodily injury or death, physical damage to or destruction of property, including damage to the Insured's own property and conforming to the following:

- Policy Endorsement CG 28 31 Pollution Exclusion Amendment is required to be endorsed onto the policy when environmental-related work and/or exposures exist.
- Indicate the Name and address of the Contractor to perform the work, the Contract # and the name of the railroad property where the work is being performed and the Agency Permit.
- Evidence of Railroad Protective Liability Insurance, must be provided in the form of the Original Policy. A detailed Insurance Binder (ACORD or Manuscript Form) will be accepted pending issuance of the Original Policy, which must be provided within 30 days of the Binder Approval.

- \$ <u>2,000,000</u> per occurrence
- \$ <u>6,000,000</u> annual aggregate

#### Named Insureds:

1. the City of New York (as Owner) and all other indemnified parties.

[OTHER] Art. 22.1.8

#### ■ Professional Liability

- A. The Contractor's Professional Engineer shall maintain and submit evidence of Professional Liability Insurance in the minimum amount of \$1,000,000 per claim. The policy or policies shall include an endorsement to cover the liability assumed by the Contractor under this Contract arising out of the negligent performance of professional services or caused by an error, omission or negligent act of the Contractor's Professional Engineer or anyone employed by the Contractor's Professional Engineer.
- B. Claims-made policies will be accepted for Professional Liability Insurance. All such policies shall have an extended reporting period option or automatic coverage of not less than two (2) years. If available as an option, the Contractor's Professional Engineer shall purchase extended reporting period coverage effective on cancellation or termination of such insurance unless a new policy is secured with a retroactive date, including at least the last policy year.

[OTHER]	Art. 22.1.8	Fire insurance, extended coverage
■ Engineer's Field Office	e de la composition br>La composition de la br>La composition de la composition della comp	and vandalism, malicious mischief and burglary, and theft insurance
Section 6.40, Standard Highway Specifications		coverage in the amount of \$40,000
[OTHER]	Art. 22.1.8	
☐ The Following Additional Insurance	Must Be Provid	ded:
Umbrella/Excess Liability Insurance - The Contractor shall provide Umbrella/Excess Liability Insurance in the minimum amount of \$10,000,000 per Occurrence and \$10,000,000 in Aggregate. The policy terms and condition should be at least as broad as the underlying policies. The underlying policies should comply with the insurance provision as outlined by the contract. Defense cost should be in addition to the limit of liability. The City of New York, including its officials and employees, should be included as additional insured as respects to the noted project.		

Per Article 22.2.5 of the Standard Construction Contract: The Contractor may satisfy its insurance obligations as defined in this Schedule A through primary policies or a combination of primary and excess/umbrella policies, so long as all policies provide the scope of coverage required herein.

**SA-10** 

### SCHEDULE A (GENERAL CONDITIONS TO CONSTRUCTION CONTRACT) (GENERAL CONDITIONS RELATING TO ARTICLE 22 – INSURANCE)

#### PART III. CERTIFICATES OF INSURANCE

All certificates of insurance (except certificates of insurance solely evidencing Workers' Compensation Insurance, Employer's Liability Insurance, and/or Disability Benefits Insurance) must be accompanied by one of the following:

(1) the Certification by Insurance Broker or Agent on the following page setting forth the required information and signatures;

-- OR --

(2) copies of all policies as certified by an authorized representative of the issuing insurance carrier that are referenced in such certificate of insurance. If any policy is not available at the time of submission, certified binders may be submitted until such time as the policy is available, at which time a certified copy of the policy shall be submitted.

### CITY OF NEW YORK CERTIFICATION BY INSURANCE BROKER OR AGENT

The undersigned insurance broker represents to the City of New York that the attached Certificate of Insurance is accurate in all material respects.

	[Name of broker or agent (typewritten)]
	[Address of broker or agent (typewritten)]
	[Email address of broker or agent (typewritten)]
	[Phone number/Fax number of broker or agent (typewritten)]
	[Signature of authorized official, broker, or agent]
	[Name and title of authorized official, broker, or agent (typewritten)]
State of	)
County of	) ss.: )
Sworn to before m	e this day of, 20
NOTARY PUBLIC	FOR THE STATE OF

#### **SCHEDULE A**

#### (GENERAL CONDITIONS TO CONSTRUCTION CONTRACT)

#### PART IV. ADDRESS OF COMMISSIONER

Wherever reference is made in Article 7 or Article 22 to documents to be sent to the **Commissioner** (e.g., notices, filings, or submissions), such documents shall be sent to the address set forth below or, in the absence of such address, to the **Commissioner's** address as provided elsewhere in this **Contract**.

DDC Director, Insurance Risk Manager
30 – 30 Thomson Avenue, 4th Floor (IDCNY Building)
Long Island City, NY 11101

(NO FURTHER TEXT ON THIS PAGE)

(NO TEXT ON THIS PAGE)

R - PAGES

### REVISIONS TO STANDARD SPECIFICATIONS

#### **NOTICE**

The Specification Bulletin(s) ("SB(s)") referenced in this Section (R-Pages) may consist of revisions to the following Standard Specifications:

- New York City Department of Transportation ("NYC DOT") Standard Highway Specifications, dated 8/1/2015;
- New York City Department of Environmental Protection ("NYC DEP") Standard Sewer and Water Main Specifications, dated 7/1/2014; and
- NYC DEP Specifications for Trunk Main Work, dated 7/2014.

The SB(s) modify and supersede portions of the applicable Standard Specifications. The provisions contained in this Contract's I-Pages, S-Pages and SW-Pages may further modify the applicable Standard Specifications.

The following SB(s) are included as part of this contract:

- SB 16-001 REVISIONS TO THE NYC DOT STANDARD HIGHWAY SPECIFICATIONS.
- SB 16-002 REVISIONS TO THE NYC DEP STANDARD SEWER AND WATER MAIN SPECIFICATIONS.
- SB 17-001 UV CURED-IN-PLACE-PIPE (CIPP) LINING METHOD
- SB 17-002 SUPERSEDED BY SB 18-001
- SB 17-003 ENGINEERS FIELD OFFICE
- SB 17-004 FIRE DEPARTMENT FACILITIES
- SB 17-005 DIGITAL PHOTOGRAPHS
- SB 17-006 RECORDS OF SUBSURFACE STRUCTURES
- SB 17-007 MOBILIZATION
- SB 17-008 QUALIFICATION CARDS
- SB 17-009 SALVAGEABLE MATERIALS
- SB 17-010 MILLED ASPHALTIC CONCRETE AGGREGATE
- SB 17-011 DETECTABLE WARNING UNIT COLOR

1/25/2019 R-1

- SB 17-012 TEMPORARY HOUSE CONNECTION MATERIAL
- SB 18-001 RODENT AND WATERBUG PEST CONTROL
- SB 18-002 COLOR SURFACE TREATMENT FOR PAVEMENTS
- SB 18-003 WATER AND SEWER GENERAL PROVISIONS
- SB 18-004 CUTTING DUCTILE IRON PIPE
- SB 18-005 STOCKPILES
- SB 19-001 RESTORATION OF PAVEMENT SURFACE

The SB(s) are available online at:

http://www1.nyc.gov/site/ddc/resources/specification-bulletins.page or for pickup between 8:00 AM and 4:00 PM at 30-30 Thomson Avenue, 3<sup>rd</sup> Floor, Division of Infrastructure, Long Island City, NY 11101. Contacts:

- Mr. Richard Jones, (718) 391-1417
- Mr. Salman Macktoom, (718) 391-2041

(NO FURTHER TEXT THIS PAGE)

1/25/2019 R-2

### SEWER AND WATER MAIN REVISIONS TO SPECIFICATIONS

#### NOTICE

The Standard Sewer and Water Main Specifications of the Department of Environmental Protection (dated July 1, 2014), Sewer Design Standards of the Department of Environmental Protection (dated (September 2007) Revised January 5, 2009), Water Main Standard Drawings of the Department of Environmental Protection (latest revisions), and Specifications For Trunk Main Work of the Department of Environmental Protection (dated July 2014) shall be included as part of the contract documents. These said specifications and standard drawings are hereby revised under the following section headings:

- A. NOTICE TO BIDDERS
- B. REVISIONS TO THE STANDARD HIGHWAY SPECIFICATIONS
- C. REVISIONS TO THE STANDARD SEWER AND WATER MAIN SPECIFICATIONS
- D. REVISIONS TO THE SPECIFICATIONS FOR TRUNK MAIN WORK

(NO TEXT ON THIS PAGE)

#### A. NOTICE TO BIDDERS

- (1) The Contractor is notified that a Notice to Proceed (NTP) date will be issued for work to commence within twenty-one (21) to thirty (30) days of Contract Registration.
- (2) The Contractor shall furnish, install, maintain and subsequently remove temporary Protective Tree Barriers. Protective Tree Barriers shall be Type B, unless otherwise directed by the Engineer, and shall be constructed and installed as shown on the Protective Tree Barrier sketch in Department of Transportation, Standard Highway Details of Construction, Drawing No. H-1046A, as directed by the Engineer, and in accordance with Department of Parks and Recreation requirements.
- (3) All utility locations and invert elevations are not guaranteed, nor is there any guarantee that all existing utilities, whether functional or abandoned within the project area are shown.
- (4) All existing house connections shall be maintained and supported during construction. The Contractor shall replace any existing house connection damaged as a result of the Contractor's construction operations as ordered by the Engineer at no cost to the City.
- (5) The Contractor is advised that any City owned light poles, traffic signals, street name signs, traffic signs and encumbrances including, but not limited to, underground conduit displaced as the result of the installation of the new sewers, water mains, catch basins, catch basin connections and appurtenances shall be replaced in kind and as directed by the Engineer. The cost of such work shall be deemed included in the prices bid for all items of work under this contract.
- (6) The Contractor is notified that Victaulic Style 77 Coupling is no longer acceptable for use in any steel water main work. All reference to Victaulic Style 77 Coupling within the Standard Sewer and Water Main Specifications of the Department of Environmental Protection (dated July 1, 2014), the Water Main Standard Drawings of the Department of Environmental Protection (latest revisions), the Specifications for Trunk Main Work (dated July 2014), and the contract drawings, shall be replaced with Bolted Split-Sleeve Restrained Coupling.
- (7) The Contractor is notified that wherever the Item No. "6.52" and words "flagger", "flagperson" and "flagman" are used in the contract documents and drawings it shall mean the Item No. "6.52 CG" and the words "Crossing Guard", respectively. The Contractor is advised that until the Comptroller of the City of New York sets a prevailing wage rate for crossing guards, there are no prevailing wage rates for crossing guards.
- (8) The Contractor is notified that the fuel cost per gallon used in the formula under Sub-Article 26.2.8 of the Standard Construction Contract for Extra Work will be derived from the fuel price index for the United States East Coast published weekly by the United States Energy Information Administration ("USEIA"), and available on its website at http://www.eia.gov/petroleum/gasdiesel/. The USEIA published cost per gallon for the applicable fuel on the East Coast for the week in which the first day of each calendar quarter during the contract term occurs (i.e., January 1st, April 1st, July 1st and September 1st) will be used in the reimbursement formula for all Extra Work invoiced that was performed during that calendar quarter. Should the USEIA stop publishing this fuel price index, the fuel cost per gallon will be determined by reference to a substitute index to be agreed upon by the Contractor and the City.
- (9) The Contractor is responsible for any damage to the existing street and traffic signal equipment, including underground conduits and the safety of both pedestrian and vehicular traffic for the duration of the contract.

Should any conduits, cables or foundations need repair due to the Contractor's negligent operations during construction, all work shall be performed according to NYCDOT Bureau of Traffic's Standard Drawings and Specifications at the sole expense of the Contractor.

#### **DATED DECEMBER 29, 2018**

It is the Contractor's responsibility to secure an approved electrical contractor to perform all traffic signal work (if any). For list of approved electrical contractors, contact Mr. Michael R. LeFosse of New York City Department of Transportation at (212)-839-3799.

- (10) The Contractor shall submit a Preconstruction Report prior to start of construction to the construction to NYC Transit Authority, NYCDOT and NYCDDC in compliance with **New York City Department of Environmental Protection Standard Sewer and Water Main Standards Section 76.11**. No work may begin until NYCDDC has accepted the preconstruction report.
- (11)The Contractor is notified that at some locations there presently exists sewers, manholes, water mains, etc., which are to remain undisturbed and are in close proximity to the line of the proposed work. The Contractor shall exercise extreme care, minimize the trench width of the proposed sewers and take all necessary precautions in placing sheeting and during excavation of the trenches to prevent any damage to the existing structures, pavement, curbs, and sidewalks that are to remain while working adjacent to them. Should any damage occur to any portion of the existing structures that are to remain due to the Contractor's operations, the Contractor shall make all repairs to the existing structures to the satisfaction of and as directed by the Engineer. The cost of such repair shall be borne by the Contractor, at no cost to the City.
- (12) The Contractor is advised that he shall submit shop drawings and calculations detailing sheeting, shoring design steel sheet piling design grunting and dewatering system with supporting calculations to NYCDOT and NYCDDC for approval prior to excavation. Shop drawings and calculations shall include original seal and signature of NYS Licensed Professional Engineer.
- (13) The Contractor shall restore the areas/roadways in kind, as shown on contract drawings or as directed by the Engineer by placing sod, after sewer/water main installation work is completed. The cost of such work shall be deemed included under respective bid items. No additional or separate payment shall be made to the Contractor for the restoration of unpaved roadways and undeveloped areas.

#### **B. AMENDMENTS TO THE STANDARD HIGHWAY SPECIFICATIONS**

(NO TEXT)

#### C. REVISIONS TO THE STANDARD SEWER AND WATER MAIN SPECIFICATIONS

- (1) Refer to Subsection 10.21 Contractor to Notify City Departments, Page I-13: Add the following to Subsection 10.21:
  - (1) N.Y.C. D.E.P., BUREAU OF WATER AND SEWERS OPERATIONS

The Contractor shall notify Mr. Peter Gordon, P.E., Chief, Linear Capital Program Management Division at the Department of Environmental Protection, 59-17 Junction Blvd., 3rd floor low rise, Corona N.Y. 11368, at least thirty (30) days prior to the start of construction.

#### (2) NEW YORK CITY FIRE DEPARTMENT

The Contractor shall notify the Bureau of Fire Communications at least thirty (30) days prior to the start of construction by contacting Mr. Ed Durkin at (718) 624-3752 and/or Mr. Nick Varone at (718) 624-4194.

#### (3) N.Y.C. DEPARTMENT OF TRANSPORTATION

- a) The Contractor shall notify Mr. Michael Lofesse/ Ghanshyyam Patel, Signal/Street Lighting Operations, 34-02 Queens Blvd., Long Island City, N.Y. 11101 at (212)-839-3799 / (212)-839-3359, at least seventy-two (72) hours prior to the start of construction.
- b) The Contractor shall notify Mr. Udaya Kumar Dommaraju, P.E., Director, NYCDOT Division of Bridges, 55 Water Street, 5<sup>th</sup> Floor, New York, N.Y. 10041 at (212) 839-4029 at least thirty (30) days prior to the start of construction.

#### (4) N.Y.C. DEPARTMENT OF PARKS AND RECREATION

The Contractor shall notify the Parks Department at least seventy-two (72) hours prior to the start of construction by contacting Mr. Daniel Grulich at (718) 760-6927.

#### (5) N.Y.C. TRANSIT AUTHORITY

The Contractor is advised that bus routes as well as bus stops, within the scope of this project may be affected during construction operations. The Contractor shall notify the Transit Authority at least two (2) weeks prior to the start of construction, in order to make the necessary arrangements.

Arrangements shall be made through:

Ms. Sarah Wyss
Director Of Short Range, Bus Service Planning (SRB)
New York City Transit
2 Broadway, 17<sup>th</sup> Floor
New York, N.Y. 10004
Telephone No. (646) 252-5517
sarah.wyss@nyct.com

#### (6) N.Y.C. DEPARTMENT OF SANITATION

The Contractor shall notify the Sanitation Department at least thirty (30) days prior to the start of construction by contacting Mr. Anthony Bianco at (646) 885 4695

- (2) Refer to Subsection 10.30 Contractor to Provide for Traffic, Page I-15: Add the following to Subsection 10.30:
  - (1) Traffic Stipulations:

The Contractor shall refer to the Traffic Stipulations that are attached to the end of this SW-PAGES, and as directed by the Engineer.

PROJECT ID.: BED778A

- (3) Refer to Subsection 40.02.15 Disposal of Water from Trenches, Page IV-9: Add the following to Subsection 40.02.15:
  - (A) The Department of Design and Construction has <u>not</u> filed application for Dewatering Permit with the New York State Department of Conservation (NYSDEC), under the Environmental Conservation Law (ECL), Title 15 of Article 15, for a Temporary Well Point System Permit. However, it is anticipated that the criteria for rate of pumping specified here before in this section will be exceeded in areas of construction; the Contractor shall be responsible for applying and obtaining the necessary dewatering permit prior to the dewatering of trenches within the scope of this project.

As part of the permit application the Contractor will be required to comply with all the requirements of **Section 40.14** of this SW-PAGES.

Copies of all materials submitted to NYSDEC shall be sent to the New York City Department of Design and Construction (NYCDDC), Infrastructure/Design.

The following minimum requirements set forth by the New York Department of Environmental Conservation shall be complied with prior to the start of work in areas of construction requiring dewatering permit:

- (1) An analysis must be made of water samples taken. The results are to be submitted to the Regional Permit Administrator. An analysis shall be made for Biological Oxygen Demand (BOD), salinity, oil, and grease. The samples shall be analyzed by a laboratory certified by the New York State Health Department and the results are to be submitted directed to the New York State Department of Environmental Conservation by the laboratory.
- (2) Prior to setting any wells, well points or header pipes, the Contractor shall submit to the NYSDEC a layout of the complete dewatering system including the location of the discharge point. When permitted by the NYSDEC, discharge of groundwater on the beach areas shall be done in such a manner as to eliminate any erosion or siltation and will require the installation of splash blocks and/or settling basins.

The Contractor is advised that all items required in obtaining a permit, must be submitted to, and approved by the NYSDEC prior to the commencement of any work in areas of construction requiring dewatering permit. No payment for any item of work will be made, and no shop drawing shall be approved for the areas of construction until such time that a written approval is obtained from the NYSDEC.

(B) The Contractor is advised that all work shall be governed by the provisions and requirements of the obtained permit, and their said provisions and requirements shall be made a part of the contract and the Contractor shall be responsible for strict adherence thereto.

The cost of all work required for applying, complying and obtaining required dewatering permits including the cost for any required updating of permits shall be deemed included in the prices bid for all item of this contract. No additional or separate payment will be made for any work required in order to comply with these requirements.

**PROJECT ID.: BED778A** 

1911-1- 1,151

tiljst il.

(4) Refer to Page IV-34:
Add the following new Section 40.14:



#### SECTION 40.14 DEWATERING PERMITS

#### 40.14.1 DESCRIPTION

Under this contract, and at locations where groundwater will be present in the trenches and excavations, the Contractor is required to install, maintain and operate a temporary dewatering system of sufficient size and capacity to control ground and surface water flow into the excavation and to allow all work to be accomplished in the "dry condition".

The Contractor shall be required to obtain the following permits in order to operate a temporary dewatering system.

- (A) A Dewatering/Discharge Permit from the New York City Department of Environmental Protection (NYCDEP);
- (B) A Long Island Well Permit from the New York State Department of Environmental Conservation (NYSDEC), under the Environmental Conservation Law (ECL), Title 15 of Article 15, implemented by 6NYCRR Part 601 Water Supply and Part 602 Long Island Well. This permit is required only in the Boroughs of Brooklyn and Queens to withdraw water using a well point or deep well system where the total capacity of such well or wells is in excess of 45-gallons per minute (or 64,800-gallons per day); and,
- (C) An Industrial State Pollutant Discharge Elimination System (SPDES) or a Non-Jurisdictional Determination Letter in compliance with Title 8 and 7 of Article 17 of the Environmental Conservation Law of New York State, respectively.

The Contractor is advised that the provisions and requirements of the aforementioned permits shall govern all work, and the said provisions and requirements are hereby made a part of the sewer contract and the Contractor shall be responsible for strict adherence thereto.

No dewatering work shall commence until the above-mentioned Permits have been obtained for this project.

The Contractor is advised that in order to comply with all the permits requirements, the Contractor will be required to submit maps, test data, etc. prior to the start of work. In order to expedite the processing of the permit and its requirements, the Contractor shall be required to obtain the services of a dewatering/water treatment Specialist. as herein described below in **Subsection 40.14.2** to perform this work and act as liaison with NYSDEC and NYCDEP.

#### 40.14.2 QUALIFICATIONS

The dewatering/water treatment Specialist utilized to perform the work required under this section must have adequate experience in work of this nature (obtaining Long Island Well Permit/Dewatering Permit) and must have previous experience in working with the NYSDEC and the NYCDEP, designing equivalent dewatering systems, and have successfully obtained the type of permits required under this contract. Prior to the start of work, the Contractor will be required to submit the name and resume of the dewatering/water treatment Specialist for approval.

#### 40.14.3 NYSDEC DEWATERING PERMITS

The dewatering system shall be designed by the dewatering/water treatment Specialist using accepted and professional methods of design and engineering consistent with the best modern practices.

The material to be submitted shall include, but not be limited to the following:

(1) Site Plan - Scaled, showing construction activity (e.g. excavation, pathway of the pipe, new outfalls, etc.) locations of well points, header pipes and pumps, and all staging and storage areas.

Also included herein shall be a layout of the complete dewatering system including the location of the discharge point. When permitted by the NYSDEC, discharge of groundwater on beach areas shall be done in such a manner as to prevent any erosion or siltation and will require the design and installation of splash blocks and/or settling basins.

- (2) Dewatering System Specifications:
  - (a) Number of Well Points
  - (b) Diameter of Well Points
  - (c) Spacing of Well Points
  - (d) Length to Screen
  - (e) Depth to Bottom of Screen
  - (f) Static Water Level
  - (g) Drawdown Required

(h) Total Volume Pumped

PROJECT ID.: BED778A

- (i) Number of Pumps
- (j) Capacity of Pumps
- (k) Duration of Pumping
- (I) Initial and Average GPM
- (m) Estimated Daily Pumpage
- (n) Flow Meter
- (3) Cross Section Scaled, showing well points, riser, header, annular material (if used) and other equipment associated with each point. A typical construction style drawing may be utilized. Should the Contractor be permitted to use a deep well system, all information regarding it must be submitted.
- (4) Drawdown Contour Map Based upon a review of the surrounding area affected by the dewatering and upon boring within the project area and characteristics of the soils, the depth and pumping rate of dewatering system and the duration of the pumping, the dewatering/water treatment Specialist shall submit both a narrative and diagram showing the anticipated maximum cone of depression which shall be shown from both above and in cross section on scaled diagrams. Contour lines on diagrams shall be labeled to show depth from land surface.
- (5) Description of Site and Adjacent Areas A short narrative shall be prepared describing the land use in the area paying attention to any potential sources of groundwater contamination that may migrate into the well's cone of depression, such as gas stations, chemical plants, wrecking yards, sanitary landfills, etc. Latest map of the area shall be included in the narrative.
- (6) Groundwater Analysis The dewatering/water treatment Specialist shall develop and submit a sampling and analysis program subject to NYSDEC Approval (a minimum of one groundwater sample from a site well shall be collected and analyzed). A laboratory certified by the New York State Health Department shall analyze the samples. The sampling and analysis program must include but is not limited to the following:

#### **NYSDEC REGION 2 - DEWATERING PROJECTS SAMPLING INFORMATION**

NO.	PARAMETERS	TYPE	EPA METHOD	DETECTION
1	pН	Grab	150.1	EPA min
2	Temperature	°F	After Pumping	EPA min
3	Fecal Coliform	Grab	5-Tubes/3-Dilutions	2-MPN/100-ml
4	Oil & Grease	Grab	413.1	EPA min
5	BOD5	Grab	405.1	EPA min
6	Total Suspended Solids	Grab	160.2	EPA min
7	Settleable Solids	Grab	160.5	EPA min
8	Chlorides	Grab	325.1-325.3	EPA min
9	Benzene	Grab	602	EPA min
10	Toluene	Grab	602	EPA min
11	Xylenes	Grab	602	EPA min
12	Ethylbenzene	Grab	602	EPA min
13	PCB's	Grab	608	(See Note 1)
14	Pesticides	Grab	608	EPA min
15	13 Priority Metals	Grab	200 series	EPA min
16	Acids Base/Neutrals	Grab	625-GC/MS	EPA min
17	Halogenated Volatiles	Grab	601-GC	EPA min
18	Nitrate/Nitrite	Grab	300 or 353.3	EPA min
19	Aromatic Volatiles	Grab	602-GC	EPA min
20	Cyanide (total or amenable)	Grab	335.1/335.2	EPA min

#### NOTE:

(1) List each individual aroclor found and report the concentration of each aroclor tested. Use the N.Y.S. detection limit, which is 0.065-µg/l.

Small dewatering projects with a total estimated pumped volume up to 15-Million Gallons (MG) require sampling analysis for parameters No.'s 1 through 12.

Medium dewatering projects with a total estimated pumped volume between 15-MG and 60-MG require sampling analysis for parameters No.'s 1 through 14.

Large dewatering projects with a total estimated pumped volume greater than 60-MG require sampling analysis for parameters No.'s 1 through 20.

Samples are to be collected after development of the well by a licensed well driller.

A laboratory certified by the NYS Department of Health must conduct all testing.

Irrespective of the aforementioned sampling requirements based on total estimated pumped volumes, the Department may require sampling of additional parameters if the proposed dewatering site is suspected of being contaminated.

#### 40.14.4 SUBMISSION OF DEWATERING PLAN

The dewatering/water treatment Specialist will be required to submit two (2) copies of the Dewatering Plan (together with all reports, materials, designs, drawings, maps and plans) to the Infrastructure Engineering Support Unit for review and approval. Once approved the dewatering/water treatment Specialist shall submit in triplicate the Final Dewatering Plan to both the NYSDEC and the NYCDEP. The Dewatering Plan should be bound and bear the name of the Contractor, NYSDEC Application Number and the Signature of the preparer. All drawings and maps shall be on sheets 27-inches by 40-inches and to scale not less than 1"=30".

PROJECT ID.: BED778A

#### 40.14.5 **DAMAGES**

The Contractor shall be responsible for and shall repair at no cost to the City any damage caused by inadequate or improper design and operation of the dewatering system, and any mechanical or electrical failure of the dewatering system.

#### 40.14.6 SYSTEM REMOVAL

The Contractor shall remove all dewatering equipment and temporary electrical service from the site. All wells shall be removed or cut off a minimum of three (3) feet below the final ground surface and capped. Holes left from pulling wells or wells that are capped shall be grouted in a manner approved by the Engineer.

#### **40.14.7 PAYMENTS**

No additional or separate payment will be made for any work described herein. The costs for all labor, materials, equipment, permit fees, samples, tests, reports, services and insurance required or necessary to perform all the work described herein shall be deemed included in the price bid for all items of work.

#### 40.14.8 AREAS TO BE LEFT CLEAN

The Contractor shall remove all material and equipment from the outfall location(s) and area(s) of tidal wetlands after completion of work at the site(s). The locations and areas shall be left in a clean and neat condition in accordance with the requirements and directions of the Engineer, the NYSDEC and the Army Corps of Engineers.

- **PROJECT ID.: BED778A**
- (6) <u>Refer</u> to Subsection 71.41.4 Specific Pavement Restoration Provisions, Page VII-67: <u>Add</u> the following to Subsection 71.41.4:
  - (1) In Streets Requiring Overlay:

In the north side of Atlantic Avenue, from approximately 95 feet east of Carlton Avenue to approximately 45 feet west of Cumberland Street.

In the intersection of Carlton Avenue and Atlantic Avenue, from approximately 20 feet north of the north building line of Atlantic Avenue to approximately 30 feet south of the north building line of Atlantic Avenue.

In the west side of Cumberland Street from the north building line of Atlantic Avenue to approximately 25 feet south of the north building line of Atlantic Avenue.

- (a) The permanent restoration over the **trench width and cutbacks only** shall consist of top course of a minimum of three (1 1/2) inches of binder mixture on a base course of a minimum of nine (9) inches of high early strength concrete, to match the existing pavement as directed by the Engineer.
- (b) Finally, an overlay of two (2) inches of asphaltic concrete wearing course shall be installed over the entire width of the roadway from **curb to curb** or **edge to edge** of existing roadway.
- (2) In Streets Requiring Full Curb to Curb or Curb to Median Reconstruction:

In the intersection of Atlantic Avenue and Carlton Avenue, bounded by the east and west building lines of Carlton Avenue and the north and south building lines of Atlantic Avenue. In the south side of Atlantic Avenue from the west building line of Carlton Avenue to approximately 140 feet west of 6th Avenue. (Approximately 600 linear feet)

- (a) The permanent restoration over the **curb to median curb or curb to curb** shall consist of a top course of three (1 1/2) inches of Binder mixture on a base course of a minimum of nine (9) inches of extra high early strength concrete to match the existing pavement as directed by the Engineer.
- (b) Finally, an overlay of two (1 1/2) inches of asphaltic concrete wearing course shall be installed over the entire width of the roadway from **curb to curb** or **edge to edge** of existing roadway
- (3) The following requirements apply:
  - (a) Before the top course is installed, an additional width of asphalt beyond the edge of new base course shall be saw-cut and removed from all edges of trenches to a depth to accommodate the specified top course and the entire area restored. This additional removal shall be in accordance with paragraph (b) below.
  - (b) Pavement excavation along with saw cutting of pavements for sewer and water main trenches shall be in accordance with Section 71.21 - Pavement Excavation of the Standard Sewer and Water Main Specifications.

- (c) At locations requiring the installation of a concrete base course, a reflective cracking membrane shall be installed over joints prior to restoration, the cost of which shall be deemed included in the prices bid for all pavement restoration items. Additionally, appropriate pavement keys as described below shall be used.
- (d) Pavement keys **Type B-1** shall be used to insure a desired four (4) inch curb reveal (two and one-half (2-1/2) inch absolute minimum). Pavement key **Type A** shall be used in all intersections. Both keys are to be per Bureau of Highways Operations Specifications and Standard Details of Construction.
- (e) Unless otherwise specified, the cost for Proctor analyses, in-place soil density tests, tack coating, eradication of temporary roadway markings, stripping or milling of pavement keys and adjustment of city-owned castings for all roadway work shall be deemed included in the prices bid for all pavement restoration items.
- (f) Payment for placement of temporary pavement marking shall be made under Item No. 6.49 TEMPORARY PAVEMENT MARKINGS (4" WIDE).
- (g) Payment for removal of existing pavement markings shall be made under Item No. 6.53 REMOVE EXISTING LANE MARKINGS (4" WIDE).
- (h) Payment for placement of permanent pavement marking with thermoplastic reflectorized pavement markings (crosswalk and lane dividers) shall be made under ltem No. 6.44 - THERMOPLASTIC REFLECTORIZED PAVEMENT MARKINGS (4" WIDE).
- (i) Payment for pavement restoration shall be made under the following items:

Item No.	<u>Item</u>	Payment Description
4.02 AB-R	Asphaltic Concrete Wearing Course, 1 1/2" Thick	(For asphaltic concrete wearing course for curb to curb restoration.)
4.02 AF-R	Asphaltic Concrete Wearing Course, 2" Thick	(For 2" asphaltic concrete wearing course overlay from curb to curb or edge to edge.)
4.02 CA	Binder Mixture	(For binder mixture base course over trenches and cutbacks; binder mixture top course when overlay is required; binder mixture in Type A and B Keys; and binder mixture to fill in roadway depressions and to provide a leveling course prior to overlay where ordered.)
4.04 H	Concrete Base for Pavement, Variable Thickness for Trench Restoration, High Early Strength	(For concrete base course over trenches and cutbacks.)
4.04 HD	Concrete Base for Pavement, 9" thick, High Early Strength	(For concrete base for curb to curb restoration.)
4.05 AX	High Early Strength Reinforced Concrete Pavement (Bus Stops)	(For reinforced concrete pavement at bus stops.)
6.97A	Extra High Early Strength Concrete	(For concrete base course over trenches and cutbacks where specified or ordered: and for entire width of roadway restoration where specified or ordered.)

#### PROJECT ID.: BED778A

#### D. REVISIONS TO THE SPECIFICATIONS FOR TRUNK MAIN WORK

1) Refer to Part 1 – Furnishing And Delivering Steel Pipes And Appurtenances 30 Inches In Diameter And Larger, Section 11. Fabrication:, Page 4; Add the following to Section 11:

All steel water mains shall be spiral welded pipes, and all steel water main fittings shall be fabricated from qualified spiral welded pipe. Can type pipe is not acceptable.

2) Refer to Part 1 – Furnishing And Delivering Steel Pipes And Appurtenances 30 Inches In Diameter And Larger, Section 13. Special Fittings:, Page 5;
Add the following to Section 13:

The steel reducer shall have a length of seven (7) feet for every twelve (12) inches reduction in diameter.

### END OF SECTION This Section consists of twelve (12) pages plus thirty (30) pages of attachments.



#### Department of Transportation

POLLY TROTTENBERG, Commissioner

#### **OCMC TRAFFIC STIPULATIONS**

January 24, 2019

OCMC FILE NO:

BNEC-18-896

CONTRACT NO: PROJECT:

BED-778A
INSTALLATION OF TRUNK AND DISTRIBUTION WATER MAINS IN ATLANTIC

LOCATION(S):

ATLANTIC AVENUE BETWEEN VANDERBILT AVENUE AND SOUTH OXFORD STREET

PERMISSION IS HEREBY GRANTED TO THE **NEW YORK CITY DEPARTMENT OF DESIGN AND CONSTRUCTION (NYC DDC)** AND ITS DULY AUTHORIZED AGENT, TO ENTER UPON AND RESTRICT THE FLOW OF TRAFFIC AT THE BELOW LOCATION(S) FOR THE PURPOSE OF CARRYING OUT THE ABOVE NOTED PROJECT, SUBJECT TO THE STIPULATIONS, AS NOTED BELOW:

#### L. SPECIAL STIPULATIONS

- A. EMBARGOES A CONSTRUCTION EMBARGO WILL APPLY TO THOSE LOCATIONS BELOW WHICH FALL WITHIN THE HOLIDAY EMBARGO OR ANY OTHER SPECIAL EVENT EMBARGOES AS PUBLISHED BY THE BUREAU OF PERMIT MANAGEMENT AND CONSTRUCTION CONTROL.
- B. BARCIAYS CENTER EVENT: COORDINATION: NO CONSTRUCTION ACTIVITY SHALL OCCUR FROM TWO (2) HOURS PRIOR TO THE START OF BARCIAYS CENTER EVENTS THROUGH TWO (2) HOURS AFTER THE BARCIAYS CENTER EVENT HAS ENDED. ANY CONSTRUCTION ACTIVITY, WHICH OCCURS ENTIRELY WITHIN AN EXCHANG ENCLOSED WORK ZONE, MAY CONTINUE DURING BARCIAYS CENTER PYENTS AFTER NOTIFICATION TO AND COORDINATION WITH FOREST CITY RATHER COMPANIES (FCRC) AND BARCIAYS CENTER OPERATIONS.
- C. BIKE LANES IF WORK IS IN OR AFFECTING A BIKE LANE, THE PERMITTEE MUST POST ADVANCE WARNING SIGNS 350 FEET AND 200 FEET PRIOR TO THE WORK ZONE STATING "CONSTRUCTION IN BIKE LANE AHEAD PROCEED WITH CAUTION", AND ALSO POST A SIGN AT THE WORK ZONE STATING "CONSTRUCTION IN BIKE LANE PROCEED WITH CAUTION". SUCH SIGNS SHALL BE ORANGE, 3' X 3', DIAMOND-SHAPED WITH 4" BLACK LETTERING. SIGNS SHALL BE POSTED IN ACCORDANCE WITH THE FEDERAL MANUAL ON UNIFORM TRAFFIC CONTROL DEVICES (MUTCD).
- Da **SIKE SHARE STATIONS:** THE PERMITTEE SHALL NOT REMOVE, RELOCATE, DAMAGE OR DISRUPT THE OPERATION OF EXISTING BIKE SHARE STATIONS WITHOUT FIRST CONTACTING NYC BIKE SHARE AT 855-245-3311 FOR THEIR REQUIREMENTS PRIOR TO COMMENCING WORK.
- E. CITYBENCH: THE PERMITTEE SHALL NOT REMOVE, RELOCATE, DAMAGE OR DISRUPT AN EXISTING CITYBENCH WITHOUT FIRST CONTACTING NYC DOT at 212-839-6569, or via email at CITYBENCH@DOT.NYC.GOV PRIOR TO COMMENCING WORK.
- F. PROTECTION OF NYC DEP GREEN INFRASTRUCTURE: THE PERMITTEE SHALL TAKE PRECAUTION OF NYC DEP GREEN INFRASTRUCTURE IN THE RIGHT-OF-WAY. THE PERMITTEE MUST PROTECT NYC DEP GREEN INFRASTRUCTURE DOWNSTREAM OF THE WORK OR WITHIN FIVE (5) FEET OF THE WORK AREA. THE PERMITTEE MUST EMAIL NYC DEP AT <u>SUSTAINABILITY OF DEP.NYC.GOV</u> FOR PROTECTION REQUIREMENTS PRIOR TO COMMENCING WORK. THE PERMITTEE IS RESPONSIBLE FOR RESTORATION OF DAMAGED NYC DEP INFRASTRUCTURE AS DIRECTED BY NYC DEP.
- G. <u>BUS STOPS</u> THE PERMITTEE SHALL PROVIDE WRITTEN NOTICE TO NYC DOT OCMC AND NEW YORK CITY TRANSIT (NYCT) A MINIMUM OF FIVE (5) WEEKS IN ADVANCE FOR LANE/STREET CLOSURES THAT AFFECT BUS ROUTES/BUS STOPS.
- H. STREET LIGHTS / TRAFFIC SIGNALS: THE PERMITTEE SHALL NOT REMOVE OR RELOCATE EXISTING STREET LIGHTS OR TRAFFIC SIGNALS WITHOUT FIRST OBTAINING APPROVAL FROM NYCDOT STREET LIGHTING / TRAFFIC SIGNALS UNIT.
- I. TRAFFIC CAMERAS, DETECTION/COMMUNICATION EQUIPMENT: IF AT ANY TIME DURING THE APPROVED WORK, THE PERMITTEE ENCOUNTERS TRAFFIC SURVEILLANCE CAMERAS, DETECTION EQUIPMENT OR ANY TYPE OF COMMUNICATION EQUIPMENT (WIRELESS OR HARD-WIRED) ON ANY NYC DOT FACILITY, THAT IS NOT INCLUDED ON THE DESIGN/BUILD DRAWINGS, THE PERMITTEE SHALL IMMEDIATELY NOTIFY NYC DOT TRAFFIC MANAGEMENT BY PHONE AT 718-433-3390 OR 718-433-3340 AND VIA EMAIL AT IMCOUNTIVE GOV AND AWAIT DIRECTION PRIOR TO CONTINUING WORK.
- J. METERS THE PERMITTEE SHALL NOT REMOVE OR RELOCATE PARKING METERS WITHOUT FIRST OBTAINING APPROVAL FROM NYCDOT PARKING METER DIVISION AT 718 894 8651.
- K. TEST PITS THE BELOW TRAFFIC STIPULATIONS DO NOT APPLY TO TEST PIT WORK RELATED TO THIS CONTRACT. WORK HOURS AND OTHER REQUIREMENTS FOR TEST PIT OPERATIONS MAY DIFFER FROM THE STIPULATIONS IDENTIFIED BELOW. THE PERMITTEE SHALL BE REQUIRED TO OBTAIN SEPARATE PERMITS RELATED TO TEST PITS.
- L. TEMPORARY PARKING REGULATIONS/PAVEMENT MARKINGS THE PERMITTEE IS REQUIRED TO INSTALL, MAINTAIN AND REMOVE ALL NECESSARY TEMPORARY PARKING AND REGULATORY SIGNS AND PAVEMENT MARKINGS, AND RESTORE THEIR ORIGINAL CONDITION PER NYC DOT STANDARDS, PRIOR TO EXPIRATION OF THEIR PERMITS. THE PERMITTEE OR AGENCY PERFORMING PUBLIC OUTREACH SHALL POST AND MAINTAIN ADVISORY SIGNS A MINIMUM OF 48 HOURS PRIOR TO CHANGING EXISTING PARKING REGULATION SIGNS TO APPROVED TEMPORARY CONSTRUCTION PARKING REGULATION SIGNS. THE ADVISORY SIGNS SHOULD BE POSTED ON ALL POLES AND DRIVE RAILS ON THE SEGMENT AFFECTED, INDICATING THE DATE OF THE CHANGE, THE NEW REGULATIONS AND A TELEPHONE NUMBER TO OBTAIN MORE INFORMATION.

**NYC Department of Transportation** 

Bureau of Permit Management and Construction Control

55 Water Street - 7th Floor, New York, NY 10041

T: 212.839,9621 F: 212.839.8970

www.nyc.gov/dot

OCMC FILE NO:

BNEC-18-896

CONTRACT NO:

BED-778A

PROJECT:

INSTALLATION OF TRUNK AND DISTRIBUTION WATER MAINS IN ATLANTIC AVENUE

BETWEEN CARLTON AVENUE AND SOUTH PORTLAND AVENUE

January 24, 2019 Page 2 of 6

#### I. SPECIAL STIPULATIONS (CONTINUED)

- M. ACCESS TO ABUTTING PROPERTIES THE PERMITTEE SHALL COORDINATE ALL ACTIVITIES WITH ABUTTING PROPERTY OWNERS TO ENSURE ACCESS IS PROVIDED TO/FROM ENTRANCES/DRIVEWAYS AT ALL TIMES.
- N. AUTHORIZED PARKING PRIOR TO PERFORMING WORK WHICH IMPACTS AUTHORIZED PARKING, THE PERMITTEE SHALL SUBMIT IN WRITING, AND COPY OCMC-STREETS, A REQUEST TO OCCUPY SPACE CURRENTLY USED BY AUTHORIZED VEHICLES. APPROVAL MUST BE RECEIVED FROM AUTHORIZED PARKING PRIOR TO OCCUPYING THESE AREAS.
- O. NOTIFICATION THE PERMITTEE MUST AT LEAST TWO (2) WORKING DAYS BEFORE THE START OF CONSTRUCTION NOTIFY THE NYC FIRE DEPARTMENT, NYC POLICE DEPARTMENT, NYCEMS, LOCAL COMMUNITY BOARD, BOROUGH PRESIDENT'S OFFICE-CHIEF ENGINEER, NYCDOT OCMC OFFICE, AND ALL ABUTTING PROPERTY OWNERS.
- P. CONSTRUCTION INFORMATIONAL SIGNS THIS PROJECT REQUIRES A CONSTRUCTION PROJECT INFORMATIONAL SIGN (CPIS) IN ACCORDANCE WITH NYCDOT HIGHWAY RULE SECTION 2-02 (4) AND (5). CRITERIA AND A PROTOTYPE FOR THIS SIGN MAY BE FOUND ON THE NYCDOT WEBSITE AT:

#### HTTP://WWW.NYC.GOV/HTML/DOT/DOWNLOADS/PDF/DOT\_CPIS\_DIRECTIONS.PDF

#### Q. ENHANCED MITIGATIONS

- O NYPO TRAFFIC AGENTS ARE REQUIRED FOR THIS PROJECT: (2) POSTS PLUS RELIEF FROM 7:00AM TO 7:00PM MONDAY TO FRIDAY, AND TO:00AM TO 6:00PM SATURDAY AND SUNDAY. AGENTS SHALL BE POSTED AT THE INTERSECTION OF ATLANTIC AVENUE AND CARLTON AVENUE, AND AT ATLANTIC AVENUE AND 6TM AVENUE/SOUTH PORTLAND AVENUE.
- O ENHANCED MITIGATIONS FOR PEDESTRIAN FLOW, INCLUDING METAL FENCING, SHALL BE PROVIDED TO ENSURE PEDESTRIANS STAY WITHIN THEIR DESIGNATED PATH/ROUTE. PEDESTRIAN MANAGERS SHALL BE PROVIDED TO ASSIST WITH PEDESTRIANS AT THE DESIGNATED CROSSWALK AREAS.
- O TANDING ANYTHME-TEMPORARY CONSTRUCTION" SIGNS AND TEMPORARY PAVEMENT MARKINGS SHALL BE INSTALLED AND MAINTAINED AS WARRANTED BY THE MAINTENANCE AND PROTECTION OF TRAFFIC (MPT) REQUIRED TO FACILITATE TRAFFIC MOVEMENTS THROUGH THE WORK ZONE. ALL TEMPORARY SIGNS AND PAVEMENT MARKINGS SHALL BE REMOVED UPON COMPLETION OF THE PROJECT.
- O COMMUNITY OUTREACH SHALL BE PROVIDED FOR THE DURATION OF THE PROJECT.

#### II. MAINTENANCE AND PROTECTION OF TRAFFIC

#### A. ATLANTIC AVENUE BETWEEN CARLTON AVENUE AND CLERMONT AVENUE

- All work shall be coordinated with New York City Transit (NYCT) Bus Operations (Phil Speidel: 646-252-6544, Philip Speidel@nyct.com) prior to mobilizing.
- All work must be coordinated with any ongoing construction for Pacific Park Brooklyn located on the south side of the roadway, prior to mobilizing.
- 3. See "Special Stipulation" B above.
- 4. Work hours shall be as follows:

7:00AM to 10:00PM, Monday to Friday

8:00AM to 10:00PM, Saturday

9:00AM to 10:00PM, Sunday

- When installing the new 48-inch water main, the Permittee shall maintain a minimum of two (2) 10foot lanes for westbound traffic on the proper side of the existing concrete center median at all
  times. Eastbound traffic shall remain unaffected.
  - The Permittee shall restrict left turns from westbound Atlantic Avenue onto southbound Carton Avenue.
- 6. When installing the new 12-inch water main, the Permittee shall maintain a minimum of two (2) 10-foot lanes for westbound traffic, plus the existing left turn bay from westbound Atlantic Avenue onto southbound Carlton Avenue. Eastbound traffic shall remain unaffected.
  - After working hours, the Permittee shall restore the roadway to traffic, via backfilling/plating, after working hours.
- The Permittee shall maintain a minimum 5-foot clear path on the sidewalk for pedestrian access at all times.

PROJECT:

BNEC-18-896

BED-778A

INSTALLATION OF TRUNK AND DISTRIBUTION WATER MAINS IN ATLANTIC AVENUE

BETWEEN CARLTON AVENUE AND SOUTH PORTLAND AVENUE

January 24, 2019 Page 3 of 6

#### II. MAINTENANCE AND PROTECTION OF TRAFFIC (CONTINUED)

#### B. INTERSECTION OF ATLANTIC AVENUE AND CARLTON AVENUE

- All work shall be coordinated with New York City Transit (NYCT) Bus Operations (Phil Speldel: 646-252-5544, Philip.Speldel@nyct.com) prior to mobilizing.
- All work must be coordinated with any ongoing construction for Pacific Park Brooklyn located on the south side of the roadway, prior to mobilizing.
- 3. The Permittee shall work on one side of the street at a time.
- 4. See "Special Stipulation" B above.
- 5. Work hours shall be as follows:

7:00AM to 10:00PM, Monday to Friday

8:00AM to 10:00PM, Saturday 9:00AM to 10:00PM, Sunday

- 6. The Permittee shall maintain a minimum of four (4) 10-foot lanes for traffic (two (2) 10-foot lanes for traffic in each direction on Atlantic Avenue, one (1) 11-foot lane for traffic on Carlton Avenue north of Atlantic Avenue, and two (2) 11-foot lanes for traffic (one (1) 11-foot lane for traffic in each direction) on Carlton Avenue south of Atlantic Avenue.
- 7. After working hours, the Permittee shall restore the roadway to traffic, via backfilling/plating, after working hours.

#### **\C.** ATLANTIC AVENUE BETWEEN CUMBERLAND STREET AND CARLTON AVENUE

- All work shall be coordinated with New York City Transit (NYCT) Bus Operations (Phil Speidel: 646-252-5544, Philip.Speidel@nyct.com) prior to mobilizing.
- All work must be coordinated with any ongoing construction for Pacific Park Brooldyn located on the south side of the roadway, prior to mobilizing.
- 3. The Permittee shall work on one side of the street at a time.
- 4. See "Special Stipulation" B above.
- 5. Work hours shall be as follows:

7:00AM to 10:00PM. Monday to Friday

8:00AM to 10:00PM, Saturday 9:00AM to 10:00PM, Sunday

- When installing the 48-inch trunk water main, 18-inch combined sewer and 12-inch water main on the south side of the roadway, the Permittee shall maintain a minimum of five (5) 10-foot lanes for traffic (two (2) 10-foot lanes for eastbound traffic (one (1) 10-foot lane for eastbound traffic on the proper side of the existing concrete center median, and one (1) 10-foot lane for eastbound traffic on the opposite side of the existing concrete median), and three (3) 10-foot lanes for westbound traffic at all times.
  - a. The Permittee shall post "No Standing Anytime Temporary Construction Regulation signs along the north curb in order to maintain the required three (3) 10-foot lanes for westbound traffic.
    - i. The Permittee shall post and maintain advisory signs a minimum of 48 hours prior to changing existing parking regulation signs to the approved temporary construction parking regulation signs. The advisory signs should be posted on all poles and drive rails on the affected street segment, indicating the date of the change, the new regulations and a telephone number to obtain more information.
- 2. When installing the new 12-inch and 20-inch water mains on the north side of the street, and when crossing Atlantic Avenue with the new 20-inch water main, the Permittee shall maintain a minimum of two (2) 10-foot lanes for westbound traffic.
  - After working hours, the Permittee shall restore the roadway to traffic, via backfilling/plating, after working hours.
- 3. When installing the new 20-inch regulator and chamber in the north sidewalk of Atlantic Avenue, the Permittee must provide and maintain a minimum 5-foot temporary protected pedestrian walkway in the roadway, adjacent to the north curb, around the work zone, for pedestrian access. The Permittee shall maintain a minimum of three (3) 10-foot lanes for westbound traffic. Eastbound traffic shall remain unaffected.
- The Permittee shall coordinate with the Pacific Park Brooklyn contractor, to fully close the south sidewalk and post signs meeting NYC DOT specifications for directing pedestrians to the opposite (north) sidewalk.

BNEC-18-896

BED-778A

PROJECT:

INSTALLATION OF TRUNK AND DISTRIBUTION WATER MAINS IN ATLANTIC AVENUE

BETWEEN CARLTON AVENUE AND SOUTH PORTLAND AVENUE

January 24, 2019 Page 4 of 6

#### MAINTENANCE AND PROTECTION OF TRAFFIC (CONTINUED)

#### INTERSECTION OF ATLANTIC AVENUE AND CUMBERLAND STREET

All work shall be coordinated with New York City Transit (NYCT) Bus Operations (Phil Speidel: 646-252-5544, Philip.Speldet@nyct.com) prior to mobilizing.

All work must be coordinated with any ongoing construction for Pacific Park Brooklyn located on the south side of the roadway, prior to mobilizing.

3. The Permittee shall work on one side of the street at a time.

See "Special Stipulation" B above.

5. Work hours shall be as follows:

7:00AM to 10:00PM, Monday to Friday

8:00AM to 10:00PM, Saturday 9:00AM to 10:00PM, Sunday

- When installing the 48-inch trunk water main, 18-inch combined sewer and 12-inch water main on the south side of Atlantic Avenue, the Permittee shall maintain a minimum of five (5) 10-foot lanes for traffic (two (2) 10-foot lanes for eastbound traffic (one (1) 10-foot lane for eastbound traffic on the proper side of the existing concrete center median, and one (1) 10-foot lane for eastbound traffic on the opposite side of the existing concrete median), and three (3) 10-foot lanes for westbound traffic at all times.
- 7. When installing the new 20-inch water main on the north side of Atlantic Avenue (across Cumberland Street) the Permittee shall maintain a minimum of two (2) 10-toot lanes for westbound traffic. Eastbound traffic shall remain unaffected. The Permittee shall maintain a minimum of one (1) 11-foot lane for traffic on Cumberland Street.
  - a. After working hours, the Permittee shall restore the roadway to traffic, via backfilling/plating, after working hours.

#### ATLANTIC AVENUE BETWEEN SOUTH OXFORD STREET AND CUMBERLAND STREET

- All work shall be coordinated with New York City Transit (NYCT) Bus Operations (Phil Speidel: 646-252-5544. Philip.Speidel@nyct.com) prior to mobilizing.
- All work must be coordinated with any ongoing construction for Pacific Park Brooklyn located on the south side of the roadway, prior to mobilizing.
- The Permittee shall work on one side of the street at a time. 7.
- See "Special Stipulation" B above.
- Work hours shall be as follows:

7:00AM to 10:00PM, Monday to Friday

8:00AM to 10:00PM, Saturday 9:00AM to 10:00PM, Sunday

- 10. When installing the 48-inch trunk water main, 18-inch combined sewer and 12-inch water main on the south side of the roadway, the Permittee shall maintain a minimum of five (5) 10-foot lanes for traffic (two (2) 10-foot lanes for eastbound traffic (one (1) 10-foot lane for eastbound traffic on the proper side of the existing concrete center median, and one (1) 10-foot lane for eastbound traffic on the opposite side of the existing concrete median), and three (3) 10-foot lanes for westbound traffic at all times.
  - b. The Permittee shall post "No Standing Anytime Temporary Construction Regulation signs along the north curb in order to maintain the required three (3) 10-foot lanes for westbound traffic.
    - The Permittee shall post and maintain advisory signs a minimum of 48 hours prior to changing existing parking regulation signs to the approved temporary construction parking regulation signs. The advisory signs should be posted on all poles and drive rails on the affected street segment, indicating the date of the change, the new regulations and a telephone number to obtain more information.
- 11. When installing the new 12-inch and 20-inch water mains on the north side of the street, the Permittee shall maintain a minimum two (2) 10-foot lanes for westbound traffic. Eastbound traffic shall remain unaffected.
  - After working hours, the Permittee shall restore the roadway to traffic, via backfilling/plating, after working hours.
- 12. The Permittee shall coordinate with the Pacific Park Brooklyn contractor, to fully close the south sidewalk and post signs meeting NYC DOT specifications for directing pedestrians to the opposite (north) sidewalk.

PROJECT:

BNEC-18-896

BED-778A

INSTALLATION OF TRUNK AND DISTRIBUTION WATER MAINS IN ATLANTIC AVENUE BETWEEN CARLTON AVENUE AND SOUTH PORTLAND AVENUE

January 24, 2019 Page 5 of 6

#### II. GENERAL NOTES

- A. THIS IS NOT A PERMIT. THIS STIPULATION SHEET MUST BE SUBMITTED WITH ALL REQUESTS FOR PERMITS PERTAINING TO THE ABOVE CONTRACT AND PRESENT AT THE WORK SITE ALONG WITH ALL ACTIVE CONSTRUCTION PERMITS WHEN THE APPROVED WORK IS BEING PERFORMED.
- B. THE PERMITTEE MUST COMPLY WITH ALL CONSTRUCTION EMBARGOS ISSUED BY THE NYCDOT INCLUDING THE HOLIDAY EMBARGO.
- C. THE PERMITTEE SHALL COMPLY WITH ALL REQUIREMENTS OF THE NYCDOT SPECIAL EVENTS UNIT AS IDENTIFIED BELOW;

#### 1. STREET FAIRS / FESTIVALS

- ALL EXCAVATIONS MUST BE PLATED WITH SKID RESISTANT PLATES.
- PLATES MUST BE RECESSED AND FLUSH WITH PAVEMENT.
- ALL PAVEMENT DEFECTS MUST BE CORRECTED WITHIN OR ADJACENT TO THE WORK ZONE.
- THE CONTRACTOR IS RESPONSIBLE FOR ANY DEFECTS WITHIN THE IMMEDIATE VICINITY IF NYCDOT STREET & ARTERIAL MAINTENANCE CANNOT MAKE REPAIRS DUE TO PROJECT INTERFERENCE (AS DETERMINED BY NYCDOT).
- ALL EQUIPMENT, TRAILERS AND MATERIAL STORAGE MUST BE REMOVED.

#### 2. RUNNING / WALKING / BIKING EVENTS

- ALL EXCAVATIONS MUST BE BACKFILLED AND PAVED OR PLATES MUST BE RECESSED AND PAVED OVER FLUSH WITH PAVEMENT.
- ALL PAVEMENT DEFECTS MUST BE CORRECTED WITHIN OR ADJACENT TO THE WORK ZONE.
- THE CONTRACTOR IS RESPONSIBLE FOR ANY DEFECTS WITHIN THE IMMEDIATE VICINITY IF NYCDOT STREET & ARTERIAL MAINTENANCE CANNOT MAKE REPAIRS DUE TO PROJECT INTERFERENCE (AS DETERMINED BY NYCDOT).
- ALL EQUIPMENT, TRAILERS AND MATERIAL STORAGE MUST BE REMOVED.

#### 3. PARADES

- ALL EXCAVATIONS MUST BE BACKFILLED AND PAVED OR PLATES MUST BE RECESSED AND PAVED OVER FLUSH WITH PAVEMENT.
- FORMATION AND DISPERSAL AREA PLATES MUST BE RECESSED AND FLUSH WITH PAVEMENT (PLATES MUST BE SKID RESISTANT).
- ALL PAVEMENT DEFECTS MUST BE CORRECTED WITHIN OR ADJACENT TO THE WORK ZONE.
- THE CONTRACTOR IS RESPONSIBLE FOR ANY DEFECTS WITHIN THE IMMEDIATE VICINITY IF NYCDOT STREET & ARTERIAL MAINTENANCE CANNOT MAKE REPAIRS DUE TO PROJECT INTERFERENCE (AS DETERMINED BY NYCDOT).
- ALL EQUIPMENT, TRAILERS AND MATERIAL STORAGE MUST BE REMOVED.

#### 4. MAYORAL EVENTS

- ALL EXCAVATIONS MUST BE BACKFILLED AND PAVED OR PLATES MUST BE RECESSED AND PAVED OVER FLUSH WITH PAVEMENT.
- ALL PAVEMENT DEFECTS MUST BE CORRECTED WITHIN OR ADJACENT TO THE WORK ZONE.
- THE CONTRACTOR IS RESPONSIBLE FOR ANY DEFECTS WITHIN THE IMMEDIATE VICINITY IF NYCDOT STREET & ARTERIAL MAINTENANCE CANNOT MAKE REPAIRS DUE TO PROJECT INTERFERENCE (AS DETERMINED BY NYCDOT).
- ALL EQUIPMENT, TRAILERS AND MATERIAL STORAGE MUST BE REMOVED.
- D. ALL RELOCATION WORK BY THE UTILITIES SUCH AS; CON EDISON, TELEPHONE, GAS AND CABLE COMPANIES SHALL PRECEDE THE CONTRACTORS' START OF WORK ON ALL AFFECTED ROADWAYS IN THE IMPACTED CONTRACT AREA.
- E. THE CONTRACTOR IS ADVISED THAT OTHER CONTRACTORS MAY BE WORKING IN THE GENERAL AREA DURING THE TERM OF THIS STIPULATION. IN WHICH EVENT, THE CONTRACTOR MAY REQUIRE MODIFICATIONS BY THE OCMC-STREETS.
- F. THE PERMITTEE IS NOT AUTHORIZED TO ENTER, OCCUPY OR USE ANY PUBLICLY-OWNED OR PRIVATELY OWNED, NON-PAVED, LANDSCAPE OR NON-LANDSCAPED LOCATION WITHOUT SPECIFIC WRITTEN PERMISSION. WHEN THE LOCATION IS WITHIN THE RIGHT-OF-WAY OF A LIMITED-ACCESS ARTERIAL HIGHWAY, WRITTEN APPROVAL FROM THE NYCDOT OCMC-HIGHWAYS IS REQUIRED. WHEN THE LOCATION IS WITHIN THE RIGHT-OF-WAY OF A PUBLIC STREET OR PUBLIC PARK, WRITTEN APPROVAL FROM THE NEW YORK CITY DEPARTMENT OF TRANSPORTATION OR NEW YORK CITY DEPARTMENT OF PARKS AND RECREATION IS REQUIRED. WHEN THE LOCATION IS WITHIN THE RIGHT-OF-WAY OF ANY OTHER JURISDICTION SUCH AS PRIVATE PROPERTY, STATE, FEDERAL ETC., IT IS THE PERMITTEE'S RESPONSIBILITY TO DETERMINE THE PROPERTY OWNER AND OBTAIN THE WRITTEN APPROVAL.
- G. THE PERMITTEE SHALL ADHERE TO THE NYCDOT BUREAU OF BRIDGES' SPECIAL PROVISIONS FOR LANDSCAPE PROTECTION, MAINTENANCE AND RESTORATION, ITEMS 1.18.15 THROUGH 1.18.19, WHENEVER AND WHEREVER ANY OF THE PERMITTEE'S ACTIVITIES OCCUR WITHIN A LIMITED ACCESS ARTERIAL HIGHWAY RIGHT OF WAY.
- H. NO DEVIATION OR DEPARTURE FROM THESE STIPULATIONS WILL BE PERMITTED WITHOUT THE PRIOR WRITTEN APPROVAL FROM THE OCMCSTREETS. REQUEST FOR SUCH MODIFICATIONS SHALL BE SUBMITTED TO THE OFFICE OF THE OCMC-STREETS, NEW YORK CITY
  DEPARTMENT OF TRANSPORTATION, A MINIMUM OF TWENTY (20) DAYS IN ADVANCE FOR CONSIDERATION.
- I. FOR ANY CONSTRUCTION ACTIVITY RESULTING IN THE FULL CLOSURE OF A ROADWAY FOR MORE THAN 180 CONSECUTIVE CALENDAR DAYS, THE CONTRACTOR MUST PRODUCE AND SUBMIT A COMMUNITY REASSESSMENT, IMPACT AND AMELIORATION (CRIA) STATEMENT TO NYCDOT PLANNING AND OBTAIN THEIR APPROVAL BEFORE APPLYING FOR PERMITS, IN COMPLIANCE WITH THE PROVISIONS OF LOCAL LAW 24 STREET CLOSURE LAW.

BNEC-18-896

BED-778A

PROJECT:

INSTALLATION OF TRUNK AND DISTRIBUTION WATER MAINS IN ATLANTIC AVENUE

BETWEEN CARLTON AVENUE AND SOUTH PORTLAND AVENUE

January 24, 2019

Page 6 of 6

#### **GENERAL NOTES** (CONTINUED)

- FOR THIS PROJECT THE CONTRACTOR SHALL FURNISH, INSTALL AND MAINTAIN ALL NECESSARY ADVANCE WARNING AND DETOUR SIGNS, TEMPORARY CONTROL DEVICES, BARRICADES, LIGHTS AND FLASHING ARROW BOARDS IN ACCORDANCE WITH THE "MANUAL ON UNIFORM TRAFFIC CONTROL DEVICES," THE TYPICAL SCHEMES INCLUDED IN THIS SPECIFICATION; AND AS ORDERED BY THE ENGINEER-IN-CHARGE AND THE OCMC-STREETS.
- K. THE CONTRACTOR SHALL BE RESPONSIBLE FOR IDENTIFYING HIS CONSTRUCTION SIGNAGE. THE IDENTIFICATION SHALL INCLUDE THE CONTRACTOR'S NAME, SPONSORING AGENCY NAME AND THE CONTRACT NUMBER. THE IDENTIFICATION SHALL BE PLACED ON THE BACK OF THE SIGN. THE LETTERING SHALL BE THREE (3) INCHES HIGH.
- THE OCMC-STREETS RESERVES THE RIGHT TO VOID OR MODIFY THESE STIPULATIONS SHOULD CONSTRUCTION FAIL TO COMMENCE WITHIN TWO (2) YEARS OF THE SIGNED DATE OF THESE STIPULATIONS.

NICOLAS DAGHER, P.E.

**EXECUTIVE DIRECTOR** 

**OCMC** 

DIRECTOR

**OCMC-STREETS** 



# NYC DDC BED 778A CP System Survey and Engineering Study of Soils and Stray Currents Cathodic Protection System Design

#### **Prepared For:**

NYC Department of Design and Construction 30-30 Thomson Ave Long Island City, NY 11101

Prepared By:

CorrTech, Inc. 25 South Street Hopkinton, MA 01748

CorrTech, Inc. Report No. 7475-FOR-02-3 NYC DDC Task Order 006 Contract: AA-GEDRC001

> Submitted: December 2018 Revised: January 23, 2019 Final: January 31, 2019

#### **Table of Contents**

INTR	ODUCTION	1
CON	CLUSION	1
RECC	OMMENDATIONS	2
DISC	USSION	4
DESI	GN PARAMETERS	5
•	ENDIX I  Soil Resistivity Tabulations Stray Current Test Results Cathodic Protection Design Worksheets Material List - Engineers Estimate  ENDIX II	
•	Cathodic Protection Design Drawings	

BED-778A CP-1

BED-778A CPD-1 through BED-778A CPD-3

#### INTRODUCTION

On June 28, 2011, CorrTech, Inc. entered into agreement with the NYC Department of Design and Construction to provide cathodic protection design, construction support, field testing, final system testing, and as-built documentation for cathodic protection systems of trunk water main installations throughout NYC. The BED 778A project is located in Brooklyn, New York and runs along Atlantic Avenue between South Oxford St. and Carlton Ave. It is estimated that approximately 643 linear feet of 48-in steel pipe and 65 linear feet of 36-in steel pipe and associated fittings will be installed under this contract. Three segments of new steel water main, isolated on the west and before and after the LIRR crossing, will be protected by a cathodic protection system designed by CorrTech. Work is being completed under CorrTech, Inc. Job No. 7475, Task Order 006, issued under contract GEDRC001, registration number 20121401831.

Field testing was performed on December 10<sup>th</sup> and 13<sup>th</sup>, 2018 to obtain soil resistivity data and to perform stray current monitoring in the approximate areas in which the new steel water trunk main is to be installed. Data collected has been used to design the sacrificial cathodic protection systems. In addition to the field testing, a cursory review of area utilities was completed.

CorrTech, Inc. provides corrosion engineering expertise in accordance with specifications section 5.04A of New York City Department of Environmental Protection (NYCDEP) "Specifications for Trunk Main Work".

CorrTech's design considerations for the subject piping are based on piping geometries provided to CorrTech in December 2018, with latest revision date 11-28-2018 (SHT 5 of 12).

#### CONCLUSION

Based on the field-testing protocol and test results obtained during the system evaluation and energization, the following conclusions are presented:

- Insulating flange pipe assemblies are required on the western connection to existing
  pipe. Based on the test results obtained on the existing pipe to be connected to the
  western end of the proposed pipe (installed under project PDK-003/14), effective
  cathodic protection requires that an insulating flange be installed along with the closure
  sleeve at the point of connection.
- 2. The average soil resistivity measured along the construction route was found to be approximately 23,333 ohm-cm. Measured values ranged from 23,000 ohm-cm to 26,000 ohm-cm. The soil resistivity study indicates that the area soils are classified as mildly corrosive to metallic structures. Steel piping installed in this area will require corrosion control measures that will include an external dielectric coating system, isolation of the new piping from existing piping and other metallic structures (and in-line isolation at butterfly valves), and sacrificial anode cathodic protection that will provide adequate corrosion control for an excess of 50 years.

<sup>&</sup>lt;sup>1</sup> This publication includes "Special Provisions for Trunk Main Work"; and "Specification for Furnishing, Delivering and Laying Steel Pipe and Appurtenances".

- 3. Stray current effects measured along the construction route are considered to be substantial. The magnitude of variations observed indicates the existence of dynamic stray DC voltage effects from the LIRR Tunnel that parallels and crosses this proposed piping. Significant stray current effects were found on test stations on the existing piping to the east and to the west of the proposed piping installation. Therefore, an insulating joint is proposed at the 48-in tie-in to existing piping on the western-most section of the new piping as well as two more on both sides of the 36-in LIRR crossing. This will help mitigate stray current effects that are present in this area.
- 4. A dielectric coating on the new piping, galvanic anodes, isolation of the piping at all valves and outlets, and isolation of the piping from other underground utilities or metallic structures will serve to mitigate the effects of stray current.

#### **RECOMMENDATIONS**

While the soils in the area are considered mildly corrosive, the effect of dynamic stray current and minimum life expectancy of 50 years must be considered. In order to protect against passive corrosion and active corrosion caused by stray current, the newly installed steel pipe should be installed with an external coating system, electrical isolation, and sacrificial anode type cathodic protection system. The following are required for the system to function as designed:

- Flange isolation assemblies are required where the new steel pipe connects to existing
  piping on the west end connection. Insulating flanges must also be installed at all
  butterfly valve chambers and at any/all ductile iron or cast-iron main connections. These
  have been indicated on the design drawings.
- 2. The new steel piping must have a high-quality dielectric coating, such as a tape wrap system or bonded polyurethane coating system, applied to any and all steel pipe surfaces that are in contact with the surrounding soil environment. This includes piping and flanges inside valve vaults that are frequently submerged, as well all direct-buried flanges and piping. The dielectric coating system should be applied to all piping associated with the air cock hydrants and blow-off assemblies.
- 3. Sacrificial magnesium anodes, permanent reference electrodes, pipe test wires, steel counter electrodes, and flush-to-grade test stations at the locations indicated on the design drawings must be installed adjacent to the direct-buried piping, as per design drawings. All test stations must be installed on the inside of nearby curbs in order to prevent the enclosures from being subject to vehicular traffic and to make them easier to locate for future testing.
- 4. Fiberglass reinforced plastic (FRP) shields must be installed around the pipe at any/all points of contact with reinforced concrete, steel support beams, or similar structures. Link-seal isolating casing spacers should be installed at all through-wall penetrations of the new piping in valve vaults. Electrical isolation between the new steel piping and other structures is of critical importance.

- 5. Construction inspection, interim testing and final testing shall be performed by CorrTech personnel in concert with the REI team. Testing must verify that the installed cathodic protection system meets the criteria set forth by NACE International Standard Practice SP0169, which requires control of external corrosion on underground or submerged metallic piping systems at all locations.
- 6. Based on the cathodic protection design worksheets and pipe network, the following table summarizes the direct-buried piping segment for BED 778A:

Pipe Segment	Location and Description	No. of Anodes	No. of Anode Test Stations
1	ATLANTIC AVE FROM SOUTH OXFORD ST TO CARLTON AVE	35	3
2	ATLANTIC AVE FROM SOUTH OXFORD ST TO CARLTON AVE	6	1
3	ATLANTIC AVE FROM SOUTH OXFORD ST TO CARLTON AVE	15	1

#### **DISCUSSION**

The coated steel water main piping associated with project BED 778A consists of approximately 643-ft of 48-inch steel trunk water main and 65-ft of 36-in steel trunk water main. Testing was completed in and around Atlantic Ave, following the layout of the piping system.

The purpose of the pre-constructing testing and subsequent evaluation is to quantify the levels of stray traction DC currents and to evaluate the area soil resistivity along the proposed construction route. Stray current testing was performed in and around the area where the new pipe will be installed. Significant stray current effects were measured at the western end of the proposed piping near the intersection of South Oxford St and Atlantic Ave. Similar stray current was found further east between Cumberland St and Carlton Ave. Test stations on existing piping were used to monitor stray current effects. Variations in potentials were measured to be approximately 170-mV at the test station between Carlton Ave and Cumberland St, and 270-mV at the test station near South Oxford Ave.

The proposed area of construction for the new steel water main being installed as part of BED 778A will be subjected to adverse effects from stray traction DC currents. Mitigation techniques employed in this design include a dielectric coating of the pipe, the use of galvanic anodes for corrosion protection, and proper isolation of the piping segments subjected to the stray current.

Soil resistivity measurements were obtained at three locations using a Collins Rod and calibrated Wheatstone Bridge. Depths obtained ranged from 3-feet to 4-feet. The data obtained is shown in Appendix I of this report. Soil resistivity ranged from a low of 23k ohm-cm to a high of 26k ohm-cm. Lower resistivity areas likely exist at locations that are likely subject to accumulation of road salt, among other contaminants. The mean soil resistivity is approximately 24.333k ohm-cm. This is a reasonable representation of the average soil resistivity in this area.

The measurement of soil resistivity has been used for years as an indicator of the corrosivity of soil. Soil resistivity is the reciprocal of conductivity; the lower the resistivity, the easier current flows through the soil. Of the measurable soil characteristics, resistivity is generally accepted as the primary indicator of soil corrosivity. Resistivity is a property of the bulk volume of soil and electrolytes.

Although no universal standard has been accepted, (by an organization such as the American Society for Testing and Materials or the National Association of Corrosion Engineers), it is generally agreed that the classification shown below, or other similar classifications, reflect soil corrosivity.

Resistivity (Ohm-Cm)	<u>Classification</u>
< 1,000	Extremely Corrosive
1,000 to 3,000	Highly Corrosive
3,000 to 5,000	Corrosive
5,000 to 10,000	Moderately Corrosive
10,000 to 25,000	Mildly Corrosive
> 25.000	Progressively Less Corrosive

The above table provides qualitative insight to the expected corrosion exposure of a metallic structure in a soil of known resistivity. Accordingly, deterioration can generally be expected to be rapid and relatively severe in soils below 1,000 ohm-cm. This does not mean, however, that severe corrosion will not occur in soils of higher resistivity. In fact, depending on chemical conditions, severe corrosion can occur in soils above 25,000 ohm-cm. The table only indicates that the latter occurrence is generally not observed.

The review of the plans for the new steel water main indicates that there are multiple ties to existing structures. The installation of insulating flanges is required for any/all tie-ins to the existing water supply network, as well as any butterfly valve connections and at any/all ductile iron or cast-iron distribution tie-in points. The installation of electrical isolation flange assemblies contains the cathodic protection to only the in-scope piping, which in turn produces a more concise, manageable cathodic protection system.

BED 778A is to be connected to an existing 48-inch water main on the eastern end with a 48-inch closure sleeve, with reasonable assurance provided by NYC DEP BWSO ME&QA that the existing 48-inch water main has effective cathodic protection. If the existing CP systems remain functional throughout the life of the new system, the cathodic protection design parameters for the new 48-inch water main should not be affected. However, stray current effects measured in this area, along with the proximity of the proposed piping to the LIRR tracks, produce a high likelihood of stray current pickup or discharge. Test stations installed on existing piping east and west of the proposed piping route showed higher potentials with stray current variation, indicating that the piping is subject to DC current pickup. The proposed piping may be subject to DC current discharge, which is where corrosion damage occurs, and will cause the new anodes to expire prematurely. Introducing new anodes in an area prone to stray current may also provide the stray current additional pickup points on the piping. Discharge points and severe corrosion may result elsewhere along the piping. Therefore, isolation of the piping at three key spots is recommended for stray current damage mitigation.

The cathodic protection design created by CorrTech, Inc. assumes that the piping will be electrically isolated and provided with a high-quality dielectric coating system (such as a tape wrap or polyurethane coating system) and installed on all steel piping in contact with the soil environment. The piping associated with the 20-in connection, air cock hydrants and blow-offs should be coated with this coating system as well as electrically isolated from the steel trunk water main. With the installation of three (3) 48" steel isolating flanges, there will be a total of three (3) piping segments associated with the BED 778A project relative to cathodic protection. Please refer to Appendix II for the associated Ground Bed Design Worksheets.

#### **DESIGN PARAMETERS**

The following NYC DEP cathodic protection design criteria have been applied to facilitate the final design calculations:

- Percent of bare pipe 1.00%.
- Required current density 2 mA/ft² for direct buried piping.
- Pipe coating quality 25,000 ohm-cm
- 50-year design life for the cathodic protection anodes
- Anode consumption rate of 17-pounds per ampere-year
- 50% anode consumption utilization factor

The current density of 2-mA/ft2, coupled with the percentage of bare piping of 1.00%, are relatively conservative parameters for design calculations in higher resistivity soils. For higher resistivity soils, more anodes are required to meet the current density requirement. Industry experience confirms that in higher resistivity soils, current density requirements are reduced. Conversely, in lower resistivity soils, more anodes are required to meet the 50-year design life, given the same parameters.

The magnesium anodes will be divided into groups and these groups will be distributed along the isolated piping segments. Installing the anodes in individual groups enables current distribution to the 48-in piping in each segment and provides multiple ground beds as backup in the event of damage to one groundbed. The additional groundbed test stations also provide for a more thorough assessment of the piping.

The cathodic protection design has been prepared in accordance with NACE Standard Practice SP0169 (formerly RP0169), "Control of External Corrosion on Underground or Submerged Metallic Piping Systems". This standard practice presents procedures and practices for achieving effective control of external corrosion on buried or submerged metallic piping systems.

These recommendations are also applicable to many other buried or submerged metallic structures. They are intended for use by corrosion control personnel concerned with the corrosion of buried or submerged piping systems, including oil, gas, water, and similar structures. This standard describes the use of electrically insulating coatings, electrical isolation, and cathodic protection as external corrosion control methods. The standard contains specific provisions for the application of cathodic protection to existing bare, existing coated and to new piping systems. Also included are procedures for control of interference currents on pipelines.

Sacrificial anode cathodic protection provides protection with no external power source or rectifier. Sacrificial anodes are designed to corrode, thereby protecting the steel structure being installed. Energy for the sacrificial anode system is provided by the difference in the electrochemical level between the anode and the structure being protected. Typically, magnesium anodes are utilized to protect steel structures -- because the magnesium anode is electrochemically more active, it will corrode preferentially when connected to steel - providing the basis of a cathodic protection system.

A sacrificial anode installation is also a DC circuit with positive current supplied by the anodes and a return negative current supplied from the structure. The driving voltage of the sacrificial anode circuits is approximately 1.2 volt, the difference between magnesium and steel, although for more active steel and less active magnesium, this value can be lower (and vice versa). A conservative parameter of 0.9 volt has been used in the design of this system.

Ohm's Law (E=IR) is valid for DC circuits, where E is the driving voltage, or rectifier output, of the circuit, I is the resulting current magnitude and R is the resistance of the circuit. Proper system design seeks to minimize the resistance of the circuit using an anode ground bed design. Sacrificial anode systems do not provide as much energy output as the impressed current design and therefore do not function properly in some applications where cathodic protection is required. Sacrificial systems require that the structure is first coated with a tightly adhered coating system and is also electrically isolated from all other metallic structures and

system components. It is important to understand that pipe coating alone is not enough to provide complete corrosion control. Coatings must be supplemented with cathodic protection.<sup>2</sup>

NACE requirements specify that the cathodic protection of buried steel structures must be evidenced by two criteria. Firstly, adequate steel polarization is needed to ensure that the electrochemical processes have been established in order to arrest corrosion of the steel surface. Secondly, the cathodic protection design should be constructed and implemented in order to allow for field-testing protocol. Protection levels with respect to polarization criteria can then be verified. All testing is performed in order to demonstrate that adequate cathodic polarization exists on the protected structure. Polarization criteria must consider any significant drop in the field measurements conducted. This is important both to satisfy the regulations as well as to ensure the preservation of pipe integrity. The primary focus of testing protocol and system design is to ensure that corrosion of any exposed steel has been mitigated.

Sacrificial anode design utilizes several electrical parameters as input to the CorrTech, Inc. design calculation worksheet. The calculation worksheets for the total pipe section is included in this report as Appendix II.

In addition to the soil resistivity data, pipe geometry and anode dimensions and weight, the above design criteria are inputs to the design. The anode-to-remote earth resistance calculation is based on Dwight's Equation for a single horizontal anode.

$$R = \left(\frac{0.00521p}{L}\right) \left( \ln \left(\frac{4L^2 + 4L\sqrt{s^2 + L^2}}{dS}\right) + \frac{S}{L} - \frac{\sqrt{S^2 + L^2}}{L} - 1 \right)$$

Where:

R = resistance in ohms

L = anode length in feet

S = twice the depth of anode in feet

d = anode diameter in feet

 $\rho$  = resistivity in ohm-cm

In is the natural logarithm function

This calculation provides the resistance for one (1) anode set in the measured average soil resistivity. The resistance to ground of the pipe is also calculated in the worksheet. Both the theoretical current requirement based on current density applied to the percentage of bare steel pipe, as well as the theoretical current output based on the circuit resistance of the pipe and anodes, are calculated and compared in the worksheet. The number of anodes to be installed is a variable input in the worksheet that determines total anode circuit resistance based on parallel resistance theory. The check in the design calculation worksheet indicates that the comparison of theoretical current output of the design (determined by number of anodes, soil resistivity, anode dimensions, and other parameters), is at least between -25% and 25% of the required current given by the current density and percentage bare piping parameters.

<sup>&</sup>lt;sup>2</sup> However, as defined in Sections 4 and 5 of NACE SP0169, cathodic protection can be provided to uncoated structures under certain conditions.

The final total anode current output value is used to calculate the life of the anode system based on the magnesium anode consumption rate and 50% utilization. The life expectancy of anodes on these cathodically protected piping segments is in excess of 50 years.

Based on the cathodic protection design worksheets and pipe network, the following table summarizes the direct buried pipe segments for BED 778A:

Pipe Segment	Location and Description	No. of Anodes	No. of Anode Test Stations
1	ATLANTIC AVE FROM SOUTH OXFORD ST TO CARLTON AVE	35	3
2	ATLANTIC AVE FROM SOUTH OXFORD ST TO CARLTON AVE	6	1
3	ATLANTIC AVE FROM SOUTH OXFORD ST TO CARLTON AVE	15	1

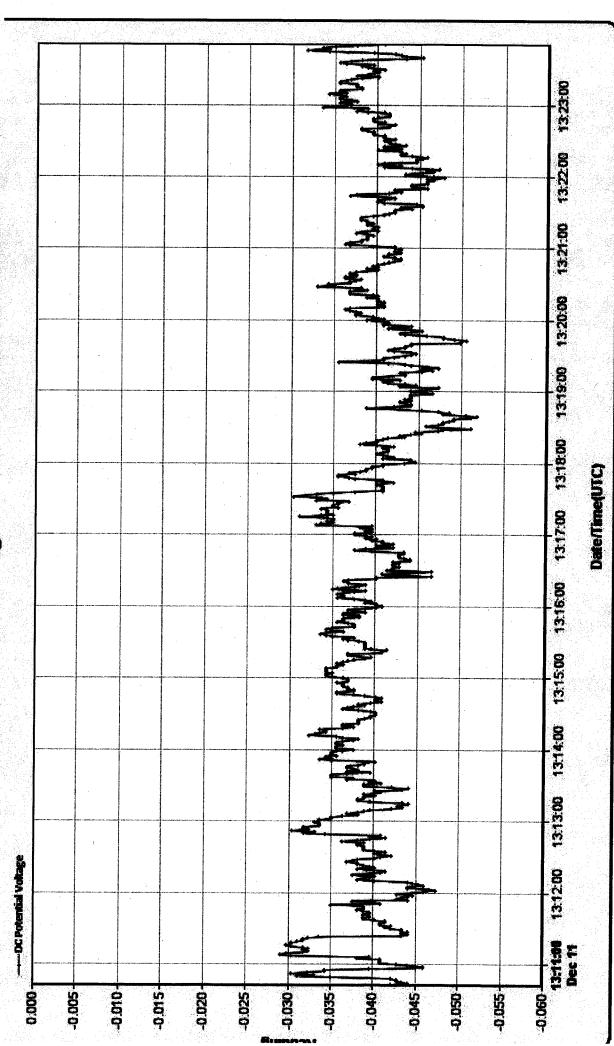
#### **APPENDIX I**

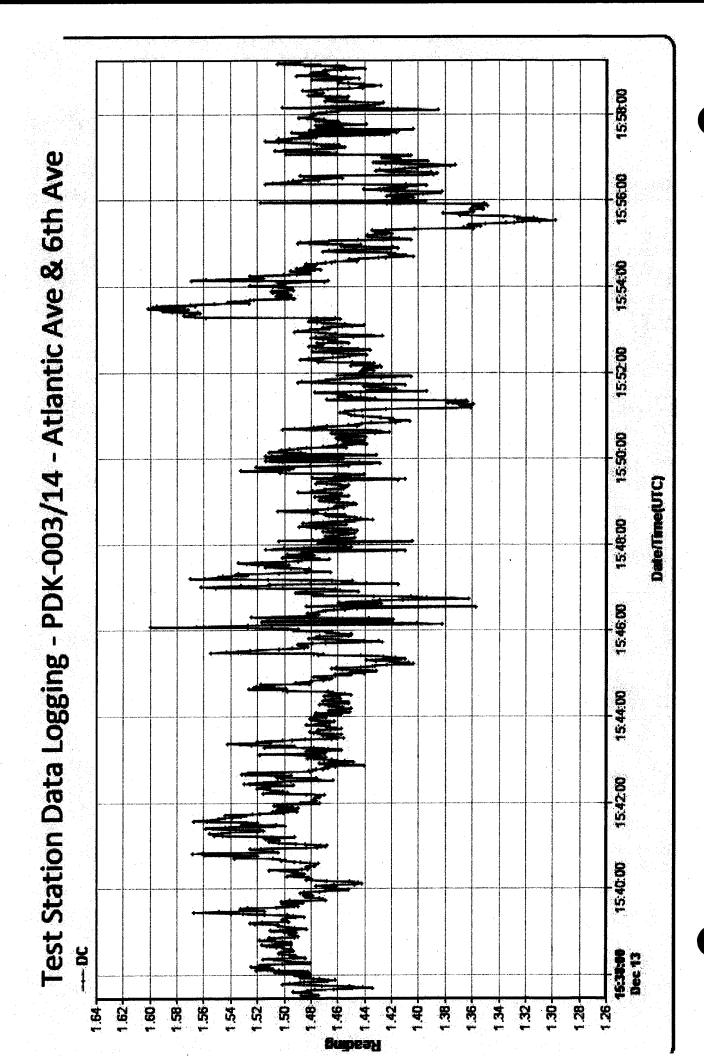
Soil Resistivity Tabulations
Stray Current Test Results
Cathodic Protection Design Worksheet
Material List - Engineers Estimate

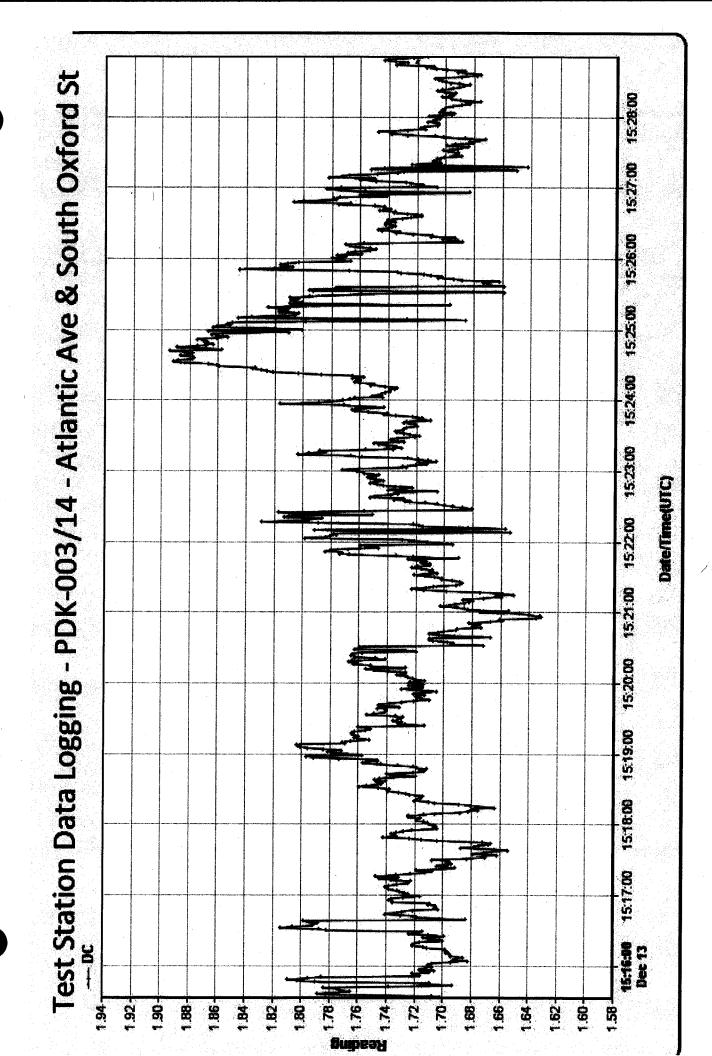
Client: Project:	NYC DDC Task Order 006 - BED	778A	CorrTech Job Number:  Date:	7475	
Test Number	Resistivity (ohm-cm)	Location			Soil Type
1	23,000	Atlantic Ave and Cumberland St	reet		Grass
2	24,000	Atlantic Ave between Cumberlan	nd St and Carlton Ave		Soil
3	26,000	Atlantic Ave and Carlton Ave			Soil

•

BED 778A - Stray Current Monitoring - Atlantic Ave & Cumberland Street







#### CorrTech Inc., Groundbed Design Worksheet NYC DDC Water Trunk Main Cathodic Protection

Client:

NYC DDC

Project: BED 778A

Date:

12/14/18

Atlantic Ave between So Oxford St and Carlton Ave

\*average of 3 resistivities

Description:

500-ft of 48-in Water Trunk Main

Segment:

Structure Calculations		ENTER	SURFACE AREA
Length of pipe	ft	500	6,280 ft2
Diameter	ft	4	
Length of pipe	ft		0 ft2
Diameter	ft.		
			6,280 ft2

**Circuit Calculations** 

 Soil Resistivity (ohm-cm)
 24,333 ohm-cm

 Coating Quality (% bare)
 1.00%

 Pipe Surface requiring protection
 62.80 FT^2

 Pipe electrically isloated (yes/no)
 yes

 Coating quality OHM-FT2
 25000 OHM-FT^2

 Pipe to Earth Resistance
 3.98 OHM

 Theoretical Current Required (ma/ft2)
 2 ma/ft^2

 Theoretical Current Requirements
 0.1256 AMPS

Individual anode resistance

20.11 square of S2+L2 factor 60.13 resistivity x .0052 factor 1.51 log value 144.98 Horizontal anode resistance

Anode Ingot Diameter (feet) Anode Ingot Length (feet) 2 time anode depth (feet)

**Anode Parameters** 

Anode Weight (lbs)

Anode Type

0.292 see notes below 2.104 see notes below 20

Magnesium anode, prepackaged

17

183.47 Vertical anode resistance

Circuit Resistance Current Requirements

Anode life based on anodes to be instal		YEARS		50% anode efficiency
Consumption Rate (lb/A-yr)	17.00			
Current output of system	0.1108	AMPS		
Total circuit resistance	8.12	OHMS		
Number of anodes to be installed	35	2.33 GB TS	11.79%	Yes
Individual anode output	0.006	AMPS	Check	Between -20% and 20%
Driving Potential (v)	0.9	VOLTS		
Anode Resistance to Earth	plug in Resistance value 144.98	OHMS		

Design conforms to the following standards:

National Association of Corrosion Engineers (NACE) Standard Recommended Practice SP 0169 latest revision



NOTES on anode dimensions:

Bare anode dimensions were considered due to the fact that the life of the anode is more dependent on the actual anode size than the packaging backfill.

The backfill may leech into surrounding earth as time progresses, which will cause depletion not related to the anode performance or cathodic protection mechanisms.

Other than erosion / leeching effects described above, the anode backfill is NOT consumable and will remain stable throughout the operational life of the anode.

Dwight's formula, utilized above, does not consider the inherent resistivity of the backfill.

For this reason, bare anode dimensions, when factored into the calculations, offer more conservative estimates as to the number of anodes required.

#### CorrTech Inc., Groundbed Design Worksheet NYC DDC Water Trunk Main Cathodic Protection

Client:

**NYC DDC** 

Project: BED 778A

Date:

12/14/18

Atlantic Ave between So Oxford St and Carlton Ave

\*average of 3 resistivities

Description:

100-ft of 36-in Water Trunk Main

Segment:

2

Structure Calculations		ENTER	SURFACE AREA
Length of pipe	ft	100	942 ft2
Diameter	ft	3	
Length of pipe	· ft		0 ft2
Diameter	ft		
			042 62

**Circuit Calculations** 

Soil Resistivity (ohm-cm) 24,333 ohm-cm Coating Quality (% bare) 1.00% Pipe Surface requiring protection 9.42 FT^2 Pipe electrically isloated (yes/no) yes Coating quality OHM-FT2 25000 OHM-FT^2 Pipe to Earth Resistance 26.54 OHM Theoretical Current Required (ma/ft2) 2 mA/ft^2 Theoretical Current Requirements 0.0188 AMPS

Individual anode resistance

Anode Parameters20.11 square of S2+L2 factorAnode TypeMagnesium anode, prepackaged60.13 resistivity x .0052 factorAnode Weight (lbs)171.51 log valueAnode Ingot Diameter (feet)0.292 see notes below144.98 Horizontal anode resistanceAnode Ingot Length (feet)2.104 see notes below2 time anode depth (feet)20183.47 Vertical anode resistance

Circuit Resistance Current Requirement

Anode life based on anodes to be installe	d	169.01	YEARS	considers	50% anode efficiency
Consumption Rate (lb/A-yr)		17.00			
Current output of system		0.0178	AMPS		
Total circuit resistance		50.70	OHMS		
Number of anodes to be installed		6	0.40 GB TS	5.78%	Yes
Individual anode output		0.006	AMPS	Check	Between -20% and 20%
Driving Potential (v)		0.9	VOLTS		
Anode Resistance to Earth	plug in Resistance value	144.98	OHMS		
Circuit Resistance Current Requirement					

#### Design conforms to the following standards:

National Association of Corrosion Engineers (NACE)
Standard Recommended Practice SP 0169 latest revision



#### NOTES on anode dimensions:

Bare anode dimensions were considered due to the fact that the life of the anode is more dependent on the actual anode size than the packaging backfill.

The backfill may leech into surrounding earth as time progresses, which will cause depletion not related to the anode performance or cathodic protection mechanisms.

Other than erosion / leeching effects described above, the anode backfill is NOT consumable and will remain stable throughout the operational life of the anode.

Dwight's formula, utilized above, does not consider the inherent resistivity of the backfill.

For this reason, bare anode dimensions, when factored into the calculations, offer more conservative estimates as to the number of anodes required.

#### CorrTech Inc., Groundbed Design Worksheet NYC DDC Water Trunk Main Cathodic Protection

Client:

**NYC DDC** 

Project: BED 778A

Date:

12/14/18

Atlantic Ave between So Oxford St and Carlton Ave

\*average of 3 resistivities

Description:

65-ft of 48-in Water Trunk Main

Segment:

Structure Calculations		ENTER	SURFACE AREA
Length of pipe	ft	65	816 ft2
Diameter	ft	4	
Length of pipe	ft		0 <del>ft</del> 2
Diameter	ft		
			816 ft2

**Circuit Calculations** 

Soil Resistivity (ohm-cm) 24,333 ohm-cm Coating Quality (% bare) 1.00% Pipe Surface requiring protection 8.16 FT^2 Pipe electrically isloated (yes/no) yes Coating quality OHM-FT2 25000 OHM-FT^2 Pipe to Earth Resistance 30.62 OHM Theoretical Current Required (ma/ft2) 2 mA/ft^2 Theoretical Current Requirements 0.0163 AMPS

Individual anode resistance

20.11 square of S2+L2 factor 60.13 resistivity x .0052 factor 1.51 log value

144.98 Horizontal anode resistance

**Anode Parameters** 

Anode Type Anode Weight (lbs) Anode Ingot Diameter (feet) Anode Ingot Length (feet) 2 time anode depth (feet)

Magnesium anode, prepackaged 17 0.292 see notes below

20

2.104 see notes below 183.47 Vertical anode resistance

**Circuit Resistance Current Requirements** 

Anode life based on anodes to be installed	ed 335.73	YEARS	considers :	50% anode efficiency
Consumption Rate (lb/A-yr)	17.00			
Current output of system	0.0223	AMPS		
Total circuit resistance	40.29	OHMS		
Number of anodes to be installed	15	1.00 GB TS	-36.82%	Yes
Individual anode output	0.006	AMPS	Check	Between -20% and 20%
Driving Potential (v)	0.9	VOLTS		•
Anode Resistance to Earth	plug in Resistance value 144.98	OHMS		

#### Design conforms to the following standards:

National Association of Corrosion Engineers (NACE) Standard Recommended Practice SP 0169 latest revision



#### NOTES on anode dimensions:

Bare anode dimensions were considered due to the fact that the life of the anode is more dependent on the actual anode size than the packaging backfill.

The backfill may leech into surrounding earth as time progresses, which will cause depletion not related to the anode performance or cathodic protection mechanisms.

Other than erosion / leeching effects described above, the anode backfill is NOT consumable and will remain stable throughout the operational life of the anode.

Dwight's formula, utilized above, does not consider the inherent resistivity of the backfill.

For this reason, bare anode dimensions, when factored into the calculations, offer more conservative estimates as to the number of anodes required.

CorrTech Inc. Project Contract Prepared

Atlantic Ave between So Oxford St and Carlton Ave BED 778A 12/14/18 Task Order 006 NYC DDC

Quantity and Cost Estimating

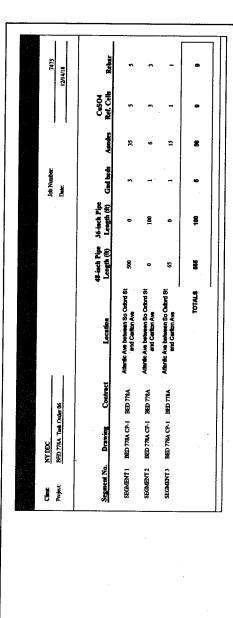
\$34,987.40 TOTAL-FURNISH AND INSTALL CATHODIC PROTECTION

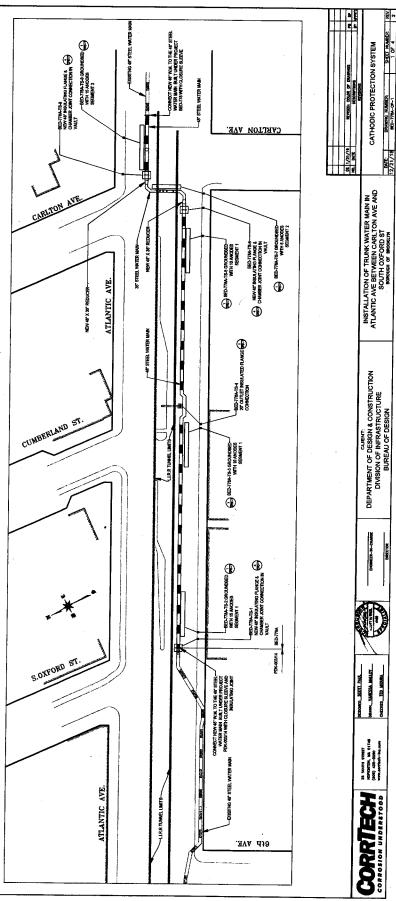
Item No	Description	Quantity	Measure U	Measure Unit Price Materials	Sub Total mtls	Unit Price Installation	Sub Total inst	Total
-	17-pound high potential magnesium anodes	35	4	6125.00	\$1,000,00	00 3210	00000	
·	Chiert Steel Tune Contine Wit	3 :	TOPO .	4123.00	4,000.00	91/3.00	39,800.00	216,800.00
1 (	Student Steel Type Splice Mit	18	each	\$26.00	\$468.00	\$50.00	\$900.00	\$1,368,00
<b>.</b>	AWG 8 HMWPE, Black (anode header cable)	1,000	feet	\$0.90	\$300.00	\$1.00	\$1,000,00	S1 900 00
4	AWG 10 THWN, Red	650	feet	\$0.42	\$273.00	9013	6650.00	6032 00
\$	AWG 10 THWN. White	260	foot	40.4	00.0014	00.16	00.000	3723.00
	AWC 10 TUMM Place	907	י בכו	30.47	3109.20	\$1.00	\$260.00	\$369.20
1 0	ANTO to mann a	0	feet	\$0.42	\$0.00	\$1.00	\$0.00	80.00
• •	AWG 10 IHWN, Green	0	feet	\$0.42	\$0.00	\$1.00	\$0.00	20.00
× •	Thermite welds, CA-15	14	each	\$2.80	\$39.20	\$50.00	8200 00	07 9578
6	Copper-copper sulfate reference cells w/50-ft HMWPE 12 yellow	6	each	\$500.00	\$4 500 00	\$50.00	\$450.00	24 950 00
10	Counter electrodes w/50-ft AWG 12 THWN Purple	6	each	\$48.00	\$432.00	00053	\$450.00	00.00
11	Burndy KS-17 Copper Split bolts (for anode splicing and test stations)	20	each	\$430	00 983	00.023	61 000 00	00.300
12	3M Supper 88- Black Electrical Tane (used with solice bit)	6	Tono	00.16	9400.00	930.00	31,000.00	31,060,00
12	2M 120 C Dubber Tone (2003 mile 2012)	07	eacu	\$2.00	\$100.00	\$0.00	<b>20</b> .00	\$100.00
2 5	JAM 130 C. Nubber 1 ape (used with splice Kit)	20	each	\$2.00	\$100.00	\$0.00	\$0.00	\$100.00
± ;	Cans 31M scotchkote electrical coating FD (used with splice kit)		each	\$50.00	\$250.00	\$0.00	\$0.00	\$250.00
<u>c</u> ;	Gallon can mastic coating (for cad-weld covering)	-	each	\$60.00	\$60.00	\$0.00	20.00	SK0.00
10	Test station housing (NYC DEP Standard)	7	each	\$500,00	\$3.500.00	\$250.00	\$1 750 00	00 050 53
17	Acrylic Tags for Labeling Test Stations	7	sets	\$20.00	\$140.00	\$10.00	\$70.00	\$210.00
							,	
					\$17,957.40		\$17 030 00	834.987.40
							20.000	2000

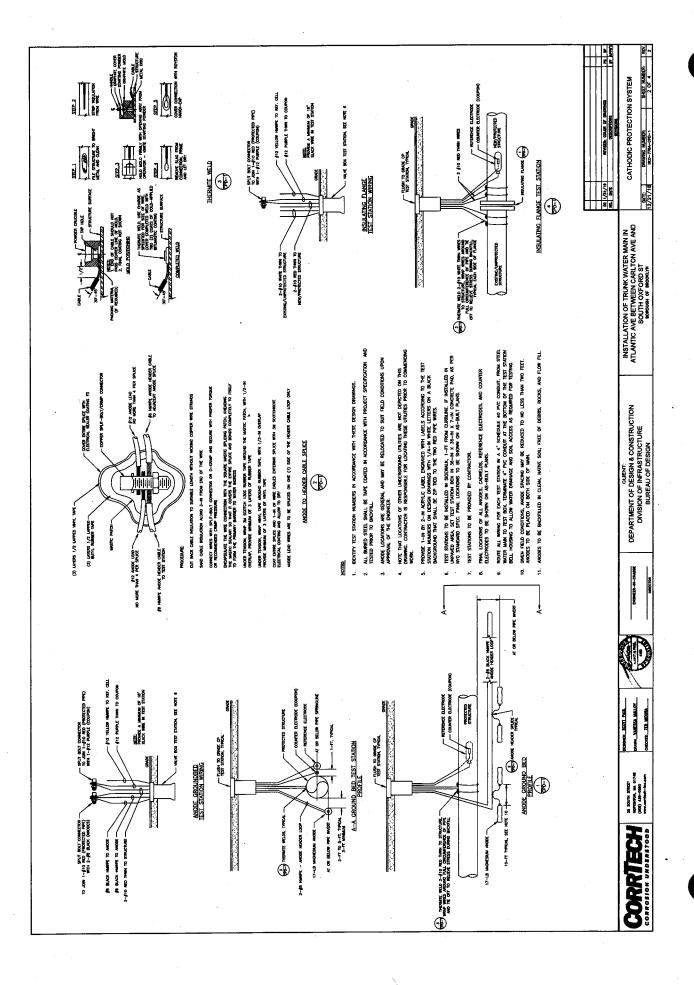
#### **APPENDIX II**

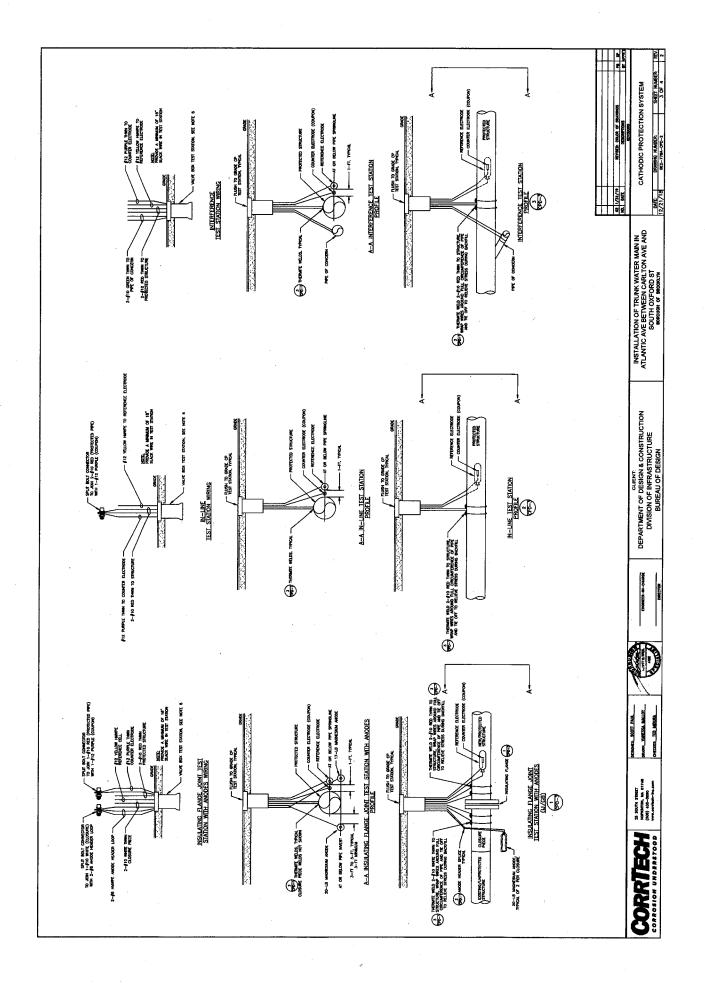
**Cathodic Protection Design Drawings** 

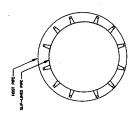
BED-778A-CP-1 BED-778A-CPD-1 through BED-778A-CPD-3











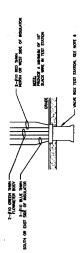
### CASING SPACER REQUIREMENTS:

Caring spacers that but willished to provide diedectric asparsition between the existing 72-in lock her used heat or provide diedectric asparsition between the existing 72-in lock her used heat page. In addition, the new pipe shall be caused with profyrationer and the external strates of the page and provided with secrificial smode exclusion in the direct burded excellent. Between separation is to exist the form of the correspondence of the page and provided with secrificial smode exclusion is the secret of the secrification in the direct burded exclusion is executed to desirable the secrification mode cathodic growther system.

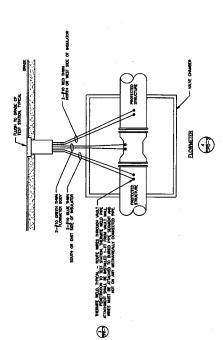
Electrical isolation must be monitored during installation. For each of the fibre individual insertions sciences of figh little of pipe, the electrical restinance between the criticing pape and ever tipe in the measured every day. The measured resistance shall not be less than 500-olms. The measurements shall be made in the presence of the resident impactor every day following pape installation.

Any values less than 500-chms shall be resolved before proceeding with additional pipe slip lining.





FLOWMETER TEST STATION WIRING



# CORRIECTION CONTROLL



ENDRICE-IN-CHARGE

## DEPARTMENT OF DESIGN & CONSTRUCTION DIVISION OF INFRASTRUCTURE BUREAU OF DESIGN

# INSTALLATION OF TRUNK WATER MAIN IN ATLANTIC AVE BETWEEN CARLTON AVE AND SOUTH OXFORDS TO BENOWEN OF BROOKIN

H		۴	H
	NSYSTEM	SHEET MUMBER:	4 OF 4
RYNBADME	CATHODIC PROTECTION SYSTEM	DRAWING MUMBER	BED-7784-CPO-3
		DATE	12/21/18
1			

## PROJECT SPECIFIC SPECIFICATIONS:

The Pipe Installation Contractor shall utilize and follow the cathodic protection design and specification that have been developed for this piping network and indicated in the design package generated by the NY DDC.

The contractor shall work with a cathodic protection materials supplier who has been providing technical support in the NYC Borougha for a minimum of Lycures to assist in system material supplier and an experiment and procurement. The material supplier shall provide on-site manufacturer representation to the Contractor during the construction project.

The Contractor shall provide new materials and equipment unless otherwise specifically indicated and specified. New materials and enginement to be provided shall be essentially the standard eathlogeed products of a nanufacienter regularly engaged in the manufaciente of each products. Advertals and equipment shall neet the applicable requirements of the Specification. All materials and equipment shall have evidence of UL approvided, when UL Standards exist. The Contractor shall use magnetism emodes, installed along the water main as shown on the approved design drawings. The system shall include associated test stations, insulating joints and all wiring and connections. All section of the water min installed under this contract shall be isolated from the remainder of the distribution system at the continuar by resulted intege joints or installed coupling. The water man being installed shall be divided must be builded and the divided must be builded and the divided must be installed as shall be marked at truterity valve, chemre pieces, blow-offs and art cost connections.

The new water main shall be isolated from steeres, conduits, reinforcing rods, casings and all other structures by physical means, or by the we of Digh Strength dielectric materials. They strhous shall be placed at pipeline crossings, as required or approved by the Engineer. Under NO circumstances shall the water main be shorted to a casing or steel reinforcing or other buried metallie structures not part of the eathbodic protection system.

At locations where casings are required, the pipeline shall be isolated from the casing by installing approved insulating devices such as non-metallic spacers.

Eighteen inches of stack shall be left on each wire in each test station. In the event a wire is less than eighteen inches it shall be extended with a wire of the same color and same gage or lower gage with an insulated electrical connector approved by the Engineer.

Test station wiring shall be placed in PVC conduit at all roadway crossings.

# QUALITY CONTROL INSPECTION AND TESTING:

To enzure that the endocing protection system is businessing protection extends for protection as stated in NACE
Recommended Practice SPO(56) falset for trivials) are not, fadi tests shall be performed by the NYC DIO NACE Corrosion Specialist in concert with and in supported (the REI test). BEIT shall control Corr Less RES 420-304 for subsection protection abstract and abstract the REI test and subsect to the REI shall be subsection, and the calculation about the conclusion and the calculation are not concerted and approved to the REI in carring that the calculation protection is installed properly, is supported and tested at Key militations and is connected and functional at the cast of the project.

DEP-BWNO-ME/QA shall be informed about the testing and, at its option, may visit the interim testing, however the responsible party for the contract i.e. DEP shall witness all final testing.

monde to based who the orbits give a critical item and airly in insultation to loace end spikes must be observed by the NYC DIOC NACE Corresion Specialist's nonecart with an fin support of the REI feam. During insultation, testing shall be performed on each snode groundhed and isolated pipe section or going of sections of completed pipe over 2,000 feet in length.

An interim report for each section shall be embanized to the REI Tean. Insulating Bange bits must be steed for effectiveness by the NYC DEO VANCE for contein Specialists to backfulls to be supplied to the ensulation. The completes The completes cathodis protection system shall be tested prive to final arterioration, and spice-lossed potential testing shall be reported following final restoration.

The cathodic protection system shall not be considered complete until a Final Report and As-Bullt-Drawings have been propured and summitted by the VPC DDC NACE Corroson Specialist and necepted by DEP-BWSO-MEAQA. The report shall be organized in an orderly chronological order.

### EP7 (1.0) - PAGES GAS COST SHARING (EP-7) STANDARD SPECIFICATIONS

#### **NOTICE**

THE PAGES CONTAINED IN THIS SECTION REPRESENT THE GAS COST SHARING WORK THAT SHALL APPLY TO AND BECOME A PART OF THE CONTRACT.

(NO TEXT ON THIS PAGE)

#### **TABLE OF CONTENT**

#### I - NOTICE TO ALL BIDDERS: GAS COST SHARING WORK

#### II - GENERAL PROVISIONS; GAS COST SHARING WORK

- 1. General
- Gas Interferences And Accommodations
   2a. Water Main Accommodations
   2b. Sewer Accommodations
- 3. Quantity Overruns, EP-7 Funded Bid Items
- 4. Changes And Extra Work
- 5. Excavation
- 6. Backfilling And Street Restoration
- 7. Non-Responsive Bids
- 8. Minimum Clearances
- 9. Work By Facility Operator
- 10. Materials Furnished By Facility Operator
- 11. Liability And Insurance
- 12. Width And Depth Of Excavation
- 13. Depth And Crossing Angles Of Gas Facilities
- 14. Maintenance Of Traffic For Gas Work
- 15. Relocated Gas And Temporary Systems Installation
- 16. Role Of Company Inspector
- 17. Coordination With Gas Company

#### **III - TECHNICAL SECTION**

SECTION 6.01 -	Trench Crossings; Support And Protection Of Gas Facilities And Services.
SECTION 6.02 -	Extra Excavation For The Installation Of Catch Basin Sewer Drain Pipes With Gas Interferences.
SECTION 6.02.1 -	Extra Excavation For The Installation Of Catch Basin Sewer Drain Pipes With
	Upstream Inverts Greater Than Six (6) Feet.
SECTION 6.03 -	Removal Of Abandoned Gas Facilities. All Sizes.
SECTION 6.03.1 -	Removal Of Abandoned Gas Facilities With Possible Coal Tar Wrap. All Sizes.
	(For National Grid Work Only)
SECTION 6.03.1a -	Removal Of Abandoned Gas Facilities With Possible Coal Tar Wrap. All Sizes.
	(For Con Edison Work Only)
SECTION 6.04 -	Adjust Hardware To Grade Using Spacer Rings/Adaptors. (Street Repaving.)
SECTION 6.05 -	Adjust Hardware To Grade By Resetting. (Road Reconstruction.)
SECTION 6.06 -	Special Care Excavation And Backfilling.
SECTION 6.07 -	Test Pits For Gas Facilities.
SECTION 6.08 -	"No Text"
SECTION 6.09 -	Trench Excavation and Backfill for New Gas Mains and Services
	(For National Grid Work Only)
SECTION 6.09a -	Trench Excavation and Backfill for New Gas Mains and Services
	(For Con Edison Work Only)

#### IV - STANDARD SKETCHES; GAS COST SHARING WORK

- NO. 1 Support Requirements For Gas Mains And Services Crossing Excavation Greater Than 4'0" Wide At Any Angle
- NO. 1A Support Requirements For Gas Mains Over 16" Diameter Up To And Including 48" Diameter Crossing Excavation At Any Angle
- NO. 2 Typical Methods Of Measurement For Gas Crossings
- NO. 3 Utility Crossings During Catch Basin Chute Connection Pipe Installation
- NO. 4 Utility Crossings During Catch Basin Chute Connection Pipe Installation (Extra Depth)

- NO. 5 Gas Main Encroachment On And/Or Parallel To Excavation Of Unsheeted Trench
- V- PRELIMINARY GAS WORK TO BE PERFORMED BY FACILITY OPERATOR
- VI LISTING OF APPROXIMATE LOCATIONS OF EP-7 BID ITEMS QUANTITIES

#### I - NOTICE TO ALL BIDDERS; GAS COST SHARING WORK

All prospective bidders are hereby advised that, pursuant to the "Gas Facility Cost Allocation Act", ("the Act"), the City of New York has entered into an agreement ("the Agreement") with the gas companies (Con Edison or National Grid (formerly KeySpan Energy Delivery)) operating in their respective areas of the City to "share" the cost of facility relocation and/or support and protection of facilities disturbed by proposed water and/or sewer and related City work specified in this contract. Therefore, bid items, specifications and estimated quantities for the incremental costs of support and protection of certain gas facilities have been included in this contract. The low bid for this contract shall be determined by examining each bid for all work to be performed under this contract including any work of support and protection of gas facilities to be performed. The Contractor shall not seek additional compensation from gas companies except as specifically set forth in its contract.

#### II - GENERAL PROVISIONS; GAS COST SHARING WORK

#### 1. General:

The Contractor shall perform City work with interferences from existing live and abandoned gas facilities. This shall be defined as utility work. Therefore, this contract includes bid items, specifications and estimated quantities designed to fully compensate him/her for the incremental costs of supporting, protecting, providing accommodations and, avoiding disturbing gas facilities located in the streets shown on the contract drawings. In the event that any other provisions of this contract related to gas facilities (or private utilities) conflict with these provisions, these provisions shall supersede and govern all work related to gas facilities owned by the companies operating in the project area. All utility work, as defined in these specifications, including changes and additions thereto shall be paid solely by the City except when specified otherwise in this contract. Contractor hereby agrees that the facility operator shall not be liable to pay him/her for any work performed including extra utility work. Contractor agrees that its bid prices include all compensation for loss of productivity and efficiency, idle time, delays (including any delays occasioned by negotiation of a contract change), change in operations, mobilization, demobilization, remobilization, added cost or expense, lost of profit, other damages or impact costs that may be suffered by or because of utility work, or the presence of gas facilities in the proximity of City work and that it will not seek additional compensation for these items. All disputes shall be resolved as specified in the contract.

Pursuant to the Act, Agreement, and the New York City Administrative Code, the gas company(ies) has been directed by the Commissioner and is required to perform all maintenance, repairs, replacement, shifting, alteration, relocation, and/or removal work that are not part of this contract. By having bid on this contract, the Contractor understands and agrees that the Commissioner has preasserted any right the City has to require, including the issuance of any directives or so called "order outs" under the New York City Administrative Code, any or all gas companies to maintain, repair, replace, protect, support, shift, alter, relocate, and/or remove all gas facilities that are about to be disturbed by the City contract work. The issuance of additional such directives during the performance of the contract work, where necessary in the sole judgment of the Commissioner, shall be initiated by such Commissioner as set forth in the relevant sections of the Act and Agreement. Contractor further agrees to insert such requirements as set forth herein above into any contracts with its approved subcontractors so that its subcontractors also understand and agree to such contract requirements.

#### 2. Gas Interferences And Accommodations:

During the performance of sewer and water main work funded by the New York City Department of Environmental Protection (NYCDEP), as instructed by the Engineer, the use of any applicable contract bid item is allowed in order to resolve and accommodate all gas facilities interferences with such City work, including the removal of contaminated soil in associated trench excavation. This is in addition to the specified EP-7 bid items in the contract. Payment for such accommodation shall be funded by EP-7 bid item "UTL-GCS-2WS - GAS INTERFERENCES AND ACCOMMODATIONS" (F.S. Fixed Sum). The value of such accommodation shall be computed by multiplying the appropriate unit prices bid to the quantity of work performed, as determined by the Engineer, and applying the total amount thus to be paid

to EP-7 bid item "<u>UTL-GCS-2WS - GAS INTERFERENCES AND ACCOMMODATIONS</u>". When EP-7 bid item "<u>UTL-GCS-2WS - GAS INTERFERENCES AND ACCOMMODATIONS</u>" does not exist, such additional accommodation work shall be at no cost to the City but shall be a matter of adjustment between gas facility operator and Contractor. Private facilities, other than gas, that become in interference due to gas interferences accommodations shall also be accommodated, if so directed by the Resident Engineer, at no additional cost to the City and, provided that its owner agrees to be responsible for all additional costs to Contractor, otherwise, such facility shall be ordered by the City to be maintained, shifted, relocated or replaced by its owner at his/her expenses.

#### 2a. Water Main Accommodations:

When water main construction is to be performed in this contract, Contractor shall be required, if warranted by field conditions, and at locations designated by the Resident or Borough Engineer, to change the vertical or horizontal alignment of water mains including but not limited to all additional labor, material, work method accommodations, furnishing, delivering and laying offset fittings and pipes, etc., necessary in order to complete water main installation and, avoid gas interferences in the project area, including street intersections. Typical work method accommodations shall include, but not be limited to, pier and plate, installation of filter fabric and select fill, etc. Such work shall be performed as directed by the Engineer and in accordance with contract specifications and latest edition of water mains standards and specifications.

#### 2b.Sewer Accommodations:

When sewer construction is to be performed in this contract, Contractor shall be required, if warranted by field conditions, and at locations designated by the Resident or Borough Engineer, to change the horizontal alignment of sewer facilities (if possible) including but not limited to all additional labor, material, work method accommodations, furnishing, delivering and construction of additional manholes or modification of manholes/catch basins, extending chute connections, house connections, using alternate materials and methods, poured-in-place structures, etc., necessary in order to complete sewer installation and, avoid gas interferences in the project area, including street intersections. The term sewer facility shall include, but not be limited to, all sewer pipe and appurtenances, manholes, catch basins, catch basin chutes, etc. Such work shall be performed as directed by the Engineer and in accordance with contract specifications and latest edition of sewer standards and specifications.

#### 3. Quantity Overruns, EP-7 Funded Bid Items:

No quantity overrun, in excess of one hundred twenty five (125) percent, shall be permitted for EP-7 funded bid items (gas) included in this contract, except when Resident Engineer determines that such overruns are caused by field modifications to planned City work, or approved construction methods, or contract scope changes. Overruns not paid by City shall be negotiated and paid to Contractor by gas facility operator who then shall be entitled to reimbursement by NYCDEP under established cost sharing procedures.

#### 4. Changes And Extra Work:

This section is not applicable to work defined under "Emergency Reconstruction Contracts" or so-called "Where and When Contracts" since these projects, by definition, inherently encounter unanticipated gas facilities and cannot be pre-engineered. In all other cases, any contract changes proposed for City work shall also cover and include all associated changes to support and protection of gas facilities affected by such changes to City work. In all other cases where the Contractor finds that City work cannot be performed as planned and specified and/or, as approved because of a need to support, protect and/or alleviate interferences from gas facilities that were not listed and/or shown, or incorrectly shown in contract plans and specifications, he shall immediately notify the Resident Engineer and the facility operators' representative of his findings. Resident Engineer shall promptly examine such claims and determine whether or not such work is covered by contract bid items and /or specifications (contract bid items and specifications shall include city contract items as well as EP-7 items). The Resident Engineer shall also

examine the claim to determine if the application of EP-7 bid item "UTL-GCS-2WS - GAS INTERFERENCES AND ACCOMMODATIONS" is appropriate to resolve the claim. If upon examination, the Engineer determines that such field conditions were unanticipated (not shown and/or listed, or incorrectly shown in contract documents) and are not covered by bid items and contract specifications, he shall then direct the Contractor and the affected facility operator to negotiate the cost of supporting and protecting, and/or alleviating the impact on City work caused by such unanticipated gas facilities with each other with the understanding that the performance of City work shall continue during negotiations. If a cost agreement is reached, the Contractor and facility operator shall adjust such costs between themselves at no additional costs to the City contract. If the Contractor and affected facility operator do not reach an agreement concerning the price to be paid for the extra work within five (5) business days of the Engineer's directive to engage into such negotiations and, after considering public safety and inconvenience. requirements of laws and regulations applicable to private utilities, integrity of all utility systems, including but not limited to sewer and water, gas, electric, telephone and, cable TV facilities, sound engineering practices, cost (long and short term) to all affected parties, and potential City work delays, then the Resident Engineer, depending on nature and severity of interferences with City work, shall either, direct the facility operator to relocate or replace its facilities at its own discretion and cost, reimbursable by NYCDEP under established gas cost sharing procedures or, direct the Contractor to perform the utility work on actual time, material and equipment costs basis pursuant to relevant contract requirements and amendments. Contract bid prices for any applicable items of work involved shall be applied, or converted to an allowance for time and material charges. Changes shall be for affected portions of utility work and, shall be processed with EP-7 funds.

#### 5. Excavation:

All excavators shall notify the NYC/LI One Call Center at 1-800-272-4480 at least two (2) working days, not including the day of the call, but not more than ten (10) working days in advance of the start of any excavation work. The gas company(ies) will mark out its facilities within the project limits and provide Construction Inspector(s) during all excavation work in close proximity (within twelve (12) inches) to gas facilities. The Contractor shall exercise extreme caution when excavating in the vicinity of any gas facilities. Hand excavation shall be performed within twelve (12) inches of gas facilities. The Contractor prior to excavating underneath these facilities shall adequately support all gas facilities. Standard support details for gas facilities have been included in the specifications. Any damage to gas facilities shall be reported immediately to the gas company(ies). The Contractor shall be responsible for all cost associated with repairs made necessary by damages caused by his operations.

#### 6. Backfilling And Street Restoration:

Backfilling operations and street restorations shall be in accordance with contract requirements.

#### 7. Non-Responsive Bids:

Every gas (EP-7) bid item has a suggested "Not less than" value per unit indicated on contract bid sheet. Bids resulting in cost of less than suggested for EP-7 items are hereby prohibited and if submitted shall be considered NON-RESPONSIVE.

#### 8. Minimum Clearances:

Clearance requirements for City work shall govern and supersede any clearance requirement of gas facility operator. Therefore, a minimum of twelve (12) inches clearance between private utilities and City water mains, sewers or related structures to be installed in this contract shall be maintained. When this clearance is not attainable, the Resident Engineer may allow a minimum of four (4) inches clearance. With less than twelve (12) inches clearance a neoprene/polyethylene shield (to be provided by facility operator) shall be installed as part of all work item specifications. However, if Resident Engineer determines that City work cannot be performed within allowable clearance and no reasonable City accommodation (nocost change to City work) is possible, the City shall direct the facility operator to remove, relocate, shift, or alter their facility(ies) pursuant to the New York City Administrative Code.

#### 9. Work By Facility Operator:

The facility operator may find it necessary to perform the following types of work during performance of City work: accommodating a contractor's request for gas facilities modifications (in order to facilitate City contractor's proposed construction method) or, remedial and emergency work on gas facilities proper with their own resources and materials if an approved method of construction for City work causes unanticipated disturbances to gas facilities or, replacing defective gas facilities when they are exposed by the Contractor and their actual conditions are observable by the facility operator. Also included in the above category of defective gas facilities are: the presence of environmental contaminants attributable to the gas facility in or around gas facilities. If such work is deemed required by the facility operator or if facility operator is directed by the City to address such deficiencies at any time during the course of construction, the Contractor shall modify the construction schedule at no cost to the City and allow the facility operator five (5) business days to perform such work without interferences. Additional costs to the facility operator (in cases of accommodations) or, Contractor (in cases of defective gas facilities) due to such gas work, if any, shall be the responsibility of the parties involved and not of the City. Such costs shall be a matter of adjustment between the Contractor and the facility operator.

#### 10. Materials Furnished By Facility Operator:

It shall be the Contractor's responsibility to inspect material to be installed by him immediately upon delivery and advise the facility operator through its authorized representative, of all damaged materials. The Contractor at no additional costs to the City or the facility operator shall replace any material that is damaged or lost after the Contractor's inspection.

#### 11. Liability And Insurance:

Notwithstanding the provisions of this contract, the existing division of liabilities to third parties shall remain the same as between the City and the company. Therefore, it is specifically agreed by the City, company and Contractor (by bidding on this contract) that for the purpose of any liabilities to third parties, that the City contractor performing work directly and physically relating to gas company facilities in this project, shall be deemed an agent of the company and not an agent of the City, the New York City Municipal Water Finance Authority, or the New York City Water Board. Contractor shall include the company as an additional insured on all insurance policies maintained to comply with the City's insurance requirements.

#### 12. Width And Depth Of Excavation:

Contractor shall not be authorized to deliberately change trench or excavation widths and/or depth specified without Engineer's approval. Enlargement of any side of excavation up to eighteen (18) inches beyond pay limits (or inside face of sheeting) requested by the Contractor for the installation of certain types of sheeting may be granted. However, such enlargements or those greater than allowable shall not be approved when, in the sole judgment of the City, field conditions allow the water mains and sewer work to be performed within the limits specified and, the sole purpose of such enlargement request is to impact adjacent utilities (public or private) whose support and protection are part of this contract. Any approval shall be given at no additional cost to the City contract, including EP-7 funding, and all costs associated with unauthorized enlargements shall be the sole responsibility of the Contractor.

#### 13. Depth And Crossing Angles Of Gas Facilities:

Where gas facilities are shown (or specified as) crossing proposed alignment of sewers, water mains, catch basins and chute connections or any other proposed excavations at specific angles (as measured off plans or sketches or specified in contract), it shall be understood that actual field measurements may deviate (plus or minus) forty-five (45) degrees from those shown or specified. The cover, or depth from street surface to top of facilities, shall be as shown or specified in contract documents, no deviation is to be assumed. Where gas facilities are not shown on contract documents, but their support and protection are otherwise included in this contract then, all references to facilities crossing at "various angles and depth" in the gas sections shall mean that such facilities are crossing sewer, water, catch basin and, catch basin chute, and other excavations at a ninety (90) degree angle to the proposed sheeting line or side of

excavation (for unsheeted trenches) with an allowable deviation of forty-five (45) degrees in any direction, except for catch basin chute excavation where the allowable deviation shall be sixty (60) degrees. Where the cover is not noted or specified, the bottom face of such facilities shall be assumed to be crossing catch basin chutes at a depth of three (3) foot eight (8) inches or less from the street surface. Paragraph No. 2 above shall apply in cases of distribution water main construction. Appropriate bid items and specifications are provided for cases where angle and depth are greater than stated above. This section also applies to work defined in "Emergency Reconstruction Contracts" or so-called "Where and When Contracts". These contracts are not pre-engineered and consequently have no drawings, sketches or determined locations and so, gas facilities encountered will be crossing existing and proposed sewer, water, catch basin/catch basin chutes and all appurtenances at various angles and depths.

#### 14. Maintenance Of Traffic For Gas Work:

All work pertaining to gas bid items and specifications shall be performed within the contract maintenance of traffic plan as specified in the contract document. The bid price for the Maintenance and Protection of Traffic shall cover all work pertaining to gas items. The City shall make compensation for additional maintenance and protection of traffic items in connection with gas item of work only when such additional work is deemed reasonable and necessary by the Resident Engineer and is approved by him prior to its performance.

#### 15. Relocated Gas And Temporary Systems Installation:

In cases where the Contractor is allowed to select the location for temporary construction such as, installation of dewatering headers, wells, well points, etc., he shall not disturb any gas facilities shown on sketches provided in this section. The only exception shall be, if the affected gas company agrees to such relocation and provided that the cost of such relocation is a matter of adjustment between the company and Contractor, and at no cost to the City.

#### 16. Role Of Company Inspector:

In any case in which the City elects to perform some or all support and protection work with its own employees, personnel or contractors, the facility operator shall provide onsite inspectors to approve and certify such support and protection work (exclusive of City accommodations) performed by the City's own employees, personnel, and contractors. Facility operator's inspectors are not authorized to direct City contractor during the performance of contract work. They shall act through the City Resident Engineer and provide him/her required approvals and certifications, prior to preparing partial payments of EP-7 items, in a format and frequency to be prescribed by the appropriate City Head of Construction.

#### 17. Coordination With Gas Company:

The Contractor shall be required to notify the gas company(ies), in writing, at least two (2) weeks prior to the start of final paving in order to allow companies to complete any unfinished gas work located within the area to be paved. Every effort shall be made to maintain gas service with minimum inconvenience to the public.

#### **III - TECHNICAL SECTION**

SECTION 6.01 - Trench Crossings; Support And Protection Of Gas Facilities And Services.

#### 1. Description:

Under this section, the Contractor shall provide all labor, materials, equipment, and incidentals required to

support and/or protect the integrity of gas mains, services and appurtenances of any sizes, configurations, and operating pressures crossing trench excavations above subgrade for planned construction of sewers and water mains facilities. A gas service shall be defined as a gas pipe of three (3) inches in diameter or less branching from the main to a customer pick up point or property valve box. A gas main may be any size pipe that is part of a distribution or transmission network other than services described above. Crossings shall be defined as gas facilities spanning the width of excavation (one side to the other side). These crossings may be at various angles and depth as shown on "Gas Cost Sharing Work Standard Sketches Nos. 1 and 1A", and as specified in "General Provisions; Gas Cost Sharing Work Paragraph No. 13" and, at the locations shown or listed in contract documents. The gas company operating in the area, (facility operator), owns these facilities. The work shall be performed in accordance with contract specifications, plans, and at the directions of the Resident Engineer in consultation with the authorized representatives of the facility operator.

#### 2. Method Of Construction:

- A. Protection: In general, the gas facilities shall be protected as required by New York State Industrial Code 753. In particular, the Contractor shall use hand excavation methods (pick and shovel or hand held power tools) directly below the pavement base to expose the gas facilities (marked out by facility operators) and to ascertain the clearances and cover of the facilities with respect to the proposed excavation. Upon exposing the affected facilities sufficiently, at the discretion of the Resident Engineer, to ascertain the foregoing, Contractor shall be permitted to proceed with a combination of hand and machine excavation, as appropriate, outside a zone of protection whose limit shall be defined as a perimeter located twelve (12) inches from the outside face of each gas facility crossings (See "Gas Cost Sharing Work Standard Sketch No. 2"). If the facilities are in direct interference with City work, meaning that "Minimum Clearances" described in "General Provisions; Gas Cost Sharing Work Paragraph No. 8" cannot be maintained, and excavation has to be temporarily or permanently abandoned then this particular location shall become a test pit and dealt with as specified in Section 6.07, and "General Provisions; Gas Cost Sharing Work Paragraphs Nos. 2 and 8".
- B. Support: Gas mains or services crossing excavations equal or less than four (4) feet wide are generally self supporting, unless field conditions as determined by the Resident Engineer require otherwise. The support requirements for gas mains and services crossing excavations greater than four (4) feet wide shall be as shown on the attached "Gas Cost Sharing Work Standard Sketch No. 1" and Contractor shall use sheeting methods that permit the maintenance of gas facilities in their existing locations and configurations. Alternate methods equivalent to those shown on the sketch or accommodations by the facility operator proposed by the Contractor in order to facilitate the execution of the specified work shall be allowable, provided that prior approval is obtained by the Contractor from the Engineer and the facility operator. The support and protection of gas facilities crossings shown on plans, drawings, listings or otherwise identified in this contract shall not be circumvented with the issuance of so called "order outs".

#### 3. Method Of Measurement:

The Contractor shall be paid for supporting and/or protecting gas facilities crossing trench excavations under the appropriate bid items covered by this section. The Contractor shall be directly responsible to the facility operator for the total cost of using any alternate method requiring the use of resources owned by the facility operator. Regardless of the method used, the City shall pay the bid price for the appropriate support and/or protect item of work. The average rate charged by the facility operator for alternate support and protection work such as, disconnecting and reconnecting gas services is listed in attached "Schedule GCS-A".

#### 4. Payment Restrictions:

These items shall not be paid for: gas services crossing unsheeted water main trench excavation; abandoned gas main/services identified by facility operator; gas mains/services crossing trench excavations for fire hydrant branch connections pipes, catch basins and/or chutes (sewer drain pipe), house sewer and/or water services; gas facilities encroaching any face of excavation for sewer and/or

water construction, all of which are covered under other contract sections. Also this item shall not be paid for new gas mains and services crossing water trenches when trenching for such new facilities has been performed by the Contractor in common with trench excavation for City work (overlapping trench limits). The cost of supporting and protecting such gas facilities crossings shall be deemed included in the cost of trench excavation for the new gas facilities. This payment restriction shall apply even if such common trench gas excavation is not part of the contract. The prices bid for items covered by this section represent full compensation to Contractor to completely perform the work described. No other bid items shall be combined with these items in order to pay for gas main and/or services crossing excavations specified herein.

#### 5. Method Of Payment:

Each (Ea.) gas facility crossing trench excavation as described in these specifications shall be counted for payment.

#### 6. Price To Cover:

The cost of timber/steel supports installed for gas facilities shall be included in the bid price. The bid price for each crossing shall also cover all additional supervision, labor, material (except those provided by the facility operator), equipment and insurance necessary to completely maintain the gas facilities without disruption of service to the customers and in accordance with contract plans, specifications and facility operator standards. The price shall also include: changes of method of operations; sheeting modifications where necessary to accommodate the gas facilities crossings; installation and removal of water pipe under gas facilities (so called "snaking"); extra care during excavation (including hand excavation under existing single and multiple gas facilities); extra backfilling and compaction around, over and under gas facilities; installation and removal of sheeting around gas facilities; associated maintenance and protection of traffic; barricades; and traffic plates that may be required to temporarily close and/or complete the work.

### SECTION 6.02 - Extra Excavation For The Installation Of Catch Basin Sewer Drain Pipes With Gas Interferences.

#### 1. Description:

Under this item, the Contractor shall provide all labor, materials, equipment, insurance, and incidentals for the extra excavation associated with the installation of catch basin sewer drain pipes (chute) under gas facilities of various sizes crossing the trench excavation at various angles and depth at the locations shown in the contract documents and also, for the support and protection of these facilities during associated excavation and backfill operations. The gas company operating in the area, (facility operator), owns these facilities.

#### 2. Method Of Measurement:

The bid price shall be per location (Each) where extra excavation is required when catch basin sewer drain pipes are installed at an upstream invert depth lower than four (4) feet (up to a maximum of six (6) feet) from the proposed pavement grade because the bottom faces of interfering gas mains and appurtenances are located at a depth greater than three (3) foot eight (8) inches from proposed pavement surface (See "Gas Cost Sharing Work Standard Sketch No. 4").

#### 3. Method Of Construction:

Incremental cost responsibility for chute excavation is determined by the first private facility encountered starting from catch basin structure proper and that prevents the installation of the chute connection at an upstream cover less than or equal to three (3) feet or any other minimum cover required to avoid City facilities (e.g. water, sewer, etc.) as directed by the Resident Engineer.

#### 4. Payment Restrictions:

This item shall not apply and related bid item shall not be paid in cases where:

- A. Upstream invert chute is more than six (6) feet deep because of gas facilities.
- B. Chute cannot be installed above existing gas facilities because of interferences with other private facilities that are not otherwise covered under this contract, regardless of upstream invert depth.

The above cases shall be at no cost to the City, but shall be a matter of adjustment between the Contractor and the facility operator(s).

#### 5. Price To Cover:

The bid price shall cover the additional cost of all additional supervision, labor, materials, equipment and insurance, to complete the installation of catch basins and associated sewer connections in accordance with the contract plans and specifications. The price shall include: excavation by hand around and under single and multiple gas facilities; locating, supporting and protecting gas facilities; backfilling and all other items necessary to perform all work incidental thereto including: installation and removal of drain pipe under gas facilities ("snaking"); widening of trenches to facilitate the above work; subsequent additional backfill and pavement restoration; modifying precast catch basin window to accommodate connection; changing sheeting method and configuration to accommodate gas facility crossings; maintenance and protection of traffic; barricades; and installation of traffic plates that may be required to temporarily close and/or complete the work. The price shall not include removal of ledge rock and/or excavation of boulders in open cut.

### SECTION 6.02.1 - Extra Excavation For The Installation Of Catch Basin Sewer Drain Pipes With Upstream Inverts Greater Than Six (6) Feet.

#### 1. Description:

Under this item, the Contractor shall provide all labor, materials, equipment, insurance and incidentals for the extra excavation of catch basin chutes where the upstream invert is greater than six (6) feet under gas facilities of various sizes crossing the trench excavation at various angles and depth at the locations shown in the contract documents or as determined by field conditions and also, for the support and protection of these facilities during the associated excavation, sheeting and backfilling operations.

#### 2. Method Of Measurement:

The bid price shall be per location (Each) where extra excavation and sheeting is required when the catch basin chute installed at an upstream invert depth lower than six (6) feet from the proposed pavement grade because the bottom faces of the interfering gas mains and appurtenances are located at a greater depth than three foot eight inches from the proposed pavement surface only.

#### 3. Method Of Construction:

Incremental cost responsibility for chute excavation is determined by the first private facility encountered during such excavation when initiated from catch basin structure and that prevents the installation of the chute at an upstream cover less than or equal to three (3) feet or any other cover required to avoid City facilities as directed by the Resident Engineer.

#### 4. Payment Restriction:

This item shall not apply and related bid item shall not be paid in cases where:

Upstream invert chute is less than or equal to six (6) feet deep because of gas facilities. Section 6.02 shall be paid.

#### 5. Price To Cover:

The bid price shall cover the additional cost of all supervision, labor, materials, equipment and insurance to complete the installation of catch basin and associated sewer connections in accordance with the contract plans and specifications. The price shall include: excavation by hand around and under single and multiple gas facilities; locating, supporting and protecting gas facilities incidental thereto; widening of trenches to facilitate the above work; subsequent additional backfilling and pavement restoration; modifying pre-cast basin window to accommodate connection; the installation of catch basin with deeper sumps as specified; additional sheeting and changes in sheeting method and configuration to accommodate gas facility crossings; maintenance and protection of traffic; barricades; and installation of traffic plates that may be required to temporarily close and/or complete the work.

#### SECTION 6.03 - Removal Of Abandoned Gas Facilities. All Sizes.

#### 1. Description:

Under this section the Contractor shall provide all labor, materials, equipment, insurance and, incidentals required for the removal of abandoned gas mains, services, or appurtenances thereof, located within the street shown on the contract plans, owned by gas company operating in the project area (facility operator), used or to be used for or in connection with or to facilitate the conveying, transportation, distribution or furnishing of gas (natural or manufactured or mixture of both) for light, heat, or power, but does not include property used solely for or in connection with business of selling, distributing or furnishing of gas in enclosed containers. Such removal shall include only abandoned gas facilities that interfere with (i.e. cause additional work) City work.

#### 2. Determination Of Operating Status Of Gas Facilities:

The Contractor shall notify facility operator, as required by New York State Industrial Code 753. Gas facilities shall not be removed without the approval of the facility operator whose authorized representative shall certify in writing (specific facility or area wide facilities certification) and in a timely manner acceptable to the Resident Engineer that abandoned facilities are free of combustible gas and any other environmental contaminants prior to removal. The Resident Engineer shall rely on facility operator's certification. The facility operator may request the excavation of test pits (See Section 6.07) for this determination ahead of City work and, Contractor shall provide safe access, facilitate and permit facility operator to enter test pit excavations for the purpose of testing gas facilities to be removed by the Contractor. However, facility operator may prefer to make this test during performance of City work, in order to issue the above certification. This shall be permitted provided that it is agreed that additional costs, if any resulting from this choice shall be a matter of adjustment between the Contractor and facility operator only, and at no cost to the City.

#### 3. Restrictions:

The facility operator shall be solely responsible for its contaminated gas facilities, surrounding contaminated soil and their disposal and abatement procedures, unless contract bid items are applicable and provided for such work. In such cases, the quantity removed shall be charged to EP-7 bid item "<u>UTL- GCS-2WS-GAS INTERFERENCES AND ACCOMMODATIONS</u>" at the City bid prices.

#### 4. Method Of Measurement:

Abandoned gas pipeline removal shall be measured for payment per linear foot of pipe and appurtenances removed.

#### 5. Price To Cover:

The price shall cover all additional cost of supervision, labor, materials, equipment, and insurance necessary to complete this work in accordance with the contract plans and specifications, including excavation by hand around and under other City and facility operator owned properties and, where necessary, support and protection of such properties. The price shall also cover breaking, cutting, and/or burning of abandoned gas pipes and their disposal from the site; sealing open ends remaining in the excavation with concrete or caps (caps to be provided by the facility operator) and backfilling of the area where the pipeline has been removed with clean backfill. The price shall also include any required dump charges. This item does not include any type of extra excavation, backfilling, compaction, pavement removal and restoration associated with abandoned gas facilities removal, all of which are covered under Section 6.06.

## SECTION 6.03.1 - Removal Of Abandoned Gas Facilities With Possible Coal Tar Wrap. All Sizes. (For National Grid Work Only)

#### 1. Description:

Under this section the Contractor shall provide all labor, materials, equipment, insurance and, incidentals required for the removal of abandoned gas mains, services or appurtenances thereof, located within the street shown on the contract plans, owned by the gas company operating in the project area (facility operator), used or to be used for or in connection with or to facilitate the conveying, transportation, distribution or furnishing of gas (natural or manufactured or mixture of both) for light, heat, or power, but does not include property used solely for or in connection with business of selling, distributing or furnishing of gas in enclosed containers. Such removal shall include only abandoned gas facilities that interfere with (i.e. cause additional work) City work. These gas facilities may be coated with Coal Tar Wrap and so, may require special handling and disposal methods as specified in National Grid Standard Operating Procedure 12-2, Coal Tar Wrap Handling and 12NYCRR56.

#### 2. Determination Of Operating Status Of Gas Facilities:

The Contractor shall notify facility operator, as required by New York State Industrial Code 753. Gas facilities shall not be removed without the approval of the facility operator whose authorized representative shall certify in writing (specific facility or area wide facilities certification) and in a timely manner acceptable to the Resident Engineer that abandoned facilities are free of combustible gas and any other environmental contaminants prior to removal. The Resident Engineer shall rely on the facility operator's certification. The facility operator may request the excavation of test pits (See Section 6.07) for this determination ahead of City work and, the Contractor shall provide safe access, facilitate and permit facility operator to enter test pit excavations for the purpose of testing gas facilities to be removed by the Contractor. However, the facility operator may prefer to make this test during performance of City work, in order to issue the above certification. This shall be permitted provided that it is agreed that additional costs, if any, resulting from this choice shall be a matter of adjustment between the Contractor and the facility operator only, and at no cost to the City contract. Should such investigation result in the determination that the abandoned gas facilities do not contain Coal Tar Wrap then the removal of said facilities shall be covered under separate item (See Section 6.03).

#### 3. Requirements:

The City Contractor shall excavate abandoned gas facility sufficiently, either in its entirety, or at locations determined by Contractor to allow the removal of Coal Tar Wrap (if present on the abandoned gas facility) and to facilitate the safe extraction of manageable lengths of abandoned pipe without damage to adjacent facilities, utilities or City structures either parallel to or crossing above or below abandoned gas facility. The Contractor is to allow access to the designated cutting points within the Contractor's trench by authorized National Grid personnel who will remove the Coal Tar Wrap as per National Grid procedures. This work by National Grid personnel shall be performed in a timely fashion and shall not unduly impede the Contractor's progress and/or productivity. Upon completion of the coating removal, the Contractor shall be allowed to cut, burn or grind the gas facility and remove the section of abandoned pipe. The

Contractor at a site designated by the Contractor shall stockpile the removed pipe. The facility operator will be responsible to provide trucking and disposal services with its own personnel and shall remove the stockpiled pipes during off hours or during such time as agreed to by the Contractor. Since the pipe removed will remain the property of the facility operator and is to be disposed of by the facility operator, the facility operator shall be responsible for any required notifications, filings, dump charges and incidentals associated with the disposal of abandoned gas facilities found to contain Coal Tar Wrap.

#### 4. Method Of Measurement:

Abandoned gas pipeline removal shall be measured for payment per linear foot of pipe and appurtenances removed.

#### 5. Price To Cover:

The price shall cover all additional cost of supervision, labor, materials, equipment and insurance necessary to complete this work in accordance with the contract plans and specifications, including excavation by hand around and under other City and facility operator owned properties and, where necessary, the support and protection of such properties. The cost shall also include hand excavation in the area(s) of proposed abandoned pipe cut(s), cutting and/or burning of abandoned gas pipes and stockpile of removed sections of abandoned pipe and associated maintenance and protection of traffic, blocking and temporary fencing if required. The unit price shall also cover sealing open ends remaining in the excavation with concrete or end caps (end caps to be provided by the facility operator) and backfilling of the area where the abandoned pipeline has been removed with clean backfill material. This item does not include any type of extra excavation, backfilling, compaction, pavement removal and/or restoration (temporary and permanent) associated with abandoned pipe removal ("lost trench"), all of which are covered under separate Section 6.06. The price shall also include allowance for any loss of productivity by the Contractor due to required facility operator work to remove pipe coating and prepare pipe for cutting as well as any change in Contractor's excavation method, additional trucking and/or stockpiling costs.

## SECTION 6.03.1a - Removal Of Abandoned Gas Facilities With Possible Coal Tar Wrap. All Sizes. (For Con Edison Work Only)

#### 1. Description:

Under this section the Contractor shall provide all labor, material, equipment, insurance and, incidentals required to prepare abandoned gas mains, services and appurtenances thereof located within the street shown on contract plans, owned by the gas company operating in the project area (facility operator), for removal due to interference with proposed City work. These abandoned gas facilities were, at one time, used for or in connection with or to facilitate the conveying, transportation, distribution or furnishing of gas (natural, manufactured or a combination of both) for light, heat, or power, but does not include property used solely for or in connection with business of selling, distribution or furnishing of gas in enclosed containers. Such preparation for removal shall include only abandoned gas facilities that interfere with (i.e. cause additional work) City work. These gas facilities may be coated with Coal Tar Wrap which may contain asbestos or PCB's and so, may require special handling and disposal methods as specified in Con Edison - ASBESTOS MANAGEMENT MANUAL, CHAPTER 6 - ASBESTOS WORK PROCEDURES, SECTION 06.04 - COAL TAR WRAP REMOVAL. For under 25' (feet) in length and an approved NYC-DEP variance for over 25' (feet).

#### 2. Determination Of Operating Status Of Gas Facilities:

The Contractor shall notify facility operator, as required by New York State Industrial Code 753. Gas Facilities shall not be removed without the approval of the facility operator whose authorized representative shall certify in writing (specific facility or area wide facilities certification) and in a timely manner acceptable to the Resident Engineer that abandoned facilities are free of combustible gas and any other environmental contaminants prior to removal. The Resident Engineer shall rely on the facility

operator's certification. The facility operator may request the excavation of test pits (See Section 6.07) for this determination ahead of City work and Contractor shall provide safe access, facilitate and permit facility operator to enter test pit excavations for the purpose of testing gas facilities. However, the facility operator may prefer to make this test during performance of City work in order to issue the above certification. This shall be permitted provided that it is agreed that additional costs, if any, resulting from this choice shall be a matter of adjustment between the Contractor and the facility operator only, and at no cost the City contract. Should such investigation result in the determination that the abandoned gas facilities do not contain Coal Tar Warp then the removal of said facilities shall be covered under separate item (See Section 6.03).

#### 3. Requirements:

The Contractor shall excavate abandoned gas facility sufficiently, either in it's entirety, or at locations determined by Contractor to allow the removal of Coal Tar Wrap (if present on the abandoned gas facility) and to facilitate the safe extraction of manageable lengths of abandoned pipe without damage to adjacent facilities, utilities or city structures either parallel to or crossing above or below abandoned gas facility. The Contractor is to allow access to the designated cutting points within the Contractors trench by authorized Con Edison personnel who will remove the Coal Tar Wrap as per Con Edison and/or NYC-DEP approved procedures. This access shall conform to all applicable codes, rules & regulations. This work by Con Edison personnel shall be performed in a timely fashion and shall not unduly impede the Contractors progress and/or productivity. Upon completion of the coating removal, the Contractor shall be allowed to cut, burn or grind the gas facility and remove the section of abandoned pipe. Contractor shall designate a specific site to stockpile those removed pipes. The facility operator will be responsible to provide trucking and disposal services with its own personnel and shall remove the stockpiled pipes during off hours or during such time as agreed to by the Contractor. Since the pipe removed will remain the property of the facility operator and is to be disposed of by the facility operator, the facility operator shall be responsible for any required notifications, filings, dump charges and incidentals associated with the disposal of abandoned gas facilities found to contain Coal Tar Wrap.

#### 4. Method Of Measurement:

Abandoned gas facility removal shall be measured for payment per linear foot of pipe and appurtenances removed.

#### 5. Price To Cover:

The price shall cover all additional cost of supervision, labor, materials, equipment and insurance necessary to complete this work in accordance with the plans and specifications, including, but not limited to, excavation by hand around and under other City and facility operator owned properties and, where necessary, the support and protection of such properties. The cost shall also include hand excavation in the area(s) of proposed abandoned pipe cut(s), cutting and/or burning of abandoned gas pipes and stockpile of removed sections of abandoned pipe and associated maintenance of traffic, blocking and temporary fencing if required. The unit price shall also cover sealing open ends remaining in the excavation with concrete or end caps (end caps to be supplied by facility operator) and backfilling of the area where the abandoned pipeline has been removed with clean backfill material. This item does not include any type of extra excavation, backfilling, compaction, pavement removal and/or restoration (temporary and permanent) associated with abandoned pipe removal ("lost trench"), all of which are covered under separate Section 6.06. The price shall also include allowance for any loss of productivity by the Contractor due to required facility operator work to remove pipe coating and prepare pipe for cutting as well as any change in Contractor excavation method, additional trucking and/or stockpiling costs.

# SECTION 6.04 - Adjust Hardware To Grade Using Spacer Rings/Adaptors. (Street Repaying.)

#### Description:

Under this section, the Contractor shall provide all labor, supervision, materials, equipment, insurance and incidentals required to adjust to final grade gas street surface hardware located within the contract area boundaries shown on the plans. The gas company operating in the area, (facility operator), owns these facilities. The work shall be performed in accordance with the contract plans, specifications and at the directions of the Resident Engineer in concurrence with authorized representative of the facility operator.

#### 2. Materials:

The facility operator shall furnish and deliver all prefabricated hardware parts required. These include adaptors for the grade adjustment proper and new street hardware if existing ones are found to be defective, all in accordance with the facility operator standards and City rules and regulations. The Contractor shall notify the facility operator of the installation schedule at least three (3) business days before materials are required on the site. Should the facility operator fail to deliver the necessary material according to any schedule mutually agreed upon by the Contractor and facility operator, the City shall not be responsible for any delays attributable thereto, nor for the failure of delivery of such materials. On project where material storage is not permitted on site, the facility operator shall deliver the required material to the Contractor's yard and it shall be the Contractor's responsibility to transport the material to the work site when needed for installation. It shall also be the Contractor's responsibility to inspect the materials to be installed by him immediately upon delivery and advise the facility operator through its authorized representative, of all damaged materials. The Contractor at no additional expense to the City or the facility operator shall replace any material that is damaged or lost after the Contractor's inspection.

#### 3. Method Of Measurement:

The Contractor shall be paid for each six (6) inch round box and/or nine (9) inch square box adjusted to grade regardless of adjustment height requirements.

#### 4. Price To Cover:

The unit price bid for this item shall include all additional labor, supervision, insurance, equipment and, material (except those to be provided by the facility operator), required to adjust each box to grade as required in the contract plans and specifications. The bid price shall also include the removal of existing frames and covers from existing facilities to be salvaged and returned to the facility operator and, all material transportation from the Contractor's material storage yard to the work site. In addition the bid price shall include "chipping" around existing box using appropriate means and methods where grinding is required.

#### SECTION 6.05 - Adjust Hardware To Grade By Resetting. (Road Reconstruction.)

#### 1. Description:

Under this item, the Contractor shall provide all labor, supervision, materials, equipment, insurance and incidentals required to adjust to the proposed grade gas street surface hardware located within the contract area boundaries shown on the plans. The gas company operating in the area, (facility operator), owns these facilities. The work shall consist of either building up or lowering or resetting the casting by removing the existing frame and cover building up or decreasing the existing installation, replacing the frame and/or cover if damaged or worn out, as determined by the Resident Engineer, with a new frame and/or cover furnished by the owner, and setting the frame and cover to new elevation. The work shall be performed in accordance with the contract plans, specifications and at the directions of the Resident Engineer.

#### 2. Materials:

The facility operator shall furnish and deliver all new hardware parts required. The Contractor shall furnish materials such as mortar, bricks and concrete in compliance with contract requirements. At locations where high-early strength concrete is required under this contract to be placed adjacent to gas facilities,

then the requirement for concrete shall be high-early strength complying with the current New York State Department of Transportation, Standard Specifications for Class F concrete. Existing castings may be replaced as required and deemed necessary by the Engineer and by City rules and regulations. The Contractor shall install the new castings of various sizes furnished by the facility operator. The Contractor shall notify the facility operator of the installation schedule at least three (3) business days before materials are required on the site and, shall provide off-loading services to the facility operator. Should the facility operator fail to deliver the necessary material according to any schedule mutually agreed upon by the Contractor and facility operator, the City shall not be responsible for any delays attributable thereto, nor for the failure of delivery of such materials. Such delays shall be a matter of adjustment between the Contractor and the facility operator. On project where material storage is not permitted on site, the facility operator shall deliver the required material to the Contractor's yard and it shall be the Contractor's responsibility to transport the material to the work site when needed for installation. It shall also be the Contractor's responsibility to inspect the materials to be installed by him, immediately upon delivery and advise the facility operator through its authorized representative, of all damaged materials. The Contractor at no additional expense to the City or the facility operator shall replace any material that is damaged or lost after the Contractor's inspection.

#### 3. Methods Of Construction:

The Contractor shall remove and reinstall existing castings or install new castings to the proposed grade. Setting and resetting the castings shall be done with mortar and brick according to the standards of the facility operator. Work shall be performed in a workmanlike manner. Castings that are deemed unacceptable for resetting shall remain the property of the facility operator and he shall be responsible for their removal and proper disposal from site. No traffic shall be allowed on adjusted street hardware until permitted by the Engineer.

#### 4. Method Of Measurement:

The Contractor shall be paid for each gas hardware adjusted to grade regardless of size or adjustment height requirements (up or down).

#### 5. Price To Cover:

The unit price bid for this item shall include all additional labor, supervision, insurance, equipment and, material (except those to be provided by the facility operator), required to adjust each gas hardware to grade as required in the contract plans and specifications. The bid price shall also include the removal of existing frames and covers from existing facilities; building up the existing installations with bricks and mortar, or lowering the existing installation by removing bricks and mortar; replacing damaged frames and/or covers with new frames and/or covers furnished by the facility operator; setting the frames and covers to the new elevations; protect existing installations; repair minor structural damages to existing installations prior to resetting frames; unloading of furnished castings at the Contractor's yard and transporting castings from the Contractor's yard to the job site as required; completing the work in accordance with the contract plans, specifications and, at the directions of the Engineer. In addition the bid price shall include "chipping" around existing gas facilities using appropriate means and methods where grinding is required.

### SECTION 6.06 - Special Care Excavation And Backfilling.

#### 1. Description:

Under this section, the Contractor shall provide all labor, materials, equipment, insurance and incidentals required to support and protect the integrity of live gas facilities including mains, services, related structures and appurtenances during excavations. The gas company operating in the area, (facility operator), owns these facilities. The work shall be performed in accordance with the contract plans, specifications and at the directions of the Resident Engineer in consultation with authorized representatives of the facility operator.

#### 2. Applicability Of Section:

This section shall apply to live gas facilities of various sizes located within two (2) feet of any face of unsheeted excavation, (unsheeted excavation refers to any excavation performed for city work and includes excavations performed that are to be subsequently sheeted using approved methods) and paralleling or. encroaching any face of excavation. Also, for crossings greater than forty-five (45) degrees and/or located at a cover depth greater than five (5) feet from existing street surface. Parallel facilities are not exposed at any time during excavation (See "Gas Cost Sharing Work Standard Sketch No. 5"). Encroaching facilities are partially exposed inside the limit of excavation (See "Gas Cost Sharing Work Standard Sketch No. 5"). This section shall also apply to gas facilities crossing catch basins excavation, and catch basins sewer connections (chutes) trench excavation only when extra depth (covered in other section), is not required for chutes installations because of such utilities interferences (See "Gas Cost Sharing Work Standard Sketch No. 3"). This section shall also apply to gas services (if shown or otherwise listed in contract documents) crossing unsheeted excavations for water mains, gas facilities crossing fire hydrant branch connections, house sewer and/or water service connections excavations. This section shall also apply for so called "loss trench", as described further, and for additional excavation (pavement and/or soil), backfilling, compaction, roadway base and pavement restoration due to abandoned gas facilities, only if removed by Contractor. If operating status of gas facilities cannot be determined prior to excavation then such facilities shall be considered live and this section shall fully apply. The excavation around fully exposed live gas facilities along and within limits of excavation (not crossings) shall be covered by this section also (not shown on "Gas Cost Sharing Work Standard Sketch No. 5"), however the support requirement, if any is required, of such facilities is beyond the scope of these specifications and therefore shall be the responsibility of facility operator to determine and prescribe, at no cost to the City contract, but shall be a matter of adjustment between the Contractor and facility operator.

#### 3. Payment Restriction:

No special care excavation shall be paid for abandoned gas facilities paralleling and/or encroaching excavation and therefore are not in direct interference with City work. Except as allowed in this section, the bid item specified under this section shall not be used in combination with items covered under other sections for work done due to a particular gas facility. This item shall not be paid for new gas facilities when trenching for such new facilities has been performed by the Contractor of record in common with trench excavation for City Work (overlapping trench limits). The cost of excavating with care as defined in this section shall be deemed included in the cost of trench excavation for the new gas facilities. This restriction shall apply even if such gas common trench excavation is not part of the contract. If facilities are in direct interference with City work, meaning that "Minimum Clearances" described in "General Provisions; Gas Cost Sharing Work Paragraph No. 8" cannot be maintained and excavation has to be temporarily or permanently abandoned then this particular location shall become a test pit and dealt with as specified in Section 6.07 and "General Provisions; Gas Cost Sharing Work Paragraphs Nos. 2 and 8".

#### 4. Method Of Construction:

All excavation in the vicinity of gas facilities shall be as required by NYS Industrial Code 753. Where these facilities are paralleling and located two (2) feet or less from the limits of the proposed excavation, the Contractor shall use hand excavation methods (pick and shovel or hand held power tools) to ascertain the clearances of these facilities with respect to the proposed excavation. Once the location of these facilities with respect to the proposed excavation is verified to the satisfaction of the Resident Engineer, the Contractor shall then proceed with a combination of hand and machine excavation as required preserving the integrity of the facilities. The installation of timber supports or underpinning, when soil foundation cannot fully support partially exposed pipes, may be required to prevent pipe movement as directed by the Resident Engineer.

#### 5. Method Of Payment:

The unit price for this work item shall be based on cubic yard (CY) of average excavation with care and, is to be considered as an incremental cost for performing City work with gas facilities interferences.

#### 6. Method Of Measurement:

- A. For Paralleling Facilities: Volume calculated as: Depth as measured from existing street surface to the bottom of unsheeted trench excavation allowable by OSHA regulations, multiplied by, the width measured as one (1) foot from the face of excavation toward the center of excavation, multiplied by the length of parallel facility, divided by twenty-seven (27) cubic feet per cubic yard (See "Gas Cost Sharing Work Standard Sketch No. 5"). The gas facility is no longer considered to be in interference once sheeting has been installed, therefore no further compensation for paralleling facilities as described above will be made.
- B. For Encroaching Facilities: Volume calculated as: Depth of trench as allowable by OSHA, maximum up to five (5) feet multiplied by, the width of partially exposed pipe plus one (1) foot, multiplied by the length of facility encroachment, divided by twenty-seven (27) cubic feet per cubic yard (See "Gas Cost Sharing Work Standard Sketch No. 5").
- C. Fully Exposed Gas Facilities: (Not shown on "Gas Cost Sharing Work Standard Sketch No. 5") along and inside trench and/or crossing trench at an angle greater than forty-five (45) degrees and/or a cover depth greater than five (5) feet from the existing street surface. The volume shall be measured as the depth of trench excavation multiplied by the distance measured along the sheeting line between two (2) points of intersections of the gas facilities and the sides of trench excavation, multiplied by the width of trench excavation.
- D. For Additional Excavation And Restoration Due To So Called "Loss Trench", When The Integrity Of Pavement And Soil Above And Around Existing Live Gas Facilities Cannot Be Maintained Due To Its Lack Of Cohesiveness: Volume shall be calculated as: Depth of unsheeted trench excavation multiplied by width measured as distance of facility from closest edge of unsheeted excavation plus, width of facility proper plus, one (1) foot or a maximum width of three (3) feet multiplied by length of facility fully exposed divided by, twenty-seven (27) cubic feet per cubic yard (not shown on "Gas Cost Sharing Work Standard Sketch No. 5").
- E. For Facilities Crossing Excavation For Catch Basins, Or Chutes Installations (When NYCDEP Funded) Or Fire Hydrant Branch Connections, Or Unsheeted Water Main Trench, Or House Sewer And/Or Water Services: Volume calculated as: Depth as measured from existing street surface to the bottom of the trench excavation multiplied by, the width taken as the outside diameter of pipe or the width of structure plus one (1) foot on either side (two (2) feet), multiplied by, the length of exposed facility crossing the trench, divided by twenty-seven (27) cubic feet per cubic yard (not shown on "Gas Cost Sharing Work Standard Sketch No. 5").

Overlapping volume dimensions measured as described above may occur when multiple facilities are paralleling excavations, encroaching excavations or crossing catch basins and catch basin chute installations. In such cases, all such facilities shall be counted as one limited by the extreme pipes, faces (See "Gas Cost Sharing Work Standard Sketch No. 2"). The volume shall then be calculated as described above.

#### 7. Price To Cover:

The bid price shall also cover all additional supervision, labor, material, equipment and insurance necessary to excavate while protecting and maintaining (excluding supports for fully exposed live gas) gas facilities without disruption of service to the public and in accordance with contract specifications. The price shall also include, changes of sheeting method and excavation width configuration where necessary to accommodate gas facilities in their existing locations; difficulties during the installation of catch basins, chute connections, hydrant branch, and house sewer and water connections under or over gas facilities; loss of productivity due to slower rate of excavation (special care) during excavation, including the use of such methods as: hand excavation around existing single and multiple facilities, extra excavation and backfilling due to lost trench because of existing and adjacent gas facilities, compaction, removal of sheeting from the facilities, extra roadway base restoration and temporary pavement, associated

maintenance and protection of traffic, barricades, and traffic plates that may be required to temporarily close and/or complete the work.

#### SECTION 6.07 - Test Pits For Gas Facilities.

#### 1. Description:

Under this section, the Contractor shall furnish all labor, materials, insurance, equipment and appliances necessary to excavate, sheet and, maintain test pits at locations approved by the Resident Engineer in consultation with the facility operator. Test pits shall be dug in order to ascertain exact locations, cover and invert elevations, clearances, alignment and operating status (live or dead) of existing gas facilities. The Contractor shall inspect jointly with the Resident Engineer and facility operator, gas facilities and other structures uncovered, take all relevant measurements and elevations as directed by the Resident Engineer. Tests to determine operating status of gas facilities shall be performed by facility operator. The pits shall be covered with steel plates during daytime nonworking hours, and uncovered, as required, until the inspection work is completed. Testing of gas facilities may require a maximum of four (4) hours. Then, the pits shall be backfilled with clean fill, and resurfaced with temporary pavement. All traffic shall be maintained and all safety measures as stipulated shall be complied with.

#### 2. Methods Of Construction:

- A. Excavation: Existing pavement to be removed shall be neatly cut along lines of removal with a saw or other approved equipment which leaves a neat straight joint line along the juncture with subsequently replaced pavement. Excavation in the vicinity of utilities and other structures shall be performed using hand tools. Use of hand operated pneumatic and electric jackhammers will be permitted only for breaking pavement and removal of masonry, concrete and boulders, or as otherwise directed by the Resident Engineer. The Contractor shall properly dispose of all materials excavated from test pits away from site. Test pits shall be excavated at locations shown on the contract drawings or as directed by the Resident Engineer. Additional test pits may be required and shall be excavated where required, as ordered by the Resident Engineer. All test pits shall be excavated to a depth and size necessary to locate the existing facilities. Sheeting shall be used when depth of excavation exceeds five (5) feet. The sheeting required shall be furnished and installed in full compliance with the State of New York and Federal Safety Codes requirements and as specified in contract, whichever is more stringent. Care shall be taken that no existing gas facilities or other structures are broken or damaged. All broken or damaged facilities shall be reported immediately to facility operator who shall decide whether such facilities shall be repaired or replaced by company forces or by City contractor and in conformance with "General Provisions; Gas Cost Sharing Work Paragraph No. 9". Contractor shall excavate all material encountered, including large masses of concrete, cemented masonry and boulders, as directed by the Resident Engineer. Any type of excavation protection used, shall satisfy the following:
  - (a) Industrial Code Rule 753.
  - (b) Prevent injury to workers and the public, and avoid damage to existing water, sewer, and gas pipes or other structures, and to pavements and their foundations, through caving or sliding of the banks of the excavation.

Should it become necessary, as determined by the Resident Engineer, to enlarge any test pit in any dimension after sheeting has been placed, the Contractor shall remove portions of the sheeting, as necessary, enlarge the test pits as directed, and replace the sheeting without additional compensation for this work other than for the additional volume of material excavated.

B. Maintenance Of Test Pits: Excavated test pits shall be maintained free of debris and kept dry by the Contractor in order to permit the inspection and measurements and to determine the locations of facilities. In order to accomplish this, Contractor shall, upon completion of excavation and placement of sheeting (if depth greater than five (5) feet), furnish and install adequate steel plates and posting over the excavated pits and shall temporarily remove all equipment debris and workers, and relocate

barricades in order to open the full width of street to traffic during nonworking hours. The Contractor shall then, at no additional cost, relocate such barricades, barrels, cones and other warning devices and remove steel plates, as and when directed by the Resident Engineer to facilitate the inspection of exposed facilities. When work is being performed and the pits are not covered with steel plates, the Contractor shall provide complete and safe access to the test pits as may be required, and he shall provide construction barricades and maintain traffic at all times as shown or as directed by the Resident Engineer. Upon completion of test pit inspection by the Resident Engineer, the pit shall be backfilled by the Contractor as specified in contract, except that backfill material shall conform to contract specifications for such purpose.

C. Pavement And Sidewalk Restoration: After backfilling is completed, the Contractor shall construct a temporary pavement consisting of a minimum of four (4) inches thick asphaltic concrete mixture in roadway areas or a two (2) inches thick asphaltic concrete mixture in sidewalk areas in order to maintain existing pedestrian and vehicular traffic. This temporary pavement shall be maintained until permanent pavement and sidewalk replacement is constructed as specified in contract.

#### 3. Measurements:

The quantity to be measured for payment shall be the number of cubic yards of material removed from within the limits of the pit dimensions as directed by the Resident Engineer. The volume occupied by existing pipes or other structures remaining within the maximum payment lines will not be deducted from the total volume measured except, where the cross sectional area of these facilities exceeds four (4) square feet. As determined by the Resident Engineer, the quantity measured for payment may be proportionate to a fair and reasonable estimate of gas responsibility in the total volume excavated.

#### 4. Price To Cover:

The contract price bid per cubic yard for test pits shall cover all additional costs of labor, material, insurance, equipment, appliances and incidentals required to excavate test pits, including removal and disposal of excavated materials, sheeting, steel plating, backfill, compaction and temporary pavement and sidewalk restoration all in accordance with the specifications and as directed by the Resident Engineer. The price shall also include the cost of providing safe access to the excavation by facility operator for the performance of certain test to determine operating status of gas facilities prior to City work. The price shall also include support and protection of all gas facilities crossing excavation, paralleling and/or encroaching any face of excavation.

**SECTION 6.08 - "NO TEXT"** 

### SECTION 6.09 - Trench Excavation and Backfill for New Gas Mains and Services (For National Grid Work Only)

#### 1. Description:

Under this section, the contractor shall furnish all labor, materials, equipment, insurance, permits and incidentals required to break/remove roadway and sidewalk pavement, excavate, backfill and restore gas trenches. The trench to be excavated shall be determined by the size of the gas facility to be installed. The work shall be performed in accordance with applicable specifications, and/or at the direction of the Resident Engineer in consultation with the facility operator.

#### 2. Materials:

All materials used to excavate and prepare trenches shall be supplied by the Contractor and be approved by the facility operator in consultation with the Resident Engineer.

#### 3. Method of Construction:

Excavation - The Contractor shall saw cut and/or break and remove existing roadway which may include but is not limited to, asphalt, concrete and cobblestone, utilizing approved equipment that leaves a neat straight joint line along the juncture with subsequently replaced pavement. Prior to starting the trenching operation, the contractor shall excavate the appropriate gas main tie-in pits at the extremities of the gas main sections to be replaced. Test pits shall be excavated to determine exact location of all tie-in pits and at appropriate intervals along proposed trench excavation to verify lane and clearances as shown on the contract plans. The tie-in pits shall be adequately protected by the contractor using wood fencing or steel traffic plates until such time when the facility operator has completed the tie-in work. The Contractor shall be permitted to excavate utilizing a combination of machine and hand excavation, as field conditions warrant, and as directed by the facility operator. The trench shall be adjusted so as to provide for a nominal cover on the new gas facilities or as required based on field conditions, applicable specifications, or as directed by the facility operator in consultation with the Resident Engineer. The width of the trench shall be as directed by the facility operator in consultation of the Resident Engineer. The bottom of the trench shall be graded smooth with a minimum cushion of 3 inches of clean sand and in conformance with applicable specification and be compacted, to minimize initial settlement and to avoid "point" support of new gas facilities. All stones projecting into the trench bottom shall be removed, and the voids backfilled before the new gas facilities are installed. Where streets are not to final grade, the cover shall be measured from the final grade, or the existing grade, whichever provides the deeper trench. Excavation in the vicinity of utilities and other structures shall be performed using hand tools. The contractor shall properly dispose of all materials excavated away from site. Size and location of excavation shall be as directed by the facility operator in consultation with the Resident Engineer. Trenches shall be excavated to a depth and size necessary to facilitate the installation of the new gas facility and in conformance with the applicable specification. All existing facilities that are encountered during trench excavating shall be protected in a manner suitable to the facility operator in consultation with the Resident Engineer. Tight sheeting shall be used, as required, based on field conditions and/or when the depth of excavation is equal to or greater than five feet. Skeleton type sheeting will not be permitted. The sheeting required shall be furnished and installed in full compliance with the State of New York and Federal Safety Code requirements and in compliance with applicable specifications and/or as directed by the facility operator in consultation with the Resident Engineer. Care shall be taken that no existing gas facilities or other structures are broken or damaged. Contractor shall excavate all material encountered necessary to facilitate the installation of the new gas facilities, and as directed by the facility operator. Care should be taken to avoid damage to existing utility facilities and structures, and to pavements and their foundations, and to avoid caving or sliding banks within the excavation.

Maintenance of Trench Excavation - Excavated trenches shall be maintained free of debris and kept dry by the contractor. In order to accomplish this, contractor shall, upon completion of excavation and placement of sheeting (as required and/or if depth is equal to or greater than five feet), furnish and install adequate steel plates, as directed by the facility operator in consultation with the Resident Engineer, and posting over the excavated trenches and shall temporarily remove all equipment debris and workers, and relocate barricades in order to open the full width of street to traffic during non-working hours, as required based on DOT requirements. National Grid forces will perform all live gas main connections, dead gas main cut-outs, and/or service work associated with disconnecting and reconnecting from old to new gas main The Contractor shall then, at no additional cost, relocate such barricades barrels, cones and other warning devices and remove steel plates, as and when directed by the facility operator in consultation with the Resident Engineer to facilitate the installation of the new gas facilities. When work is being performed and the excavations are not covered with steel plates, the Contractor shall provide complete and safe access to the trench as may be required, and shall provide construction barricades and maintain traffic at all times as shown or as directed by the facility operator in consultation with the Resident Engineer. The contractor has the responsibility to maintain and set to grade all National Grid hardware during backfill and pavement restoration. Upon completion of installation of the new gas facility, the trench excavation shall be backfilled by the contractor in accordance with Contract requirements and all backfill material shall conform to contract specifications for such purpose.

Pavement and Sidewalk Restoration - After backfilling is completed, the contractor shall install temporary pavement consisting of six inches (6") thick asphaltic concrete mixture in roadway areas or a two inches (2")

thick asphaltic concrete mixture in sidewalk areas in order to maintain existing pedestrian and vehicular traffic. This temporary pavement shall be maintained until permanent replacement as specified in contract. Permanent pavement restoration shall be as required by the appropriate contract specifications and as directed by the Resident Engineer.

#### 4. Method of Measurement:

The quantity to be measured for payment shall be the number of cubic yards (C.Y.) of trench actually excavated, including roadway pavement, base and/or sidewalk concrete removed within the limits of the trench as directed by the Resident Engineer in consultation with the facility operator. The volume occupied by existing pipes or other structures will be deducted from the total volume measured as shown on contract drawing(s) Title: EP-7 SECT. 6.09 GAS SPECIALTY CONTRACTOR WORK, or as encountered based on existing field conditions.

#### 5. Price to Cover:

The unit price bid per cubic yard for excavation shall include the cost of all supervision, labor, material, equipment, insurance and incidentals necessary to complete excavation trenches, including backfill, compaction testing and restoration of trenches and tie-ins pits as specified or shown on the contract, plans. The bid price shall also include the cost of coordinating the sewer and water main work to be performed by the contractor with the gas installation work to be performed by others. The price shall also include, associated maintenance of traffic, and traffic plates and openings and closings of plates as may be required in order to provide access to the facility operator during the new gas facility installation, and installing, removing and maintaining tight sheeting that may be required, cut, break and remove various thickness of surface and base pavement, excavate by hand, furnish, place and compact, in compliance with DOT requirements, clean sand backfill following installation of the gas facility. Any required removing, trucking, storing, and disposing of material shall be deemed included in the unit price. The price shall also include the cost of providing temporary pavement restoration. Permanent pavement restoration shall be deemed included in this item, as required and as directed by the Resident Engineer.

### SECTION 6.09a Trench Excavation and Backfill for New Gas Mains and Services (For Con Edison Work Only)

#### 1. Description:

Under this section, the contractor shall furnish all labor, materials, equipment, insurance, permits and incidentals required to break/remove roadway and sidewalk pavement, excavate, backfill and restore gas trenches. The trench to be excavated shall be determined by the size of the gas facility to be installed. The work shall be performed in accordance with applicable specifications, and/or at the direction of the Resident Engineer in consultation with the facility operator.

#### 2. Materials:

All materials used to excavate and prepare trenches shall be supplied by the Contractor and be approved by the facility operator in consultation with the Resident Engineer. Clean sand backfill material shall be used and shall conform to Con Edison specification EO-1181-rev.6, General Specification for Backfilling of Trench and Small Openings.

#### 3. Method of Construction:

Excavation – The Contractor shall saw cut and/or break and remove existing roadway which may include but is not limited to, asphalt, concrete and cobblestone, utilizing approved equipment that leaves a neat straight joint line along the juncture with subsequently replaced pavement. Prior to starting the trenching operation, the contractor shall excavate the appropriate gas main tie-in pits at the extremities of the gas main sections to be replaced. Test pits shall be excavated to determine exact location of all tie-in pits and at appropriate intervals along proposed trench excavation to verify lane and clearances as shown on the contract plans. The tie-in pits shall be adequately protected by the contractor using wood fencing or steel

traffic plates until such time when the facility operator has completed the tie-in work. The Contractor shall be permitted to excavate utilizing a combination of machine and hand excavation, as field conditions warrant, and as directed by the facility operator. The trench shall be adjusted so as to provide for a nominal cover on the new gas facilities or as required based on field conditions, applicable specifications, or as directed by the facility operator in consultation with the Resident Engineer. The width of the trench shall be as directed by the facility operator in consultation of the Resident Engineer. The width and depth of the trench shall conform to Con Edison Gas Operations drawing 309495 rev. 4, Trench Excavation for Gas Mains Up to 350 PSiG, or as directed by the facility operator in consultation of the Resident Engineer. The bottom of the trench shall be graded smooth with a minimum cushion of 3 inches of clean sand and in conformance with applicable specification and be compacted, to minimize initial settlement and to avoid "point" support of new gas facilities. All stones projecting into the trench bottom shall be removed, and the voids backfilled before the new gas facilities are installed. Where streets are not to final grade, the cover shall be measured from the final grade, or the existing grade, whichever provides the deeper trench. Excavation in the vicinity of utilities and other structures shall be performed using hand tools. The contractor shall properly dispose of all materials excavated away from site. Size and location of excavation shall be as directed by the facility operator in consultation with the Resident Engineer. Trenches shall be excavated to a depth and size necessary to facilitate the installation of the new gas facility and in conformance with the applicable specification. All existing facilities that are encountered during trench excavating shall be protected in a manner suitable to the facility operator in consultation with the Resident Engineer. Tight sheeting shall be used, as required, based on field conditions and/or when the depth of excavation is equal to or greater than five feet. Skeleton type sheeting will not be permitted. The sheeting required shall be furnished and installed in full compliance with the State of New York and Federal Safety Code requirements and in compliance with applicable specifications and/or as directed by the facility operator in consultation with the Resident Engineer. Care shall be taken that no existing gas facilities or other structures are broken or damaged. Contractor shall excavate all material encountered necessary to facilitate the installation of the new gas facilities, and as directed by the facility operator. Care should be taken to avoid damage to existing utility facilities and structures, and to pavements and their foundations, and to avoid caving or sliding banks within the excavation.

Maintenance of Trench Excavation - Excavated trenches shall be maintained free of debris and kept dry by the contractor. In order to accomplish this, contractor shall, upon completion of excavation and placement of sheeting (as required and/or if depth is equal to or greater than five feet), furnish and install adequate steel plates, as directed by the facility operator in consultation with the Resident Engineer, and posting over the excavated trenches and shall temporarily remove all equipment debris and workers, and relocate barricades in order to open the full width of street to traffic during non-working hours, as required based on DOT requirements. Con Edison forces will perform all live gas main connections, dead gas main cut-outs, and/or service work associated with disconnecting and reconnecting from old to new gas main The Contractor shall then, at no additional cost, relocate such barricades barrels, cones and other warning devices and remove steel plates, as and when directed by the facility operator in consultation with the Resident Engineer to facilitate the installation of the new gas facilities. When work is being performed and the excavations are not covered with steel plates, the Contractor shall provide complete and safe access to the trench as may be required, and shall provide construction barricades and maintain traffic at all times as shown or as directed by the facility operator in consultation with the Resident Engineer. The contractor has the responsibility to maintain and set to grade all Con Edison hardware during backfill and pavement restoration. Upon completion of installation of the new gas facility, the trench excavation shall be backfilled by the contractor in accordance with Contract requirements and all backfill material shall conform to contract specifications for such purpose.

Pavement and Sidewalk Restoration - After backfilling is completed, the contractor shall install temporary pavement consisting of six inches (6") thick asphaltic concrete mixture in roadway areas or a two inches (2") thick asphaltic concrete mixture in sidewalk areas in order to maintain existing pedestrian and vehicular traffic. This temporary pavement shall be maintained until permanent replacement as specified in contract. Permanent pavement restoration shall be as required by the appropriate contract specifications and as directed by the Resident Engineer.

#### 4. Method of Measurement:

The quantity to be measured for payment shall be the number of cubic yards (C.Y.) of trench actually excavated, including roadway pavement, base and/or sidewalk concrete removed within the limits of the trench as directed by the Resident Engineer in consultation with the facility operator. The volume occupied by existing pipes or other structures will be deducted from the total volume measured as shown on contract drawing(s) Title: EP-7 SECT. 6.09 GAS SPECIALTY CONTRACTOR WORK, or as encountered based on existing field conditions.

#### 5. Price to Cover:

The unit price bid per cubic yard for excavation shall include the cost of all supervision, labor, material, equipment, insurance and incidentals necessary to complete excavation trenches, including backfill, compaction testing and restoration of trenches and tie-ins pits as specified or shown on the contract, plans. The bid price shall also include the cost of coordinating the sewer and water main work to be performed by the contractor with the gas installation work to be performed by others. The price shall also include, associated maintenance of traffic, and traffic plates and openings and closings of plates as may be required in order to provide access to the facility operator during the new gas facility installation, and installing, removing and maintaining tight sheeting that may be required, cut, break and remove various thickness of surface and base pavement, excavate by hand, furnish, place and compact, in compliance with DOT requirements, clean sand backfill following installation of the gas facility. Any required removing, trucking, storing, and disposing of material shall be deemed included in the unit price. The price shall also include the cost of providing temporary pavement restoration. Permanent pavement restoration shall be deemed included in this item, as required and as directed by the Resident Engineer.

## GAS COST SHARING STANDARD SPECIFICATIONS SCHEDULE GCS-A

### Average rate charged by utility companies to Disconnect and Reconnect Gas Services:

1. National Grid

- \$586.90 per Service/and Visit

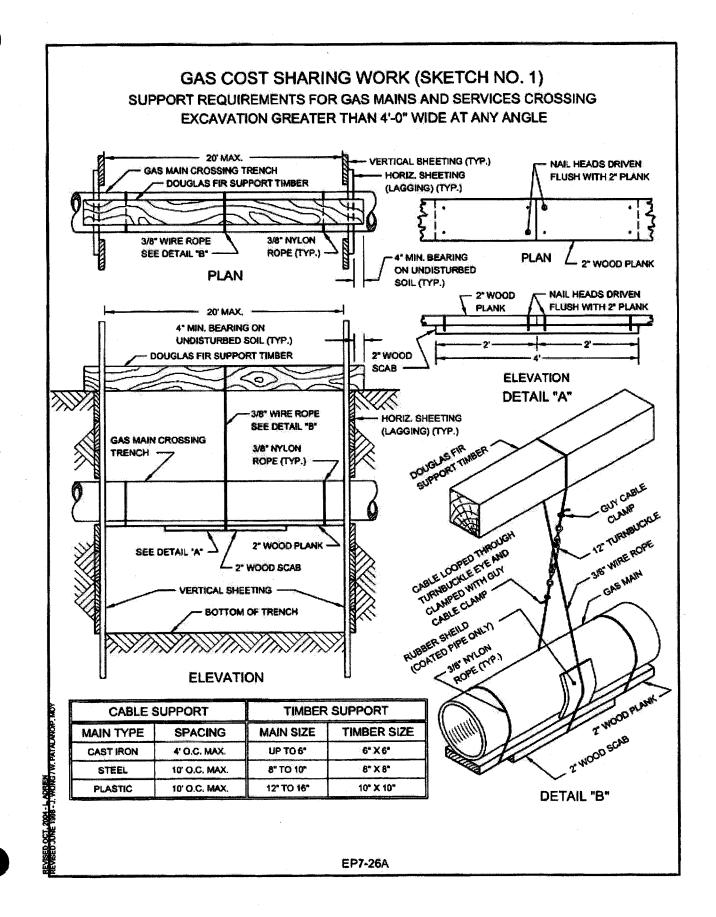
2. Con Edison

- \$524.00 per Service/and Visit

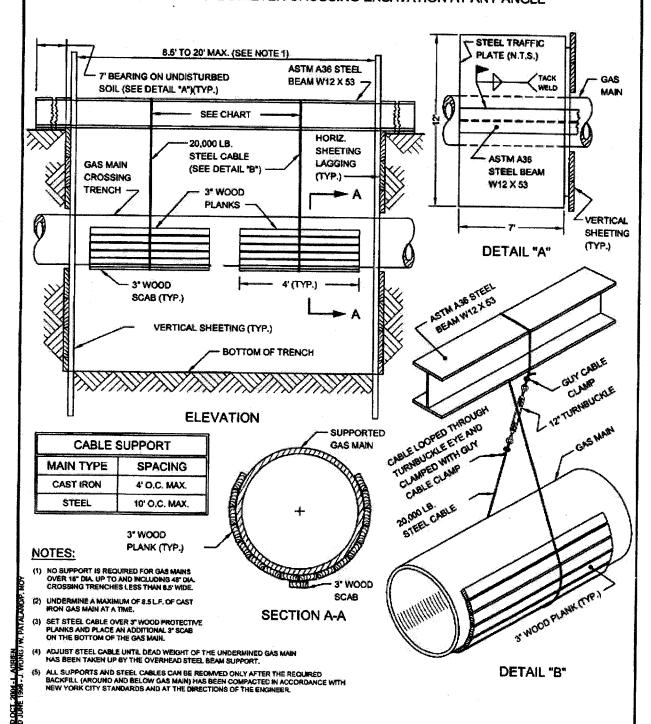
#### IV - STANDARD SKETCHES; GAS COST SHARING WORK

Hereinafter attached are the following Standard Sketches for Gas Cost Sharing Work:

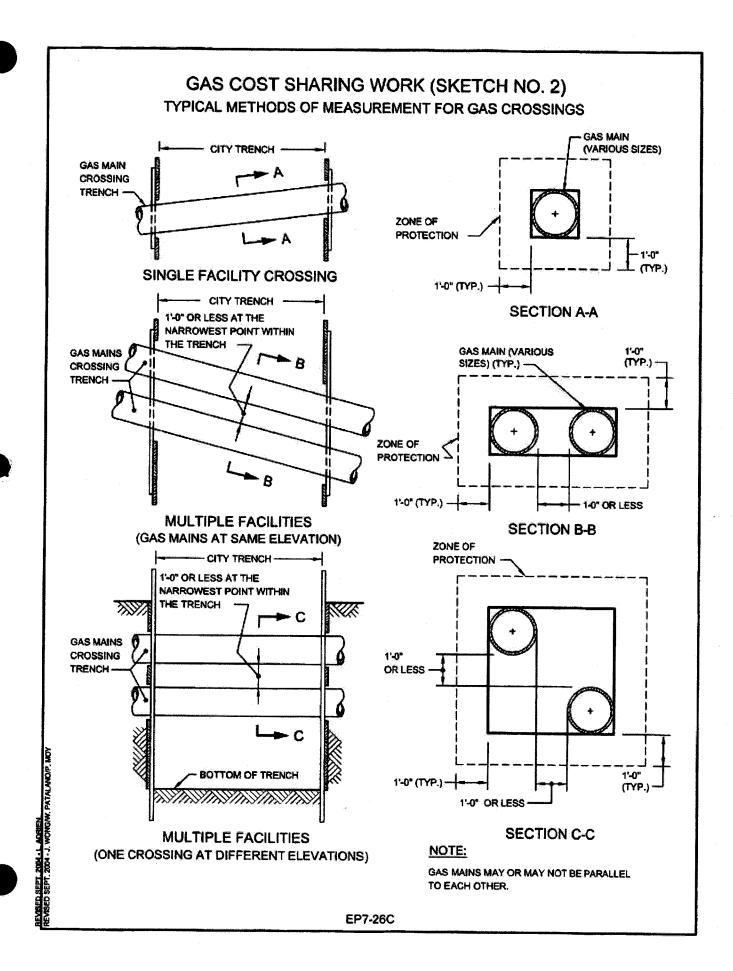
- Sketch No. 1 Support Requirements For Gas Mains And Services Crossing Excavation Greater Than 4' 0" Wide At Any Angle
- Sketch No. 1A Support Requirements For Gas Mains Over 16" Diameter Up To And Including 48" Diameter Crossing Excavation At Any Angle
- Sketch No. 2 Typical Methods Of Measurement For Gas Crossings
- Sketch No. 3 Utility Crossings During Catch Basin Chute Connection Pipe Installation
- Sketch No. 4 Utility Crossings During Catch Basin Chute Connection Pipe Installation (Extra Depth)
- Sketch No. 5 Gas Main Encroachment On And/Or Parallel To Excavation Of Unsheeted Trench



# GAS COST SHARING WORK (SKETCH NO. 1A) SUPPORT REQUIREMENTS FOR GAS MAINS OVER 16" DIAMETER UP TO AND INCLUDING 48" DIAMETER CROSSING EXCAVATION AT ANY ANGLE

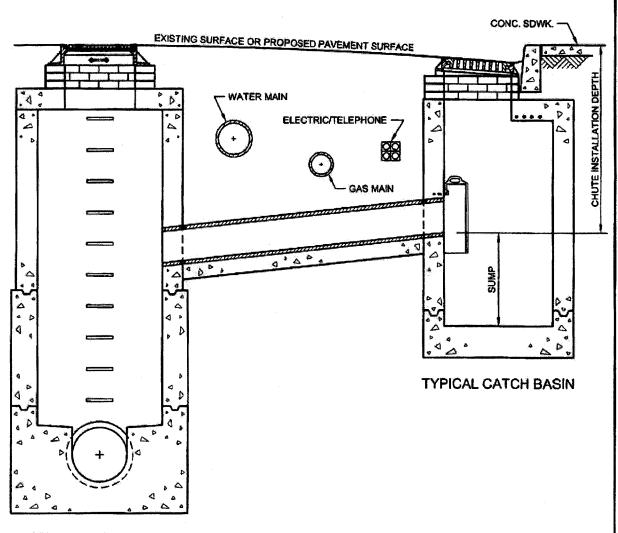


**EP7-26B** 



## GAS COST SHARING WORK (SKETCH NO. 3)

UTILITY CROSSINGS DURING CATCH BASIN CHUTE CONNECTION PIPE INSTALLATION

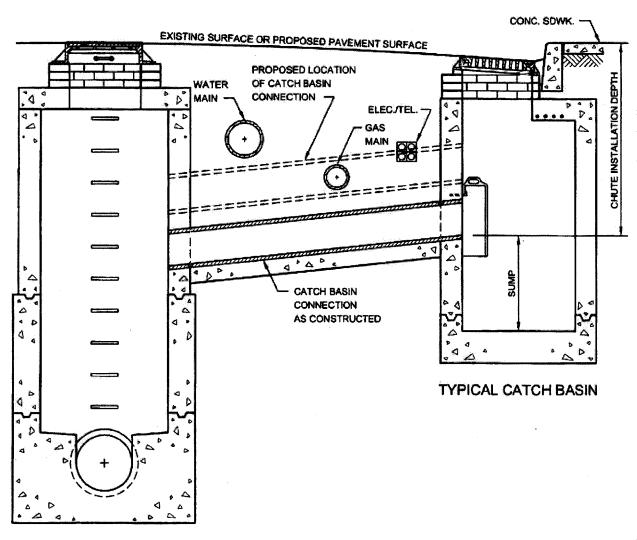


TYPICAL SEWER MANHOLE

EP7-26D

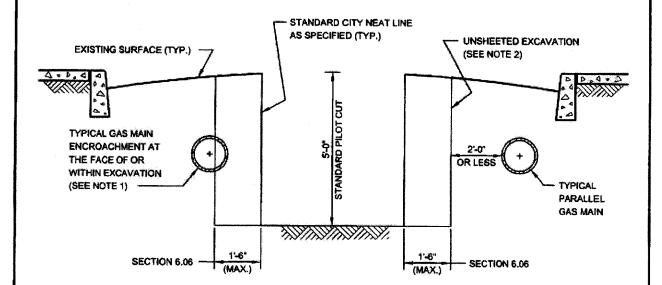
### GAS COST SHARING WORK (SKETCH NO. 4)

UTILITY CROSSINGS DURING CATCH BASIN CHUTE CONNECTION PIPE INSTALLATION (EXTRA DEPTH)



TYPICAL SEWER MANHOLE

# GAS COST SHARING WORK (SKETCH NO. 5) GAS MAIN ENCROACHMENT ON AND/OR PARALLEL TO EXCAVATION OF UNSHEETED TRENCH



#### NOTES:

- (1) GAS MAIN LOCATED AS SHOWN MAY HAVE TO BE REMOVED BY THE FACILITY OPERATOR PRIOR TO THE START OF CITY EXCAVATION, OTHERWISE, THE CONTRACTOR WILL BE PAID UNDER SECTION 6.06 FOR THE SAID WORK. IF GAS MAIN IS ABANDONED THEN SECTION 6.03 SHALL APPLY.
- (2) EIGHTEEN (18) INCHES FROM STANDARD NEAT LINE IS THE MAXIMUM ALLOWABLE WIDTH OF AREA THAT MAY BE DISTURBED OR EXCAVATED DURING INSTALLATION OF CERTAIN TYPES OF SHEETING SYSTEMS THAT MEET THE REQUIREMENTS OF THE STANDARD SPECIFICATIONS OF THE DEPARTMENT OF DESIGN AND CONSTRUCTION OF THE CITY OF NEW YORK.

T. 1998 - J. WONGW, PATALAND/P. MOY

# V - PRELIMINARY GAS WORK TO BE PERFORMED BY FACILITY OPERATOR.

#### APPLICABLE TO ALL GAS DRAWINGS:

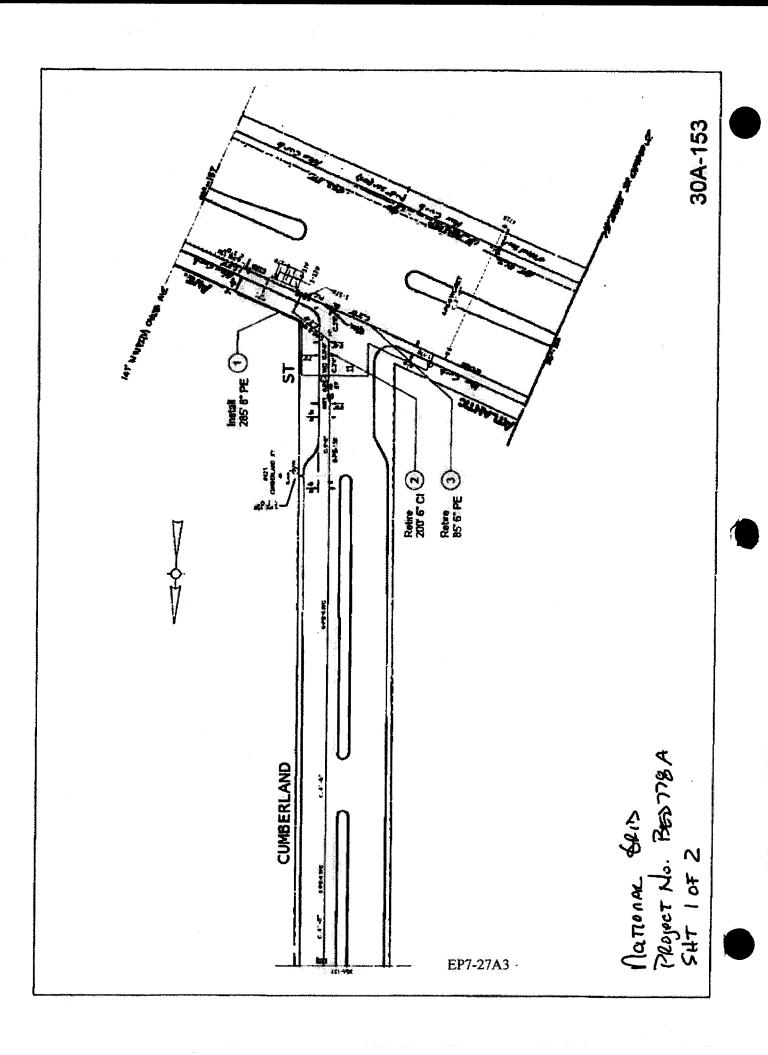
- ALL RELOCATION WORK SHOWN IN THIS SECTION IS TO BE PERFORMED BY FACILITY OPERATOR.
- ALL SUPPORT AND PROTECTION WORK TO BE PERFORMED BY CITY CONTRACTOR
- IF ADDITIONAL INFORMATION IS NEEDED REGARDING THE FACILITY OPERATOR'S RELOCATION WORK, THE CONTRACTOR IS ADVISED TO CONTACT THE GAS COMPANY REPRESENTATIVE:

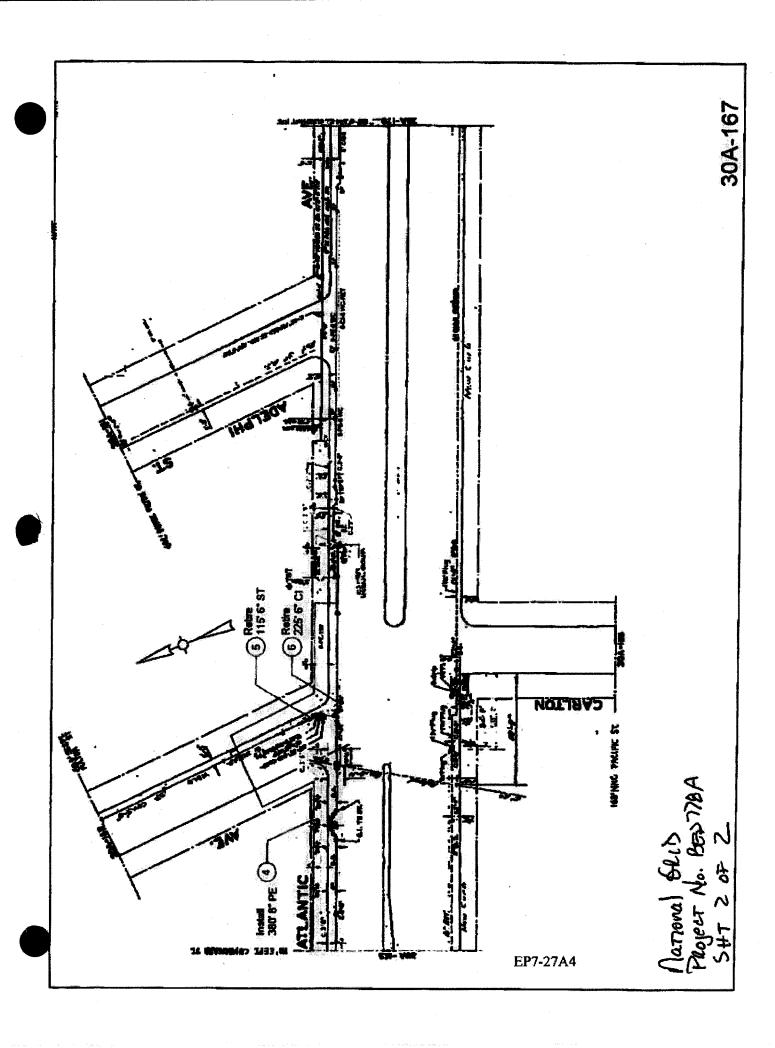
Neville Jacobs Jr.
National Grid Energy Delivery
287 Maspeth Avenue
Brooklyn, NY 11211
718-963-5612

(NO TEXT IN THIS AREA, TURN PAGE)

nationalgrid		BEC	BED778A GAS MAIN INSTALLATION						
SHEET#	TTEM#	ON STREET	SIZE	MATL	FOOTAGE	PRESSURE	REIME		
1	1	Atlantic Ave	8	PE	285	U	Y		
2	4	Atlantic Ave	8	PE	380	LP	٧		
							-		
						,			
		- Aller and a second							

SHEETH	ITEM#	ON STREET	SIZE	MATE	FOOTAGE	PRESSURE	REMAR
1	2	Atlantic Ave	1 .	a	200	LP .	Y
1	3	Atlantic Ave	8	PE	85	U)	Y
2	5	Atlantic Ave	6	51	115	U	Y
2	6	Atlantic Ave	6	Ci	225	v	Υ
			1		<u> </u>		
							***************************************
					, idea		
							i
	<del>  </del> -						
							······································
		·					





# VI - LISTING OF APPROXIMATE LOCATIONS OF EP-7 BID ITEMS QUANTITIES.

(NO TEXT IN THIS AREA, TURN PAGE)

# SCOPE OF WORK SUPPORT AND PROTECTION FOR CONTRACT NUMBER BED778A

The City of New York Department of Design and Construction is planning to install sewers and/or water mains and all appurtenances in various locations in The City of New York along with all work incidental thereto.

6.01.1	_	Support & Protect Gas Main Crossing Sewer Up To 24" In Diameter (Ea.)	
O.O.A.A	_	support of Frotect Gas maniferences and Sewer Op 1024 In Distincter (Ea.)	,

2 in Atlantic Ave @ Carlton Ave 1 in Atlantic Ave @ Cumberland St

6.01.8 - Support & Protect Gas Services Crossing Trenches and/or Excavations (Ea.)

3 in Various Locations As Required

6.01.9 - Support & Protect Gas Main Crossing Water Main Up To 20" In Diameter (Ea.)

2 in Atlantic Ave @ Carlton Ave 3 in Atlantic Ave @ Cumberland St

6.02 - Extra Excavation For the Installation of Catch Basin Sewer Drain Pipes with gas interferences (Ea.)

2 in Various Locations As Required

6.03 - Removal Of Abandoned Gas Facilities. All Sizes (L.F.)

500 in Various Locations As Required

6.03.1 - Removal Of Abandoned Gas facilities with Possible Coal Tar Wrap. All sizes. (L.F.)
(For National Grid work Only)

20 in Various Locations As Required

6.04 - Adjust Hardware to Grade Using Spacer Rings/Adaptors (Street repaying) (Ea.)

2 in Various Locations As Required

6.05 - Adjust Hardware to Grade by Resetting (Road Reconstruction) (Ea.)

2 in Various Locations As Required

# SCOPE OF WORK SUPPORT AND PROTECTION FOR CONTRACT NUMBER BED778A

The City of New York Department of Design and Construction is planning to install sewers and/or water mains and all appurtenances in various locations in The City of New York along with all work incidental thereto.

6.06 - Special Care Excavation & Backfilling (C.Y.)

200 in various locations, as required, including but not limited to all gas services crossing unsheeted water main trenches.

6.07 - Test Pits For Gas Facilities (C.Y.)

20 in Various Locations As Required

UI - PAGES

### UTILITY INTERFERENCES SECTION

### **NOTICE**

THE PAGES CONTAINED IN THIS SECTION (UI - PAGES) REPRESENT ADDITIONAL CONTRACT REQUIREMENTS APPLYING TO WORK PERFORMED IN THE PRESENCE OF PRIVATELY OWNED UTILITY FACILITIES.

(NO TEXT ON THIS PAGE)

### **UTILITY INTERFERENCES (UI) SECTION**

#### DATED: FEBRUARY14, 2019

- 1. The Contractor shall be responsible for compliance with all the provisions of the following Sections and Schedules, which are hereby made a part of the original contract documents:
  - A. "UI SECTION: Additional Contract Requirements Applying to Work Performed in the Presence of Privately Owned Utility Facilities" (Pages UI-3 through UI-11).
  - B. Schedule U-1 (Page UI-13).
  - C. Schedule U-2 Con Edison (Pages UI-14 through UI-22).

    Verizon (Pages UI-23 through UI-26)

    Charter Spectrum (Pages UI-27 through UI-28)
  - D. Schedule U-3 Page UI-29 (as per the Private Utilities reference document for UI SECTION called "CET SPECIFICATIONS AND SKETCHES", dated November 2010), in this Section UI-Pages: Sketches Page UI-30, Charter / Spectrum Sketche (Page UI-31); and Test Pits Page UI-32, Verizon Test Pits (Pages UI-33 through UI-36); and
  - E. Utility drawings (3 Sheets) consisting of:
    - \* Con Edison Conduit and Duct Occupancy Plate UI-1 (1 sheet)
    - \* Con Edison Low Tension Mains & Service Plate UI-2 (1 sheet)
    - \* Verizon Existing Facilities Plan UI-3 (1 sheet)
    - All Three (3) drawings are attached to the Plans.
- Each facility operator shall provide inspectors at the work site to inspect methods
  of interference work, verify quantities and items of Utility Work, and coordinate all
  phases of the facility operator operations.
- 3. In addition, the following statements are made to provide clarification of various Paragraphs under UI Section:
  - A. UI Section, Paragraph 4, requires the Contractor to immediately commence negotiations with each Company for an Interference Agreement under which the Company will compensate the Contractor for any Interference Work which the Company does not elect to perform with its own forces or by specialty contractors retained by the Company. Thus, the Contractor is on notice that its work under the Contract may be affected by Interference Work performed by (a) the Contractor pursuant to a separate Interference Agreement with the Company, (b) the Company, or (c) partly by each.

- B. UI Section, Paragraph 2, informs the Contractor that the duration of the Contract as shown in Schedule A includes the time which may be necessary for the Contractor to perform the necessary Interference Work.
- C. The Contractor is hereby informed that the duration of the Contract as shown in Schedule A includes the time which may be necessary for the Company to perform whatever portion of the Interference Work which the Company elects to perform with its own forces or by specialty contractors retained by the Company.
- D. UI Section informs the Contractor that the City has entered into an Interference Agreement with the Companies regarding interferences to the City work in this Contract created by the facilities owned and/or operated by such Companies. Pursuant to this Section, a sample of the Utility Agreement letter as executed by the Companies is annexed on page UI-12, as an Exhibit to the Contract. Signed copies of those Utility Agreement letters are on file with New York City Department of Design and Construction (DDC).
- E. The City has no contract with any of the Companies for work on or adjacent to the site of work under this Contract, and the Companies are not "Other Contractors" as defined for the purposes of this Contract. The Contractor is reminded, however, that pursuant to UI Section, Paragraph 4, the City will not compensate the Contractor for any direct and/or indirect costs related to Interference Work, regardless of whether such Interference Work is covered by an Interference Agreement between the Contractor and the Company or is performed by the Company using its own forces or by specialty contractors retained by the Company.
- F. UI Section, Paragraph 14, provides that the provisions of UI Section are material provisions of the Contract and that the Contractor's failure to comply with the procedures set forth in UI Section are sufficient for the Commissioner to declare the Contractor in default pursuant to Article 48 of the Contract.

Pursuant to this Section, the Contractor is informed that the Performance Bond required of the Contractor pursuant to the Contract is not deemed to guarantee performance of any of the Interference Work.

# Utility Interferences Section - Additional Contract Requirements Applicable to Work Performed in the Presence of Privately Owned Utility Facilities

The Contractor is hereby notified that pursuant to the law and franchise agreements issued by the City, certain private utility and public service companies named in Schedule U-1 ("the Companies") own and/or operate surface and/or subsurface facilities within the limits of this contract. The existence of these facilities impacts the productivity of the City work called for in the contract. In order to improve coordination of the City construction with the private utility facilities owned and/or operated by the Companies named in Schedule U-1, Article 1.06.30 of the Standard Highway Specifications of the New York City Department of Transportation, Dated August 1, 2015; and/or Articles 10.15 through 10.18 of the Standard Sewer and Water Main Specifications of the New York City Department of Environmental Protection, Dated July 1, 2014; as applicable, are amended and will be implemented as follows:

#### 1. Pre-engineering:

The anticipated scopes of private utility facilities interferences and anticipated work items and specifications are included in this contract. The locations of these interferences are indicated on the plans and/or listed in the specifications for this contract, and a schedule of estimated quantities by type of interference expected to be encountered within the limits of this project area have been listed on Schedule U-2. In addition, in Schedule U-3 the Companies have provided standard details and methods for supporting, protecting, relocating, and/or working around their facilities when they are in interference with City contract work.

### 2. Means and methods for City work:

- a) The Contractor is hereby notified that the utility interferences identified on the plans and/or listed in the Specifications to be known conditions which may impact the performance of, and/or interferes with, City work. The Contractor will be required to perform such utility work as directed by the Resident Engineer in order to clear all utility interferences from the project site as required for satisfactory completion of City work within specified contract schedule.
- b) In areas serviced by overhead lines on poles carrying electric, telecommunication and cable system, the Contractor understands and by bidding for this contract agrees that he/she has reviewed the schedule of estimated quantities by type of interference expected to be encountered within the limits of this project and that he/she will be required to perform the public work in the presence of these overhead lines and appurtenances located in areas adjacent and/or within the project area. As a consequence he/she will select means and method of construction appropriate to maintain the safety clearances required or as permitted by contract specifications (e.g. "CET 350 Overhead Accommodation Protection of Overhead Facilities, Poles, and Appurtenances") in order to avoid damaging the insulation or shielding of these lines and also to prevent knocking

them down. The duration of the contract as shown in Schedule A thus includes the time which may be necessary for the Contractor to remove, repair, protect, support, shift, temporarily remove and replace, work around and/or work in the presence of the Companies' facilities ("Interference Work") as described on the plans and/or specifications of the contract during the progress of the City work.

#### 3. Field inspection prior to construction:

Prior to the start of any contract work in areas serviced by overhead electric lines, and after the award to the apparent low bidder for this contract, the Contractor must request a field walk of the project area along with the operator of the overhead electrical facilities and the DDC Engineer-In-Charge. At that time the facility operator, pursuant to contract specification (e.g. "CET 350 — Overhead Accommodation Protection of Overhead Facilities, Poles, and Appurtenances") will confirm the type and condition of the overhead electrical lines and the sufficiency of their insulating properties with respect to the means and methods proposed by the Contractor. The Contractor must be prepared to describe in enough details his/her proposed means and methods of construction operations in order to anticipate the likelihood that electric lines insulation would be cut or otherwise compromised. Also such details will allow the facility operator to anticipate the need for added insulation and/or shielding of non-insulated lines.

### 4. Compensation for interference work:

Compensation for Interference Work is a matter of adjustment between the Contractor and each private utility company located within the limits of the project area and whose utility facilities are affected by City contract work. In particular, the City will not compensate the Contractor for any direct and/or indirect costs related to Interference Work, including, but not limited to, delay, lost profit, increased overhead, or any other impact costs which are deemed to be included in cost agreement between the Contractor and private utility company affected by such work. Upon receipt of a Notice of Award from the City, the Contractor shall immediately commence negotiations with each of the Companies concerning the manner in which and the price for which the Contractor, through its own forces or by others hired by it, will perform and be paid by the Company for all necessary Interference Work as defined above that the Company(ies) choose(s) not to perform with its(their) own forces or by specialty Contractors hired by it (them) (as per "Interference Agreement"). Specialty contractors' work is limited to (i) insulation installation and removal, (ii) live gas and steam work, (iii) cleanup and disposal of hazardous materials, (iv) splicing live electrical and telecommunications facilities, and (v) work not within the competence of general construction contractors.

#### 5. Interference Agreement:

- a) The Companies have provided estimate of the quantity of each type of interferences expected to be encountered in the contract in Schedule U-2. The parties may negotiate an Interference Agreement in any format or manner they deem fit based on quantities and types of Interferences expected to be encountered on this Contract as stated in Schedule U-2.
- b) Furthermore, in Schedule U-3, standard unit work measurement and payment provisions are specified and shall apply only if the Contractor and affected Utility companies enters into a unit price based on an Interference Agreement, otherwise the unit of work measurement, and payment provisions set forth in Schedule U-3 shall not apply. The Contractor shall notify the City upon concluding an Interference Agreement with each of the Companies, which shall be binding and final once concluded.

#### 6. City contract work to continue without Interference Agreement:

If, prior to the start of construction, as directed by the City's Order to work / Notice To Proceed (OTW/ NTP) date any of the Companies and the Contractor have not concluded an Interference Agreement as described above, then the City will issue to private utility company (ies) in a written "48 Hours' notice to Public Corporation" in accordance with the Administrative Code of the City of New York. Construction will then proceed as ordered and the Contractor will be directed by the Resident Engineer (RE) to perform the City work on Time, Material and Equipment basis (T&M) as specified in standard City contract agreement Article 26.2. T&M records will include identification of types of utility facilities interfering with City work, utility facility owners, specifying the nature and quantity of any materials, plant and equipment furnished or used in connection with the performance of such work and crew size, such as: name and number of each worker employed on such work. T&M records will also indicate the hours of active time, standby time and idle time. The Company (ies) and the Contractor will maintain separate records of the actual quantity and cost of labor. materials, and equipment expended, and will provide copies of this information to the other party on a daily basis for reconciliation. These T&M records along with cost evaluations will be submitted daily to the Resident Engineer for review and approval. The total cost of City work will be based on quantity of work performed multiplied by unit price contract bid items. The total interference cost will be calculated as the difference between the total T&M cost and total cost for City work. The Resident Engineer will conduct a monthly reconciliation session of the daily T&M records with the affected Company (ies) and the Contractor. If the Contractor and affected utility companies cannot reconcile their T&M records, by the last day of each month, then the Resident Engineer will submit the approved City's T&M records along with total cost evaluations to the DDC Director of Construction who will review these records and recommend approval and validity certification by the DDC Construction Assistant Commissioner.

- a) Copies of the DDC approved and certified T&M records will then be transmitted by the DDC to the Contractor and the utility companies. These certified records may be used by the Contractor for compensation claims against the responsible private facility owners, or may be used by any party as supporting documentation in dispute regarding compensation for performing Interference Work as identified in Schedule U-2. The Contractor will be required to perform City work while invoices are submitted by the Contractor to the utility companies for payment within 30 days, or while compensation disputes between the Contractor and affected company (ies) are submitted to Binding Arbitration process described in Paragraph 10.
- b) All issues related to utility work and/or delays due to compensation disputes or claims against utility companies are not allowable as justification for granting contract time extensions or delay claims against the City. The City may assess liquidated damages specified in the contract for net overall delays suffered by City contract work as a result of utility issues, disputes and claims.
- c) The standard City contract dispute resolution process specified in Article 27 "Presentation of disputes to Commissioner", of the standard City contract agreement is not applicable to any disputes related to utility work and/or compensation for such work or claim against utility companies. Utility work issues, disputes and claims may only be submitted to Binding Arbitration process described in Paragraph 10.
- d) The Contractor will notify the Resident Engineer when utility capital work not specified in Schedule U-2 and/or for utility work that require the intervention of company utility specialty crews causes excessive contractor's labor and equipment standby or idleness and, thereby jeopardizing the City project schedule. The Resident Engineer will submit the facts to the DDC Director of Construction who will recommend to the DDC Deputy Commissioner regarding the issuance of a "48 Hours' notice to Public Corporation" to the concerned utility company as authorized by the New York City Administrative Code Section 19-143 and/or Section 24-521 as applicable.
- e) Utility delays caused by utility capital work not listed in Schedule U-2 and/or by unavailability of utility specialty crews cannot be discounted for earning any contractual bonus when such bonus clause is included in a contract. However, if such specified bonus is not earned or is disallowed by the City or if the City assesses specified liquidated damages as a result of such excessive delays, the Contractor may seek damages from the responsible utility company (ies).

#### 7. Extra utility work with Interference Agreement:

If during construction the Contractor encounters utility facilities interferences or utility scope of work that it believes is not covered by the Interference Agreement as described above, then the Contractor shall immediately notify the Company in writing, with a copy to the City, describing the nature and location of the extra work in question. The Company then has five (5) business days to investigate the conditions and then:

- a) Advise the Contractor and the City in writing that no interference with its facilities exists at the location in question, and hence that the Contractor may proceed with City work without providing for any impact from Company facilities;
- b) Advise the Contractor and the City in writing that the Interference Agreement negotiated pursuant to Paragraph 6, above, provides for the scope of work encountered, specifying the exact unit items and/or terms of the agreement that cover the work;
- c) Advise the Contractor and the City in writing that it intends to perform the necessary utility work with company forces or with its own contractor including, but not limited to, relocating its facility out of the way of the proposed City work. In this case, the Company shall provide a written schedule for the performance of the utility work it proposes to perform, which shall be subject to approval by the City based on its impact to the Contractor's currently approved progress schedule. Upon approval of the Company's schedule by the City, the Contractor shall provide access to the worksite to the Company and/or any contractors hired by it to perform this utility work. If necessary, the City may grant a contract time extension for delays caused by the performance of such utility work by the company.
- d) Reasonably specify in writing the scope of work to be performed by the Contractor on behalf of the Company that is not covered under the Interference Agreement negotiated pursuant to Paragraph 6, including, but not limited to, relocating, supporting, and/or protecting the Company's facilities, and/or shifting the City facility if approved by the Resident Engineer, and/or otherwise changing its operations to work in the presence of the Company's facilities. Should the Company elect this option, it must adequately define and provide an initial price offer for the work required to be performed.

#### 8. Means and Methods for utility work:

Upon receipt of the Company's determination pursuant to Paragraphs 7.b, or 7.d, above, the Contractor shall determine reasonable means and methods of performing the work defined by the Company. These means and methods are subject to approval of the Company, which shall not be unreasonably withheld. If, however, the Company objects to the Contractor's proposed means and methods then it shall define an alternate method of construction. Upon receipt of the Company's approval or its

proposed alternate method of construction, the Contractor shall commence performance of the work defined by the Company as soon as possible, and shall perform the work in a good, workmanlike, and efficient manner, using the means and methods approved by the Company, in order to permit the City work to proceed in the most expeditious manner possible, but without imposing unreasonable and/or unnecessary costs on the Company. It is expressly understood by all parties that the City's rights pursuant to Article 4 of the Contract apply to Utility Work performed pursuant to this Section.

#### 9. Disputed utility work covered by an interference agreement:

The City Work will continue as described in Paragraph 6 above. In the event of any dispute between the Company (ies) and the Contractor regarding any issue related to the performance of, or payment for, utility work, including, but not limited to, any indirect or impact costs incurred by the Contractor due to the Utility Work and/or to the existence of facilities owned or operated by the Company (ies) on the line of the work. The Company (ies) and the Contractor hereby agree to submit to each other a "Final Offer," in writing, by certified mail. Each party shall then have three business days to consider each other's Final Offer. In the event that neither party accepts the other's Final Offer within those three days, the Company (ies) and the Contractor agree to immediately submit the dispute to binding arbitration as described in Paragraph 10. During the pendency of any arbitration, the Company (ies) and the Contractor shall maintain separate records of the actual quantity and cost of labor, materials, and equipment expended, and to provide copies of this information to the other party on a daily basis for reconciliation. Any and all disagreement with the records maintained and provided by the other, must be documented in writing to all parties. However, these records are solely for the benefit of presentation to the arbitrator, whose decision may not necessarily be based on these records and in any event is final. Both parties should be aware that the City will not confirm or deny the accuracy of any records that is not certified by DDC. While the arbitration is pending, the Company shall pay the Contractor on a monthly basis, based on the price offered by the Company to the Contractor for the performance of the work.

#### 10. Arbitration of utility work:

The arbitration of the issues described above shall be conducted pursuant to the Construction Industry Arbitration Rules of the American Arbitration Association (hereinafter "the Rules" and "AAA") in effect on the date the arbitration is initiated except as set forth herein. The arbitration award shall be final and binding upon the parties to the arbitration and judgment upon the award may be entered in a court having jurisdiction.

a) Once an arbitrator(s) has been appointed by the AAA, the arbitration shall be scheduled as promptly as possible given the arbitrator(s) and the parties' schedules.

- b) No later than seven days prior to the first arbitration hearing, Company and the Contractor shall submit to the arbitrator(s), and to each other, a summary of each party's respective position and such other information as is deemed appropriate, along with a copy of each party's Final Offer as specified in Paragraph 9.
- c) The arbitration shall be conducted and concluded in two days.
- d) On the morning of the first day of the arbitration, the Contractor and/or representatives shall have 3 ½ hrs to make a presentation of its claim to the arbitrator. During its presentation, the Contractor shall not be permitted to produce any documents or cost records which have not already been provided to the Company. The Contractor shall be permitted to produce any analysis or description of its claim which has been prepared for the purpose of its presentation.
- e) Company and/or its representatives shall have two hours to ask the Contractor questions about its claim and its presentation. Thereafter the arbitrator(s) shall have two hours to ask the Contractor questions about its claim and its presentation.
- f) On the morning of the second day of the arbitration, Company and/or its representatives shall have 3 ½ hours to make a presentation of its claim to the arbitrator. During its presentation, the Company shall not be permitted to produce any documents or cost records which have not already been provided to the Contractor. The Company shall be permitted to produce any analysis or description of its claim which has been prepared for the purpose of its presentation.
- g) The Contractor and/or its representatives shall have two hours to ask Company questions about its claim and its presentation. Thereafter the arbitrator(s) shall have two hours to ask Company questions about its claim and its presentation.
- h) Subject to the above time limitations, the arbitrator(s) may conduct the arbitration in such manner as the arbitrator(s) deems reasonable.
- i) The arbitrator(s) shall then have one week to select in writing, as the arbitrator ('s) award, that party's Final Offer which appears to be more reasonable, based on the presentations at the arbitration hearings.
- j) The arbitrator shall have no discretion to grant an award other than one of the two Final Offers submitted by the parties.
- k) Any award for work that has already been performed shall be paid on the 7<sup>th</sup> day after receipt of the arbitrator's decision, or on the 30<sup>th</sup> day after completion of the work, whichever is later. Payment for work not yet completed at the time of the arbitrator's decision shall be paid within 30 days of completion of work. Interest shall accrue from the date payment is due at the rate of 9% per annum. Either

party may cause judgment to be entered in accordance with the arbitrator(s) decision in a court in the State of New York, County of New York.

- I) The arbitrator's fees and any other costs of the arbitration shall be initially shared equally by Company and the Contractor. The non-prevailing party shall then pay all arbitrator's fees and costs of the arbitration and shall reimburse the prevailing party for its share of such fees and costs theretofore paid.
- m) The parties may, at any time, settle any matter submitted to arbitration.

#### 11. Order-out waiver:

The Contractor and all subcontractors hired by it, if an Interference Agreement is executed as specified between the concerned parties, agree to waive any rights they may have, if any, under law, contract or otherwise to compel the City to assert any right the City may have, including the issuance of any directives required under the New York City Administrative Code, Section 19-143 and Section 24-521, to require any or all of the Companies to maintain, repair, replace, protect, support, shift, alter, relocate, and/or remove utility facilities in connection with the work to be performed under this contract. However, nothing in this Section shall preclude the City from exercising its rights under the Law to issue such a directive to the Company.

#### 12. Cost of insurance:

Each of the named Companies, at their option and if an Interference Agreement is executed as specified between the concerned parties, may be named as an additional insured on all insurance policies required to be maintained under this contract. In the event that a Company opts to be so named as an additional insured, the actual incremental cost, if any, to the Contractor of providing such insurance coverage shall be borne by that Company. The Contractor shall provide a written statement from its insurance provider documenting the actual cost of this added coverage to the Company. Under no circumstances shall the cost of insurance coverage on behalf of any Company be borne by the City. Nothing in this paragraph shall be interpreted to imply the City's acceptance of any additional responsibility or liability for any matter related to the performance of Utility Work. In particular, the Company and the Contractor bear joint and full responsibility to ensure that any Utility Work performed by the Contractor is in compliance with all applicable government and Company regulations.

#### 13. Cost of utility interference work:

The Companies, by virtue of participating in design alignment meetings and submitting their scope of Utility Interferences Work to the City, have agreed to perform their obligations described in this Section. It is expressly understood that the cost of Utility Work or any delays caused by such Utility Work shall not be a charge against the City, but shall be a matter for adjustment between the Contractor and the Company or Companies concerned. The City and the Contractor agree that the Companies are

third party beneficiaries of this Section of the contract, if an Interference Agreement is executed between the Contractor and utility company (ies). The provisions of this Section shall govern in all cases where Company property interferes with or is about to be disturbed by the City work, notwithstanding any other provision of the Contract, except for Natural Gas transmission/distribution facilities covered subject to the Gas Facility Cost Allocation Act (GFCAA) and covered separately in this contract.

#### 14. Default declaration:

The Contractor agrees that the provisions of this Section are material provisions of the contract, and that the Contractor's failure to comply with the procedures set forth above are sufficient for the Commissioner to declare the Contractor in default pursuant to Article 48 of the Contract.

#### 15. NYS Labor Law:

The Contractor is hereby advised that New York State Labor Law and/or, Davis-Bacon Act if federally funded, applies to public work. The work described in this Utility Interferences Section of the contract performed by utility company (ies) with their own forces or vendors hired by such company (ies) is not public work.

#### 16. Facility operators:

The insurance requirements in Paragraph 12 of this UI Section apply to: (i) additional Companies, if any, who were not named in Schedule "A" but which have executed an Interference Agreement with the Contractor for utility work; and (ii) additional coverage, if any, paid for by Utility Companies whose utility facilities are located within the project limits, that they may require for the utility work pursuant to an Interference Agreement between the Contractor and such utility company (ies).

(End of Section)

## "STANDARD UTILITY LETTER OF AGREEMENT"

(Name)
Deputy Commissioner, Infrastructure Division
Department of Design and Construction
30-30 Thomson Avenue
Long Island City, NY 11101

RE: <u>City Work Performed</u> Project No:	in the Presence of Private Utility Facilities
Dear (Name):	
requirements applying to work performance to ability." The company agrees to ability.	, has requested the erferences (UI) Section: Additional contract ormed in the presence of privately owned de by the terms of this UI Section at the seir facilities interferences with the Public
Sincerely,	
By: Authorized Company Represen	ntative
Title	
NOTARY PUBLIC	
CERTIFIED AS TO FORM AND LEGAL AUTHORITY:	
Bv:	

#### **SCHEDULE U-1**

#### LISTING OF COMPANY (IES) NAMED FOR THIS CONTRACT

COMPANY NAME	CONTACT NAME	CONTACT TELEPHONE
CONSOLIDATED EDISON	O'NEIL WRIGHT	(212) 460-3870
VERIZON	AUBREY MAKHANLALL	718-977-8165
CHARTER / SPECTRUM	JOHN PIAZZA	718-888-4261

## **SCHEDULE U-2**

# UTILITY INTERFERENCE FOR INFORMATION ONLY ENGINEER'S ESTIMATE OF QUANTITY AND TYPES OF INTERFERENCE

## FOR CONSOLIDATED EDISON

#### **BED-778A**

CET ITEM	DESCRIPTION	UNITS	ESTIMATED QUANTITY
CET 100.1	UTILITIES CROSSING TRENCH FOR CATCH BASIN CHUTE CONNECT, AND/OR TESTPIT (TYPE .1)	EA	1
CET 101.1	UTILITIES CROSSING TRENCH FOR SEWERS UP TO AND INCL. 24" DIAMETER (TYPE .1)	EA	. 1
CET 108.1	UTILITIES CROSSING TRENCH FOR WATERMAIN UP TO AND INCL. 12" DIAMETER (TYPE .1)	EA	11
CET 108.2	UTILITIES CROSSING TRENCH FOR WATERMAIN UP TO AND INCL. 12" DIAMETER (TYPE .2)	EA	2
CET 109.1	UTILITIES CROSSING TRENCH FOR WATERMAIN OVER 12" AND UP TO 24" (TYPE .1)	EA	6
CET 109.2	UTILITIES CROSSING TRENCH FOR WATERMAIN OVER 12" AND UP TO 24" (TYPE .2)	EA	1
CET 109.3	UTILITIES CROSSING TRENCH FOR WATERMAIN OVER 12" AND UP TO 24" (TYPE .3)	EA	1
CET 110.2	UTILITIES CROSSING TRENCH FOR WATERMAIN OVER 24" AND UP TO 36" (TYPE .2)	EA	. 1
CET 111.1	UTILITIES CROSSING TRENCH FOR WATERMAIN OVER 36" AND UP TO 48" (TYPE .1)	EA	3
CET 225.1B	INSTALLATION OF CATCH BASINS WITH UTILITY INTERFERENCES	EA	1
CET 300	SPECIAL CARE EXCAVATION AND BACKFILING	CY	77
CET 304 A	FURNISH, DELIVER AND INSTALL CONCRETE ROAD BASE	CY	3
CET 305	FURNISH AND INSTALL ASPHALT PAVING MIXTURE	TONS	2
CET 330E-A.1	SUPPORT & PROTECT ELEC, GAS & STEAM FAC. DURING EXCAVATION OF CITY TRENCH WHEN FAC. LIE W/IN TRENCH LIMITS W/O SHEETING (TYPE .1)	LF	12
CET 330E-A.3	SUPPORT & PROTECT ELEC, GAS & STEAM FAC. DURING EXCAVATION OF CITY TRENCH WHEN FAC. LIE W/IN TRENCH LIMITS W/O SHEETING (TYPE .3)	LF	55
CET 330E-B.1	SUPPORT & PROTECT ELEC, GAS & STEAM FAC. DURING EXCAVATION OF CITY TRENCH WHEN FAC. LIE W/IN TRENCH LIMITS W/ SHEETING (TYPE .1)	LF	15
CET 330E-B.2	SUPPORT & PROTECT ELEC, GAS & STEAM FAC. DURING EXCAVATION OF CITY TRENCH WHEN FAC. LIE W/IN TRENCH LIMITS W/ SHEETING (TYPE .2)	LF	30

# UTILITY INTERFERENCE FOR INFORMATION ONLY ENGINEER'S ESTIMATE OF QUANTITY AND TYPES OF INTERFERENCE

## FOR CONSOLIDATED EDISON

#### BED-778A

CETITEM	DESCRIPTION	UNITS	ESTIMATED QUANTITY
CET 330E-B.3	SUPPORT & PROTECT ELEC, GAS & STEAM FAC. DURING EXCAVATION OF CITY TRENCH WHEN FAC. LIE W/IN TRENCH LIMITS W/ SHEETING (TYPE .3)	LF	120
CET 400	TEST PITS FOR UTILITY PACILITIES	CY	25
CET 401	TRENCH EXCAVATION FOR ADJUSTMENT OF UTILITY FACILITIES	CY	72
CET 402.1	EXISTING OCCUPIED CONCRETE ENCASED CONDUITS PLACED IN FINAL POSITION W/O CONCRETE ENCASEMENT	LF	510
CET 450.1	CONSTRUCTION FIELD SUPPORT REQUIRING AVERAGE SIZE SURVEY CREW PERFORMING TYPICAL SURVEY FUNCTIONS (TYPE .1)	CRHRS	1
CET 450.2	CONSTRUCTION FIELD SUPPORT REQUIRING AVERAGE SMALL SIZE CREW CAPABLE OF PERFORMING VARIOUS TASKS (TYPE .2)	CRHRS	1
CET 450.3	CONSTRUCTION FIELD SUPPORT REQUIRING AVERAGE MEDIUM SIZE CREW CAPABLE OF PERFORMING VARIOUS TASKS (TYPE 3)	CRHRS	1
CET 501	REMOVAL OF ABANDONED MASONRY FOR ELEC. AND TEL. FACILITIES	CY	11
CET 601.1	INSTALL CONDUIT IN PAVED AREA (1 EA. 2", 4" OR 5" CONDUIT - ALL TYPES)	LF	60
CET 636 EE RD	ADJUSTMENT OF UTILITY HARDWARE IN ROADWAY (34" TO UNDER 41" WIDTH)	EA	2
CET 636 RM	REBUILDING & MODIFICATIONS OF UTILITY STRUCTURE	CY	4
CET 710.1	REMOVAL OF ABANDONED UTILITY STEEL/CAST IRON/PLASTIC, UP TO AND INCL. 12" DIAMETER PIPES	LF	105
CET 802A	SPECIAL MODIFICATION OF WORK FOR INSTALLATION OF NEW SIDEWALKS	SF	200
CET 802B	SPECIAL MODIFICATION OF WORK FOR INSTALLATION OF NEW CURBS	LF	10
CET 1006V	6" VERTICAL OR ROLLED WATER MAIN OFFSET	EA	2
CET 1012V	12" VERTICAL OR ROLLED WATER MAIN OFFSET	EA	1

#### **BED-778A**

CET 100.1	UTILITIES CROSSING TRENCH FOR CATCH BASIN CHUTE CONNECT. AND/OR TESTPIT (TYPE .1)	EA
	At the following locations:	
	S/W Intr Atlantic Ave. and Carlton Ave.	
	AS ENCOUNTERED AND DIRECTED BY A CON EDISON REPRESENTATIVE	
	Total Quantity for CET 100.1 = 1	
CET 101.1	UTILITIES CROSSING TRENCH FOR SEWERS UP TO AND INCL. 24" DIAMETER (TYPE .1)	EA
	At the following locations:	
	S/W Intr Atlantic Ave. and Cumberland St.	
,	Total Quantity for CET 101.1 = 1	
CET 108.1	UTILITIES CROSSING TRENCH FOR WATERMAIN UP TO AND INCL. 12" DIAMETER (TYPE .1)	EA
	At the following locations:	
	S/W Intr Atlantic Ave. and Cumberland St.	
	N/W Intr Atlantic Ave. and Cumberland St.	
	N/S Atlantic Ave.; E/O Cumberland St.; F/O #731	
	N/S Atlantic Ave.; W/O Carlton Ave.	
	N/W Intr Atlantic Ave. and Carlton Ave.	
	N/E Intr Atlantic Ave. and Carlton Ave.	
	S/W Intr Atlantic Ave. and Carlton Ave.	•
	S/W Intr Atlantic Ave. and Carlton Ave.	
	Total Quantity for CET 108.1 = 11	
CET 108.2	UTILITIES CROSSING TRENCH FOR WATERMAIN UP TO AND INCL. 12" DIAMETER (TYPE .2)	EA
•	At the following locations:	٠.,
	N/W Intr Atlantic Ave. and Carlton Ave.	
	N/E Intr Atlantic Ave. and Carlton Ave.	
* * * * * * * * * * * * * * * * * * *	Total Quantity for CET 108.2 = 2	

#### **BED-778A**

CET 109.1	UTILITIES CROSSING TRENCH FOR WATERMAIN OVER 12" AND UP TO 24" (TYPE .1)	EA
	At the following locations:	
CET 109.2	N/E Intr Atlantic Ave. and Cumberland St.  N/W Intr Atlantic Ave. and Cumberland St.  N/W Intr Atlantic Ave. and Cumberland St.  N/S Atlantic Ave.; E/O Cumberland St.  C/O Atlantic Ave.; E/O Cumberland St.  AS ENCOUNTERED AND DIRECTED BY A CON EDISON REPRESENTATIVE  Total Quantity for CET 109.1 = 6  UTILITIES CROSSING TRENCH FOR WATERMAIN OVER 12" AND UP TO 24" (TYPE .2)  At the following locations:	EA
	N/W Intr Atlantic Ave. and Cumberland St.  AS ENCOUNTERED AND DIRECTED BY A CON EDISON REPRESENTATIVE  Total Quantity for CET 109.2 = 1	
CET 109.3	UTILITIES CROSSING TRENCH FOR WATERMAIN OVER 12" AND UP TO 24" (TYPE .3)  At the following locations:  N/S Atlantic Ave.; E/O Cumberland St.  AS ENCOUNTERED AND DIRECTED BY A CON EDISON REPRESENTATIVE  Total Quantity for CET 109.3 = 1	EA
CET 110.2	UTILITIES CROSSING TRENCH FOR WATERMAIN OVER 24" AND UP TO 36" (TYPE .2)  At the following locations: Intr Atlantic Ave. and Cartiton Ave. AS ENCOUNTERED AND DIRECTED BY A CON EDISON REPRESENTATIVE  Total Quantity for CET 110.2 = 1	EA
CET 111.1	UTILITIES CROSSING TRENCH FOR WATERMAIN OVER 36" AND UP TO 48" (TYPE .1)  At the following locations:  S/W Intr Atlantic Ave. and Cumberland St.  S/W Intr Atlantic Ave. and Cariton Ave.  Total Quantity for CET 111.1 = 3	EA

#### BED-778A

CET 225.1B	INSTALLATION OF CATCH BASINS WITH UTILITY INTERFERENCES EA
	At the following locations:
•	S/W Intr Atlantic Ave. and Carlton Ave.
	AS ENCOUNTERED AND DIRECTED BY A CON EDISON REPRESENTATIVE
	Total Quantity for CET 225.1B = 1
<b>CET 300</b>	SPECIAL CARE EXCAVATION AND BACKFILING  CY
	At the following locations:
	S/W Intr Atlantic Ave. and Cumberland St.  S/W Intr Atlantic Ave. and Cumberland St.
	S/S Intr Atlantic Ave. and Cumberland St.
	N/E Intr Atlantic Ave. and Cumberland St.
	N/W Intr Atlantic Ave. and Cumberland St.
	N/W Intr Atlantic Ave. and Cumberland St.
	N/S Atlantic Ave. Between Cumberland St. and Carlton Ave.
	N/W Intr Atlantic Ave. and Carlton Ave.
	N/E Intr Atlantic Ave. and Carlton Ave.
	N/E Intr Atlantic Ave. and Carlton Ave.
	S/W Intr Atlantic Ave. and Carlton Ave.
	S/W Intr Atlantic Ave. and Carlton Ave.
	Total Quantity for CET 300 = 77
<b>CET 304 A</b>	FURNISH, DELIVER AND INSTALL CONCRETE ROAD BASE  CY
	At the following locations:
	N/W Intr Atlantic Ave. and Cumberland St.
	AS ENCOUNTERED AND DIRECTED BY A CON EDISON REPRESENTATIVE
	Total Quantity for CET 304 A = 3
<b>CET 305</b>	FURNISH AND INSTALL ASPHALT PAVING MIXTURE TONS
	At the following locations:
	N/W Intr Atlantic Ave. and Cumberland St.
	AS ENCOUNTERED AND DIRECTED BY A CON EDISON REPRESENTATIVE
	Total Quantity for CET 305 = 2

#### **BED-778A**

CET 330E-A.1	SUPPORT & PROTECT ELEC, GAS & STEAM FAC. DURING EXCAVATION OF CITY TRENCH WHEN FAC. LIE W/IN TRENCH LIMITS W/O SHEETING (TYPE .1)	LF
•	At the following locations:	
	N/W Intr Atlantic Ave. and Carlton Ave.	
	Total Quantity for CET 330E-A.1 = 12	
CET 330E-A.3	SUPPORT & PROTECT ELEC, GAS & STEAM FAC. DURING EXCAVATION OF CITY TRENCH WHEN FAC. LIE W/IN TRENCH LIMITS W/O SHEETING (TYPE .3)	LF
	At the following locations:	
	N/S Atlantic Ave.; E/O Cariton Ave.	
٠	Total Quantity for CET 330E-A.3 = 55	
CET 330E-B.1	SUPPORT & PROTECT ELEC, GAS & STEAM FAC. DURING EXCAVATION OF CITY TRENCH WHEN FAC. LIE W/IN TRENCH LIMITS W/ SHEETING (TYPE .1)	LF
	At the following locations:	
	S/W Intr Atlantic Ave. and Cariton Ave.	
	AS ENCOUNTERED AND DIRECTED BY A CON EDISON REPRESENTATIVE	
	Total Quantity for CET 330E-B.1 = 15	
CET 330E-B.2	SUPPORT & PROTECT ELEC, GAS & STEAM FAC. DURING EXCAVATION OF CITY TRENCH WHEN FAC. LIE W/IN TRENCH LIMITS W/ SHEETING (TYPE .2)	LF
	At the following locations:	
	Intr Atlantic Ave. and Cartiton Ave.	
	AS ENCOUNTERED AND DIRECTED BY A CON EDISON REPRESENTATIVE	
	Total Quantity for CET 330E-B.2 = 30	
CET 330E-B.3	SUPPORT & PROTECT ELEC, GAS & STEAM FAC. DURING EXCAVATION OF CITY TRENCH WHEN FAC. LIE W/IN TRENCH LIMITS W/ SHEETING (TYPE .3)	LF
	At the following locations:	
	N/W Intr Atlantic Ave. and Cumberland St.  N/S Atlantic Ave.; E/O Cumberland St.	
	AS ENCOUNTERED AND DIRECTED BY A CON EDISON REPRESENTATIVE	
	Total Quantity for CET 330E-B.3 = 120	
CET 400	TEST PITS FOR UTILITY FACILITIES	CY
	At the following locations:	
	Various	•
	Total Quantity for CET 400 = 25	

#### **BED-778A**

CET 401	TRENCH EXCAVATION FOR ADJUSTMENT OF UTILITY FACILITIES	CY
•	At the following locations:	
	N/W Intr Atlantic Ave. and Cumberland St.	
	N/S Atlantic Ave.; E/O Cumberland St.	
	N/E Intr Atlantic Ave. and Carlton Ave.	,
•	AS ENCOUNTERED AND DIRECTED BY A CON EDISON REPRESENTATIVE	
	Total Quantity for CET 401 = 72	
CET 402.1	EXISTING OCCUPIED CONCRETE ENCASED CONDUITS PLACED IN FINAL POSITION W/O CONCRETE ENCASEMENT	LF
	At the following locations:	
	N/W Intr Atlantic Ave. and Cumberland St.	
	N/S Atlantic Ave.; E/O Cumberland St.	
	N/E Intr Atlantic Ave. and Carlton Ave.	
	AS ENCOUNTERED AND DIRECTED BY A CON EDISON REPRESENTATIVE	
N.	Total Quantity for CET 402.1 = 510	
CET 450.1	CONSTRUCTION FIELD SUPPORT REQUIRING AVERAGE SIZE SURVEY CREW PERFORMING TYPICAL SURVEY FUNCTIONS (TYPE .1)	CRHRS
	At the following locations:	
	Various	
	AS ENCOUNTERED AND DIRECTED BY A CON EDISON REPRESENTATIVE	•
	Total Quantity for CET 450.1 = 1	
CET 450.2	CONSTRUCTION FIELD SUPPORT REQUIRING AVERAGE SMALL SIZE CREW CAPABLE OF PERFORMING VARIOUS TASKS (TYPE .2)	CRHRS
	At the following locations:	
	Various	
•	AS ENCOUNTERED AND DIRECTED BY A CON EDISON REPRESENTATIVE	
	Total Quantity for CET 450.2 = 1	
CET 450.3	CONSTRUCTION FIELD SUPPORT REQUIRING AVERAGE MEDIUM SIZE CREW CAPABLE OF PERFORMING VARIOUS TASKS (TYPE .3)	CRHRS
	At the following locations:	•
	Various	
	AS ENCOUNTERED AND DIRECTED BY A CON EDISON REPRESENTATIVE	
	Total Quantity for CET 450.3 = 1	

#### **BED-778A**

CET 501	REMOVAL OF ABANDONED MASONRY FOR ELEC. AND TEL. FACILITIES			CY
	At the following locations:			
	S/W Intr Atlantic Ave. and Cumberland St.			
	S/W Intr Atlantic Ave. and Cumberland St.			
	S/S Intr Atlantic Ave. and Cumberland St.			
	S/E Intr Atlantic Ave. and Cumberland St.			
	S/E Intr Atlantic Ave, and Cumberland St.			
	N/E Intr Atlantic Ave. and Cumberland St.			
	N/W Intr Atlantic Ave. and Cumberland St.			
	N/E Intr Atlantic Ave. and Carlton Ave.			
	S/W Intr Atlantic Ave. and Carlton Ave.	÷		
	AS ENCOUNTERED AND DIRECTED BY A CON EDISON REPRESENTATIVE			
	Total Quantity for CET 501 = 11			
CET 601.1	INSTALL CONDUIT IN PAVED AREA (1 EA. 2", 4" OR 5" CONDUIT - ALL TYPES)			LF
	At the following locations:			
	Various			
	AS ENCOUNTERED AND DIRECTED BY A CON EDISON REPRESENTATIVE			
	Total Quantity for CET 601.1 = 60			
CET 636 EE RD	ADJUSTMENT OF UTILITY HARDWARE IN ROADWAY (34" TO UNDER 41" WIDTH)			EA
	At the following locations:			
	S/W Intr Atlantic Ave. and Carlton Ave.			
	AS ENCOUNTERED AND DIRECTED BY A CON EDISON REPRESENTATIVE			
	Total Quantity for CET 636 EE R = 2			
			.1	
CET 636 RM	REBUILDING & MODIFICATIONS OF UTILITY STRUCTURE			CY
	At the following locations:			
	N/W Intr Atlantic Ave. and Cumberland St.			
	AS ENCOUNTERED AND DIRECTED BY A CON EDISON REPRESENTATIVE			
	Total Quantity for CET 636 RM = 4	•		
	s com Kammal tot our abouts			

CET 710.1 REMOVAL OF ABANDONED UTILITY STEEL/CAST IRON/PLASTIC, UP TO AND INCL. 12" DIAMETER PIPES	LP
At the following locations:	
S/W Intr Atlantic Ave. and Cumberland St.	
S/E Intr Atlantic Ave. and Cumberland St.	
N/E Intr Atlantic Ave. and Carlton Ave.	
S/W Intr Atlantic Ave. and Cariton Ave.	
Total Quantity for CET 710.1 = 105	
CET 802A SPECIAL MODIFICATION OF WORK FOR INSTALLATION OF NEW SIDEWALKS	SF
At the following locations:	
S/W Intr Atlantic Ave. and Carlton Ave.	
S/W Intr Atlantic Ave. and Cumberland St.	
AS ENCOUNTERED AND DIRECTED BY A CON EDISON REPRESENTATIVE	
Total Quantity for CET 802A = 200	
CET 802B SPECIAL MODIFICATION OF WORK FOR INSTALLATION OF NEW CURBS	LF
At the following locations:	
S/W Intr Atlantic Ave. and Carlton Ave.	
AS ENCOUNTERED AND DIRECTED BY A CON EDISON REPRESENTATIVE	
Total Quantity for CET 802B = 10	
CET 1006V 6" VERTICAL OR ROLLED WATER MAIN OFFSET	EA
At the following locations:	
N/S Atlantic Ave.; E/O Cumberland St.; F/O #729	
N/S Atlantic Ave.; E/O Carlton Ave.	
AS ENCOUNTERED AND DIRECTED BY A CON EDISON REPRESENTATIVE	
Total Quantity for CET 1006V = 2	
CET 1012V 12" VERTICAL OR ROLLED WATER MAIN OFFSET	EA
At the following locations:	
Various	
AS ENCOUNTERED AND DIRECTED BY A CON EDISON REPRESENTATIVE	
Total Quantity for CET 1012V = 1	

## SECTION U WORKSHEET BED-778A

#### **FOR INFORMATION ONLY**

## ENGINEER'S ESTIMATE OF QUANTITY AND TYPES OF INTERFERENCE FOR VERIZON

## . INSTALLATION OF TRUNK AND DISTRIBUTION WATER MAINS IN ATLANTIC AVENUE BETWEEN CARLTON AVE. AND S. PORTLAND AVE.

CET	DESCRIPTION	Unit of	Estimated
NUMBER		Measure	Quantity
CET 101.1	UTILITIES CROSSING TRENCH FOR SEWERS OVER 12" TO 24" DIAMETER (TYPE .1)	EA.	4.00
	UTILITIES CROSSING TRENCH FOR SEWERS OVER 12" TO 24" DIAMETER (TYPE .2)	EA.	1.00
	UTILITIES CROSSING TRENCH FOR WATERMAIN UP TO AND INCL. 12" DIAMETER (TYPE .1)	EA.	4.00
	UTILITIES CROSSING TRENCH FOR WATERMAIN UP TO AND INCL. 12" DIAMETER (TYPE .2)	EA.	1.00
	UTILITIES CROSSING TRENCH FOR WATERMAIN OVER 12" AND UP TO 24" DIAMETER (TYPE .1)	EA.	1.00
	UTILITIES CROSSING TRENCH FOR WATERMAIN OVER 24" AND UP TO 36" DIAMETER (TYPE .2)	EA.	1.00
	UTILITIES CROSSING TRENCH FOR WATERMAIN OVER 36" AND UP TO 48" DIAMETER (TYPE .1)	EA.	2.00
CET 300	SPECIAL CARE EXCAVATION & BACKFILLING	C.Y.	20.00
	FURNISH, DELIVER & INSTALL CONCRETE SIDEWALK	C.Y.	3.00
	BREAK, REMOVE, AND DISPOSE CONCRETE SIDEWALK	C.Y.	3.00
	SUPPORT & PROTECTION OF COMMUNICATION UTILITY FACILITIES DURING EXCAVATION OF CITY TRENCH WHEN FACILITIES LIE IN OR CLOSE PROXIMITY TO TRENCH LIMITS	L.F.	40.00°
CET 400	TEST PITS	C.Y.	20.00
	TRENCH EXCAVATION FOR ADJUSTMENT OF UTILITIES	C.Y.	46.00
	EXIST. OCCUPIED NON-CONCR. ENCASED CONDUITS PLCD. IN FINAL POS. WITH CONCR. ENCSMNT.	L.F.	300.00
402T.V2A	EXIST. VACANT NON-CONCR. ENCASED CONDUITS PLCD. IN FINAL POS. WITH CONCR. ENCSMNT.	L.F.	50.00
CET 403	PLACING STEEL PROTECTION PLATES FOR UTILITIES	S.F.	100.00
	LINE CUT BY PNEUMATIC TOOLS IN LIEU OF SAW CUT ASSOCIATED WITH ROADWAY REMOVAL OPERATIONS	L.F.	100.00

## VERIZON CET SCOPE OF WORK SUPPORT & PROTECTION

# BED-778A INSTALLATION OF TRUNK AND DISTRIBUTION WATER MAINS IN ATLANTIC AVENUE BETWEEN CARLTON AVE. AND S. PORTLAND AVE.

CET 101.1	UTILITIES CROSSING TRENCH FOR SEWERS OVER 12" TO 24" DIAMETER (TYPE .1)	EA.			
	At the following locations:	-			
	S/S OF ATLANTIC AVENUE BETWEEN 6TH AVENUE AND CARLTON AVENUE ENT. OF ATLANTIC AVENUE AND S. CARLTON AVENUE AS ENCOUNTERED BY A VERIZON REPRESENTATIVE	2 1 1			
	Total quantity for CET 101.1 = 4	1.7			
CET 101.2	UTILITIES CROSSING TRENCH FOR SEWERS OVER 12" TO 24" DIAMETER (TYPE .2)	EA.			
	At the following locations:				
	AS ENCOUNTERED BY A VERIZON REPRESENTATIVE	· 1			
	Total quantity for CET 101.2 = 1				
CET 108.1	UTILITIES CROSSING TRENCH FOR WATERMAIN UP TO AND INCL. 12" DIAMETER (TYPE .1)	EA.			
	At the following locations:				
	S/S OF ATLANTIC AVENUE BETWEEN 6TH AVENUE AND CARLTON AVENUE INT. OF ATLANTIC AVENUE AND S. CARLTON AVENUE AS ENCOUNTERED BY A VERIZON REPRESENTATIVE	2 1 1			
	Total quantity for CET 108.J = 4				
CET 108.2	UTILITIES CROSSING TRENCH FOR WATERMAIN UP TO AND INCL. 12" DIAMETER (TYPE .2)	EA.			
	At the following locations:				
	INT. OF ATLANTIC AVENUE AND CARLTON AVENUE				
	Total quantity for CET 108.2 = 1				
CET 109.1	UTILITIES CROSSING TRENCH FOR WATERMAIN OVER 12" AND UP TO 24" DIAMETER (TYPE .1)	EA.			
	At the following locations:				
	INT. OF ATLANTIC AVENUE AND CUMBERLAND STREET	1			
	Total quantity for CET 109.1 = 1				
CET 110.2	UTILITIES CROSSING TRENCH FOR WATERMAIN OVER 24" AND UP TO 36" DIAMETER (TYPE .2)	EA.			
	At the following locations:				
	INT. OF ATLANTIC AVENUE AND CARLTON AVENUE	1			
	Total quantity for CET 110.2 = 1				
CET 111.1	UTILITIES CROSSING TRENCH FOR WATERMAIN OVER 36" AND UP TO 48" DIAMETER (TYPE .1)	EA.			
	At the following locations:				
	S/S ATLANTIC AVENUE BETWEEN 6TH AVENUE AND CARLTON AVENUE	2			
	Total quantity for CET 111.1 = 2				

## VERIZON CET SCOPE OF WORK SUPPORT & PROTECTION

# BED-778A INSTALLATION OF TRUNK AND DISTRIBUTION WATER MAINS IN ATLANTIC AVENUE BETWEEN CARLTON AVE. AND S. PORTLAND AVE.

<b>CET 300</b>	SPECIAL CARE EXCAV	ATION & BACKFILLING				C.Y
	At the following	ng locations:		•		
	AS E	NCOUNTERED OR DIRECT	red by ver	IZON FIELD REPRE	SENTATIVE	20
	Total quantity	for CET 300		20		-
<b>CET 304B</b>	FURNISH, DELIVER &	INSTALL CONCRETE SIE	DEWALK			C.Y
	At the following	ng locations:				
	N/S C	F ATLANTIC AVENUE, EA	O CUMBERI	AND STREET		3
	Total quantity	for CET 304B	=	3		
CET 304C	BREAK, REMOVE, AND	DISPOSE CONCRETE SI	DEWALK			C.Y
	At the following	ng locations:				
•	N/S C	F ATLANTIC AVENUE, EA	O CUMBERI	AND STREET		3
	Total quantity	for CET 304C		3	• .	
CET 330T		ON OF COMMUNICATION OF CLOSE I			NG EXCAVATION OF CITY	L.F.
,	At the following	ng locations:		•	4	
	INT.	OF ÁTLANTIC AVENUE AI	ND CUMBER	RLAND STREET		40
•	Total quantity	for CET 330T	. =	40		
<b>CET 400</b>	TEST PITS					C.Y.
	At the following	ng locations:				
	AS EI	COUNTERED OR DIRECT	ED BY VER	IZON FIELD REPRE	SENTATIVE	20
	Total quantity	for CET 400	=	20		
<b>CET 401</b>	TRENCH EXCAVATION	FOR ADJUSTMENT OF I	UTILITIES			C.Y.
	At the following	g locations:				
	N/S O	FATLANTIC AVENUE, E/C	CUMBERL	AND STREET		46
	Total quantity	for CET 401	<b>a</b>	46		

#### VERIZON CET SCOPE OF WORK SUPPORT & PROTECTION RED. 778A

# BED-778A INSTALLATION OF TRUNK AND DISTRIBUTION WATER MAINS IN ATLANTIC AVENUE BETWEEN CARLTON AVE. AND S. PORTLAND AVE.

CET 402T.2A	EXIST. OCCUPIED NON-CONCR. ENC	ASED CONDUIT	is plcd. I	FINAL POS. WITH CONCR. ENCSMNT.	L.F.
	At the following locations:		, , ,		
	N/S OF ATLANTIC A	VENUE, E/O CU	MBERLANI	STREET	300
	Total quantity for	CET 402T.2A	=	300	
CET 402T.V2A	EXIST. VACANT NON-CONCR. ENCA	SED CONDUITS	PLCD. IN F	INAL POS. WITH CONCR. ENCSMNT.	L.F.
	At the following locations:				
	N/S OF ATLANTIC A	VENUE, E/O CU	MBERLANI	STREET	50
	Total quantity for	CET 402T.V2A	=	50	
<b>CET 403</b>	PLACING STEEL PROTECTION PLAT	ES FOR UTILIT	TES		S.F.
•	At the following locations:				
	AS ENCOUNTERED OR DIRECTED BY VERIZON FIELD REPRESENTATIVE				
	Total quantity for	CET 403	=	100	
CET 803.2	LINE CUT BY PNEUMATIC TOOLS IN	LIEU OF SAW	CUT ASSOC	CIATED WITH ROADWAY REMOVAL	L.F.
	At the following locations:				
	AS ENCOUNTERED OR DIRECTED BY VERIZON FIELD REPRESENTATIVE				
	Total quantity for	CET 803.2	<b>=</b> .	100	

# FOR INFORMATION ONLY ENGINEER'S ESTIMATE OF QUANTITIES AND TYPES OF INTERFERENCE CHARTER/ SPECTRUM SED778A ENSTALLATION OF WATER MAINS AND COMBINED SEWIER REPLACEMENT IN ATLANTIC AVE From Cariton Ave. to 9. Oxford 91. Storough of Broadlyn

worden w brownyn

CET ITEM	DESCRIPTION	UNITS	ESTIMATED
108.1	UTILITIES CROSSING TRENCH FOR WATER MAIN UP TO AND INCLUDING 12" DIAMETER	EA	1 .
111.1	UTILITIES CROSSING TRENCH FOR WATER MAIN OVER 36" TO 46" DIAMETER	EA	1

# CHARTER/SPECTRUM SUPPORT & PROTECTION BED778A Installation of Water Mains and Combined Sewer Replacement in Atlantic Ave From Carlton Ave. to \$. Oxford St. Borough of Breaklyn

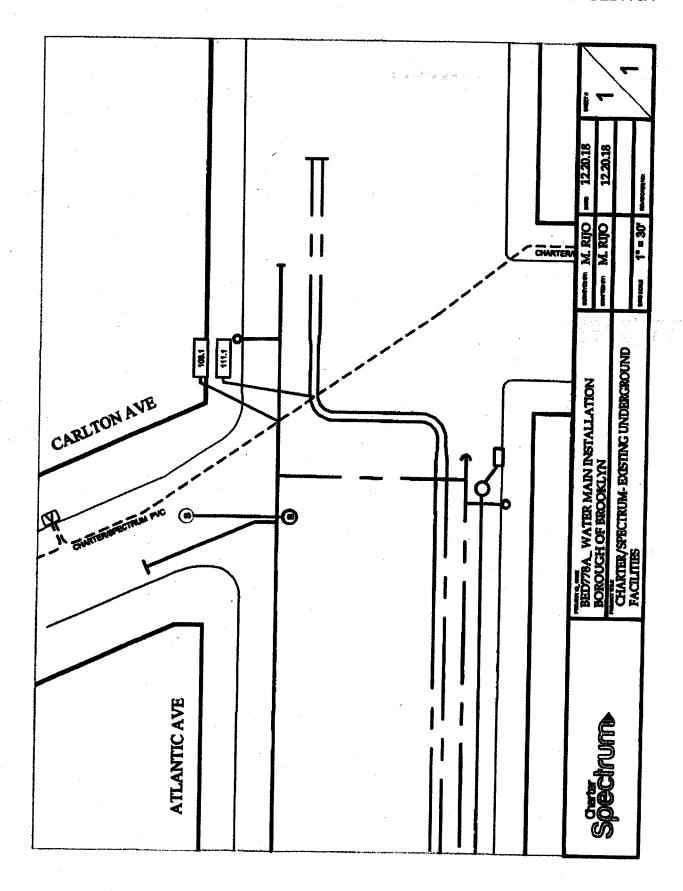
CET 108.1	UTILITIES CROSSING TRENCH FOR WATER MAIN UP TO AND INCLUDING 12" DIAMETER At the following locations: NEC Atlantic Ave & Centon Ave				
	Total quantity for CET 100.1	1			
CET 111.1	UTILITIES CROSSING TRENCH FOR WATER MAIN OVER 36" TO 46" DIAMETER At the following locations:				
	NEC Atlantic Ave & Carton Ave	1			
*	Total quantity for CET 111,1	1			

## **SCHEDULE U-3**

(NO TEXT IN THIS SECTION)

# **SKETCHES**

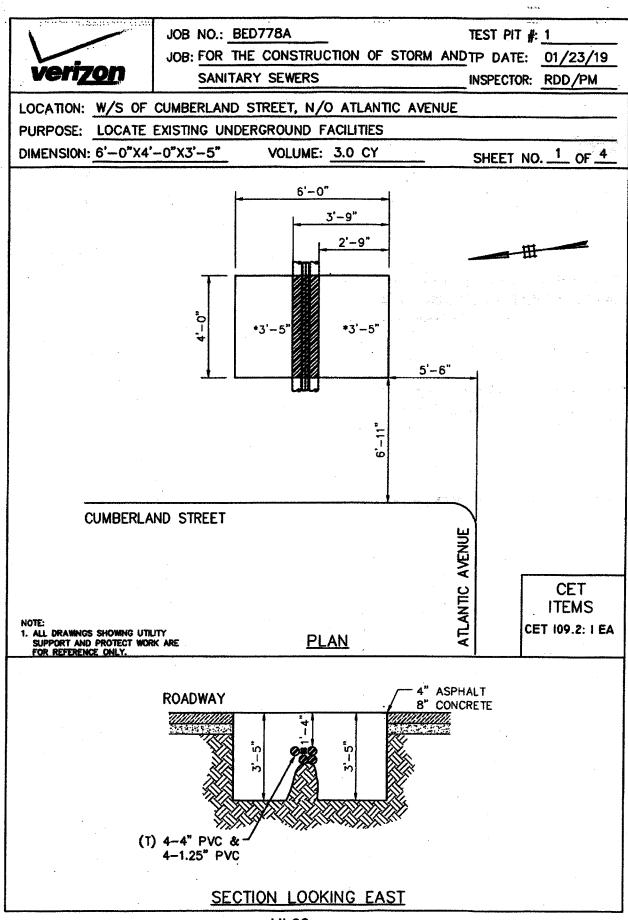
(NO TEXT IN THIS SECTION)

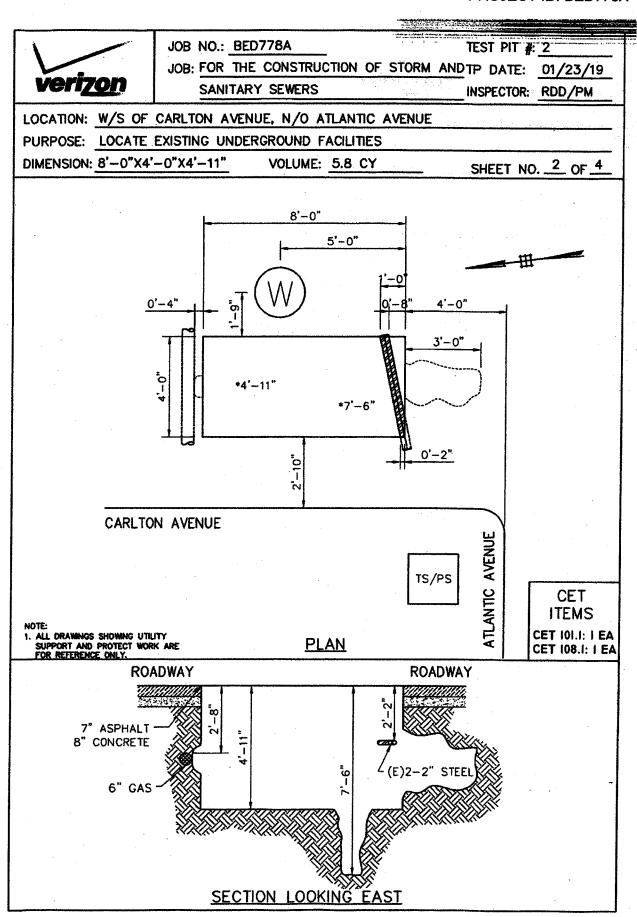


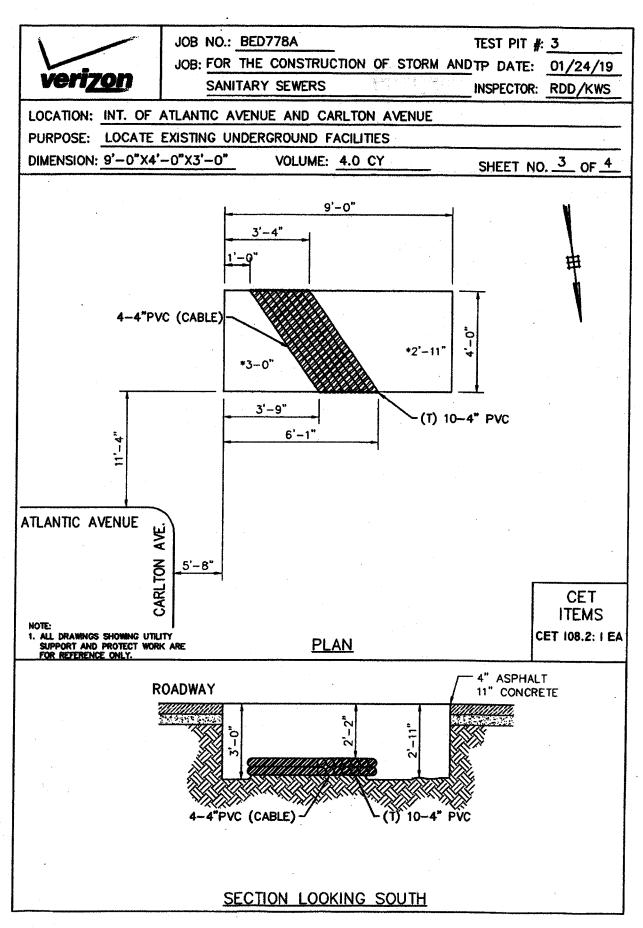
## **TEST PITS**

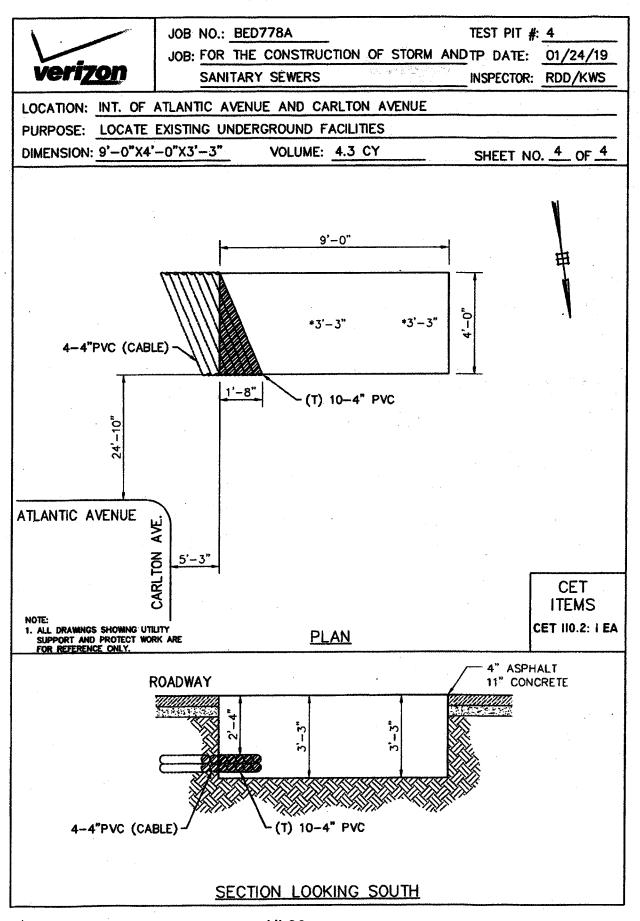
- (1) THESE TEST PITS DETAIL EXISTING CONDITIONS (AS OF BID DATE) OF UTILITIES AND OTHER SUBSURFACE FACILITIES AT LOCATIONS AS SHOWN ON THE TEST PIT LOCATIONS PLAN OF THE CONTRACT DRAWINGS.
- (2) DEPTHS OF FACILITIES ARE FROM EXISTING ROADWAY AND SIDEWALK ELEVATIONS AS SHOWN, OFFSETS ARE FROM EXISTING CURB, PROPERTY AND BUILDING LINES, AS SHOWN.
- (3) RELEVANT ITEMS ARE NOTED ON EACH TEST PIT DIAGRAM.

(NO TEXT IN THIS SECTION)










## **END OF SECTION UI-PAGES**

THE SECTION UI-PAGES CONSIST OF THIRTY-NINE (39)
PAGES AND THREE (3) SHEETS OF PRIVATE UTILITY
DRAWINGS ARE ATTACHED TO THE CONTRACT PLANS

NO TEXT ON THIS PAGE





### INFRASTRUCTURE DIVISION BUREAU OF DESIGN

## **VOLUME 3 OF 3**

PROJECT ID: BED-778A

INSTALLATION OF TRUNK AND DISTRIBUTION WATER MAINS, COMBINED SEWER REPLACEMENT AND APPURTENANCES

IN ATLANTIC AVENUE
BETWEEN CARLTON AVENUE AND S. OXFORD STREET

TOGETHER WITH ALL WORK INCIDENTAL THERETO

BOROUGH OF BROOKLYN
CITY OF NEW YORK

	Contractor
Dated	 